Workpapers - 2022 Financial Year Vlos Family Super Fund Preparer: Kelly Fu Reviewer: Kelly Fu Printed: 24 October 2022

Lead Schedule

2022 Financial Year

Code	Workpaper	CY Balance	LY Balance	Change	Status
23800	Distributions Received	(\$35,892.43)	(\$27,238.05)	31.77%	Completed
24200	Contributions	(\$290,000.00)	(\$80,000.00)	262.5%	Completed
24700	Changes in Market Values of Investments	\$639.76		100%	Completed
25100	Interest Received ATO General Interest Charge	(\$1.38)		100%	Completed
30100	Accountancy Fees	\$1,210.00	\$1,210.00	0%	Completed
30400	ATO Supervisory Levy	\$259.00	\$259.00	0%	Completed
30700	Auditor's Remuneration	\$660.00	\$660.00	0%	Completed
31500	Bank Charges	\$120.00	\$120.00	0%	Completed
37500	Investment Expenses	\$11.87		100%	Completed
38000	Insurance	\$370.00	\$370.00	0%	Completed
41600	Pensions Paid	\$40,000.00		100%	Completed
48500	Income Tax Expense	\$46,628.41	\$15,692.85	197.13%	Completed
49000	Profit/Loss Allocation Account	\$235,994.77	\$88,926.20	165.38%	Completed
50000	Members	(\$721,671.10)	(\$485,676.33)	48.59%	Completed
60400	Bank Accounts	\$357,212.98	\$158,934.55	124.75%	Completed
61800	Distributions Receivable	\$50,923.78	\$40,031.35	27.21%	Completed
68000	Sundry Debtors	\$15,000.00		100%	Completed

Code	Workpaper	CY Balance	LY Balance	Change	Status
78200	Units in Listed Unit Trusts (Australian)	\$33,909.47		100%	Completed
78400	Units in Unlisted Unit Trusts (Australian)	\$301,734.09	\$301,733.09	0%	Completed
85000	Income Tax Payable /Refundable	(\$30,979.12)	(\$6,568.85)	371.61%	Completed
86000	PAYG Payable		(\$2,281.00)	100%	N/A - Not Applicable
89000	Deferred Tax Liability/Asset	(\$6,130.10)	(\$6,172.81)	(0.69)%	Completed
А	Financial Statements				N/A - Not Applicable
В	Permanent Documents				N/A - Not Applicable
С	Other Documents				N/A - Not Applicable
D	Pension Documentation				N/A - Not Applicable
E	Estate Planning				N/A - Not Applicable

23800 - Distributions Received

2022 Financial Year

Preparer Kelly Fu	Reviewer Kelly Fu	Status	s Completed	
Account Code	Description	CY Balance	LY Balance	Change
5153CAPELL	51-53 Capella Crescent Unit Turst	(\$35,265.64)	(\$27,238.05)	29.47%
IAA.AX	Ishares Asia 50 Etf	(\$4.30)		100%
IOZ.AX	Ishares Core S&p/asx 200 Etf	(\$565.10)		100%
IVV.AX	Ishares S&p 500 Etf	(\$12.51)		100%
UMAX.AX	Betashares S&p 500 Yield Maximiser Fund (managed Fund)	(\$5.23)		100%
VEQ.AX	Vanguard Ftse Europe Shares Etf	(\$16.07)		100%
VGS.AX	Vanguard Msci Index International Shares Etf	(\$23.58)		100%
	TOTAL	CY Balance	LY Balance	
		(\$35,892.43)	(\$27,238.05)	

Supporting Documents

- Investment Income Comparison Report Report
- O Distribution Reconciliation Report Report
- ° 23800 InvestSMART distribution reconciliation 2022.pdf
- 23800 Distribution income from 51-53 Capella Cres UT 2022.pdf
 5153CAPELL

Standard Checklist

- Attach a copy of all Tax Statements.
- ☑ Attach a copy of Distribution Reconciliation Report
- ☑ Ensure all Distributions have been reviewed on <u>Distribution Tax Automation</u>

Distribution Reconciliation Report

For The Period 01 July 2021 - 30 June 2022

		Nor	Primary Produ	ction Income	(A) * ₁		Distribute	ed Capital Gains	(B) * ₂		Foreign In	come* ₃		lon-Assessable	e	
Date	Payment Received	Franked	Unfranked	Interest/ Other	Franking Credits	Discounted (After Discount)	Rate * 5	CGT Concession	Indexed	Other	Foreign Income	Foreign Credits	Tax Exempt	Tax Free	ax Deferred / AMIT*6	Taxabl Incom
Units in Listed I	Unit Trusts (Aus	tralian)														
IAA.AX Ishares	Asia 50 Etf															
30/06/2022	4.30						S								0.00	
30/06/2022	0.00	0.00	0.00	0.00	0.00	0.22	1	0.21	0.00	0.00	3.87	0.67	0.00	0.00	0.00	4.7
	4.30	0.00	0.00	0.00	0.00	0.22		0.21	0.00	0.00	3.87	0.67	0.00	0.00	0.00	4.7
Net Cas	sh Distribution:	4.30														
IOZ.AX Ishares	Core S&p/asx 20	00 Etf														
30/06/2022	565.10						S								0.00	
30/06/2022	0.00	433.95	19.25	6.81	171.02	45.25		45.25	0.00	0.00	4.53	0.13	0.00	0.00	10.06	680.9
	565.10	433.95	19.25	6.81	171.02	45.25		45.25	0.00	0.00	4.53	0.13	0.00	0.00	10.06	680.9
Net Cas	sh Distribution:	565.10														
IVV.AX Ishares	S&p 500 Etf															
30/06/2022	12.51						S								0.00	
30/06/2022	0.00	0.00	0.00	0.00	0.00	1.54	1	1.54	0.00	0.00	9.43	1.66	0.00	0.00	0.00	12.6
	12.51	0.00	0.00	0.00	0.00	1.54		1.54	0.00	0.00	9.43	1.66	0.00	0.00	0.00	12.6
Net Cas	sh Distribution:	12.51														
UMAX.AX Beta	shares S&p 500 `	Yield Maximise	er Fund (manage	d Fund)												
30/06/2022	5.23						S								0.00	
30/06/2022	0.00	0.00	0.00	0.00	0.00	1.15		1.15	0.00	0.08	1.75	0.18	0.00	0.00	1.10	3.1

Distribution Reconciliation Report

For The Period 01 July 2021 - 30 June 2022

		Non	Primary Produ	ction Income ((A) * ₁		Distribute	ed Capital Gains	(B) * ₂		Foreign In	come* ₃		Ion-Assessable		
Date	Payment Received	Franked	Unfranked	Interest/ Other	Franking Credits	Discounted (After Discount)	Rate * 5	CGT Concession	Indexed	Other	Foreign Income	Foreign Credits	Tax Exempt	Tax Tax Free	x Deferred / AMIT* ₆	Taxable Income
	5.23	0.00	0.00	0.00	0.00	1.15		1.15	0.00	0.08	1.75	0.18	0.00	0.00	1.10	3.1
Net Cas	sh Distribution:	5.23														
VEQ.AX Vangu	uard Ftse Europe	Shares Etf														
30/06/2022	16.07						S								0.00	
30/06/2022	0.00	0.00	0.00	0.00	0.00	0.05	1	0.05	0.00	0.00	16.74	2.93	0.00	0.00	(0.77)	19.7
	16.07	0.00	0.00	0.00	0.00	0.05		0.05	0.00	0.00	16.74	2.93	0.00	0.00	(0.77)	19.7
Net Cas	sh Distribution:	16.07														
VGS.AX Vangu	uard Msci Index Ir	iternational Sh	ares Etf													
VGS.AX Vangu 30/06/2022	uard Msci Index Ir 23.58	nternational Sh	ares Etf				S								0.00	
30/06/2022		nternational Sh	ares Etf	0.00	0.00	3.81		3.81	0.00	0.00	24.40	3.61	0.00	0.00	0.00	31.8
30/06/2022	23.58			0.00	0.00	3.81		3.81 3.81	0.00	0.00	24.40 24.40	3.61 3.61	0.00	0.00		31.8 31.8
30/06/2022	23.58	0.00	0.00												(8.44)	
30/06/2022	23.58 0.00 23.58	0.00	0.00				I								(8.44)	
30/06/2022 30/06/2022 Net Cas	23.58 0.00 23.58 sh Distribution:	0.00 0.00 23.58 433.95	0.00	0.00	0.00	3.81	I	3.81	0.00	0.00	24.40	3.61	0.00	0.00	(8.44)	31.8
30/06/2022 30/06/2022 Net Cas	23.58 0.00 23.58 sh Distribution: 626.79	0.00 0.00 23.58 433.95 ustralian)	0.00	0.00	0.00	3.81	I	3.81	0.00	0.00	24.40	3.61	0.00	0.00	(8.44)	31.8
30/06/2022 Net Cas Jnits in Unlister	23.58 0.00 23.58 sh Distribution: 626.79 ed Unit Trusts (A	0.00 0.00 23.58 433.95 ustralian)	0.00	0.00	0.00	3.81	I	3.81	0.00	0.00	24.40	3.61	0.00	0.00	(8.44)	31.8
30/06/2022 Net Cas Units in Unlisted	23.58 0.00 23.58 sh Distribution: 626.79 ed Unit Trusts (A	0.00 0.00 23.58 433.95 ustralian)	0.00	0.00 6.81	0.00	3.81	1	3.81	0.00	0.00	24.40	3.61	0.00	0.00	(8.44) (8.44)	31.8 753.0
Net Cas Units in Unlister 5153CAPELL 5	23.58 0.00 23.58 sh Distribution: 626.79 ed Unit Trusts (Al	0.00 0.00 23.58 433.95 ustralian)	0.00	0.00 6.81 35,265.64	0.00	3.81	1	3.81	0.00	0.00	24.40	3.61	0.00	0.00	(8.44) (8.44) 1.95	31.8 753.0 35,265.6

Distribution Reconciliation Report

For The Period 01 July 2021 - 30 June 2022

		Non	Non Primary Production Income (A) * 1			Distributed Capital Gains (B) * 2				Foreign In	come* ₃	Non-Assessable				
Date	Payment Received	Franked	Unfranked	Interest/ Other	Franking Credits	Discounted (After Discount)	Rate * 5	CGT Concession	Indexed	Other	Foreign Income	Foreign Credits	Tax Exempt	Tax Free	Tax Deferred / AMIT 6	Taxable Income
TOTAL	35,892.43	433.95	19.25	35,272.45	171.02	52.02		52.01	0.00	0.08	60.72	9.18	0.00	0.00	1.95	36,018.67

Total Distributed Gains

Discount Rate	Discounted	Gross
Superfund 1/3	0.00	0.00
Individual 50%(I)	52.02	104.10
Total	52.02	104.10

^{* 1} Summary of Non Primary Production Income (A)

Tax Label	Franked	Unfranked	Interest/Other	Less Other Deduction	Income Before Credits * 7	Franking Credits	Total Including Credits
11M Gross trust distributions	433.95	19.25	35,272.45	0.00	35,725.65	171.02	35,896.67

^{* 2} Forms part of the Net Capital Gains calculation for Tax Label 11A.

Taxable Income in the SMSF Annual Return will be different due to application of Capital Losses in Net Capital Gain calculation and application of different discount method.

^{* 3} Forms part of the Foreign Credits calculation for Tax Label 11D, D1, 13C1.

^{* 4} Taxable Income is designed to match Tax Statement provided by Fund Manager.

^{* 5} This is the discount rate selected for the transaction. "S" being Super Funds at 1/3 and "I" being Individual at 50%.

^{*6} AMIT cost base net increase is reflected as negative amount i.e. negative tax deferred and AMIT cost base net decrease is reflected as positive amount i.e. positive tax deferred.

^{*&}lt;sub>7</sub> Sum of Income Before Credits reconciles with Taxable Trust Distributions in Statement of Taxable Income.

Variance between Payment Received and Net Cash Distribution.

Investment Income Comparison Report

As at 30 June 2022

			Ledger Data					ASX & UL	JT Data		
Investment		Transaction Date	Income Amount	Franking Credit	Date Payabl	e Ex Div/Dist Date	Units On Hand	45 Day Qualified	Amount per share/unit	Estimated Income	Estimated Franking*
Reconciled											
Units in Listed	Unit Trusts (Australian)										
IAA.AX	Ishares Asia 50 Etf	30/06/2022	4.30	0.00							
IAA.AX	Ishares Asia 50 Etf				13/07/2022	01/07/2022	6.00	6.00	0.7168	4.30	0.00
IOZ.AX	Ishares Core S&p/asx 200 Etf	30/06/2022	565.10	171.02							
IOZ.AX	Ishares Core S&p/asx 200 Etf				13/07/2022	01/07/2022	921.00	921.00	0.6136	565.10	185.97
IVV.AX	Ishares S&p 500 Etf	30/06/2022	12.51	0.00							
IVV.AX	Ishares S&p 500 Etf				13/07/2022	01/07/2022	6.00	6.00	2.0842	12.51	0.00
UMAX.AX	Betashares S&p 500 Yield Maximiser Fund (managed Fund)	30/06/2022	5.23	0.00							
UMAX.AX	Betashares S&p 500 Yield Maximiser Fund (managed Fund)	•			18/07/2022	01/07/2022	15.00	15.00	0.3490	5.23	0.00
VEQ.AX	Vanguard Ftse Europe Shares Etf	30/06/2022	16.07	0.00							
VEQ.AX	Vanguard Ftse Europe Shares Etf				18/07/2022	01/07/2022	18.00	18.00	0.8928	16.07	0.00
VGS.AX	Vanguard Msci Index International Shares Etf	30/06/2022	23.58	0.00							
VGS.AX	Vanguard Msci Index International Shares Etf				18/07/2022	01/07/2022	43.00	43.00	0.5483	23.58	0.00
			626.79	171.02					5.2047	626.79	185.97
Unreconciled											
Units in Unliste	ed Unit Trusts (Australian)										
5153CAPELL	51-53 Capella Crescent Unit Turst	30/06/2022	35,265.64								
		-	35,265.64								

|--|

^{*}Franking credit is estimated using 45 day qualified units. The estimation might not be accurate for preference shares and hedging arrangements.



ACN 067 751 759 AFSL 246441

MR MICHAEL WLOSZCZAK + MRS NADIA WLOSZCZAK < VLOS FAMILY SUPER FUND A/C>

Distribution Reconciliation Report For the period 1 July 2021 to 30 June 2022

	Αι	ustralian Inco	me	Ot	her Non-Asse	essable Amoun	ts	Foreign	Income		Capital G	ains		AMIT	Gross Dist	ribution
Net Distribution	NPP Income	Franking Credits	Witholding Tax	Tax Exempt	Tax Free	Tax Deferred	Capital Returns	Assesable Amounts	Foreign Tax Credits	Discounted Capital Gains	CGT Concession Amount	Indexed Capital Gains	Other Capital Gains	Net Cost Base Increase/ (Decrease)	Accounting	Tax
Listed Securit	ties Market															
Ishares Asia	50 ETF - Ishar	es Asia 50 ET	F (ASX:IAA)													
4.30	0.01	0.00	0.00	0.00	0.00	0.00	0.00	3.87	0.67	0.21	0.21	0.00	0.00	0.00	4.97	0.01
Ishares Core	S&P/ASX 200	ETF - Ishares	s Core S&P/ASX	200 ETF (ASX	(:IOZ)											
565.10	460.01	171.02	0.00	10.06	0.00	0.00	0.00	4.53	0.13	45.25	45.25	0.00	0.00	(10.06)	565.23	631.03
Ishares S&P	500 ETF - Isha	ares S&P 500	ETF (ASX:IVV)													
12.51	0.00	0.00	0.00	0.00	0.00	0.00	0.00	9.43	1.66	1.54	1.54	0.00	0.00	0.00	14.17	0.00
Betashares S	&P 500 Yield	Maximiser Fur	nd (Managed Fu	nd) - Betashare	es S&P 500 Yi	eld Maximiser (Managed Fund	d) (ASX:UMAX)								
5.23	0.00	0.00	0.00	1.11	0.00	0.00	0.00	1.74	0.18	1.15	1.15	0.00	0.08	(1.11)	5.41	0.00
Vanguard Fts	se Europe Sha	res ETF - Van	guard Ftse Euro	pe Shares ETF	(ASX:VEQ)											
16.07	0.00	0.00	0.00	(0.77)	0.00	0.00	0.00	16.74	2.93	0.05	0.05	0.00	0.00	0.77	19.00	0.00
Vanguard MS	SCI Index Inter	national Share	es ETF - Vangua	rd MSCI Index	International S	Shares ETF (AS	SX:VGS)									
23.58	0.00	0.00	0.00	(8.44)	0.00	0.00	0.00	24.40	3.61	3.81	3.81	0.00	0.00	8.44	27.19	0.00
626.79	460.02	171.02	0.00	1.96	0.00	0.00	0.00	60.71	9.18	52.01	52.01	0.00	0.08	(1.96)	635.97	631.04
626.79	460.02	171.02	0.00	1.96	0.00	0.00	0.00	60.71	9.18	52.01	52.01	0.00	0.08	(1.96)	635.97	631.04

MR MICHAEL WLOSZCZAK + MRS NADIA WLOSZCZAK < VLOS FAMILY SUPER FUND A/C>

Distribution Reconciliation Report

For the period 1 July 2021 to 30 June 2022

	J			0	ther Non-Ass	essable Amoun	ts	Foreign	Foreign Income Capital Gains					AMIT	Gross Distr	ribution
Net Distribution	NPP Income	Franking Credits	Witholding Tax	Tax Exempt	Tax Free	Tax Deferred	Capital Returns	Assesable Amounts	Foreign Tax Credits	Discounted Capital Gains	CGT Concession Amount	Indexed Capital Gains	Other Capital Gains	Net Cost Base Increase/	Accounting	Тах

Reconciliation

_	Australian Income		O1	Other Non-Assessable Amounts		Foreign Income		Capital Gains				Gross Distribution	
	NPP Income	Franking Credits	Tax Exempt	Tax Free	Tax Deferred	Assesable Amounts	Foreign Tax Credits	Disc. Capital Gains	CGT Concession Amount	Indexed Capital Gains	Other Capital Gains	Accounting	Тах
Gross Accounting	Distribution 460.02	-	1.96	-	-	60.71	9.18	52.01	52.01	-	0.08	635.97	-
Gross Tax Distribu	tion 460.02	171.02	_	-	-	-	-	-	-	-	-	-	631.04
Net Foreign Incom						00.74	0.40						
Net Distributed Ca	- pital Gain	-	-	-	-	60.71	9.18	-	-	-	-	-	69.89
	-	-	-	-	-	-	-	104.02	N/A	-	0.08	-	104.10

51-53 CAPELLA CRESCENT UNIT TRUST

ABN: 90 776 770 228

APPROPRIATION STATEMENT

FOR THE YEAR ENDED 30 JUNE 2022

	2022	2021
	\$	\$
Net profit	70,531.28	54,476.10
Retained earnings (accumulated losses) at the beginning of the financial year	-	-
TOTAL AVAILABLE FOR DISTRIBUTION	70,531.28	54,476.10
Distribution to Beneficiaries	70,531.28	54,476.10
RETAINED EARNINGS (ACCUMULATED LOSSES) AT THE END OF THE FINANCIAL YEAR		
UNITHOLDERS DISTRIBUTION:		
Brougham Super Fund	35,265.64	27,238.05
Vlos Family Super Fund	35,265.64	27,238.05
	70,531.28	54,476.10

51-53 CAPELLA CRESCENT UNIT TRUST PROFIT AND TAX RECONCILIATION 2022

PROFIT RECONCILIATION		
Client / MYOB Profit		<u>\$</u> 70,531.28
PDK Adjustments: Add Back:		
total add backs		70,531.28
<u>Deduct:</u>		
total deductions		
Accounting Profit per Financial Statements		70,531.28
TAX RECONCILIATION		
Tax Adjustments:		
TAXABLE INCOME		70,531.00
Allocated to the Beneficiaries as follows:	Accounting	Taxable
Brougham Super Fund Vos Family Super Fund	35,265.64 35,265.64	35,266 35,265
	\$ 70,531.28	\$ 70,531

Reference Number: 355207_1

24200 - Contributions

2022 Financial Year

Preparer Kelly Fu	Reviewer Kelly Fu	Status Completed				
Account Code	Description	CY Balance	LY Balance	Change		
WLOAND00001A	(Contributions) Wloszczak, Andrzej - Accumulation (Accumulation)	(\$77,500.00)	(\$25,000.00)	210%		
WLOBAR00001A	(Contributions) Wloszczak, Barbara - Accumulation (Accumulation)	(\$77,500.00)	(\$25,000.00)	210%		
WLOMIC00001A	(Contributions) Wloszczak, Michael - Accumulation (Accumulation)	(\$67,500.00)	(\$15,000.00)	350%		
WLONAD00001A	(Contributions) Wloszczak, Nadia - Accumulation (Accumulation)	(\$67,500.00)	(\$15,000.00)	350%		
	TOTAL	CY Balance	LY Balance			
		(\$290,000.00)	(\$80,000.00)			

Supporting Documents

- O Contributions Breakdown Report (Report)
- o 2022 Super Deduction Notice Nadia \$67500.pdf
- o 2022 WorkTestDeclaration Andrzej.pdf
- o 2022 Super Deduction Notice Andrzej \$77500.pdf
- o 2022 Super Deduction Notice Michael \$67500.pdf
- o 2022 Super Deduction Notice Barbara \$77500.pdf
- o 2022 WorkTestDeclaration Barbara.pdf

Standard Checklist

- ☑ Attach copies of S290-170 notices (if necessary)
- ☑ Attach copy of Contributions Breakdown Report
- ☐ Attach SuperStream Contribution Data Report
- ☐ Check Fund is registered for SuperStream (if necessary)
- ☑ Ensure all Contributions have been allocated from Bank Accounts
- ☑ Ensure Work Test is satisfied if members are over 65

Contributions Breakdown Report

For The Period 01 July 2021 - 30 June 2022

Summary

Member	D.O.B	Age (at 30/06/2021)	Total Super Balance (at 30/06/2021) *1	Concessional	Non-Concessional	Other	Reserves	Total
Wloszczak, Andrzej	Provided	68 *3	92,699.40	77,500.00	0.00	0.00	0.00	77,500.00
Wloszczak, Barbara	Provided	68 *3	93,044.03	77,500.00	0.00	0.00	0.00	77,500.00
Wloszczak, Michael	Provided	43	214,842.90	67,500.00	0.00	0.00	0.00	67,500.00
Włoszczak, Nadia	Provided	42	85,090.00	67,500.00	0.00	0.00	0.00	67,500.00
All Members			_	290,000.00	0.00	0.00	0.00	290,000.00

^{*1} TSB can include information external to current fund's transaction records. The amount is per individual across all funds.

Contribution Caps

Member	Contribution Type	Contributions	Сар	Current Position
Wloszczak, Andrzej	Concessional	77,500.00	77,500.00	At Limit
	(5 year carry forward cap available)			
	Non-Concessional	0.00	110,000.00	110,000.00 Below Cap
Wloszczak, Barbara	Concessional	77,500.00	77,500.00	At Limit
Wioozozak, Baibara	(5 year carry forward cap available)	11,000.00	77,000.00	/ K
	Non-Concessional	0.00	110,000.00	110,000.00 Below Cap
Wloszczak, Michael	Concessional	67,500.00	67,500.00	At Limit
	(5 year carry forward cap available)			
	Non-Concessional	0.00	110,000.00	110,000.00 Below Cap
Wloszczak, Nadia	Concessional	67,500.00	67,500.00	At Limit
	(5 year carry forward cap available)			
	Non-Concessional	0.00	110,000.00	110,000.00 Below Cap

^{*3} Members aged 67 to 74 must satisfy work test or meet work test exemption criteria (applies from 1 July 2019) for your fund to accept non-mandated contributions (e.g. salary sacrifice, personal super contributions). NCC bring-forward arrangement is not available.

Carry Forward Unused Concessional Contribution Cap

Member	2017	2018	2019	2020	2021	2022	Current Position
Wloszczak, Andrzej							
Concessional Contribution Cap	35,000.00	25,000.00	25,000.00	25,000.00	25,000.00	27,500.00	
Concessional Contribution	0.00	0.00	0.00	0.00	25,000.00	77,500.00	
Unused Concessional Contribution	0.00	0.00	25,000.00	25,000.00	0.00	0.00	
Cumulative Carry Forward Unused	N/A	N/A	0.00	25,000.00	50,000.00	50,000.00	
Maximum Cap Available	35,000.00	25,000.00	25,000.00	50,000.00	75,000.00	77,500.00	At Limit
Total Super Balance	0.00	50,568.33	61,762.17	64,562.83	67,871.02	92,699.40	
Vloszczak, Barbara							
Concessional Contribution Cap	35,000.00	25,000.00	25,000.00	25,000.00	25,000.00	27,500.00	
Concessional Contribution	0.00	0.00	0.00	0.00	25,000.00	77,500.00	
Unused Concessional Contribution	0.00	0.00	25,000.00	25,000.00	0.00	0.00	
Cumulative Carry Forward Unused	N/A	N/A	0.00	25,000.00	50,000.00	50,000.00	
Maximum Cap Available	35,000.00	25,000.00	25,000.00	50,000.00	75,000.00	77,500.00	At Limit
Total Super Balance	0.00	50,812.97	62,060.65	64,874.78	68,198.91	93,044.03	
Vloszczak, Michael							
Concessional Contribution Cap	30,000.00	25,000.00	25,000.00	25,000.00	25,000.00	27,500.00	
Concessional Contribution	0.00	0.00	0.00	20,000.00	15,000.00	67,500.00	
Unused Concessional Contribution	0.00	0.00	25,000.00	5,000.00	10,000.00	0.00	
Cumulative Carry Forward Unused	N/A	N/A	0.00	25,000.00	30,000.00	40,000.00	
Maximum Cap Available	30,000.00	25,000.00	25,000.00	50,000.00	55,000.00	67,500.00	At Limit
Total Super Balance	0.00	130,353.73	159,214.82	166,435.72	191,977.17	214,842.90	
Vloszczak, Nadia							
Concessional Contribution Cap	30,000.00	25,000.00	25,000.00	25,000.00	25,000.00	27,500.00	
Concessional Contribution	0.00	0.00	0.00	20,000.00	15,000.00	67,500.00	
Unused Concessional Contribution	0.00	0.00	25,000.00	5,000.00	10,000.00	0.00	
Cumulative Carry Forward Unused	N/A	N/A	0.00	25,000.00	30,000.00	40,000.00	
Maximum Cap Available	30,000.00	25,000.00	25,000.00	50,000.00	55,000.00	67,500.00	At Limit
Total Super Balance	0.00	38,508.43	47,033.94	49,166.99	68,703.03	85,090.00	

NCC Bring Forward Caps

Member	Bring Forward Cap	2019	2020	2021	2022	Total Current Position
Wloszczak. Andrzei	N/A	0.00	0.00	0.00	0.00	N/A Bring Forward Not Triggered

Wloszczak, E	Barbara	N/A		0.00	0.00		0.00	0.00	N/A	Bring Forward I	Not Triggered	d
Wloszczak, N	/lichael	N/A		0.00	0.00		0.00	0.00	N/A	Bring Forward I	Not Triggered	d
Wloszczak, N	Nadia	N/A		0.00	0.00		0.00	0.00	N/A	Bring Forward I	Not Triggered	d
Wioszczal	k, Andrzej											
Date	Transaction	Contribution Type	Ledger I Concessional	Non-	Other	Reserves	Contribution	Supe Employer	erStream	Data Concessional	Non-	Other
28/06/2022	Description INTERNET TRANSFER ONLINE P6848901367 A Wloszczak Super	Personal - Concessional	77,500.00	Concession							Concess	
Total - Wlos	zczak, Andrzej		77,500.00	0.00	0.00	0.00				0.00	0.00	0.00
Wloszczal	k, Barbara		Lodger	Data				Suna	urStroom l	Doto		
Wioszczal	Transaction	Contribution Type	Ledger I Concessional	Non-	Other	Reserves	Contribution	Supe Employer	erStream	Data Concessional	Non-	Other
	•	Contribution Type Personal - Concessional			Other	Reserves	Contribution		erStream I		Non- Concess	Other
Date 28/06/2022	Transaction Description INTERNET TRANSFER ONLINE N3054097067 B		Concessional	Non-	Other	Reserves	Contribution		erStream			Other
Date 28/06/2022 Total - Wios:	Transaction Description INTERNET TRANSFER ONLINE N3054097067 B Wloszczak Super		Concessional 77,500.00	Non- Concession			Contribution		erStream	Concessional	Concess	
Date 28/06/2022	Transaction Description INTERNET TRANSFER ONLINE N3054097067 B Wloszczak Super		77,500.00 77,500.00	Non- Concession			Contribution	Employer		Concessional 0.00	Concess	
Date 28/06/2022 Total - Wios:	Transaction Description INTERNET TRANSFER ONLINE N3054097067 B Wloszczak Super		Concessional 77,500.00	Non- Concession			Contribution	Employer	erStream	Concessional 0.00	Concess	

VLOS MANAGE

	0.00	0.00 0.00
--	------	-----------

Włoszczak, Nadia

			Ledger I	Data			SuperStream Data					
Date	Transaction Description	Contribution Type	Concessional	Non- Concession	Other	Reserves	Contribution	Employer	Concessional	Non- Concess	Other	
28/06/2022	INTERNET TRANSFER ONLINE Y3413564067 N Wloszczak Super	Personal - Concessional	67,500.00									
Total - Wlosa	zczak, Nadia		67,500.00	0.00	0.00	0.00			0.00	0.00	0.00	
Total for All	Members		290,000.00	0.00	0.00	0.00	- -					

Vlos Family Super Fund **Deductions Notice Letter**

I. Ai	ndrzei \	Wloszczak as	a member	of Vlos	Family	Super	Fund

have requested in writing in accordance with section 290-170 of the Income Tax Assessment Act 1997 the intention to claim a tax deduction of

\$77500.00

for contributions paid in the year ended 30 June 2022.

Andrzej Wloszczak

Vios Family Super Fund Deductions Notice Letter

Andrzej Wloszczak, Barbara Wloszczak, Michael Wloszczak and Nadia Wloszczak as trustee for Vlos Family Super Fund acknowledges that

Andrzej Włoszczak

has advised in writing in accordance with Section 290-170 of the Income Tax Assessment Act 1997 the intention to claim a tax deduction of

\$77500.00

for contributions paid in the year ended 30 June 2022. The Trustee has taken action to deduct the appropriate level of tax from the contributions claimed.

Andrzej Wloszczak

Date: 30/06/2022

** IMPORTANT INFORMATION - PLEASE READ THE FOLLOWING CAREFULLY **

If your records confirm the above amount claimed no action on your behalf is required. Retain this acknowledgement with your taxation records as it may be requested by the Australian Taxation Office to substantiate your tax deduction for Superannuation Contributions.

Otherwise: Complete the details below and return this form to the Trustee if:

- 1. The amount shown above is not the amount that will be claimed, or
- 2. The Australian Taxation Office disallows/reduces the amount you claim.

In terms of Section 290-170 of the Income Tax Assessment Act 1997 I advise that the amount I intend to claim as a tax deduction for the period 01 July 2021 to 30 June 2022 is: \$

Andrzej Włoszczak

Vlos Family Super Fund **Deductions Notice Letter**

I Daulaaua	14/1		-41/1	C:	C	E
i. barbara	Włoszczak as a	a member (OL VIOS	ramuv	Suber	Funa

have requested in writing in accordance with section 290-170 of the Income Tax Assessment Act 1997 the intention to claim a tax deduction of

\$77500.00

for contributions paid in the year ended 30 June 2022.

Barbara Wloszczak

Vios Family Super Fund Deductions Notice Letter

Andrzej Wloszczak, Barbara Wloszczak, Michael Wloszczak and Nadia Wloszczak as trustee for Vlos Family Super Fund acknowledges that

Barbara Wloszczak

has advised in writing in accordance with Section 290-170 of the Income Tax Assessment Act 1997 the intention to claim a tax deduction of

\$77500.00

for contributions paid in the year ended 30 June 2022. The Trustee has taken action to deduct the appropriate level of tax from the contributions claimed.

Barbara Wloszczak

Date: 30/06/2022

** IMPORTANT INFORMATION - PLEASE READ THE FOLLOWING CAREFULLY **

If your records confirm the above amount claimed no action on your behalf is required. Retain this acknowledgement with your taxation records as it may be requested by the Australian Taxation Office to substantiate your tax deduction for Superannuation Contributions.

Otherwise: Complete the details below and return this form to the Trustee if:

- 1. The amount shown above is not the amount that will be claimed, or
- 2. The Australian Taxation Office disallows/reduces the amount you claim.

In terms of Section 290-170 of the Income Tax Assessment Act 1997 I advise that the amount I intend to claim as a tax deduction for the period 01 July 2021 to 30 June 2022 is: \$

Barbara Wloszczak

Vlos Family Super Fund **Deductions Notice Letter**

I, Michael Wloszczak as a member of Vlos Family Super Fun

have requested in writing in accordance with section 290-170 of the Income Tax Assessment Act 1997 the intention to claim a tax deduction of

\$67500.00

for contributions paid in the year ended 30 June 2022.

Michael Wloszczak

Vios Family Super Fund Deductions Notice Letter

Andrzej Wloszczak, Barbara Wloszczak, Michael Wloszczak and Nadia Wloszczak as trustee for Vlos Family Super Fund acknowledges that

Michael Wloszczak

has advised in writing in accordance with Section 290-170 of the Income Tax Assessment Act 1997 the intention to claim a tax deduction of

\$67500.00

for contributions paid in the year ended 30 June 2022. The Trustee has taken action to deduct the appropriate level of tax from the contributions claimed.

Michael Wloszczak

Date: 30/06/2022

** IMPORTANT INFORMATION - PLEASE READ THE FOLLOWING CAREFULLY **

If your records confirm the above amount claimed no action on your behalf is required. Retain this acknowledgement with your taxation records as it may be requested by the Australian Taxation Office to substantiate your tax deduction for Superannuation Contributions.

Otherwise: Complete the details below and return this form to the Trustee if:

- 1. The amount shown above is not the amount that will be claimed, or
- 2. The Australian Taxation Office disallows/reduces the amount you claim.

In terms of Section 290-170 of the Income Tax Assessment Act 1997 I advise that the amount I intend to claim as a tax deduction for the period 01 July 2021 to 30 June 2022 is: \$

Michael Wloszczak

Vlos Family Super Fund **Deductions Notice Letter**

1.	Nadia	Wloszczak	as a	member	of VIc	s Famil	v Super	Fund
٠,	itaaia	TTIOOLOLAN	ac a	1110111001	0	, a	, cape.	

have requested in writing in accordance with section 290-170 of the Income Tax Assessment Act 1997 the intention to claim a tax deduction of

\$67500.00

for contributions paid in the year ended 30 June 2022.

Nadia Wloszczak

Vios Family Super Fund Deductions Notice Letter

Andrzej Wloszczak, Barbara Wloszczak, Michael Wloszczak and Nadia Wloszczak as trustee for Vlos Family Super Fund acknowledges that

Nadia Włoszczak

has advised in writing in accordance with Section 290-170 of the Income Tax Assessment Act 1997 the intention to claim a tax deduction of

\$67500.00

for contributions paid in the year ended 30 June 2022. The Trustee has taken action to deduct the appropriate level of tax from the contributions claimed.

Nadia Wloszczak

Date: 30/06/2022

** IMPORTANT INFORMATION - PLEASE READ THE FOLLOWING CAREFULLY **

If your records confirm the above amount claimed no action on your behalf is required. Retain this acknowledgement with your taxation records as it may be requested by the Australian Taxation Office to substantiate your tax deduction for Superannuation Contributions.

Otherwise: Complete the details below and return this form to the Trustee if:

- 1. The amount shown above is not the amount that will be claimed, or
- 2. The Australian Taxation Office disallows/reduces the amount you claim.

In terms of Section 290-170 of the Income Tax Assessment Act 1997 I advise that the amount I intend to claim as a tax deduction for the period 01 July 2021 to 30 June 2022 is: \$

Nadia Wloszczak

30 June 2022

Andrzej Włoszczak Vłos Family Super Fund PO Box 3685 Rundle Mall, South Australia 5000

Dear Sir/Madam,

RE: Work Test Declaration

I declare that I am aged between 67 and 74 inclusive and satisfied the work test requirement of being gainfully employed for at least 40 hours in a 30 day period in the 2022 financial year. Accordingly, the fund can accept my employer and personal superannuation contributions.

Yours faithfully,

Andrzej Wloszczak

Additional information:

Date of Birth: Provided

Total employer superannuation contributions: \$0.00

Total personal superannuation contributions: \$77500.00

30 June 2022

Barbara Wloszczak Vlos Family Super Fund PO Box 3685 Rundle Mall, South Australia 5000

Dear Sir/Madam,

RE: Work Test Declaration

I declare that I am aged between 67 and 74 inclusive and satisfied the work test requirement of being gainfully employed for at least 40 hours in a 30 day period in the 2022 financial year. Accordingly, the fund can accept my employer and personal superannuation contributions.

Yours faithfully,

Barbara Wloszczak

Additional information:

Date of Birth: Provided

Total employer superannuation contributions: \$0.00

Total personal superannuation contributions: \$77500.00

24700 - Changes in Market Values of Investments

2022 Financial Year

Preparer Kelly Fu	Reviewer Kelly Fu	Status		
Account Code	Description	CY Balance	LY Balance	Change
24700	Changes in Market Values of Investments	\$639.76		100%
	TOTAL	CY Balance	LY Balance	-
		\$639.76		

Supporting Documents

- O Realised Capital Gain Report Report
- O Net Capital Gains Reconciliation Report
- Market Movement Report

Standard Checklist

- ☐ Attach copies of Source Documentation (Contract Notes, Broker Statements, Chess Statements, Contracts of Sale, Managed Fund Statements etc)
- ☑ Attach copy of Market Movement report
- ☑ Attach copy of Net Capital Gains Reconciliation
- ☑ Attach copy of Realised Capital Gain Report
- ☑ Ensure all Asset Disposals have been entered
- ☑ Ensure all Market Values have been entered for June 30
- ☑ Ensure all Tax Deferred Distributions have been entered

Market Movement Report

As at 30 June 2022

				Unrealised				Total			
Investment	Date	Description	Units	Accounting Cost Movement	Market Movement	Depreciation	Balance	Consideration	Accounting Cost Base	Accounting Profit/(loss)	
153CAPELL	- 51-53 Capella	a Crescent Unit Turst									
	01/07/2021	Opening Balance	240,005.00	0.00	0.00	0.00	301,733.09	0.00	0.00	0.00	
	30/06/2022		240,005.00	0.00	0.00	0.00	301,733.09	0.00	0.00	0.00	
AA.AX - Isha	res Asia 50 Etf										
	04/04/2022	Purchase	6.00	561.44	0.00	0.00	561.44	0.00	0.00	0.00	
	27/06/2022	Revaluation	0.00	0.00	2.56	0.00	564.00	0.00	0.00	0.00	
	30/06/2022	Revaluation	0.00	0.00	(17.52)	0.00	546.48	0.00	0.00	0.00	
	30/06/2022		6.00	561.44	(14.96)	0.00	546.48	0.00	0.00	0.00	
OZ.AX - Isha	ares Core S&p/a	sx 200 Etf									
	23/06/2022	Purchase	921.00	24,769.05	0.00	0.00	24,769.05	0.00	0.00	0.00	
	27/06/2022	Revaluation	0.00	0.00	678.18	0.00	25,447.23	0.00	0.00	0.00	
	30/06/2022	Revaluation	0.00	0.00	(488.13)	0.00	24,959.10	0.00	0.00	0.00	
	30/06/2022		921.00	24,769.05	190.05	0.00	24,959.10	0.00	0.00	0.00	
IVV.AX - Isha	res S&p 500 Ett	f									
	04/04/2022	Purchase	6.00	3,638.31	0.00	0.00	3,638.31	0.00	0.00	0.00	
	27/06/2022	Revaluation	0.00	0.00	(237.69)	0.00	3,400.62	0.00	0.00	0.00	
	30/06/2022	Revaluation	0.00	0.00	(95.04)	0.00	3,305.58	0.00	0.00	0.00	
	30/06/2022		6.00	3,638.31	(332.73)	0.00	3,305.58	0.00	0.00	0.00	
JMAX.AX - B	Betashares S&p	500 Yield Maximiser Fund (managed	l Fund)								
	04/04/2022	Purchase	, 15.00	317.40	0.00	0.00	317.40	0.00	0.00	0.00	
	27/06/2022	Revaluation	0.00	0.00	(24.15)	0.00	293.25	0.00	0.00	0.00	
	30/06/2022	Revaluation	0.00	0.00	(3.45)	0.00	289.80	0.00	0.00	0.00	
	30/06/2022		15.00	317.40	(27.60)	0.00	289.80	0.00	0.00	0.00	
VEQ.AX - Vai	nguard Ftse Eur	ope Shares Etf									
	04/04/2022	Purchase	18.00	1,080.63	0.00	0.00	1,080.63	0.00	0.00	0.00	
	27/06/2022	Revaluation	0.00	0.00	(63.27)	0.00	1,017.36	0.00	0.00	0.00	
	30/06/2022	Revaluation	0.00	0.00	(19.08)	0.00	998.28	0.00	0.00	0.00	
	30/06/2022		18.00	1,080.63	(82.35)	0.00	998.28	0.00	0.00	0.00	
VGS.AX - Vai	nguard Msci Ind	ex International Shares Etf									
	04/04/2022	Purchase	43.00	4,182.40	0.00	0.00	4,182.40	0.00	0.00	0.00	
	27/06/2022	Revaluation	0.00	0.00	(273.70)	0.00	3,908.70	0.00	0.00	0.00	
	30/06/2022	Revaluation	0.00	0.00	(98.47)	0.00	3,810.23	0.00	0.00	0.00	

Market Movement Report

As at 30 June 2022

		Unrealised				Total				
Investment Date	Description	Units	Accounting Cost Units Movement	Market Movement	Depreciation	Balance	Consideration	Accounting Cost Base	Accounting Profit/(loss)	
30/06/2022		43.00	4,182.40	(372.17)	0.00	3,810.23	0.00	0.00	0.00	
VLOS_PMA - PMA Scheme A	sset									
31/03/2022	Purchase	1.00	1.00	0.00	0.00	1.00	0.00	0.00	0.00	
30/06/2022		1.00	1.00	0.00	0.00	1.00	0.00	0.00	0.00	
Total Market Movement				(639.76)					0.00	(639.76)

Capital Gains Reconciliation Report

For The Period 01 July 2021 - 30 June 2022

	Total	Discounted	Indexed	Other	Notional
Losses available to offset					
Opening of forward from a given because	0.00				
Carried forward from prior losses Carried forward from prior losses - Collectables	0.00 0.00				
Current year capital losses	0.00				
Current year capital losses - Collectables	0.00				
Total Losses Available	0.00				
Total Losses Available - Collectables	0.00				
Capital Gains					
Capital gains from disposal of assets	0.00	0.00	0.00	0.00	0.00
Capital gains from disposal of assets - Collectables	0.00	0.00	0.00	0.00	0.00
Capital gains from trust distributions	104.10	104.02	0.00	0.08	0.00
Capital Gains Before Losses applied	104.10	104.02	0.00	0.08	0.00
Losses and discount applied					
Losses applied	0.00	0.00	0.00	0.00	0.00
Losses applied - Collectables	0.00	0.00	0.00	0.00	0.00
Capital gains after losses applied	104.10	104.02	0.00	0.08	0.00
Capital gains after losses applied - Collectables	0.00	0.00	0.00	0.00	0.00
CGT Discount applied	34.67				
CGT Discount applied - Collectables	0.00				

Capital Gains Reconciliation Report

For The Period 01 July 2021 - 30 June 2022

	Total	Discounted	Indexed	Other	Notional
Net Capital Gain					
Net capital gain	69.43				
Net capital gain - Collectables Total Net Capital Gain (11A)	69.43				
Total Hot Caller (1117)	33.13				
Net Capital Losses Carried Forward to later income					
Net Capital Losses Carried Forward to later income years	0.00				
Net Capital Losses Carried Forward to later income years - Collectables Total Net Capital Losses Carried Forward to later income years (14V)	0.00				
Total Net Capital Losses Carried Forward to later income years (144)	0.00				

<u>Note</u>

Refer to Realised Gains Report for details of Disposals at a Security level

Refer to Distribution Reconciliation Report for Trust Distribution details at a Security level

Realised Capital Gains Report

For The Period 01 July 2021 - 30 June 2022

nvestment		Accou	nting Treatme	nı.					Tax Treatme	ent		
Purchase Contract Date	Disposal Contract Date	Units	Cost	Proceeds	Accounting Profit/(Loss)	Adjusted Cost Base	Reduced Cost Base	Indexed Cost Base	Indexed Gains	Discounted Gains (Gross)	Other Gains	Capita Loss
Jnits in Liste	d Unit Trusts (Aust	ralian)										
IAA.AX - Is	hares Asia 50 Etf											
		0.00	0.00	0.00	0.00	0.00	0.00	0.00	0.00	0.43	0.00	0.00
		0.00	0.00	0.00	0.00	0.00	0.00	0.00	0.00	0.43	0.00	0.00
IOZ.AX - Is	hares Core S&p/asx	200 Etf										
		0.00	0.00	0.00	0.00	0.00	0.00	0.00	0.00	90.49	0.00	0.00
		0.00	0.00	0.00	0.00	0.00	0.00	0.00	0.00	90.49	0.00	0.00
IVV.AX - Is	hares S&p 500 Etf											
		0.00	0.00	0.00	0.00	0.00	0.00	0.00	0.00	3.08	0.00	0.00
		0.00	0.00	0.00	0.00	0.00	0.00	0.00	0.00	3.08	0.00	0.00
UMAX.AX -	- Betashares S&p 50	0 Yield Maxim	niser Fund (m	anaged Fund)								
		0.00	0.00	0.00	0.00	0.00	0.00	0.00	0.00	2.30	0.08	0.00
		0.00	0.00	0.00	0.00	0.00	0.00	0.00	0.00	2.30	0.08	0.00
VEQ.AX - \	/anguard Ftse Europ	e Shares Etf										
		0.00	0.00	0.00	0.00	0.00	0.00	0.00	0.00	0.10	0.00	0.00
		0.00	0.00	0.00	0.00	0.00	0.00	0.00	0.00	0.10	0.00	0.00
VGS.AX - \	/anguard Msci Index	International	Shares Etf									
		0.00	0.00	0.00	0.00	0.00	0.00	0.00	0.00	7.62	0.00	0.00
		0.00	0.00	0.00	0.00	0.00	0.00	0.00	0.00	7.62	0.00	0.00
		0.00	0.00	0.00	0.00	0.00	0.00	0.00	0.00	104.02	0.08	0.00

0.00 0.00 0.00 0.00 0.00 0.00 0.00 104.02 0.08 0.00

25100 - Interest Received ATO General Interest Charge

2022 Financial Year

Preparer Kelly Fu	Reviewer Kelly Fu	Status		
Account Code	Description	CY Balance	LY Balance	Change
25100	Interest Received ATO General Interest Charge	(\$1.38)		100%
	TOTAL	CY Balance	LY Balance	
		(\$1.38)		

Supporting Documents

- O General Ledger Report
- $^{\circ}~$ 25100 ATO interest rec'd 2022.pdf

Standard Checklist

- ☑ Attach all supporting Documentation
- ☐ Has the Fund received any non-arm's length income? If so, it may be taxed at 47%

General Ledger

As at 30 June 2022

Transaction Date	Description	Units	Debit	Credit	Balance \$
Interest Receiv	ed ATO General Interest Charge (25100)				
Interest Rece	ived ATO General Interest Charge (25100)				
14/06/2022	ATO009000016244916ATO 012721			1.38	1.38 CR
				1.38	1.38 CR

Total Debits: 0.00
Total Credits: 1.38



Agent PDK FINANCIAL SYNERGY PTY

LTE

Client THE TRUSTEE FOR VLOS FAMILY

SUPER FUND

ABN 65 712 218 440 **TFN** 964 690 201

Income tax 002

Date generated	24/10/2022
Overdue	\$0.00
Not yet due	\$0.00
Balance	\$0.00

Transactions

4 results found - from 01 July 2021 to 24 October 2022 sorted by processed date ordered newest to oldest

Processed date	Effective date	Description	Debit (DR)	Credit (CR)	Balance
9 Jun 2022	14 Jun 2022	EFT refund for Income Tax for the period from 01 Jul 20 to 30 Jun 21	\$1.38		\$0.00
2 Jun 2022	16 May 2022	Interest for early payment of Income Tax		\$1.38	\$1.38 CR
15 Nov 2021	16 May 2022	Tax return Self Man Superfund - Income Tax for the period from 01 Jul 20 to 30 Jun 21	\$6,827.85		\$0.00
11 Nov 2021	10 Nov 2021	Payment received		\$6,827.85	\$6,827.85 CR

about:blank 1/1

30100 - Accountancy Fees

2022 Financial Year

Preparer Kelly Fu	Reviewer Kelly Fu	Status	s Completed	
Account Code	Description	CY Balance	LY Balance	Change
30100	Accountancy Fees	\$1,210.00	\$1,210.00	0%
	TOTAL	CY Balance	LY Balance	:
		\$1,210.00	\$1,210.00	

Supporting Documents

- O General Ledger Report
- o 30100 Accounting fee paid 2022.pdf

Standard Checklist

- ✓ Attach all source documentation
- ☑ Ensure all Transactions have been entered

General Ledger

As at 30 June 2022

Transaction Date	Description	Units	Debit	Credit	Balance \$
Accountancy F	ees (30100)				
<u>Accountancy</u>	Fees (30100)				
10/11/2021	INTERNET TRANSFER INTERNET TRANSFER PDK INV43151		1,210.00		1,210.00 DR
			1,210.00		1,210.00 DR

Total Debits: 1,210.00

Total Credits: 0.00



PH: (08) 8271 9555 FAX: (08) 8271 9522 reception@pdkfinancial.com.au ABN 15 600 661 381

TAX INVOICE

Invoice Date 11 October 2021

Invoice No. 43151

Client Code VLOSSF

Vlos Family Super Fund 313a South Road **BRIGHTON EAST VIC 3187**

To our Professional Fees and Charges in attending to the following :-

Preparation of Financial Statements and Statutory Minutes for the Vlos Family Super Fund for the year ended 30 June 2021.

Preparation and lodgement of Fund Income Tax Return for the Vlos Family Super Fund for the year ended 30 June 2021 including schedules as required.

Processing and reconciling transactions.

×

Our Fee Total 1,100.00 Plus: GST 110.00 **TOTAL FEE** \$1,210.00

	Remittance Advice - Please return with your payment Payment required within Fourteen (14) Days from date of Invoice Invoice Due Date - 25 October 2021	
Please forward cheques to: PDK Financial Synergy P/L	Credit Card: Mastercard/Visa (Please circle)	
PO Box 3685 ADELAIDE SA 5000	Card No: Expires:/	-
For Direct Deposit: BSB: 035-000	Name on Card:	
Account No: 683075 Client Code: VLOSSF	Signature: Invoice No: 43151 Amount Due: \$1,210.00 Amount Paid: \$	
Ciletit Code. VLOSSF	invoice No. 43131 Amount Due. \$1,210.00 Amount Pald. \$	

Invoice No: 43151 Amount Due: \$1,210.00 Amount Pa Liability limited by a scheme approved under Professional Standards Legislation

30400 - ATO Supervisory Levy

2022 Financial Year

Preparer Kelly Fu	Reviewer Kelly Fu	Status	s Completed	
Account Code	Description	CY Balance	LY Balance	Change
30400	ATO Supervisory Levy	\$259.00	\$259.00	0%
	TOTAL	CY Balance	LY Balance	
		\$259.00	\$259.00	

Supporting Documents

O General Ledger Report

Standard Checklist

- ✓ Attach all source documentation
- ☑ Ensure all Transactions have been entered

General Ledger

As at 30 June 2022

Transaction Date	Description	Units	Debit	Credit	Balance \$
ATO Superviso	ry Levy (30400)				
ATO Supervis	sory Levy (30400)				
10/11/2021	INTERNET BILL PAYMNT INTERNET BPAY TAX OFFICE PAYMENTS 002009646902013621		259.00		259.00 DR
	_		259.00		259.00 DR

Total Debits: 259.00
Total Credits: 0.00

30700 - Auditor's Remuneration

2022 Financial Year

Preparer Kelly Fu	Reviewer Kelly Fu	Status	Completed	
Account Code	Description	CY Balance	LY Balance	Change
30700	Auditor's Remuneration	\$660.00	\$660.00	0%
	TOTAL	CY Balance	LY Balance	
		\$660.00	\$660.00	

Supporting Documents

- O General Ledger Report
- o 30700 Auditing fee paid 2022.pdf

Standard Checklist

- ✓ Attach all source documentation
- ☑ Ensure all Transactions have been entered

General Ledger

As at 30 June 2022

Transaction Date	Description	Units	Debit	Credit	Balance \$		
Auditor's Remu	Auditor's Remuneration (30700)						
Auditor's Ren	nuneration (30700)						
10/11/2021	INTERNET TRANSFER INTERNET TRANSFER PDK INV43152		660.00		660.00 DR		
			660.00		660.00 DR		

Total Debits: 660.00
Total Credits: 0.00



PH: (08) 8271 9555 FAX: (08) 8271 9522 reception@pdkfinancial.com.au ABN 15 600 661 381

TAX INVOICE

Invoice Date 11 October 2021

Invoice No. 43152

Client Code VLOSSF

Vlos Family Super Fund 313a South Road **BRIGHTON EAST VIC 3187**

To our Professional Fees and Charges in attending to the following :-

Annual audit of the records, financial statements and tax return of the Vlos Family Super Fund for the year ended 30 June 2021 as required under SIS Regulations.

Preparation of Audit Report.

Review of statutory minute book documentation for history of fund per requirements under SIS Legislation.

Our Fee Total 600.00 Plus: GST 60.00 **TOTAL FEE** \$660.00

|--|

Remittance Advice - Please return with your payment

Payment required within Fourteen (14) Days from date of Invoice

Invoice Due Date - 25 October 2021

Credit Card: Mastercard/Visa (Please circle)

Please forward cheques to:

PDK Financial Synergy P/L

PO Box 3685

ADELAIDE SA 5000

For Direct Deposit:

BSB: 035-000 Account No: 683075

Client Code: VLOSSF

Name on Card:

Card No:

Invoice No:

Signature:

43152 Amount Due: \$ 660.00 Amount Paid: \$_ Liability limited by a scheme approved under Professional Standards Legislation

31500 - Bank Charges

2022 Financial Year

Pr	reparer Kelly Fu	Reviewer Kelly Fu	Status	Completed	
	Account Code	Description	CY Balance	LY Balance	Change
	31500	Bank Charges	\$120.00	\$120.00	0%
		TOTAL	CY Balance	LY Balance	
			\$120.00	\$120.00	

Supporting Documents

O General Ledger Report

Standard Checklist

Per bank statements

- ☑ Attach all source documentation
- ☑ Ensure all Transactions have been entered

Notes

Kelly Fu

Note 24/10/2022 17:04

Vlos Family Super Fund **General Ledger**

As at 30 June 2022

Transaction Date	Description	Units	Debit	Credit	Balance \$
Bank Charges (<u>31500)</u>				
Bank Charges	<u>s (31500)</u>				
30/07/2021	Account keeping fees		10.00		10.00 DR
31/08/2021	Account keeping fees		10.00		20.00 DR
30/09/2021	Account keeping fees		10.00		30.00 DR
29/10/2021	Account keeping fees		10.00		40.00 DR
30/11/2021	Account keeping fees		10.00		50.00 DR
31/12/2021	Account keeping fees		10.00		60.00 DR
31/01/2022	Account keeping fees		10.00		70.00 DR
28/02/2022	Account keeping fees		10.00		80.00 DR
31/03/2022	Account keeping fees		10.00		90.00 DR
29/04/2022	Account keeping fees		10.00		100.00 DR
31/05/2022	Account keeping fees		10.00		110.00 DR
30/06/2022	Account keeping fees		10.00		120.00 DR
			120.00		120.00 DR

Total Debits: 120.00
Total Credits: 0.00

37500 - Investment Expenses

2022 Financial Year

Preparer Kelly Fu	Reviewer Kelly Fu	Status Completed				
Account Code	Description	CY Balance	LY Balance	Change		
FINCELAR	Fincelar Bank (InvestSMART PMA)	\$11.87		100%		
	TOTAL	CY Balance	LY Balance			
		\$11.87		-		

Supporting Documents

O General Ledger Report

Standard Checklist

- ☑ Attach all source documentation
- ☑ Ensure all Transactions have been entered

Notes

Kelly Fu

Note 21/10/2022 12:12

Per 60400 - Fincelar bank statements.

General Ledger

As at 30 June 2022

Transaction Date	Description	Units	Debit	Credit	Balance \$
Investment Exp	enses (37500)				
Fincelar Bank	(InvestSMART PMA) (FINCELAR)				
04/05/2022	IS Fee April 2022		7.05		7.05 DR
06/06/2022	IS Fee May 22		4.82		11.87 DR
			11.87		11.87 DR

Total Debits: 11.87
Total Credits: 0.00

38000 - Insurance

2022 Financial Year

Preparer Kelly FuReviewer Kelly FuStatus Completed

	,			
Account Code	Description	CY Balance	LY Balance	Change
38000	Insurance	\$370.00	\$370.00	0%
	TOTAL	CY Balance	LY Balance	
		\$370.00	\$370.00	

Supporting Documents

O General Ledger Report

Standard Checklist

☐ Attach all source documentation

☑ Ensure all Transactions have been entered

Notes

Kelly Fu

Note

Ongoing audit insurance per PDK.

21/10/2022 12:13

General Ledger

As at 30 June 2022

Transaction Date	Description	Units	Debit	Credit	Balance \$
Insurance (3800	0)				
Insurance (38	000)				
11/11/2021	INTERNET BILL PAYMNT INTERNET BPAY Audit Shield 404251227018587		370.00		370.00 DR
			370.00		370.00 DR

Total Debits: 370.00

Total Credits: 0.00

41600 - Pensions Paid

2022 Financial Year

Preparer Kelly Fo	Reviewer Kelly Fu	Status	s Completed	
Account Code	Description	CY Balance	LY Balance	Change
WLOAND00002F	(Pensions Paid) Wloszczak, Andrzej - Pension (TRIS (Retirement Phase))	\$20,000.00		100%
WLOBAR00002F	(Pensions Paid) Wloszczak, Barbara - Pension (TRIS (Retirement Phase))	\$20,000.00		100%
	TOTAL	CY Balance	LY Balance	=
		\$40,000.00		

Supporting Documents

• Pension Summary Report Report

Standard Checklist

- ☑ Attach copy of Pension Summary Report
- ☑ Ensure Member(s) have been advised of pension for coming year
- ☑ Ensure Minimum Pension has been paid for each account

Pension Summary

As at 30 June 2022

Member Name: Wloszczak, Andrzej

Member Age: 69* (Date of Birth: Provided)

Member Code	Pension Type	Pension Start Date	Tax Free	Min / PF	Minimum	Maximum	Gross Pension Payments	PAYG	Net Pension Payment	Amount to reach Minimum
WLOAND 00002P	TRIS (Retirement Phase)	01/07/2021	25.03%	2.50%	\$2,320.00*	N/A	\$20,000.00	\$0.00	\$20,000.00	NIL
*COVID-19 50%	6 reduction has be	en applied to the n	ninimum pensi	ion amount.						

WLOAN) TRIS	28/06/2022	0.00%	0.00%	\$0.00	N/A	\$0.00	\$0.00	\$0.00	NIL
00003P	(Retirement									
	Phase)									

					4		
		C2 220 00	S0.00	│ \$20 000 00	│ 	│ \$20 000 00	∣ S0.00
		72,320.00	70.00	720,000.00	Ψ0.00	720,000.00	JU.UU

Member Name: Wloszczak, Barbara

Member Age : 69* (Date of Birth : Provided)

Member Code	Pension Type	Pension Start Date	Tax Free	Min / PF	Minimum	Maximum	Gross Pension Payments	PAYG	Net Pension Payment	Amount to reach Minimum
WLOBAR 00002P	TRIS (Retirement Phase)	01/07/2021	24.18%	2.50%	\$2,330.00*	N/A	\$20,000.00	\$0.00	\$20,000.00	NIL

^{*}COVID-19 50% reduction has been applied to the minimum pension amount.

WLOBAR	TRIS	28/06/2022	0.00%	0.00%	\$0.00	N/A	\$0.00	\$0.00	\$0.00	NIL
00003P	(Retirement									
	Phase)									

			\$2,330.00	\$0.00	\$20,000.00	\$0.00	\$20,000.00	\$0.00
Total :								
			\$4.650.00	\$0.00	\$40.000.00	\$0.00	\$40.000.00	\$0.00

Vlos Family Super Fund Pension Summary As at 30 June 2022

^{*}Age as at 01/07/2021 or pension start date for new pensions.

48500 - Income Tax Expense

2022 Financial Year

Preparer Kelly Fu	Reviewer Kelly Fu	Status	Completed	
Account Code	Description	CY Balance	LY Balance	Change
48500	Income Tax Expense	\$46,628.41	\$15,692.85	197.13%
	TOTAL	CY Balance	LY Balance	
		\$46,628.41	\$15,692.85	

Supporting Documents

No supporting documents

49000 - Profit/Loss Allocation Account

2022 Financial Year

Preparer Kelly Fu	Reviewer Kelly Fu	Status	S Completed	
Account Code	Description	CY Balance	LY Balance	Change
49000	Profit/Loss Allocation Account	\$235,994.77	\$88,926.20	165.38%
	TOTAL	CY Balance	LY Balance	
		\$235,994.77	\$88,926.20	

Supporting Documents

No supporting documents

50000 - Members

2022 Financial Year

Preparer Kelly FuReviewer Kelly FuStatus Completed

Account Code	Description	Opening Balance	Contribution Income	Earnings	Member Payments	Tax & Fees	Closing Balance	Change
WLOAND00001A	Wloszczak, Andrzej - Accumulation (Accumulation)	(\$92,699.40)	(\$77,500.00)	\$0.00	\$158,574.40	\$11,625.00		100%
WLOAND00002P	Wloszczak, Andrzej - Pension (TRIS (Retirement Phase))		(\$92,699.40)	(\$3,287.12)	\$20,000.00		(\$75,986.52)	
WLOAND00003P	2)		(\$65,875.00)	(\$3,374.18)			(\$69,249.18)	
WLOBAR00001A	Wloszczak, Barbara - Accumulation (Accumulation)	(\$93,044.03)	(\$77,500.00)	\$0.00	\$158,919.03	\$11,625.00		100%
WLOBAR00002P	Wloszczak, Barbara - Pension (TRIS (Retirement Phase))		(\$93,044.03)	(\$3,302.75)	\$20,000.00		(\$76,346.78)	
WLOBAR00003P	2)		(\$65,875.00)	(\$3,374.18)			(\$69,249.18)	
WLOMIC00001A	Wloszczak, Michael - Accumulation (Accumulation)	(\$214,842.90)	(\$67,500.00)	(\$12,668.61)		\$12,294.46	(\$282,717.05)	31.59%
WLONAD00001A	Wloszczak, Nadia - Accumulation (Accumulation)	(\$85,090.00)	(\$67,500.00)	(\$6,793.52)		\$11,261.13	(\$148,122.39)	74.08%

TOTAL	Opening Balance	Contribution Income	Earnings	Member Payments	Tax & Fees	Closing Balance
	(\$485,676.33)	(\$607,493.43)	(\$32,800.36)	\$357,493.43	\$46,805.59	(\$721,671.10)

Supporting Documents

- Members Statements (Report)
- O Members Summary Report

Standard Checklist

✓ Attach copies of Members Statements

Members Statement

Andrzej Wloszczak 313a South Road Brighton East, Victoria, 3187, Australia

Your Details

Date of Birth: Provided
Age: 69
Tax File Number: Provided
Date Joined Fund: 01/07/2015

Service Period Start Date:

Date Left Fund:

Member Code: WLOAND00001A
Account Start Date: 01/07/2015

Account Phase: Accumulation Phase

Account Description: Accumulation

Nominated Beneficiaries:

Nomination Type: N/A

N/A

0.00

Vested Benefits:

Disability Benefit:

Total Death Benefit: 0.00
Current Salary: 0.00
Previous Salary: 0.00

Your Balance

Total Benefits

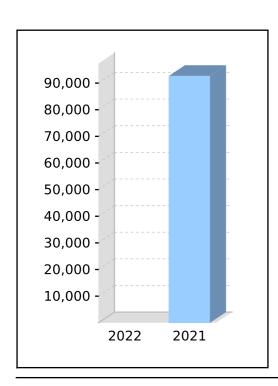
Preservation Components

Preserved

Unrestricted Non Preserved Restricted Non Preserved

Tax Components

Tax Free Taxable



Your Detailed Account Summary

This Year 92,699.40

Opening balance at 01/07/2021

Employer Contributions

Personal Contributions (Concessional) 77,500.00

Personal Contributions (Non Concessional)

Decreases to Member account during the period

Increases to Member account during the period

Government Co-Contributions

Other Contributions

Proceeds of Insurance Policies

Transfers In
Net Earnings
Internal Transfer In

Pensions Paid

Contributions Tax 11,625.00

Income Tax

No TFN Excess Contributions Tax

Excess Contributions Tax
Refund Excess Contributions

Division 293 Tax

Insurance Policy Premiums Paid

Management Fees Member Expenses

Benefits Paid/Transfers Out Superannuation Surcharge Tax

Internal Transfer Out 158,574.40

Closing balance at 30/06/2022 0.00

Members Statement

Andrzej Wloszczak 313a South Road Brighton East, Victoria, 3187, Australia

Your Details

Date of Birth:

Age:

69

Tax File Number:

Provided

Provided

O1/07/2015

Service Period Start Date:

Date Left Fund:

Member Code: WLOAND00002P

Account Start Date: 01/07/2021

Account Phase: Retirement Phase

Account Description: TRIS (Retirement Phase)

Nominated Beneficiaries:

N/A

Nomination Type: N/A

Vested Benefits: 75,986.52

Total Death Benefit: 75,986.52

Current Salary: 0.00
Previous Salary: 0.00

Disability Benefit: 0.00

Your Balance

Total Benefits 75,986.52

Preservation Components

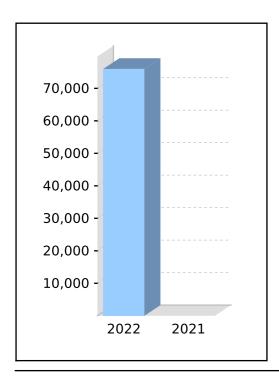
Preserved

Unrestricted Non Preserved 75,986.52

Restricted Non Preserved

Tax Components

Tax Free (25.03%) 19,016.76 Taxable 56,969.76



Your Detailed Account Summary

This Year

Opening balance at 01/07/2021

Increases to Member account during the period

Employer Contributions

Personal Contributions (Concessional)

Personal Contributions (Non Concessional)

Government Co-Contributions

Other Contributions

Proceeds of Insurance Policies

Transfers In

Net Earnings 3,287.12
Internal Transfer In 92,699.40

Decreases to Member account during the period

Pensions Paid 20,000.00

Contributions Tax

Income Tax

No TFN Excess Contributions Tax

Excess Contributions Tax

Refund Excess Contributions

Division 293 Tax

Insurance Policy Premiums Paid

Management Fees

Member Expenses

Benefits Paid/Transfers Out

Superannuation Surcharge Tax

Internal Transfer Out

Closing balance at 30/06/2022 75,986.52

Members Statement

Andrzej Wloszczak 313a South Road Brighton East, Victoria, 3187, Australia

Your Details

Date of Birth:

Age:
69
Tax File Number:
Provided

Date Joined Fund:
01/07/2015

Service Period Start Date:

Date Left Fund:

Member Code: WLOAND00003P

Account Start Date: 28/06/2022

Account Phase: Retirement Phase

Account Description: TRIS (Retirement Phase) 2

Nominated Beneficiaries:

N/A

Nomination Type:

N/A

Vested Benefits:

69,249.18 69,249.18

Total Death Benefit:

0.00

Current Salary: Previous Salary:

0.00

Disability Benefit:

0.00

Your Balance

Total Benefits 69,249.18

Preservation Components

Preserved

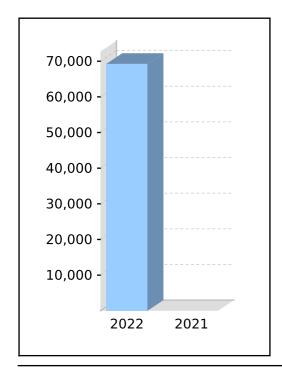
Unrestricted Non Preserved 69,249.18

Restricted Non Preserved

Tax Components

Tax Free (0.00%)

Taxable 69,249.18



Your Detailed Account Summary

This Year

Opening balance at 01/07/2021

Increases to Member account during the period

Employer Contributions

Personal Contributions (Concessional)

Personal Contributions (Non Concessional)

Government Co-Contributions

Other Contributions

Proceeds of Insurance Policies

Transfers In

Net Earnings 3,374.18
Internal Transfer In 65,875.00

Decreases to Member account during the period

Pensions Paid

Contributions Tax

Income Tax

No TFN Excess Contributions Tax

Excess Contributions Tax

Refund Excess Contributions

Division 293 Tax

Insurance Policy Premiums Paid

Management Fees

Member Expenses

Benefits Paid/Transfers Out

Superannuation Surcharge Tax

Internal Transfer Out

Closing balance at 30/06/2022 69,249.18

Members Statement

Barbara Wloszczak 313a South Road Brighton East, Victoria, 3187, Australia

Your Details

Date of Birth: Provided
Age: 69
Tax File Number: Provided
Date Joined Fund: 01/07/2015

Service Period Start Date:

Date Left Fund:

Member Code: WLOBAR00001A
Account Start Date: 01/07/2015

Account Phase: Accumulation Phase

Account Description: Accumulation

Nominated Beneficiaries:

N/A

Nomination Type:

N/A

0.00

Vested Benefits:

Disability Benefit:

Total Death Benefit: 0.00

Current Salary: 0.00

Previous Salary: 0.00

Your Balance

Total Benefits

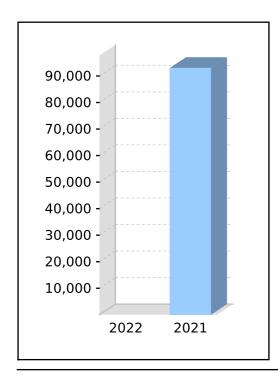
Preservation Components

Preserved

Unrestricted Non Preserved Restricted Non Preserved

Tax Components

Tax Free Taxable



Your Detailed Account Summary

This Year 93,044.03

Opening balance at 01/07/2021

<u>Increases to Member account during the period</u> Employer Contributions

Personal Contributions (Concessional) 77,500.00

Personal Contributions (Non Concessional)

Government Co-Contributions

Other Contributions

Proceeds of Insurance Policies

Transfers In Net Earnings

Internal Transfer In

Decreases to Member account during the period

Pensions Paid

Contributions Tax 11,625.00

Income Tax

No TFN Excess Contributions Tax

Excess Contributions Tax
Refund Excess Contributions

Division 293 Tax

Insurance Policy Premiums Paid

Management Fees

Member Expenses

Benefits Paid/Transfers Out Superannuation Surcharge Tax

Internal Transfer Out 158,919.03

Closing balance at 30/06/2022 0.00

Members Statement

Barbara Wloszczak 313a South Road Brighton East, Victoria, 3187, Australia

Your Details

Date of Birth: Provided
Age: 69
Tax File Number: Provided
Date Joined Fund: 01/07/2015

Service Period Start Date:

Date Left Fund:

Member Code: WLOBAR00002P

Account Start Date: 01/07/2021

Account Phase: Retirement Phase

Account Description: TRIS (Retirement Phase)

Nominated Beneficiaries:

N/A

Nomination Type: N/A

Vested Benefits: 76,346.78

Total Death Benefit: 76,346.78

Current Salary: 0.00
Previous Salary: 0.00

Disability Benefit: 0.00

Your Balance

Total Benefits 76,346.78

Preservation Components

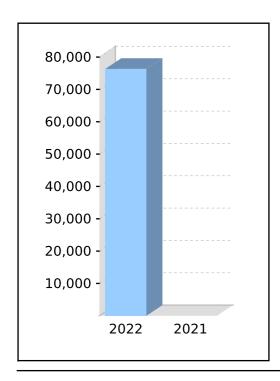
Preserved

Unrestricted Non Preserved 76,346.78

Restricted Non Preserved

Tax Components

Tax Free (24.18%) 18,462.60 Taxable 57,884.18



Your Detailed Account Summary

This Year

Opening balance at 01/07/2021

Increases to Member account during the period

Employer Contributions

Personal Contributions (Concessional)

Personal Contributions (Non Concessional)

Government Co-Contributions

Other Contributions

Proceeds of Insurance Policies

Transfers In

Net Earnings 3,302.75
Internal Transfer In 93,044.03

Decreases to Member account during the period

Pensions Paid 20,000.00

Contributions Tax

Income Tax

No TFN Excess Contributions Tax

Excess Contributions Tax

Refund Excess Contributions

Division 293 Tax

Insurance Policy Premiums Paid

Management Fees

Member Expenses

Benefits Paid/Transfers Out

Superannuation Surcharge Tax

Internal Transfer Out

Closing balance at 30/06/2022 76,346.78

Members Statement

Barbara Wloszczak 313a South Road Brighton East, Victoria, 3187, Australia

Your Details

Date of Birth: Provided 69 Age: Provided Tax File Number: Date Joined Fund: 01/07/2015

Service Period Start Date:

Date Left Fund:

Member Code: WLOBAR00003P Account Start Date: 28/06/2022 Account Phase: Retirement Phase

TRIS (Retirement Phase) 2 Account Description:

Nominated Beneficiaries:

N/A

Nomination Type:

N/A

Vested Benefits:

69,249.18

Total Death Benefit:

69,249.18

Current Salary: Previous Salary: 0.00 0.00

Disability Benefit:

0.00

Your Balance

Total Benefits 69,249.18

Preservation Components

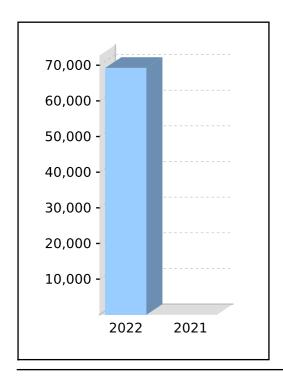
Preserved

Unrestricted Non Preserved 69,249.18

Restricted Non Preserved

Tax Components Tax Free (0.00%)

Taxable 69,249.18



Your Detailed Account Summary

This Year

Opening balance at 01/07/2021

Increases to Member account during the period

Employer Contributions

Personal Contributions (Concessional)

Personal Contributions (Non Concessional)

Government Co-Contributions

Other Contributions

Proceeds of Insurance Policies

Transfers In

Net Earnings 3,374.18 Internal Transfer In 65,875.00

Decreases to Member account during the period

Pensions Paid

Contributions Tax

Income Tax

No TFN Excess Contributions Tax

Excess Contributions Tax

Refund Excess Contributions

Division 293 Tax

Insurance Policy Premiums Paid

Management Fees

Member Expenses

Benefits Paid/Transfers Out

Superannuation Surcharge Tax

Internal Transfer Out

Closing balance at 30/06/2022

69,249.18

Members Statement

Michael Wloszczak 251 Como Parade East Parkdale, Victoria, 3195, Australia

Your Details

Date of Birth: Provided
Age: 44
Tax File Number: Provided
Date Joined Fund: 01/07/2015

Service Period Start Date:

Date Left Fund:

Member Code: WLOMIC00001A
Account Start Date: 01/07/2015

Account Phase: Accumulation Phase

Account Description: Accumulation

Nominated Beneficiaries:

N/A

Nomination Type:

N/A

Vested Benefits:

282,717.05 282,717.05

Total Death Benefit:

0.00

Current Salary: Previous Salary:

0.00

Disability Benefit:

0.00

Your Balance

Total Benefits 282,717.05

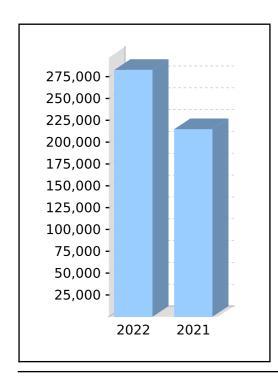
Preservation Components

Preserved 282,717.05

Unrestricted Non Preserved Restricted Non Preserved

Tax Components

Tax Free 81,705.00
Taxable 201,012.05



Your Detailed Account Summary

This Year

Opening balance at 01/07/2021

214,842.90

Increases to Member account during the period

Employer Contributions

Personal Contributions (Concessional) 67,500.00

Personal Contributions (Non Concessional)

Government Co-Contributions

Other Contributions

Proceeds of Insurance Policies

Transfers In

Net Earnings 12,668.61

Internal Transfer In

Decreases to Member account during the period

Pensions Paid

Contributions Tax 10,125.00 Income Tax 2,169.46

No TFN Excess Contributions Tax

Excess Contributions Tax

Refund Excess Contributions

Division 293 Tax

Insurance Policy Premiums Paid

Management Fees

Member Expenses

Benefits Paid/Transfers Out

Superannuation Surcharge Tax

Internal Transfer Out

Closing balance at 30/06/2022 282,717.05

Members Statement

Nadia Włoszczak 251 Como Parade East Parkdale, Victoria, 3195, Australia

Your Details

Date of Birth: Provided 43 Age: Provided Tax File Number: Date Joined Fund: 01/07/2015

Service Period Start Date:

Date Left Fund:

Account Phase:

Member Code: WLONAD00001A

Account Start Date: 01/07/2015

Accumulation

Accumulation Phase

Account Description:

Nominated Beneficiaries:

N/A

Nomination Type:

N/A

Vested Benefits:

148,122.39

Total Death Benefit:

148,122.39

Current Salary: Previous Salary: 0.00 0.00

Disability Benefit:

0.00

Your Balance

Total Benefits 148,122.39

Preservation Components

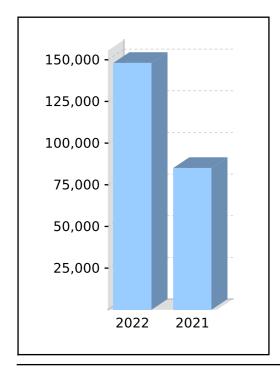
Preserved 148,122.39

Unrestricted Non Preserved Restricted Non Preserved

Tax Components

Tax Free

Taxable 148,122.39



Your Detailed Account Summary

This Year

Opening balance at 01/07/2021

85,090.00

Increases to Member account during the period

Employer Contributions

Personal Contributions (Concessional) 67,500.00

Personal Contributions (Non Concessional)

Government Co-Contributions

Other Contributions

Proceeds of Insurance Policies

Transfers In

Net Earnings 6,793.52

Internal Transfer In

Decreases to Member account during the period

Pensions Paid

Contributions Tax 10,125.00 Income Tax 1,136.13

No TFN Excess Contributions Tax

Excess Contributions Tax

Refund Excess Contributions

Division 293 Tax

Insurance Policy Premiums Paid

Management Fees

Member Expenses

Benefits Paid/Transfers Out

Superannuation Surcharge Tax

Internal Transfer Out

Closing balance at 30/06/2022 148,122.39

Vlos Family Super Fund Members Summary As at 30 June 2022

Michael Wloszczak (Age: 44)

Increases					Decreases						
Opening Balances	Contributions	Transfers In	Net Earnings	Insurance Proceeds	Pensions Paid	Contributions Tax	Taxes Paid	Benefits Paid/ Transfers Out	Insurance Premiums	Member Expenses	Closing Balance
Andrzej Włoszcz	ak (Age: 69)										
WLOAND00001A	- Accumulation										
92,699.40	77,500.00					11,625.00		158,574.40			
WLOAND00002P	- TRIS (Retirement	Phase) - Tax Free:	25.03%								
		92,699.40	3,287.12		20,000.00						75,986.52
WLOAND00003P	- TRIS (Retirement	Phase) 2 - Tax Fre	e: 0.00%								
		65,875.00	3,374.18								69,249.18
92,699.40	77,500.00	158,574.40	6,661.30		20,000.00	11,625.00		158,574.40			145,235.70
Barbara Wloszcz	ak (Age: 69)										
WLOBAR00001A	- Accumulation										
93,044.03	77,500.00					11,625.00		158,919.03			
WLOBAR00002P	- TRIS (Retirement	Phase) - Tax Free:	24.18%								
		93,044.03	3,302.75		20,000.00						76,346.78
WLOBAR00003P	- TRIS (Retirement	Phase) 2 - Tax Fre	e: 0.00%								
		65,875.00	3,374.18								69,249.18
93,044.03	77,500.00	158,919.03	6,676.93		20,000.00	11,625.00		158,919.03			145,595.96

Vios Family Super Fund Members Summary As at 30 June 2022

Increases				Decreases							
Opening Balances	Contributions	Transfers In	Net Earnings	Insurance Proceeds	Pensions Paid	Contributions Tax	Taxes Paid	Benefits Paid/ Transfers Out	Insurance Premiums	Member Expenses	Closing Balance
WLOMIC00001A	- Accumulation										
214,842.90	67,500.00		12,668.61			10,125.00	2,169.46				282,717.05
214,842.90	67,500.00		12,668.61			10,125.00	2,169.46				282,717.05
Nadia Włoszczak	(Age: 43)										
WLONAD00001A	- Accumulation										
85,090.00	67,500.00		6,793.52			10,125.00	1,136.13				148,122.39
85,090.00	67,500.00		6,793.52			10,125.00	1,136.13				148,122.39
485,676.33	290,000.00	317,493.43	32,800.36		40,000.00	43,500.00	3,305.59	317,493.43			721,671.10

60400 - Bank Accounts

2022 Financial Year

Preparer Kelly Fu	Reviewer Kelly Fu	Status	Completed	
Account Code	Description	CY Balance	LY Balance	Change
FINCELAR	Fincelar Bank (InvestSMART PMA)	\$437.90		100%
NAB774333001	NAB Business ***3001	\$356,775.08	\$158,934.55	124.48%
	TOTAL	CY Balance	LY Balance	
		\$357,212.98	\$158,934.55	

Supporting Documents

- O Bank Statement Report Report
- 60400 Fincelar bank account 2022.pdf FINCELAR
- $^{\circ}~$ 60400 NAB bank statements 2022.pdf $_{\tt NAB774333001}$

Standard Checklist

- ☑ Attach Copies of Bank Statements
- ☑ Attach copy of Bank Statement Report
- ☑ Ensure all Balances match Statement Balances at June 30
- ☑ Ensure all Transactions have been entered

Bank Statement Report

For The Period 01 July 2021 to 30 June 2022

Chart Code: 60400 / FINCELAR

Account Name: Fincelar Bank (InvestSMART PMA)

\$ 34,562.10

BSB and Account Number:

Opening Balance - Total Debits + Total Credits = Closing Balance

\$ 35,000.00

None - Manually Input or Import

Data Feed Used

Date	Description	Debit	Credit	Ledger Balance	Statement Balance	Variance
		\$	\$	\$	\$	\$
31/03/2022	PMA Scheme Participation	1.00		(1.00)		
01/04/2022	Initial Funding [INTERNET BILL PAYMNT INTERNET BPAY INVESTSMART PMA 240069973477] [PMA Scheme Participation]		1.00	0.00		
01/04/2022	Initial Funding [INTERNET BILL PAYMNT INTERNET BPAY INVESTSMART PMA 240069973477] [PMA Scheme Participation]		9,999.00	9,999.00		
04/04/2022	B 15 UMAX @ 20.830000	317.40		9,681.60		
04/04/2022	B 6 IAA @ 92.748000	561.44		9,120.16		
04/04/2022	B 18 VEQ @ 59.760000	1,080.63		8,039.53		
04/04/2022	B 6 IVV @ 605.560000	3,638.31		4,401.22		
04/04/2022	B 43 VGS @ 97.150000	4,182.40		218.82		
04/05/2022	IS Fee April 2022	7.05		211.77		
06/06/2022	IS Fee May 22	4.82		206.95		
22/06/2022	Additional Funding [INTERNET BILL PAYMNT INTERNET BPAY INVESTSMART PMA 240069973477]		25,000.00	25,206.95		
23/06/2022	B 921 IOZ @ 26.870000	24,769.05		437.90		
30/06/2022	CLOSING BALANCE			437.90		
		34,562.10	35,000.00			

\$ 437.90

\$ 158,934.55

Bank Statement Report

For The Period 01 July 2021 to 30 June 2022

Chart Code: 60400 / NAB774333001

\$ 117,160.85

Account Name: NAB Business ***3001

BSB and Account Number: 083419 774333001

Opening Balance - Total Debits + Total Credits = Closing Balance

\$ 315,001.38

BGL Bank Data Service

Data Feed Used

Variance	Statement Balance	Ledger Balance	Credit	Debit	Description	Date
\$	\$	\$	\$	\$		
	158,934.55	158,934.55			Opening Balance	01/07/2021
		138,934.55		20,000.00	INTERNET TRANSFER ONLINE Y0525216493 AW Super VLOS FAMILY	09/07/2021
		118,934.55		20,000.00	INTERNET TRANSFER ONLINE P8566918893 BW Super VLOS FAMILY	09/07/2021
	116,653.55	116,653.55		2,281.00	INTERNET BILL PAYMNT INTERNET BPAY TAX OFFICE PAYMENTS 4657122184406760	09/07/2021
	116,643.55	116,643.55		10.00	Account keeping fees	30/07/2021
	116,633.55	116,633.55		10.00	Account keeping fees	31/08/2021
		114,352.55		2,281.00	INTERNET BILL PAYMNT INTERNET BPAY TAX OFFICE PAYMENTS 4657122184406760	30/09/2021
	114,342.55	114,342.55		10.00	Account keeping fees	30/09/2021
	114,332.55	114,332.55		10.00	Account keeping fees	29/10/2021
		107,504.70		6,827.85	INTERNET BILL PAYMNT INTERNET BPAY TAX OFFICE PAYMENTS 002009646902013621	10/11/2021
		106,294.70		1,210.00	INTERNET TRANSFER INTERNET TRANSFER PDK INV43151	10/11/2021
	105,634.70	105,634.70		660.00	INV43151 INTERNET TRANSFER INTERNET TRANSFER PDK INV43152	10/11/2021
	105,264.70	105,264.70		370.00	INV43132 INTERNET BILL PAYMNT INTERNET BPAY Audit Shield 404251227018587	11/11/2021
	105,254.70	105,254.70		10.00	Account keeping fees	30/11/2021
	105,244.70	105,244.70		10.00	Account keeping fees	31/12/2021
	99,679.70	99,679.70		5,565.00	INTERNET BILL PAYMNT INTERNET BPAY TAX OFFICE PAYMENTS 4657122184406760	06/01/2022
	99,669.70	99,669.70		10.00	Account keeping fees	31/01/2022

\$ 356,775.08

Bank Statement Report

Date	Description	Debit \$	Credit \$	Ledger Balance \$	Statement Balance \$	Variance \$
28/02/2022	Account keeping fees	10.00		99,659.70	99,659.70	
31/03/2022	Account keeping fees	10.00		99,649.70	89,649.70	10,000.00
01/04/2022	Initial Funding [INTERNET BILL PAYMNT INTERNET BPAY INVESTSMART PMA 240069973477] [PMA	10,000.00		89,649.70		
01/04/2022	Scheme Participation] INTERNET BILL PAYMNT INTERNET BPAY TAX OFFICE PAYMENTS 4657122184406760	3,923.00		85,726.70	85,726.70	
29/04/2022	Account keeping fees	10.00		85,716.70	85,716.70	
31/05/2022	Account keeping fees	10.00		85,706.70	85,706.70	
08/06/2022	INTERNET TRANSFER ONLINE J6846524982		25,000.00	110,706.70	110,706.70	
14/06/2022	51Capella to ViosS INSTANT CAPE ATO009000016244916ATO 012721		1.38	110,708.08	110,708.08	
22/06/2022	Additional Funding [INTERNET BILL PAYMNT INTERNET BPAY INVESTSMART PMA	25,000.00		85,708.08	85,708.08	
28/06/2022	240069973477] INTERNET TRANSFER ONLINE N3054097067 B		77,500.00	163,208.08		
28/06/2022	WIoszczak Super VLOS MANAGE INTERNET TRANSFER ONLINE P6848901367 A		77,500.00	240,708.08		
28/06/2022	Wloszczak Super VLOS MANAGE INTERNET TRANSFER ONLINE Y3413564067 N		67,500.00	308,208.08		
28/06/2022	Wioszczak Super VLOS MANAGE INTERNET TRANSFER ONLINE D3235071067 M		67,500.00	375,708.08	375,708.08	
30/06/2022	WIOSZCZAK SUPER VLOS MANAGE INTERNET BILL PAYMNT INTERNET BPAY	15,000.00		360,708.08		
30/06/2022	INVESTSMART PMA 240069973477 INTERNET BILL PAYMNT INTERNET BPAY TAX	3,923.00		356,785.08		
30/06/2022	OFFICE PAYMENTS 4657122184406760 Account keeping fees	10.00		356,775.08	356,775.08	
30/06/2022	CLOSING BALANCE			356,775.08	356,775.08	
		117,160.85	315,001.38			



ACN 067 751 759 AFSL 246441

MR MICHAEL WLOSZCZAK + MRS NADIA WLOSZCZAK <VLOS FAMILY SUPER FUND A/C>

Bank Account Movements For the period 1 July 2021 to 30 June 2022

Date	Description	Withdrawals	Deposits	Balance
Account:	Fincelar bank account			
1/07/2021	Opening Balance			0.00
31/03/2022	PMA Scheme Participation		1.00	1.00
31/03/2022	PMA Scheme Participation	1.00		
01/04/2022	Initial Funding		9,999.00	9,999.00
04/04/2022	B 15 UMAX @ 20.830000	317.40		9,681.60
04/04/2022	B 6 IAA @ 92.748000	561.44		9,120.16
04/04/2022	B 18 VEQ @ 59.760000	1,080.63		8,039.53
04/04/2022	B 6 IVV @ 605.560000	3,638.31		4,401.22
04/04/2022	B 43 VGS @ 97.150000	4,182.40		218.82
04/05/2022	IS Fee - April 2022	7.05		211.77
06/06/2022	IS Fee May 22	4.82		206.95
22/06/2022	Additional Funding		25,000.00	25,206.95
23/06/2022	B 921 IOZ @ 26.870000	24,769.05		437.90
30/06/2022	Closing Balance	34,562.10	35,000.00	437.90
	Transactions: 12			





NAB Business Everyday Account

For further information call 13 22 65 for Personal Accounts or 13 10 12 for Business Accounts.

026/013368

ելիլիիքիլիլիլինիինիրիլը ինկարևերումիլիվուին

VLOS FAMILY SUPER FUND 313A SOUTH ROAD BRIGHTON EAST VIC 3187

Account Balance Summary

 Opening balance
 \$89,649.70 Cr

 Total credits
 \$315,001.38

 Total debits
 \$47,876.00

 Closing balance
 \$356,775.08 Cr

Statement starts 1 April 2022 Statement ends 30 June 2022

Outlet Details

South Melbourne Ground Level, 260 Clarendon St South Melbourne VIC 3205

Account Details

ANDRZEJ WŁOSZCZAK BARBARA WŁOSZCZAK MICHAEL WŁOSZCZAK NADIA WŁOSZCZAK ATF VŁOS FAMILY SUPERFUN BUSINESS EVERYDAY AC

BSB number 083-419 Account number 77-433-3001

Transaction Details

Particulars Debits Credits	Balance
Brought forward	89,649.70 Cr
Internet Bpay Tax Office Payments 4657122184406760	85,726.70 Cr
TRANSACTION SUMMARY QUANTITY U/COST FEE	
Electronic Withdrawal 1 \$0.00 \$0.00	
Transaction Fees \$0.00	
•	
Total Fees Charged \$10.00	
Account Fees 10.00	85,716.70 Cr
	85,716.70 Cr
	•
•	
	85,706.70 Cr
Instant Cape	110,706.70 Cr
	110 500 00 6
	110,708.08 Cr
	110,708.08 Cr
1 7	95 709 09 <i>C</i>
,	85,708.08 Cr
Online D3235071067 M Włoszczak Super	
Online N3054097067 B Wloszczak Super	
Vlos Manage	375,708.08 Cr
	Brought forward Internet Bpay Tax Office Payments 4657122184406760

Transaction Details (continued)

Date	Particulars Brought forward			Debits	Credits	Balance 375,708.08 Cr
30 Jun 2022	TRANSACTION SUMMARY	QUANTITY	U/COST	FEE		
	Electronic Deposit	5	\$0.00	\$0.00	Ĭ	
	Electronic Withdrawal	1	\$0.00	\$0.00		
	Transaction Fees Flat Monthly Fee Less Free Eligible Trans.(max 30) Total Fees Charged		\$0.00 \$10.00 \$0.00 \$10.00			
	4657122184406760			3,923.00	I	
	Internet Bpay Investsma 240069973477 Account Fees			•		356,775.08 Cr

Summary of Government Charges

	From 1 July to date	Last year to 30 June
Government		
Withholding tax	\$0.00	\$0.00
Bank Account Debit (BAD) tax	\$0.00	\$0.00

Bank Accounts Debits (BAD) Tax or State Debits Duty has been abolished for all states & territories effective 1/7/2005. Any amount shown on this statement applies to debits processed on or before 30/06/2005. For further information on any applicable rebates, fees or government charges, please refer to the NAB's "A Guide to Fees & Charges" booklet.

Please retain this statement for taxation purposes

Explanatory Notes

Please check all entries and report any apparent error or possible unauthorised transaction immediately.

We may subsequently adjust debits and credits, which may result in a change to your account balance to accurately reflect the obligations between us.

For information on resolving problems or disputes, contact us on 1800 152 015, or ask at any NAB branch.

Statement number 31 Page 2 of 2

NAB Business Everyday Account

For further information call 13 22 65 for Personal Accounts or 13 10 12 for Business Accounts.



026/008433

եգիլքիվքիլիկցիլենիվեցիցրակներիցինկումիկրիգիլե

VLOS FAMILY SUPER FUND 313A SOUTH ROAD BRIGHTON EAST VIC 3187

Account Balance Summary

 Opening balance
 \$105,244.70 Cr

 Total credits
 \$0.00

 Total debits
 \$15,595.00

 Closing balance
 \$89,649.70 Cr

Statement starts 1 January 2022 Statement ends 31 March 2022

Outlet Details

South Melbourne Ground Level, 260 Clarendon St South Melbourne VIC 3205

Account Details

ANDRZEJ WŁOSZCZAK BARBARA WŁOSZCZAK MICHAEL WŁOSZCZAK NADIA WŁOSZCZAK ATF VŁOS FAMILY SUPERFUN BUSINESS EVERYDAY AC

BSB number 083-419 Account number 77-433-3001

For Your Information

Be on the lookout for invoice scams. Criminals can change bank account details on a legitimate invoice to an account controlled by scammers. Criminals may also make a request by email or phone to update bank account details for suppliers or employees. Before actioning, always confirm any changes to payment details by contacting the supplier/employee using a phone number listed on their website or you have on file. Learn how to recognise scams and protect your business by visiting nab.com.au/security.

Transaction Details

Date	Particulars			Debits	Credits	Balance
	Brought forward					105 , 244.70 Cr
6 Jan 2022	Internet Bpay Tax Office Payme 4657122184406760		5	,565.00		99,679.70 Cr
31 Jan 2022	TRANSACTION SUMMARY QUA	ANTITY 1	U/COST \$0.00	FEE \$0.00		
	Transaction Fees Flat Monthly Fee Less Free Eligible Trans.(max 30) Total Fees Charged			\$0.00 \$10.00 \$0.00 \$10.00		
	Account Fees			10.00		99,669.70 Cr
28 Feb 2022	TRANSACTION SUMMARY QUA Transaction Fees Flat Monthly Fee Less Free Eligible Trans.(max 30) Total Fees Charged	ANTITY	U/COST	FEE \$0.00 \$10.00 \$0.00 \$10.00		
30 Mar 2022	Account Fees Investsmart Pma	••••••	••••••••••	10.00	1	99,659.70 Cr
	240069973477	•••••	10	,000.00		89,659.70 Cr
31 Mar 2022	TRANSACTION SUMMARY QUA Electronic Withdrawal	ANTITY 1	U/COST \$0.00	FEE \$0.00		
	Transaction Fees Flat Monthly Fee			\$0.00 \$10.00		
	Carried forward					89,659.70 Cr

Transaction Details (continued)

Date	Particulars Brought forward	Debits	Credits	Balance 89,659.70 Cr
	Less Free Eligible Trans.(max 30) Total Fees Charged	\$0.00 \$10.00		62,639.70 CI
	Account Fees	10.00	I	89,649.70 Cr

Summary of Government Charges

	From 1 July to date	Last year to 30 June
Government		
Withholding tax	\$0.00	\$0.00
Bank Account Debit (BAD) tax	\$0.00	\$0.00

Bank Accounts Debits (BAD) Tax or State Debits Duty has been abolished for all states & territories effective 1/7/2005. Any amount shown on this statement applies to debits processed on or before 30/06/2005. For further information on any applicable rebates, fees or government charges, please refer to the NAB's "A Guide to Fees & Charges" booklet.

Please retain this statement for taxation purposes

Explanatory Notes

Please check all entries and report any apparent error or possible unauthorised transaction immediately.

We may subsequently adjust debits and credits, which may result in a change to your account balance to accurately reflect the obligations between us.

For information on resolving problems or disputes, contact us on 1800 152 015, or ask at any NAB branch.

Statement number 30 Page 2 of 2



NAB Business Everyday Account

For further information call 13 22 65 for Personal Accounts or 13 10 12 for Business Accounts.



026/001183

ելիլիվ իրիլիլի հերին իրավական հերաժիլի վարական

VLOS FAMILY SUPER FUND 313A SOUTH ROAD BRIGHTON EAST VIC 3187

Account Balance Summary

 Opening balance
 \$114,342.55
 Cr

 Total credits
 \$0.00

 Total debits
 \$9,097.85

 Closing balance
 \$105,244.70
 Cr

Statement starts 1 October 2021 Statement ends 31 December 2021

Outlet Details

South Melbourne Ground Level, 260 Clarendon St South Melbourne VIC 3205

Account Details

ANDRZEJ WŁOSZCZAK BARBARA WŁOSZCZAK MICHAEL WŁOSZCZAK NADIA WŁOSZCZAK ATF VŁOS FAMILY SUPERFUN BUSINESS EVERYDAY AC

BSB number 083-419 Account number 77-433-3001

Transaction Details

Date	Particulars			Debits	Credits	Balance
1 Oct 2021	Brought forward					114,342.55 Cr
29 Oct 2021	TRANSACTION SUMMARY QU.	ANTITY	U/COST	FEE		
	Electronic Withdrawal	1	\$0.00	\$0.00		
	Transaction Fees			\$0.00		
	Flat Monthly Fee			\$10.00		
	Less Free Eligible Trans (max 30)			\$0.00		
	Total Fees Charged			\$10.00		
	Account Fees	••••••		10.00	l	114,332.55 Cr
10 Nov 2021	1 /					
	002009646902013621					
	Internet Transfer Pdk INV43152					105 (04 50 (0
11 Nov. 2021	Internet Transfer Pdk INV43151	•••••	•••••	1,210.00		105,634.70 Cr
11 NOV 2021	Internet Bpay Audit Shield 404251227018587			. 370.00		105,264.70 Cr
30 Nov 2021	TRANSACTION SUMMARY OU.	A N 17171737	LICOST	FEE		
30 INOV 2021	Electronic Withdrawal	ANTITY 4	U/COST \$0.00	\$0.00	l l	
	Transaction Fees	4	φυ.υυ	\$0.00		
	Flat Monthly Fee			\$0.00 \$10.00		
	Less Free Eligible Trans.(max 30)			\$0.00		
	Total Fees Charged			\$10.00		
	Account Fees	•••••	••••	10.00	l	105,254.70 Cr
31 Dec 2021	TRANSACTION SUMMARY QU.	ANTITY	U/COST	FEE		
	Transaction Fees			\$0.00		
	Flat Monthly Fee			\$10.00		
	Less Free Eligible Trans.(max 30)			\$0.00		
	Total Fees Charged			\$10.00		
	Account Fees	•••••		10.00		105,244.70 Cr
						•



NAB Business Everyday Account

For further information call 13 22 65 for Personal Accounts or 13 10 12 for Business Accounts.



026/013723

ելիլիվ իկիկովի եմ իվելիում երինի մի հրաժիկի վորին

VLOS FAMILY SUPER FUND 313A SOUTH ROAD BRIGHTON EAST VIC 3187

Account Balance Summary

 Opening balance
 \$158,934.55
 Cr

 Total credits
 \$0.00

 Total debits
 \$44,592.00

 Closing balance
 \$114,342.55
 Cr

Statement starts 1 July 2021 Statement ends 30 September 2021

Outlet Details

South Melbourne Ground Level, 260 Clarendon St South Melbourne VIC 3205

Account Details

ANDRZEJ WŁOSZCZAK BARBARA WŁOSZCZAK MICHAEL WŁOSZCZAK NADIA WŁOSZCZAK ATF VŁOS FAMILY SUPERFUN BUSINESS EVERYDAY AC

BSB number 083-419 Account number 77-433-3001

Transaction Details

1 Talisaction	Details			
Date	Particulars	Debits	Credit	s Balance
	Brought forward			158,934.55 Cr
9 Jul 2021	Internet Bpay Tax Office Payments			
	4657122184406760	2,281.00		
	Online Y0525216493 Aw Super	20,000,00		
	Vlos Family Online P8566918893 Bw Super	20,000.00		
	Vlos Family	20,000.00		116,653.55 Cr
30 Jul 2021	TRANSACTION SUMMARY QUANTITY	U/COST	FEE	,
30 Jul 2021	Electronic Withdrawal	\$0.00	\$0.00	
	Transaction Fees	φυ.υυ	\$0.00	
	Flat Monthly Fee		\$10.00 \$10.00	
	Total Fees Charged		\$10.00	
	Account Fees	10.00		116,643.55 Cr
31 Aug 2021	TRANSACTION SUMMARY QUANTITY	U/COST	FEE	
31 7105 2021	Transaction Fees	0/0001	\$0.00	
	Flat Monthly Fee		\$10.00	
	Total Fees Charged		\$10.00	
	Account Fees	10.00		116,633.55 Cr
30 Sep 2021	TRANSACTION SUMMARY QUANTITY	U/COST	FEE	
Г	Transaction Fees	-,	\$0.00	
	Flat Monthly Fee		\$10.00	
	Total Fees Charged		\$10.00	
	Internet Bpay Tax Office Payments			
	4657122184406760	2,281.00		
	Account Fees			114,342.55 Cr
				•

61800 - Distributions Receivable

2022 Financial Year

Preparer Kelly Fu	Reviewer Kelly Fu	Status	s Completed	
Account Code	Description	CY Balance	LY Balance	Change
5153CAPELL	51-53 Capella Crescent Unit Turst	\$50,296.99	\$40,031.35	25.64%
IAA.AX	Ishares Asia 50 Etf	\$4.30		100%
IOZ.AX	Ishares Core S&p/asx 200 Etf	\$565.10		100%
IVV.AX	Ishares S&p 500 Etf	\$12.51		100%
UMAX.AX	Betashares S&p 500 Yield Maximiser Fund (managed Fund)	\$5.23		100%
VEQ.AX	Vanguard Ftse Europe Shares Etf	\$16.07		100%
VGS.AX	Vanguard Msci Index International Shares Etf	\$23.58		100%
	TOTAL	CY Balance	LY Balance	
		\$50,923.78	\$40,031.35	

Supporting Documents

- O General Ledger (Report)
- $^{\circ}~$ 61800 Distribution receivable 51-53 Capella Cres UT 2022.pdf
- o 61800 Distribution receivable InvestSMART 2022.pdf

Standard Checklist

Review aging of amounts receivable and comment on any delay in payment.

General Ledger

As at 30 June 2022

Transaction Date	Description	Units	Debit	Credit	Balance \$
Distributions Re	eceivable (61800)				
51-53 Capella	Crescent Unit Turst (5153CAPELL)				
01/07/2021	Opening Balance				40,031.35 DR
08/06/2022	INTERNET TRANSFER ONLINE J6846524982 51Capella to ViosS INSTANT CAPE			25,000.00	15,031.35 DR
30/06/2022	Distn income		35,265.64		50,296.99 DR
			35,265.64	25,000.00	50,296.99 DR
Ishares Asia 5	0 Etf (IAA.AX)				
30/06/2022			4.30		4.30 DR
			4.30		4.30 DR
Ishares Core S	S&p/asx 200 Etf (IOZ.AX)				
30/06/2022			565.10		565.10 DR
			565.10		565.10 DR
Ishares S&p 5	00 Etf (IVV.AX)				
30/06/2022			12.51		12.51 DR
			12.51		12.51 DR
Betashares S&	 &p 500 Yield Maximiser Fund (managed Fund) (UMAX	(.AX)			
30/06/2022			5.23		5.23 DR
			5.23		5.23 DR
Vanguard Ftse	E Europe Shares Etf (VEQ.AX)				
30/06/2022			16.07		16.07 DR
			16.07		16.07 DR
Vanguard Msc	i Index International Shares Etf (VGS.AX)				
30/06/2022	· · ·		23.58		23.58 DR
			23.58		23.58 DR

Total Debits: 35,892.43

Total Credits: 25,000.00

51-53 CAPELLA CRESCENT UNIT TRUST

ABN: 90 776 770 228

BALANCE SHEET

FOR THE YEAR ENDED 30 JUNE 2022

	Note	2022 \$	2021 \$
CURRENT ASSETS		·	·
Cash on Hand		10.00	10.00
NAB **6981		6,034.24	1,860.36
TOTAL CURRENT ASSETS	-	6,044.24	1,870.36
NON-CURRENT ASSETS			
Property, plant and equipment	3	1,376,544.34	1,376,544.34
TOTAL NON-CURRENT ASSETS	-	1,376,544.34	1,376,544.34
TOTAL ASSETS	_	1,382,588.58	1,378,414.70
CURRENT LIABILITIES		, ,	•
Provision for GST		2,761.60	2,463.00
Brougham Super Fund		50,296.99	40,031.35
Vlos Family Super Fund		50,296.99	40,031.35
TOTAL CURRENT LIABILITIES	-	103,355.58	82,525.70
NON-CURRENT LIABILITIES			
Loans - NAB Market Loan **9550		138,960.00	155,616.00
Loans - NAB Market Loan **3202		660,000.00	660,000.00
Loans - Instant Marquee Unit Trust		263.00	263.00
TOTAL NON-CURRENT LIABILITIES	-	799,223.00	815,879.00
TOTAL LIABILITIES	-	902,578.58	898,404.70
NET ASSETS	-	480,010.00	480,010.00
EQUITY			
480,010 Ordinary Units of \$1		480,010.00	480,010.00
TOTAL EQUITY	=	480,010.00	480,010.00



ACN 067 751 759 AFSL 246441

MR MICHAEL WLOSZCZAK + MRS NADIA WLOSZCZAK < VLOS FAMILY SUPER FUND A/C>

Investment Income Detailed Report

For the period 1 July 2021 to 30 June 2022

Tax Effective Date	Description	Income Received	Franked Dividends	Unfranked Dividends	Franking Credits	TFN Credits	Net Foreign Income	Foreign Credits
Distribution	1							
Betashares S	&P 500 Yield Maximiser Fund (Managed Fund) - Betashares S&P 500	Yield Maximiser	(Managed Fund) (ASX:UMAX)				
30/06/2022	UMAX AUD DRP	\$5.23	-	-	-	-	-	-
	Total	\$5.23	\$0.00	\$0.00	\$0.00	\$0.00	\$0.00	\$0.00
Ishares Asia 5	50 ETF - Ishares Asia 50 ETF (ASX:IAA)							
30/06/2022	IAA AUD DRP	\$4.30	-	-	-	-	-	-
	Total	\$4.30	\$0.00	\$0.00	\$0.00	\$0.00	\$0.00	\$0.00
Ishares Core	S&P/ASX 200 ETF - Ishares Core S&P/ASX 200 ETF (ASX:IOZ)							
30/06/2022	IOZ AUD DRP	\$565.10	-	-	-	-	-	-
	Total	\$565.10	\$0.00	\$0.00	\$0.00	\$0.00	\$0.00	\$0.00
Ishares S&P 5	500 ETF - Ishares S&P 500 ETF (ASX:IVV)							
30/06/2022	IVV AUD DRP	\$12.51	-	-	-	-	-	-
	Total	\$12.51	\$0.00	\$0.00	\$0.00	\$0.00	\$0.00	\$0.00
Vanguard Fts	e Europe Shares ETF - Vanguard Ftse Europe Shares ETF (ASX:VEC	()						
30/06/2022	VEQ AUD DRP	\$16.07	-	-	-	-	-	-
	Total	\$16.07	\$0.00	\$0.00	\$0.00	\$0.00	\$0.00	\$0.00
Vanguard MS	CI Index International Shares ETF - Vanguard MSCI Index Internation	nal Shares ETF (A	ASX:VGS)					
30/06/2022	VGS AUD DRP	\$23.58	-	-	-	-	-	-
	Total	\$23.58	\$0.00	\$0.00	\$0.00	\$0.00	\$0.00	\$0.00
	NOTE: as the tax components are not always recorded for each distril	\$626.79	\$0.00	\$0.00	\$0.00	\$0.00	\$0.00	\$0.00

NOTE: as the tax components are not always recorded for each distribution event, please refer to the Distribution Reconciliation Report for distribution tax details

all distributions not received by 30/6/2022.

68000 - Sundry Debtors

2022 Financial Year

Preparer Kelly Fu	Reviewer Kelly Fu	Status Completed			
Account Code	Description	CY Balance	LY Balance	Change	
68000	Sundry Debtors	\$15,000.00		100%	
	TOTAL	CY Balance	LY Balance	-	
		\$15,000.00			

Supporting Documents

- O General Ledger Report
- $^{\circ}~$ 68000 Fund invested not presented in bank as at 30.6.2022.pdf

Standard Checklist

☑ Match to Source Documentation

General Ledger

As at 30 June 2022

Transaction Date	Description	Units	Debit	Credit	Balance \$
Sundry Debtors	<u>s (68000)</u>				
Sundry Debto	<u>rs (68000)</u>				
30/06/2022	INTERNET BILL PAYMNT INTERNET BPAY INVESTSMART PMA 240069973477		15,000.00		15,000.00 DR
	_		15,000.00		15,000.00 DR

Total Debits: 15,000.00

Total Credits: 0.00

Transaction Details (continued)

Date	Particulars Brought forward				Debits	Credits	Balance 375,708.08 Cr
30 Jun 2022	TRANSACTION SU	JMMARY	QUANTITY	U/COST	FEE		
	Electronic Deposi	it	5	\$0.00	\$0.00	Ĭ	
	Electronic Withd	rawal	1	\$0.00	\$0.00		
	Transaction Fees		\$0.00	ſ			
	Flat Monthly Fee		\$10.00				
	Less Free Eligible	\$0.00					
	Total Fees Charge	d	\$10.00				
	Internet Bpay 4657122184406760		e Payments		3 923 00	Į	
		Investsma		•••••	3,923.00		
	240069973477			1	5,000.00		
	Account Fees	•••••			10.00		356,775.08 Cr

\$15,000 not presented in Ficelar bank account as at 30.6.2022. - treat as Sundry Debtors.

Summary of Government Charges

	From 1 July to date	Last year to 30 June
Government		
Withholding tax	\$0.00	\$0.00
Bank Account Debit (BAD) tax	\$0.00	\$0.00
Bank Accounts Debits (BAD) Tax o	r State Debits Duty	has been
abolished for all states & territories	effective 1/7/2005. A	ny amount showi

on this statement applies to debits processed on or before 30/06/2005. For further information on any applicable rebates, fees or government charges, please refer to the NAB's "A Guide to Fees & Charges" booklet. Please retain this statement for taxation purposes

Explanatory Notes

Please check all entries and report any apparent error or possible unauthorised transaction immediately.

We may subsequently adjust debits and credits, which may result in a change to your account balance to accurately reflect the obligations between us.

For information on resolving problems or disputes, contact us on 1800 152 015, or ask at any NAB branch.

Statement number 31 Page 2 of 2



ACN 067 751 759 AFSL 246441

MR MICHAEL WLOSZCZAK + MRS NADIA WLOSZCZAK <VLOS FAMILY SUPER FUND A/C>

Bank Account Movements For the period 1 July 2021 to 30 June 2022

Date	Description	Withdrawals	Deposits	Balance
Account:	Fincelar bank account			
1/07/2021	Opening Balance			0.00
31/03/2022	PMA Scheme Participation		1.00	1.00
31/03/2022	PMA Scheme Participation	1.00		
01/04/2022	Initial Funding		9,999.00	9,999.00
04/04/2022	B 15 UMAX @ 20.830000	317.40		9,681.60
04/04/2022	B 6 IAA @ 92.748000	561.44		9,120.16
04/04/2022	B 18 VEQ @ 59.760000	1,080.63		8,039.53
04/04/2022	B 6 IVV @ 605.560000	3,638.31		4,401.22
04/04/2022	B 43 VGS @ 97.150000	4,182.40		218.82
04/05/2022	IS Fee - April 2022	7.05		211.77
06/06/2022	IS Fee May 22	4.82		206.95
22/06/2022	Additional Funding		25,000.00	25,206.95
23/06/2022	B 921 IOZ @ 26.870000	24,769.05		437.90
30/06/2022	Closing Balance	34,562.10	35,000.00	437.90
	Transactions: 12			

78200 - Units in Listed Unit Trusts (Australian)

2022 Financial Year

Preparer Kelly Fu	Preparer Kelly Fu		y Fu	Status Completed			
Account Code	Description	CY Units	CY Balance	LY Units	LY Balance	Change	
IAA.AX	Ishares Asia 50 Etf	6.000000	\$546.48			100%	
IOZ.AX	Ishares Core S&p /asx 200 Etf	921.000000	\$24,959.10			100%	
IVV.AX	Ishares S&p 500 Etf	6.000000	\$3,305.58			100%	
UMAX.AX	Betashares S&p 500 Yield Maximiser Fund (managed Fund)	15.000000	\$289.80			100%	
VEQ.AX	Vanguard Ftse Europe Shares Etf	18.000000	\$998.28			100%	
VGS.AX	Vanguard Msci Index International Shares Etf	43.000000	\$3,810.23			100%	
	TOTAL	CY Units	CY Balance	LY Units	LY Balance	-	
:		1009.000000	\$33,909.47				

Supporting Documents

- O Investment Movement Report Report
- o 78200, 78400 Portfolio holding balance at 30.6.2022.pdf

Standard Checklist

- ☑ Attach copies of Statements and Source Documentation
- ☑ Attach Investment Movement Report
- ☑ Ensure all Investments are valued correctly at June 30
- $\ensuremath{\square}$ Ensure the investment is in accordance with the Fund's investment strategy
- ☑ Ensure the investment is in accordance with the SIS Act

Investment Movement Report

As at 30 June 2022

Investment	Opening Balance		Additio	ns		Disposals		C	losing Balance	
	Units	Cost	Units	Cost	Units	Cost	Accounting Profit/(Loss)	Units	Cost	Market Value
Bank Accounts										
Fincelar Bank	(InvestSMART PM	ΛA)								
				35,000.00		(34,562.10)			437.90	437.90
NAB Busines	s ***3001									
		158,934.55		315,001.38		(117,160.85)			356,775.08	356,775.08
		158,934.55		350,001.38		(151,722.95)			357,212.98	357,212.98
Units in Listed U	Init Trusts (Austra	alian)								
UMAX.AX - B	etashares S&p 500	Yield Maximiser Fo	und (managed Fเ	und)						
			15.00	317.40				15.00	317.40	289.80
IAA.AX - Isha	res Asia 50 Etf									
			6.00	561.44				6.00	561.44	546.48
IOZ.AX - Isha	res Core S&p/asx 2	200 Etf								
			921.00	24,769.05				921.00	24,769.05	24,959.10
IVV.AX - Isha	res S&p 500 Etf									
			6.00	3,638.31				6.00	3,638.31	3,305.58
VEQ.AX - Va	nguard Ftse Europe	e Shares Etf								
			18.00	1,080.63				18.00	1,080.63	998.28
VGS.AX - Va	nguard Msci Index	International Shares	s Etf							
			43.00	4,182.40				43.00	4,182.40	3,810.23
				34,549.23					34,549.23	33,909.47
Units in Unlisted	l Unit Trusts (Aus	tralian)								
5153CAPELL	51-53 Capella Cı	rescent Unit Turst								
	240,005.00	240,005.00						240,005.00	240,005.00	301,733.09

Investment Movement Report

As at 30 June 2022

Investment Opening		Balance Additions			Disposals			Closing Balance		
-	Units	Cost	Units	Cost	Units	Cost	Accounting Profit/(Loss)	Units	Cost	Market Value
VLOS_PM	IA - PMA Scheme A	sset								
			1.00	1.00				1.00	1.00	1.00
		240,005.00		1.00					240,006.00	301,734.09
		398,939.55		384,551.61		(151,722.95)			631,768.21	692,856.54



FUNDS MANAGEMENT LTD.

ACN 067 751 759 AFSL 246441

MR MICHAEL WLOSZCZAK + MRS NADIA WLOSZCZAK < VLOS FAMILY SUPER FUND A/C>

Investment Summary as at 30 June 2022

Investment	Units	Average Cost Price	Market Price	Accounting Cost	Market Value	Unrealised Accounting Gain/(Loss)	Accounting Gain/(Loss) (%)	Portfolio Weight (%)
<u>Bank</u>								
Fincelar bank account				437.90	437.90			1.27%
				437.90	437.90		,	1.27%
Listed Securities Market								
Ishares Asia 50 ETF - Ishares Asia 50 ETF (ASX:IAA)	6.00000	93.5733	91.0800	561.44	546.48	(14.96)	(2.66)%	1.59%
Ishares Core S&P/ASX 200 ETF - Ishares Core S&P/ASX 200 ETF (ASX:IOZ)	921.00000	26.8936	27.1000	24,769.05	24,959.10	190.05	0.77%	72.66%
Ishares S&P 500 ETF - Ishares S&P 500 ETF (ASX:IVV)	6.00000	606.3850	550.9300	3,638.31	3,305.58	(332.73)	(9.15)%	9.62%
Betashares S&P 500 Yield Maximiser Fund (Managed Fund) - Betashares S&P 500 Yield Maximiser (Managed Fund) (ASX:UMAX)	15.00000	21.1600	19.3200	317.40	289.80	(27.60)	(8.70)%	0.84%
Vanguard Ftse Europe Shares ETF - Vanguard Ftse Europe Shares ETF (ASX:VEQ)	18.00000	60.0350	55.4600	1,080.63	998.28	(82.35)	(7.62)%	2.91%
Vanguard MSCI Index International Shares ETF - Vanguard MSCI Index International Shares ETF (ASX:VGS)	43.00000	97.2651	88.6100	4,182.40	3,810.23	(372.17)	(8.90)%	11.09%
,				34,549.23	33,909.47	(639.76)	(1.85)%	98.72%
Unlisted Market								
PMA Scheme Asset	1.00000	1.0000	1.0000	1.00	1.00	0.00	0.00%	- %
				1.00	1.00	0.00	0.00%	- %
			_	34,988.13	34,348.37	(639.76)	(1.83)%	100.00%

The accounting cost is the original cost base adjusted by any subsequent capital call/improvement or capital return transactions. In many cases, it is not the same as the adjusted or reduced cost base, or the reset cost base resulting from the CGT relief. To view the tax cost base and unrealised gain/(loss) for tax purposes refer to the Unrealised Capital Gains Report or change the report parameter to tax cost base.

78400 - Units in Unlisted Unit Trusts (Australian)

2022 Financial Year

Preparer Kelly Fu

Account Code	Description	CY Units	CY Balance	LY Units	LY Balance	Change

Status Completed

Reviewer Kelly Fu

TOTAL	CY Units	CY Balance	LY Units	LY Balance
	240006.000000	\$301,734.09	240005.000000	\$301,733.09

Supporting Documents

o 78200, 78400 - Portfolio holding balance at 30.6.2022.pdf

Asset

o 78400 - Valuation 2022.pdf

Standard Checklist

- ☑ Attach copies of Statements and Source Documentation
- ☐ Attach Investment Movement Report
- ☑ Ensure all Investments are valued correctly at June 30
- ☑ Ensure the investment is in accordance with the Fund's investment strategy
- ☑ Ensure the investment is in accordance with the SIS Act



FUNDS MANAGEMENT LTD.

ACN 067 751 759 AFSL 246441

MR MICHAEL WLOSZCZAK + MRS NADIA WLOSZCZAK < VLOS FAMILY SUPER FUND A/C>

Investment Summary as at 30 June 2022

Investment	Units	Average Cost Price	Market Price	Accounting Cost	Market Value	Unrealised Accounting Gain/(Loss)	Accounting Gain/(Loss) (%)	Portfolio Weight (%)
<u>Bank</u>								
Fincelar bank account				437.90	437.90			1.27%
				437.90	437.90		•	1.27%
Listed Securities Market								
Ishares Asia 50 ETF - Ishares Asia 50 ETF (ASX:IAA)	6.00000	93.5733	91.0800	561.44	546.48	(14.96)	(2.66)%	1.59%
Ishares Core S&P/ASX 200 ETF - Ishares Core S&P/ASX 200 ETF (ASX:IOZ)	921.00000	26.8936	27.1000	24,769.05	24,959.10	190.05	0.77%	72.66%
Ishares S&P 500 ETF - Ishares S&P 500 ETF (ASX:IVV)	6.00000	606.3850	550.9300	3,638.31	3,305.58	(332.73)	(9.15)%	9.62%
Betashares S&P 500 Yield Maximiser Fund (Managed Fund) - Betashares S&P 500 Yield Maximiser (Managed Fund) (ASX:UMAX)	15.00000	21.1600	19.3200	317.40	289.80	(27.60)	(8.70)%	0.84%
Vanguard Ftse Europe Shares ETF - Vanguard Ftse Europe Shares ETF (ASX:VEQ)	18.00000	60.0350	55.4600	1,080.63	998.28	(82.35)	(7.62)%	2.91%
Vanguard MSCI Index International Shares ETF - Vanguard MSCI Index International Shares ETF (ASX:VGS)	43.00000	97.2651	88.6100	4,182.40	3,810.23	(372.17)	(8.90)%	11.09%
				34,549.23	33,909.47	(639.76)	(1.85)%	98.72%
Unlisted Market								
PMA Scheme Asset	1.00000	1.0000	1.0000	1.00	1.00	0.00	0.00%	- %
				1.00	1.00	0.00	0.00%	- %
				34,988.13	34,348.37	(639.76)	(1.83)%	100.00%

The accounting cost is the original cost base adjusted by any subsequent capital call/improvement or capital return transactions. In many cases, it is not the same as the adjusted or reduced cost base, or the reset cost base resulting from the CGT relief. To view the tax cost base and unrealised gain/(loss) for tax purposes refer to the Unrealised Capital Gains Report or change the report parameter to tax cost base.

51-53 CAPELLA CRESCENT UNIT TRUST

ABN: 90 776 770 228

BALANCE SHEET

FOR THE YEAR ENDED 30 JUNE 2022

	Note	2022	2021
CURRENT ASSETS Cash on Hand NAB **6981		\$ 10.00 6,034.24	\$ 10.00 1,860.36
TOTAL CURRENT ASSETS NON-CURRENT ASSETS Property, plant and equipment	3	6,044.24	1,870.36 1,376,544.34
TOTAL NON-CURRENT ASSETS	revalue to \$1,500,000 per		1,376,544.34
TOTAL ASSETS CURRENT LIABILITIES	council rates \$1,260,000 but leave as same as last y	<u> </u>	1,378,414.70
Provision for GST Brougham Super Fund Vlos Family Super Fund		2,761.60 50,296.99 50,296.99	2,463.00 40,031.35 40,031.35
TOTAL CURRENT LIABILITIES NON-CURRENT LIABILITIES Loans - NAB Market Loan **9550 Loans - NAB Market Loan **3202 Loans - Instant Marquee Unit Trust	<u>-</u>	103,355.58 138,960.00 660,000.00 263.00	82,525.70 155,616.00 660,000.00 263.00
TOTAL NON-CURRENT LIABILIT	TIES -	799,223.00	815,879.00
TOTAL LIABILITIES	_	902,578.58	898,404.70
NET ASSETS	_ _	480,010.00	480,010.00
EQUITY 480,010 Ordinary Units of \$1		480,010.00	480,010.00
TOTAL EQUITY	_	480,010.00	480,010.00
=	480,010 units @ 50% 240,005 x \$1.257195 \$301,733.09 c 78400	\$480,010 +\$123,456 =\$603,466 \$603,466/480,010 ut =\$1.257195/unit same as last year	nits



City of Kingston PO Box 1000, Mentone, VIC 3194

Rates & Valuation **Notice**

NOTICE FOR PERIOD 1 JULY 2022 TO 30 JUNE 2023



031 0018528

51 Capella Cr MOORABBIN VIC 3189 TAY INVOICE ABN 80 640 377 247 kingston.vic.gov.au % 1300 653 356 BBB 131 450 ☑ info @kingston.vic.gov.au d cityofkingston

PAY ONLINE

kingston.vic.gov.au/pay-rates

1 NOTICE SUMMARY

ASSESSMENT 138544/0 NUMBER

DATE 15/07/2022 ISSUED

TOTAL AMOUNT PAYABLE \$1,930,45

INCLUDES THE FOLLOWING TOTAL REBATES

\$0.00

ARREARS OUTSTANDING

\$0.00

Interest may be charged on outstanding arrears from 1 July 2022.

PROPERTY DETAILS

MOORABBIN VIC 3189

Council Rate & Charges 2022/2023 General Rate = CIV x 0.0016917 rate in \$ Municipal Charge

Total Council Rate & Charges 2022/2023

Victorian Government Fire Services Property Levy 2022/2023 FRV Industrial Rate = CIV X .000836 rate in \$ FRV Industrial Fire Services Property Levy-Fixed

Total Victorian Government Fire Services Property Levy 2022/2023

ΤΟΤΔΙ

\$1,065,77

\$1,165,77

\$526.68

\$100.00

\$238.00 \$764.68 \$1,930.45

\$550,000 \$630,000 NET ANNUAL VALUE

DESCRIPTION 51 Capella Crescent

SITE VALUE

\$38,000 OPERATIVE VALUATION DATE

CAPITAL IMPROVED VALUE

1 July 2022 LEVEL OF VALUE DATE 1 January 2022

LAND USE (FOR FSPL) Industrial AVPCC 320 - General Purpose

Warehouse

• PAYMENTS AND OWNERSHIP CHANGES MADE AFTER 1 JULY 2022 MAY NOT BE SHOWN IN THIS NOTICE

Payments and ownership changes made after 18 July 2022 may not be shown on this notice.

PAYMENT OPTIONS PAY BY INSTALMENTS

30 SEPTEMBER 2022 \$482.65

> 30 NOVEMBER 2022 \$482.60

28 FEBRUARY 2023 \$482.60 21 MAY 2022

HDAY

M018528Q02

١N

City of KINGSTON

\$482.60

To take up the instalment ontion please make the first payment by 30 September, 2022. Your first instalment

(if any).

will include any arrears outstanding PAY A LUMP SUM Take up this option by paying the total amount in one easy transaction.

\$1,930,45

Scan to pay Pay in full or choose

flexible instalment options that suit you.



Scan the QR code or visit payble kingston.vic.gov.au to and see weekly, fortnightly or monthly instalment aptic

• SEE OVERLEAF FOR OTHER PAYMENT OPTIONS AND DETAILS

Post Billogu

BILLER CODE

0013 8544 0

131 814

0327

REF

Due date 15 February 2023

Register to receive your notice via email

Go to kingston.vic.gov.au/e-rates

BPAY

BILLER CODE

1385 440

8938

REF

Rates payment slip

IF PAYING BY MAIL, RETURN THIS SLIP WITH YOUR REMITTANCE

ASSESSMENT NUMBER: 138544/0

RATEPAYER:

Instant Marquees Pty Ltd

PROPERTY DESCRIPTION-

51 Capella Crescent, MOORABBIN VIC 3189

INSTALMENT \$482.65



FULL PAYMENT \$1,930.45

INTERNAL USE ONLY

Payble

flexible payment

Use your mobile phone to scan and view your

options or visit payble.

kingston.vic.gov.au

ARREARS ONLY \$0.00

*327 001385440

*327 001385440

1300 276 468

BILLER CODE

8938

REE

1385 440



City of Kingston PO Box 1000, Mentone, VIC 3194

Rates & Valuation Notice

NOTICE FOR PERIOD 1 JULY 2022 TO 30 JUNE 2023



031 0018528

Instant Marquees Ptv Ltd 51 Capella Cr MOORABBIN VIC 3189

kingston.vic.gov.au % 1300 653 356 FMR 131 450 ☑ info @kingston.vic.gov.au @ cityofkingston

TAX INVOICE

ABN 80 640 377 247

PAY ONLINE kingston.vic.gov.au/pay-rates

\$1.065.77

\$1,165,77

\$526.68

\$238.00

\$764.68

\$100.00

1 NOTICE SUMMARY

ASSESSMENT 138545/7 NUMBER DATE 15/07/2022

TOTAL AMOUNT PAYABLE

\$1,930.45 INCLUDES THE FOLLOWING

TOTAL PERATES \$0.00

ISSUED

ARREARS OUTSTANDING

\$0.00

Interest may be charged on outstanding arrears from 1 July 2022.

Council Rate & Charges 2022/2023 General Rate = CIV x 0.0016917 rate in \$

Municipal Charge Total Council Rate & Charges 2022/2023

Victorian Government Fire Services Property Levy 2022/2023 FRV Industrial Rate = CIV X .000836 rate in \$

FRV Industrial Fire Services Property Levy-Fixed Total Victorian Government Fire Services Property Levy 2022/2023

TOTAL

\$1,930,45

Payments and ownership changes made after 18 July 2022 may not be shown on this notice.

new

BPOINT

8938

1385 457

1300 276 468

BILLER CODE

PROPERTY DETAILS

DESCRIPTION 53 Capella Crescent.

MOORABBIN VIC 3189 SITE VALUE

\$550,000 CAPITAL IMPROVED VALUE \$630,000

NET ANNUAL VALUE \$38,000 OPERATIVE VALUATION DATE

1 July 2022 LEVEL OF VALUE DATE 1 January 2022 LAND USE (FOR FSPL)

Industrial

AVPCC 320 - General Purpose Warehouse

• PAYMENTS AND OWNERSHIP CHANGES MADE AFTER 1 JULY 2022 MAY NOT BE SHOWN IN THIS NOTICE. \$ PAYMENT OPTIONS

To take up the

instalment option,

please make the first payment by

30 September,

will include any

arrears outstanding (if any).

2022 Your first instalment

PAY BY INSTALMENTS

30 SEPTEMBER 2022

\$482.65 30 NOVEMBER 2022

pr

D/

\$482.60 28 FERRIJADY 2022 \$482.60

\$482.60

PAY A LUMP SUM Take up this option by

paying the total amount in one easy transaction.

\$1,930.45

Due date 15 February 2023

Pay in full or choose flexible instalment options that suit you.

Scan to pay

Scan the QR code or visit payble.kingston.vic.gov.au to register and see weekly, fortnightly or monthly instalment options.

• SEE OVERLEAF FOR OTHER PAYMENT OPTIONS AND DETAILS

Post Billogu

BILLER CODE

0013 8545 7

131 816

0327

Register to receive your notice via email

Go to kingston.vic.gov.au/e-rates

BPAY

BILLER CODE

31 MAY 2023

City of KINGSTON

ARREARS ONLY \$0.00

Rates payment slip IF PAYING BY MAIL, RETURN THIS SLIP WITH YOUR REMITTANCE

ASSESSMENT NUMBER:

138545/7 RATEPAYER:

Instant Marquees Pty Ltd

PROPERTY DESCRIPTION:

53 Capella Crescent, MOORABBIN VIC 3189

INSTALMENT \$482.65



FULL PAYMENT \$1,930.45



RFF

1385 457

INTERNAL USE ONLY

🍫 Payble

Use your mobile phone

to scan and view your

options or visit payble.

kingston.vic.gov.au

flexible payment

*327 001385457

85000 - Income Tax Payable/Refundable

2022 Financial Year

Preparer Kelly Fu	Reviewer Kelly Fu	Status Completed		
Account Code	Description	CY Balance	LY Balance	Change
85000	Income Tax Payable/Refundable	(\$30,979.12)	(\$6,568.85)	371.61%
	TOTAL	CY Balance	LY Balance	
		(\$30,979.12)	(\$6,568.85)	

Supporting Documents

- O Non Deductible Expense Reconciliation Report
- O Statement of Taxable Income Report
- Tax Reconciliation Report Report
- Exempt Pension Reconciliation Report
- o 85000 ATO PAYGI total, ITA, ICA 2022.pdf
- o 2022 Actuarial Certificate Vlos Family SF.pdf

Standard Checklist

- ✓ Attach Actuarial Certificate (if applicable)
- ☑ Attach any other Tax reconciliations
- ☑ Attach copy of Exempt Pension Reconciliation (if applicable)
- ☑ Attach copy of Non Deductible Expense Reconciliation (if applicable)
- ☑ Attach copy of Statement of Taxable Income
- ☑ Attach copy of Tax Reconciliation Report
- ☑ Confirm Transactions in ATO Portal

Exempt Current Pension Income Reconciliation

	Date	Account Code	Account Description	Taxable Amount	Actuary/Pool %	Exempt Amount
Label A						
Final calculations 01 July 20	21 - 30 June 2022		Net Capital Gains	69.43	32.93 %	22.73
Segment - 28 June 2022 to 3	0 June 2022					
Label D1						
	30/06/2022	23800/VEQ.AX	Vanguard Ftse Europe Shares Etf	19.67		
	30/06/2022	23800/IVV.AX	Ishares S&p 500 Etf	11.09		
	30/06/2022	23800/IAA.AX	Ishares Asia 50 Etf	4.54		
	30/06/2022	23800/UMAX.AX	Betashares S&p 500 Yield Maximiser Fund	1.93		
	30/06/2022	23800/VGS.AX	Vanguard Msci Index International Shares	28.01		
	30/06/2022	23800/IOZ.AX	Ishares Core S&p/asx 200 Etf	4.66		
			Total	69.90	32.930 %	23.02
Label M						
	30/06/2022	23800/5153CAPELL	51-53 Capella Crescent Unit Turst	35,265.64		
	30/06/2022	23800/IOZ.AX	Ishares Core S&p/asx 200 Etf	631.03		
			Total	35,896.67	32.930 %	11,820.78
					Total Segment ECPI*	11,843.80
				SMSF An	nual Return Rounding	1.53
					Total ECPI	11,865.00

^{*} Total Segment ECPI does not include ECPI amounts from Label A. The total ECPI from Label A is shown separately at the start of the report.

Pension Non Deductible Expense Report

	Date	Account Code	Account Description	Amount	Expense %	Deductible	Non Deductible
Segment - 01 July 2021 to 27 June 2022							
Label H							
	10/11/2021	30700	Auditor's Remuneration	660.00			
			Total	660.00	32.930 %	442.66	217.34
Label I							
	04/05/2022	37500/FINCELAR	Fincelar Bank (InvestSMART PMA)	7.05			
	06/06/2022	37500/FINCELAR	Fincelar Bank (InvestSMART PMA)	4.82			
			Total	11.87	32.930 %	7.96	3.91
Label J							
	31/08/2021	31500	Bank Charges	10.00			
	30/09/2021	31500	Bank Charges	10.00			
	29/10/2021	31500	Bank Charges	10.00			
	30/07/2021	31500	Bank Charges	10.00			
	28/02/2022	31500	Bank Charges	10.00			
	30/11/2021	31500	Bank Charges	10.00			
	31/01/2022	31500	Bank Charges	10.00			
	10/11/2021	30100	Accountancy Fees	1,210.00			
	29/04/2022	31500	Bank Charges	10.00			
	11/11/2021	38000	Insurance	370.00			
	31/05/2022	31500	Bank Charges	10.00			

Pension Non Deductible Expense Report

Non Deductible	Deductible	Expense %	Amount	Account Description	Account Code	Date	
							Label J
			10.00	Bank Charges	31500	31/12/2021	
			10.00	Bank Charges	31500	31/03/2022	
556.48	1,133.52	32.930 %	1,690.00	Total			
			259.00	ATO Supervisory Levy	30400	10/11/2021	
0.00	259.00	0.000 %	259.00	Total			
556.48	1,392.52	Label Total					
							Label L
			6,568.85	Income Tax Payable/Refundable	85000	10/11/2021	
6,568.85	0.00	0.000 %	6,568.85	Total			
7,346.58	1,843.14	Total Segment Expenses					
						022 to 30 June 2022	Segment - 28 June 2022 to 3
							<u>Label J</u>
			10.00	Bank Charges	31500	30/06/2022	
3.29	6.71	32.930 %	10.00	Total			
3.29	6.71	gment Expenses	Total Sec				

Pension Non Deductible Expense Report

Date	Account Code	Account Description	Amount	Expense %	Deductible	Non Deductible
				Total Expenses *	1,849.85	7,349.87

^{*} General expense percentage - 32.930 %

^{*} Investment expense percentage - 32.930 %

Statement of Taxable Income

	2022
	\$
Benefits accrued as a result of operations	282,623.18
Less	
Exempt current pension income	11,865.00
Accounting Trust Distributions	35,892.43
	47,757.43
Add	
Decrease in MV of investments	639.76
SMSF non deductible expenses	779.00
Pension Payments	40,000.00
Franking Credits	171.02
Foreign Credits	9.18
Net Capital Gains	69.00
Taxable Trust Distributions	35,725.65
Distributed Foreign income	60.72
	77,454.33
SMSF Annual Return Rounding	1.92
Taxable Income or Loss	312,322.00
Income Tax on Taxable Income or Loss	46,848.30
Less	
Franking Credits	171.02
Foreign Credits	6.16
CURRENT TAX OR REFUND	46,671.12
Supervisory Levy	259.00
Income Tax Instalments Paid	(15,692.00)
AMOUNT DUE OR REFUNDABLE	31,238.12

Tax Reconciliation Report

Tax Return Label	Date	Account Code	Account Name	Amount \$
A - Net capital gain				
				69.43
Sub-Total				69.43
Ignore Cents				0.43
Total				69.00
C - Income - Gross interest				
	14/06/2022	25100	Interest Received ATO General Interest Charge	1.38
Sub-Total			onargo	1.38
Ignore Cents				0.38
Total				1.00
D4 Income Cross foreign income				
D1 - Income - Gross foreign income	30/06/2022	23800/IAA.AX	Ishares Asia 50 Etf	4.54
	30/06/2022	23800/IOZ.AX	Ishares Core S&p/asx 200 Etf	4.54
	30/06/2022	23800/IVV.AX	Ishares S&p 500 Etf	11.09
	30/06/2022	23800/UMAX.AX	Betashares S&p 500 Yield Maximiser	1.93
			Fund (managed Fund)	
	30/06/2022	23800/VEQ.AX	Vanguard Ftse Europe Shares Etf	19.67
	30/06/2022	23800/VGS.AX	Vanguard Msci Index International Shares Etf	28.01
Sub-Total				69.90
Ignore Cents				0.90
Total				69.00
D - Income - Net foreign income				
Ğ	30/06/2022	23800/IAA.AX	Ishares Asia 50 Etf	4.54
	30/06/2022	23800/IOZ.AX	Ishares Core S&p/asx 200 Etf	4.66
	30/06/2022	23800/IVV.AX	Ishares S&p 500 Etf	11.09
	30/06/2022	23800/UMAX.AX	Betashares S&p 500 Yield Maximiser Fund (managed Fund)	1.93
	30/06/2022	23800/VEQ.AX	Vanguard Ftse Europe Shares Etf	19.67
	30/06/2022	23800/VGS.AX	Vanguard Msci Index International Shares Etf	28.01
Sub-Total				69.90
Ignore Cents				0.90
Total				69.00
M - Gross trust distributions				
	30/06/2022	23800/5153CAPELL	51-53 Capella Crescent Unit Turst	35,265.64
	30/06/2022	23800/IOZ.AX	Ishares Core S&p/asx 200 Etf	631.03
Sub-Total				35,896.67
Ignore Cents				0.67
Total				35,896.00
R2 - Assessable personal contributions				
	28/06/2022	24200/WLOBAR00001A	(Contributions) Wloszczak, Barbara - Accumulation (Accumulation)	77,500.00
	28/06/2022	24200/WLOAND00001A	(Contributions) Wloszczak, Andrzej - Accumulation (Accumulation)	77,500.00

Tax Reconciliation Report

Tax Return Label	Date	Account Code	Account Name	Amoun
R2 - Assessable personal contribu	tions			
	28/06/2022	24200/WLONAD00001A	(Contributions) Wloszczak, Nadia - Accumulation (Accumulation)	67,500.00
	28/06/2022	24200/WLOMIC00001A	(Contributions) Wloszczak, Michael - Accumulation (Accumulation)	67,500.00
Sub-Total				290,000.00
Ignore Cents				0.00
Total				290,000.00
R - Assessable contributions (R1 p	olus R2 plus R3 less F	16)		
Assessable personal contributions	3			290,000.00
Sub-Total				290,000.00
Ignore Cents				0.00
Total				290,000.00
W - GROSS INCOME (Sum of labels	s A to U)			
Cult Tatal				326,035.00
Sub-Total				326,035.00
Ignore Cents				0.00
Total				326,035.00
Y - Income - Exempt current pension	on income			44.005.00
				11,865.00
Sub-Total				11,865.00
Ignore Cents				0.00
Total				11,865.00
V - TOTAL ASSESSABLE INCOME	(W less Y)			
				314,170.00
Sub-Total				314,170.00
Ignore Cents				0.00
Total				314,170.00
H1 - Expenses - SMSF auditor fee				
	10/11/2021	30700	Auditor's Remuneration	442.66
Sub-Total				442.66
Ignore Cents				0.60
Total				442.00
H2 - Expenses - SMSF auditor fee r				
	10/11/2021	30700	Auditor's Remuneration	217.34
Sub-Total				217.34
Ignore Cents				0.34
Total				217.00
I1 - Expenses - Investment expense	es 04/05/2022	37500/FINCELAR	Fincelar Bank (InvestSMART PMA)	4.73
	04/05/2022	37500/FINCELAR 37500/FINCELAR		3.23
	00/00/2022	JI JUUI TINULLAR	Fincelar Bank (InvestSMART PMA)	3.2

Tax Reconciliation Report

Tax Return Label	Date	Account Code	Account Name	Amoun
I1 - Expenses - Investment expe	enses			
Sub-Total				7.90
Ignore Cents				0.96
Total				7.00
I2 - Expenses - Investment expe	enses non deductible			
	04/05/2022	37500/FINCELAR	Fincelar Bank (InvestSMART PMA)	2.32
	06/06/2022	37500/FINCELAR	Fincelar Bank (InvestSMART PMA)	1.59
Sub-Total				3.9
Ignore Cents				0.9
Total				3.00
J1 - Expenses - Management ar	nd administration expens	ses		
or <u>expensed</u> management at	10/11/2021	30100	Accountancy Fees	811.5
	30/07/2021	31500	Bank Charges	6.7
	31/08/2021	31500	Bank Charges	6.7
	30/09/2021	31500	Bank Charges	6.7
	29/10/2021	31500	Bank Charges	6.7
	30/11/2021	31500	Bank Charges	6.7
	31/12/2021	31500	Bank Charges	6.7
	31/01/2022	31500	Bank Charges	6.7
	28/02/2022	31500	Bank Charges	6.7
	31/03/2022	31500	Bank Charges	6.7
	29/04/2022	31500	Bank Charges	6.7
	31/05/2022	31500	Bank Charges	6.7
	30/06/2022	31500	Bank Charges	6.7
	11/11/2021	38000	Insurance	248.16
	10/11/2021	30400	ATO Supervisory Levy	259.00
Sub-Total				1,399.19
Ignore Cents				0.19
Total				1,399.00
J2 - Expenses - Management ar	nd administration expens	ses non deductible		
	10/11/2021	30100	Accountancy Fees	398.45
	30/07/2021	31500	Bank Charges	3.29
	31/08/2021	31500	Bank Charges	3.29
	30/09/2021	31500	Bank Charges	3.29
	29/10/2021	31500	Bank Charges	3.29
	30/11/2021	31500	Bank Charges	3.29
	31/12/2021	31500	Bank Charges	3.29
	31/01/2022	31500	Bank Charges	3.29
	28/02/2022	31500	Bank Charges	3.29
	31/03/2022	31500	Bank Charges	3.29
	29/04/2022	31500	Bank Charges	3.29
	31/05/2022	31500	Bank Charges	3.29
	30/06/2022	31500	Bank Charges	3.29

Tax Reconciliation Report

Tax Return Label	Date	Account Code	Account Name	Amoun
J2 - Expenses - Management an	d administration expens	ses non deductible		
	11/11/2021	38000	Insurance	121.8
Sub-Total				559.8
Ignore Cents				0.8
Total				559.0
L2 - Expenses - Other amounts	(Non-deductible)			
	10/11/2021	85000	Income Tax Payable/Refundable	6,568.8
Sub-Total				6,568.8
Ignore Cents				0.8
Total				6,568.0
N - TOTAL DEDUCTIONS				
				1,848.0
Sub-Total				1,848.0
Ignore Cents				0.0
Total				1,848.0
Y - TOTAL NON DEDUCTIBLE E	XPENSES			
				7,347.0
Sub-Total				7,347.0
Ignore Cents				0.0
Total				7,347.0
O - TAXABLE INCOME OR LOSS	 S			
				312,322.0
Sub-Total				312,322.0
Ignore Cents				0.0
Total				312,322.0
Z - TOTAL SMSF EXPENSES				
				9,195.0
Sub-Total				9,195.0
Ignore Cents				0.0
Total				9,195.0
A - Taxable income				
A TUXUDIC IIIOOIIIO				312,322.0
Sub-Total				312,322.0
Ignore Cents				0.0
Total				312,322.0
T1 - Tax on taxable income				,
I un on tanable illoulle				46,848.3
Sub-Total				46,848.3
				0.0
Ignore Cents				

Tax Reconciliation Report

Tax Return Label	Date	Account Code	Account Name	Amoun
B - Gross Tax				
				46,848.3
Sub-Total				46,848.3
Ignore Cents				0.0
Total				46,848.3
C1 - Foreign income tax offset				
	30/06/2022	23800/IAA.AX	Ishares Asia 50 Etf	0.6
	30/06/2022	23800/IOZ.AX	Ishares Core S&p/asx 200 Etf	0.1
	30/06/2022	23800/IVV.AX	Ishares S&p 500 Etf	1.6
	30/06/2022	23800/UMAX.AX	Betashares S&p 500 Yield Maximiser Fund (managed Fund)	0.1
	30/06/2022	23800/VEQ.AX	Vanguard Ftse Europe Shares Etf	2.9
	30/06/2022	23800/VGS.AX	Vanguard Msci Index International Shares Etf	3.6
			Adjustment	(3.02
Sub-Total				6.1
				0.0
Ignore Cents				
Total C - Non-refundable non-carry for Sub-Total	ward tax offsets			6.1 6.1
Total C - Non-refundable non-carry for Sub-Total Ignore Cents Total	ward tax offsets			6.1 6.1 0.0 6.1
Total C - Non-refundable non-carry for Sub-Total Ignore Cents	ward tax offsets			6.1 6.1 0.0 6.1
Total C - Non-refundable non-carry for Sub-Total Ignore Cents Total T2 - SUBTOTAL	ward tax offsets			6.1 6.1 0.0 6.1 46,842.1
Total C - Non-refundable non-carry for Sub-Total Ignore Cents Total T2 - SUBTOTAL Sub-Total	ward tax offsets			6.1 6.1 0.0 6.1 46,842.1 46,842.1
Total C - Non-refundable non-carry for Sub-Total Ignore Cents Total T2 - SUBTOTAL Sub-Total Ignore Cents	ward tax offsets			6.1 6.1 0.0 6.1 46,842.1 46,842.1
Total C - Non-refundable non-carry for Sub-Total Ignore Cents Total T2 - SUBTOTAL Sub-Total Ignore Cents Total	ward tax offsets			6.1 6.1 0.0 6.1 46,842.1 46,842.1
Total C - Non-refundable non-carry for Sub-Total Ignore Cents Total T2 - SUBTOTAL Sub-Total Ignore Cents	ward tax offsets			6.1 6.1 0.0 6.1 46,842.1 46,842.1
Total C - Non-refundable non-carry for Sub-Total Ignore Cents Total T2 - SUBTOTAL Sub-Total Ignore Cents Total	ward tax offsets			6.1 0.0 6.1 46,842.1 46,842.1 0.0 46,842.1
Total C - Non-refundable non-carry for Sub-Total Ignore Cents Total T2 - SUBTOTAL Sub-Total Ignore Cents Total T3 - SUBTOTAL 2	ward tax offsets			6.1 6.1 0.0 6.1 46,842.1 46,842.1 46,842.1
Total C - Non-refundable non-carry for Sub-Total Ignore Cents Total T2 - SUBTOTAL Sub-Total Ignore Cents Total T3 - SUBTOTAL 2 Sub-Total	ward tax offsets			6.1 6.1 0.0 6.1 46,842.1 46,842.1 46,842.1 46,842.1
Total C - Non-refundable non-carry for Sub-Total Ignore Cents Total T2 - SUBTOTAL Sub-Total Ignore Cents Total T3 - SUBTOTAL 2 Sub-Total Ignore Cents				6.1 6.1 0.0 6.1 46,842.1 46,842.1 46,842.1 46,842.1 0.0
Total C - Non-refundable non-carry for Sub-Total Ignore Cents Total T2 - SUBTOTAL Sub-Total Ignore Cents Total T3 - SUBTOTAL 2 Sub-Total Ignore Cents		23800/IOZ.AX	Ishares Core S&p/asx 200 Etf	6.1 6.1 0.0 6.1 46,842.1 46,842.1 46,842.1 46,842.1 0.0
Total C - Non-refundable non-carry for Sub-Total Ignore Cents Total T2 - SUBTOTAL Sub-Total Ignore Cents Total T3 - SUBTOTAL 2 Sub-Total Ignore Cents	credits tax offset	23800/IOZ.AX	Ishares Core S&p/asx 200 Etf	6.1 6.1 0.0 6.1 46,842.1 46,842.1 46,842.1 46,842.1 0.0 46,842.1
Total C - Non-refundable non-carry for Sub-Total Ignore Cents Total T2 - SUBTOTAL Sub-Total Ignore Cents Total T3 - SUBTOTAL 2 Sub-Total Ignore Cents Total Ignore Cents Total Ignore Cents Total Ignore Cents	credits tax offset	23800/IOZ.AX	Ishares Core S&p/asx 200 Etf	6.1 6.1 0.0 6.1 46,842.1 46,842.1 46,842.1 46,842.1 0.0 46,842.1

Vlos Family Super Fund

Tax Reconciliation Report

For the year ended 30 June 2022

Tax Return Label	Date	Account Code	Account Name	Amount
E - Refundable tax offsets				\$
Sub-Total				171.02
Ignore Cents				0.00
Total				171.02
				171.02
T5 - TAX PAYABLE				46 674 46
				46,671.12
Sub-Total				46,671.12
Ignore Cents				0.00
Total				46,671.12
K - PAYG instalments raised				
	09/07/2021	85000	Income Tax Payable/Refundable	2,281.00
	06/01/2022	85000	Income Tax Payable/Refundable	5,565.00
	01/04/2022	85000	Income Tax Payable/Refundable	3,923.00
	30/06/2022	85000	Income Tax Payable/Refundable	3,923.00
Sub-Total				15,692.00
Ignore Cents				0.00
Total				15,692.00
L - Supervisory levy				
				259.00
Sub-Total				259.00
Ignore Cents				0.00
Total				259.00
S - AMOUNT DUE OR REFUNDABLE				
				31,238.12
Sub-Total				31,238.12
Ignore Cents				0.00
Total				31,238.12



Suite 705/84 Pitt Street Sydney NSW 2000

GPO Box 5311 Sydney NSW 2001

limeactuarial.com.au certificates@limeactuarial.com.au 1300 546 300 02 8096 5901

24 October 2022

Certificate No. 296748.1

The Trustees Vlos Family Super Fund

Dear Trustees.

SECTION 295-390 ACTUARIAL CERTIFICATE

This Actuarial Certificate is prepared for Vlos Family Super Fund for the financial year ending 30 June 2022. It complies with The Institute of Actuaries of Australia Professional Standard 406.

Information I have relied upon

This Actuarial Certificate relies upon information provided to us by PDK Financial Synergy Pty Ltd on behalf of the Trustees of Vlos Family Super Fund. The key information I have relied upon is shown in Appendix 1.

You have stated that:

- Any assets segregated by election (using separate asset pools) have been removed from the data entered.
- The Fund has met the Minimum Pension Standards. That is, the required minimum amount has been withdrawn from the pension during the financial year.
- The types of pensions in the Fund include Allocated Pensions, Market-linked pensions, Term allocated pensions and Account based pensions. They do not include Defined Benefits pensions.
- The pensions valued meet the requirements to be considered Retirement Superannuation Income Streams under the Income Tax Assessment Act 1997.

My calculations have been based on draft financial statements. If any information provided, as shown in Appendix 1, changes materially then you should revise that information and obtain an updated Actuarial Certificate. If you don't have login details then you can contact Lime Actuarial to obtain your login details. There is no charge for updating your Actuarial Certificate.

Exempt proportion

The fund had unsegregated assets during these periods:

1 July 2021 to 30 June 2022

For the remainder of the year (if applicable), all assets were segregated. During the period where there were unsegregated assets, the exempt proportion of assessable income is calculated as follows:

	Start of year	End of year	Average
Unsegregated Retirement Income Stream Liabilities	\$0	\$277,493*	\$147,703
Unsegregated Superannuation liabilities^	\$485,676	\$692,176*	\$448,579
Exempt Proportion			32.93%

^{*}Estimate

The estimated net assets at 30 June 2022 were \$692,176.

The average liabilities are calculated with regard to all transactions taking place during the period in which there were unsegregated assets.

I certify that **32.93%** of investment income earned by the fund during the year ended 30 June 2022 and relating to unsegregated assets, is exempt from tax. The specific exempt percentages for each member are:

	Tax exempt %	Taxable %
Andrzej Włoszczak	16.43%	0.00%
Barbara Wloszczak	16.50%	0.00%
Michael Wloszczak	0.00%	48.00%
Nadia Wloszczak	0.00%	19.07%
Reserves	0.00%	0.00%
Total	32.93%	67.07%

Adequacy

By definition, the value of assets and liabilities of account based income streams must be equal. Therefore I am satisfied that the value of assets at 30 June 2022 is sufficient to meet the fund's liabilities as they fall due.

Yours sincerely,

Greg Einfeld MEc, MBA

Fellow of the Institute of Actuaries of Australia

APPENDIX 1: INFORMATION YOU HAVE PROVIDED

Fund details

Fund name	Vlos Family Super Fund
Fund ABN	65712218440
Trustee Type	Individual
Number of Trustees	4
Trustee name	Andrzej Wloszczak Barbara Wloszczak Michael Wloszczak Nadia Wloszczak
Financial Year	2021-2022
Fund established during the financial year?	No
Fund wound up during the financial year?	No
Are there any assets segregated by election?	No
Preferred Calculation Method	Proportionate method

Member details

Member name	Date of birth	Joined during this year?	Exited the fund?	Exit the fund as a result of death?
Andrzej Włoszczak	15/05/1953	No	No	No
Barbara Wloszczak	23/06/1953	No	No	No
Michael Wloszczak	30/04/1978	No	No	No
Nadia Wloszczak	28/09/1978	No	No	No

Opening Balances

Name	Non Retirement Balance	Retirement Balance	Fund Reserves
Andrzej Włoszczak	\$92,699.40	\$0.00	N/A
Barbara Wloszczak	\$93,044.03	\$0.00	N/A
Michael Wloszczak	\$214,842.90	\$0.00	N/A
Nadia Włoszczak	\$85,090.00	\$0.00	N/A
Reserve	N/A	N/A	\$0.00

Eligibility for Segregation

The fund is eligible for segregation	Yes

Member Cash (External) Transactions

Transaction Type	Date	Amount	Member
Retirement Withdrawal	09/07/2021	\$20,000.00	Andrzej Włoszczak
Concessional Contribution	28/06/2022	\$77,500.00	Andrzej Wloszczak
Retirement Withdrawal	09/07/2021	\$20,000.00	Barbara Wloszczak
Concessional Contribution	28/06/2022	\$77,500.00	Barbara Wloszczak
Concessional Contribution	28/06/2022	\$67,500.00	Michael Wloszczak
Concessional Contribution	28/06/2022	\$67,500.00	Nadia Wloszczak

Non Cash (Internal) Transactions

Transaction Type	Date	Member	Amount
Account Based Pension Commencements	01/07/2021	Andrzej Włoszczak	Entire Balance
Account Based Pension Commencements	28/06/2022	Andrzej Włoszczak	Entire Balance
Account Based Pension Commencements	01/07/2021	Barbara Wloszczak	Entire Balance
Account Based Pension Commencements	28/06/2022	Barbara Wloszczak	Entire Balance

Closing Balances

Date	Amount
30/6/2022	\$692,176.33*

^{*}Estimate

APPENDIX 2:

Description of Member Cash Transaction Types

Transaction Type	Includes
Concessional Contribution	One off and regular Concessional contributions
Non-Concessional Contribution	Non-Concessional Contributions
Transfer In	Transfers from outside the fund into accumulation accounts including Rollovers In and Insurance claims received.
Non Retirement Withdrawal	One off and regular amounts paid out of the fund from TTR accounts where the member has not met a condition of release and from accumulation accounts. Includes lump sum benefits, death benefits, rollovers out, insurance premiums, and pension drawdowns from TTR accounts where the member has not met a condition of release.
Retirement Withdrawal	One off and regular amounts paid out of the fund from TTR accounts where the member has met a condition of release and from Account Based Pension accounts. Includes pension drawdowns, lump sum benefits, death benefits, rollovers out, insurance premiums.

Description of Non-Cash Transaction Types

Transaction Type	Includes
Account Based Pension Commencements	Account Based Pensions commenced during the financial year. Do not include pensions commenced in previous years, these are shown as opening balances. Do not include TTR Pensions. An Account Based Pension commencement involves transferring member balances from Accumulation to Account Based Pension.
Retirement Pension Commutation	Retirement Pensions ceased either in part or in entirety, where balances are transferred from Retirement (TTR pension where a condition of release has been met, and Account Based Pension) to Accumulation.
Retirement Pension Reversion	Transfers of a retirement pension balance from a deceased member to a surviving spouse.
Conversions from TTR to Retirement Pension	Conversion of a TTR to a Retirement Pension when a member meets a condition of release.
Contribution Split	Contributions which are split from one spouse to another. The amount split will be up to 85% of the original concessional contribution. Note that the original concessional contribution will also be shown on this form if it took place in the same year.
Transfers from Reserves to Non Retirement	Transfer from reserve account to a member Accumulation account or TTR pension.
Transfers from Reserves to Retirement	Transfer from reserve account to a member TTR pension where a condition of release has been met or Account Based Pension.

APPENDIX 3: ASSUMPTIONS

I have assumed that all transactions occur before investment income is earned each day

No assumptions are required to calculate the rate of increase in pension liability and earning rate as by definition, the value of assets and liabilities of account based income streams must be equal.



Agent PDK FINANCIAL SYNERGY PTY

LTE

TFN 964 690 201

Client THE TRUSTEE FOR VLOS FAMILY

SUPER FUND **ABN** 65 712 218 440

Activity statement 004

Tax type summary

Income tax year 2022

Period 01 July 2021 - 30 June 2022

Type Pay as you go Instalments

Balance \$15,692.00 DR

Transactions

Processed date	Effective date	Description	Debit (DR)	Credit (CR) Balance
31/10/2021	28/10/2021	Original Activity Statement for the period ending 30 Sep 21 - PAYG Instalments	\$2,281.00	\$2,281.00 DR
07/03/2022	28/02/2022	Original Activity Statement for the period ending 31 Dec 21 - PAYG Instalments	\$5,565.00	\$7,846.00 DR
01/05/2022	28/04/2022	Original Activity Statement for the period ending 31 Mar 22 - PAYG Instalments	\$3,923.00	\$11,769.00 DR
31/07/2022	28/07/2022	Original Activity Statement for the period ending 30 Jun 22 - PAYG Instalments	\$3,923.00	\$15,692.00 DR

about:blank 1/1



Agent PDK FINANCIAL SYNERGY PTY

LTC

Client THE TRUSTEE FOR VLOS FAMILY

SUPER FUND

ABN 65 712 218 440 **TFN** 964 690 201

Income tax 002

Date generated	24/10/2022
Overdue	\$0.00
Not yet due	\$0.00
Balance	\$0.00

Transactions

4 results found - from 01 July 2021 to 24 October 2022 sorted by processed date ordered newest to oldest

Processed date	Effective date	Description	Debit (DR)	Credit (CR)	Balance
9 Jun 2022	14 Jun 2022	EFT refund for Income Tax for the period from 01 Jul 20 to 30 Jun 21	\$1.38		\$0.00
2 Jun 2022	16 May 2022	Interest for early payment of Income Tax		\$1.38	\$1.38 CR
15 Nov 2021	16 May 2022	Tax return Self Man Superfund - Income Tax for the period from 01 Jul 20 to 30 Jun 21	\$6,827.85		\$0.00
11 Nov 2021	10 Nov 2021	Payment received		\$6,827.85	\$6,827.85 CR

about:blank 1/1



Agent PDK FINANCIAL SYNERGY PTY

LTD

Client THE TRUSTEE FOR VLOS FAMILY

SUPER FUND ABN 65 712 218 440 TFN 964 690 201

Activity statement 004

 Date generated
 24/10/2022

 Overdue
 \$0.00

 Not yet due
 \$0.00

 Balance
 \$4,001.00 CR

+ ·,-- · · · ·

Transactions

15 results found - from 01 July 2021 to 01 August 2022 sorted by processed date ordered newest to oldest

Processed date	Effective date	fective date Description Debit (D		Credit (CR)	Balance
31 Jul 2022	31 Jul 2022	General interest charge			\$0.00
31 Jul 2022	28 Jul 2022	Original Activity Statement for the period ending 30 Jun 22 - PAYG Instalments	· ·		\$0.00
1 Jul 2022	30 Jun 2022	Payment received		\$3,923.00	\$3,923.00 CR
1 May 2022	1 May 2022	General interest charge			\$0.00
1 May 2022	28 Apr 2022	Original Activity Statement for the period ending 31 Mar 22 - PAYG Instalments	\$3,923.00		\$0.00
4 Apr 2022	1 Apr 2022	Payment received		\$3,923.00	\$3,923.00 CR
7 Mar 2022	7 Mar 2022	General interest charge			\$0.00
7 Mar 2022	28 Feb 2022	Original Activity Statement for the period ending 31 Dec 21 - PAYG Instalments	\$5,565.00		\$0.00
7 Jan 2022	6 Jan 2022	Payment received		\$5,565.00	\$5,565.00 CR
31 Oct 2021	31 Oct 2021	General interest charge			\$0.00
31 Oct 2021	28 Oct 2021	Original Activity Statement for the period \$2,281.00 ending 30 Sep 21 - PAYG Instalments			\$0.00
1 Oct 2021	30 Sep 2021	Payment received		\$2,281.00	\$2,281.00 CR
1 Aug 2021	1 Aug 2021	General interest charge			\$0.00
1 Aug 2021	28 Jul 2021	Original Activity Statement for the period \$2,281.00 ending 30 Jun 21 - PAYG Instalments			\$0.00
12 Jul 2021	9 Jul 2021	Payment received		\$2,281.00	\$2,281.00 CR

about:blank 1/1

86000 - PAYG Payable

2022 Financial Year

Preparer Kelly Fu	Reviewer Kelly Fu	Statu	Status N/A - Not Applicable		
Account Code	Description	CY Balance	LY Balance	Change	
86000	PAYG Payable		(\$2,281.00)	100%	
	TOTAL	CY Balance	LY Balance		
			(\$2,281.00)		

Supporting Documents

No supporting documents

Standard Checklist

☐ Attach copy of PAYG Payment Summary

☐ Confirm Transactions in ATO Portal

89000 - Deferred Tax Liability/Asset

2022 Financial Year

Preparer Kelly Fu	Reviewer Kelly Fu	Status	s Completed	
Account Code	Description	CY Balance	LY Balance	Change
89000	Deferred Tax Liability/Asset	(\$6,130.10)	(\$6,172.81)	(0.69)%
	TOTAL	CY Balance	LY Balance	
		(\$6,130.10)	(\$6,172.81)	

Supporting Documents

O Deferred Tax Reconciliation Report Report

Standard Checklist

- ☐ Attach all source documentation and confirmations of Liability
- ☑ Attach copy of Deferred Tax Reconciliation Report

Vlos Family Super Fund

Deferred Tax Reconciliation

For The Period 01 July 2021 - 30 June 2022

Investment Code	Investment Name	Revaluation/Tax Deferred	Permanent Difference (Non- Assessable)	Temporary Difference (Assessable)	Temporary Difference (Accumulation Portion)
Revaluations					
VEQ.AX	Vanguard Ftse Europe Shares Etf	(82.35)	(27.45)	(54.90)	(36.82)
UMAX.AX	Betashares S&p 500 Yield Maximiser Fund (managed Fund)	(27.60)	(9.20)	(18.40)	(12.34)
IOZ.AX	Ishares Core S&p/asx 200 Etf	190.05	63.35	126.70	84.98
IVV.AX	Ishares S&p 500 Etf	(332.73)	(110.91)	(221.82)	(148.77)
VGS.AX	Vanguard Msci Index International Shares Etf	(372.17)	(124.05)	(248.12)	(166.41)
IAA.AX	Ishares Asia 50 Etf	(14.96)	(4.99)	(9.97)	(6.69)
		(639.76)	(213.25)	(426.51)	(286.05)
ax Deferred Distribut	tions				
IOZ.AX	Ishares Core S&p/asx 200 Etf	10.06	0.00	10.06	6.75
UMAX.AX	Betashares S&p 500 Yield Maximiser Fund (managed Fund)	1.10	0.00	1.10	0.74
VEQ.AX	Vanguard Ftse Europe Shares Etf	(0.77)	0.00	(0.77)	(0.52)
VGS.AX	Vanguard Msci Index International Shares Etf	(8.44)	0.00	(8.44)	(5.66)
		1.95	0.00	1.95	1.31
otal		(637.81)	(213.25)	(424.56)	(284.74)

Deferred Tax Liability (Asset) Summary

Opening Balance	6,172.81
Current Year Transactions	(42.71)
Total Capital Losses	0.00
Total Tax Losses	0.00
Deferred Tax WriteBacks/Adjustment	0.00
Capital Loss carried forward recouped	0.00
Tax Loss carried forward recouped	0.00
Closing Balance	6,130.10

A - Financial Statements

2022 Financial Year

Preparer Kelly Fu Reviewer Kelly Fu Status N/A - Not Applicable

Supporting Documents

No supporting documents

Standard Checklist

- ☐ Attach copy of Financial Statements
- ☐ Attach copy of SMSF Annual Return

B - Permanent Documents

2022 Financial Year

Preparer Kelly Fu Reviewer Kelly Fu Status N/A - Not Applicable

Supporting Documents

• Fund Summary Report Report

Standard Checklist

☐ Attach latest copy of ASIC annual company statement (if corporate trustee)
☐ Ensure latest copies of ATO Trustee Declarations and ATO confirmation that the fund is a regulated fund is attached.
☐ Ensure latest copies of trustee consents, member consents and registers are attached
☐ Ensure latest copy of trust deed (including amendments) are attached
☐ Use <u>Australian Business Register</u> to ensure details are correct
☐ Use <u>Super Fund Lookup</u> to check the eligibility to receive rollovers and contributions

Vlos Family Super Fund Fund Summary Report

As at 30 June 2022

Fund Details

Date Formed: 01/07/2015 Period: 01/07/2021 - 30/06/2022

Tax File Number: Provided Fund Type: SMSF
ABN: 65712218440 GST Registered: No

Postal Address: Physical Address:

313a South Road PO Box 3685

Brighton East, Victoria 3187 Rundle Mall, South Australia 5000

Members

Number of Members: 4

Name	Age	Member Accounts	Pension Accounts	Tax File Number	Beneficiary Details
Wloszczak, Andrzej	69	3	2	Provided	Not Provided
Wloszczak, Barbara	69	3	2	Provided	Not Provided
Wloszczak, Michael	44	1	0	Provided	Not Provided
Wloszczak, Nadia	43	1	0	Provided	Not Provided

Fund Relationships

Relationship Type	Contact
Auditor	Boys, Anthony William
Fund Contact	Wloszczak, Michael
Tax Agent	PDK Financial Synergy Pty Ltd
Trustee	Wloszczak, Andrzej
Trustee	Wloszczak, Barbara
Trustee	Wloszczak, Michael
Trustee	Wloszczak, Nadia

C - Other Documents

2022 Financial Year

Preparer Kelly Fu	Reviewer Kelly Fu	Status N/A - Not Applicable
Supporting Documents		
No supporting documents		
Standard Checklist		
☐ Attach copy of any SOAs issued during	the Financial Year	
☐ Attach copy of Investment Strategy		
☐ Attach signed Engagement Letter		
☐ Attach signed Trustee Representation L	_etter	
☐ Attach Trustee Minutes prepared during	the year	

D - Pension Documentation

2022 Financial Year

Preparer Kelly FuReviewer Kelly FuStatus N/A - Not Applicable

Supporting Documents

- O Pension Summary Report Report
- O Transfer Balance Account Summary Report

Standard Checklist

☐ Attach Actuarial Certificate
☐ Attach documentation supporting any pensions commenced during the financial year
☐ Attach documentation supporting any pensions commuted during the financial year
☐ Ensure correct Transfer Balance Account Reports have been lodged with the ATO

Vlos Family Super Fund

Pension Summary

As at 30 June 2022

Member Name: Wloszczak, Andrzej

Member Age: 69* (Date of Birth: Provided)

Member Code	Pension Type	Pension Start Date	Tax Free	Min / PF	Minimum	Maximum	Gross Pension Payments	PAYG	Net Pension Payment	Amount to reach Minimum
WLOAND 00002P	TRIS (Retirement Phase)	01/07/2021	25.03%	2.50%	\$2,320.00*	N/A	\$20,000.00	\$0.00	\$20,000.00	NIL
*COVID-19 50%	COVID-19 50% reduction has been applied to the minimum pension amount.									

WLOANI	TRIS	28/06/2022	0.00%	0.00%	\$0.00	N/A	\$0.00	\$0.00	\$0.00	NIL
00003P	(Retirement									
	Phase)									

		4		1	4		4
		∣ ၄ 2	S0.00	│ \$20 000 00	⊥ SO OO	│ \$20 000 00	S0.00
		72,320.00	70.00	720,000.00	Ψ0.00	720,000.00	7 0.00

Member Name: Wloszczak, Barbara

Member Age : 69* (Date of Birth : Provided)

Member Code	Pension Type	Pension Start Date	Tax Free	Min / PF	Minimum	Maximum	Gross Pension Payments	PAYG	Net Pension Payment	Amount to reach Minimum
WLOBAR 00002P	TRIS (Retirement Phase)	01/07/2021	24.18%	2.50%	\$2,330.00*	N/A	\$20,000.00	\$0.00	\$20,000.00	NIL

^{*}COVID-19 50% reduction has been applied to the minimum pension amount.

WLOBAR	TRIS	28/06/2022	0.00%	0.00%	\$0.00	N/A	\$0.00	\$0.00	\$0.00	NIL
00003P	(Retirement									
	Phase)									

			\$2,330.00	\$0.00	\$20,000.00	\$0.00	\$20,000.00	\$0.00
Total :								
			\$4.650.00	\$0.00	\$40.000.00	\$0.00	\$40.000.00	\$0.00

Vlos Family Super Fund Pension Summary As at 30 June 2022

^{*}Age as at 01/07/2021 or pension start date for new pensions.

Vlos Family Super Fund

Transfer Balance Account Summary

For The Period 01 July 2021 - 30 June 2022

Member	Pension Type	Date	Lodgment Date	Transaction Type	Event Type	Debit	Credit	Balance	Cap Limit	Remaining Cap
Andrzej Włoszczak	Below Cap									_
WLOAND00002P	TRIS (Retirement Phase)	01/07/2021		Pension Commencement	SIS		92,699.40	92,699.40	1,700,000.00	1,607,300.60
WLOAND00003P	TRIS (Retirement Phase)	28/06/2022		Pension Commencement	SIS		65,875.00	158,574.40	1,700,000.00	1,541,425.60
Barbara Wloszczak	Below Cap									
WLOBAR00002P	TRIS (Retirement Phase)	01/07/2021		Pension Commencement	SIS		93,044.03	93,044.03	1,700,000.00	1,606,955.97
WLOBAR00003P	TRIS (Retirement Phase)	28/06/2022		Pension Commencement	SIS		65,875.00	158,919.03	1,700,000.00	1,541,080.97

Michael Wloszczak

Nadia Włoszczak

E - Estate Planning

2022 Financial Year

Preparer Kelly Fu	Reviewer Kelly Fu	Status N/A - Not Applicable
Supporting Documents		
No supporting documents		
Standard Checklist		
Attach Death Benefit Nomina	tions (if applicable)	
☐ Attach Life Insurance Policies	s (if applicable)	
☐ Attach Reversionary Pension	documentation (if applicable)	
Attach SMSF Will (if applicab	le)	
Review current Estate plannir	ng to ensure it matches wishes of members	6