# **Reports Index**



Statement of Financial Position
Operating Statement
Notes to the Financial Statements
Trustees Declaration
Compilation Report
Members Statement
Trustee Minute / Resolution
Statement of Taxable Income
Investment Summary
Investment Income
Realised Capital Gains
SMSF Annual Return
Capital Gains Schedule
Losses Schedule
General Ledger - Audit View
Trial Balance

## **Statement of Financial Position**





	Note	2022	2021
		\$	\$
Assets			
Investments			
Managed Investments (Australian)		2,675,432.06	3,470,477.29
Shares in Listed Companies (Australian)		321,007.69	378,697.64
Shares in Unlisted Private Companies (Australian)		1,204,960.90	1,204,960.90
Total Investments	-	4,201,400.65	5,054,135.83
Other Assets			
Reinvestment Residual Account		6.27	8.88
Distributions Receivable		154,395.95	138,208.24
NAB - Cash Manager -0241		684,111.12	660,925.53
NAB - Cash Management -0276		25,374.38	25,543.69
Macquarie Bank - Cash Management Account		472,361.89	219,449.18
GST Refundable		2,130.93	2,860.55
Income Tax Refundable		10,526.49	3,007.71
Total Other Assets	-	1,348,907.03	1,050,003.78
Total Assets	-	5,550,307.68	6,104,139.61
Net assets available to pay benefits	- =	5,550,307.68	6,104,139.61
Represented by:			
Liability for accrued benefits allocated to members' accounts	2, 3		
Woolcock, Scott - Pension (Pension)		1,850,924.99	2,065,984.07
Woolcock, Scott - Accumulation		1,562,883.97	1,665,037.63
Woolcock, Susan - Accumulation		281,820.90	303,144.01
Woolcock, Susan - Pension (Pension)		1,854,677.82	2,069,973.90
Total Liability for accrued benefits allocated to members' accounts	-	5,550,307.68	6,104,139.61

# **Operating Statement**

For the year ended 30 June 2022



	Note	2022	2021
		\$	\$
Income			
Investment Income			
Trust Distributions		202,651.63	192,850.24
Dividends Received		13,676.85	8,633.58
Interest Received		982.01	1,455.88
Other Income		0.00	0.18
Contribution Income			
Employer Contributions	_	22,514.34	27,010.88
Total Income		239,824.83	229,950.76
Expenses			
Accountancy Fees		5,192.00	5,412.00
Administration Costs		275.00	275.00
ATO Supervisory Levy		259.00	259.00
Auditor's Remuneration		495.00	495.00
Investment Expenses		29,115.19	36,042.17
	•	35,336.19	42,483.17
Member Payments			
Pensions Paid		165,000.00	165,000.00
Division 293 Tax		3,750.00	0.00
Investment Losses			
Changes in Market Values		600,097.06	(800,192.27)
Total Expenses		804,183.25	(592,709.10)
	-		
Benefits accrued as a result of operations before income tax	-	(564,358.42)	822,659.86
Income Tax Expense	-	(10,526.49)	(3,007.71)
Benefits accrued as a result of operations	-	(553,831.93)	825,667.57

## **Notes to the Financial Statements**

For the year ended 30 June 2022



## Note 1: Summary of Significant Accounting Policies

The trustees have prepared the financial statements on the basis that the Superannuation Fund is not a reporting entity because it is not publicly accountable and is not required by law or governing document to prepare financial statements that comply with Australian Accounting Standards. The financial statements are therefore special purpose financial statements that have been prepared in order to meet the requirements of the Superannuation Industry (Supervision) Act 1993 and associated Regulations, the trust deed of the Fund and the needs of members.

The financial statements have been prepared on a cash basis and are based on historical costs, except for investments which have been measured at market value.

The following significant accounting policies, which are consistent with the policies applied in the previous period unless otherwise stated, have been adopted in the preparation of the financial statements.

The financial statements were authorised for issue by the Trustee(s).

#### a. Measurement of Investments

The Fund initially recognises:

- (i) an investment when it controls the future economic benefits expected to flow from the asset. For financial assets, the trade date is considered to be the date on which control of the future economic benefits attributable to the asset passes to the Fund; and
- (ii) a financial liability on the date it becomes a party to the contractual provisions of the instrument.

Investments of the Fund have been measured at market value, which refers to the amount that a willing buyer could reasonably be expected to pay to acquire an asset from a willing seller if the following assumptions were made:

- that the buyer and the seller deal with each other at arm's length in relation to the sale;
- that the sale occurred after proper marketing of the asset; and
- that the buyer and the seller acted knowledgeably and prudentially in relation to the sale.

Market value has been determined as follows:

- (i) shares and other securities listed on the Australian Securities Exchange by reference to the relevant market quotations at the end of the reporting period;
- (ii) units in managed funds by reference to the unit redemption price at the end of the reporting period;
- (iii) fixed-interest securities by reference to the redemption price at the end of the reporting period;
- (iv) unlisted investments are stated at trustees' assessment based on estimated market value at balance date or where necessary, an external valuer's opinion; and
- (v) investment properties at the trustees' assessment of the market value or where necessary a qualified independent valuer's opinion at the end of reporting period.

Financial liabilities, such as trade creditors and other payables, are measured at the gross value of the outstanding balance at the end of the reporting period. The trustees have determined that the gross values of the Fund's financial liabilities is equivalent to their market values. Any remeasurement changes in the gross values of non-current financial liabilities (including liabilities for members' accrued benefits) are recognised in the operating statement in the periods in which they occur.

#### b. Cash and Cash Equivalents

Cash and cash equivalents include cash on hand and at call, deposits with banks and short-term, highly liquid investments that are readily convertible to cash and subject to an insignificant risk of change in value.

### c. Revenue

Revenue is recognised to the extent that it is probable that the economic benefits will flow to the Fund and the revenue can be reliably measured. Revenue is recognised at the fair value of the consideration received or receivable.

## **Notes to the Financial Statements**

For the year ended 30 June 2022



#### Interest revenue

Interest revenue is recognised in respect of fixed-interest securities, and cash and cash equivalent balances. Interest revenue is recognised upon receipt.

#### Dividend revenue

Dividend revenue is recognised when the dividend has been paid or, in the case of dividend reinvestment schemes, when the dividend is credited to the benefit of the fund.

#### Rental revenue

Rental revenue arising from operating leases on investment properties is recognised upon receipt.

#### Distribution revenue

Distributions from unit trusts and managed funds are recognised as at the date the unit value is quoted ex-distribution and if not received at the end of the reporting period, are reflected in the statement of financial position as a receivable at market value.

### Remeasurement changes in market values

Remeasurement changes in the market values of assets are recognised as income and determined as the difference between the market value at year-end or consideration received (if sold during the year) and the market value as at the prior year-end or cost (if acquired during the period).

#### **Contributions**

Contributions and transfers in are recognised when the control and the benefits from the revenue have been attained and are recorded by the Fund, gross of any taxes, in the period to which they relate.

#### d. Liability for Accrued Benefits

The liability for accrued benefits represents the Fund's present obligation to pay benefits to members and beneficiaries, and has been calculated as the difference between the carrying amount of the assets and the carrying amount of the other payables and income tax liabilities as at the end of the reporting period.

### e. Goods and Services Tax (GST)

Revenues, expenses and assets are recognised net of the amount of GST, except where the amount of GST incurred is not recoverable from the Australian Taxation Office (ATO).

The net amount of GST recoverable from, or payable to, the ATO is included with other receivables or other payables in the statement of financial position.

#### f. Critical Accounting Estimates and Judgements

The preparation of financial statements requires the trustees to make judgements, estimates and assumptions that affect the application of accounting policies and the reported amounts of assets and liabilities, income and expenses. Actual results may differ from these estimates.

Estimates and underlying assumptions are reviewed on an ongoing basis. Revisions to accounting estimates are recognised in the period in which the estimate is revised and in any future period affected.

### Note 2: Liability for Accrued Benefits

	2022 \$	2021 \$
Liability for accrued benefits at beginning of year	6,104,139.61	5,278,472.04
Benefits accrued as a result of operations	(553,831.93)	825,667.57

## **Notes to the Financial Statements**





Current year member movements	0.00	0.00
Liability for accrued benefits at end of year	5,550,307.68	6,104,139.61

#### Note 3: Vested Benefits

Vested benefits are benefits that are not conditional upon continued membership of the fund (or any factor other than resignation from the plan) and include benefits which members were entitled to receive had they terminated their fund membership as at the end of the reporting period.

	2022 \$	2021 \$
Vested Benefits	5,550,307.68	6,104,139.61

# The Woolcock Superannuation Fund **Trustees Declaration**



The trustees have determined that the Fund is not a reporting entity and that these special purpose financial statements should be prepared in accordance with the accounting policies described in Note 1 to the financial statements.

The trustees declare that:

- (i) the financial statements and notes to the financial statements for the year ended 30 June 2022 present fairly, in all material respects, the financial position of the Superannuation Fund at 30 June 2022 and the results of its operations for the year ended on that date in accordance with the accounting policies described in Note 1 to the financial statements;
- (ii) the financial statements and notes to the financial statements have been prepared in accordance with the requirements of the trust deed; and
- (iii) the operation of the superannuation fund has been carried out in accordance with its trust deed and in compliance with the requirements of the Superannuation Industry (Supervision) Act 1993 and associated Regulations during the year ended 30 June 2022.

Scott Woolcock
Trustee
Susan Woolcock
Trustee

18 May 2023

Signed in accordance with a resolution of the trustees by:

The Woolcock Superannuation Fund **Compilation Report** 

We have compiled the accompanying special purpose financial statements of the The Woolcock Superannuation Fund which comprise the statement of financial position as at 30 June 2022, the operating statement for the year then ended, a summary of significant accounting policies and other explanatory notes. The specific purpose for which the special purpose financial statements

have been prepared is set out in Note 1 to the financial statements.

The Responsibility of the Trustee(s)

The Trustee(s) of The Woolcock Superannuation Fund are solely responsible for the information contained in the special purpose financial statements, the reliability, accuracy and completeness of the information and for the determination that the financial

reporting framework used is appropriate to meet their needs and for the purpose that the financial statements were prepared.

**Our Responsibility** 

On the basis of information provided by the Trustee(s), we have compiled the accompanying special purpose financial statements in accordance with the financial reporting framework as described in Note 1 to the financial statements and APES 315: Compilation of

Financial Information.

We have applied our expertise in accounting and financial reporting to compile these financial statements in accordance with the financial reporting framework described in Note 1 to the financial statements. We have complied with the relevant ethical

requirements of APES 110: Code of Ethics for Professional Accountants.

**Assurance Disclaimer** 

Since a compilation engagement is not an assurance engagement, we are not required to verify the reliability, accuracy or completeness of the information provided to us by management to compile these financial statements. Accordingly, we do not

express an audit opinion or a review conclusion on these financial statements.

The special purpose financial statements were compiled exclusively for the benefit of the trustees who are responsible for the reliability, accuracy and completeness of the information used to compile them. We do not accept responsibility for the contents of

the special purpose financial statements.

CONNECTUS TAX PTY LTD

of

PO Box 332, FORTITUDE VALLEY, Queensland 4006

Signed:

Dated: 18/05/2023

## **Members Statement**



Scott Woolcock 3441/30 Hollins Cres New Farm, Queensland, 4005, Australia

Your Details

Date of Birth: 02/05/1948

74

Age:

Tax File Number: Provided
Date Joined Fund: 27/06/1991
Service Period Start Date: 01/12/1989

Date Left Fund:

Member Code: WOOSCO00001P

Account Start Date: 01/07/2015

Account Phase: Retirement Phase

Account Description: Pension

Nominated Beneficiaries: N/A

Superannuation Surcharge Tax

Closing balance at 30/06/2022

Internal Transfer Out

Nomination Type: N/A

Vested Benefits: 1,850,924.99

Total Benefits 1,850,924.99

**Preservation Components** 

Preserved

Unrestricted Non Preserved 1,850,924.99

Restricted Non Preserved

Tax Components

Tax Free (23.85%) 649,737.83

Taxable 1,201,187.16

Your Detailed Account Summary		
Opening balance at 01/07/2021	This Year 2,065,984.07	Last Year 1,816,696.50
Increases to Member account during the period		
Employer Contributions		
Personal Contributions (Concessional)		
Personal Contributions (Non Concessional)		
Government Co-Contributions		
Other Contributions		
Proceeds of Insurance Policies		
Transfers In		
Net Earnings	(132,559.08)	331,787.57
Internal Transfer In		
Decreases to Member account during the period		
Pensions Paid	82,500.00	82,500.00
Contributions Tax		
Income Tax		
No TFN Excess Contributions Tax		
Excess Contributions Tax		
Refund Excess Contributions		
Division 293 Tax		
Insurance Policy Premiums Paid		
Management Fees		
Member Expenses		
Benefits Paid/Transfers Out		

1,850,924.99

2,065,984.07

# The Woolcock Superannuation Fund **Members Statement**



## **Trustee's Disclaimer**

This statement has been prepared by the Trustee for the member whose name appears at the top of this statement. Every effort has been made by the Trustee to ensure the accuracy and completeness of this Statement. The Trustee does not accept any liability for any error, omission or misprint. All amounts shown in relation to benefits do not take into account any amounts which may be withheld to satisfy the requirements imposed by the Income Tax Assessment Act 1936.

Signed by all the trustees of the fund	
Scott Woolcock Trustee	
Susan Woolcock Trustee	

## **Members Statement**



Scott Woolcock 3441/30 Hollins Cres New Farm, Queensland, 4005, Australia

Your Details

Date of Birth:

02/05/1948

Age:

74 Provided 27/06/1991 01/12/1989

Service Period Start Date:

Date Left Fund:

Tax File Number:

Date Joined Fund:

Member Code:

WOOSCO00002A

Account Start Date: 27/06/1991

Account Phase: Accumulation Phase

Account Description: Accumulation

Nominated Beneficiaries: N/A

Nomination Type: N/A
Vested Benefits: 1,56

1,562,883.97

Total Benefits 1,562,883.97

**Preservation Components** 

Preserved

Unrestricted Non Preserved 1,562,883.97

Restricted Non Preserved

Tax Components

Tax Free 565,062.67

Taxable 997,821.30

Your Detailed Account Summary		
	This Year	Last Year
Opening balance at 01/07/2021	1,665,037.63	1,385,516.00
Increases to Member account during the period		
Employer Contributions	22,514.34	27,010.88
Personal Contributions (Concessional)		
Personal Contributions (Non Concessional)		
Government Co-Contributions		
Other Contributions		
Proceeds of Insurance Policies		
Transfers In		
Net Earnings	(109,173.52)	262,336.04
Internal Transfer In		
Decreases to Member account during the period		
Pensions Paid		
Contributions Tax	3,377.19	4,051.63
Income Tax	8,367.29	5,773.66
No TFN Excess Contributions Tax		
Excess Contributions Tax		
Refund Excess Contributions		
Division 293 Tax	3,750.00	
Insurance Policy Premiums Paid		
Management Fees		
Member Expenses		
Benefits Paid/Transfers Out		
Superannuation Surcharge Tax		
Internal Transfer Out		
Closing balance at 30/06/2022	1,562,883.97	1,665,037.63

# The Woolcock Superannuation Fund **Members Statement**



## **Trustee's Disclaimer**

This statement has been prepared by the Trustee for the member whose name appears at the top of this statement. Every effort has been made by the Trustee to ensure the accuracy and completeness of this Statement. The Trustee does not accept any liability for any error, omission or misprint. All amounts shown in relation to benefits do not take into account any amounts which may be withheld to satisfy the requirements imposed by the Income Tax Assessment Act 1936.

Signed by all the trustees of the fund	
Scott Woolcock Trustee	
Susan Woolcock Trustee	

## **Members Statement**



Susan Woolcock 3441/30 Hollins Cres New Farm, Queensland, 4005, Australia

Your Details

Date of Birth: 26/09/1949

72

Age:

Tax File Number: Provided Date Joined Fund: 27/06/1991 Service Period Start Date: 21/08/1989

Date Left Fund:

Member Code: WOOSUS00002A

Account Start Date: 27/06/1991

Account Phase: Accumulation Phase

Account Description: Accumulation

N/A Nominated Beneficiaries: Nomination Type: N/A

Vested Benefits: 281,820.90

Your	Balance
Total	Benefits

281,820.90 Total Benefits

**Preservation Components** 

(623,211.01) Preserved

Unrestricted Non Preserved 905,031.91

Restricted Non Preserved

Tax Components

Tax Free 140,860.20

Taxable 140,960.70

Your Detailed Account Summary									
	This Year	Last Year							
Opening balance at 01/07/2021	303,144.01	256,157.51							
Increases to Member account during the period									
Employer Contributions									
Personal Contributions (Concessional)									
Personal Contributions (Non Concessional)									
Government Co-Contributions									
Other Contributions									
Proceeds of Insurance Policies									
Transfers In									
Net Earnings	(19,806.99)	48,044.76							
Internal Transfer In									
Decreases to Member account during the period									
Pensions Paid									
Contributions Tax									
Income Tax	1,516.12	1,058.26							
No TFN Excess Contributions Tax									
Excess Contributions Tax									
Refund Excess Contributions									
Division 293 Tax									
Insurance Policy Premiums Paid									
Management Fees									
Member Expenses									
Benefits Paid/Transfers Out									
Superannuation Surcharge Tax									
Internal Transfer Out									
Closing balance at 30/06/2022	281,820.90	303,144.01							

# The Woolcock Superannuation Fund **Members Statement**



## **Trustee's Disclaimer**

This statement has been prepared by the Trustee for the member whose name appears at the top of this statement. Every effort has been made by the Trustee to ensure the accuracy and completeness of this Statement. The Trustee does not accept any liability for any error, omission or misprint. All amounts shown in relation to benefits do not take into account any amounts which may be withheld to satisfy the requirements imposed by the Income Tax Assessment Act 1936.

Signed by all the trustees of the fund	
Scott Woolcock Trustee	
Susan Woolcock Trustee	

## **Members Statement**



Susan Woolcock 3441/30 Hollins Cres New Farm, Queensland, 4005, Australia

Your Details

Date of Birth: 26/09/1949

Age:

72 Tax File Number: Provided Date Joined Fund: 27/06/1991 Service Period Start Date: 21/08/1989

Date Left Fund:

Member Code: WOOSUS00001P

Account Start Date: 01/07/2015

Account Phase: Retirement Phase

Account Description: Pension

N/A Nominated Beneficiaries:

Vested Benefits:

Nomination Type: N/A

1,854,677.82

Your I	Balar	nce
--------	-------	-----

**Total Benefits** 1,854,677.82

**Preservation Components** 

Preserved

Unrestricted Non Preserved 1,854,677.82

Restricted Non Preserved

Tax Components

Tax Free (73.63%) 1,365,565.92

Taxable 489,111.90

Your Detailed Account Summary									
	This Year	Last Year							
Opening balance at 01/07/2021	2,069,973.90	1,820,102.03							
Increases to Member account during the period									
Employer Contributions									
Personal Contributions (Concessional)									
Personal Contributions (Non Concessional)									
Government Co-Contributions									
Other Contributions									
Proceeds of Insurance Policies									
Transfers In									
Net Earnings	(132,796.08) 332,371								
Internal Transfer In									
Decreases to Member account during the period									
Pensions Paid	82,500.00	82,500.00							
Contributions Tax									
Income Tax									
No TFN Excess Contributions Tax									
Excess Contributions Tax									
Refund Excess Contributions									
Division 293 Tax									
Insurance Policy Premiums Paid									
Management Fees									
Member Expenses									
Benefits Paid/Transfers Out									
Superannuation Surcharge Tax									
Internal Transfer Out									
Closing balance at 30/06/2022	1,854,677.82	2,069,973.90							

# The Woolcock Superannuation Fund **Members Statement**



## **Trustee's Disclaimer**

This statement has been prepared by the Trustee for the member whose name appears at the top of this statement. Every effort has been made by the Trustee to ensure the accuracy and completeness of this Statement. The Trustee does not accept any liability for any error, omission or misprint. All amounts shown in relation to benefits do not take into account any amounts which may be withheld to satisfy the requirements imposed by the Income Tax Assessment Act 1936.

Signed by all the trustees of the fund	
Scott Woolcock Trustee	
Susan Woolcock Trustee	

## Memorandum of Resolutions of

Scott Woolcock and Susan Woolcock ATF The Woolcock Superannuation Fund



FINANCIAL STATEMENTS OF SUPERANNUATION FUND:

It was resolved that the financial statements would be prepared as special purpose financial statements as, in the opinion of the trustee(s), the Superannuation Fund is not a reporting entity and therefore is not required to comply with all Australian Accounting Standards.

It was further resolved that the financial statements and notes to the financial statements of the Superannuation Fund in respect of the year ended 30 June 2022 thereon be adopted.

TRUSTEE'S DECLARATION: It was resolved that the trustee's declaration of the Superannuation Fund be

signed.

**ANNUAL RETURN:** Being satisfied that the Fund had complied with the requirements of the

Superannuation Industry (Supervision) Act 1993 (SISA) and Regulations during the year ended 30 June 2022, it was resolved that the annual return be

approved, signed and lodged with the Australian Taxation Office.

TRUST DEED: It was resolved that the advice received from the Fund's legal adviser confirming

that the fund's trust deed is consistent with all relevant superannuation and trust

law.

**INVESTMENT STRATEGY:** The allocation of the Fund's assets and the Fund's investment performance over

the financial year were reviewed and found to be within the acceptable ranges outlined in the investment strategy. After considering the risk, rate of return, diversification and liquidity of the investments and the ability of the Fund to discharge its existing liabilities, it was resolved that the investment strategy continues to reflect the purposes and circumstances of the Fund and its members. Accordingly, no changes in the investment strategy were required.

**INSURANCE COVER:** The trustee(s) reviewed the current life and total and permanent disability

insurance coverage on offer to the members and resolved that the current

insurance arrangements were appropriate for the Fund.

**ALLOCATION OF INCOME:** It was resolved that the income of the Fund would be allocated to the members

based on their average daily balance (an alternative allocation basis may be

percentage of opening balance).

**INVESTMENT ACQUISITIONS:** It was resolved to ratify the investment acquisitions throughout the financial year

ended 30 June 2022.

INVESTMENT DISPOSALS: It was resolved to ratify the investment disposals throughout the financial year

ended 30 June 2022.

AUDITORS: It was resolved that

Tony Boys

of

GPO box 3376, Rundle mall, South Australia 5000

act as auditors of the Fund for the next financial year.

TAX AGENTS: It was resolved that

CONNECTUS TAX PTY LTD

act as tax agents of the Fund for the next financial year.

TRUSTEE STATUS: Each of the trustee(s) confirmed that they are qualified to act as trustee(s) of the

## Memorandum of Resolutions of

Scott Woolcock and Susan Woolcock ATF The Woolcock Superannuation Fund



Fund and that they are not disqualified persons as defined by s 120 of the SISA.

CONTRIBUTIONS RECEIVED:

It was resolved that the contributions during the year be allocated to members on the basis of the schedule provided by the principal Fund employer.

**PAYMENT OF BENEFITS:** 

The trustee has ensured that any payment of benefits made from the Fund, meets the requirements of the Fund's deed and does not breach the superannuation laws in relation to:

- 1. making payments to members; and,
- 2. breaching the Fund or the member investment strategy.

The trustee has reviewed the payment of the benefit and received advice that the transfer is in accordance with the Deed and the superannuation laws. As such the trustee has resolved to allow the payment of the benefits on behalf of the member.

CONTRIBUTIONS RECEIVED

It was resolved that the contributions during the year be allocated to members on the basis of the tabled Contribution & Benefit Payment Confirmation. The trustee noted that all members contributing to the Fund had indicated that they met all necessary age based requirements.

It was noted that where any member indicated their intent to claim a tax deduction for contributions made to the Fund during the year on the tabled Contribution & Benefit Payment Confirmation, that the Trustee has taken action to deduct the appropriate level of tax from the contributions claimed.

Where a Contribution & Benefit Payment Confirmation was accepted as a Notice of Intent to Claim a Tax Deduction for the financial year ended 30 June 2022, in accordance with the requirements of s290-170 of ITAA97, the contributions covered by this Contribution & Benefit Payment Confirmation have not been included in an earlier notice.

Where member contributions or employer contributions (except mandated contributions) have been accepted by the Fund during the year, and the member was not under the relevant age (65 before 30 June 2020 and 67 from 01 July 2020) but is under 75, the trustee confirms that they are satisfied that the member has been gainfully employed at least on a part-time basis during the financial year in which the contribution is made. Further, the trustee confirms the member has made a declaration to this effect.

The basic work test for accepting contributions is to work for remuneration for at least 40 hours in a continual 30 day period within the year the contribution was made.

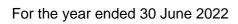
## **Memorandum of Resolutions of**

Scott Woolcock and Susan Woolcock ATF The Woolcock Superannuation Fund



CLOSURE:	Signed as a true record –
	Scott Woolcock
	18 May 2023
	Susan Woolcock
	18 May 2023

## **Statement of Taxable Income**





	2022 \$
Benefits accrued as a result of operations	(564,358.42)
Less	,
Exempt current pension income	159,685.00
Realised Accounting Capital Gains	66,543.73
Accounting Trust Distributions	202,651.63
	428,880.36
Add	
Other Non Deductible Expenses	3,750.00
Decrease in MV of investments	666,640.79
SMSF non deductible expenses	23,218.00
Pension Payments	165,000.00
Franking Credits	23,131.46
Foreign Credits	1,997.79
Net Capital Gains	130,003.00
Taxable Trust Distributions	50,224.78
Distributed Foreign income	17,677.68
	1,081,643.50
SMSF Annual Return Rounding	(0.72)
Taxable Income or Loss	88,404.00
Income Tax on Taxable Income or Loss	13,260.60
Less	
Franking Credits	23,131.46
Foreign Credits	655.63
CURRENT TAX OR REFUND	
	(10,526.49)
Supervisory Levy	259.00
AMOUNT DUE OR REFUNDABLE	(10,267.49)

# **Investment Summary Report**

Investment	Units	Market Price	Market Value	Average Cost	Accounting Cost	Unrealised Gain/(Loss)	Gain/ (Loss)%	Portfolio Weight%
Cash/Bank Accounts								
Macquarie Bank - Cash Management Account		472,361.890000	472,361.89	472,361.89	472,361.89			8.77 %
NAB - Cash Management - 0276		25,374.380000	25,374.38	25,374.38	25,374.38			0.47 %
NAB - Cash Manager -0241		684,111.120000	684,111.12	684,111.12	684,111.12			12.71 %
			1,181,847.39		1,181,847.39			21.95 %
Managed Investments (Australian)								
APN0008AU APN AREIT Fund	79,682.76	1.290300	102,814.67	1.52	121,291.23	(18,476.56)	(15.23) %	1.91 %
HOW0098AU Ardea Real Outcome Fund	107,956.39	0.872300	94,170.36	0.93	100,000.00	(5,829.64)	(5.83) %	1.75 %
CSA0038AU Bentham Ws Global Income Fund	137,977.33	1.005600	138,750.00	1.08	148,532.59	(9,782.59)	(6.59) %	2.58 %
CPL0001AU City Pacific - First Mortgage	22,365.32	0.007300	163.27	0.88	19,694.62	(19,531.35)	(99.17) %	0.00 %
FID0008AU Fidelity Aust Equities Fund	4,933.24	32.190900	158,805.44	30.03	148,123.49	10,681.95	7.21 %	2.95 %
FRT0009AU Franklin Global Growth Fund-Cl W	99,753.98	1.957200	195,238.49	1.80	180,000.00	15,238.49	8.47 %	3.63 %
HOW0035AU Greencape Wholesale High Conviction Fund	178,642.58	1.353300	241,757.01	1.57	280,000.00	(38,242.99)	(13.66) %	4.49 %
BNT0101AU Hyperion Small Growth Companies Fund	36,235.39	3.349700	121,377.67	4.52	163,700.60	(42,322.93)	(25.85) %	2.25 %
MAQ0404AU IFP Global Franchise	109,710.60	2.149100	235,779.05	2.31	253,442.92	(17,663.87)	(6.97) %	4.38 %
IML0002AU Investors Mutual Australian Share Fund	48,416.00	2.687300	130,108.32	3.10	150,185.75	(20,077.43)	(13.37) %	2.42 %
IOF0113AU Janus Henderson Aus Fix Int Instit	91,827.36	0.937500	86,088.15	1.09	100,000.00	(13,911.85)	(13.91) %	1.60 %
LAZ0002AU Lazard Global Small Cap Fund	51,894.14	2.297400	119,221.59	2.09	108,339.39	10,882.20	10.04 %	2.21 %
LMI0004AU LM Mortgage Income Fund	36,624.18	0.096000	3,515.92	0.97	35,681.51	(32,165.59)	(90.15) %	0.07 %
MGE0002AU Magellan Infrastructure Fd	96,525.10	1.326400	128,030.89	1.30	125,000.00	3,030.89	2.42 %	2.38 %
RFA0061AU Pendal MicroCap Opportunities	31,712.21	2.874700	91,163.09	3.94	125,000.00	(33,836.91)	(27.07) %	1.69 %
BTA0061AU Pendal Wholesale Property Securities	119,356.31	0.506800	60,489.78	0.78	93,019.84	(32,530.06)	(34.97) %	1.12 %
ETL0015AU Pimco Aust Bond Fund - Wholesale	98,580.66	0.876600	86,415.80	1.01	100,000.00	(13,584.20)	(13.58) %	1.61 %



# **Investment Summary Report**

Investment		Units	Market Price	Market Value	Average Cost	Accounting Cost	Unrealised Gain/(Loss)	Gain/ (Loss)%	Portfolio Weight%
	nco Global Bond Fund - olesale	224,623.08	0.892100	200,386.25	1.00	225,000.00	(24,613.75)	(10.94) %	3.72 %
PLA0003AU Plat	tinum - Japan Fund	22,707.67	3.785500	85,959.89	4.30	97,586.28	(11,626.39)	(11.91) %	1.60 %
WHT0039AU Plat Fun	to Australian Shares Income	113,679.42	1.082900	123,103.45	1.32	150,000.00	(26,896.55)	(17.93) %	2.29 %
WHT0015AU Res Fun	solution Cap Glbl Prop Sec nd	109,704.37	1.655300	181,593.64	1.73	190,000.00	(8,406.36)	(4.42) %	3.37 %
ASC0001AU Sma	ASC0001AU Smallco Investment	21,587.55	4.192200	90,499.33	4.63	100,000.00	(9,500.67)	(9.50) %	1.68 %
				2,675,432.06		3,014,598.22	(339,166.16)	(11.25) %	49.70 %
Shares in Liste	ed Companies (Australi	ian)							
ALQ.AX ALS	S Limited	15,359.00	10.680000	164,034.12	7.67	117,746.15	46,287.97	39.31 %	3.05 %
HVN.AX Har Limi	vey Norman Holdings ited	10,600.00	3.710000	39,326.00	3.75	39,700.00	(374.00)	(0.94) %	0.73 %
QBE.AX QBE	E Insurance Group Limited	2,036.00	12.150000	24,737.40	20.08	40,884.00	(16,146.60)	(39.49) %	0.46 %
SUN.AX Sun	ncorp Group Limited	7,004.00	10.980000	76,903.92	14.28	100,038.06	(23,134.14)	(23.13) %	1.43 %
	e Reject Shop Limited - linary Fully Paid	4,925.00	3.250000	16,006.25	11.12	54,750.00	(38,743.75)	(70.76) %	0.30 %
				321,007.69		353,118.21	(32,110.52)	(9.09) %	5.96 %
Shares in Unlis	sted Private Companies	s (Australian)							
	iotics Group Limited (Fully D Ordinary Shares)	926,893.00	1.300000	1,204,960.90	0.41	375,578.16	829,382.74	220.83 %	22.38 %
				1,204,960.90		375,578.16	829,382.74	220.83 %	22.38 %
				5,383,248.04		4,925,141.98	458,106.06	9.30 %	100.00 %



# **Investment Income Report**



Investment	Total Income	Franked	Unfranked	Interest/ Other	Franking Credits	Foreign Income	Foreign Credits * 1	Assessable Income (Excl. Capital Gains) * 2		Other Deductions	Distributed Capital Gains	Non- Assessable Payments
Bank Accounts												
Macquarie Bank - Cash Management Account	296.35			296.35	0.00	0.00	0.00	296.35			0.00	0.00
NAB - Cash Management -0276	14.41			14.41	0.00	0.00	0.00	14.41			0.00	0.00
NAB - Cash Manager -0241	671.25			671.25	0.00	0.00	0.00	671.25			0.00	0.00
	982.01			982.01	0.00	0.00	0.00	982.01			0.00	0.00
Managed Investments (Australian)												
APN0008AU APN AREIT Fund	7,491.08	40.68	6.88	2,671.97	45.61	107.56	6.90	2,879.60	0.00	0.00	6,182.83	(1,518.84)
HOW0098AU Ardea Real Outcome Fund	6,582.54	0.00	0.00	5,854.51	0.00	728.03	0.00	6,582.54	0.00	0.00	0.00	0.00
CSA0038AU Bentham Ws Global Income Fund	4,524.93	1.74		376.42	1.86	2,459.55	2.66	2,842.23		0.00	0.00	1,687.22
FID0008AU Fidelity Aust Equities Fund	21,780.66	7,233.05	525.82	19.05	3,767.45	61.84	5.80	11,613.01	0.00	0.00	13,940.92	(0.02)
FRT0009AU Franklin Global Growth Fund-Cl W	412.16				0.00	0.00	0.00	0.00		0.00	412.16	0.00
HOW0035AUGreencape Wholesale High Conviction Fund	31,513.10	7,532.85	822.05	36.04	4,802.48	332.16	22.97	13,548.55		0.00	22,781.39	8.61
BNT0101AU Hyperion Small Growth Companies Fund	12,962.30	0.00	0.00	0.00	420.86	0.00	52.58	0.00	0.00	473.44	12,962.30	473.44
MAQ0404AU IFP Global Franchise	32,957.69	0.00	0.00	1.14	0.00	5,537.59	555.36	6,094.09	0.00	0.00	27,418.96	0.00
IML0002AU Investors Mutual Australian Share Fund	15,267.38	3,480.70	670.18	228.95	1,972.48	391.10	54.14	6,797.55		0.00	9,871.84	624.61
IOF0113AU Janus Henderson Aus Fix Int Instit	226.59			2.06	0.00	0.00	0.00	2.06		0.00	0.00	224.53
LAZ0002AU Lazard Global Small Cap Fund	7,891.12				0.00	1,992.32	293.98	2,286.30		0.00	5,898.80	0.00
MGE0001AU Magellan Global Fund	5,067.93	0.00	0.00	0.00	0.00	277.71	121.28	398.99	0.00	0.00	4,790.22	0.00
MGE0002AU Magellan Infrastructure Fd	5,077.21	12.15	0.01	24.02	6.12	1.97	0.00	44.27	0.00	0.00	0.00	5,039.06
RFA0061AU Pendal MicroCap Opportunities Fund	5,866.58				692.74	0.00	0.00	692.74		0.00	11,733.16	(5,866.58)
BTA0061AU Pendal Wholesale Property Securities	9,016.20	38.67	71.84	815.75	36.17	24.48	0.50	987.41		0.00	14,853.34	(6,787.88)
ETL0015AU Pimco Aust Bond Fund - Wholesale	586.99				0.00	0.00	0.00	0.00		0.00	0.00	586.99
ETL0018AU Pimco Global Bond Fund -	1,144.62	0.00	0.00	0.00	0.00	0.00	0.00	0.00	0.00	0.00	0.00	1,144.62

# **Investment Income Report**



Investme	nt	Total Income	Franked	Unfranked	Interest/ Other	Franking Credits	Foreign Income	Foreign Credits * 1	Assessable Income (Excl. Capital Gains) * 2		Other Deductions	Distributed Capital Gains	Non- Assessable Payments
	Wholesale												
PLA0003Al	J Platinum - Japan Fund	9,887.71	0.00	0.00	4,692.52	0.00	821.47	259.87	5,773.86	0.00	0.00	4,373.72	0.00
WHT0039A	U Plato Australian Shares Income Fund	15,959.39	14,619.15	625.88	97.94	6,763.69	173.12	9.73	22,289.51		0.00	0.00	443.30
WHT0015A	U Resolution Cap Glbl Prop Sec Fund	6,047.68	0.20		196.00	0.10	4,768.78	612.02	5,577.10		0.00	1,064.98	17.72
ASC0001A	U Smallco Investment	2,387.77	0.00	0.00	0.00	0.00	0.00	0.00	0.00	0.00	0.00	0.00	2,387.77
		202,651.63	32,959.19	2,722.66	15,016.37	18,509.56	17,677.68	1,997.79	88,409.81	0.00	473.44	136,284.62	(1,535.45)
Shares in	Listed Companies (Australia	an)											
ALQ.AX	ALS Limited	4,612.59	2,269.88	2,342.71		972.81			5,585.40		0.00		
HVN.AX	Harvey Norman Holdings Limited	3,710.00	3,710.00	0.00		1,590.00			5,300.00		0.00		
QBE.AX	QBE Insurance Group Limited	610.80	61.08	549.72		26.18			636.98		0.00		
SUN.AX	Suncorp Group Limited	4,743.46	4,743.46	0.00		2,032.91			6,776.37		0.00		
		13,676.85	10,784.42	2,892.43		4,621.90			18,298.75		0.00		
		217,310.49	43,743.61	5,615.09	15,998.38	23,131.46	17,677.68	1,997.79	107,690.57	0.00	473.44	136,284.62	(1,535.45)

Total Assessable Income	198,552.93
Net Capital Gain	90,862.36
Assessable Income (Excl. Capital Gains)	107,690.57

<sup>\*
1</sup> Includes foreign credits from foreign capital gains.

<sup>\*2</sup> Assessable Income in the SMSF Annual Return will be different as capital gains and losses from disposals of assets have not been included. For a breakdown of Distributed Capital Gains and Non-Assessable Payments refer to Distributions Reconciliation Report.

# **Realised Capital Gains Report**

For The Period 01 July 2021 - 30 June 2022



vestment		ACC	ounting Treatme	nt					Tax Treatme	ent		
urchase ontract Date	Disposal Contract Date	Units	Cost	Proceeds	Accounting Profit/(Loss)	Adjusted Cost Base	Reduced Cost Base	Indexed Cost Base	Indexed Gains	Discounted Gains (Gross)	Other Gains	Capit Los
lanaged Inve	estments (Austra	alian)										
APN0008A	U - APN AREIT F	und										
30/06/2017	16/12/2021	24,177.95	39,395.70	40,000.00	604.30	40,227.01	40,227.01	0.00	0.00	0.00	0.00	(227.0
		0.00	0.00	0.00	0.00	0.00	0.00	0.00	0.00	6,169.06	13.77	0.
		24,177.95	39,395.70	40,000.00	604.30	40,227.01	40,227.01	0.00	0.00	6,169.06	13.77	(227.0
BNT0101A	U - Hyperion Sma	all Growth Com	panies Fund									
		0.00	0.00	0.00	0.00	0.00	0.00	0.00	0.00	12,962.30	0.00	0.
		0.00	0.00	0.00	0.00	0.00	0.00	0.00	0.00	12,962.30	0.00	0.
BTA0061A	U - Pendal Whole	sale Property	Securities									
		0.00	0.00	0.00	0.00	0.00	0.00	0.00	0.00	14,853.34	0.00	0.
		0.00	0.00	0.00	0.00	0.00	0.00	0.00	0.00	14,853.34	0.00	0.
FID0008AL	J1 - Fidelity Aust E	Equities Fund										
		0.00	0.00	0.00	0.00	0.00	0.00	0.00	0.00	13,940.92	0.00	0.
		0.00	0.00	0.00	0.00	0.00	0.00	0.00	0.00	13,940.92	0.00	0.
FRT0009A	U - Franklin Globa	al Growth Fund	d-CI W									
		0.00	0.00	0.00	0.00	0.00	0.00	0.00	0.00	412.16	0.00	0.
		0.00	0.00	0.00	0.00	0.00	0.00	0.00	0.00	412.16	0.00	0.
HOW0035A	AU - Greencape V	Vholesale High	Conviction Fur	nd								
		0.00	0.00	0.00	0.00	0.00	0.00	0.00	0.00	22,777.36	4.03	0.
		0.00	0.00	0.00	0.00	0.00	0.00	0.00	0.00	22,777.36	4.03	0.
IML0002AL	J1 - Investors Mut	ual Australian	Share Fund									

# **Realised Capital Gains Report**

For The Period 01 July 2021 - 30 June 2022



vestment		Acc	counting Treatme						Tax Treatme			
urchase ontract Date	Disposal Contract Date	Units	Cost	Proceeds	Accounting Profit/(Loss)	Adjusted Cost Base	Reduced Cost Base	Indexed Cost Base	Indexed Gains	Discounted Gains (Gross)	Other Gains	Capita Loss
lanaged Inve	estments (Aust	ralian)										
		0.00	0.00	0.00	0.00	0.00	0.00	0.00	0.00	9,871.84	0.00	0.00
		0.00	0.00	0.00	0.00	0.00	0.00	0.00	0.00	9,871.84	0.00	0.00
LAZ0002AU	J - Lazard Globa	al Small Cap Fu	ınd									
		0.00	0.00	0.00	0.00	0.00	0.00	0.00	0.00	5,898.80	0.00	0.00
		0.00	0.00	0.00	0.00	0.00	0.00	0.00	0.00	5,898.80	0.00	0.00
MAQ0404A	.U - IFP Global	ranchise										
		0.00	0.00	0.00	0.00	0.00	0.00	0.00	0.00	27,418.96	0.00	0.00
		0.00	0.00	0.00	0.00	0.00	0.00	0.00	0.00	27,418.96	0.00	0.00
MAQ0410A	.U - Walter Scot	t Global Equity	Fund									
05/05/2017	20/12/2021	33,026.55	75,000.00	128,281.73	53,281.73	75,000.00	75,000.00	0.00	0.00	53,281.73	0.00	0.00
		33,026.55	75,000.00	128,281.73	53,281.73	75,000.00	75,000.00	0.00	0.00	53,281.73	0.00	0.00
MGE0001A	.U - Magellan G	lobal Fund										
05/01/2022	03/03/2022	10,815.10	30,000.00	27,069.11	(2,930.89)	30,000.00	30,000.00	0.00	0.00	0.00	0.00	(2,930.89
16/03/2021	03/03/2022	50,188.71	125,000.00	125,617.32	617.32	123,093.29	123,093.29	0.00	0.00	0.00	2,524.04	0.00
30/06/2017	03/03/2022	30,374.83	58,787.44	76,025.15	17,237.71	64,329.54	64,329.54	0.00	0.00	11,695.61	0.00	0.00
04/06/2015	03/03/2022	18,807.60	40,000.00	47,073.54	7,073.54	43,431.58	43,431.58	0.00	0.00	3,641.96	0.00	0.00
		0.00	0.00	0.00	0.00	0.00	0.00	0.00	0.00	4,790.22	0.00	0.00
		110,186.23	253,787.44	275,785.12	21,997.68	260,854.41	260,854.41	0.00	0.00	20,127.79	2,524.04	(2,930.89
PLA0003AU	J - Platinum - Ja	apan Fund										
		0.00	0.00	0.00	0.00	0.00	0.00	0.00	0.00	4,373.72	0.00	0.00

# **Realised Capital Gains Report**

For The Period 01 July 2021 - 30 June 2022



Investment		Acc	ounting Treatme	ent					Tax Treatme	ent		
Purchase Contract Date	Disposal Contract Date	Units	Cost	Proceeds	Accounting Profit/(Loss)	Adjusted Cost Base	Reduced Cost Base	Indexed Cost Base	Indexed Gains	Discounted Gains (Gross)	Other Gains	Capita Los
Managed Inve	estments (Austra	alian)										
		0.00	0.00	0.00	0.00	0.00	0.00	0.00	0.00	4,373.72	0.00	0.0
PLA0004AI	U - Platinum - Asi	a Fund										
30/06/2017	17/12/2021	12,815.18	35,054.65	32,767.15	(2,287.50)	35,054.65	35,054.65	0.00	0.00	0.00	0.00	(2,287.50
05/05/2017	17/12/2021	9,794.64	30,000.00	25,043.92	(4,956.08)	30,000.00	30,000.00	0.00	0.00	0.00	0.00	(4,956.08
17/07/2014	17/12/2021	7,002.07	20,000.00	17,903.60	(2,096.40)	20,000.00	19,925.11	0.00	0.00	0.00	0.00	(2,021.51
		29,611.89	85,054.65	75,714.67	(9,339.98)	85,054.65	84,979.76	0.00	0.00	0.00	0.00	(9,265.09
RFA0061A	U5 - Pendal Micro	oCap Opportur	nities Fund									
		0.00	0.00	0.00	0.00	0.00	0.00	0.00	0.00	11,733.16	0.00	0.0
		0.00	0.00	0.00	0.00	0.00	0.00	0.00	0.00	11,733.16	0.00	0.0
WHT0015A	AU14 - Resolution	Cap Glbl Prop	Sec Fund									
		0.00	0.00	0.00	0.00	0.00	0.00	0.00	0.00	1,064.98	0.00	0.0
		0.00	0.00	0.00	0.00	0.00	0.00	0.00	0.00	1,064.98	0.00	0.0
		197,002.63	453,237.79	519,781.52	66,543.73	461,136.07	461,061.18	0.00	0.00	204,886.12	2,541.84	(12,422.99
		197,002.63	453,237.79	519,781.52	66,543.73	461,136.07	461,061.18	0.00	0.00	204,886.12	2,541.84	(12,422.99

# Self-managed superannuation fund annual return 2022

To complete this annual return

this	ly self-managed superannuation funds (SMSFs) can complete s annual return. All other funds must complete the <i>Fund ome tax return 2022</i> (NAT 71287).	■ Print clearly, using a BLACK pen only.  ■ Use BLOCK LETTERS and print one character pe						
•	The Self-managed superannuation fund annual return instructions 2022 (NAT 71606) (the instructions) can assist you to complete this annual return.  The SMSF annual return cannot be used to notify us of a change in fund membership. You must update fund details via ABR.gov.au or complete the Change of details for superannuation entities form (NAT 3036).	_	Aus GPC [inse of ye For C	in ALL applicable boxes.  In ALL applicable				
S	ection A: Fund information			To assist processing, write the fund's TF	N at			
1	Tax file number (TFN)			the top of pages 3, 5, 7, 9 and 11.				
	The ATO is authorised by law to request your TFN. You are the chance of delay or error in processing your annual retu				ncrease			
2	Name of self-managed superannuation fund (SMSF	=)						
3	Australian business number (ABN) (if applicable)							
4	Current postal address							
Sub	ourb/town			State/territory Postco	de			
5	Annual return status Is this an amendment to the SMSF's 2022 return?	A	No	Yes				
	Is this the first required return for a newly registered SMSF?	В	No	Yes				

Who should complete this annual return?

## 6 SMSF auditor Auditor's name Title: Mr Mrs Miss Ms Other Family name First given name Other given names SMSF Auditor Number Auditor's phone number Postal address Suburb/town State/territory Postcode Date audit was completed A

Was Part A of the audit report qualified?

Was Part B of the audit report qualified?

C No Yes

If Part B of the audit report was qualified, have the reported issues been rectified?

D No Yes

## 7 Electronic funds transfer (EFT)

We need your self-managed super fund's financial institution details to pay any super payments and tax refunds owing to you.

#### A Fund's financial institution account details

This account is used for super contributions and rollovers. Do not provide a tax agent account here.

Fund BSB number Fund account number

Fund account name

I would like my tax refunds made to this account. Go to C.

## B Financial institution account details for tax refunds

This account is used for tax refunds. You can provide a tax agent account here.

BSB number Account number

Account name

#### C Electronic service address alias

Provide the electronic service address alias (ESA) issued by your SMSF messaging provider. (For example, SMSFdataESAAlias). See instructions for more information.

Status of SMSF Australian superannuation fund A No Fund benefit structure Yes В Code Does the fund trust deed allow acceptance of C No Yes the Government's Super Co-contribution and Low Income Super Amounts? Was the fund wound up during the income year? Have all tax lodgment Month If yes, provide the date on which the fund was wound up and payment No Yes obligations been met? 10 Exempt current pension income Did the fund pay retirement phase superannuation income stream benefits to one or more members in the income year? To claim a tax exemption for current pension income, you must pay at least the minimum benefit payment under the law. Record exempt current pension income at Label A. No Go to Section B: Income. Yes Exempt current pension income amount A\$ Which method did you use to calculate your exempt current pension income? Segregated assets method **B** Unsegregated assets method C Was an actuarial certificate obtained? D Yes Did the fund have any other income that was assessable? E Yes Go to Section B: Income. Choosing 'No' means that you do not have any assessable income, including no-TFN quoted contributions. No Go to Section C: Deductions and non-deductible expenses. (Do **not** complete Section B: Income.) If you are entitled to claim any tax offsets, you can list

these at Section D: Income tax calculation statement.

## Section B: Income

Do not complete this section if all superannuation interests in the SMSF were supporting superannuation income streams in the retirement phase for the entire year, there was no other income that was assessable, and you have not realised a deferred notional gain. If you are entitled to claim any tax offsets, you can record these at Section D: Income tax calculation statement. If the total capital loss or total capital gain is greater than 11 Income \$10,000 or you elected to use the transitional CGT relief in Did you have a capital gains tax G No Yes 2017 and the deferred notional gain has been realised, (CGT) event during the year? complete and attach a Capital gains tax (CGT) schedule 2022. Code Have you applied an M No exemption or rollover? Net capital gain A\$ Gross rent and other leasing and hiring income Gross interest Forestry managed investment **X**\$ scheme income Gross foreign income Loss D1 \$ Net foreign income D\$ Australian franking credits from a New Zealand company E\$ Number Transfers from F\$ foreign funds Gross payments where **H** \$ ABN not quoted Loss Calculation of assessable contributions Gross distribution 1\$ Assessable employer contributions from partnerships **R1**\$ Unfranked dividend J \$ amount plus Assessable personal contributions \*Franked dividend **R2** \$ **K** \$ amount plus \*\*No-TFN-quoted contributions \*Dividend franking L\$ credit **R3** \$ Code \*Gross trust (an amount must be included even if it is zero) M \$ distributions Transfer of liability to life insurance less company or PST Assessable contributions **R6**\$ **R**\$ (R1 plus R2 plus R3 less R6) Calculation of non-arm's length income Code 'Net non-arm's length private company dividends **S**\$ \*Other income **U1** \$ 'Assessable income plus \*Net non-arm's length trust distributions due to changed tax status of fund **U2** \$ Net non-arm's plus \*Net other non-arm's length income length income U\$ (subject to 45% tax rate) (**U1** plus **U2** plus **U3**) U3 \$ Loss #This is a mandatory **GROSS INCOME** label. (Sum of labels A to U) \*If an amount is Exempt current pension income Y\$ entered at this label, check the instructions Loss

to ensure the correct

tax treatment has been applied.

TOTAL ASSESSABLE

INCOME (W less Y)

## Section C: Deductions and non-deductible expenses

## 12 Deductions and non-deductible expenses

Under 'Deductions' list all expenses and allowances you are entitled to claim a deduction for. Under 'Non-deductible expenses', list all other expenses or normally allowable deductions that you cannot claim as a deduction (for example, all expenses related to exempt current pension income should be recorded in the 'Non-deductible expenses' column).

	DEDUCTIONS	NON-DEDUCTIBL	LE EXPENSES
Interest expenses within Australia	A1 \$	<b>A2</b> \$	
Interest expenses overseas	B1 \$	<b>B2</b> \$	
Capital works expenditure	рιφ	<b>D2</b> \$	
Decline in value of depreciating assets		<b>E2</b> \$	
Insurance premiums – members	F1 \$	<b>F2</b> \$	
SMSF auditor fee	H1 \$	<b>H2</b> \$	
Investment expenses	I1 \$	<b>12</b> \$	
Management and administration expenses	J1 \$	<b>J2</b> \$	
Forestry managed investment scheme expense	U1 \$	U2\$	Code
Other amounts	L1 \$	L2 \$	
Tax losses deducted	M1 \$		

TOTAL DEDUCTIONS

N \$

(Total A1 to M1)

TOTAL NON-DEDUCTIBLE EXPENSES

Y \$

(Total A2 to L2)

\*TAXABLE INCOME OR LOSS LO

0\$

\*This is a mandatory label.

(TOTAL ASSESSABLE INCOME less TOTAL DEDUCTIONS) TOTAL SMSF EXPENSES **Z** \$

(N plus Y)

## Section D: Income tax calculation statement

## #Important:

Section B label R3, Section C label O and Section D labels A,T1, J, T5 and I are mandatory. If you leave these labels blank, you will have specified a zero amount.

#### 13 Calculation statement

Please refer to the Self-managed superannuation fund annual return instructions 2022 on how to complete the calculation statement. \*Taxable income **A**\$

(an amount must be included even if it is zero)

\*Tax on taxable **T1** \$

(an amount must be included even if it is zero)

\*Tax on no-TFN-quoted **J** ( contributions

(an amount must be included even if it is zero)

Gross tax B \$

(T1 plus J)

Foreign income tax offset

C1\$

Rebates and tax offsets Non-refundable non-carry forward tax offsets

C2\$

(C1 plus C2)

SUBTOTAL 1

T2 \$

**C**\$

(B less C - cannot be less than zero)

Early stage venture capital limited partnership tax offset

**D1**\$

Early stage venture capital limited partnership tax offset carried forward from previous year

**D2**\$

Early stage investor tax offset

**D3**\$

Early stage investor tax offset carried forward from previous year

**D4**\$

Non-refundable carry forward tax offsets

**D**\$

(D1 plus D2 plus D3 plus D4)

SUBTOTAL 2

T3 \$

(T2 less D - cannot be less than zero)

Complying fund's franking credits tax offset

E1\$

No-TFN tax offset

**E2**\$

National rental affordability scheme tax offset

**E3**\$

Exploration credit tax offset

Refundable tax offsets

E4\$ E\$

(E1 plus E2 plus E3 plus E4)

\*TAX PAYABLE **T5** \$

(T3 less E - cannot be less than zero)

Section 102AAM interest charge

**G**\$

Credit for interest on early payments amount of interest

#### H1\$

Credit for tax withheld – foreign resident withholding (excluding capital gains)

#### **H2**\$

Credit for tax withheld – where ABN or TFN not quoted (non-individual)

## **H3**\$

Credit for TFN amounts withheld from payments from closely held trusts

#### **H5**\$

Credit for interest on no-TFN tax offset

#### **H6**\$

Credit for foreign resident capital gains withholding amounts

## **H8**\$

Eligible credits

**H**\$

(H1 plus H2 plus H3 plus H5 plus H6 plus H8)

## \*Tax offset refunds

(Remainder of refundable tax offsets)

1\$

(unused amount from label **E** – an amount must be included even if it is zero)

PAYG instalments raised

**K**\$

Supervisory levy

Supervisory levy adjustment for wound up funds

Supervisory levy adjustment for new funds

**N**\$

#### AMOUNT DUE OR REFUNDABLE

**S**\$

A positive amount at **S** is what you owe, while a negative amount is refundable to you.

(T5 plus G less H less I less K plus L less M plus N)

\*This is a mandatory label.

## Section E: Losses

## 14 Losses

If total loss is greater than \$100,000, complete and attach a Losses schedule 2022.

Tax losses carried forward U \$ to later income years

Net capital losses carried **V** \$ forward to later income years

#### Section F: Member information **MEMBER 1** Mrs Other Title: Mr Miss Ms Family name First given name Other given names Day Month Member's TFN Date of birth See the Privacy note in the Declaration. OPENING ACCOUNT BALANCE \$ Contributions Proceeds from primary residence disposal Refer to instructions for completing these labels. **H**\$ Employer contributions Month **A**\$ H1 Receipt date ABN of principal employer Assessable foreign superannuation fund amount 1\$ Personal contributions Non-assessable foreign superannuation fund amount **B**\$ J \$ CGT small business retirement exemption Transfer from reserve: assessable amount **C**\$ **K**\$ CGT small business 15-year exemption amount Transfer from reserve: non-assessable amount L\$ Personal injury election Contributions from non-complying funds and previously non-complying funds **E**\$ Spouse and child contributions Any other contributions **F**\$ (including Super Co-contributions Other third party contributions and Low Income Super Amounts) **G**\$ **M** \$ TOTAL CONTRIBUTIONS N \$ (Sum of labels A to M) Allocated earnings or losses Loss Other transactions 0\$ Inward rollovers and transfers Accumulation phase account balance **P**\$ **S1**\$ Outward rollovers and transfers Retirement phase account balance **Q** \$ - Non CDBİS Lump Sum payments Code **S2**\$ R1 \$ Retirement phase account balance - CDBIS Income stream payments Code **S3**\$ **R2** \$ TRIS Count CLOSING ACCOUNT BALANCE

Accumulation phase value X1 \$

Retirement phase value X2 \$

Outstanding limited recourse borrowing arrangement amount

(S1 plus S2 plus S3)

#### Title: Mr Mrs Miss Ms Other Family name First given name Other given names Day Month Member's TFN Date of birth See the Privacy note in the Declaration. OPENING ACCOUNT BALANCE \$ Contributions Proceeds from primary residence disposal Refer to instructions for completing these labels. **H**\$ Employer contributions **A**\$ H1 Receipt date ABN of principal employer Assessable foreign superannuation fund amount Personal contributions Non-assessable foreign superannuation fund amount **B**\$ J \$ CGT small business retirement exemption Transfer from reserve: assessable amount **C**\$ **K**\$ CGT small business 15-year exemption amount Transfer from reserve: non-assessable amount **D** \$ L \$ Personal injury election Contributions from non-complying funds and previously non-complying funds **E**\$ **T**\$ Spouse and child contributions **F**\$ Any other contributions (including Super Co-contributions Other third party contributions and Low Income Super Amounts) **G**\$ **M** \$ TOTAL CONTRIBUTIONS N \$ (Sum of labels A to M) Allocated earnings or losses Loss Other transactions 0\$ Inward rollovers and transfers Accumulation phase account balance **P**\$ **S1**\$ Outward rollovers and transfers Retirement phase account balance **Q** \$ - Non CDBİS Lump Sum payments Code **S2**\$ R1 \$ Retirement phase account balance - CDBIS Income stream payments Code **S3**\$ **R2** \$ TRIS Count CLOSING ACCOUNT BALANCE \$\$ (S1 plus S2 plus S3) Accumulation phase value X1 \$ Retirement phase value X2 \$ Outstanding limited recourse borrowing arrangement amount

**MEMBER 2** 

#### Section H: Assets and liabilities 15 ASSETS Listed trusts A \$ 15a Australian managed investments Unlisted trusts **B** \$ Insurance policy C\$ Other managed investments **D** \$ 15b Australian direct investments Cash and term deposits **E**\$ Limited recourse borrowing arrangements Debt securities **F**\$ Australian residential real property Loans G \$ **J1**\$ Australian non-residential real property Listed shares **H** \$ **J2**\$ Unlisted shares | | \$ Overseas real property **J3**\$ Limited recourse J \$ borrowing arrangements Australian shares **J4**\$ Non-residential **K**\$ real property Overseas shares Residential **J5**\$ real property Collectables and personal use assets **M** \$ Other **J6**\$ Other assets **O** \$ Property count **J7** Crypto-Currency N \$ 15c Other investments 15d Overseas direct investments Overseas shares **P**\$ Overseas non-residential real property Q \$ Overseas residential real property **R** \$ Overseas managed investments **\$**\$ Other overseas assets **T** \$ TOTAL AUSTRALIAN AND OVERSEAS ASSETS U\$ (Sum of labels A to T) 15e In-house assets Did the fund have a loan to, lease to A No \$ Yes or investment in, related parties (known as in-house assets)

at the end of the income year?

#### 15f Limited recourse borrowing arrangements

If the fund had an LRBA were the LRBA borrowings from a licensed

A No Yes financial institution?

Did the members or related parties of the fund use personal guarantees or other security for the LRBA?

**B** No Yes

#### 16 LIABILITIES

Borrowings for limited recourse borrowing arrangements

V1 \$

Permissible temporary borrowings

**V2**\$

Other borrowings

**V3**\$ **V** \$ Borrowings

> Total member closing account balances **W** \$

(total of all CLOSING ACCOUNT BALANCEs from Sections F and G)

Reserve accounts

Other liabilities

TOTAL LIABILITIES Z \$

### Section I: Taxation of financial arrangements

#### 17 Taxation of financial arrangements (TOFA)

Total TOFA gains **H** \$

Total TOFA losses | \$

#### Section J: Other information

#### Family trust election status

If the trust or fund has made, or is making, a family trust election, write the four-digit income year specified of the election (for example, for the 2021–22 income year, write 2022).

If revoking or varying a family trust election, print  ${\bf R}$  for revoke or print  ${\bf V}$  for variation, and complete and attach the Family trust election, revocation or variation 2022.

#### Interposed entity election status

If the trust or fund has an existing election, write the earliest income year specified. If the trust or fund is making one or more elections this year, write the earliest income year being specified and complete an Interposed entity election or revocation 2022 for each election.

> If revoking an interposed entity election, print R, and complete and attach the Interposed entity election or revocation 2022.

OFFICIAL: Sensitive (when completed)

Section Ł	<∶	Dec	larations	;
-----------	----	-----	-----------	---

Penalties may be imposed for false or misleading information in addition to penalties relating to any tax shortfalls.

#### Important

Before making this declaration check to ensure that all income has been disclosed and the annual return, all attached schedules and any additional documents are true and correct in every detail. If you leave labels blank, you will have specified a zero amount or the label was not applicable to you. If you are in doubt about any aspect of the annual return, place all the facts before the ATO.

The ATO is authorised by the Taxation Administration Act 1953 to request the provision of tax file numbers (TFNs). We will use the TFN to identify the entity in our records. It is not an offence not to provide the TFN. However if you do not provide the TFN, the processing of this form may be delayed.

Taxation law authorises the ATO to collect information and disclose it to other government agencies. For information about your privacy go to ato.gov.au/privacy

#### TRUSTEE'S OR DIRECTOR'S DECLARATION:

I declare that, the current trustees and directors have authorised this annual return and it is documented as such in the SMSF's records. I have received a copy of the audit report and are aware of any matters raised therein. The information on this annual return, including any attached schedules and additional documentation is true and correct.

Authorised trustee's, dire	ctor's or public officer's signature			
		Day Day	Month /	Year
Preferred trustee or	director contact details:			
Title: Mr Mrs Mrs Mrs Mrs Mrs Mrs Mrs Mrs Mrs	fliss Ms Other			
First given name	Other given names			
Phone number Email address				
Non-individual trustee na	me (if applicable)			
ABN of non-individual tru	istee			
	Time taken to prepare and complete this annual return	Hrs		
	of Taxation, as Registrar of the Australian Business Register, may u al return to maintain the integrity of the register. For further informa			s which you
provided by the trustees	ARATION:  naged superannuation fund annual return 2022 has been prepared that the trustees have given me a declaration stating that the interest have authorized me to lodge this annual return.			

correct, and that the trustees have authorised me to lodge this annual return.

Tax agent's signature

Tax agont 3 signature										
					Date	Day	/	Month	/	Year
Tax agent's contac	t details	S								
Title: Mr Mrs	Miss	Ms	Other							
Family name										
First given name				Other given names						
Tax agent's practice										
Tax agent's phone num	nber			Reference number		Tax age	ent nu	ımber		

### Capital gains tax (CGT) schedule

2022

#### When completing this form

- Print clearly, using a black or dark blue pen only.
- Do not use correction fluid or covering stickers.
- Sign next to any corrections with your **full signature** (not initials).
- Use in conjunction with company, trust, fund income tax return or the self-managed superannuation fund annual return.
- Refer to the *Guide to capital gains tax* **2022** available on our website at **ato.gov.au** for instructions on how to complete this schedule.

#### Tax file number (TFN)

We are authorised by law to request your TFN. You do not have to quote your TFN. However, if you don't it could increase the chance of delay or error in processing your form.

#### Australian business number (ABN)

#### Taxpayer's name

1 Current year ca	pital gains and	capital losses	
Shares in companies listed on an Australian securities exchange	A \$	Capital gain	Capital loss
Other shares	В\$		L \$
Units in unit trusts listed on an Australian securities exchange	C \$		M\$
Other units	D \$		N \$
Real estate situated in Australia	E \$		<b>o</b> \$
Other real estate	F \$		P \$
Amount of capital gains from a trust (including a managed fund)	G \$		
Collectables	H \$		Q \$
Other CGT assets and any other CGT events			R \$
Amount of capital gain previously deferred under transitional CGT relief for superannuation funds	<b>s</b> \$		Add the amounts at labels <b>K</b> to <b>R</b> and write the total in item <b>2</b> label <b>A – Total current year capital losses</b> .
Total current year capital gains	J \$		

2	Total current year capital losses  Total current year capital losses applied  Total prior year net capital losses applied  Total capital losses transferred in applied  (only for transfers involving a foreign bank branch or permanent establishment of a foreign financial entity)	B \$ C \$
	Total capital losses applied	E \$
		Add amounts at B, C and D.
3	Unapplied net capital losses carried forward	
	Net capital losses from collectables carried forward to later income years	A \$
	Other net capital losses carried forward to later income years	<b>B</b> \$
		Add amounts at <b>A</b> and <b>B</b> and transfer the total to label <b>V</b> – <b>Net capital losses carried forward to later income years</b> on your tax return.
4	CGT discount	
	Total CGT discount applied	A \$
5	CGT concessions for small business	
	Small business active asset reduction	A \$
	Small business retirement exemption	B \$
	Small business rollover	<b>C</b> \$
	Total small business concessions applied	<b>D</b> \$
6	Net capital gain	
-	Net capital gain	A \$
	. sa sapital gain	1J less 2E less 4A less 5D (cannot be less than zero). Transfer the amount at A to label A – Net capital gain on your tax return.

1	Earnout arrangements		
	Are you a party to an earnout arrangement? $\mathbf{A}$ Yes, as a buyer (Print $\overline{\mathcal{X}}$ in the appropriate box.)	Yes, as a seller	No
	If you are a party to more than one earnout arrangement, copy an details requested here for each additional earnout arrangement.	d attach a separate sheet to this schedule pro	viding the
	How many years does the earnout arrangement run for?	В	
	What year of that arrangement are you in?	C	
	If you are the seller, what is the total estimated capital proceeds from the earnout arrangement?	D \$	
	Amount of any capital gain or loss you made under your non-qualifying arrangement in the income year.	E \$	LOSS
	Request for amendment		
	If you received or provided a financial benefit under a look-through earn to seek an amendment to that earlier income year, complete the follow	,	d you wish
	Income year earnout right created	F	
	Amended net capital gain or capital losses carried forward	<b>G</b> \$	LOSS
8	Other CGT information required (if applicable)		CODE
	Small business 15 year exemption - exempt capital gains	A \$	/
	Capital gains disregarded by a foreign resident	В\$	
	Capital gains disregarded as a result of a scrip for scrip rollover	<b>C</b> \$	
	Capital gains disregarded as a result of an inter-company asset rollover	<b>D</b> \$	
	Capital gains disregarded by a demerging entity	E \$	

### Taxpayer's declaration



If the schedule is not lodged with the income tax return you are required to sign and date the schedule.

#### Important

Before making this declaration check to ensure that all the information required has been provided on this form and any attachments to this form, and that the information provided is true and correct in every detail. If you are in doubt about any aspect of the tax return, place all the facts before the ATO. The income tax law imposes heavy penalties for false or misleading statements.

#### **Privacy**

Taxation law authorises the ATO to collect information and disclose it to other government agencies. This includes personal information of the person authorised to sign the declaration. For information about your privacy go to ato.gov.au/privacy

I declare that the information on this form is true and correct.					
Signature					
	Date Day	Montl	n /	Year	
Contact name					

Daytime contact number (include area code)

Losses schedule

2022

Companies and trusts that do not join consolidated groups should complete and attach this schedule to their 2022 tax return. Superannuation funds should complete and attach this schedule to their 2022 tax return.

Print neatly in BLOCK LETTERS with a black or blue ballpoint pen only. Print one letter or number in each box. Do not use correction fluid or tape.

Place X in all applicable boxes.

Refer to Losses schedule instructions 2022, available on our website ato.gov.au for instructions on how to complete this schedule.

Tax file number (TFN)

Name of entity

Australian business number

### Part A - Losses carried forward to the 2022-23 income year - excludes film losses

1 Tax losses carried forward to later income years

#### Year of loss

G021-22 **B** 

2020-G1 **C** 

2019–20 **D** 

2018–19 **E** 

2017–18 **F** 

2016–17 and earlier income years

Total **U** 

Transfer the amount at U to the Tax losses carried forward to later income years label on your tax return.

2 Net capital losses carried forward to later income years

#### Year of loss

2021–22 **H** 

2020–21

2019–20 **J** 

2018–19 **K** 

2017–18 **L** 

2016–17 and earlier income years **M** 

Total V

Transfer the amount at V to the Net capital losses carried forward to later income years label on your tax return.

#### Part B - Ownership and business continuity test - company and listed widely held trust only

Complete item 3 of Part B if a loss is being carried forward to later income years and the business continuity test has to be satis ied in relation to that loss.

Do not complete items 1 or 2 of Part B if, in the 2021-22 income year, no loss has been claimed as a deduction, applied against a net capital gain or, in the case of companies, losses have not been transferred in or out.

#### 1 Whether continuity of majority ownership test passed

Note: If the entity has deducted, applied, transferred in or transferred out (as applicable) in the 2021-22 income year a loss incurred in any of the listed years, print X in the Yes or No box to indicate whether the entity has satis ied the continuity of majority ownership test in respect of that loss.

2021–22	A	Yes	No
2020–21	В	Yes	No
2019–20	С	Yes	No

Year of loss

2019-20 **C** Yes 2018-19 **D** No

2017-18 **E** Yes No 2016-17 and earlier F

No

2 Amount of losses deducted/applied for which the continuity of majority ownership test is not passed but the business continuity test is satisfied - excludes film losses

Tax losses G

Net capital losses H

income vears

3 Losses carried forward for which the business continuity test must be satisfied before they can be deducted/ applied in later years - excludes film losses

Tax losses

Net capital losses

4 Do current year loss provisions apply?

Is the company required to calculate its taxable income or tax loss for the year under Subdivision 165-B or its net capital gain or net capital loss for the year under Subdivision 165-CB of the Income Tax Assessment Act

No K Yes

#### Part C - Unrealised losses - company only

Note: These questions relate to the operation of Subdivision 165-CC of ITAA 1997.

Has a changeover time occurred in relation to the company after 1.00pm by legal time in the Australian Capital Territory on 11 November 1999?

Yes No

If you printed **X** in the **No** box at **L**, do not complete **M**, **N** or **O**.

At the changeover time did the company satisfy the maximum net asset value test under section 152-15 of ITAA 1997?

Yes No

If you printed X in the No box at M, has the company determined it had an unrealised net loss at the changeover time?

No

If you printed  $\boldsymbol{X}$  in the  $\boldsymbol{Yes}$  box at  $\boldsymbol{N}$ , what was the amount of unrealised net loss calculated under section 165-115E of ITAA 1997?

### Part D - Life insurance companies

- Complying superannuation class tax losses carried forward to later income years
- Complying superannuation net capital losses carried forward to later income years

#### Part E - Controlled foreign company losses

- Current year CFC losses M
  - CFC losses deducted N
- CFC losses carried forward 0

#### Part F - Tax losses reconciliation statement

- Balance of tax losses brought forward from the prior income year A
- ADD Uplift of tax losses of designated infrastructure project entities **B** 
  - SUBTRACT Net forgiven amount of debt C
  - ADD Tax loss incurred (if any) during current year D
  - ADD Tax loss amount from conversion of excess franking offsets
    - SUBTRACT Net exempt income | |
    - SUBTRACT Tax losses forgone **G**
    - SUBTRACT Tax losses deducted
- **SUBTRACT** Tax losses transferred out under Subdivision 170-A (only for transfers involving a foreign bank branch or a PE of a foreign financial entity)
  - Total tax losses carried forward to later income years **J**

Transfer the amount at **J** to the **Tax losses carried forward to later income years** label on your tax return.

If the schedule is not lodged with the income tax return you are required to sign and date the schedule.

#### Important

Before making this declaration check to ensure that all the information required has been provided on this form and any attachments to this form, and that the information provided is true and correct in every detail. If you are in doubt about any aspect of the tax return, place all the facts before the ATO. The income tax law imposes heavy penalties for false or misleading statements.

#### Privacy

Taxation law authorises the ATO to collect information and disclose it to other government agencies. This includes personal information of the person authorised to sign the declaration. For information about your privacy go to ato.gov.au/privacy

#### Taxpayer's declaration

I declare that the information on this form is true and correct.

Signature						
			Day	Month		Year
		Date	,	/	/	
Contact person	Dayti	me contact	number	(include a	area co	de)

# **General Ledger - Audit View**



Transaction Date	Transaction Source	Processed Date	Last Modified By	Transaction Type	Description	Units Amou	nt Balance
Distributions Re	eceived (23800)						
APN AREIT F	und (APN0008AU)						
10/08/2021	Bank Data Service	18/05/2023	michelle@pamilyaacco untants.com.au	Bank Statement	APNFM LTD CLRACC AREIT02281 Distrib 50	(722.	35) (722.35)
10/09/2021	Bank Data Service	18/05/2023	michelle@pamilyaacco untants.com.au	Bank Statement	APNFM LTD CLRACC AREIT02281 Distrib 50	(722.	35) (1,444.70)
11/10/2021	Bank Data Service	18/05/2023	michelle@pamilyaacco untants.com.au	Bank Statement	APNFM LTD CLRACC AREIT02281 Distrib 50	(722.	35) (2,167.05)
10/11/2021	Bank Data Service	18/05/2023	michelle@pamilyaacco untants.com.au	Bank Statement	APNFM LTD CLRACC AREIT02281 Distrib 50	(722.	35) (2,889.40)
10/12/2021	Bank Data Service	18/05/2023	michelle@pamilyaacco untants.com.au	Bank Statement	APNFM LTD CLRACC AREIT02281 Distrib 50	(722.	35) (3,611.75)
10/01/2022	Bank Data Service	25/02/2023	michelle@pamilyaacco untants.com.au	Bank Statement	APNFM LTD CLRACC AREIT02281 Distrib 50 [System Matched Income Data]	(554.	19) (4,165.94)
10/02/2022	Bank Data Service	18/05/2023	michelle@pamilyaacco untants.com.au	Bank Statement	APNFM LTD CLRACC AREIT02281 Distrib 50	(554.	19) (4,720.13)
10/03/2022	Bank Data Service	18/05/2023	michelle@pamilyaacco untants.com.au	Bank Statement	APNFM LTD CLRACC AREIT02281 Distrib 50	(554.	19) (5,274.32)
11/04/2022	Bank Data Service	18/05/2023	michelle@pamilyaacco untants.com.au	Bank Statement	APNFM LTD CLRACC AREIT02281 Distrib 50	(554.	19) (5,828.51)
10/05/2022	Bank Data Service	18/05/2023	michelle@pamilyaacco untants.com.au	Bank Statement	APNFM LTD CLRACC AREIT02281 Distrib 50	(554.	19) (6,382.70)
10/06/2022	Bank Data Service	18/05/2023	michelle@pamilyaacco untants.com.au	Bank Statement	APNFM LTD CLRACC AREIT02281 Distrib 50	(554.	19) (6,936.89)
30/06/2022	michelle@pamilyaacco untants.com.au	25/02/2023	michelle@pamilyaacco untants.com.au	General Journal	APN0008AU Year End Accrual	(554.	19) (7,491.08)
30/06/2022	michelle@pamilyaacco untants.com.au	25/02/2023		General Journal	APN0008AU - APN AREIT Fund - Generate Tax Data - 30/06/2022	C	.00 (7,491.08)
						(7,491.	08) (7,491.08)
Smallco Inves	stment (ASC0001AU)						
30/06/2022	michelle@pamilyaacco untants.com.au	25/02/2023	michelle@pamilyaacco untants.com.au	General Journal	ASC0001AU Year End Accrual	(2,387.	77) (2,387.77)
30/06/2022	michelle@pamilyaacco untants.com.au	25/02/2023		General Journal	ASC0001AU - Smallco Investment - Generate Tax Data - 30/06/2022	C	.00 (2,387.77)
I homanian O	all County Communica For	-1 (DNT0404 AL	n.			(2,387.	77) (2,387.77)
пуреноп Sma	all Growth Companies Fun	u (BNTUTUTAU					
30/06/2022	michelle@pamilyaacco untants.com.au	25/02/2023	michelle@pamilyaacco untants.com.au	General Journal	BNT0101AU Year End Accrual	(12,962.	30) (12,962.30)

# **General Ledger - Audit View**



Transaction Date	Transaction Source	Processed Date	Last Modified By	Transaction Type	Description	Units Amount	Balance
30/06/2022	michelle@pamilyaacco untants.com.au	25/02/2023		General Journal	BNT0101AU - Hyperion Small Growth Companies Fund - Generate Tax Data - 30/06/2022	0.00	0 (12,962.30)
						(12,962.30	0) (12,962.30)
Pendal Whole	sale Property Securities (E	BTA0061AU)					
07/10/2021	Bank Data Service	25/02/2023	michelle@pamilyaacco untants.com.au	Bank Statement	PENDAL PENDAL0002567393 50	(238.71	(238.71)
07/01/2022	Bank Data Service	25/02/2023	michelle@pamilyaacco untants.com.au	Bank Statement	PENDAL PENDAL0002657413 50	(596.78	3) (835.49)
06/04/2022	Bank Data Service	25/02/2023	michelle@pamilyaacco untants.com.au	Bank Statement	PENDAL PENDAL0002919493 50	(584.84	(1,420.33)
30/06/2022	michelle@pamilyaacco untants.com.au	25/02/2023	michelle@pamilyaacco untants.com.au	General Journal	BTA0061AU Year End Accrual	(7,595.87	7) (9,016.20)
30/06/2022	michelle@pamilyaacco untants.com.au	25/02/2023	arianio.som.aa	General Journal	BTA0061AU - Pendal Wholesale Property Securities - Custom Tax Data - 30/06/2022	0.00	0 (9,016.20)
	untanto.com.au				Occurries Gustom Fax Bata G0/00/2022	(9,016.20	(9,016.20)
Bentham Ws (	Global Income Fund (CSA)	<u>.0038AU)</u>					
10/08/2021	Bank Data Service	25/02/2023	michelle@pamilyaacco untants.com.au	Bank Statement	FPSL DISTRIBUTIO FPL DI 400207354 50	(362.12	2) (362.12)
08/09/2021	Bank Data Service	25/02/2023	michelle@pamilyaacco untants.com.au	Bank Statement	FPSL DISTRIBUTIO FPL DI 400207354 50	(360.33	3) (722.45)
13/10/2021	Bank Data Service	25/02/2023	michelle@pamilyaacco untants.com.au	Bank Statement	FPSL DISTRIBUTIO FPL DI 400207354 50	(360.74	(1,083.19)
				Danis Ctatamant			
08/11/2021	Bank Data Service	25/02/2023	michelle@pamilyaacco	Bank Statement	FPSL DISTRIBUTIO FPL DI 400207354 50	(361.67	(1,444.86)
		25/02/2023 25/02/2023	untants.com.au michelle@pamilyaacco		FPSL DISTRIBUTIO FPL DI 400207354 50  FPSL DISTRIBUTIO FPL DI 400207354 50	(361.67 (361.29	
08/12/2021	Bank Data Service		untants.com.au michelle@pamilyaacco untants.com.au michelle@pamilyaacco	Bank Statement			(1,806.15)
08/11/2021 08/12/2021 11/01/2022 08/02/2022	Bank Data Service Bank Data Service	25/02/2023	untants.com.au michelle@pamilyaacco untants.com.au michelle@pamilyaacco untants.com.au michelle@pamilyaacco	Bank Statement Bank Statement	FPSL DISTRIBUTIO FPL DI 400207354 50	(361.29	(1,806.15) (2,165.82)
08/12/2021 11/01/2022 08/02/2022	Bank Data Service Bank Data Service Bank Data Service	25/02/2023 25/02/2023	untants.com.au michelle@pamilyaacco untants.com.au michelle@pamilyaacco untants.com.au michelle@pamilyaacco untants.com.au michelle@pamilyaacco untants.com.au michelle@pamilyaacco	Bank Statement Bank Statement Bank Statement	FPSL DISTRIBUTIO FPL DI 400207354 50 FPSL DISTRIBUTIO FPL DI 400207354 50	(361.29 (359.67	(1,806.15) (2,165.82) (3) (2,527.07)
08/12/2021 11/01/2022 08/02/2022	Bank Data Service Bank Data Service Bank Data Service	25/02/2023 25/02/2023 25/02/2023	untants.com.au michelle@pamilyaacco untants.com.au michelle@pamilyaacco untants.com.au michelle@pamilyaacco untants.com.au michelle@pamilyaacco untants.com.au michelle@pamilyaacco untants.com.au michelle@pamilyaacco	Bank Statement Bank Statement Bank Statement Bank Statement	FPSL DISTRIBUTIO FPL DI 400207354 50  FPSL DISTRIBUTIO FPL DI 400207354 50  FPSL DISTRIBUTIO FPL DI 400207354 50	(361.29 (359.67 (361.25	(1,806.15) (2,165.82) (3) (4) (5) (2,527.07) (2,889.84)
08/12/2021 11/01/2022 08/02/2022 08/03/2022	Bank Data Service Bank Data Service Bank Data Service Bank Data Service	25/02/2023 25/02/2023 25/02/2023 25/02/2023	untants.com.au michelle@pamilyaacco untants.com.au michelle@pamilyaacco untants.com.au michelle@pamilyaacco untants.com.au michelle@pamilyaacco untants.com.au michelle@pamilyaacco untants.com.au	Bank Statement Bank Statement Bank Statement Bank Statement Bank Statement	FPSL DISTRIBUTIO FPL DI 400207354 50  FPSL DISTRIBUTIO FPL DI 400207354 50  FPSL DISTRIBUTIO FPL DI 400207354 50  FPSL DISTRIBUTIO FPL DI 400207354 50	(361.29 (359.67 (361.25 (362.77	(1,806.15) (2,165.82) (3) (2,527.07) (2,889.84) (2) (3,251.96)

# **General Ledger - Audit View**



Transaction Date	Transaction Source	Processed Date	Last Modified By	Transaction Type	Description	Units	Amount \$	Balance \$
30/06/2022	michelle@pamilyaacco untants.com.au	25/02/2023	michelle@pamilyaacco untants.com.au	General Journal	CSA0038AU Year End Accrual		(546.14)	(4,524.93)
30/06/2022	michelle@pamilyaacco untants.com.au	25/02/2023		General Journal	CSA0038AU - Bentham Ws Global Income Fund - Custom Tax Data - 30/06/2022		0.00	(4,524.93)
Pimco Aust Bo	ond Fund - Wholesale (ET	L0015AU)					(4,524.93)	(4,524.93)
05/10/2021	Bank Data Service	25/02/2023	michelle@pamilyaacco untants.com.au	Bank Statement	PIMCO Funds 300104130 DVND 56		(265.08)	(265.08)
30/06/2022	michelle@pamilyaacco untants.com.au	25/02/2023	michelle@pamilyaacco untants.com.au	General Journal	ETL0015AU Year End Accrual		(321.91)	(586.99)
30/06/2022	michelle@pamilyaacco untants.com.au	25/02/2023		General Journal	ETL0015AU - Pimco Aust Bond Fund - Wholesale - Custom Tax Data - 30/06/2022		0.00	(586.99)
Dimas Clahal	Dond Fund Mholocole //	TTI 0048ALI)					(586.99)	(586.99)
	Bond Fund - Wholesale (I							
05/10/2021	Bank Data Service	25/02/2023	michelle@pamilyaacco untants.com.au		PIMCO Funds 300104130 DVND 56		(431.83)	(431.83)
06/01/2022	Bank Data Service	25/02/2023	michelle@pamilyaacco untants.com.au	Bank Statement	PIMCO Funds 300104130 DVND 56		(111.62)	(543.45)
30/06/2022	michelle@pamilyaacco untants.com.au	25/02/2023	michelle@pamilyaacco untants.com.au	General Journal	ETL0018AU Year End Accrual		(601.17)	(1,144.62)
30/06/2022	michelle@pamilyaacco untants.com.au	25/02/2023		General Journal	ETL0018AU - Pimco Global Bond Fund - Wholesale - Generate Tax Data - 30/06/2022		0.00	(1,144.62)
		14)					(1,144.62)	(1,144.62)
ridelity Aust E	Equities Fund (FID0008AL							
11/10/2021	Bank Data Service	25/02/2023	michelle@pamilyaacco untants.com.au		FIL RESPONSIBLE FIL0004597629 50 [System Matched Income Data]		(107.73)	(107.73)
11/01/2022	Bank Data Service	25/02/2023	michelle@pamilyaacco untants.com.au		FIL RESPONSIBLE FIL0004778658 50 [System Matched Income Data]		(2,715.37)	(2,823.10)
08/04/2022	Bank Data Service	25/02/2023	michelle@pamilyaacco untants.com.au	Bank Statement	FIL RESPONSIBLE FIL0004876072 50 [System Matched Income Data]		(2,376.12)	(5,199.22)
30/06/2022	michelle@pamilyaacco untants.com.au	25/02/2023	michelle@pamilyaacco untants.com.au	General Journal	FID0008AU1 Year End Accrual		(16,581.44)	(21,780.66)
30/06/2022	michelle@pamilyaacco untants.com.au	25/02/2023		General Journal	FID0008AU1 - Fidelity Aust Equities Fund - Generate Tax Data - 30/06/2022		0.00	(21,780.66)
							(21,780.66)	(21,780.66)

# **General Ledger - Audit View**



Transaction Date	Transaction Source	Processed Date	Last Modified By	Transaction Type	Description	Units A	amount \$	Balance \$
30/06/2022	michelle@pamilyaacco untants.com.au	25/02/2023	michelle@pamilyaacco untants.com.au	General Journal	FRT0009AU Year End Accrual		(412.16)	(412.16)
30/06/2022	michelle@pamilyaacco untants.com.au	25/02/2023		General Journal	FRT0009AU - Franklin Global Growth Fund-Cl W - Custom Tax Data - 30/06/2022		0.00	(412.16) (412.16)
Greencape W	holesale High Conviction I	Fund (HOW003	5AU)				,	,
13/10/2021	Bank Data Service	25/02/2023	michelle@pamilyaacco untants.com.au	Bank Statement	FPL DISTRIBUTION FPL DI 400259983 50	(2	,798.76)	(2,798.76)
13/01/2022	Bank Data Service	25/02/2023	michelle@pamilyaacco untants.com.au	Bank Statement	FPL DISTRIBUTION FPL DI 400259983 50	(1	,014.33)	(3,813.09)
12/04/2022	Bank Data Service	25/02/2023	michelle@pamilyaacco untants.com.au	Bank Statement	FPL DISTRIBUTION FPL DI 400259983 50	(1	,451.61)	(5,264.70)
30/06/2022	michelle@pamilyaacco untants.com.au	25/02/2023	michelle@pamilyaacco untants.com.au	General Journal	HOW0035AU Year End Accrual	(26	,248.40)	(31,513.10)
30/06/2022	michelle@pamilyaacco untants.com.au	25/02/2023		General Journal	HOW0035AU - Greencape Wholesale High Conviction Fund - Custom Tax Data - 30/06/2022		0.00	(31,513.10)
						(31	,513.10)	(31,513.10)
Ardea Real O	utcome Fund (HOW0098A	<u>(U32)</u>						
12/04/2022	Bank Data Service	25/02/2023	michelle@pamilyaacco untants.com.au	Bank Statement	FPL DISTRIBUTION FPL DI 400354024 50		(486.30)	(486.30)
30/06/2022	michelle@pamilyaacco untants.com.au	25/02/2023	michelle@pamilyaacco untants.com.au	General Journal	HOW0098AU32 Year End Accrual	(6	,096.24)	(6,582.54)
30/06/2022	michelle@pamilyaacco untants.com.au	25/02/2023		General Journal	HOW0098AU32 - Ardea Real Outcome Fund - Generate Tax Data - 30/06/2022		0.00	(6,582.54)
						(6	,582.54)	(6,582.54)
Investors Mutu	ual Australian Share Fund	(IML0002AU1)						
07/01/2022	Bank Data Service	18/05/2023	michelle@pamilyaacco untants.com.au	Bank Statement	INVESTORS MUTUAL Distribution IML00 50	(2	,904.96)	(2,904.96)
30/06/2022	michelle@pamilyaacco untants.com.au	18/05/2023	michelle@pamilyaacco untants.com.au	General Journal	IML0002AU1 Year End Accrual	(12	,362.42)	(15,267.38)
30/06/2022	michelle@pamilyaacco untants.com.au	18/05/2023		General Journal	IML0002AU1 - Investors Mutual Australian Share Fund - Custom Tax Data - 30/06/2022		0.00	(15,267.38)
						(15	,267.38)	(15,267.38)
Janus Hender	son Aus Fix Int Instit (IOF	<u>0113AU)</u>						
08/10/2021	Bank Data Service	25/02/2023	michelle@pamilyaacco untants.com.au	Bank Statement	Janus Henderson 200069078 DVND 56		(226.59)	(226.59)

# **General Ledger - Audit View**



Balar	Units Amount \$	Un	Description	Transaction Type	Last Modified By	Processed Date		Transaction Date
(226.	0.00		IOF0113AU - Janus Henderson Aus Fix Int Instit - Custom Tax Data - 30/06/2022	General Journal		25/02/2023	michelle@pamilyaacco untants.com.au	30/06/2022
(226.	(226.59)							
						2AU)	Small Cap Fund (LAZ000	Lazard Global
(7,891.	(7,891.12)		LAZ0002AU Year End Accrual	General Journal	michelle@pamilyaacco untants.com.au	25/02/2023	michelle@pamilyaacco untants.com.au	30/06/2022
(7,891.	0.00		LAZ0002AU - Lazard Global Small Cap Fund - Custom Tax Data - 30/06/2022	General Journal		25/02/2023	michelle@pamilyaacco untants.com.au	30/06/2022
(7,891.	(7,891.12)							
							anchise (MAQ0404AU)	IFP Global Fra
(32,957.	(32,957.69)		MAQ0404AU Year End Accrual	General Journal	michelle@pamilyaacco untants.com.au	25/02/2023	michelle@pamilyaacco untants.com.au	30/06/2022
(32,957.	0.00		MAQ0404AU - IFP Global Franchise - Generate Tax Data - 30/06/2022	General Journal		25/02/2023	michelle@pamilyaacco untants.com.au	30/06/2022
(32,957.	(32,957.69)							
							oal Fund (MGE0001AU)	Magellan Glob
(5,067.	(5,067.93)		MAGELLAN MAGELLAN0002668384 50 [System Matched Income Data]	Bank Statement	michelle@pamilyaacco untants.com.au	25/02/2023	Bank Data Service	19/01/2022
(5,067.	0.00		MGE0001AU - Magellan Global Fund - Generate Tax Data - 30/06/2022	General Journal		25/02/2023	michelle@pamilyaacco untants.com.au	30/06/2022
(5,067.	(5,067.93)							
						<u>1)</u>	structure Fd (MGE0002AL	Magellan Infra
(2,567.	(2,567.56)		MAGELLAN MAGELLAN0002648834 50 [System Matched Income Data]	Bank Statement	michelle@pamilyaacco untants.com.au	25/02/2023	Bank Data Service	19/01/2022
(5,077.	(2,509.65)		MGE0002AU Year End Accrual	General Journal	michelle@pamilyaacco untants.com.au	25/02/2023	michelle@pamilyaacco untants.com.au	30/06/2022
(5,077.	0.00		MGE0002AU - Magellan Infrastructure Fd - Generate Tax Data - 30/06/2022	General Journal		25/02/2023	michelle@pamilyaacco untants.com.au	30/06/2022
(5,077.	(5,077.21)							
							oan Fund (PLA0003AU)	Platinum - Jap
(9,887.	(9,887.71)		PLA0003AU Year End Accrual	General Journal	michelle@pamilyaacco untants.com.au	25/02/2023	michelle@pamilyaacco untants.com.au	30/06/2022
(9,887.	0.00		PLA0003AU - Platinum - Japan Fund - Generate Tax Data - 30/06/2022	General Journal		25/02/2023	michelle@pamilyaacco untants.com.au	30/06/2022
(9,887.	(9,887.71)		. 3. 23.3 00/00/2022					

# **General Ledger - Audit View**



insaction ' te	Transaction Source	Processed Date	Last Modified By	Transaction Type	Description	Units Amount \$	Balance
ndal MicroCa	p Opportunities Fund (R	FA0061AU5)					
	michelle@pamilyaacco untants.com.au	25/02/2023	michelle@pamilyaacco untants.com.au	General Journal	RFA0061AU5 Year End Accrual	(5,866.58)	(5,866.58)
	michelle@pamilyaacco untants.com.au	25/02/2023		General Journal	RFA0061AU5 - Pendal MicroCap Opportunities Fund - Custom Tax Data - 30/06/2022	0.00	(5,866.58)
						(5,866.58)	(5,866.58)
solution Cap	Glbl Prop Sec Fund (Wh	HT0015AU14)					
10/2021	Bank Data Service	25/02/2023	michelle@pamilyaacco untants.com.au	Bank Statement	PINNACLE FUND SE Distribution WHT00 50 [System Matched Income Data]	(680.17)	(680.17)
01/2022	Bank Data Service	25/02/2023	michelle@pamilyaacco untants.com.au	Bank Statement	PINNACLE FUND SE Distribution WHT00 50	(597.11)	(1,277.28)
04/2022	Bank Data Service	25/02/2023	michelle@pamilyaacco untants.com.au	Bank Statement	RESCAP RED/DIST REF: 2359319 50	(514.94)	(1,792.22)
	michelle@pamilyaacco untants.com.au	25/02/2023	michelle@pamilyaacco untants.com.au	General Journal	WHT0015AU14 Year End Accrual	(4,255.46)	(6,047.68)
	michelle@pamilyaacco untants.com.au	25/02/2023		General Journal	WHT0015AU14 - Resolution Cap Glbl Prop Sec Fund - Custom Tax Data - 30/06/2022	0.00	(6,047.68)
to Australian	Charas Income Fund (M	// IT0020ALI)				(6,047.68)	(6,047.68)
	Shares Income Fund (V	ŕ					
	Bank Data Service	25/02/2023	michelle@pamilyaacco untants.com.au		PINNACLE FUND SE Distribution WHT00 50 [System Matched Income Data]	(4,394.41)	(4,394.41)
	Bank Data Service	25/02/2023	michelle@pamilyaacco untants.com.au		PINNACLE FUND SE Distribution WHT00 50	(2,580.52)	(6,974.93)
	Bank Data Service	25/02/2023	michelle@pamilyaacco untants.com.au		PINNACLE FUND SE Distribution WHT00 50 [System Matched Income Data]	(4,626.75)	(11,601.68)
1	michelle@pamilyaacco untants.com.au		michelle@pamilyaacco untants.com.au		WHT0039AU Year End Accrual	(4,357.71)	(15,959.39)
	michelle@pamilyaacco untants.com.au	25/02/2023		General Journal	WHT0039AU - Plato Australian Shares Income Fund - Custom Tax Data - 30/06/2022	0.00	(15,959.39)
						(15,959.39)	(15,959.39)
ends Receiv	<del>, , , , , , , , , , , , , , , , , , , </del>						
S Limited (AL	<u>-Q.AX)</u>						
07/2021	Bank Data Service	02/11/2022	j.catacutan@connectu saccountants.com.	Bank Statement	S00015290048 ALS LIMITED 255730 [System Matched Income Data]	(2,215.26)	(2,215.26)

# **General Ledger - Audit View**



Transaction Date	Transaction Source	Processed Date	Last Modified By	Transaction Type	Description	Units	Amount \$	Balance
			au					
17/12/2021	michelle@pamilyaacco untants.com.au	18/05/2023		General Journal	dividend reinvested with ALS		(2,397.33)	(4,612.59)
	unameree						(4,612.59)	(4,612.59)
Harvey Norma	an Holdings Limited (HVN	.AX)						
15/11/2021	Bank Data Service	02/11/2022	j.catacutan@connectu saccountants.com.au	Bank Statement	S00015290048 HARVEY NORMAN 142644 [System Matched Income Data]		(1,590.00)	(1,590.00)
02/05/2022	Bank Data Service	02/11/2022	j.catacutan@connectu saccountants.com.au	Bank Statement	S00015290048 HARVEY NORMAN 142644 [System Matched Income Data]		(2,120.00)	(3,710.00)
							(3,710.00)	(3,710.00)
	e Group Limited (QBE.AX							4
24/09/2021	Bank Data Service	02/11/2022	j.catacutan@connectu saccountants.com.au	Bank Statement	FPA2100807201 QBE DIVIDEND 458106 [System Matched Income Data]		(223.96)	(223.96)
12/04/2022	Bank Data Service	02/11/2022	j.catacutan@connectu saccountants.com.au	Bank Statement	21FPA00807009 QBE DIVIDEND 458106 [System Matched Income Data]		(386.84)	(610.80)
							(610.80)	(610.80)
	p Limited (SUN.AX)							
22/09/2021	michelle@pamilyaacco untants.com.au	25/02/2023		General Journal	Suncorp dividend		(3,167.04)	(3,167.04)
01/04/2022	michelle@pamilyaacco untants.com.au	25/02/2023		General Journal	Suncorp Dividend		(1,576.42)	(4,743.46)
	untams.com.au						(4,743.46)	(4,743.46)
ontributions (2	24200)							
(Contributions	) Woolcock, Scott - Accum	nulation (WOO	SCO00002A)					
16/07/2021	Bank Data Service	25/02/2023	michelle@pamilyaacco untants.com.au	Bank Statement	QUICKSPR3006944415QUICKSUPER 361578		(897.75)	(897.75)
16/07/2021	Bank Data Service	25/02/2023	michelle@pamilyaacco untants.com.au	Bank Statement	QUICKSPR3006944413QUICKSUPER 361578		(641.25)	(1,539.00)

# **General Ledger - Audit View**



Transaction Date	Transaction Source	Processed Date	Last Modified By	Transaction Type	Description	Units	Amount \$	Balance \$
16/07/2021	Bank Data Service	25/02/2023	michelle@pamilyaacco untants.com.au	Bank Statement	QUICKSPR3006944414QUICKSUPER 361578		(513.00)	(2,052.00)
16/07/2021	Bank Data Service	25/02/2023	michelle@pamilyaacco untants.com.au	Bank Statement	QUICKSPR3006944416QUICKSUPER 361578		(513.00)	(2,565.00)
17/08/2021	Bank Data Service	25/02/2023	michelle@pamilyaacco untants.com.au	Bank Statement	QUICKSPR3027133563QUICKSUPER 361578		(675.00)	(3,240.00)
17/08/2021	Bank Data Service	25/02/2023	michelle@pamilyaacco untants.com.au	Bank Statement	QUICKSPR3027133560QUICKSUPER 361578		(504.00)	(3,744.00)
17/08/2021	Bank Data Service	25/02/2023	michelle@pamilyaacco untants.com.au	Bank Statement	QUICKSPR3027133558QUICKSUPER 361578		(270.00)	(4,014.00)
16/09/2021	Bank Data Service	25/02/2023	michelle@pamilyaacco untants.com.au	Bank Statement	QUICKSPR3046765372QUICKSUPER 361578		(607.50)	(4,621.50)
16/09/2021	Bank Data Service	25/02/2023	michelle@pamilyaacco untants.com.au	Bank Statement	QUICKSPR3046765373QUICKSUPER 361578		(1,282.50)	(5,904.00)
18/10/2021	Bank Data Service	25/02/2023	michelle@pamilyaacco untants.com.au	Bank Statement	QUICKSPR3066678864QUICKSUPER 361578		(2,430.00)	(8,334.00)
16/11/2021	Bank Data Service	25/02/2023	michelle@pamilyaacco untants.com.au	Bank Statement	QUICKSPR3086179243QUICKSUPER 361578		(1,350.00)	(9,684.00)
16/11/2021	Bank Data Service	25/02/2023	michelle@pamilyaacco untants.com.au	Bank Statement	QUICKSPR3086179242QUICKSUPER 361578		(540.00)	(10,224.00)
16/12/2021	Bank Data Service	25/02/2023	michelle@pamilyaacco untants.com.au	Bank Statement	QUICKSPR3106778734QUICKSUPER 361578		(540.00)	(10,764.00)
16/12/2021	Bank Data Service	25/02/2023	michelle@pamilyaacco untants.com.au	Bank Statement	QUICKSPR3106778733QUICKSUPER 361578		(472.50)	(11,236.50)
16/12/2021	Bank Data Service	25/02/2023	michelle@pamilyaacco untants.com.au	Bank Statement	QUICKSPR3106778736QUICKSUPER 361578		(472.50)	(11,709.00)
18/01/2022	Bank Data Service	25/02/2023	michelle@pamilyaacco untants.com.au	Bank Statement	QUICKSPR3126233917QUICKSUPER 361578		(171.00)	(11,880.00)
18/01/2022	Bank Data Service	25/02/2023	michelle@pamilyaacco untants.com.au	Bank Statement	QUICKSPR3126233916QUICKSUPER 361578		(202.50)	(12,082.50)
08/04/2022	Bank Data Service	25/02/2023	michelle@pamilyaacco untants.com.au	Bank Statement	QUICKSPR3182088927QUICKSUPER 361578		(1,718.18)	(13,800.68)
22/04/2022	Bank Data Service	25/02/2023	michelle@pamilyaacco untants.com.au	Bank Statement	QUICKSPR3191040440QUICKSUPER 361578		(1,718.18)	(15,518.86)
30/05/2022	Bank Data Service	02/11/2022	j.catacutan@connectu saccountants.com.au	Bank Statement	QUICKSPR3217192068QUICKSUPER 361578		(3,436.37)	(18,955.23)
24/06/2022	Bank Data Service	02/11/2022	j.catacutan@connectu saccountants.com.	Bank Statement	QUICKSPR3236295766QUICKSUPER 361578		(1,840.92)	(20,796.15)

# **General Ledger - Audit View**



Balance \$	Amount \$	Units	Description	Transaction Type	Last Modified By	Processed Date	Transaction Source	Transaction Date
					au			
(22,514.34)	(1,718.19)		QUICKSPR3237756035QUICKSUPER 361578	Bank Statement	j.catacutan@connectu saccountants.com.au	02/11/2022	Bank Data Service	27/06/2022
(22,514.34)	(22,514.34)							
						ts (24700)	ket Values of Investment	hanges in Mar
						ts (24700)	arket Values of Investmen	Changes in Ma
(604.30)	(604.30)		APNFM LTD CLRACC AREIT02281 Redempt 50 (Auto reprocessed due to distribution entered / deleted on 30/06/2022) (APN0008AU)	Bank Statement	michelle@pamilyaacco untants.com.au	25/02/2023	Bank Data Service	16/12/2021
(892.96)	(288.66)		Unrealised Gain writeback as at 16/12/2021 (APN0008AU)	System Journal		25/02/2023	SYSTEM	16/12/2021
8,447.02	9,339.98		PLATINUM INVEST PLAT49706PAF CWDL 50 (PLA0004AU)	Bank Statement	michelle@pamilyaacco untants.com.au	25/02/2023	Bank Data Service	17/12/2021
4,004.83	(4,442.19)		Unrealised Gain writeback as at 17/12/2021 (PLA0004AU)	System Journal		25/02/2023	SYSTEM	17/12/2021
(49,276.90)	(53,281.73)		MIML 1 94477 14628 50 (MAQ0410AU)	Bank Statement	michelle@pamilyaacco untants.com.au	25/02/2023	Bank Data Service	20/12/2021
(8,938.28)	40,338.62		Unrealised Gain writeback as at 20/12/2021 (MAQ0410AU)	System Journal		25/02/2023	SYSTEM	20/12/2021
(30,935.96)	(21,997.68)		MAGELLAN MAGELLAN0002887436 50 (Auto reprocessed due to distribution entered / deleted on 30/06/2022) (MGE0001AU)	Bank Statement	michelle@pamilyaacco untants.com.au	25/02/2023	Bank Data Service	03/03/2022
12,346.46	43,282.42		Unrealised Gain writeback as at 03/03/2022 (MGE0001AU)	System Journal		25/02/2023	SYSTEM	03/03/2022
27,383.38	15,036.92		Revaluation - 28/04/2022 @ \$2.214500 (Exit) - 29,611.894200 Units on hand (PLA0004AU)	System Journal	j.catacutan@connectu saccountants.com.au	02/11/2022	j.catacutan@connectus accountants.com.au	30/04/2022
25,299.89	(2,083.49)		Revaluation - 28/04/2022 @ \$3.714800 (Exit) - 31,712.210000 Units on hand (RFA0061AU)	System Journal	j.catacutan@connectu saccountants.com.au	02/11/2022	j.catacutan@connectus accountants.com.au	30/04/2022
33,463.86	8,163.97		Revaluation - 28/04/2022 @ \$0.692800 (Exit) - 119,356.310000 Units on hand (BTA0061AU)	System Journal	j.catacutan@connectu saccountants.com.au	02/11/2022	j.catacutan@connectus accountants.com.au	30/04/2022

# **General Ledger - Audit View**



Transaction Date	Transaction Source Processed Date	Last Modified By	Transaction Type	Description	Units	Amount \$	Balance \$
30/04/2022	j.catacutan@connectus 02/11/2022 accountants.com.au	j.catacutan@connectu saccountants.com.au	System Journal	Revaluation - 28/04/2022 @ \$4.869600 (Exit) - 21,587.550000 Units on hand (ASC0001AU)		15,808.57	49,272.43
30/04/2022	j.catacutan@connectus 02/11/2022 accountants.com.au	j.catacutan@connectu saccountants.com.au	System Journal	Revaluation - 28/04/2022 @ \$4.358700 (Exit) - 22,707.671900 Units on hand (PLA0003AU)		4,873.07	54,145.50
30/04/2022	j.catacutan@connectus 02/11/2022 accountants.com.au	j.catacutan@connectu saccountants.com.au	System Journal	Revaluation - 28/04/2022 @ \$1.584800 (Exit) - 103,860.710000 Units on hand (APN0008AU)		(5,151.49)	48,994.01
30/04/2022	j.catacutan@connectus 02/11/2022 accountants.com.au	j.catacutan@connectu saccountants.com.au	System Journal	Revaluation - 28/04/2022 @ \$2.035300 (Exit) - 85,028.849100 Units on hand (WHT0015AU)		(15,177.65)	33,816.36
30/04/2022	j.catacutan@connectus 02/11/2022 accountants.com.au	j.catacutan@connectu saccountants.com.au	System Journal	Revaluation - 28/04/2022 @ \$0.920100 (Exit) - 224,623.080000 Units on hand (ETL0018AU)		17,587.98	51,404.34
30/04/2022	j.catacutan@connectus 02/11/2022 accountants.com.au	j.catacutan@connectu saccountants.com.au	System Journal	Revaluation - 28/04/2022 @ \$3.440500 (Exit) - 33,026.550000 Units on hand (MAQ0410AU)		1,710.77	53,115.11
30/04/2022	j.catacutan@connectus 02/11/2022 accountants.com.au	j.catacutan@connectu saccountants.com.au	System Journal	Revaluation - 28/04/2022 @ \$4.278300 (Exit) - 36,235.385100 Units on hand (BNT0101AU)		41,685.19	94,800.30
30/04/2022	j.catacutan@connectus 02/11/2022 accountants.com.au	j.catacutan@connectu saccountants.com.au	System Journal	Revaluation - 28/04/2022 @ \$0.904000 (Exit) - 98,580.657200 Units on hand (ETL0015AU)		8,911.70	103,712.00
30/04/2022	j.catacutan@connectus 02/11/2022 accountants.com.au	j.catacutan@connectu saccountants.com.au	System Journal	Revaluation - 28/04/2022 @ \$2.184500 (Exit) - 69,526.520000 Units on hand (FRT0009AU)		16,477.79	120,189.79
30/04/2022	j.catacutan@connectus 02/11/2022 accountants.com.au	j.catacutan@connectu saccountants.com.au	System Journal	Revaluation - 27/04/2022 @ \$1.052100 (Exit) - 137,977.329200 Units on hand (CSA0038AU)		(317.35)	119,872.44
30/04/2022	j.catacutan@connect 02/11/2022	j.catacutan@connect	System Journal	Revaluation - 29/04/2022 @ \$5.090000 (System Price) - 10,600.000000 Units on		4,134.00	124,006.44

# **General Ledger - Audit View**



Transaction Date	Transaction Source	Processed Date	Last Modified By	Transaction Type	Description	Units	Amount \$	Balance \$
	usaccountants.com.au		usaccountants.com.au		hand (HVN.AX)			
30/04/2022	j.catacutan@connectus accountants.com.au	3 02/11/2022	j.catacutan@connectu saccountants.com.au	System Journal	Revaluation - 28/04/2022 @ \$2.580200 (Exit) - 51,894.136000 Units on hand (LAZ0002AU)		20,300.99	144,307.43
30/04/2022	j.catacutan@connectus accountants.com.au	3 02/11/2022	j.catacutan@connectu saccountants.com.au	System Journal	Revaluation - 29/04/2022 @ \$13.100000 (System Price) - 15,173.000000 Units on hand (ALQ.AX)		(910.38)	143,397.05
30/04/2022	j.catacutan@connectus accountants.com.au	3 02/11/2022	j.catacutan@connectu saccountants.com.au	System Journal	Revaluation - 28/04/2022 @ \$3.119500 (Exit) - 48,416.000200 Units on hand (IML0002AU)		(8,545.42)	134,851.63
30/04/2022	j.catacutan@connectus accountants.com.au	s 02/11/2022	j.catacutan@connectu saccountants.com.au	System Journal	Revaluation - 29/04/2022 @ \$3.990000 (System Price) - 4,925.000000 Units on hand (TRS.AX)		7,830.75	142,682.38
30/04/2022	j.catacutan@connectus accountants.com.au	s 02/11/2022	j.catacutan@connectu saccountants.com.au	System Journal	Revaluation - 28/04/2022 @ \$40.167500 (Exit) - 4,933.240000 Units on hand (FID0008AU)		(5,604.16)	137,078.22
30/04/2022	j.catacutan@connectus accountants.com.au	s 02/11/2022	j.catacutan@connectu saccountants.com.au	System Journal	Revaluation - 29/04/2022 @ \$11.460000 (System Price) - 6,598.000000 Units on hand (SUN.AX)		(2,309.30)	134,768.92
30/04/2022	j.catacutan@connectus accountants.com.au	s 02/11/2022	j.catacutan@connectu saccountants.com.au	System Journal	Revaluation - 28/04/2022 @ \$0.970100 (Exit) - 91,827.364500 Units on hand (IOF0113AU)		9,375.57	144,144.49
30/04/2022	j.catacutan@connectus accountants.com.au	s 02/11/2022	j.catacutan@connectu saccountants.com.au	System Journal	Revaluation - 28/04/2022 @ \$1.648600 (Exit) - 178,642.581300 Units on hand (HOW0035AU)		875.35	145,019.84
30/04/2022	j.catacutan@connectus accountants.com.au	s 02/11/2022	j.catacutan@connectu saccountants.com.au	System Journal	Revaluation - 29/04/2022 @ \$12.320000 (System Price) - 2,036.000000 Units on hand (QBE.AX)		(3,115.08)	141,904.76
30/04/2022	j.catacutan@connectus accountants.com.au	s 02/11/2022	j.catacutan@connectu saccountants.com.au	System Journal	Revaluation - 28/04/2022 @ \$2.624300 (Exit) - 109,710.600000 Units on hand (MAQ0404AU)		(20,373.26)	121,531.50

# **General Ledger - Audit View**



Transaction Date	Transaction Source Processed Date	Last Modified By	Transaction Type	Description	Units	Amount \$	Balance \$
30/04/2022	j.catacutan@connectus 02/11/2022 accountants.com.au	j.catacutan@connectu saccountants.com.au	System Journal	Revaluation - 28/04/2022 @ \$2.525900 (Exit) - 99,371.133100 Units on hand (MGE0001AU)		16,068.31	137,599.81
30/04/2022	j.catacutan@connectus 02/11/2022 accountants.com.au	j.catacutan@connectu saccountants.com.au	System Journal	Revaluation - 28/04/2022 @ \$1.251300 (Exit) - 113,679.424000 Units on hand (WHT0039AU)		7,161.81	144,761.62
30/04/2022	j.catacutan@connectus 02/11/2022 accountants.com.au	j.catacutan@connectu saccountants.com.au	System Journal	Revaluation - 28/04/2022 @ \$1.435900 (Exit) - 96,525.096500 Units on hand (MGE0002AU)		(13,725.87)	131,035.75
31/05/2022	j.catacutan@connectus 02/11/2022 accountants.com.au	j.catacutan@connectu saccountants.com.au	System Journal	Revaluation - 27/05/2022 @ \$2.169900 (Exit) - 29,611.894200 Units on hand (PLA0004AU)		1,320.69	132,356.44
31/05/2022	j.catacutan@connectus 02/11/2022 accountants.com.au	j.catacutan@connectu saccountants.com.au	System Journal	Revaluation - 27/05/2022 @ \$3.342500 (Exit) - 31,712.210000 Units on hand (RFA0061AU)		11,806.46	144,162.90
31/05/2022	j.catacutan@connectus 02/11/2022 accountants.com.au	j.catacutan@connectu saccountants.com.au	System Journal	Revaluation - 27/05/2022 @ \$0.630700 (Exit) - 119,356.310000 Units on hand (BTA0061AU)		7,412.03	151,574.93
31/05/2022	j.catacutan@connectus 02/11/2022 accountants.com.au	j.catacutan@connectu saccountants.com.au	System Journal	Revaluation - 27/05/2022 @ \$4.589600 (Exit) - 21,587.550000 Units on hand (ASC0001AU)		6,044.51	157,619.44
31/05/2022	j.catacutan@connectus 02/11/2022 accountants.com.au	j.catacutan@connectu saccountants.com.au	System Journal	Revaluation - 27/05/2022 @ \$4.349200 (Exit) - 22,707.671900 Units on hand (PLA0003AU)		215.72	157,835.16
31/05/2022	j.catacutan@connectus 02/11/2022 accountants.com.au	j.catacutan@connectu saccountants.com.au	System Journal	Revaluation - 27/05/2022 @ \$1.435300 (Exit) - 103,860.710000 Units on hand (APN0008AU)		15,527.17	173,362.33
31/05/2022	j.catacutan@connectus 02/11/2022 accountants.com.au	j.catacutan@connectu saccountants.com.au	System Journal	Revaluation - 27/05/2022 @ \$1.861100 (Exit) - 85,028.849100 Units on hand (WHT0015AU)		14,812.03	188,174.36
31/05/2022	j.catacutan@connect 02/11/2022	j.catacutan@connect	System Journal	Revaluation - 27/05/2022 @ \$0.918200 (Exit) - 224,623.080000 Units on hand		426.79	188,601.15

# **General Ledger - Audit View**



Transaction Date	Transaction Source	Processed Date	Last Modified By	Transaction Type	Description	Units	Amount \$	Balance \$
	usaccountants.com.au		usaccountants.com.au		(ETL0018AU)			
31/05/2022	j.catacutan@connectus accountants.com.au	02/11/2022	j.catacutan@connectu saccountants.com.au	System Journal	Revaluation - 27/05/2022 @ \$3.310300 (Exit) - 33,026.550000 Units on hand (MAQ0410AU)		4,300.06	192,901.21
31/05/2022	j.catacutan@connectus accountants.com.au	02/11/2022	j.catacutan@connectu saccountants.com.au	System Journal	Revaluation - 27/05/2022 @ \$3.944000 (Exit) - 36,235.385100 Units on hand (BNT0101AU)		12,113.49	205,014.70
31/05/2022	j.catacutan@connectus accountants.com.au	02/11/2022	j.catacutan@connectu saccountants.com.au	System Journal	Revaluation - 27/05/2022 @ \$0.897700 (Exit) - 98,580.657200 Units on hand (ETL0015AU)		621.05	205,635.75
31/05/2022	j.catacutan@connectus accountants.com.au	02/11/2022	j.catacutan@connectu saccountants.com.au	System Journal	Revaluation - 27/05/2022 @ \$2.037400 (Exit) - 69,526.520000 Units on hand (FRT0009AU)		10,227.35	215,863.10
31/05/2022	j.catacutan@connectus accountants.com.au	02/11/2022	j.catacutan@connectu saccountants.com.au	System Journal	Revaluation - 26/05/2022 @ \$1.038400 (Exit) - 137,977.329200 Units on hand (CSA0038AU)		1,890.29	217,753.39
31/05/2022	j.catacutan@connectus accountants.com.au	02/11/2022	j.catacutan@connectu saccountants.com.au	System Journal	Revaluation - 30/05/2022 @ \$4.360000 (System Price) - 10,600.000000 Units on hand (HVN.AX)		7,738.00	225,491.39
31/05/2022	j.catacutan@connectus accountants.com.au	02/11/2022	j.catacutan@connectu saccountants.com.au	System Journal	Revaluation - 27/05/2022 @ \$2.517300 (Exit) - 51,894.136000 Units on hand (LAZ0002AU)		3,264.14	228,755.53
31/05/2022	j.catacutan@connectus accountants.com.au	02/11/2022	j.catacutan@connectu saccountants.com.au	System Journal	Revaluation - 30/05/2022 @ \$12.710000 (System Price) - 15,173.000000 Units on hand (ALQ.AX)		5,917.47	234,673.00
31/05/2022	j.catacutan@connectus accountants.com.au	02/11/2022	j.catacutan@connectu saccountants.com.au	System Journal	Revaluation - 27/05/2022 @ \$3.100200 (Exit) - 48,416.000200 Units on hand (IML0002AU)		934.43	235,607.43
31/05/2022	j.catacutan@connectus accountants.com.au	02/11/2022	j.catacutan@connectu saccountants.com.au	System Journal	Revaluation - 30/05/2022 @ \$3.640000 (System Price) - 4,925.000000 Units on hand (TRS.AX)		1,723.75	237,331.18

# **General Ledger - Audit View**



Transaction Date	Transaction Source Processed Date	Last Modified By	Transaction Type	Description	Units	Amount \$	Balance \$
31/05/2022	j.catacutan@connectus 02/11/2022 accountants.com.au	j.catacutan@connectu saccountants.com.au	System Journal	Revaluation - 27/05/2022 @ \$39.365000 (Exit) - 4,933.240000 Units on hand (FID0008AU)		3,958.93	241,290.11
31/05/2022	j.catacutan@connectus 02/11/2022 accountants.com.au	j.catacutan@connectu saccountants.com.au	System Journal	Revaluation - 30/05/2022 @ \$12.120000 (System Price) - 6,598.000000 Units on hand (SUN.AX)		(4,354.68)	236,935.43
31/05/2022	j.catacutan@connectus 02/11/2022 accountants.com.au	j.catacutan@connectu saccountants.com.au	System Journal	Revaluation - 27/05/2022 @ \$0.962700 (Exit) - 91,827.364500 Units on hand (IOF0113AU)		679.53	237,614.96
31/05/2022	j.catacutan@connectus 02/11/2022 accountants.com.au	j.catacutan@connectu saccountants.com.au	System Journal	Revaluation - 27/05/2022 @ \$1.621800 (Exit) - 178,642.581300 Units on hand (HOW0035AU)		4,787.62	242,402.58
31/05/2022	j.catacutan@connectus 02/11/2022 accountants.com.au	j.catacutan@connectu saccountants.com.au	System Journal	Revaluation - 30/05/2022 @ \$12.310000 (System Price) - 2,036.000000 Units on hand (QBE.AX)		20.36	242,422.94
31/05/2022	j.catacutan@connectus 02/11/2022 accountants.com.au	j.catacutan@connectu saccountants.com.au	System Journal	Revaluation - 27/05/2022 @ \$2.536300 (Exit) - 109,710.600000 Units on hand (MAQ0404AU)		9,654.54	252,077.48
31/05/2022	j.catacutan@connectus 02/11/2022 accountants.com.au	j.catacutan@connectu saccountants.com.au	System Journal	Revaluation - 27/05/2022 @ \$2.417000 (Exit) - 99,371.133100 Units on hand (MGE0001AU)		10,821.52	262,899.00
31/05/2022	j.catacutan@connectus 02/11/2022 accountants.com.au	j.catacutan@connectu saccountants.com.au	System Journal	Revaluation - 27/05/2022 @ \$1.223100 (Exit) - 113,679.424000 Units on hand (WHT0039AU)		3,205.76	266,104.76
31/05/2022	j.catacutan@connectus 02/11/2022 accountants.com.au	j.catacutan@connectu saccountants.com.au	System Journal	Revaluation - 31/12/2021 @ \$0.032000 (Net Asset Value) - 36,624.180000 Units on hand (LMI0004AU)		293.00	266,397.76
31/05/2022	j.catacutan@connectus 02/11/2022 accountants.com.au	j.catacutan@connectu saccountants.com.au	System Journal	Revaluation - 26/05/2022 @ \$1.418400 (Exit) - 96,525.096500 Units on hand (MGE0002AU)		1,689.19	268,086.95
30/06/2022	j.catacutan@connect 02/11/2022	j.catacutan@connect	System Journal	Revaluation - 28/06/2022 @ \$2.344300 (Exit) - 29,611.894200 Units on hand		(5,164.31)	262,922.64

# **General Ledger - Audit View**



Transaction Date	Transaction Source Pro		Last Modified By	Transaction Type	Description	Units	Amount \$	Balance \$
	usaccountants.com.au		usaccountants.com.au		(PLA0004AU)			
30/06/2022	j.catacutan@connectus 02 accountants.com.au	2/11/2022	j.catacutan@connectu saccountants.com.au	System Journal	Revaluation - 28/06/2022 @ \$3.094900 (Exit) - 31,712.210000 Units on hand (RFA0061AU)		7,851.94	270,774.58
30/06/2022	j.catacutan@connectus 02 accountants.com.au	2/11/2022	j.catacutan@connectu saccountants.com.au	System Journal	Revaluation - 28/06/2022 @ \$0.601400 (Exit) - 119,356.310000 Units on hand (BTA0061AU)		3,497.14	274,271.72
30/06/2022	j.catacutan@connectus 02 accountants.com.au	2/11/2022	j.catacutan@connectu saccountants.com.au	System Journal	Revaluation - 27/06/2022 @ \$4.466300 (Exit) - 21,587.550000 Units on hand (ASC0001AU)		2,661.75	276,933.47
30/06/2022	j.catacutan@connectus 02. accountants.com.au	2/11/2022	j.catacutan@connectu saccountants.com.au	System Journal	Revaluation - 28/06/2022 @ \$4.261100 (Exit) - 22,707.671900 Units on hand (PLA0003AU)		2,000.55	278,934.02
30/06/2022	j.catacutan@connectus 02. accountants.com.au	2/11/2022	j.catacutan@connectu saccountants.com.au	System Journal	Revaluation - 28/06/2022 @ \$1.360800 (Exit) - 103,860.710000 Units on hand (APN0008AU)		7,737.63	286,671.65
30/06/2022	j.catacutan@connectus 02 accountants.com.au	2/11/2022	j.catacutan@connectu saccountants.com.au	System Journal	Revaluation - 28/06/2022 @ \$1.729300 (Exit) - 85,028.849100 Units on hand (WHT0015AU)		11,206.80	297,878.45
30/06/2022	j.catacutan@connectus 02 accountants.com.au	2/11/2022	j.catacutan@connectu saccountants.com.au	System Journal	Revaluation - 28/06/2022 @ \$0.886700 (Exit) - 224,623.080000 Units on hand (ETL0018AU)		7,075.62	304,954.07
30/06/2022	j.catacutan@connectus 02 accountants.com.au	2/11/2022	j.catacutan@connectu saccountants.com.au	System Journal	Revaluation - 28/06/2022 @ \$3.180000 (Exit) - 33,026.550000 Units on hand (MAQ0410AU)		4,303.36	309,257.43
30/06/2022	j.catacutan@connectus 02 accountants.com.au	2/11/2022	j.catacutan@connectu saccountants.com.au	System Journal	Revaluation - 28/06/2022 @ \$3.868900 (Exit) - 36,235.385100 Units on hand (BNT0101AU)		2,721.28	311,978.71
30/06/2022	j.catacutan@connectus 02 accountants.com.au	2/11/2022	j.catacutan@connectu saccountants.com.au	System Journal	Revaluation - 28/06/2022 @ \$0.873600 (Exit) - 98,580.657200 Units on hand (ETL0015AU)		2,375.80	314,354.51

# **General Ledger - Audit View**



Transaction Date	Transaction Source Processed Date	Last Modified By	Transaction Type	Description	Units	Amount \$	Balance \$
30/06/2022	j.catacutan@connectus 02/11/2022 accountants.com.au	j.catacutan@connectu saccountants.com.au	System Journal	Revaluation - 28/06/2022 @ \$1.982300 (Exit) - 69,526.520000 Units on hand (FRT0009AU)		3,830.91	318,185.42
30/06/2022	j.catacutan@connectus 02/11/2022 accountants.com.au	j.catacutan@connectu saccountants.com.au	System Journal	Revaluation - 27/06/2022 @ \$1.011000 (Exit) - 137,977.329200 Units on hand (CSA0038AU)		3,780.58	321,966.00
30/06/2022	j.catacutan@connectus 02/11/2022 accountants.com.au	j.catacutan@connectu saccountants.com.au	System Journal	Revaluation - 29/06/2022 @ \$3.760000 (System Price) - 10,600.000000 Units on hand (HVN.AX)		6,360.00	328,326.00
30/06/2022	j.catacutan@connectus 02/11/2022 accountants.com.au	j.catacutan@connectu saccountants.com.au	System Journal	Revaluation - 28/06/2022 @ \$2.351400 (Exit) - 51,894.136000 Units on hand (LAZ0002AU)		8,609.24	336,935.24
30/06/2022	j.catacutan@connectus 02/11/2022 accountants.com.au	j.catacutan@connectu saccountants.com.au	System Journal	Revaluation - 29/06/2022 @ \$10.890000 (System Price) - 15,173.000000 Units on hand (ALQ.AX)		27,614.86	364,550.10
30/06/2022	j.catacutan@connectus 02/11/2022 accountants.com.au	j.catacutan@connectu saccountants.com.au	System Journal	Revaluation - 28/06/2022 @ \$2.996100 (Exit) - 48,416.000200 Units on hand (IML0002AU)		5,040.10	369,590.20
30/06/2022	j.catacutan@connectus 02/11/2022 accountants.com.au	j.catacutan@connectu saccountants.com.au	System Journal	Revaluation - 29/06/2022 @ \$3.430000 (System Price) - 4,925.000000 Units on hand (TRS.AX)		1,034.25	370,624.45
30/06/2022	j.catacutan@connectus 02/11/2022 accountants.com.au	j.catacutan@connectu saccountants.com.au	System Journal	Revaluation - 28/06/2022 @ \$36.482600 (Exit) - 4,933.240000 Units on hand (FID0008AU)		14,219.57	384,844.02
30/06/2022	j.catacutan@connectus 02/11/2022 accountants.com.au	j.catacutan@connectu saccountants.com.au	System Journal	Revaluation - 29/06/2022 @ \$11.080000 (System Price) - 6,598.000000 Units on hand (SUN.AX)		6,861.92	391,705.94
30/06/2022	j.catacutan@connectus 02/11/2022 accountants.com.au	j.catacutan@connectu saccountants.com.au	System Journal	Revaluation - 28/06/2022 @ \$0.931000 (Exit) - 91,827.364500 Units on hand (IOF0113AU)		2,910.92	394,616.86
30/06/2022	j.catacutan@connect 02/11/2022	j.catacutan@connect	System Journal	Revaluation - 28/06/2022 @ \$1.536500 (Exit) - 178,642.581300 Units on hand		15,238.21	409,855.07

# **General Ledger - Audit View**



Transaction Date	Transaction Source	Processed Date	Last Modified By	Transaction Type	Description	Units	Amount \$	Balance \$
	usaccountants.com.au		usaccountants.com.au		(HOW0035AU)			
30/06/2022	j.catacutan@connectus accountants.com.au	s 02/11/2022	j.catacutan@connectu saccountants.com.au	System Journal	Revaluation - 29/06/2022 @ \$12.250000 (System Price) - 2,036.000000 Units on hand (QBE.AX)		122.16	409,977.23
30/06/2022	j.catacutan@connectua accountants.com.au	s 02/11/2022	j.catacutan@connectu saccountants.com.au	System Journal	Revaluation - 28/06/2022 @ \$2.467400 (Exit) - 109,710.600000 Units on hand (MAQ0404AU)		7,559.06	417,536.29
30/06/2022	j.catacutan@connectua accountants.com.au	s 02/11/2022	j.catacutan@connectu saccountants.com.au	System Journal	Revaluation - 28/06/2022 @ \$2.332900 (Exit) - 99,371.133100 Units on hand (MGE0001AU)		8,357.11	425,893.40
30/06/2022	j.catacutan@connectua accountants.com.au	s 02/11/2022	j.catacutan@connectu saccountants.com.au	System Journal	Revaluation - 28/06/2022 @ \$1.166600 (Exit) - 113,679.424000 Units on hand (WHT0039AU)		6,422.88	432,316.28
30/06/2022	j.catacutan@connectua accountants.com.au	s 02/11/2022	j.catacutan@connectu saccountants.com.au	System Journal	Revaluation - 20/05/2022 @ \$0.000000 (Custom) - 36,624.180000 Units on hand (LMI0004AU)		1,171.97	433,488.25
30/06/2022	j.catacutan@connectua accountants.com.au	s 02/11/2022	j.catacutan@connectu saccountants.com.au	System Journal	Revaluation - 24/06/2022 @ \$1.352600 (Exit) - 96,525.096500 Units on hand (MGE0002AU)		6,351.35	439,839.60
30/06/2022	Michelle Gargar	18/05/2023		System Journal	Revaluation - 30/06/2022 @ \$2.687300 (Custom) - 48,416.000200 Units on hand (IML0002AU)		14,950.86	454,790.46
30/06/2022	Michelle Gargar	18/05/2023		System Journal	Revaluation - 30/06/2022 @ \$0.937500 (Exit) - 91,827.364500 Units on hand (IOF0113AU)		(596.87)	454,193.59
30/06/2022	Michelle Gargar	18/05/2023		System Journal	Revaluation - 30/06/2022 @ \$12.150000 (System Price) - 2,036.000000 Units on hand (QBE.AX)		203.60	454,397.19
30/06/2022	Michelle Gargar	18/05/2023		System Journal	Revaluation - 30/06/2022 @ \$0.506800 (Custom) - 119,356.310000 Units on hand (BTA0061AU)		11,291.10	465,688.29
30/06/2022	Michelle Gargar	18/05/2023		System Journal	Revaluation - 30/06/2022 @ \$3.785500 (Custom) - 22,707.671900 Units on hand (PLA0003AU)		10,799.77	476,488.06
30/06/2022	Michelle Gargar	18/05/2023		System Journal	Revaluation - 30/06/2022 @ \$0.000000 -		(10,314.19)	466,173.87

# **General Ledger - Audit View**



Transaction Date	Transaction Source	Processed Date	Last Modified By	Transaction Type	Description	Units	Amount \$	Balance \$
					0.000000 Units on hand (MAQ0410AU)			
30/06/2022	Michelle Gargar	18/05/2023		System Journal	Revaluation - 30/06/2022 @ \$2.149100 (Custom) - 109,710.600000 Units on hand (MAQ0404AU)		34,920.88	501,094.75
30/06/2022	Michelle Gargar	18/05/2023		System Journal	Revaluation - 30/06/2022 @ \$1.957200 (Custom) - 99,753.980000 Units on hand (FRT0009AU)		22,583.93	523,678.68
30/06/2022	Michelle Gargar	18/05/2023		System Journal	Revaluation - 30/06/2022 @ \$1.353300 (Custom) - 178,642.581300 Units on hand (HOW0035AU)		32,727.32	556,406.00
30/06/2022	Michelle Gargar	18/05/2023		System Journal	Revaluation - 30/06/2022 @ \$1.326400 (Custom) - 96,525.096500 Units on hand (MGE0002AU)		2,528.96	558,934.96
30/06/2022	Michelle Gargar	18/05/2023		System Journal	Revaluation - 30/06/2022 @ \$3.349700 (Custom) - 36,235.385100 Units on hand (BNT0101AU)		18,813.41	577,748.37
30/06/2022	Michelle Gargar	18/05/2023		System Journal	Revaluation - 30/06/2022 @ \$1.005600 (Custom) - 137,977.329200 Units on hand (CSA0038AU)		745.08	578,493.45
30/06/2022	Michelle Gargar	18/05/2023		System Journal	Revaluation - 30/06/2022 @ \$3.250000 (System Price) - 4,925.000000 Units on hand (TRS.AX)		886.50	579,379.95
30/06/2022	Michelle Gargar	18/05/2023		System Journal	Revaluation - 30/06/2022 @ \$1.290300 (Custom) - 79,682.760000 Units on hand (APN0008AU)		(588.06)	578,791.89
30/06/2022	Michelle Gargar	18/05/2023		System Journal	Revaluation - 30/06/2022 @ \$0.096000 (Custom) - 36,624.180000 Units on hand (LMI0004AU)		(3,515.92)	575,275.97
30/06/2022	Michelle Gargar	18/05/2023		System Journal	Revaluation - 30/06/2022 @ \$2.874700 (Custom) - 31,712.210000 Units on hand (RFA0061AU)		6,983.03	582,259.00
30/06/2022	Michelle Gargar	18/05/2023		System Journal	Revaluation - 30/06/2022 @ \$1.655300 (Custom) - 109,704.366100 Units on hand (WHT0015AU)		15,446.75	597,705.75
30/06/2022	Michelle Gargar	18/05/2023		System Journal	Revaluation - 30/06/2022 @ \$10.980000 (System Price) - 7,004.000000 Units on hand (SUN.AX)		949.64	598,655.39
30/06/2022	Michelle Gargar	18/05/2023		System Journal	Revaluation - 30/06/2022 @ \$0.872300 (Custom) - 107,956.385600 Units on hand (HOW0098AU)		5,829.64	604,485.03
30/06/2022	Michelle Gargar	18/05/2023		System Journal	Revaluation - 30/06/2022 @ \$0.876600 (Custom) - 98,580.657200 Units on hand		(295.74)	604,189.29

# **General Ledger - Audit View**



Balance \$	Amount \$	Units	Description	Transaction Type	Last Modified By	Processed Date	Transaction Source	Transaction Date
			(ETL0015AU)					
613,704.26	9,514.97		Revaluation - 30/06/2022 @ \$1.082900 (Custom) - 113,679.424000 Units on hand (WHT0039AU)	System Journal		18/05/2023	Michelle Gargar	30/06/2022
617,299.79	3,595.53		Revaluation - 30/06/2022 @ \$10.680000 (System Price) - 15,359.000000 Units on hand (ALQ.AX)	System Journal		18/05/2023	Michelle Gargar	30/06/2022
619,001.92	1,702.13		Revaluation - 30/06/2022 @ \$2.318600 (Exit) - 51,894.136000 Units on hand (LAZ0002AU)	System Journal		18/05/2023	Michelle Gargar	30/06/2022
619,030.99	29.07		Revaluation - 30/06/2022 @ \$0.007300 (Custom) - 22,365.320000 Units on hand (CPL0001AU)	System Journal		18/05/2023	Michelle Gargar	30/06/2022
624,948.13	5,917.14		Revaluation - 30/06/2022 @ \$4.192200 (Custom) - 21,587.550000 Units on hand (ASC0001AU)	System Journal		18/05/2023	Michelle Gargar	30/06/2022
589,701.19	(35,246.94)		Revaluation - 30/06/2022 @ \$0.000000 - 0.000000 Units on hand (MGE0001AU)	System Journal		18/05/2023	Michelle Gargar	30/06/2022
578,507.89	(11,193.30)		Revaluation - 30/06/2022 @ \$0.000000 -	System Journal		18/05/2023	Michelle Gargar	30/06/2022
577,294.93	(1,212.96)		0.000000 Units on hand (PLA0004AU) Revaluation - 30/06/2022 @ \$0.892100 (Custom) - 224,623.080000 Units on hand (ETL0018AU)	System Journal		18/05/2023	Michelle Gargar	30/06/2022
598,466.91	21,171.98		Revaluation - 30/06/2022 @ \$32.190900 (Custom) - 4,933.240000 Units on hand (FID0008AU)	System Journal		18/05/2023	Michelle Gargar	30/06/2022
598,996.91	530.00		Revaluation - 30/06/2022 @ \$3.710000 (System Price) - 10,600.000000 Units on hand (HVN.AX)	System Journal		18/05/2023	Michelle Gargar	30/06/2022
600,097.06	1,100.15		Revaluation - 30/06/2022 @ \$2.297400 (Custom) - 51,894.136000 Units on hand (LAZ0002AU)	System Journal		18/05/2023	Michelle Gargar	30/06/2022
600,097.06	600,097.06							
							ed (25000)	terest Receive
					<u>0895522)</u>	account (MBL960	nk - Cash Management A	Macquarie Bar
(28.98)	(28.98)		MACQUARIE CMA INTEREST PAID INTR 73	Bank Statement	j.catacutan@connectu saccountants.com.au	02/11/2022	Bank Data Service	30/07/2021
(61.87)	(32.89)		MACQUARIE CMA INTEREST PAID INTR 73	Bank Statement	j.	02/11/2022	Bank Data Service	31/08/2021

# **General Ledger - Audit View**



Transaction Date	Transaction Source	Processed Date	Last Modified By	Transaction Type	Description	Units	Amount \$	Balance \$
			catacutan@connectus accountants.com.au					
30/09/2021	Bank Data Service	02/11/2022	j.catacutan@connectu saccountants.com.au	Bank Statement	MACQUARIE CMA INTEREST PAID INTR 73		(30.62)	(92.49)
29/10/2021	Bank Data Service	02/11/2022	j.catacutan@connectu saccountants.com.au	Bank Statement	MACQUARIE CMA INTEREST PAID INTR 73		(30.52)	(123.01)
30/11/2021	Bank Data Service	02/11/2022	j.catacutan@connectu saccountants.com.au	Bank Statement	MACQUARIE CMA INTEREST PAID INTR 73		(19.43)	(142.44)
31/12/2021	Bank Data Service	02/11/2022	j.catacutan@connectu saccountants.com.au	Bank Statement	MACQUARIE CMA INTEREST PAID INTR 73		(14.17)	(156.61)
31/01/2022	Bank Data Service	25/02/2023	michelle@pamilyaacco untants.com.au	Bank Statement	MACQUARIE CMA INTEREST PAID INTR 73		(13.45)	(170.06)
28/02/2022	Bank Data Service	25/02/2023	michelle@pamilyaacco untants.com.au	Bank Statement	MACQUARIE CMA INTEREST PAID INTR 73		(9.27)	(179.33)
31/03/2022	Bank Data Service	02/11/2022	j.catacutan@connectu saccountants.com.au	Bank Statement	MACQUARIE CMA INTEREST PAID INTR 73		(20.63)	(199.96)
29/04/2022	Bank Data Service	02/11/2022	j.catacutan@connectu saccountants.com.au	Bank Statement	MACQUARIE CMA INTEREST PAID INTR 73		(19.65)	(219.61)
31/05/2022	Bank Data Service	02/11/2022	j.catacutan@connectu saccountants.com.au	Bank Statement	MACQUARIE CMA INTEREST PAID INTR 73		(21.12)	(240.73)
30/06/2022	Bank Data Service	02/11/2022	j.catacutan@connectu saccountants.com.au	Bank Statement	MACQUARIE CMA INTEREST PAID INTR 73		(55.62)	(296.35)
							(296.35)	(296.35)
NAB - Cash M	anagement -0276 (NAB	- Cash Manager	men)					

# **General Ledger - Audit View**



Transaction Date	Transaction Source	Processed Date	Last Modified By	Transaction Type	Description	Units	Amount \$	Balance \$
30/07/2021	Bank Data Service	02/11/2022	j.catacutan@connectu saccountants.com.au	Bank Statement	Credit Interest		(1.12)	(1.12)
31/08/2021	Bank Data Service	02/11/2022	j.catacutan@connectu saccountants.com.au	Bank Statement	Credit Interest		(1.22)	(2.34)
30/09/2021	Bank Data Service	02/11/2022	j.catacutan@connectu saccountants.com.au	Bank Statement	Credit Interest		(1.14)	(3.48)
29/10/2021	Bank Data Service	02/11/2022	j.catacutan@connectu saccountants.com.au	Bank Statement	Credit Interest		(1.11)	(4.59)
30/11/2021	Bank Data Service	02/11/2022	j.catacutan@connectu saccountants.com.au	Bank Statement	Credit Interest		(1.26)	(5.85)
31/12/2021	Bank Data Service	25/02/2023	michelle@pamilyaacco	Bank Statement	Credit Interest		(1.26)	(7.11)
31/01/2022	Bank Data Service	25/02/2023	untants.com.au michelle@pamilyaacco	Bank Statement	Credit Interest		(1.26)	(8.37)
28/02/2022	Bank Data Service	25/02/2023	untants.com.au michelle@pamilyaacco	Bank Statement	Credit Interest		(1.14)	(9.51)
31/03/2022	Bank Data Service	25/02/2023	untants.com.au michelle@pamilyaacco	Bank Statement	Credit Interest		(1.26)	(10.77)
29/04/2022	Bank Data Service	25/02/2023	untants.com.au michelle@pamilyaacco untants.com.au	Bank Statement	Credit Interest		(1.19)	(11.96)
31/05/2022	Bank Data Service	25/02/2023	michelle@pamilyaacco	Bank Statement	Credit Interest		(1.27)	(13.23)
30/06/2022	Bank Data Service	25/02/2023	untants.com.au michelle@pamilyaacco untants.com.au	Bank Statement	Credit Interest		(1.18)	(14.41)
			untants.com.au				(14.41)	(14.41)
NAB - Cash M	anager -0241 (NAB - Ca	ish Manager -)						
30/07/2021	Bank Data Service	02/11/2022	j.catacutan@connectu saccountants.com.au	Bank Statement	Credit Interest		(54.42)	(54.42)

# **General Ledger - Audit View**



Transaction Date	Transaction Source	Processed Date	Last Modified By Transa	ction Type Description	Units Amount \$	Balance S
31/08/2021	Bank Data Service	02/11/2022	j.catacutan@connectu Bank S saccountants.com.au	tatement Credit Interest	(58.22)	(112.64)
30/09/2021	Bank Data Service	02/11/2022	j.catacutan@connectu Bank S saccountants.com.au	tatement Credit Interest	(54.73)	(167.37)
29/10/2021	Bank Data Service	02/11/2022	j.catacutan@connectu Bank S saccountants.com.au	tatement Credit Interest	(53.06)	(220.43)
30/11/2021	Bank Data Service	02/11/2022	j.catacutan@connectu Bank S saccountants.com.au	tatement Credit Interest	(58.76)	(279.19)
31/12/2021	Bank Data Service	25/02/2023	michelle@pamilyaacco Bank S untants.com.au	tatement Credit Interest	(57.08)	(336.27)
31/01/2022	Bank Data Service	25/02/2023	michelle@pamilyaacco Bank S	tatement Credit Interest	(57.17)	(393.44)
28/02/2022	Bank Data Service	25/02/2023	untants.com.au michelle@pamilyaacco Bank S	tatement Credit Interest	(51.65)	(445.09)
31/03/2022	Bank Data Service	25/02/2023	untants.com.au michelle@pamilyaacco Bank S untants.com.au	tatement Credit Interest	(57.19)	(502.28)
29/04/2022	Bank Data Service	25/02/2023	michelle@pamilyaacco Bank S untants.com.au	tatement Credit Interest	(53.64)	(555.92)
31/05/2022	Bank Data Service	25/02/2023	michelle@pamilyaacco Bank S	tatement Credit Interest	(59.36)	(615.28)
30/06/2022	Bank Data Service	25/02/2023	untants.com.au michelle@pamilyaacco Bank S untants.com.au	tatement Credit Interest	(55.97)	(671.25)
			untants.com.au		(671.25)	(671.25)
ccountancy Fe	ees (30100)					
Accountancy F						
09/05/2022	Bank Data Service	25/02/2023	michelle@pamilyaacco Bank S untants.com.au	tatement INTERNET TRANSFER INTERNE INV 3019	T TRANSFER 5,192.00	5,192.00
					5,192.00	5,192.00
dministration (	Costs (30200)					
Administration	Costs (30200)					

# **General Ledger - Audit View**



Transaction Date	Transaction Source	Processed Date	Last Modified By	Transaction Type	Description	Units	Amount \$	Balance \$
09/05/2022	Bank Data Service	25/02/2023	michelle@pamilyaacco	Bank Statement	INTERNET TRANSFER INTERNET TRANSFER INV 3019		275.00	275.00
			untants.com.au		IIV 3019		275.00	275.00
ATO Supervisor	ry Levy (30400)							
ATO Supervis	sory Levy (30400)							
18/05/2022	Bank Data Service	25/02/2023	michelle@pamilyaacco untants.com.au	Bank Statement	ATO ATO008000016319887 50		259.00	259.00
Auditor's Pomu	neration (30700)						259.00	259.00
	nuneration (30700)							
09/05/2022	Bank Data Service	25/02/2023	michelle@pamilyaacco	Bank Statement	INTERNET TRANSFER INTERNET TRANSFER INV 3019		495.00	495.00
			untams.com.au		IIIV 3019		495.00	495.00
Investment Exp	enses (37500 <u>)</u>							
Investment Ex	kpenses (00003)							
16/07/2021	Bank Data Service	02/11/2022	j.catacutan@connectu saccountants.com.au	Bank Statement	JUNE 2021 IMS FEE DT		7,176.26	7,176.26
14/10/2021	Bank Data Service	18/05/2023	michelle@pamilyaacco	Bank Statement	SEPT 2021 IMS FEE DT		7,253.26	14,429.52
14/01/2022	Bank Data Service	18/05/2023	michelle@pamilyaacco untants.com.au	Bank Statement	DECEMBER 2021 IMS FEE DT		7,370.29	21,799.81
01/02/2022	Bank Data Service	25/02/2023	michelle@pamilyaacco untants.com.au	Bank Statement	IP PLACEMENT FEE INV 10639 DT		303.77	22,103.58
14/04/2022	Bank Data Service	18/05/2023	michelle@pamilyaacco untants.com.au	Bank Statement	30 MARCH 2022 IMS FEE DT		7,011.61	29,115.19
							29,115.19	29,115.19
Pensions Paid (	(41600)							
(Pensions Pai	id) Woolcock, Scott - Pen	sion (Pension) (	WOOSCO00001P)					
01/07/2021	Bank Data Service	02/11/2022	j.catacutan@connectu saccountants.com.au	Bank Statement	PENSION PAYMENTS 46		6,875.00	6,875.00

# **General Ledger - Audit View**



Transaction Date	Transaction Source	Processed Date	Last Modified By	Transaction Type	Description	Units Amour	t Balance \$
30/07/2021	Bank Data Service	02/11/2022	j.catacutan@connectu saccountants.com.au	Bank Statement	PENSION PAYMENTS 46	6,875.	00 13,750.00
01/09/2021	Bank Data Service	02/11/2022	j.catacutan@connectu saccountants.com.au	Bank Statement	PENSION PAYMENTS 46	6,875.	20,625.00
01/10/2021	Bank Data Service	02/11/2022	j.catacutan@connectu saccountants.com.au	Bank Statement	PENSION PAYMENTS 46	6,875.	27,500.00
01/11/2021	Bank Data Service	02/11/2022	j.catacutan@connectu saccountants.com.au	Bank Statement	PENSION PAYMENTS 46	6,875.	34,375.00
01/12/2021	Bank Data Service	02/11/2022	j.catacutan@connectu saccountants.com.au	Bank Statement	PENSION PAYMENTS 46	6,875.	00 41,250.00
31/12/2021	Bank Data Service	18/05/2023	michelle@pamilyaacco untants.com.au	Bank Statement	PENSION PAYMENTS 46	6,875.	00 48,125.00
01/02/2022	Bank Data Service	18/05/2023	michelle@pamilyaacco untants.com.au	Bank Statement	PENSION PAYMENTS 46	6,875.	55,000.00
01/03/2022	Bank Data Service	18/05/2023	michelle@pamilyaacco	Bank Statement	PENSION PAYMENTS 46	6,875.	00 61,875.00
01/04/2022	Bank Data Service	18/05/2023	untants.com.au michelle@pamilyaacco	Bank Statement	PENSION PAYMENTS 46	6,875.	00 68,750.00
29/04/2022	Bank Data Service	18/05/2023	untants.com.au michelle@pamilyaacco	Bank Statement	PENSION PAYMENTS 46	6,875.	75,625.00
01/06/2022	Bank Data Service	18/05/2023	untants.com.au michelle@pamilyaacco	Bank Statement	PENSION PAYMENTS 46	6,875.	00 82,500.00
			untants.com.au			82,500.	00 82,500.00
(Pensions Pai	d) Woolcock, Susan - Pe	nsion (Pension)	(WOOSUS00001P)				
01/07/2021	Bank Data Service	02/11/2022	j.catacutan@connectu saccountants.com.au	Bank Statement	PENSION PAYMENTS 46	6,875.	00 6,875.00
30/07/2021	Bank Data Service	02/11/2022	j.catacutan@connectu saccountants.com.	Bank Statement	PENSION PAYMENTS 46	6,875.	00 13,750.00

# **General Ledger - Audit View**



Transaction Date	Transaction Source	Processed Date	Last Modified By	Transaction Type	Description	Units	Amount \$	Balance \$
			au					
01/09/2021	Bank Data Service	02/11/2022	j.catacutan@connectu saccountants.com.au	Bank Statement	PENSION PAYMENTS 46		6,875.00	20,625.00
01/10/2021	Bank Data Service	02/11/2022	j.catacutan@connectu saccountants.com.au	Bank Statement	PENSION PAYMENTS 46		6,875.00	27,500.00
01/11/2021	Bank Data Service	02/11/2022	j.catacutan@connectu saccountants.com.au	Bank Statement	PENSION PAYMENTS 46		6,875.00	34,375.00
01/12/2021	Bank Data Service	02/11/2022	j.catacutan@connectu saccountants.com.au	Bank Statement	PENSION PAYMENTS 46		6,875.00	41,250.00
31/12/2021	Bank Data Service	18/05/2023	michelle@pamilyaacco untants.com.au	Bank Statement	PENSION PAYMENTS 46		6,875.00	48,125.00
01/02/2022	Bank Data Service	18/05/2023	michelle@pamilyaacco untants.com.au	Bank Statement	PENSION PAYMENTS 46		6,875.00	55,000.00
01/03/2022	Bank Data Service	18/05/2023	michelle@pamilyaacco untants.com.au	Bank Statement	PENSION PAYMENTS 46		6,875.00	61,875.00
01/04/2022	Bank Data Service	18/05/2023	michelle@pamilyaacco untants.com.au	Bank Statement	PENSION PAYMENTS 46		6,875.00	68,750.00
29/04/2022	Bank Data Service	18/05/2023	michelle@pamilyaacco untants.com.au	Bank Statement	PENSION PAYMENTS 46		6,875.00	75,625.00
01/06/2022	Bank Data Service	18/05/2023	michelle@pamilyaacco untants.com.au	Bank Statement	PENSION PAYMENTS 46		6,875.00	82,500.00
							82,500.00	82,500.00
Division 293 Ta	x (48100)							
(Division 293	Tax) Woolcock, Scott - A	ccumulation (WO	OOSCO00002A)					
27/06/2022	Bank Data Service	18/05/2023	michelle@pamilyaacco untants.com.au	Bank Statement	INTERNET BILL PAYMNT INTERNET BPAY TAX OFFICE PAYMENTS 551004855321373311		3,750.00	3,750.00
							3,750.00	3,750.00
ncome Tax Exp	<u>ense (48500)</u>							
Income Tax E	xpense (48500)							

# **General Ledger - Audit View**



Transaction Date	Transaction Source	Processed Date	Last Modified By	Transaction Type	Description	Units	Amount \$	Balance \$
30/06/2022	Michelle Gargar	18/05/2023		System Journal	Create Entries - Franking Credits Adjustment - 30/06/2022		(23,131.46)	(23,131.46)
30/06/2022	Michelle Gargar	18/05/2023		System Journal	Create Entries - Foreign Credits Adjustment - 30/06/2022		(655.63)	(23,787.09)
30/06/2022	Michelle Gargar	18/05/2023		System Journal	Create Entries - Income Tax Expense - 30/06/2022		13,260.60	(10,526.49)
							(10,526.49)	(10,526.49)
Profit/Loss Allo	ocation Account (49000)							
Profit/Loss All	location Account (49000)							
01/07/2021	j.catacutan@connectus accountants.com.au	02/11/2022	j.catacutan@connectu saccountants.com.au	System Journal	System Member Journals		(6,875.00)	(6,875.00)
01/07/2021	j.catacutan@connectus accountants.com.au	02/11/2022	j.catacutan@connectu saccountants.com.au	System Journal	System Member Journals		(6,875.00)	(13,750.00)
16/07/2021	SYSTEM	25/02/2023		System Journal	System Member Journals		763.09	(12,986.91)
16/07/2021	SYSTEM	25/02/2023		System Journal	System Member Journals		545.06	(12,441.85)
16/07/2021	SYSTEM	25/02/2023		System Journal	System Member Journals		436.05	(12,005.80)
16/07/2021	SYSTEM	25/02/2023		System Journal	System Member Journals		436.05	(11,569.75)
30/07/2021	j.catacutan@connectus accountants.com.au	02/11/2022	j.catacutan@connectu saccountants.com.au	System Journal	System Member Journals		(6,875.00)	(18,444.75)
30/07/2021	j.catacutan@connectus accountants.com.au	3 02/11/2022	j.catacutan@connectu saccountants.com.au	System Journal	System Member Journals		(6,875.00)	(25,319.75)
17/08/2021	SYSTEM	25/02/2023		System Journal	System Member Journals		573.75	(24,746.00)
17/08/2021	SYSTEM	25/02/2023		System Journal	System Member Journals		428.40	(24,317.60)
17/08/2021	SYSTEM	25/02/2023		System Journal	System Member Journals		229.50	(24,088.10)
01/09/2021	j.catacutan@connectus accountants.com.au	02/11/2022	j.catacutan@connectu saccountants.com.au	System Journal	System Member Journals		(6,875.00)	(30,963.10)
01/09/2021	j.	02/11/2022	j.	System Journal	System Member Journals		(6,875.00)	(37,838.10)

# **General Ledger - Audit View**



Transaction Date	Transaction Source	Processed Date	Last Modified By	Transaction Type	Description	Units Amount \$	Balance \$
	catacutan@connectusa ccountants.com.au	ı	catacutan@connectus accountants.com.au				
16/09/2021	SYSTEM	25/02/2023		System Journal	System Member Journals	516.37	(37,321.73)
16/09/2021	SYSTEM	25/02/2023		System Journal	System Member Journals	1,090.12	(36,231.61)
01/10/2021	j.catacutan@connectus accountants.com.au	02/11/2022	j.catacutan@connectu saccountants.com.au	System Journal	System Member Journals	(6,875.00)	(43,106.61)
01/10/2021	j.catacutan@connectus accountants.com.au	02/11/2022	j.catacutan@connectu saccountants.com.au	System Journal	System Member Journals	(6,875.00)	(49,981.61)
18/10/2021	SYSTEM	25/02/2023		System Journal	System Member Journals	2,065.50	(47,916.11)
01/11/2021	j.catacutan@connectus accountants.com.au	02/11/2022	j.catacutan@connectu saccountants.com.au	System Journal	System Member Journals	(6,875.00)	(54,791.11)
01/11/2021	j.catacutan@connectus accountants.com.au	02/11/2022	j.catacutan@connectu saccountants.com.au	System Journal	System Member Journals	(6,875.00)	(61,666.11)
16/11/2021	SYSTEM	25/02/2023		System Journal	System Member Journals	1,147.50	(60,518.61)
16/11/2021	SYSTEM	25/02/2023		System Journal	System Member Journals	459.00	(60,059.61)
01/12/2021	j.catacutan@connectus accountants.com.au	02/11/2022	j.catacutan@connectu saccountants.com.au	System Journal	System Member Journals	(6,875.00)	(66,934.61)
01/12/2021	j.catacutan@connectus accountants.com.au	02/11/2022	j.catacutan@connectu saccountants.com.au	System Journal	System Member Journals	(6,875.00)	(73,809.61)
16/12/2021	SYSTEM	25/02/2023		System Journal	System Member Journals	459.00	(73,350.61)
16/12/2021	SYSTEM	25/02/2023		System Journal	System Member Journals	401.62	(72,948.99)
16/12/2021	SYSTEM	25/02/2023		System Journal	System Member Journals	401.62	(72,547.37)
31/12/2021	SYSTEM	18/05/2023		System Journal	System Member Journals	(6,875.00)	(79,422.37)
31/12/2021	SYSTEM	18/05/2023		System Journal	System Member Journals	(6,875.00)	(86,297.37)
18/01/2022	SYSTEM	25/02/2023		System Journal	System Member Journals	145.35	(86,152.02)

# **General Ledger - Audit View**



Balance	Amount \$	Units	Description	Transaction Type	Last Modified By	Processed Date	Transaction Source	Transaction Date
(85,979.90	172.12		System Member Journals	System Journal		25/02/2023	SYSTEM	18/01/2022
(92,854.90	(6,875.00)		System Member Journals	System Journal		18/05/2023	SYSTEM	01/02/2022
(99,729.90	(6,875.00)		System Member Journals	System Journal		18/05/2023	SYSTEM	01/02/2022
(106,604.90	(6,875.00)		System Member Journals	System Journal		18/05/2023	SYSTEM	01/03/2022
(113,479.90	(6,875.00)		System Member Journals	System Journal		18/05/2023	SYSTEM	01/03/2022
(120,354.90	(6,875.00)		System Member Journals	System Journal		18/05/2023	SYSTEM	01/04/2022
(127,229.90	(6,875.00)		System Member Journals	System Journal		18/05/2023	SYSTEM	01/04/2022
(125,769.45	1,460.45		System Member Journals	System Journal		25/02/2023	SYSTEM	08/04/2022
(124,309.00	1,460.45		System Member Journals	System Journal		25/02/2023	SYSTEM	22/04/2022
(131,184.00	(6,875.00)		System Member Journals	System Journal		18/05/2023	SYSTEM	29/04/2022
(138,059.00	(6,875.00)		System Member Journals	System Journal		18/05/2023	SYSTEM	29/04/2022
(177,895.61	(39,836.61)		Profit/Loss Allocation - 30/04/2022	System Journal	j.catacutan@connectu saccountants.com.au	3 02/11/2022	j.catacutan@connectus accountants.com.au	30/04/2022
(217,815.17	(39,919.56)		Profit/Loss Allocation - 30/04/2022	System Journal	j.catacutan@connectu saccountants.com.au	s 02/11/2022	j.catacutan@connectus accountants.com.au	30/04/2022
(250,577.88	(32,762.71)		Profit/Loss Allocation - 30/04/2022	System Journal	j.catacutan@connectu saccountants.com.au	s 02/11/2022	j.catacutan@connectus accountants.com.au	30/04/2022
(256,549.82	(5,971.94)		Profit/Loss Allocation - 30/04/2022	System Journal	j.catacutan@connectu saccountants.com.au	s 02/11/2022	j.catacutan@connectus accountants.com.au	30/04/2022
(253,628.91	2,920.91		System Member Journals	System Journal	j.catacutan@connectu saccountants.com.au	s 02/11/2022	j.catacutan@connectus accountants.com.au	30/05/2022
(298,677.35	(45,048.44)		Profit/Loss Allocation - 31/05/2022	System Journal	j.catacutan@connectu saccountants.com.au	3 02/11/2022	j.catacutan@connectus accountants.com.au	31/05/2022
(343,819.58	(45,142.23)		Profit/Loss Allocation - 31/05/2022	System Journal	j.catacutan@connect	02/11/2022	j.catacutan@connect	31/05/2022

# **General Ledger - Audit View**



Transaction Date	Transaction Source	Processed Date	Last Modified By	Transaction Type	Description	Units Amount \$	Balance \$
	usaccountants.com.au		usaccountants.com.au				
31/05/2022	j.catacutan@connectus accountants.com.au	3 02/11/2022	j.catacutan@connectu saccountants.com.au	System Journal	Profit/Loss Allocation - 31/05/2022	(37,049.06)	(380,868.64)
31/05/2022	j.catacutan@connectus accountants.com.au	s 02/11/2022	j.catacutan@connectu saccountants.com.au	System Journal	Profit/Loss Allocation - 31/05/2022	(6,753.23)	(387,621.87)
01/06/2022	SYSTEM	18/05/2023		System Journal	System Member Journals	(6,875.00)	(394,496.87)
01/06/2022	SYSTEM	18/05/2023		System Journal	System Member Journals	(6,875.00)	(401,371.87)
24/06/2022	j.catacutan@connectus accountants.com.au	5 02/11/2022	j.catacutan@connectu saccountants.com.au	System Journal	System Member Journals	1,564.78	(399,807.09)
27/06/2022	j.catacutan@connectus accountants.com.au	s 02/11/2022	j.catacutan@connectu saccountants.com.au	System Journal	System Member Journals	1,460.46	(398,346.63)
27/06/2022	SYSTEM	18/05/2023		System Journal	System Member Journals	(3,750.00)	(402,096.63)
30/06/2022	j.catacutan@connectus accountants.com.au	5 02/11/2022	j.catacutan@connectu saccountants.com.au	System Journal	Profit/Loss Allocation - 30/06/2022	(57,300.98)	(459,397.61)
30/06/2022	j.catacutan@connectus accountants.com.au	s 02/11/2022	j.catacutan@connectu saccountants.com.au	System Journal	Profit/Loss Allocation - 30/06/2022	(57,420.55)	(516,818.16)
30/06/2022	j.catacutan@connectus accountants.com.au	s 02/11/2022	j.catacutan@connectu saccountants.com.au	System Journal	Profit/Loss Allocation - 30/06/2022	(47,568.96)	(564,387.12)
30/06/2022	j.catacutan@connectus accountants.com.au	s 02/11/2022	j.catacutan@connectu saccountants.com.au	System Journal	Profit/Loss Allocation - 30/06/2022	(8,524.42)	(572,911.54)
30/06/2022	Michelle Gargar	18/05/2023		System Journal	Create Entries - Profit/Loss Allocation - 30/06/2022	9,626.95	(563,284.59)
30/06/2022	Michelle Gargar	18/05/2023		System Journal	Create Entries - Profit/Loss Allocation - 30/06/2022	8,207.21	(555,077.38)

# **General Ledger - Audit View**



Balance	Amount \$	Units	Description	Transaction Type	Last Modified By	Processed Date	Transaction Source	Transaction Date
(553,634.78)	1,442.60		Create Entries - Profit/Loss Allocation - 30/06/2022	System Journal		18/05/2023	Michelle Gargar	30/06/2022
(543,948.52)	9,686.26		Create Entries - Profit/Loss Allocation - 30/06/2022	System Journal		18/05/2023	Michelle Gargar	30/06/2022
(552,315.81)	(8,367.29)		Create Entries - Income Tax Expense Allocation - 30/06/2022	System Journal		18/05/2023	Michelle Gargar	30/06/2022
(553,831.93)	(1,516.12)		Create Entries - Income Tax Expense Allocation - 30/06/2022	System Journal		18/05/2023	Michelle Gargar	30/06/2022
(553,831.93)	(553,831.93)							
							e (50010)	pening Balanc
					n) (WOOSCO00001P)	ension (Pension	ance) Woolcock, Scott - P	(Opening Bala
(1,816,696.50)			Opening Balance				Opening Balance	01/07/2021
(2,065,984.07)	(249,287.57)		Close Period Journal	System Journal		25/02/2023	99625	01/07/2021
(2,065,984.07)	(249,287.57)							
					OOSCO00002A)	ccumulation (WC	ance) Woolcock, Scott - A	(Opening Bala
(1,385,516.00)			Opening Balance				Opening Balance	01/07/2021
(1,665,037.63)	(279,521.63)		Close Period Journal	System Journal		25/02/2023	99625	01/07/2021
(1,665,037.63)	(279,521.63)							
					on) (WOOSUS00001P)	Pension (Pensio	ance) Woolcock, Susan -	(Opening Bala
(1,820,102.03)			Opening Balance				Opening Balance	01/07/2021
(2,069,973.90)	(249,871.87)		Close Period Journal	System Journal		25/02/2023	99625	01/07/2021
(2,069,973.90)	(249,871.87)							
					VOOSUS00002A)	Accumulation (W	ance) Woolcock, Susan -	(Opening Bala
(256,157.51)			Opening Balance				Opening Balance	01/07/2021
(303,144.01)	(46,986.50)		Close Period Journal	System Journal		25/02/2023	99625	01/07/2021
(303,144.01)	(46,986.50)							
							<u>x (51900)</u>	ivision 293 Tax
					OOSCO00002A)	ccumulation (WC	Tax) Woolcock, Scott - Ad	(Division 293 T
3,750.00	3,750.00		System Member Journals	System Journal		18/05/2023	SYSTEM	27/06/2022
3,750.00	3,750.00							

# **General Ledger - Audit View**



Transaction Date	Transaction Source	Processed Date	Last Modified By	Transaction Type	Description	Units	Amount \$	Balance \$
Contributions (5	52420)							
(Contributions	) Woolcock, Scott - Accu	mulation (WOO	SCO00002A)					
01/07/2021	Opening Balance				Opening Balance			(27,010.88)
01/07/2021	99625	25/02/2023		System Journal	Close Period Journal		27,010.88	0.00
16/07/2021	SYSTEM	25/02/2023		System Journal	System Member Journals		(897.75)	(897.75)
16/07/2021	SYSTEM	25/02/2023		System Journal	System Member Journals		(641.25)	(1,539.00)
16/07/2021	SYSTEM	25/02/2023		System Journal	System Member Journals		(513.00)	(2,052.00)
16/07/2021	SYSTEM	25/02/2023		System Journal	System Member Journals		(513.00)	(2,565.00)
17/08/2021	SYSTEM	25/02/2023		System Journal	System Member Journals		(675.00)	(3,240.00)
17/08/2021	SYSTEM	25/02/2023		System Journal	System Member Journals		(504.00)	(3,744.00)
17/08/2021	SYSTEM	25/02/2023		System Journal	System Member Journals		(270.00)	(4,014.00)
16/09/2021	SYSTEM	25/02/2023		System Journal	System Member Journals		(607.50)	(4,621.50)
16/09/2021	SYSTEM	25/02/2023		System Journal	System Member Journals		(1,282.50)	(5,904.00)
18/10/2021	SYSTEM	25/02/2023		System Journal	System Member Journals		(2,430.00)	(8,334.00)
16/11/2021	SYSTEM	25/02/2023		System Journal	System Member Journals		(1,350.00)	(9,684.00)
16/11/2021	SYSTEM	25/02/2023		System Journal	System Member Journals		(540.00)	(10,224.00)
16/12/2021	SYSTEM	25/02/2023		System Journal	System Member Journals		(540.00)	(10,764.00)
16/12/2021	SYSTEM	25/02/2023		System Journal	System Member Journals		(472.50)	(11,236.50)
16/12/2021	SYSTEM	25/02/2023		System Journal	System Member Journals		(472.50)	(11,709.00)
18/01/2022	SYSTEM	25/02/2023		System Journal	System Member Journals		(171.00)	(11,880.00)
18/01/2022	SYSTEM	25/02/2023		System Journal	System Member Journals		(202.50)	(12,082.50)
08/04/2022	SYSTEM	25/02/2023		System Journal	System Member Journals		(1,718.18)	(13,800.68)
22/04/2022	SYSTEM	25/02/2023		System Journal	System Member Journals		(1,718.18)	(15,518.86)
30/05/2022	j.catacutan@connectua accountants.com.au	s 02/11/2022	j.catacutan@connectu saccountants.com.au	System Journal	System Member Journals		(3,436.37)	(18,955.23)
24/06/2022	j.catacutan@connectua accountants.com.au	s 02/11/2022	j.catacutan@connectu saccountants.com.au	System Journal	System Member Journals		(1,840.92)	(20,796.15)

# **General Ledger - Audit View**



Balance \$	Amount \$	Units	Description	Transaction Type	Last Modified By	Processed Date	Transaction Source	Transaction Date
(22,514.34)	(1,718.19)		System Member Journals	System Journal	j.catacutan@connectu saccountants.com.au	02/11/2022	j.catacutan@connectus accountants.com.au	27/06/2022
(22,514.34)	4,496.54							
								Share of Profit/(I
					nsion) (WOOSCO00001P)	- Pension (Pen	fit/(Loss)) Woolcock, Scott	(Share of Profi
(331,787.57)			Opening Balance				Opening Balance	01/07/2021
0.00	331,787.57		Close Period Journal	System Journal		25/02/2023	99625	01/07/2021
39,836.61	39,836.61		Profit/Loss Allocation - 30/04/2022	System Journal	j.catacutan@connectu saccountants.com.au	02/11/2022	j.catacutan@connectus accountants.com.au	30/04/2022
84,885.05	45,048.44		Profit/Loss Allocation - 31/05/2022	System Journal	j.catacutan@connectu saccountants.com.au	02/11/2022	j.catacutan@connectus accountants.com.au	31/05/2022
142,186.03	57,300.98		Profit/Loss Allocation - 30/06/2022	System Journal	j.catacutan@connectu saccountants.com.au	02/11/2022	j.catacutan@connectus accountants.com.au	30/06/2022
132,559.08	(9,626.95)		Create Entries - Profit/Loss Allocation - 30/06/2022	System Journal		18/05/2023	Michelle Gargar	30/06/2022
132,559.08	464,346.65							
					n (WOOSCO00002A)	- Accumulation	fit/(Loss)) Woolcock, Scott	(Share of Profi
(262,336.04)			Opening Balance				Opening Balance	01/07/2021
0.00	262,336.04		Close Period Journal	System Journal		25/02/2023	99625	01/07/2021
32,762.71	32,762.71		Profit/Loss Allocation - 30/04/2022	System Journal	j.catacutan@connectu saccountants.com.au	02/11/2022	j.catacutan@connectus accountants.com.au	30/04/2022
69,811.77	37,049.06		Profit/Loss Allocation - 31/05/2022	System Journal	j.catacutan@connectu saccountants.com.au	02/11/2022	j.catacutan@connectus accountants.com.au	31/05/2022
117,380.73	47,568.96		Profit/Loss Allocation - 30/06/2022	System Journal	j.catacutan@connect	02/11/2022	j.catacutan@connect	30/06/2022

# **General Ledger - Audit View**



Balance \$	Amount \$	Units	Description	Transaction Type	Last Modified By	Processed Date	Transaction Source	Transaction Date
					usaccountants.com.au		usaccountants.com.au	
109,173.52	(8,207.21)		Create Entries - Profit/Loss Allocation - 30/06/2022	System Journal		18/05/2023	Michelle Gargar	30/06/2022
109,173.52	371,509.56							
				2)	ension) (WOOSUS00001P	ın - Pension (Pe	it/(Loss)) Woolcock, Susa	(Share of Profi
(332,371.87)			Opening Balance				Opening Balance	01/07/2021
0.00	332,371.87		Close Period Journal	System Journal		25/02/2023	99625	01/07/2021
39,919.56	39,919.56		Profit/Loss Allocation - 30/04/2022	System Journal	j.catacutan@connectu saccountants.com.au	02/11/2022	j.catacutan@connectus accountants.com.au	30/04/2022
85,061.79	45,142.23		Profit/Loss Allocation - 31/05/2022	System Journal	j.catacutan@connectu saccountants.com.au	02/11/2022	j.catacutan@connectus accountants.com.au	31/05/2022
142,482.34	57,420.55		Profit/Loss Allocation - 30/06/2022	System Journal	j.catacutan@connectu saccountants.com.au	02/11/2022	j.catacutan@connectus accountants.com.au	30/06/2022
132,796.08	(9,686.26)		Create Entries - Profit/Loss Allocation - 30/06/2022	System Journal		18/05/2023	Michelle Gargar	30/06/2022
132,796.08	465,167.95							
					on (WOOSUS00002A)	n - Accumulatio	it/(Loss)) Woolcock, Susa	(Share of Profi
(48,044.76)			Opening Balance				Opening Balance	01/07/2021
0.00	48,044.76		Close Period Journal	System Journal		25/02/2023	99625	01/07/2021
5,971.94	5,971.94		Profit/Loss Allocation - 30/04/2022	System Journal	j.catacutan@connectu saccountants.com.au	02/11/2022	j.catacutan@connectus accountants.com.au	30/04/2022
12,725.17	6,753.23		Profit/Loss Allocation - 31/05/2022	System Journal	j.catacutan@connectu saccountants.com.au	02/11/2022	j.catacutan@connectus accountants.com.au	31/05/2022
21,249.59	8,524.42		Profit/Loss Allocation - 30/06/2022	System Journal	j.catacutan@connectu saccountants.com.au	02/11/2022	j.catacutan@connectus accountants.com.au	30/06/2022

# **General Ledger - Audit View**



Transaction Date	Transaction Source	Processed Date	Last Modified By	Transaction Type	Description	Units	Amount \$	Balance (
30/06/2022	Michelle Gargar	18/05/2023		System Journal	Create Entries - Profit/Loss Allocation - 30/06/2022		(1,442.60)	19,806.99
					30/00/2022		67,851.75	19,806.99
come Tax (53	330)							
(Income Tax)	Woolcock, Scott - Accum	nulation (WOOS	CO00002A)					
01/07/2021	Opening Balance				Opening Balance			5,773.66
01/07/2021	99625	25/02/2023		System Journal	Close Period Journal		(5,773.66)	0.00
30/06/2022	Michelle Gargar	18/05/2023		System Journal	Create Entries - Income Tax Expense Allocation - 30/06/2022		8,367.29	8,367.29
							2,593.63	8,367.29
(Income Tax)	Woolcock, Susan - Accu	mulation (WOO	SUS00002A)					
01/07/2021	Opening Balance				Opening Balance			1,058.26
01/07/2021	99625	25/02/2023		System Journal	Close Period Journal		(1,058.26)	0.00
30/06/2022	Michelle Gargar	18/05/2023		System Journal	Create Entries - Income Tax Expense Allocation - 30/06/2022		1,516.12	1,516.12
							457.86	1,516.12
ontributions 1	<u>Гах (53800)</u>							
(Contributions	s Tax) Woolcock, Scott - A	Accumulation (V	VOOSCO00002A)					
01/07/2021	Opening Balance				Opening Balance			4,051.63
01/07/2021	99625	25/02/2023		System Journal	Close Period Journal		(4,051.63)	0.00
16/07/2021	SYSTEM	25/02/2023		System Journal	System Member Journals		134.66	134.66
16/07/2021	SYSTEM	25/02/2023		System Journal	System Member Journals		96.19	230.85
16/07/2021	SYSTEM	25/02/2023		System Journal	System Member Journals		76.95	307.80
16/07/2021	SYSTEM	25/02/2023		System Journal	System Member Journals		76.95	384.75
17/08/2021	SYSTEM	25/02/2023		System Journal	System Member Journals		101.25	486.00
17/08/2021	SYSTEM	25/02/2023		System Journal	System Member Journals		75.60	561.60
17/08/2021	SYSTEM	25/02/2023		System Journal	System Member Journals		40.50	602.10
16/09/2021	SYSTEM	25/02/2023		System Journal	System Member Journals		91.13	693.23
16/09/2021	SYSTEM	25/02/2023		System Journal	System Member Journals		192.38	885.61
10/00/2021								

# **General Ledger - Audit View**



Transaction Date	Transaction Source	Processed Date	Last Modified By	Transaction Type	Description	Units	Amount \$	Balance \$
16/11/2021	SYSTEM	25/02/2023		System Journal	System Member Journals		202.50	1,452.61
16/11/2021	SYSTEM	25/02/2023		System Journal	System Member Journals		81.00	1,533.61
16/12/2021	SYSTEM	25/02/2023		System Journal	System Member Journals		81.00	1,614.61
16/12/2021	SYSTEM	25/02/2023		System Journal	System Member Journals		70.88	1,685.49
16/12/2021	SYSTEM	25/02/2023		System Journal	System Member Journals		70.88	1,756.37
18/01/2022	SYSTEM	25/02/2023		System Journal	System Member Journals		25.65	1,782.02
18/01/2022	SYSTEM	25/02/2023		System Journal	System Member Journals		30.38	1,812.40
08/04/2022	SYSTEM	25/02/2023		System Journal	System Member Journals		257.73	2,070.13
22/04/2022	SYSTEM	25/02/2023		System Journal	System Member Journals		257.73	2,327.86
30/05/2022	j.catacutan@connectus accountants.com.au	02/11/2022	j.catacutan@connectu saccountants.com.au	System Journal	System Member Journals		515.46	2,843.32
24/06/2022	j.catacutan@connectus accountants.com.au	02/11/2022	j.catacutan@connectu saccountants.com.au	System Journal	System Member Journals		276.14	3,119.46
27/06/2022	j.catacutan@connectus accountants.com.au	02/11/2022	j.catacutan@connectu saccountants.com.au	System Journal	System Member Journals		257.73	3,377.19
							(674.44)	3,377.19
Pensions Paid (		-: (D:)	(MOOOOOOOAP)					
,	d) Woolcock, Scott - Pens	sion (Pension)	<u> </u>					
01/07/2021	Opening Balance				Opening Balance			82,500.00
01/07/2021	j.catacutan@connectus accountants.com.au	02/11/2022	j.catacutan@connectu saccountants.com.au	System Journal	System Member Journals		6,875.00	89,375.00
01/07/2021	99625	25/02/2023		System Journal	Close Period Journal		(82,500.00)	6,875.00
30/07/2021	j.catacutan@connectus accountants.com.au	02/11/2022	j.catacutan@connectu saccountants.com.au	System Journal	System Member Journals		6,875.00	13,750.00
01/09/2021	j.	02/11/2022	j.	System Journal	System Member Journals		6,875.00	20,625.00

# **General Ledger - Audit View**



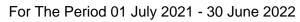
Transaction Date	Transaction Source	Processed Date	Last Modified By	Transaction Type	Description	Units Amount \$	Balance \$
	catacutan@connectusa ccountants.com.au	l	catacutan@connectus accountants.com.au				
01/10/2021	j.catacutan@connectus accountants.com.au	02/11/2022	j.catacutan@connectu saccountants.com.au	System Journal	System Member Journals	6,875.00	27,500.00
01/11/2021	j.catacutan@connectus accountants.com.au	02/11/2022	j.catacutan@connectu saccountants.com.au	System Journal	System Member Journals	6,875.00	34,375.00
01/12/2021	j.catacutan@connectus accountants.com.au	02/11/2022	j.catacutan@connectu saccountants.com.au	System Journal	System Member Journals	6,875.00	41,250.00
31/12/2021	SYSTEM	18/05/2023		System Journal	System Member Journals	6,875.00	48,125.00
01/02/2022	SYSTEM	18/05/2023		System Journal	System Member Journals	6,875.00	55,000.00
01/03/2022	SYSTEM	18/05/2023		System Journal	System Member Journals	6,875.00	61,875.00
01/04/2022	SYSTEM	18/05/2023		System Journal	System Member Journals	6,875.00	68,750.00
29/04/2022	SYSTEM	18/05/2023		System Journal	System Member Journals	6,875.00	75,625.00
01/06/2022	SYSTEM	18/05/2023		System Journal	System Member Journals	6,875.00	82,500.00
						0.00	82,500.00
(Pensions Paid	d) Woolcock, Susan - Per	nsion (Pension)	(WOOSUS00001P)				
01/07/2021	Opening Balance				Opening Balance		82,500.00
01/07/2021	j.catacutan@connectus accountants.com.au	02/11/2022	j.catacutan@connectu saccountants.com.au	System Journal	System Member Journals	6,875.00	89,375.00
01/07/2021	99625	25/02/2023		System Journal	Close Period Journal	(82,500.00)	6,875.00
30/07/2021	j.catacutan@connectus accountants.com.au	02/11/2022	j.catacutan@connectu saccountants.com.au	System Journal	System Member Journals	6,875.00	13,750.00
01/09/2021	j.catacutan@connectus accountants.com.au	02/11/2022	j.catacutan@connectu saccountants.com.au	System Journal	System Member Journals	6,875.00	20,625.00

# **General Ledger - Audit View**



Transaction Date	Transaction Source	Processed Date	Last Modified By	Transaction Type	Description	Units	Amount \$	Balance \$
01/10/2021	j.catacutan@connectus accountants.com.au	02/11/2022	j.catacutan@connectu saccountants.com.au	System Journal	System Member Journals		6,875.00	27,500.00
01/11/2021	j.catacutan@connectus accountants.com.au	02/11/2022	j.catacutan@connectu saccountants.com.au	System Journal	System Member Journals		6,875.00	34,375.00
01/12/2021	j.catacutan@connectus accountants.com.au	02/11/2022	j.catacutan@connectu saccountants.com.au	System Journal	System Member Journals		6,875.00	41,250.00
31/12/2021	SYSTEM	18/05/2023		System Journal	System Member Journals		6,875.00	48,125.00
01/02/2022	SYSTEM	18/05/2023		System Journal	System Member Journals		6,875.00	55,000.00
01/03/2022	SYSTEM	18/05/2023		System Journal	System Member Journals		6,875.00	61,875.00
01/04/2022	SYSTEM	18/05/2023		System Journal	System Member Journals		6,875.00	68,750.00
29/04/2022	SYSTEM	18/05/2023		System Journal	System Member Journals		6,875.00	75,625.00
01/06/2022	SYSTEM	18/05/2023		System Journal	System Member Journals		6,875.00	82,500.00
							0.00	82,500.00
Bank Accounts	(60400)							
Macquarie Ba	ınk - Cash Management A	ccount (MBL96	<u>0895522)</u>					
01/07/2021	Opening Balance				Opening Balance			219,449.18
01/07/2021	Bank Data Service	02/11/2022	j.catacutan@connectu saccountants.com.au	Bank Statement	PENSION PAYMENTS 46	(	(13,750.00)	205,699.18
06/07/2021	Bank Data Service	02/11/2022	j.catacutan@connectu saccountants.com.au	Bank Statement	PENDAL PENDAL0002314781 50		15,298.11	220,997.29
07/07/2021	Bank Data Service	02/11/2022	j.catacutan@connectu saccountants.com.au	Bank Statement	PIMCO Funds 300104130 DVND 56		49.35	221,046.64
07/07/2021	Bank Data Service	02/11/2022	j.catacutan@connectu saccountants.com.	Bank Statement	PIMCO Funds 300104130 DVND 56		289.06	221,335.70

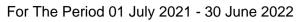
# **General Ledger - Audit View**





Transaction Date	Transaction Source	Processed Date	Last Modified By	Transaction Type	Description	Units Amoun	t Balance \$
09/07/2021	Bank Data Service	02/11/2022	au j.catacutan@connectu saccountants.com.au	Bank Statement	MIML 1 86407 14378 50	15,329.8	236,665.51
09/07/2021	Bank Data Service	02/11/2022	j.catacutan@connectu saccountants.com.au	Bank Statement	MIML 1 94477 14383 50	897.7	28 237,563.29
09/07/2021	Bank Data Service	02/11/2022	j.catacutan@connectu saccountants.com.au	Bank Statement	PINNACLE FUND SE Distribution WHT00 50	206.9	237,770.23
12/07/2021	Bank Data Service	02/11/2022	j.catacutan@connectu saccountants.com.au	Bank Statement	INVESTORS MUTUAL Distribution IML00 50	6,229.2	22 243,999.45
12/07/2021	Bank Data Service	02/11/2022	j.catacutan@connectu saccountants.com.au	Bank Statement	PENDAL PENDAL0002316154 50	11,186.1	6 255,185.61
12/07/2021	Bank Data Service	02/11/2022	j.catacutan@connectu saccountants.com.au	Bank Statement	APNFM LTD CLRACC AREIT02281 Distrib 50	722.3	255,907.96
14/07/2021	Bank Data Service	02/11/2022	j.catacutan@connectu saccountants.com.au	Bank Statement	PLATINUM INVEST PJF 49706CPAMdis21 50	1,902.5	257,810.47
14/07/2021	Bank Data Service	02/11/2022	j.catacutan@connectu saccountants.com.au	Bank Statement	PLATINUM INVEST PAF 49706CPAMdis21 50	15,965.8	273,776.31
14/07/2021	Bank Data Service	02/11/2022	j.catacutan@connectu saccountants.com.au	Bank Statement	PINNACLE FUND SE Distribution WHT00 50	620.1	6 274,396.47
14/07/2021	Bank Data Service	02/11/2022	j.catacutan@connectu saccountants.com.au	Bank Statement	FPSL DISTRIBUTIO FPL DI 400207354 50	1,566.1	0 275,962.57
15/07/2021	Bank Data Service	02/11/2022	j.	Bank Statement	LAZARD DD071 WOOLCOCKS-00 50	8,649.0	284,611.61

# **General Ledger - Audit View**





Transaction Date	Transaction Source	Processed Date	Last Modified By	Transaction Type	Description	Units	Amount \$	Balance \$
			catacutan@connectus accountants.com.au					
15/07/2021	Bank Data Service	02/11/2022	j.catacutan@connectu saccountants.com.au	Bank Statement	Janus Henderson 200069078 DVND 56		1,938.97	286,550.58
15/07/2021	Bank Data Service	02/11/2022	j.catacutan@connectu saccountants.com.au	Bank Statement	SIF ANZ Payments Smallco -Dist 50		4,974.98	291,525.56
15/07/2021	Bank Data Service	02/11/2022	j.catacutan@connectu saccountants.com.au	Bank Statement	FPL DISTRIBUTION FPL DI 400259983 50		21,987.83	313,513.39
16/07/2021	Bank Data Service	02/11/2022	j.catacutan@connectu saccountants.com.au	Bank Statement	JUNE 2021 IMS FEE DT		(7,701.35)	305,812.04
16/07/2021	Bank Data Service	02/11/2022	j.catacutan@connectu saccountants.com.au	Bank Statement	PINNACLE FUND SE Distribution BNT01 50		15,724.48	321,536.52
16/07/2021	Bank Data Service	02/11/2022	j.catacutan@connectu saccountants.com.au	Bank Statement	FIL RESPONSIBLE FIL0004483793 50		6,853.55	328,390.07
21/07/2021	Bank Data Service	02/11/2022	j.catacutan@connectu saccountants.com.au	Bank Statement	MAGELLAN MAGELLAN0002312452 50 [Amount Receivable ref 187355595]		2,615.83	331,005.90
21/07/2021	Bank Data Service	18/05/2023	michelle@pamilyaacco	Bank Statement	MAGELLAN MAGELLAN0002523416 50		5,067.93	336,073.83
30/07/2021	Bank Data Service	02/11/2022	untants.com.au j.catacutan@connectu saccountants.com.au	Bank Statement	PENSION PAYMENTS 46		(13,750.00)	322,323.83
30/07/2021	Bank Data Service	02/11/2022	j.catacutan@connectu saccountants.com.au	Bank Statement	MACQUARIE CMA INTEREST PAID INTR 73		28.98	322,352.81
10/08/2021	Bank Data Service	25/02/2023	michelle@pamilyaac	Bank Statement	FPSL DISTRIBUTIO FPL DI 400207354 50		362.12	322,714.93

# **General Ledger - Audit View**



Balance	Amount \$	Units	Description	Transaction Type	Last Modified By	Processed Date	Transaction Source	Transaction Date
					countants.com.au			
323,437.2	722.35		APNFM LTD CLRACC AREIT02281 Distrib 50	Bank Statement	michelle@pamilyaacco untants.com.au	18/05/2023	Bank Data Service	10/08/2021
323,470.1	32.89		MACQUARIE CMA INTEREST PAID INTR 73	Bank Statement	j.catacutan@connectu saccountants.com.au	02/11/2022	Bank Data Service	31/08/2021
309,720.1	(13,750.00)		PENSION PAYMENTS 46	Bank Statement	j.catacutan@connectu saccountants.com.au	02/11/2022	Bank Data Service	01/09/2021
310,080.5	360.33		FPSL DISTRIBUTIO FPL DI 400207354 50	Bank Statement	michelle@pamilyaacco untants.com.au	25/02/2023	Bank Data Service	08/09/2021
310,802.8	722.35		APNFM LTD CLRACC AREIT02281 Distrib 50	Bank Statement	michelle@pamilyaacco untants.com.au	18/05/2023	Bank Data Service	10/09/2021
310,833.4	30.62		MACQUARIE CMA INTEREST PAID INTR 73	Bank Statement	j.catacutan@connectu saccountants.com.au	02/11/2022	Bank Data Service	30/09/2021
297,083.4	(13,750.00)		PENSION PAYMENTS 46	Bank Statement	j.catacutan@connectu saccountants.com.au	02/11/2022	Bank Data Service	01/10/2021
297,348.5	265.08		PIMCO Funds 300104130 DVND 56	Bank Statement	michelle@pamilyaacco untants.com.au	25/02/2023	Bank Data Service	05/10/2021
297,780.3	431.83		PIMCO Funds 300104130 DVND 56	Bank Statement	michelle@pamilyaacco untants.com.au	25/02/2023	Bank Data Service	05/10/2021
302,174.79	4,394.41		PINNACLE FUND SE Distribution WHT00 50 [System Matched Income Data]	Bank Statement	michelle@pamilyaacco untants.com.au	25/02/2023	Bank Data Service	07/10/2021
302,413.50	238.71		PENDAL PENDAL0002567393 50	Bank Statement	michelle@pamilyaacco untants.com.au	25/02/2023	Bank Data Service	07/10/2021
302,640.09	226.59		Janus Henderson 200069078 DVND 56	Bank Statement	michelle@pamilyaacco untants.com.au	25/02/2023	Bank Data Service	08/10/2021
302,747.8	107.73		FIL RESPONSIBLE FIL0004597629 50 [System Matched Income Data]	Bank Statement	michelle@pamilyaacco untants.com.au	25/02/2023	Bank Data Service	11/10/2021
303,470.1	722.35		APNFM LTD CLRACC AREIT02281 Distrib 50	Bank Statement	michelle@pamilyaacco untants.com.au	18/05/2023	Bank Data Service	11/10/2021
306,268.93	2,798.76		FPL DISTRIBUTION FPL DI 400259983 50	Bank Statement	michelle@pamilyaacco untants.com.au	25/02/2023	Bank Data Service	13/10/2021
306,629.6	360.74		FPSL DISTRIBUTIO FPL DI 400207354 50	Bank Statement	michelle@pamilyaacco untants.com.au	25/02/2023	Bank Data Service	13/10/2021

# **General Ledger - Audit View**



Transaction Date	Transaction Source	Processed Date	Last Modified By	Transaction Type	Description	Units	Amount \$	Balance \$
14/10/2021	Bank Data Service	18/05/2023	michelle@pamilyaacco untants.com.au	Bank Statement	SEPT 2021 IMS FEE DT		(7,783.98)	298,845.69
15/10/2021	Bank Data Service	25/02/2023	michelle@pamilyaacco untants.com.au	Bank Statement	PINNACLE FUND SE Distribution WHT00 50 [System Matched Income Data]		680.17	299,525.86
29/10/2021	Bank Data Service	02/11/2022	j.catacutan@connectu saccountants.com.au	Bank Statement	MACQUARIE CMA INTEREST PAID INTR 73		30.52	299,556.38
01/11/2021	Bank Data Service	02/11/2022	j.catacutan@connectu saccountants.com.au	Bank Statement	PENSION PAYMENTS 46		(13,750.00)	285,806.38
08/11/2021	Bank Data Service	25/02/2023	michelle@pamilyaacco untants.com.au	Bank Statement	FPSL DISTRIBUTIO FPL DI 400207354 50		361.67	286,168.05
10/11/2021	Bank Data Service	18/05/2023	michelle@pamilyaacco untants.com.au	Bank Statement	APNFM LTD CLRACC AREIT02281 Distrib 50		722.35	286,890.40
30/11/2021	Bank Data Service	02/11/2022	j.catacutan@connectu saccountants.com.au	Bank Statement	MACQUARIE CMA INTEREST PAID INTR 73		19.43	286,909.83
01/12/2021	Bank Data Service	02/11/2022	j.catacutan@connectu saccountants.com.au	Bank Statement	PENSION PAYMENTS 46		(13,750.00)	273,159.83
08/12/2021	Bank Data Service	25/02/2023	michelle@pamilyaacco untants.com.au	Bank Statement	FPSL DISTRIBUTIO FPL DI 400207354 50		361.29	273,521.12
10/12/2021	Bank Data Service	18/05/2023	michelle@pamilyaacco untants.com.au	Bank Statement	APNFM LTD CLRACC AREIT02281 Distrib 50		722.35	274,243.47
16/12/2021	Bank Data Service	25/02/2023	michelle@pamilyaacco untants.com.au	Bank Statement	APNFM LTD CLRACC AREIT02281 Redempt 50 (Auto reprocessed due to distribution entered / deleted on 30/06/2022)		40,000.00	314,243.47
17/12/2021	Bank Data Service	25/02/2023	michelle@pamilyaacco untants.com.au	Bank Statement	PLATINUM INVEST PLAT49706PAF CWDL 50		75,714.67	389,958.14
20/12/2021	Bank Data Service	25/02/2023	michelle@pamilyaacco untants.com.au	Bank Statement	MIML 1 94477 14628 50		128,281.73	518,239.87
21/12/2021	Bank Data Service	25/02/2023	michelle@pamilyaacco untants.com.au	Bank Statement	FUNDS TFR TO FRANKLIN INVESTMENTS AUSTRA DD		(80,000.00)	438,239.87
21/12/2021	Bank Data Service	25/02/2023	michelle@pamilyaacco untants.com.au	Bank Statement	FUNDS TFR TO PINNACLE APPLICATION DD		(50,000.00)	388,239.87
31/12/2021	Bank Data Service	18/05/2023	michelle@pamilyaacco untants.com.au	Bank Statement	PENSION PAYMENTS 46		(13,750.00)	374,489.87

# **General Ledger - Audit View**



Balance	Amount \$	Units	Description	Transaction Type	Last Modified By	Processed Date	Transaction Source	Transaction Date
374,504.04	14.17		MACQUARIE CMA INTEREST PAID INTR 73	Bank Statement	j.catacutan@connectu saccountants.com.au	02/11/2022	Bank Data Service	31/12/2021
344,504.04	(30,000.00)		FUNDS TFR TO MAGELLAN ASSET MANAGEMENT L DD	Bank Statement	michelle@pamilyaacco untants.com.au	25/02/2023	Bank Data Service	05/01/2022
344,615.66	111.62		PIMCO Funds 300104130 DVND 56	Bank Statement	michelle@pamilyaacco untants.com.au	25/02/2023	Bank Data Service	06/01/2022
345,212.44	596.78		PENDAL PENDAL0002657413 50	Bank Statement	michelle@pamilyaacco untants.com.au	25/02/2023	Bank Data Service	07/01/2022
348,117.40	2,904.96		INVESTORS MUTUAL Distribution IML00 50	Bank Statement	michelle@pamilyaacco untants.com.au	18/05/2023	Bank Data Service	07/01/2022
348,671.59	554.19		APNFM LTD CLRACC AREIT02281 Distrib 50 [System Matched Income Data]	Bank Statement	michelle@pamilyaacco untants.com.au	25/02/2023	Bank Data Service	10/01/2022
351,386.96	2,715.37		FIL RESPONSIBLE FIL0004778658 50 [System Matched Income Data]	Bank Statement	michelle@pamilyaacco untants.com.au	25/02/2023	Bank Data Service	11/01/2022
351,746.63	359.67		FPSL DISTRIBUTIO FPL DI 400207354 50	Bank Statement	michelle@pamilyaacco untants.com.au	25/02/2023	Bank Data Service	11/01/2022
354,327.15	2,580.52		PINNACLE FUND SE Distribution WHT00 50	Bank Statement	michelle@pamilyaacco untants.com.au	25/02/2023	Bank Data Service	11/01/2022
355,341.48	1,014.33		FPL DISTRIBUTION FPL DI 400259983 50	Bank Statement	michelle@pamilyaacco untants.com.au	25/02/2023	Bank Data Service	13/01/2022
347,431.90	(7,909.58)		DECEMBER 2021 IMS FEE DT	Bank Statement	michelle@pamilyaacco untants.com.au	18/05/2023	Bank Data Service	14/01/2022
348,029.01	597.11		PINNACLE FUND SE Distribution WHT00 50	Bank Statement	michelle@pamilyaacco untants.com.au	25/02/2023	Bank Data Service	17/01/2022
353,096.94	5,067.93		MAGELLAN MAGELLAN0002668384 50 [System Matched Income Data]	Bank Statement	michelle@pamilyaacco untants.com.au	25/02/2023	Bank Data Service	19/01/2022
355,664.50	2,567.56		MAGELLAN MAGELLAN0002648834 50 [System Matched Income Data]	Bank Statement	michelle@pamilyaacco untants.com.au	25/02/2023	Bank Data Service	19/01/2022
255,664.50	(100,000.00)		FPL WHOLESALE AP FPL DD 400354024 13	Bank Statement	michelle@pamilyaacco untants.com.au	25/02/2023	Bank Data Service	20/01/2022
255,677.95	13.45		MACQUARIE CMA INTEREST PAID INTR 73	Bank Statement	michelle@pamilyaacco untants.com.au	25/02/2023	Bank Data Service	31/01/2022
241,927.95	(13,750.00)		PENSION PAYMENTS 46	Bank Statement	michelle@pamilyaacco untants.com.au	18/05/2023	Bank Data Service	01/02/2022
241,601.95	(326.00)		IP PLACEMENT FEE INV 10639 DT	Bank Statement	michelle@pamilyaacco untants.com.au	25/02/2023	Bank Data Service	01/02/2022
241,963.20	361.25		FPSL DISTRIBUTIO FPL DI 400207354 50	Bank Statement	michelle@pamilyaacco untants.com.au	25/02/2023	Bank Data Service	08/02/2022
242,517.39	554.19		APNFM LTD CLRACC AREIT02281 Distrib 50	Bank Statement	michelle@pamilyaac	18/05/2023	Bank Data Service	10/02/2022

# **General Ledger - Audit View**



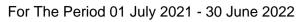
Balance	Amount \$	Units	Description	Transaction Type	Last Modified By	Processed Date	Transaction Source	Transaction Date
					countants.com.au			
242,526.66	9.27		MACQUARIE CMA INTEREST PAID INTR 73	Bank Statement	michelle@pamilyaacco untants.com.au	25/02/2023	Bank Data Service	28/02/2022
228,776.66	(13,750.00)		PENSION PAYMENTS 46	Bank Statement	michelle@pamilyaacco untants.com.au	18/05/2023	Bank Data Service	01/03/2022
504,561.78	275,785.12		MAGELLAN MAGELLAN0002887436 50 (Auto reprocessed due to distribution entered / deleted on 30/06/2022)	Bank Statement	michelle@pamilyaacco untants.com.au	25/02/2023	Bank Data Service	03/03/2022
504,924.55	362.77		FPSL DISTRIBUTIO FPL DI 400207354 50	Bank Statement	michelle@pamilyaacco untants.com.au	25/02/2023	Bank Data Service	08/03/2022
505,478.74	554.19		APNFM LTD CLRACC AREIT02281 Distrib 50	Bank Statement	michelle@pamilyaacco untants.com.au	18/05/2023	Bank Data Service	10/03/2022
505,499.37	20.63		MACQUARIE CMA INTEREST PAID INTR 73	Bank Statement	j.catacutan@connectu saccountants.com.au	02/11/2022	Bank Data Service	31/03/2022
491,749.37	(13,750.00)		PENSION PAYMENTS 46	Bank Statement	michelle@pamilyaacco untants.com.au	18/05/2023	Bank Data Service	01/04/2022
492,334.21	584.84		PENDAL PENDAL0002919493 50	Bank Statement	michelle@pamilyaacco untants.com.au	25/02/2023	Bank Data Service	06/04/2022
496,960.96	4,626.75		PINNACLE FUND SE Distribution WHT00 50 [System Matched Income Data]	Bank Statement	michelle@pamilyaacco untants.com.au	25/02/2023	Bank Data Service	08/04/2022
499,337.08	2,376.12		FIL RESPONSIBLE FIL0004876072 50 [System Matched Income Data]	Bank Statement	michelle@pamilyaacco untants.com.au	25/02/2023	Bank Data Service	08/04/2022
499,891.27	554.19		APNFM LTD CLRACC AREIT02281 Distrib 50	Bank Statement	michelle@pamilyaacco untants.com.au	18/05/2023	Bank Data Service	11/04/2022
501,342.88	1,451.61		FPL DISTRIBUTION FPL DI 400259983 50	Bank Statement	michelle@pamilyaacco untants.com.au	25/02/2023	Bank Data Service	12/04/2022
501,829.18	486.30		FPL DISTRIBUTION FPL DI 400354024 50	Bank Statement	michelle@pamilyaacco untants.com.au	25/02/2023	Bank Data Service	12/04/2022
502,191.30	362.12		FPSL DISTRIBUTIO FPL DI 400207354 50	Bank Statement	michelle@pamilyaacco untants.com.au	25/02/2023	Bank Data Service	12/04/2022
494,666.64	(7,524.66)		30 MARCH 2022 IMS FEE DT	Bank Statement	michelle@pamilyaacco untants.com.au	18/05/2023	Bank Data Service	14/04/2022
495,181.58	514.94		RESCAP RED/DIST REF: 2359319 50	Bank Statement	michelle@pamilyaacco untants.com.au	25/02/2023	Bank Data Service	14/04/2022
481,431.58	(13,750.00)		PENSION PAYMENTS 46	Bank Statement	michelle@pamilyaacco untants.com.au	18/05/2023	Bank Data Service	29/04/2022
481,451.23	19.65		MACQUARIE CMA INTEREST PAID INTR 73	Bank Statement	j.catacutan@connectu saccountants.com.	02/11/2022	Bank Data Service	29/04/2022

# **General Ledger - Audit View**



Balance	Amount \$	Units	Description	Transaction Type	Last Modified By	Processed Date	Transaction Source	Transaction Date
					au			
481,815.63	364.40		FPSL DISTRIBUTIO FPL DI 400207354 50	Bank Statement	michelle@pamilyaacco untants.com.au	25/02/2023	Bank Data Service	09/05/2022
482,369.82	554.19		APNFM LTD CLRACC AREIT02281 Distrib 50	Bank Statement	michelle@pamilyaacco untants.com.au	18/05/2023	Bank Data Service	10/05/2022
485,118.53	2,748.71		ATO ATO008000016319887 50	Bank Statement	michelle@pamilyaacco untants.com.au	25/02/2023	Bank Data Service	18/05/2022
485,139.65	21.12		MACQUARIE CMA INTEREST PAID INTR 73	Bank Statement	j.catacutan@connectu saccountants.com.au	02/11/2022	Bank Data Service	31/05/2022
471,389.65	(13,750.00)		PENSION PAYMENTS 46	Bank Statement	michelle@pamilyaacco untants.com.au	18/05/2023	Bank Data Service	01/06/2022
471,752.08	362.43		FPSL DISTRIBUTIO FPL DI 400207354 50	Bank Statement	michelle@pamilyaacco untants.com.au	25/02/2023	Bank Data Service	08/06/2022
472,306.27	554.19		APNFM LTD CLRACC AREIT02281 Distrib 50	Bank Statement	michelle@pamilyaacco untants.com.au	18/05/2023	Bank Data Service	10/06/2022
472,361.89	55.62		MACQUARIE CMA INTEREST PAID INTR 73	Bank Statement	j.catacutan@connectu saccountants.com.au	02/11/2022	Bank Data Service	30/06/2022
472,361.89	252,912.71							
					<u>men)</u>	- Cash Managen	lanagement -0276 (NAB	NAB - Cash M
25,543.69			Opening Balance				Opening Balance	01/07/2021
27,758.95	2,215.26		S00015290048 ALS LIMITED 255730 [System Matched Income Data]	Bank Statement	j.catacutan@connectu saccountants.com.au	02/11/2022	Bank Data Service	05/07/2021
27,760.07	1.12		Credit Interest	Bank Statement	j.catacutan@connectu saccountants.com.au	02/11/2022	Bank Data Service	30/07/2021
27,761.29	1.22		Credit Interest	Bank Statement	j.catacutan@connectu saccountants.com.au	02/11/2022	Bank Data Service	31/08/2021
27,985.25	223.96		FPA2100807201 QBE DIVIDEND 458106 [System Matched Income Data]	Bank Statement	j.catacutan@connectu saccountants.com.au	02/11/2022	Bank Data Service	24/09/2021

# **General Ledger - Audit View**





Transaction Date	Transaction Source	Processed Date	Last Modified By	Transaction Type	Description	Units	Amount \$	Balance \$
30/09/2021	Bank Data Service	02/11/2022	j.catacutan@connectu saccountants.com.au	Bank Statement	Credit Interest		1.14	27,986.39
15/10/2021	Bank Data Service	18/05/2023	michelle@pamilyaacco untants.com.au	Bank Statement	2007 MACGROVEPROJERURAL FUNDS MANA 463135		132.22	28,118.61
29/10/2021	Bank Data Service	02/11/2022	j.catacutan@connectu saccountants.com.au	Bank Statement	Credit Interest		1.11	28,119.72
15/11/2021	Bank Data Service	02/11/2022	j.catacutan@connectu saccountants.com.au	Bank Statement	S00015290048 HARVEY NORMAN 142644 [System Matched Income Data]		1,590.00	29,709.72
80/11/2021	Bank Data Service	02/11/2022	j.catacutan@connectu saccountants.com.au	Bank Statement	Credit Interest		1.26	29,710.98
31/12/2021	Bank Data Service	25/02/2023	michelle@pamilyaacco untants.com.au	Bank Statement	Credit Interest		1.26	29,712.24
31/01/2022	Bank Data Service	25/02/2023	michelle@pamilyaacco untants.com.au	Bank Statement	Credit Interest		1.26	29,713.50
28/02/2022	Bank Data Service	25/02/2023	michelle@pamilyaacco	Bank Statement	Credit Interest		1.14	29,714.64
31/03/2022	Bank Data Service	25/02/2023	untants.com.au michelle@pamilyaacco	Bank Statement	Credit Interest		1.26	29,715.90
12/04/2022	Bank Data Service	02/11/2022	untants.com.au j.catacutan@connectu saccountants.com.au	Bank Statement	21FPA00807009 QBE DIVIDEND 458106 [System Matched Income Data]		386.84	30,102.74
29/04/2022	Bank Data Service	25/02/2023	michelle@pamilyaacco untants.com.au	Bank Statement	Credit Interest		1.19	30,103.93
02/05/2022	Bank Data Service	02/11/2022	j.catacutan@connectu saccountants.com.au	Bank Statement	S00015290048 HARVEY NORMAN 142644 [System Matched Income Data]		2,120.00	32,223.93
09/05/2022	Bank Data Service	25/02/2023	michelle@pamilyaacco untants.com.au	Bank Statement	INTERNET TRANSFER INTERNET TRANSFER INV 3019		(5,962.00)	26,261.93
18/05/2022	Bank Data Service	25/02/2023	michelle@pamilyaacco untants.com.au	Bank Statement	ATO44459550661I001ATO 012721		2,860.00	29,121.93
31/05/2022	Bank Data Service	25/02/2023	michelle@pamilyaacco untants.com.au	Bank Statement	Credit Interest		1.27	29,123.20

# **General Ledger - Audit View**



Transaction Date	Transaction Source	Processed Date	Last Modified By	Transaction Type	Description	Units	Amount \$	Balance \$
27/06/2022	Bank Data Service	18/05/2023	michelle@pamilyaacco untants.com.au	Bank Statement	INTERNET BILL PAYMNT INTERNET BPAY TAX OFFICE PAYMENTS 551004855321373311		(3,750.00)	25,373.20
30/06/2022	Bank Data Service	25/02/2023	michelle@pamilyaacco untants.com.au	Bank Statement	Credit Interest		1.18	25,374.38
NAR Cash M	1anager -0241 (NAB - Ca	och Managor )					(169.31)	25,374.38
	,	isir Mariager -)			Onening Relence			660 035 53
01/07/2021 16/07/2021	Opening Balance Bank Data Service	25/02/2023	michelle@pamilyaacco untants.com.au	Bank Statement	Opening Balance QUICKSPR3006944415QUICKSUPER 361578		897.75	660,925.53 661,823.28
16/07/2021	Bank Data Service	25/02/2023	michelle@pamilyaacco untants.com.au	Bank Statement	QUICKSPR3006944413QUICKSUPER 361578		641.25	662,464.53
16/07/2021	Bank Data Service	25/02/2023	michelle@pamilyaacco untants.com.au	Bank Statement	QUICKSPR3006944414QUICKSUPER 361578		513.00	662,977.53
16/07/2021	Bank Data Service	25/02/2023	michelle@pamilyaacco untants.com.au	Bank Statement	QUICKSPR3006944416QUICKSUPER 361578		513.00	663,490.53
30/07/2021	Bank Data Service	02/11/2022	j.catacutan@connectu saccountants.com.au	Bank Statement	Credit Interest		54.42	663,544.95
17/08/2021	Bank Data Service	25/02/2023	michelle@pamilyaacco untants.com.au	Bank Statement	QUICKSPR3027133563QUICKSUPER 361578		675.00	664,219.95
17/08/2021	Bank Data Service	25/02/2023	michelle@pamilyaacco untants.com.au	Bank Statement	QUICKSPR3027133560QUICKSUPER 361578		504.00	664,723.95
17/08/2021	Bank Data Service	25/02/2023	michelle@pamilyaacco untants.com.au	Bank Statement	QUICKSPR3027133558QUICKSUPER 361578		270.00	664,993.95
31/08/2021	Bank Data Service	02/11/2022	j.catacutan@connectu saccountants.com.au	Bank Statement	Credit Interest		58.22	665,052.17
16/09/2021	Bank Data Service	25/02/2023	michelle@pamilyaacco untants.com.au	Bank Statement	QUICKSPR3046765373QUICKSUPER 361578		1,282.50	666,334.67
16/09/2021	Bank Data Service	25/02/2023	michelle@pamilyaacco untants.com.au	Bank Statement	QUICKSPR3046765372QUICKSUPER 361578		607.50	666,942.17
30/09/2021	Bank Data Service	02/11/2022	j.catacutan@connectu saccountants.com.au	Bank Statement	Credit Interest		54.73	666,996.90
18/10/2021	Bank Data Service	25/02/2023	michelle@pamilyaacco untants.com.au	Bank Statement	QUICKSPR3066678864QUICKSUPER 361578		2,430.00	669,426.90
29/10/2021	Bank Data Service	02/11/2022	j.	Bank Statement	Credit Interest		53.06	669,479.96

# **General Ledger - Audit View**



Transaction Date	Transaction Source	Processed Date	Last Modified By Tr	ransaction Type	Description	Units	Amount \$	Balance
			catacutan@connectus accountants.com.au					
16/11/2021	Bank Data Service	25/02/2023	michelle@pamilyaacco Bauntants.com.au	ank Statement	QUICKSPR3086179243QUICKSUPER 361578		1,350.00	670,829.96
16/11/2021	Bank Data Service	25/02/2023	michelle@pamilyaacco Bauntants.com.au	ank Statement	QUICKSPR3086179242QUICKSUPER 361578		540.00	671,369.96
30/11/2021	Bank Data Service	02/11/2022	j.catacutan@connectu Ba saccountants.com.au	ank Statement	Credit Interest		58.76	671,428.72
16/12/2021	Bank Data Service	25/02/2023	michelle@pamilyaacco Ba untants.com.au	ank Statement	QUICKSPR3106778734QUICKSUPER 361578		540.00	671,968.72
16/12/2021	Bank Data Service	25/02/2023	michelle@pamilyaacco Ba untants.com.au	ank Statement	QUICKSPR3106778733QUICKSUPER 361578		472.50	672,441.22
16/12/2021	Bank Data Service	25/02/2023	michelle@pamilyaacco Bauntants.com.au	ank Statement	QUICKSPR3106778736QUICKSUPER 361578		472.50	672,913.72
31/12/2021	Bank Data Service	25/02/2023	michelle@pamilyaacco Bauntants.com.au	ank Statement	Credit Interest		57.08	672,970.80
18/01/2022	Bank Data Service	25/02/2023	michelle@pamilyaacco Bauntants.com.au	ank Statement	QUICKSPR3126233916QUICKSUPER 361578		202.50	673,173.30
18/01/2022	Bank Data Service	25/02/2023	michelle@pamilyaacco Bauntants.com.au	ank Statement	QUICKSPR3126233917QUICKSUPER 361578		171.00	673,344.30
31/01/2022	Bank Data Service	25/02/2023	michelle@pamilyaacco Bauntants.com.au	ank Statement	Credit Interest		57.17	673,401.47
28/02/2022	Bank Data Service	25/02/2023	michelle@pamilyaacco Ba untants.com.au	ank Statement	Credit Interest		51.65	673,453.12
31/03/2022	Bank Data Service	25/02/2023	michelle@pamilyaacco Ba untants.com.au	ank Statement	Credit Interest		57.19	673,510.31
08/04/2022	Bank Data Service	25/02/2023	michelle@pamilyaacco Ba untants.com.au		QUICKSPR3182088927QUICKSUPER 361578		1,718.18	675,228.49
22/04/2022	Bank Data Service	25/02/2023	michelle@pamilyaacco Ba untants.com.au	ank Statement	QUICKSPR3191040440QUICKSUPER 361578		1,718.18	676,946.67
29/04/2022	Bank Data Service	25/02/2023	michelle@pamilyaacco Ba untants.com.au	ank Statement	Credit Interest		53.64	677,000.31
30/05/2022	Bank Data Service	02/11/2022	j.catacutan@connectu Ba saccountants.com.au	ank Statement	QUICKSPR3217192068QUICKSUPER 361578		3,436.37	680,436.68
31/05/2022	Bank Data Service	25/02/2023	michelle@pamilyaacco Ba untants.com.au	ank Statement	Credit Interest		59.36	680,496.04

# **General Ledger - Audit View**



Balance \$	Amount \$	Units	Description	Transaction Type	Last Modified By	Processed Date		Transaction Date
682,336.96	1,840.92		QUICKSPR3236295766QUICKSUPER 361578	Bank Statement	j.catacutan@connectu saccountants.com.au	02/11/2022	Bank Data Service	24/06/2022
684,055.15	1,718.19		QUICKSPR3237756035QUICKSUPER 361578	Bank Statement	j.catacutan@connectu saccountants.com.au	02/11/2022	Bank Data Service	27/06/2022
684,111.12	55.97		Credit Interest	Bank Statement	michelle@pamilyaacco	25/02/2023	Bank Data Service	30/06/2022
684,111.12	23,185.59				untants.com.au			
							eceivable (61800)	Distributions Re
							und (APN0008AU)	APN AREIT F
722.35			Opening Balance				Opening Balance	01/07/2021
0.00	(722.35)		APNFM LTD CLRACC AREIT02281 Distrib 50	Bank Statement	j.catacutan@connectu saccountants.com.au	02/11/2022	Bank Data Service	12/07/2021
554.19	554.19		APN0008AU Year End Accrual	General Journal	michelle@pamilyaacco untants.com.au	25/02/2023	michelle@pamilyaacco untants.com.au	30/06/2022
554.19	(168.16)							
							tment (ASC0001AU)	Smallco Invest
4,974.98			Opening Balance				Opening Balance	01/07/2021
0.00	(4,974.98)		SIF ANZ Payments Smallco -Dist 50	Bank Statement	j.catacutan@connectu saccountants.com.au	02/11/2022	Bank Data Service	15/07/2021
2,387.77	2,387.77		ASC0001AU Year End Accrual	General Journal	michelle@pamilyaacco	25/02/2023	michelle@pamilyaacco	30/06/2022
2,387.77	(2,587.21)				untants.com.au		untants.com.au	
					<u>J)</u>	d (BNT0101AU	II Growth Companies Fund	Hyperion Sma
15,724.48			Opening Balance				Opening Balance	01/07/2021
0.00	(15,724.48)		PINNACLE FUND SE Distribution BNT01 50	Bank Statement	j.catacutan@connectu saccountants.com.au	02/11/2022	Bank Data Service	16/07/2021

# **General Ledger - Audit View**



Balance \$	Amount \$	Units	Description	Transaction Type	Last Modified By	Processed Date	Transaction Source	Transaction Date
12,962.30	12,962.30		BNT0101AU Year End Accrual	General Journal	michelle@pamilyaacco untants.com.au	25/02/2023	michelle@pamilyaacco untants.com.au	30/06/2022
12,962.30	(2,762.18)				ditanto.com.ad		aritarito.com.aa	
						3TA0061AU)	sale Property Securities (E	Pendal Wholes
11,186.16			Opening Balance				Opening Balance	01/07/2021
0.00	(11,186.16)		PENDAL PENDAL0002316154 50	Bank Statement	j.catacutan@connectu saccountants.com.au	02/11/2022	Bank Data Service	12/07/2021
7,595.87	7,595.87		BTA0061AU Year End Accrual	General Journal	michelle@pamilyaacco untants.com.au	25/02/2023	michelle@pamilyaacco untants.com.au	30/06/2022
7,595.87	(3,590.29)							
						<u>0038AU)</u>	Global Income Fund (CSA	Bentham Ws C
1,566.10			Opening Balance				Opening Balance	01/07/2021
0.00	(1,566.10)		FPSL DISTRIBUTIO FPL DI 400207354 50	Bank Statement	j.catacutan@connectu saccountants.com.au	02/11/2022	Bank Data Service	14/07/2021
546.14	546.14		CSA0038AU Year End Accrual	General Journal	michelle@pamilyaacco untants.com.au	25/02/2023	michelle@pamilyaacco untants.com.au	30/06/2022
546.14	(1,019.96)							
						<u>L0015AU)</u>	ond Fund - Wholesale (ET	Pimco Aust Bo
49.35			Opening Balance				Opening Balance	01/07/2021
0.00	(49.35)		PIMCO Funds 300104130 DVND 56	Bank Statement	j.catacutan@connectu saccountants.com.au	02/11/2022	Bank Data Service	07/07/2021
321.91	321.91		ETL0015AU Year End Accrual	General Journal	michelle@pamilyaacco untants.com.au	25/02/2023	michelle@pamilyaacco untants.com.au	30/06/2022
321.91	272.56							
						TL0018AU)	Bond Fund - Wholesale (E	Pimco Global I
289.06			Opening Balance				Opening Balance	01/07/2021
0.00	(289.06)		PIMCO Funds 300104130 DVND 56	Bank Statement	j.catacutan@connectu saccountants.com.au	02/11/2022	Bank Data Service	07/07/2021

# **General Ledger - Audit View**



Units Amount \$	Description	Transaction Type	Last Modified By	Processed Date	Transaction Source	Transaction Date
601.17	ETL0018AU Year End Accrual	General Journal	michelle@pamilyaacco untants.com.au	25/02/2023	michelle@pamilyaacco untants.com.au	30/06/2022
312.11						
				<u>1)</u>	quities Fund (FID0008AU	Fidelity Aust E
	Opening Balance				Opening Balance	01/07/2021
(6,853.55)	FIL RESPONSIBLE FIL0004483793 50	Bank Statement	j.catacutan@connectu saccountants.com.au	02/11/2022	Bank Data Service	16/07/2021
16,581.44	FID0008AU1 Year End Accrual	General Journal	michelle@pamilyaacco untants.com.au	25/02/2023	michelle@pamilyaacco untants.com.au	30/06/2022
9,727.89						
			07 (FPI0334AU)	mia Project 200	nited - Macgrove Macadar	Maccacorp Lin
	Opening Balance				Opening Balance	01/07/2021
(132.22)	2007 MACGROVEPROJERURAL FUNDS MANA 463135	Bank Statement	michelle@pamilyaacco untants.com.au	18/05/2023	Bank Data Service	15/10/2021
(132.22)				0009AU)	l Growth Fund-Cl W (FRT	Franklin Globa
412.16	FRT0009AU Year End Accrual	General Journal	michelle@pamilyaacco	25/02/2023	michelle@pamilyaacco	30/06/2022
412.16			untants.com.au		untants.com.au	
			<u>85AU)</u>	Fund (HOW003	nolesale High Conviction F	Greencape Wh
	Opening Balance				Opening Balance	01/07/2021
(21,987.83)	FPL DISTRIBUTION FPL DI 400259983 50	Bank Statement	j.catacutan@connectu saccountants.com.au	02/11/2022	Bank Data Service	15/07/2021
26,248.40	HOW0035AU Year End Accrual	General Journal	michelle@pamilyaacco untants.com.au	25/02/2023	michelle@pamilyaacco untants.com.au	30/06/2022
4,260.57			unants.com.au		umants.com.au	
				<u>U32)</u>	itcome Fund (HOW0098A	Ardea Real Ou
6,096.24	HOW0098AU32 Year End Accrual	General Journal	michelle@pamilyaacco	25/02/2023	michelle@pamilyaacco	30/06/2022
6,096.24			untants.com.au		untants.com.au	

# **General Ledger - Audit View**



Transaction Date	Transaction Source	Processed Date	Last Modified By	Transaction Type	Description	Units	Amount \$	Balance
Investors Muti	ual Australian Share Fund	(IML0002AU1)						
01/07/2021	Opening Balance				Opening Balance			6,229.23
12/07/2021	Bank Data Service	02/11/2022	j.catacutan@connectu saccountants.com.au	Bank Statement	INVESTORS MUTUAL Distribution IML00 50	((	6,229.22)	0.01
30/06/2022	michelle@pamilyaacco untants.com.au	18/05/2023	michelle@pamilyaacco untants.com.au	General Journal	IML0002AU1 Year End Accrual	1	2,362.42	12,362.43
							6,133.20	12,362.43
Janus Hender	son Aus Fix Int Instit (IOF	<u>0113AU)</u>						
01/07/2021	Opening Balance				Opening Balance			1,938.97
15/07/2021	Bank Data Service	02/11/2022	j.catacutan@connectu saccountants.com.au	Bank Statement	Janus Henderson 200069078 DVND 56	(1	1,938.97)	0.00
						(	1,938.97)	0.00
	Small Cap Fund (LAZ000	<u>)2AU)</u>						
01/07/2021	Opening Balance				Opening Balance			8,649.04
15/07/2021	Bank Data Service	02/11/2022	j.catacutan@connectu saccountants.com.au	Bank Statement	LAZARD DD071 WOOLCOCKS-00 50	(1	8,649.04)	0.00
30/06/2022	michelle@pamilyaacco	25/02/2023	michelle@pamilyaacco	General Journal	LAZ0002AU Year End Accrual		7,891.12	7,891.12
	untants.com.au		untants.com.au				(757.92)	7,891.12
IFP Global Fra	anchise (MAQ0404AU)							
01/07/2021	Opening Balance				Opening Balance			15,329.81
09/07/2021	Bank Data Service	02/11/2022	j.catacutan@connectu saccountants.com.au	Bank Statement	MIML 1 86407 14378 50	(1	5,329.81)	0.00
30/06/2022	michelle@pamilyaacco untants.com.au	25/02/2023	michelle@pamilyaacco untants.com.au	General Journal	MAQ0404AU Year End Accrual	3	32,957.69	32,957.69
	amamo.com.aa		ditanto.com.ad			1	7,627.88	32,957.69
Walter Scott G	Global Equity Fund (MAQC	<u>410AU)</u>						

# **General Ledger - Audit View**



	Amount \$	Units	Description	Transaction Type	Last Modified By	Processed Date	Transaction Source	Transaction Date
897.7			Opening Balance				Opening Balance	01/07/2021
0.0	(897.78)		MIML 1 94477 14383 50	Bank Statement	j.catacutan@connectu saccountants.com.au	02/11/2022	Bank Data Service	09/07/2021
3) 0.0	(897.78)							
							oal Fund (MGE0001AU)	Magellan Glob
5,067.9			Opening Balance				Opening Balance	01/07/2021
0.0	(5,067.93)		MAGELLAN MAGELLAN0002523416 50	Bank Statement	michelle@pamilyaacco untants.com.au	18/05/2023	Bank Data Service	21/07/2021
0.0	(5,067.93)							
						<u>J)</u>	structure Fd (MGE0002AL	Magellan Infra
2,615.8			Opening Balance				Opening Balance	01/07/2021
0.0	(2,615.83)		MAGELLAN MAGELLAN0002312452 50 [Amount Receivable ref 187355595]	Bank Statement	j.catacutan@connectu saccountants.com.au	02/11/2022	Bank Data Service	21/07/2021
5 2,509.6	2,509.65		MGE0002AU Year End Accrual	General Journal	michelle@pamilyaacco	25/02/2023	michelle@pamilyaacco	30/06/2022
2,509.6	(106.18)				untants.com.au		untants.com.au	
							an Fund (PLA0003AU)	Platinum - Jap
1,902.5			Opening Balance				Opening Balance	01/07/2021
) 0.0	(1,902.51)		PLATINUM INVEST PJF 49706CPAMdis21 50	Bank Statement	j.catacutan@connectu saccountants.com.au	02/11/2022	Bank Data Service	14/07/2021
1 9,887.7	9,887.71		PLA0003AU Year End Accrual	General Journal	michelle@pamilyaacco	25/02/2023	michelle@pamilyaacco	30/06/2022
0 9,887.7	7,985.20				untants.com.au		untants.com.au	
	·						a Fund (PLA0004AU)	Platinum - Asia
15,965.8			Opening Balance				Opening Balance	01/07/2021
0.0	(15,965.84)		PLATINUM INVEST PAF 49706CPAMdis21 50	Bank Statement	j.catacutan@connectu saccountants.com.au	02/11/2022	, •	14/07/2021

# **General Ledger - Audit View**



Transaction Date	Transaction Source	Processed Date	Last Modified By	Transaction Type	Description	Units	Amount \$	Balance \$
							(15,965.84)	0.00
Pendal Micro	Cap Opportunities Fund (F	RFA0061AU5)						
01/07/2021	Opening Balance				Opening Balance			15,298.11
06/07/2021	Bank Data Service	02/11/2022	j.catacutan@connectu saccountants.com.au	Bank Statement	PENDAL PENDAL0002314781 50		(15,298.11)	0.00
30/06/2022	michelle@pamilyaacco untants.com.au	25/02/2023	michelle@pamilyaacco untants.com.au	General Journal	RFA0061AU5 Year End Accrual		5,866.58	5,866.58
	a.na.ne.comaa		u.na.no.oo.maa				(9,431.53)	5,866.58
Resolution Ca	p Glbl Prop Sec Fund (W	HT0015AU14)						
01/07/2021	Opening Balance				Opening Balance			620.16
14/07/2021	Bank Data Service	02/11/2022	j.catacutan@connectu saccountants.com.au	Bank Statement	PINNACLE FUND SE Distribution WHT00 50		(620.16)	0.00
30/06/2022	michelle@pamilyaacco untants.com.au	25/02/2023	michelle@pamilyaacco untants.com.au	General Journal	WHT0015AU14 Year End Accrual		4,255.46	4,255.46
							3,635.30	4,255.46
Plato Australia	an Shares Income Fund (\	<u> </u>						
01/07/2021	Opening Balance				Opening Balance			206.95
09/07/2021	Bank Data Service	02/11/2022	j.catacutan@connectu saccountants.com.au	Bank Statement	PINNACLE FUND SE Distribution WHT00 50		(206.94)	0.01
30/06/2022	michelle@pamilyaacco untants.com.au	25/02/2023	michelle@pamilyaacco untants.com.au	General Journal	WHT0039AU Year End Accrual		4,357.71	4,357.72
	untants.com.au		untants.com.au				4,150.77	4,357.72
einvestment R	esidual Account (62550	).						
ALS Limited (A	ALQ.AX)							
17/12/2021	michelle@pamilyaacco	18/05/2023		General Journal	dividend reinvested with ALS		1.65	1.65
	untants.com.au						1.65	1.65
Suncorp Grou	p Limited (SUN.AX)							

# **General Ledger - Audit View**



n T	ransaction Source	Processed Date	Last Modified By	Transaction Type	Description	Units	Amount \$	Balance \$
С	pening Balance				Opening Balance			8.88
	nichelle@pamilyaacco ntants.com.au	25/02/2023		General Journal	Suncorp dividend		0.32	9.20
	nichelle@pamilyaacco ntants.com.au	25/02/2023		General Journal	Suncorp Dividend		(4.58)	4.62
							(4.26)	4.62
estme	ents (Australian) (7470	<u>(0)</u>						
T Fund	<u>d (APN0008AU)</u>							
С	pening Balance				Opening Balance	103,860.71		159,446.96
В	ank Data Service	25/02/2023	michelle@pamilyaacco untants.com.au	Bank Statement	APNFM LTD CLRACC AREIT02281 Redempt 50 (Auto reprocessed due to distribution entered / deleted on 30/06/2022)	(24,177.95)	(39,395.70)	120,051.26
S	YSTEM	25/02/2023		System Journal	Unrealised Gain writeback as at 16/12/2021		288.66	120,339.92
,	catacutan@connectus ccountants.com.au	02/11/2022	j.catacutan@connectu saccountants.com.au	System Journal	Revaluation - 28/04/2022 @ \$1.584800 (Exit) - 103,860.710000 Units on hand		5,151.49	125,491.41
,	catacutan@connectus ccountants.com.au	02/11/2022	j.catacutan@connectu saccountants.com.au	System Journal	Revaluation - 27/05/2022 @ \$1.435300 (Exit) - 103,860.710000 Units on hand		(15,527.17)	109,964.24
-	catacutan@connectus ccountants.com.au	02/11/2022	j.catacutan@connectu saccountants.com.au	System Journal	Revaluation - 28/06/2022 @ \$1.360800 (Exit) - 103,860.710000 Units on hand		(7,737.63)	102,226.61
2 N	lichelle Gargar	18/05/2023		System Journal	Revaluation - 30/06/2022 @ \$1.290300 (Custom) - 79.682.760000 Units on hand		588.06	102,814.67
					, 0,00 <u>-</u> 00000 00 0	79,682.76	(56,632.29)	102,814.67
vestme	ent (ASC0001AU)							
С	pening Balance				Opening Balance	21,587.55		120,931.30
,	catacutan@connectus ccountants.com.au	02/11/2022	j.catacutan@connectu saccountants.com.au	System Journal	Revaluation - 28/04/2022 @ \$4.869600 (Exit) - 21,587.550000 Units on hand		(15,808.57)	105,122.73
,	catacutan@connectus ccountants.com.	02/11/2022	j.catacutan@connectu saccountants.com.	System Journal	Revaluation - 27/05/2022 @ \$4.589600 (Exit) - 21,587.550000 Units on hand		(6,044.51)	99,078.22

# **General Ledger - Audit View**



Transaction Date	Transaction Source	Processed Date	Last Modified By	Transaction Type	Description	Units	Amount \$	Balance \$
	au		au					
30/06/2022	j.catacutan@connectus accountants.com.au	02/11/2022	j.catacutan@connectu saccountants.com.au	System Journal	Revaluation - 27/06/2022 @ \$4.466300 (Exit) - 21,587.550000 Units on hand		(2,661.75)	96,416.47
30/06/2022	Michelle Gargar	18/05/2023		System Journal	Revaluation - 30/06/2022 @ \$4.192200 (Custom) - 21,587.550000 Units on hand		(5,917.14)	90,499.33
					,	21,587.55	(30,431.97)	90,499.33
Hyperion Sma	all Growth Companies Fur	nd (BNT0101AL	<u>J)</u>					
01/07/2021	Opening Balance				Opening Balance	36,235.39		196,711.04
30/04/2022	j.catacutan@connectus accountants.com.au	02/11/2022	j.catacutan@connectu saccountants.com.au	System Journal	Revaluation - 28/04/2022 @ \$4.278300 (Exit) - 36,235.385100 Units on hand		(41,685.19)	155,025.85
31/05/2022	j.catacutan@connectus accountants.com.au	02/11/2022	j.catacutan@connectu saccountants.com.au	System Journal	Revaluation - 27/05/2022 @ \$3.944000 (Exit) - 36,235.385100 Units on hand		(12,113.49)	142,912.36
30/06/2022	j.catacutan@connectus accountants.com.au	02/11/2022	j.catacutan@connectu saccountants.com.au	System Journal	Revaluation - 28/06/2022 @ \$3.868900 (Exit) - 36,235.385100 Units on hand		(2,721.28)	140,191.08
30/06/2022	Michelle Gargar	18/05/2023		System Journal	Revaluation - 30/06/2022 @ \$3.349700 (Custom) - 36.235.385100 Units on hand		(18,813.41)	121,377.67
					30,233.303100 Office Office	36,235.39	(75,333.37)	121,377.67
Pendal Whole	esale Property Securities (	BTA0061AU)						
01/07/2021	Opening Balance				Opening Balance	119,356.31		90,854.02
30/04/2022	j.catacutan@connectus accountants.com.au	02/11/2022	j.catacutan@connectu saccountants.com.au	System Journal	Revaluation - 28/04/2022 @ \$0.692800 (Exit) - 119,356.310000 Units on hand		(8,163.97)	82,690.05
31/05/2022	j.catacutan@connectus accountants.com.au	02/11/2022	j.catacutan@connectu saccountants.com.au	System Journal	Revaluation - 27/05/2022 @ \$0.630700 (Exit) - 119,356.310000 Units on hand		(7,412.03)	75,278.02
30/06/2022	j.catacutan@connectus accountants.com.au	02/11/2022	j.catacutan@connectu saccountants.com.au	System Journal	Revaluation - 28/06/2022 @ \$0.601400 (Exit) - 119,356.310000 Units on hand		(3,497.14)	71,780.88

# **General Ledger - Audit View**



Transaction Date	Transaction Source	Processed Date	Last Modified By	Transaction Type	Description	Units	Amount \$	Balance \$
30/06/2022	Michelle Gargar	18/05/2023		System Journal	Revaluation - 30/06/2022 @ \$0.506800 (Custom) - 119,356.310000 Units on hand		(11,291.10)	60,489.78
						119,356.31	(30,364.24)	60,489.78
City Pacific - F	First Mortgage (CPL0001	AU)						
01/07/2021	Opening Balance				Opening Balance	22,365.32		192.34
30/06/2022	Michelle Gargar	18/05/2023		System Journal	Revaluation - 30/06/2022 @ \$0.007300 (Custom) - 22,365.320000 Units on hand		(29.07)	163.27
						22,365.32	(29.07)	163.27
Bentham Ws	Global Income Fund (CS)	A0038AU)						
01/07/2021	Opening Balance				Opening Balance	137,977.33		144,848.60
30/04/2022	j.catacutan@connectus accountants.com.au	s 02/11/2022	j.catacutan@connectu saccountants.com.au	System Journal	Revaluation - 27/04/2022 @ \$1.052100 (Exit) - 137,977.329200 Units on hand		317.35	145,165.95
31/05/2022	j.catacutan@connectus accountants.com.au	s 02/11/2022	j.catacutan@connectu saccountants.com.au	System Journal	Revaluation - 26/05/2022 @ \$1.038400 (Exit) - 137,977.329200 Units on hand		(1,890.29)	143,275.66
30/06/2022	j.catacutan@connectus accountants.com.au	s 02/11/2022	j.catacutan@connectu saccountants.com.au	System Journal	Revaluation - 27/06/2022 @ \$1.011000 (Exit) - 137,977.329200 Units on hand		(3,780.58)	139,495.08
30/06/2022	Michelle Gargar	18/05/2023		System Journal	Revaluation - 30/06/2022 @ \$1.005600 (Custom) -		(745.08)	138,750.00
					137,977.329200 Units on hand	137,977.33	(6,098.60)	138,750.00
Pimco Aust B	ond Fund - Wholesale (E	TL0015AU)						
01/07/2021	Opening Balance				Opening Balance	98,580.66		98,028.61
30/04/2022	j.catacutan@connectus accountants.com.au	s 02/11/2022	j.catacutan@connectu saccountants.com.au	System Journal	Revaluation - 28/04/2022 @ \$0.904000 (Exit) - 98,580.657200 Units on hand		(8,911.70)	89,116.91
31/05/2022	j.catacutan@connectus accountants.com.au	s 02/11/2022	j.catacutan@connectu saccountants.com.au	System Journal	Revaluation - 27/05/2022 @ \$0.897700 (Exit) - 98,580.657200 Units on hand		(621.05)	88,495.86
30/06/2022	j.catacutan@connect	02/11/2022	j.catacutan@connect	System Journal	Revaluation - 28/06/2022 @ \$0.873600 (Exit) - 98,580.657200 Units on hand		(2,375.80)	86,120.06

# **General Ledger - Audit View**



Transaction Date	Transaction Source	Processed Date	Last Modified By	Transaction Type	Description	Units	Amount \$	Balance \$
	usaccountants.com.au		usaccountants.com.au					
30/06/2022	Michelle Gargar	18/05/2023		System Journal	Revaluation - 30/06/2022 @ \$0.876600 (Custom) - 98,580.657200 Units on hand		295.74	86,415.80
					,	98,580.66	(11,612.81)	86,415.80
Pimco Global	Bond Fund - Wholesale	(ETL0018AU)						
01/07/2021	Opening Balance				Opening Balance	224,623.08		224,263.68
30/04/2022	j.catacutan@connectus accountants.com.au	3 02/11/2022	j.catacutan@connectu saccountants.com.au	System Journal	Revaluation - 28/04/2022 @ \$0.920100 (Exit) - 224,623.080000 Units on hand		(17,587.98)	206,675.70
31/05/2022	j.catacutan@connectus accountants.com.au	s 02/11/2022	j.catacutan@connectu saccountants.com.au	System Journal	Revaluation - 27/05/2022 @ \$0.918200 (Exit) - 224,623.080000 Units on hand		(426.79)	206,248.91
30/06/2022	j.catacutan@connectus accountants.com.au	s 02/11/2022	j.catacutan@connectu saccountants.com.au	System Journal	Revaluation - 28/06/2022 @ \$0.886700 (Exit) - 224,623.080000 Units on hand		(7,075.62)	199,173.29
30/06/2022	Michelle Gargar	18/05/2023		System Journal	Revaluation - 30/06/2022 @ \$0.892100 (Custom) - 224,623.080000 Units on hand		1,212.96	200,386.25
						224,623.08	(23,877.43)	200,386.25
Fidelity Aust E	Equities Fund (FID0008A)	<u>U1)</u>						
01/07/2021	Opening Balance				Opening Balance	4,933.24		192,551.76
30/04/2022	j.catacutan@connectus accountants.com.au	3 02/11/2022	j.catacutan@connectu saccountants.com.au	System Journal	Revaluation - 28/04/2022 @ \$40.167500 (Exit) - 4,933.240000 Units on hand		5,604.16	198,155.92
31/05/2022	j.catacutan@connectus accountants.com.au	s 02/11/2022	j.catacutan@connectu saccountants.com.au	System Journal	Revaluation - 27/05/2022 @ \$39.365000 (Exit) - 4,933.240000 Units on hand		(3,958.93)	194,196.99
30/06/2022	j.catacutan@connectus accountants.com.au	s 02/11/2022	j.catacutan@connectu saccountants.com.au	System Journal	Revaluation - 28/06/2022 @ \$36.482600 (Exit) - 4,933.240000 Units on hand		(14,219.57)	179,977.42
30/06/2022	Michelle Gargar	18/05/2023		System Journal	Revaluation - 30/06/2022 @ \$32.190900 (Custom) - 4,933.240000 Units on hand		(21,171.98)	158,805.44
					,	4,933.24	(33,746.32)	158,805.44

# **General Ledger - Audit View**



Transaction Date	Transaction Source	Processed Date	Last Modified By	Transaction Type	Description	Units	Amount \$	Balance \$
Franklin Globa	al Growth Fund-Cl W (FR	T0009AU)						
01/07/2021	Opening Balance				Opening Balance	69,526.52		168,358.47
21/12/2021	Bank Data Service	25/02/2023	michelle@pamilyaacco untants.com.au	Bank Statement	FUNDS TFR TO FRANKLIN INVESTMENTS AUSTRA DD	30,227.46	80,000.00	248,358.47
30/04/2022	j.catacutan@connectus accountants.com.au	02/11/2022	j.catacutan@connectu saccountants.com.au	System Journal	Revaluation - 28/04/2022 @ \$2.184500 (Exit) - 69,526.520000 Units on hand		(16,477.79)	231,880.68
31/05/2022	j.catacutan@connectus accountants.com.au	02/11/2022	j.catacutan@connectu saccountants.com.au	System Journal	Revaluation - 27/05/2022 @ \$2.037400 (Exit) - 69,526.520000 Units on hand		(10,227.35)	221,653.33
30/06/2022	j.catacutan@connectus accountants.com.au	02/11/2022	j.catacutan@connectu saccountants.com.au	System Journal	Revaluation - 28/06/2022 @ \$1.982300 (Exit) - 69,526.520000 Units on hand		(3,830.91)	217,822.42
30/06/2022	Michelle Gargar	18/05/2023		System Journal	Revaluation - 30/06/2022 @ \$1.957200 (Custom) - 99,753.980000 Units on hand		(22,583.93)	195,238.49
					99,733.900000 Offics Off Harid	99,753.98	26,880.02	195,238.49
Greencape W	holesale High Conviction	Fund (HOW003	<u>85AU)</u>					
01/07/2021	Opening Balance				Opening Balance	178,642.58		295,385.51
30/04/2022	j.catacutan@connectus accountants.com.au	02/11/2022	j.catacutan@connectu saccountants.com.au	System Journal	Revaluation - 28/04/2022 @ \$1.648600 (Exit) - 178,642.581300 Units on hand		(875.35)	294,510.16
31/05/2022	j.catacutan@connectus accountants.com.au	02/11/2022	j.catacutan@connectu saccountants.com.au	System Journal	Revaluation - 27/05/2022 @ \$1.621800 (Exit) - 178,642.581300 Units on hand		(4,787.62)	289,722.54
30/06/2022	j.catacutan@connectus accountants.com.au	02/11/2022	j.catacutan@connectu saccountants.com.au	System Journal	Revaluation - 28/06/2022 @ \$1.536500 (Exit) - 178,642.581300 Units on hand		(15,238.21)	274,484.33
30/06/2022	Michelle Gargar	18/05/2023		System Journal	Revaluation - 30/06/2022 @ \$1.353300 (Custom) - 178,642.581300 Units on hand		(32,727.32)	241,757.01
						178,642.58	(53,628.50)	241,757.01
Ardea Real O	utcome Fund (HOW0098)	<u>AU32)</u>						
20/01/2022	Bank Data Service	25/02/2023	michelle@pamilyaac	Bank Statement	FPL WHOLESALE AP FPL DD 400354024 13	107,956.39	100,000.00	100,000.00

# **General Ledger - Audit View**




Transaction Date	Transaction Source	Processed Date	Last Modified By	Transaction Type	Description	Units	Amount \$	Balance
			countants.com.au					
30/06/2022	Michelle Gargar	18/05/2023		System Journal	Revaluation - 30/06/2022 @ \$0.872300 (Custom) - 107,956.385600 Units on hand		(5,829.64)	94,170.36
					107,956.565600 Offits off flatfu	107,956.39	94,170.36	94,170.36
Investors Muti	ual Australian Share Fund	(IML0002AU1)	1					
01/07/2021	Opening Balance				Opening Balance	48,416.00		142,488.29
30/04/2022	j.catacutan@connectus accountants.com.au	02/11/2022	j.catacutan@connectu saccountants.com.au	System Journal	Revaluation - 28/04/2022 @ \$3.119500 (Exit) - 48,416.000200 Units on hand		8,545.42	151,033.71
31/05/2022	j.catacutan@connectus accountants.com.au	02/11/2022	j.catacutan@connectu saccountants.com.au	System Journal	Revaluation - 27/05/2022 @ \$3.100200 (Exit) - 48,416.000200 Units on hand		(934.43)	150,099.28
30/06/2022	j.catacutan@connectus accountants.com.au	02/11/2022	j.catacutan@connectu saccountants.com.au	System Journal	Revaluation - 28/06/2022 @ \$2.996100 (Exit) - 48,416.000200 Units on hand		(5,040.10)	145,059.18
30/06/2022	Michelle Gargar	18/05/2023		System Journal	Revaluation - 30/06/2022 @ \$2.687300 (Custom) - 48,416.000200 Units on hand		(14,950.86)	130,108.32
					40,410.000200 Offics Off Harid	48,416.00	(12,379.97)	130,108.32
Janus Hender	son Aus Fix Int Instit (IOF	<u>0113AU)</u>						
01/07/2021	Opening Balance				Opening Balance	91,827.36		98,457.30
30/04/2022	j.catacutan@connectus accountants.com.au	02/11/2022	j.catacutan@connectu saccountants.com.au	System Journal	Revaluation - 28/04/2022 @ \$0.970100 (Exit) - 91,827.364500 Units on hand		(9,375.57)	89,081.73
31/05/2022	j.catacutan@connectus accountants.com.au	02/11/2022	j.catacutan@connectu saccountants.com.au	System Journal	Revaluation - 27/05/2022 @ \$0.962700 (Exit) - 91,827.364500 Units on hand		(679.53)	88,402.20
30/06/2022	j.catacutan@connectus accountants.com.au	02/11/2022	j.catacutan@connectu saccountants.com.au	System Journal	Revaluation - 28/06/2022 @ \$0.931000 (Exit) - 91,827.364500 Units on hand		(2,910.92)	85,491.28
30/06/2022	Michelle Gargar	18/05/2023		System Journal	Revaluation - 30/06/2022 @ \$0.937500 (Exit) - 91.827.364500 Units on hand		596.87	86,088.15
					91,021.304300 Units on hand	91,827.36	(12,369.15)	86,088.15

# **General Ledger - Audit View**



Balance	Amount \$	Units	Description	Transaction Type	Last Modified By	Processed Date	Transaction Source	Transaction Date
						02AU)	Small Cap Fund (LAZ000	Lazard Global
154,198.24		51,894.14	Opening Balance				Opening Balance	01/07/2021
133,897.25	(20,300.99)		Revaluation - 28/04/2022 @ \$2.580200 (Exit) - 51,894.136000 Units on hand	System Journal	j.catacutan@connectu saccountants.com.au	02/11/2022	j.catacutan@connectus accountants.com.au	30/04/2022
130,633.11	(3,264.14)		Revaluation - 27/05/2022 @ \$2.517300 (Exit) - 51,894.136000 Units on hand	System Journal	j.catacutan@connectu saccountants.com.au	02/11/2022	j.catacutan@connectus accountants.com.au	31/05/2022
122,023.87	(8,609.24)		Revaluation - 28/06/2022 @ \$2.351400 (Exit) - 51,894.136000 Units on hand	System Journal	j.catacutan@connectu saccountants.com.au	02/11/2022	j.catacutan@connectus accountants.com.au	30/06/2022
120,321.74	(1,702.13)		Revaluation - 30/06/2022 @ \$2.318600 (Exit) - 51,894.136000 Units on hand	System Journal		18/05/2023	Michelle Gargar	30/06/2022
119,221.59	(1,100.15)		Revaluation - 30/06/2022 @ \$2.297400 (Custom) - 51,894.136000 Units on hand	System Journal		18/05/2023	Michelle Gargar	30/06/2022
119,221.59	(34,976.65)	51,894.14				Ŋ	Income Fund (LMI0004AL	I M Mortgage I
1,464.97		36,624.18	Opening Balance			<del>- /</del>	Opening Balance	01/07/2021
1,171.97	(293.00)	,	Revaluation - 31/12/2021 @ \$0.032000 (Net Asset Value) - 36,624.180000 Units on hand	System Journal	j.catacutan@connectu saccountants.com.au	02/11/2022	j.catacutan@connectus accountants.com.au	31/05/2022
0.00	(1,171.97)		Revaluation - 20/05/2022 @ \$0.000000 (Custom) - 36,624.180000 Units on hand	System Journal	j.catacutan@connectu saccountants.com.au	02/11/2022	j.catacutan@connectus accountants.com.au	30/06/2022
3,515.92	3,515.92		Revaluation - 30/06/2022 @ \$0.096000 (Custom) - 36.624.180000 Units on hand	System Journal		18/05/2023	Michelle Gargar	30/06/2022
3,515.92	2,050.95	36,624.18	30,024.100000 Offits Offitaliu					
							anchise (MAQ0404AU)	IFP Global Fra
		109,710.60	Opening Balance				Opening Balance	01/07/2021
267,540.27			Revaluation - 28/04/2022 @ \$2.624300 (Exit) -	System Journal	j.catacutan@connectu	02/11/2022	j.catacutan@connectus	30/04/2022

# **General Ledger - Audit View**





Balance	Amount \$	Units	Description	Transaction Type	Last Modified By	Processed Date		Transaction Date
278,258.99	(9,654.54)		Revaluation - 27/05/2022 @ \$2.536300 (Exit) - 109,710.600000 Units on hand	System Journal	j.catacutan@connectu saccountants.com.au	02/11/2022	j.catacutan@connectus accountants.com.au	31/05/2022
270,699.93	(7,559.06)		Revaluation - 28/06/2022 @ \$2.467400 (Exit) - 109,710.600000 Units on hand	System Journal	j.catacutan@connectu saccountants.com.au	02/11/2022	j.catacutan@connectus accountants.com.au	30/06/2022
235,779.05	(34,920.88)		Revaluation - 30/06/2022 @ \$2.149100 (Custom) - 109,710.600000 Units on hand	System Journal		18/05/2023	Michelle Gargar	30/06/2022
235,779.05	(31,761.22)	109,710.60						
						<u>410AU)</u>	Slobal Equity Fund (MAQ0-	Walter Scott G
115,338.62		33,026.55	Opening Balance				Opening Balance	01/07/2021
40,338.62	(75,000.00)	(33,026.55)	MIML 1 94477 14628 50	Bank Statement	michelle@pamilyaacco untants.com.au	25/02/2023	Bank Data Service	20/12/2021
0.00	(40,338.62)		Unrealised Gain writeback as at 20/12/2021	System Journal		25/02/2023	SYSTEM	20/12/2021
(1,710.77)	(1,710.77)		Revaluation - 28/04/2022 @ \$3.440500 (Exit) - 33,026.550000 Units on hand	System Journal	j.catacutan@connectu saccountants.com.au	02/11/2022	j.catacutan@connectus accountants.com.au	30/04/2022
(6,010.83)	(4,300.06)		Revaluation - 27/05/2022 @ \$3.310300 (Exit) - 33,026.550000 Units on hand	System Journal	j.catacutan@connectu saccountants.com.au	02/11/2022	j.catacutan@connectus accountants.com.au	31/05/2022
(10,314.19)	(4,303.36)		Revaluation - 28/06/2022 @ \$3.180000 (Exit) - 33,026.550000 Units on hand	System Journal	j.catacutan@connectu saccountants.com.au	02/11/2022	j.catacutan@connectus accountants.com.au	30/06/2022
0.00	10,314.19		Revaluation - 30/06/2022 @ \$0.000000 - 0.000000 Units on hand	System Journal		18/05/2023	Michelle Gargar	30/06/2022
0.00	(115,338.62)	0.00	0.000000 Offics off fiand					
							pal Fund (MGE0001AU)	Magellan Glob
267,069.86		99,371.13	Opening Balance				Opening Balance	01/07/2021
297,069.86	30,000.00	10,815.10	FUNDS TFR TO MAGELLAN ASSET MANAGEMENT L DD	Bank Statement	michelle@pamilyaacco untants.com.au	25/02/2023	Bank Data Service	05/01/2022
43,282.42	(253,787.44)	(110,186.23)	MAGELLAN MAGELLAN0002887436 50 (Auto reprocessed due to distribution entered / deleted on 30/06/2022)	Bank Statement	michelle@pamilyaacco untants.com.au	25/02/2023	Bank Data Service	03/03/2022

# **General Ledger - Audit View**



Balance \$	Amount \$	Units	Description	Transaction Type	Last Modified By	Processed Date	Transaction Source	Transaction Date
0.00	(43,282.42)		Unrealised Gain writeback as at 03/03/2022	System Journal		25/02/2023	SYSTEM	03/03/2022
(16,068.31)	(16,068.31)		Revaluation - 28/04/2022 @ \$2.525900 (Exit) - 99,371.133100 Units on hand	System Journal	j.catacutan@connectu saccountants.com.au	02/11/2022	j.catacutan@connectus accountants.com.au	30/04/2022
(26,889.83)	(10,821.52)		Revaluation - 27/05/2022 @ \$2.417000 (Exit) - 99,371.133100 Units on hand	System Journal	j.catacutan@connectu saccountants.com.au	02/11/2022	j.catacutan@connectus accountants.com.au	31/05/2022
(35,246.94)	(8,357.11)		Revaluation - 28/06/2022 @ \$2.332900 (Exit) - 99,371.133100 Units on hand	System Journal	j.catacutan@connectu saccountants.com.au	02/11/2022	j.catacutan@connectus accountants.com.au	30/06/2022
0.00	35,246.94		Revaluation - 30/06/2022 @ \$0.000000 - 0.000000 Units on hand	System Journal		18/05/2023	Michelle Gargar	30/06/2022
0.00	(267,069.86)	0.00						
						<u>J)</u>	astructure Fd (MGE0002AL	Magellan Infra
124,874.52		96,525.10	Opening Balance				Opening Balance	01/07/2021
138,600.39	13,725.87		Revaluation - 28/04/2022 @ \$1.435900 (Exit) - 96,525.096500 Units on hand	System Journal	j.catacutan@connectu saccountants.com.au	02/11/2022	j.catacutan@connectus accountants.com.au	30/04/2022
136,911.20	(1,689.19)		Revaluation - 26/05/2022 @ \$1.418400 (Exit) - 96,525.096500 Units on hand	System Journal	j.catacutan@connectu saccountants.com.au	02/11/2022	j.catacutan@connectus accountants.com.au	31/05/2022
130,559.85	(6,351.35)		Revaluation - 24/06/2022 @ \$1.352600 (Exit) - 96,525.096500 Units on hand	System Journal	j.catacutan@connectu saccountants.com.au	02/11/2022	j.catacutan@connectus accountants.com.au	30/06/2022
128,030.89	(2,528.96)		Revaluation - 30/06/2022 @ \$1.326400 (Custom) - 96,525.096500 Units on hand	System Journal		18/05/2023	Michelle Gargar	30/06/2022
128,030.89	3,156.37	96,525.10	30,323.030000 Office Off Harid					
							oan Fund (PLA0003AU)	Platinum - Jap
103,849.00		22,707.67	Opening Balance				Opening Balance	01/07/2021
98,975.93	(4,873.07)		Revaluation - 28/04/2022 @ \$4.358700 (Exit) - 22,707.671900 Units on hand	System Journal	j.catacutan@connectu saccountants.com.	02/11/2022	j.catacutan@connectus accountants.com.	30/04/2022

# **General Ledger - Audit View**



Balance \$	Amount \$	Units	Description	Transaction Type	Last Modified By	Processed Date	Transaction Source	Transaction Date
					au		au	
98,760.21	(215.72)		Revaluation - 27/05/2022 @ \$4.349200 (Exit) - 22,707.671900 Units on hand	System Journal	j.catacutan@connectu saccountants.com.au	02/11/2022	j.catacutan@connectus accountants.com.au	31/05/2022
96,759.66	(2,000.55)		Revaluation - 28/06/2022 @ \$4.261100 (Exit) - 22,707.671900 Units on hand	System Journal	j.catacutan@connectu saccountants.com.au	02/11/2022	j.catacutan@connectus accountants.com.au	30/06/2022
85,959.89	(10,799.77)		Revaluation - 30/06/2022 @ \$3.785500 (Custom) - 22,707.671900 Units on hand	System Journal		18/05/2023	Michelle Gargar	30/06/2022
85,959.89	(17,889.11)	22,707.67	22,707.071000 01110 01110110					
							a Fund (PLA0004AU)	Platinum - Asi
80,612.46		29,611.89	Opening Balance				Opening Balance	01/07/2021
(4,442.19)	(85,054.65)	(29,611.89)	PLATINUM INVEST PLAT49706PAF CWDL 50	Bank Statement	michelle@pamilyaacco untants.com.au	25/02/2023	Bank Data Service	17/12/2021
0.00	4,442.19		Unrealised Gain writeback as at 17/12/2021	System Journal		25/02/2023	SYSTEM	17/12/2021
(15,036.92)	(15,036.92)		Revaluation - 28/04/2022 @ \$2.214500 (Exit) - 29,611.894200 Units on hand	System Journal	j.catacutan@connectu saccountants.com.au	02/11/2022	j.catacutan@connectus accountants.com.au	30/04/2022
(16,357.61)	(1,320.69)		Revaluation - 27/05/2022 @ \$2.169900 (Exit) - 29,611.894200 Units on hand	System Journal	j.catacutan@connectu saccountants.com.au	02/11/2022	j.catacutan@connectus accountants.com.au	31/05/2022
(11,193.30)	5,164.31		Revaluation - 28/06/2022 @ \$2.344300 (Exit) - 29,611.894200 Units on hand	System Journal	j.catacutan@connectu saccountants.com.au	02/11/2022	j.catacutan@connectus accountants.com.au	30/06/2022
0.00	11,193.30		Revaluation - 30/06/2022 @ \$0.000000 - 0.000000 Units on hand	System Journal		18/05/2023	Michelle Gargar	30/06/2022
0.00	(80,612.46)	0.00	0.000000 Offits off Harid					
						RFA0061AU5)	Cap Opportunities Fund (R	Pendal Micro
115,721.03		31,712.21	Opening Balance				Opening Balance	01/07/2021
117,804.52	2,083.49		Revaluation - 28/04/2022 @ \$3.714800 (Exit) - 31,712.210000 Units on hand	System Journal	j.catacutan@connectu saccountants.com.au	02/11/2022	j.catacutan@connectus accountants.com.au	30/04/2022

# **General Ledger - Audit View**



Transaction Date	Transaction Source	Processed Date	Last Modified By	Transaction Type	Description	Units	Amount \$	Balance \$
31/05/2022	j.catacutan@connectus accountants.com.au	02/11/2022	j.catacutan@connectu saccountants.com.au	System Journal	Revaluation - 27/05/2022 @ \$3.342500 (Exit) - 31,712.210000 Units on hand		(11,806.46)	105,998.06
30/06/2022	j.catacutan@connectus accountants.com.au	02/11/2022	j.catacutan@connectu saccountants.com.au	System Journal	Revaluation - 28/06/2022 @ \$3.094900 (Exit) - 31,712.210000 Units on hand		(7,851.94)	98,146.12
30/06/2022	Michelle Gargar	18/05/2023		System Journal	Revaluation - 30/06/2022 @ \$2.874700 (Custom) - 31,712.210000 Units on hand		(6,983.03)	91,163.09
						31,712.21	(24,557.94)	91,163.09
Resolution Ca	p Glbl Prop Sec Fund (W	<u>'HT0015AU14)</u>						
01/07/2021	Opening Balance				Opening Balance	85,028.85		157,881.57
21/12/2021	Bank Data Service	25/02/2023	michelle@pamilyaacco untants.com.au	Bank Statement	FUNDS TFR TO PINNACLE APPLICATION DD	24,675.52	50,000.00	207,881.57
30/04/2022	j.catacutan@connectus accountants.com.au	02/11/2022	j.catacutan@connectu saccountants.com.au	System Journal	Revaluation - 28/04/2022 @ \$2.035300 (Exit) - 85,028.849100 Units on hand		15,177.65	223,059.22
31/05/2022	j.catacutan@connectus accountants.com.au	02/11/2022	j.catacutan@connectu saccountants.com.au	System Journal	Revaluation - 27/05/2022 @ \$1.861100 (Exit) - 85,028.849100 Units on hand		(14,812.03)	208,247.19
30/06/2022	j.catacutan@connectus accountants.com.au	02/11/2022	j.catacutan@connectu saccountants.com.au	System Journal	Revaluation - 28/06/2022 @ \$1.729300 (Exit) - 85,028.849100 Units on hand		(11,206.80)	197,040.39
30/06/2022	Michelle Gargar	18/05/2023		System Journal	Revaluation - 30/06/2022 @ \$1.655300 (Custom) -		(15,446.75)	181,593.64
					109,704.366100 Units on hand	109,704.37	23,712.07	181,593.64
Plato Australia	an Shares Income Fund (	<u>WHT0039AU)</u>						
01/07/2021	Opening Balance				Opening Balance	113,679.42		149,408.87
30/04/2022	j.catacutan@connectus accountants.com.au	02/11/2022	j.catacutan@connectu saccountants.com.au	System Journal	Revaluation - 28/04/2022 @ \$1.251300 (Exit) - 113,679.424000 Units on hand		(7,161.81)	142,247.06
31/05/2022	j.catacutan@connectus accountants.com.	02/11/2022	j.catacutan@connectu saccountants.com.	System Journal	Revaluation - 27/05/2022 @ \$1.223100 (Exit) - 113,679.424000 Units on hand		(3,205.76)	139,041.30

# **General Ledger - Audit View**



Transaction Date	Transaction Source	Processed Date	Last Modified By	Transaction Type	Description	Units	Amount \$	Balance \$
	au		au					
30/06/2022	j.catacutan@connectus accountants.com.au	3 02/11/2022	j.catacutan@connectu saccountants.com.au	System Journal	Revaluation - 28/06/2022 @ \$1.166600 (Exit) - 113,679.424000 Units on hand		(6,422.88)	132,618.42
30/06/2022	Michelle Gargar	18/05/2023		System Journal	Revaluation - 30/06/2022 @ \$1.082900 (Custom) - 113,679.424000 Units on hand		(9,514.97)	123,103.45
						113,679.42	(26,305.42)	123,103.45
Shares in Liste	d Companies (Australia	n) (77600)						
ALS Limited (	ALQ.AX)							
01/07/2021	Opening Balance				Opening Balance	15,173.00		197,855.92
17/12/2021	michelle@pamilyaacco untants.com.au	18/05/2023		General Journal	dividend reinvested with ALS	186.00	2,395.68	200,251.60
30/04/2022	j.catacutan@connectus accountants.com.au	02/11/2022	j.catacutan@connectu saccountants.com.au	System Journal	Revaluation - 29/04/2022 @ \$13.100000 (System Price) - 15,173.000000 Units on hand		910.38	201,161.98
31/05/2022	j.catacutan@connectus accountants.com.au	02/11/2022	j.catacutan@connectu saccountants.com.au	System Journal	Revaluation - 30/05/2022 @ \$12.710000 (System Price) - 15,173.000000 Units on hand		(5,917.47)	195,244.51
30/06/2022	j.catacutan@connectus accountants.com.au	3 02/11/2022	j.catacutan@connectu saccountants.com.au	System Journal	Revaluation - 29/06/2022 @ \$10.890000 (System Price) - 15,173.000000 Units on hand		(27,614.86)	167,629.65
30/06/2022	Michelle Gargar	18/05/2023		System Journal	Revaluation - 30/06/2022 @ \$10.680000 (System Price) - 15,359.000000 Units on hand		(3,595.53)	164,034.12
						15,359.00	(33,821.80)	164,034.12
Harvey Norma	an Holdings Limited (HVN	<u>l.AX)</u>						
01/07/2021	Opening Balance				Opening Balance	10,600.00		58,088.00
30/04/2022	j.catacutan@connectus accountants.com.au	3 02/11/2022	j.catacutan@connectu saccountants.com.au	System Journal	Revaluation - 29/04/2022 @ \$5.090000 (System Price) - 10,600.000000 Units on hand		(4,134.00)	53,954.00
31/05/2022	j.catacutan@connectus accountants.com.	s 02/11/2022	j.catacutan@connectu saccountants.com.	System Journal	Revaluation - 30/05/2022 @ \$4.360000 (System Price) - 10,600.000000 Units on hand		(7,738.00)	46,216.00

# **General Ledger - Audit View**



Transaction Date	Transaction Source	Processed Date	Last Modified By	Transaction Type	Description	Units	Amount \$	Balance \$
	au		au					
30/06/2022	j.catacutan@connectus accountants.com.au	02/11/2022	j.catacutan@connectu saccountants.com.au	System Journal	Revaluation - 29/06/2022 @ \$3.760000 (System Price) - 10,600.000000 Units on hand		(6,360.00)	39,856.00
30/06/2022	Michelle Gargar	18/05/2023		System Journal	Revaluation - 30/06/2022 @ \$3.710000 (System Price) - 10,600.000000 Units on hand		(530.00)	39,326.00
						10,600.00	(18,762.00)	39,326.00
QBE Insuranc	e Group Limited (QBE.AX	<u>()</u>						
01/07/2021	Opening Balance				Opening Balance	2,036.00		21,968.44
30/04/2022	j.catacutan@connectus accountants.com.au	02/11/2022	j.catacutan@connectu saccountants.com.au	System Journal	Revaluation - 29/04/2022 @ \$12.320000 (System Price) - 2,036.000000 Units on hand		3,115.08	25,083.52
31/05/2022	j.catacutan@connectus accountants.com.au	02/11/2022	j.catacutan@connectu saccountants.com.au	System Journal	Revaluation - 30/05/2022 @ \$12.310000 (System Price) - 2,036.000000 Units on hand		(20.36)	25,063.16
30/06/2022	j.catacutan@connectus accountants.com.au	02/11/2022	j.catacutan@connectu saccountants.com.au	System Journal	Revaluation - 29/06/2022 @ \$12.250000 (System Price) - 2,036.000000 Units on hand		(122.16)	24,941.00
30/06/2022	Michelle Gargar	18/05/2023		System Journal	Revaluation - 30/06/2022 @ \$12.150000 (System Price) - 2,036.000000 Units on hand		(203.60)	24,737.40
						2,036.00	2,768.96	24,737.40
Suncorp Grou	p Limited (SUN.AX)							
01/07/2021	Opening Balance				Opening Balance	6,598.00		73,303.78
22/09/2021	michelle@pamilyaacco untants.com.au	25/02/2023		General Journal	Suncorp dividend	256.00	3,166.72	76,470.50
01/04/2022	michelle@pamilyaacco untants.com.au	25/02/2023		General Journal	Suncorp Dividend	150.00	1,581.00	78,051.50
30/04/2022	j.catacutan@connectus accountants.com.au	02/11/2022	j.catacutan@connectu saccountants.com.au	System Journal	Revaluation - 29/04/2022 @ \$11.460000 (System Price) - 6,598.000000 Units on hand		2,309.30	80,360.80
31/05/2022	j.catacutan@connect	02/11/2022	j.catacutan@connect	System Journal	Revaluation - 30/05/2022 @ \$12.120000 (System Price) - 6,598.000000 Units on		4,354.68	84,715.48

# **General Ledger - Audit View**



Transaction Date	Transaction Source	Processed Date	Last Modified By	Transaction Type	Description	Units	Amount \$	Balance \$
	usaccountants.com.au		usaccountants.com.au		hand			
30/06/2022	j.catacutan@connectus accountants.com.au	02/11/2022	j.catacutan@connectu saccountants.com.au	System Journal	Revaluation - 29/06/2022 @ \$11.080000 (System Price) - 6,598.000000 Units on hand		(6,861.92)	77,853.56
30/06/2022	Michelle Gargar	18/05/2023		System Journal	Revaluation - 30/06/2022 @ \$10.980000 (System Price) - 7,004.000000 Units on hand		(949.64)	76,903.92
						7,004.00	3,600.14	76,903.92
The Reject Sh	nop Limited - Ordinary Full	ly Paid (TRS.Αλ	<u>()</u>					
01/07/2021	Opening Balance				Opening Balance	4,925.00		27,481.50
30/04/2022	j.catacutan@connectus accountants.com.au	02/11/2022	j.catacutan@connectu saccountants.com.au	System Journal	Revaluation - 29/04/2022 @ \$3.990000 (System Price) - 4,925.000000 Units on hand		(7,830.75)	19,650.75
31/05/2022	j.catacutan@connectus accountants.com.au	02/11/2022	j.catacutan@connectu saccountants.com.au	System Journal	Revaluation - 30/05/2022 @ \$3.640000 (System Price) - 4,925.000000 Units on hand		(1,723.75)	17,927.00
30/06/2022	j.catacutan@connectus accountants.com.au	02/11/2022	j.catacutan@connectu saccountants.com.au	System Journal	Revaluation - 29/06/2022 @ \$3.430000 (System Price) - 4,925.000000 Units on hand		(1,034.25)	16,892.75
30/06/2022	Michelle Gargar	18/05/2023		System Journal	Revaluation - 30/06/2022 @ \$3.250000 (System Price) - 4,925.000000 Units on hand		(886.50)	16,006.25
						4,925.00	(11,475.25)	16,006.25
Shares in Unlis	ted Private Companies (	Australian) (77	800)					
QBiotics Grou	p Limited (Fully PAID Ord	linary Shares) (	QGLUyjxRBBQy)					
01/07/2021	Opening Balance				Opening Balance	926,893.00		1,204,960.90
						926,893.00	0.00	1,204,960.90
GST Payable/Re	efundable (84000)							
GST Payable	(Refundable (84000)							
01/07/2021	Opening Balance				Opening Balance			2,860.55
16/07/2021	Bank Data Service	02/11/2022	j.	Bank Statement	JUNE 2021 IMS FEE DT		525.09	3,385.64

# **General Ledger - Audit View**



Transaction Date	Transaction Source	Processed Date	Last Modified By	Transaction Type	Description	Units	Amount \$	Balance \$
			catacutan@connectus accountants.com.au					
14/10/2021	Bank Data Service	18/05/2023	michelle@pamilyaacco untants.com.au	Bank Statement	SEPT 2021 IMS FEE DT		530.72	3,916.36
14/01/2022	Bank Data Service	18/05/2023	michelle@pamilyaacco untants.com.au	Bank Statement	DECEMBER 2021 IMS FEE DT		539.29	4,455.65
01/02/2022	Bank Data Service	25/02/2023	michelle@pamilyaacco untants.com.au	Bank Statement	IP PLACEMENT FEE INV 10639 DT		22.23	4,477.88
14/04/2022	Bank Data Service	18/05/2023	michelle@pamilyaacco untants.com.au	Bank Statement	30 MARCH 2022 IMS FEE DT		513.05	4,990.93
18/05/2022	Bank Data Service	25/02/2023	michelle@pamilyaacco untants.com.au	Bank Statement	ATO44459550661I001ATO 012721		(2,860.00)	2,130.93
							(729.62)	2,130.93
Income Tax Pay	yable/Refundable (8500	<u>0)</u>						
Income Tax P	2ayable/Refundable (850)	00)						
01/07/2021	Opening Balance				Opening Balance			3,007.71
18/05/2022	Bank Data Service	25/02/2023	michelle@pamilyaacco untants.com.au	Bank Statement	ATO ATO008000016319887 50		(3,007.71)	0.00
30/06/2022	Michelle Gargar	18/05/2023		System Journal	Create Entries - Franking Credits Adjustment - 30/06/2022		23,131.46	23,131.46
30/06/2022	Michelle Gargar	18/05/2023		System Journal	Create Entries - Foreign Credits Adjustment - 30/06/2022		655.63	23,787.09
30/06/2022	Michelle Gargar	18/05/2023		System Journal	Create Entries - Income Tax Expense - 30/06/2022		(13,260.60)	10,526.49
							7,518.78	10,526.49

**Account Name** 

## **Trial Balance**

As at 30 June 2022

Last Year



Credits

**Debits** 

Units

Last Year	Code	Account Name	Units	Debits	Credits
	23800	Distributions Received		\$	\$
()					
(6,669.08)	23800/APN0008AU	APN AREIT Fund			7,491.08
(4,974.98)	23800/ASC0001AU	Smallco Investment			2,387.77
(15,900.34)	23800/BNT0101AU	Hyperion Small Growth Companies Fund			12,962.30
(12,403.59)	23800/BTA0061AU	Pendal Wholesale Property Securities			9,016.20
(8,658.08)	23800/CSA0038AU	Bentham Ws Global Income Fund			4,524.93
(1,493.07)	23800/ETL0015AU	Pimco Aust Bond Fund - Wholesale			586.99
(3,580.22)	23800/ETL0018AU	Pimco Global Bond Fund - Wholesale			1,144.62
(325.52)	23800/FHT0030AU1	The Montgomery Fund			
(8,362.36)	23800/FID0008AU1	Fidelity Aust Equities Fund			21,780.66
(9,464.66)	23800/FPI0334AU	Maccacorp Limited - Macgrove Macadamia Project 2007			
	23800/FRT0009AU	Franklin Global Growth Fund-Cl W			412.16
(24,516.67)	23800/HOW0035AU	Greencape Wholesale High Conviction Fund			31,513.10
	23800/HOW0098AU32	Ardea Real Outcome Fund			6,582.54
(7,681.70)	23800/IML0002AU1	Investors Mutual Australian Share Fund			15,267.38
(4,443.99)	23800/IOF0113AU	Janus Henderson Aus Fix Int Instit			226.59
(8,649.04)	23800/LAZ0002AU	Lazard Global Small Cap Fund			7,891.12
(15,329.81)	23800/MAQ0404AU	IFP Global Franchise			32,957.69
(897.78)	23800/MAQ0410AU	Walter Scott Global Equity Fund			
(264.44)	23800/MAQ0464AU	Arrowstreet Global Equity Fund			
(7,468.04)	23800/MGE0001AU	Magellan Global Fund			5,067.93
(5,231.66)	23800/MGE0002AU	Magellan Infrastructure Fd			5,077.21
(1,902.51)	23800/PLA0003AU	Platinum - Japan Fund			9,887.71
(15,965.84)	23800/PLA0004AU	Platinum - Asia Fund			
(15,298.11)	23800/RFA0061AU5	Pendal MicroCap Opportunities Fund			5,866.58
(2,657.28)	23800/RFA0819AU	Pendal Wsale Smaller Companies Fund			
(1,428.83)	23800/SCH0101AU	Schroder Wholesale Aust Equity Fund			
(2,675.58)	23800/WHT0015AU14	Resolution Cap Glbl Prop Sec Fund			6,047.68
23800/WHT00	)15AU14	Resolution Cap Glbl Prop Sec Fund			6,047.68

**Account Name** 

## **Trial Balance**

As at 30 June 2022

Last Year



Credits

**Debits** 

Units

Last fear	Code	Account Name	Units	Debits	Credits
(6,607.06)	23800/WHT0039AU	Plato Australian Shares Income Fund		\$	15,959.39
	23900	Dividends Received			
(2,215.26)	23900/ALQ.AX	ALS Limited			4,612.59
(4,028.00)	23900/HVN.AX	Harvey Norman Holdings Limited			3,710.00
(81.44)	23900/QBE.AX	QBE Insurance Group Limited			610.80
(2,308.88)	23900/SUN.AX	Suncorp Group Limited			4,743.46
(2,000.00)	24200	Contributions			4,740.40
(27.040.00)					22 514 24
(27,010.88)	24200/WOOSCO00002 A	(Contributions) Woolcock, Scott - Accumulation			22,514.34
(800,192.27)	24700	Changes in Market Values of Investments		600,097.06	
	25000	Interest Received			
(252.99)	25000/MBL960895522	Macquarie Bank - Cash Management Account			296.35
(12.66)	25000/NAB - Cash Managemen	NAB - Cash Management -0276			14.41
(1,190.23)	25000/NAB - Cash Manager -	NAB - Cash Manager -0241			671.25
	26500	Other Income			
(0.18)	26500/00081	Other Income			
5,412.00	30100	Accountancy Fees		5,192.00	
275.00	30200	Administration Costs		275.00	
259.00	30400	ATO Supervisory Levy		259.00	
495.00	30700	Auditor's Remuneration		495.00	
	37500	Investment Expenses			
27,554.13	37500/00003	Investment Expenses		29,115.19	
8,488.04	37500/FPI0334AU	Maccacorp Limited - Macgrove Macadamia Project 2007			
	41600	Pensions Paid			
82,500.00	41600/WOOSCO00001 P	(Pensions Paid) Woolcock, Scott - Pension (Pension)		82,500.00	
82,500.00	41600/WOOSUS00001 P	(Pensions Paid) Woolcock, Susan - Pension (Pension)		82,500.00	
	48100	Division 293 Tax			
	48100/WOOSCO00002 A	(Division 293 Tax) Woolcock, Scott - Accumulation		3,750.00	
(3,007.71)	48500	Income Tax Expense			10,526.49
825,667.57	49000	Profit/Loss Allocation Account			553,831.93

## **Trial Balance**

As at 30 June 2022



Credits	Debits	Units	Account Name	Code	ast Year
\$	\$		Opening Balance	50010	
			Opening Balance	50010	
2,065,984.07			(Opening Balance) Woolcock, Scott - Pension (Pension)	50010/WOOSCO00001 P	(1,816,696.50)
1,665,037.63			(Opening Balance) Woolcock, Scott - Accumulation	50010/WOOSCO00002 A	(1,385,516.00)
2,069,973.90			(Opening Balance) Woolcock, Susan - Pension (Pension)	50010/WOOSUS00001 P	(1,820,102.03)
303,144.01			(Opening Balance) Woolcock, Susan - Accumulation	50010/WOOSUS00002 A	(256,157.51)
			Division 293 Tax	51900	
	3,750.00		(Division 293 Tax) Woolcock, Scott - Accumulation	51900/WOOSCO00002 A	0.00
			Contributions	52420	
22,514.34			(Contributions) Woolcock, Scott - Accumulation	52420/WOOSCO00002 A	(27,010.88)
			Share of Profit/(Loss)	53100	
	132,559.08		(Share of Profit/(Loss)) Woolcock, Scott - Pension (Pension)	53100/WOOSCO00001 P	(331,787.57)
	109,173.52		(Share of Profit/(Loss)) Woolcock, Scott - Accumulation	53100/WOOSCO00002 A	(262,336.04)
	132,796.08		(Share of Profit/(Loss)) Woolcock, Susan - Pension (Pension)	53100/WOOSUS00001 P	(332,371.87)
	19,806.99		(Share of Profit/(Loss)) Woolcock, Susan - Accumulation	53100/WOOSUS00002 A	(48,044.76)
			Income Tax	53330	
	8,367.29		(Income Tax) Woolcock, Scott - Accumulation	53330/WOOSCO00002 A	5,773.66
	1,516.12		(Income Tax) Woolcock, Susan - Accumulation	53330/WOOSUS00002 A	1,058.26
			Contributions Tax	53800	
	3,377.19		(Contributions Tax) Woolcock, Scott - Accumulation	53800/WOOSCO00002 A	4,051.63
			Pensions Paid	54160	
	82,500.00		(Pensions Paid) Woolcock, Scott - Pension (Pension)	54160/WOOSCO00001 P	82,500.00
	82,500.00		(Pensions Paid) Woolcock, Susan - Pension (Pension)	54160/WOOSUS00001 P	82,500.00
			Bank Accounts	60400	
	472,361.89		Macquarie Bank - Cash Management Account	60400/MBL960895522	219,449.18
	25,374.38		NAB - Cash Management -0276	60400/NAB - Cash Managemen	25,543.69
	684,111.12		NAB - Cash Manager -0241	60400/NAB - Cash Manager -	660,925.53
			Distributions Receivable	61800	

## **Trial Balance**

As at 30 June 2022



Credits	Units Debits	Account Name	Code	Last Year
\$	<b>\$</b> 554.19	APN AREIT Fund	61800/APN0008AU	722.35
	2,387.77	Smallco Investment	61800/ASC0001AU	4,974.98
	12,962.30	Hyperion Small Growth Companies	61800/BNT0101AU	15,724.48
	7,595.87	Fund Pendal Wholesale Property Securities	61800/BTA0061AU	11,186.16
	546.14	Bentham Ws Global Income Fund	61800/CSA0038AU	1,566.10
	321.91	Pimco Aust Bond Fund - Wholesale	61800/ETL0015AU	49.35
	601.17	Pimco Global Bond Fund - Wholesale	61800/ETL0018AU	289.06
	16,581.44	Fidelity Aust Equities Fund	61800/FID0008AU1	6,853.55
0.00	10,001.11	Maccacorp Limited - Macgrove	61800/FPI0334AU	132.22
0.00		Macadamia Project 2007		
	412.16	Franklin Global Growth Fund-Cl W	61800/FRT0009AU	0.00
	26,248.40	Greencape Wholesale High Conviction Fund	61800/HOW0035AU	21,987.83
	6,096.24	Ardea Real Outcome Fund	61800/HOW0098AU32	
	12,362.43	Investors Mutual Australian Share Fund	61800/IML0002AU1	6,229.23
0.00		Janus Henderson Aus Fix Int Instit	61800/IOF0113AU	1,938.97
	7,891.12	Lazard Global Small Cap Fund	61800/LAZ0002AU	8,649.04
	32,957.69	IFP Global Franchise	61800/MAQ0404AU	15,329.81
0.00		Walter Scott Global Equity Fund	61800/MAQ0410AU	897.78
0.00		Magellan Global Fund	61800/MGE0001AU	5,067.93
	2,509.65	Magellan Infrastructure Fd	61800/MGE0002AU	2,615.83
	9,887.71	Platinum - Japan Fund	61800/PLA0003AU	1,902.51
0.00		Platinum - Asia Fund	61800/PLA0004AU	15,965.84
	5,866.58	Pendal MicroCap Opportunities Fund	61800/RFA0061AU5	15,298.11
	4,255.46	Resolution Cap Glbl Prop Sec Fund	61800/WHT0015AU14	620.16
	4,357.72	Plato Australian Shares Income Fund	61800/WHT0039AU	206.95
		Reinvestment Residual Account	62550	
	1.65	ALS Limited	62550/ALQ.AX	0.00
	4.62	Suncorp Group Limited	62550/SUN.AX	8.88
		Managed Investments (Australian)	74700	

## **Trial Balance**

As at 30 June 2022



Credits	Debits	Units	Account Name	Code	ast Year
•	\$ 102,814.67	79,682.7600	APN AREIT Fund	6 74700/APN	159,446.96
	90,499.33	21,587.5500	Smallco Investment	0 74700/ASC	120,931.30
	121,377.67	36,235.3851	Hyperion Small Growth Companies Fund	4 74700/BN	196,711.04
	60,489.78	119,356.3100	Pendal Wholesale Property Securities	2 74700/BTA	90,854.02
	163.27	22,365.3200	City Pacific - First Mortgage	4 74700/CPL	192.34
	138,750.00	137,977.3292	Bentham Ws Global Income Fund	0 74700/CSA	144,848.60
	86,415.80	98,580.6572	Pimco Aust Bond Fund - Wholesale	1 74700/ETL	98,028.61
	200,386.25	224,623.0800	Pimco Global Bond Fund - Wholesale	8 74700/ETL	224,263.68
	158,805.44	4,933.2400	Fidelity Aust Equities Fund	6 74700/FID	192,551.76
	195,238.49	99,753.9800	Franklin Global Growth Fund-Cl W	7 74700/FR1	168,358.47
	241,757.01	178,642.5813	Greencape Wholesale High Conviction Fund	1 74700/HO\	295,385.51
	94,170.36	107,956.3856	Ardea Real Outcome Fund	74700/HO	
	130,108.32	48,416.0002	Investors Mutual Australian Share Fund	9 74700/IML	142,488.29
	86,088.15	91,827.3645	Janus Henderson Aus Fix Int Instit	0 74700/IOF	98,457.30
	119,221.59	51,894.1360	Lazard Global Small Cap Fund	4 74700/LAZ	154,198.24
	3,515.92	36,624.1800	LM Mortgage Income Fund	7 74700/LMI	1,464.97
	235,779.05	109,710.6000	IFP Global Franchise	7 74700/MA	267,540.27
0.00		0.0000	Walter Scott Global Equity Fund	2 74700/MA	115,338.62
0.00		0.0000	Magellan Global Fund	6 74700/MG	267,069.86
	128,030.89	96,525.0965	Magellan Infrastructure Fd	2 74700/MG	124,874.52
	85,959.89	22,707.6719	Platinum - Japan Fund	0 74700/PLA	103,849.00
0.00		0.0000	Platinum - Asia Fund	6 74700/PLA	80,612.46
	91,163.09	31,712.2100	Pendal MicroCap Opportunities Fund	3 74700/RFA	115,721.03
	181,593.64	109,704.3661	Resolution Cap Glbl Prop Sec Fund	7 74700/WH	157,881.57
	123,103.45	113,679.4240	Plato Australian Shares Income Fund	7 74700/WH	149,408.87
			Shares in Listed Companies (Australian)	77600	
	164,034.12	15,359.0000	ALS Limited	2 77600/ALC	197,855.92
	39,326.00	10,600.0000	Harvey Norman Holdings Limited	0 77600/HVI	58,088.00
	24,737.40	2,036.0000	QBE Insurance Group Limited	4 77600/QBI	21,968.44

## **Trial Balance**

As at 30 June 2022



oits Cre	Debits	Units	Account Name	Code	Last Year
\$	\$				
92	76,903.92	7,004.0000	Suncorp Group Limited	77600/SUN.AX	73,303.78
25	16,006.25	4,925.0000	The Reject Shop Limited - Ordinary Fully Paid	77600/TRS.AX	27,481.50
			Shares in Unlisted Private Companies (Australian)	77800	
90	1,204,960.90	926,893.0000	QBiotics Group Limited (Fully PAID Ordinary Shares)	77800/QGLUyjxRBBQy	1,204,960.90
93	2,130.93		GST Payable/Refundable	84000	2,860.55
49	10,526.49		Income Tax Payable/Refundable	85000	3,007.71
20 6,930,837	6,930,837.20				

Current Year Profit/(Loss): (564,358.42)