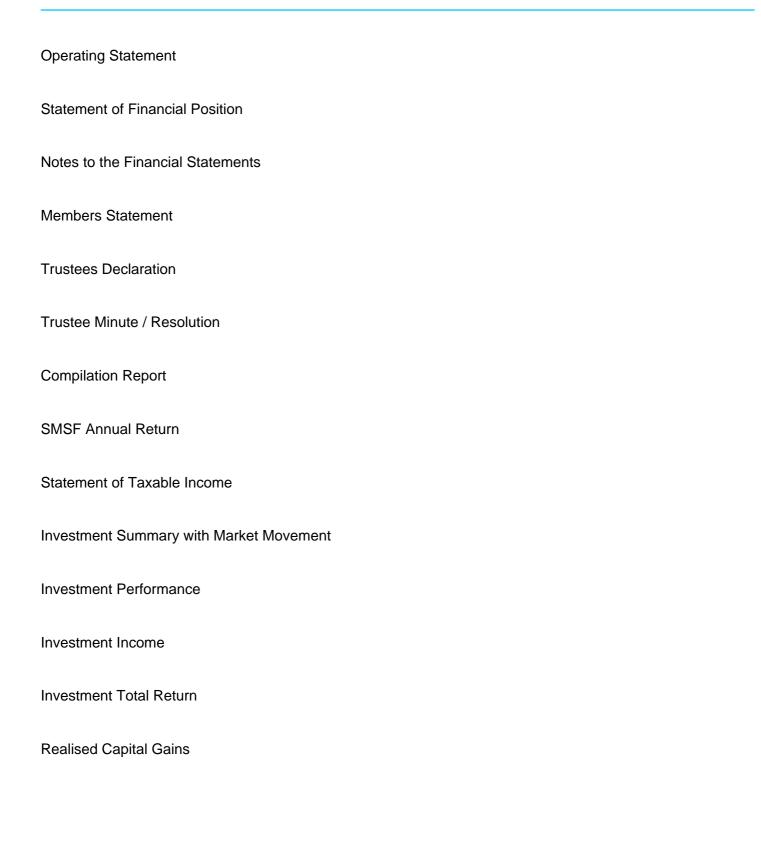


Prepared for: Beverley Joy Coles and Rodney Coles

Coles Choice Meats Pty Ltd Superannuation Fund Reports Index





Operating Statement



For the year ended 30 June 2020

	Note	2020	2019
		\$	\$
Income			
Investment Income			
Trust Distributions	11	1,839	600
Dividends Received	10	15,955	26,452
Interest Received		63	49
Property Income	12	4,160	4,160
Contribution Income			
Employer Contributions		21,486	16,278
Personal Non Concessional		1,000	0
Other Contributions		500	0
Total Income	_	45,003	47,539
Expenses			
Accountancy Fees		0	1,762
Administration Costs		0	854
Auditor's Remuneration		0	753
Property Expenses - Council Rates		630	963
Property Expenses - Insurance Premium		343	485
Property Expenses - Repairs Maintenance		0	1,634
Property Expenses - Sundry Expenses		358	87
Property Expenses - Water Rates		352	0
	_	1,682	6,537
Member Payments			
Life Insurance Premiums		0	1,531
Investment Losses			
Changes in Market Values	13	100,846	(27,263)
Total Expenses	_	102,529	(19,194)
Benefits accrued as a result of operations before income tax	_	(57,526)	66,735
Income Tax Expense	14	(10,916)	9,188
Benefits accrued as a result of operations	_	(46,610)	57,547

Statement of Financial Position





	Note	2020	2019
		\$	\$
Assets			
Investments			
Real Estate Properties (Australian - Non Residential)	2	122,792	122,792
Shares in Listed Companies (Australian)	3	327,059	347,856
Stapled Securities	4	9,072	12,864
Units in Listed Unit Trusts (Australian)	5	17,910	16,875
Total Investments		476,833	500,387
Other Assets			
ANZ V2 Plus #40437		10,423	46,661
Reinvestment Residual Account		80	0
Distributions Receivable		720	0
Income Tax Refundable		0	2,355
Total Other Assets	_	11,223	49,016
Total Assets	_	488,056	549,403
Less:			
Liabilities			
Income Tax Payable		534	0
PAYG Payable		436	0
Sundry Creditors		0	2,513
Deferred Tax Liability		0	13,194
Total Liabilities		970	15,707
Net assets available to pay benefits	<u> </u>	487,086	533,696
Represented by:			
Liability for accrued benefits allocated to members' accounts	7, 8		
Coles, Rodney Mark - Accumulation		114,786	127,124
Coles, Beverley - Accumulation		372,300	406,572
Total Liability for accrued benefits allocated to members' accounts		487,086	533,696

Notes to the Financial Statements

For the year ended 30 June 2020



Note 1: Summary of Significant Accounting Policies

The trustees have prepared the financial statements on the basis that the superannuation fund is a non-reporting entity because there are no users dependent on general purpose financial statements. The financial statements are therefore special purpose financial statements that have been prepared in order to meet the requirements of the Superannuation Industry (Supervision) Act 1993 and associated Regulations, the trust deed of the fund and the needs of members.

The financial statements have been prepared on a cash basis and are based on historical costs, except for investments which have been measured at market value.

The following significant accounting policies, which are consistent with the policies applied in the previous period unless otherwise stated, have been adopted in the preparation of the financial statements.

The financial statements were authorised for issue by the Trustee(s).

a. Measurement of Investments

The fund initially recognises:

- (i) an investment when it controls the future economic benefits expected to flow from the asset. For financial assets, the trade date is considered to be the date on which control of the future economic benefits attributable to the asset passes to the fund; and
- (ii) a financial liability on the date it becomes a party to the contractual provisions of the instrument.

Investments of the fund have been measured at market value, which refers to the amount that a willing buyer could reasonably be expected to pay to acquire the asset from a willing seller if the following assumptions were made:

- that the buyer and the seller deal with each other at arm's length in relation to the sale;
- that the sale occurred after proper marketing of the asset; and
- that the buyer and the seller acted knowledgeably and prudentially in relation to the sale.

Market value has been determined as follows:

- (i) shares and other securities listed on the Australian Securities Exchange by reference to the relevant market quotations at the end of the reporting period;
- (ii) units in managed funds by reference to the unit redemption price at the end of the reporting period;
- (iii) fixed-interest securities by reference to the redemption price at the end of the reporting period;
- (iv) unlisted investments are stated at trustees' assessment based on estimated market value at balance date or where necessary, an external valuer's opinion; and
- (v) investment properties at the trustees' assessment of the market value or where necessary a qualified independent valuer's opinion at the end of reporting period.

Financial liabilities, such as trade creditors and other payables, are measured at the gross value of the outstanding balance at the end of the reporting period. The trustees have determined that the gross values of the fund's financial liabilities is equivalent to their market values. Any remeasurement changes in the gross values of non-current financial liabilities (including liabilities for members' accrued benefits) are recognised in the operating statement in the periods in which they occur.

b. Cash and Cash Equivalents

Cash and cash equivalents include cash on hand and at call, deposits with banks and short-term, highly liquid investments that are readily convertible to cash and subject to an insignificant risk of change in value.

c. Revenue

Revenue is recognised at the fair value of the consideration received or receivable.

Interest revenue

Interest revenue is recognised in respect of fixed-interest securities, and cash and cash equivalent balances. Interest revenue is recognised upon receipt.

Notes to the Financial Statements

For the year ended 30 June 2020



Dividend revenue

Dividend revenue is recognised when the dividend has been paid or, in the case of dividend reinvestment schemes, when the dividend is credited to the benefit of the fund.

Rental revenue

Rental revenue arising from operating leases on investment properties is recognised upon receipt.

Distribution revenue

Distributions from unit trusts and managed funds are recognised as at the date the unit value is quoted ex-distribution and if not received at the end of the reporting period, are reflected in the statement of financial position as a receivable at market value.

Remeasurement changes in market values

Remeasurement changes in the market values of assets are recognised as income and determined as the difference between the market value at year-end or consideration received (if sold during the year) and the market value as at the prior year-end or cost (if acquired during the period).

d. Liability for Accrued Benefits

The liability for accrued benefits represents the fund's present obligation to pay benefits to members and beneficiaries, and has been calculated as the difference between the carrying amount of the assets and the carrying amount of the other payables and income tax liabilities as at the end of the reporting period.

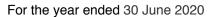
e. Critical Accounting Estimates and Judgements

The preparation of financial statements requires the trustees to make judgements, estimates and assumptions that affect the application of accounting policies and the reported amounts of assets and liabilities, income and expenses. Actual results may differ from these estimates.

Estimates and underlying assumptions are reviewed on an ongoing basis. Revisions to accounting estimates are recognised in the period in which the estimate is revised and in any future period affected.

Note 2: Real Estate Properties (Australian - Non Residential)	2020 \$	2019 \$
Electrical Power Connection (Lots 550, 551 & 566 New Road, Spalding SA 5454	2,790	2,790
Lots 550, 551, 556 New Road, Spalding SA 5454	120,002	120,002
	122,792	122,792
Note 3: Shares in Listed Companies (Australian)	2020 \$	2019 \$
Australian Leaders Fund Limited	7,830	8,190
AMP Limited	11 120	12,720
7 Hill Ellinoo	11,130	12,720
Australia And New Zealand Banking Group Limited	63,506	90,554

Notes to the Financial Statements





BHP Group Limited	46,566	41,160
Commonwealth Bank Of Australia.	44,498	50,165
Cobalt Blue Holdings Limited	9,500	0
Cleanaway Waste Management Limited	0	23,300
Jervois Global Limited	3,200	0
National Australia Bank Limited	27,020	27,148
Origin Energy Limited	4,573	5,461
Pendal Group Limited	5,970	7,150
QBE Insurance Group Limited	10,632	14,078
Santos Limited	7,521	10,047
Strike Energy Limited	4,200	0
Westpac Banking Corporation	38,036	46,964
Wesfarmers Limited	14,077	10,920
Woodside Petroleum Ltd	10,825	0
	327,059	347,857
	327,059	347,857
Note 4: Stapled Securities	2020	2019
	2020	2019
Note 4: Stapled Securities Sydney Airport	2020	2019
	2020	2019
Sydney Airport	2020 \$ 9,072	2019 \$ 12,864
	2020 \$ 9,072	2019 \$ 12,864
Sydney Airport	2020 \$ 9,072 9,072	2019 \$ 12,864 12,864
Sydney Airport Note 5: Units in Listed Unit Trusts (Australian)	2020 \$ 9,072 9,072 2020 \$	2019 \$ 12,864 12,864 2019 \$
Sydney Airport Note 5: Units in Listed Unit Trusts (Australian)	2020 \$ 9,072 9,072 2020 \$ 17,910	2019 \$ 12,864 12,864 2019 \$ 16,875
Note 5: Units in Listed Unit Trusts (Australian) Mag Global Equities	2020 \$ 9,072 9,072 2020 \$ 17,910	2019 \$ 12,864 12,864 2019 \$ 16,875
Sydney Airport Note 5: Units in Listed Unit Trusts (Australian)	2020 \$ 9,072 9,072 2020 \$ 17,910 17,910	2019 \$ 12,864 12,864 2019 \$ 16,875 16,875
Note 5: Units in Listed Unit Trusts (Australian) Mag Global Equities Note 7: Liability for Accrued Benefits	2020 \$ 9,072 9,072 2020 \$ 17,910 17,910	2019 \$ 12,864 12,864 2019 \$ 16,875 16,875
Note 5: Units in Listed Unit Trusts (Australian) Mag Global Equities	2020 \$ 9,072 9,072 2020 \$ 17,910 17,910	2019 \$ 12,864 12,864 2019 \$ 16,875

Notes to the Financial Statements





Current year member movements	13,194	476,152
Liability for accrued benefits at end of year	487,086	533,696

Note 8: Vested Benefits

Vested benefits are benefits that are not conditional upon continued membership of the fund (or any factor other than resignation from the plan) and include benefits which members were entitled to receive had they terminated their fund membership as at the end of the reporting period.

	2020 \$	2019 \$
Vested Benefits	487,086	533,696

Note 9: Guaranteed Benefits

No guarantees have been made in respect of any part of the liability for accrued benefits.

Note 10: Dividends

ote 10. Dividends	2020 \$	2019 \$
AMP Limited	0	333
Australia And New Zealand Banking Group Limited	5,210	7,227
Australian Leaders Fund Limited	450	514
BHP Group Limited	2,429	4,399
Cleanaway Waste Management Limited	190	436
Commonwealth Bank Of Australia.	2,648	3,570
Duluxgroup Limited	0	348
Fortescue Metals Group Ltd	0	535
National Australia Bank Limited	1,714	1,742
Origin Energy Limited	226	105
Pendal Group Limited	250	762
QBE Insurance Group Limited	298	693
Santos Limited	233	271
Sigma Healthcare Limited	100	0
Wesfarmers Limited	467	1,293
Westpac Banking Corporation	1,325	4,225
Woodside Petroleum Ltd	416	0

Notes to the Financial Statements

For the year ended 30 June 2020



	15,956	26,453
ote 11: Trust Distributions	2020	2010
	2020 \$	2019 \$
Sydney Airport	624	600
Mag Global Equities	1,215	0
	1,839	600
ote 12: Rental Income	2020 \$	2019 \$
Lots 550, 551, 556 New Road, Spalding SA 5454	4,160	4,160
	4,160	4,160
te 13: Changes in Market ValuesUnrealised Movements in Marke	et Value 2020 \$	2019 \$
Other Revaluations Other Revaluations	97	27,263
	97	27,263
Shares in Listed Companies (Australian) AMP Limited		
	(1.590)	0
	(1,590) (4,420)	0
Argo Investments Limited Australia And New Zealand Banking Group	(1,590) (4,420) (32,232)	0 0 0
Argo Investments Limited	(4,420)	0
Argo Investments Limited Australia And New Zealand Banking Group Limited	(4,420) (32,232)	0
Argo Investments Limited Australia And New Zealand Banking Group Limited Australian Leaders Fund Limited	(4,420) (32,232) (360)	0 0
Argo Investments Limited Australia And New Zealand Banking Group Limited Australian Leaders Fund Limited BHP Group Limited	(4,420) (32,232) (360) (6,302)	0 0 0
Argo Investments Limited Australia And New Zealand Banking Group Limited Australian Leaders Fund Limited BHP Group Limited Cleanaway Waste Management Limited	(4,420) (32,232) (360) (6,302) (9,580)	0 0 0 0
Argo Investments Limited Australia And New Zealand Banking Group Limited Australian Leaders Fund Limited BHP Group Limited Cleanaway Waste Management Limited Cobalt Blue Holdings Limited	(4,420) (32,232) (360) (6,302) (9,580) (610)	0 0 0 0
Argo Investments Limited Australia And New Zealand Banking Group Limited Australian Leaders Fund Limited BHP Group Limited Cleanaway Waste Management Limited Cobalt Blue Holdings Limited Commonwealth Bank Of Australia.	(4,420) (32,232) (360) (6,302) (9,580) (610) (8,329)	0 0 0 0 0
Argo Investments Limited Australia And New Zealand Banking Group Limited Australian Leaders Fund Limited BHP Group Limited Cleanaway Waste Management Limited Cobalt Blue Holdings Limited Commonwealth Bank Of Australia. Jervois Global Limited	(4,420) (32,232) (360) (6,302) (9,580) (610) (8,329) (1,610)	
Argo Investments Limited Australia And New Zealand Banking Group Limited Australian Leaders Fund Limited BHP Group Limited Cleanaway Waste Management Limited Cobalt Blue Holdings Limited Commonwealth Bank Of Australia. Jervois Global Limited National Australia Bank Limited	(4,420) (32,232) (360) (6,302) (9,580) (610) (8,329) (1,610) (12,910)	

Notes to the Financial Statements

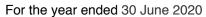
For the year ended 30 June 2020



Santos Limited	(2,526)	0
Strike Energy Limited	(1,110)	0
Wesfarmers Limited	2,692	0
Westpac Banking Corporation	(20,255)	0
Woodside Petroleum Ltd	(5,825)	0
	(112,154)	0
Stapled Securities Sydney Airport	(3,792)	0
	(3,792)	0
Units in Listed Unit Trusts (Australian) Mag Global Equities	1,035	0
	1,035	0
Total Unrealised Movement	(114,815)	27,263
Realised Movements in Market Value	2020 \$	2019 \$
Shares in Listed Companies (Australian) Cleanaway Waste Management Limited	5,237	0
QBE Insurance Group Limited	8,647	0
Sigma Healthcare Limited	85	0
	13,969	0
Total Realised Movement	13,969	0
Changes in Market Values	(100,846)	27,263
Note 14: Income Tax Expense	2020	0010
The components of tax expense comprise	\$	2019 \$
Current Tax	2,278	9,191
Deferred Tax Liability/Asset	(13,194)	13,194
Prior Year Over/Under Provision for Income Tax	0	(3)
Income Tax Expense	(10,916)	22,382

Notes to the Financial Statements

The prima facie tax on benefits accrued before income tax is reconciled to the income tax as follows:





The philia facie tax on benefits accided before income tax is reconciled	a to the moonie tax as iono	wo.
Prima facie tax payable on benefits accrued before income tax at 15%	(8,629)	0
Less: Tax effect of:		
Non Taxable Contributions	225	0
Realised Accounting Capital Gains	2,095	0
Accounting Trust Distributions	276	0
Tax Adjustment - Capital Works Expenditure (D1)	10	0
Add: Tax effect of:		
Decrease in MV of Investments	17,222	0
Franking Credits	931	0
Foreign Credits	4	0
Net Capital Gains	1,477	0
Taxable Trust Distributions	94	0
Distributed Foreign Income	21	0
Rounding	(2)	0
Income Tax on Taxable Income or Loss	8,512	0
Less credits:		
Franking Credits	6,206	0
Foreign Credits	28	0
Current Tax or Refund	2,278	0

Members Statement



Rodney Mark Coles 2 Roderick Street Spalding, South Australia, 5454, Australia

Your Details

Date of Birth:

Age:
61

Tax File Number:
Provided

Date Joined Fund:
01/07/2019

Service Period Start Date:
15/06/1996

Date Left Fund:

Member Code: COLROD00001A
Account Start Date: 01/07/2019

Account Phase: Accumulation Phase

Account Description: Accumulation

Nominated Beneficiaries: N/A
Nomination Type: N/A
Vested Benefits: 114,786

Total Death Benefit:

114,786

Your Balance

Total Benefits 114,786

Preservation Components

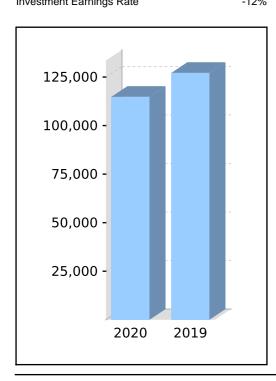
Preserved 113,761

Unrestricted Non Preserved

Restricted Non Preserved 1,025

Tax Components

Tax Free 8,379
Taxable 106,407
Investment Earnings Rate -12%



Your Detailed Account Summary

Opening balance at 01/07/2019 This Year

127,123

Increases to Member account during the period

Employer Contributions 2,066
Personal Contributions (Concessional)

Personal Contributions (Non Concessional)

Government Co-Contributions 500

1,000

Other Contributions

Proceeds of Insurance Policies

Transfers In

Net Earnings (17,484)

Internal Transfer In

Decreases to Member account during the period

Pensions Paid

Contributions Tax 310
Income Tax (1,891)

No TFN Excess Contributions Tax

Excess Contributions Tax
Refund Excess Contributions

Division 293 Tax

Insurance Policy Premiums Paid

Management Fees

Member Expenses

Benefits Paid/Transfers Out Superannuation Surcharge Tax

Internal Transfer Out

Closing balance at 30/06/2020 114,786

15/06/1996

Members Statement



Beverley Joy Coles 2 Roderick Street Spalding, South Australia, 5454, Australia

Your Details

Date of Birth:

Age:

57

Tax File Number:

Provided

Provided

O1/07/2019

Date Left Fund:

Service Period Start Date:

Member Code: COLBEV00001A
Account Start Date: 01/07/2019

Account Phase: Accumulation Phase

Account Description: Accumulation

Nominated Beneficiaries: N/A
Nomination Type: N/A
Vested Benefits: 372,300
Total Death Benefit: 372,300

Your Balance

Total Benefits 372,300

Preservation Components

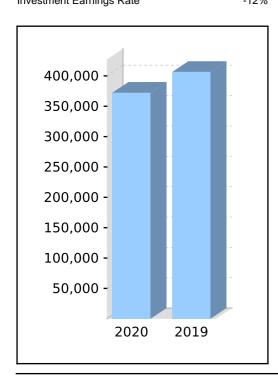
Preserved 371,275

Unrestricted Non Preserved

Restricted Non Preserved 1,025

Tax Components

Tax Free 7,399
Taxable 364,901
Investment Earnings Rate -12%



			_
l Valir	Detailed	A ccount	Summary
1 ()(1)	Detailed	\neg	Sullillarv

Opening balance at 01/07/2019 This Year 406,572

Increases to Member account during the period

Employer Contributions 19,420

Personal Contributions (Concessional)
Personal Contributions (Non Concessional)

Government Co-Contributions

Other Contributions

Proceeds of Insurance Policies

Transfers In

Net Earnings (56,793)

Internal Transfer In

Decreases to Member account during the period

Pensions Paid

Contributions Tax 2,913
Income Tax (6,014)

No TFN Excess Contributions Tax

Excess Contributions Tax
Refund Excess Contributions

Division 293 Tax

Insurance Policy Premiums Paid

Management Fees

Member Expenses

Benefits Paid/Transfers Out Superannuation Surcharge Tax

Internal Transfer Out

Closing balance at 30/06/2020 372,300





The trustees have determined that the fund is not a reporting entity and that the special purpose financial statements should be prepared in accordance with the accounting policies described in Note 1 to the financial statements.

The trustees declare that:

- (i) the financial statements and notes to the financial statements for the year ended 30 June 2020 present fairly, in all material respects, the financial position of the superannuation fund at 30 June 2020 and the results of its operations for the year ended on that date in accordance with the accounting policies described in Note 1 to the financial statements;
- (ii) the financial statements and notes to the financial statements have been prepared in accordance with the requirements of the trust deed; and
- (iii) the operation of the superannuation fund has been carried out in accordance with its trust deed and in compliance with the requirements of the Superannuation Industry (Supervision) Act 1993 and associated Regulations during the year ended 30 June 2020.

Beverley Joy Coles	
Trustee	
Dadray Calca	
Rodney Coles	
Trustee	

Dated this day of2022

Signed in accordance with a resolution of the trustees by:

PRESENT:

TAX AGENTS:

Minutes of a meeting of the Trustee(s)



held on 07 November 2022 at 2 Roderick Street, Spalding, South Australia 5454

Beverley Joy Coles and Rodney Coles

MINUTES:	The Chair reported that the minutes of the previous meeting had been signed as a true record.
FINANCIAL STATEMENTS OF SUPERANNUATION FUND:	It was resolved that the financial statements would be prepared as special purpose financial statements as, in the opinion of the trustee(s), the superannuation fund is a non-reporting entity and therefore is not required to comply with all Australian Accounting Standards.
	The Chair tabled the financial statements and notes to the financial statements of the superannuation fund in respect of the year ended 30 June 2020 and it was resolved that such statements be and are hereby adopted as tabled.
TRUSTEE'S DECLARATION:	It was resolved that the trustee's declaration of the superannuation fund be signed.
ANNUAL RETURN:	Being satisfied that the fund had complied with the requirements of the Superannuation Industry (Supervision) Act 1993 (SISA) and Regulations during the year ended 30 June 2020, it was resolved that the annual return be approved, signed and lodged with the Australian Taxation Office.
TRUST DEED:	The Chair tabled advice received from the fund's legal adviser confirming that the fund's trust deed is consistent with all relevant superannuation and trust law.
INVESTMENT STRATEGY:	The allocation of the fund's assets and the fund's investment performance over this financial year were reviewed and found to be within the acceptable ranges outlined in the investment strategy. After considering the risk, rate of return and liquidity of the investments and the ability of the fund to discharge its existing liabilities, it was resolved that the investment strategy continues to reflect the purposes and circumstances of the fund and its members. Accordingly, no changes in the investment strategy were required.
INSURANCE COVER:	The trustee(s) reviewed the current life and total and permanent disability insurance coverage on offer to the members and resolved that the current insurance arrangements were appropriate for the fund.
ALLOCATION OF INCOME:	It was resolved that the income of the fund would be allocated to the members based on their average daily balance (an alternative allocation basis may be percentage of opening balance).
INVESTMENT ACQUISITIONS:	It was resolved to ratify the investment acquisitions throughout the financial year ended 30 June 2020.
INVESTMENT DISPOSALS:	It was resolved to ratify the investment disposals throughout the financial year ended 30 June 2020.
AUDITORS:	It was resolved that
	Anthony Boys
	of
	Po Box 3376, Rundle Mall, South Australia 5000
	act as auditors of the Fund for the next financial year.

It was resolved that

Minutes of a meeting of the Trustee(s)



held on 07 November 2022 at 2 Rod

1	lerick Street, Spalding, South Australia 5454
	Simon Langston
	act as tax agents of the Fund for the next financial year.
	Each of the trustee(s) confirmed that they are qualified to act as trustee(s) of the fund and that they are not disqualified persons as defined by s 120 of the SISA.
	It was resolved that the contributions during the year be allocated to members on the basis of the schedule provided by the principal Fund employer.
	The trustee has ensured that any rollover made to the Fund, meets the requirements of the Fund's deed and does not breach the superannuation laws in relation to:
	 making rollover between Funds; and, breaching the Fund or the member investment strategy.
	The trustee has reviewed the rollover and received advice that the rollover is in accordance with the Trust Deed and the rules of the Fund and the superannuation laws. As such the trustee has resolved to accept the rollover or behalf of the member.
	The trustee has ensured that any payment of benefits made from the Fund, meets the requirements of the Fund's deed and does not breach the superannuation laws in relation to:
	 making payments to members; and, breaching the Fund or the member investment strategy.
	The trustee has reviewed the payment of the benefit and received advice that the transfer is in accordance with the Deed and the superannuation laws. As such the trustee has resolved to allow the payment of the benefits on behalf of the member.
	All resolutions for this meeting were made in accordance with the SISA and Regulations.
	There being no further business the meeting then closed.

CLOSURE:

TRUSTEE STATUS:

CONTRIBUTIONS RECEIVED:

ACCEPTANCE OF ROLLOVERS:

PAYMENT OF BENEFITS:

Signed as a true record -

Chairperson

Beverley Joy Coles

Compilation Report

SA

We have compiled the accompanying special purpose financial statements of the Coles Choice Meats Pty Ltd Superannuation Fund which comprise the statement of financial position as at 30 June 2020 the operating statement for the year then ended, a summary of significant accounting policies and other explanatory notes. The specific purpose for which the special purpose financial statements

have been prepared is set out in Note 1 to the financial statements.

The Responsibility of the Trustee

The Trustee of Coles Choice Meats Pty Ltd Superannuation Fund are solely responsible for the information contained in the special purpose financial statements, the reliability, accuracy and completeness of the information and for the determination that the financial

reporting framework used is appropriate to meet their needs and for the purpose that the financial statements were prepared.

Our Responsibility

On the basis of information provided by the Trustee, we have compiled the accompanying special purpose financial statements in accordance with the financial reporting framework as described in Note 1 to the financial statements and APES 315: Compilation of

Financial Information.

We have applied our expertise in accounting and financial reporting to compile these financial statements in accordance with the financial reporting framework described in Note 1 to the financial statements. We have complied with the relevant ethical requirements

of APES 110: Code of Ethics for Professional Accountants.

Assurance Disclaimer

Since a compilation engagement is not an assurance engagement, we are not required to verify the reliability, accuracy or completeness of the information provided to us by management to compile these financial statements. Accordingly, we do not express an audit opinion or a review conclusion on these financial statements.

The special purpose financial statements were compiled exclusively for the benefit of the directors of the trustee company who are responsible for the reliability, accuracy and completeness of the information used to compile them. We do not accept responsibility for

the contents of the special purpose financial statements.

Simon Langston

of

64 French Street, Netherby, South Australia 5062

Signed:

Dated: 07/11/2022

Self-managed superannuation fund annual return 2020

On this	ly self-managed superannuation funds (SMSFs) can complete annual return. All other funds must complete the Fund ome tax return 2020 (NAT 71287). The Self-managed superannuation fund annual return instructions 2020 (NAT 71606) (the instructions) can assist you to complete this annual return. The SMSF annual return cannot be used to notify us of a change in fund membership. You must update fund details via ABR.gov.au or complete the Change of details for superannuation entities form (NAT 3036).	■ P ■ U	rint clease BLO See BLO Posta Austr GPO [insert of your post of your p	ete this annuarly, using a BLA CK LETTERS a THE STATE	ACK pen only. and print one character ble boxes. nnual returns: Office d postcode	oter per box.
	ection A: Fund information			•	ocessing, write the f	und's TFN at
1	Tax file number (TFN)				pages 3, 5, 7 and 9.	
	The ATO is authorised by law to request your TFN. You are the chance of delay or error in processing your annual retu	e not c ırn. Se	bliged to the P	to quote your T rivacy note in tl	FN but not quoting ne Declaration.	it could increase
2	Name of self-managed superannuation fund (SMSF	·)				
3	Australian business number (ABN) (if applicable)					
4	Current postal address					
Sub	ourb/town				State/territory	Postcode
 5	Annual return status Is this an amendment to the SMSF's 2020 return?	A	No	Yes		
	Is this the first required return for a newly registered SMSF?	В	No	Yes		

6 SMSF auditor

Auditor's name

Title: Mr Mrs Miss Ms Other

Family name

First given name Other given names

SMSF Auditor Number Auditor's phone number

Postal address

Suburb/town State/territory Postcode

Date audit was completed f A / / / /

Was Part A of the audit report qualified? **B** No Yes

Was Part B of the audit report qualified? C No Yes

If Part B of the audit report was qualified, have the reported issues been rectified?

7 Electronic funds transfer (EFT)

We need your self-managed super fund's financial institution details to pay any super payments and tax refunds owing to you.

A Fund's financial institution account details

This account is used for super contributions and rollovers. Do not provide a tax agent account here.

Fund BSB number Fund account number

Fund account name

I would like my tax refunds made to this account. Go to C.

B Financial institution account details for tax refunds

This account is used for tax refunds. You can provide a tax agent account here.

BSB number Account number

Account name

C Electronic service address alias

Provide the electronic service address alias (ESA) issued by your SMSF messaging provider. (For example, SMSFdataESAAlias). See instructions for more information.

Status of SMSF Australian superannuation fund A No Yes Fund benefit structure Code Does the fund trust deed allow acceptance of C No Yes the Government's Super Co-contribution and Low Income Super Amounts? Was the fund wound up during the income year? Have all tax lodgment Month and payment obligations been met? If yes, provide the date on Yes which the fund was wound up 10 Exempt current pension income Did the fund pay retirement phase superannuation income stream benefits to one or more members in the income year? To claim a tax exemption for current pension income, you must pay at least the minimum benefit payment under the law. Record exempt current pension income at Label A. No Go to Section B: Income. Exempt current pension income amount A\$ Yes Which method did you use to calculate your exempt current pension income? Segregated assets method **B** Unsegregated assets method C Was an actuarial certificate obtained? D Yes Did the fund have any other income that was assessable? E Yes Go to Section B: Income. Choosing 'No' means that you do not have any assessable income, including no-TFN quoted contributions. Go to Section C: Deductions and non-deductible expenses. (Do **not** complete Section B: Income.) No If you are entitled to claim any tax offsets, you can list these at Section D: Income tax calculation statement.

Section B: Income

Do not complete this section if all superannuation interests in the SMSF were supporting superannuation income streams in the retirement phase for the entire year, there was no other income that was assessable, and you have not realised a deferred notional gain. If you are entitled to claim any tax offsets, you can record these at Section D: Income tax calculation statement.

11 Income If the total capital loss or total capital gain is greater than \$10,000 or you elected to use the transitional CGT relief in Did you have a capital gains tax G No 2017 and the deferred notional gain has been realised, Yes (CGT) event during the year? complete and attach a Capital gains tax (CGT) schedule 2020. Have you applied an M No Yes exemption or rollover? Net capital gain A\$ Gross rent and other leasing and hiring income **B** \$ Gross interest **C** \$ Forestry managed investment **X** \$ scheme income Gross foreign income Loss **D1**\$ Net foreign income **D** \$ Australian franking credits from a New Zealand company Number Transfers from foreign funds Gross payments where ABN not quoted Loss Calculation of assessable contributions Gross distribution Assessable employer contributions from partnerships R1 \$ Unfranked dividend J \$ amount plus Assessable personal contributions *Franked dividend K \$ **R2** \$ amount **No-TFN-quoted contributions plus *Dividend franking L\$ credit **R3**\$ Code *Gross trust (an amount must be included even if it is zero) M \$ distributions Transfer of liability to life insurance company or PST Assessable contributions **R6** \$ **R**\$ (R1 plus R2 plus R3 less R6) Calculation of non-arm's length income Code *Net non-arm's length private company dividends *Other income S\$ U1 \$ 'Assessable income plus *Net non-arm's length trust distributions due to changed tax **T** \$ status of fund U2 \$ Net non-arm's plus *Net other non-arm's length income length income (subject to 45% tax rate) (**U1** plus **U2** plus **U3**) **U3** \$ Loss #This is a mandatory **GROSS INCOME W**\$ label. (Sum of labels A to U) *If an amount is **Y**\$ Exempt current pension income entered at this label, check the instructions Loss TOTAL ASSESSABLE to ensure the correct V \$ INCOME (W less Y) tax treatment has been applied.

Page 4

Section C: Deductions and non-deductible expenses

12 Deductions and non-deductible expenses

Under 'Deductions' list all expenses and allowances you are entitled to claim a deduction for. Under 'Non-deductible expenses', list all other expenses or normally allowable deductions that you cannot claim as a deduction (for example, all expenses related to exempt current pension income should be recorded in the 'Non-deductible expenses' column).

	DEDUCTIONS	NON-DEDUCTIBLE EXPENSES
Interest expenses within Australia	A1 \$	A2 \$
Interest expenses overseas	B1 \$	B2 \$
experiature	Β Ι ψ	D2 \$
Decline in value of depreciating assets	E1 \$	E2 \$
Insurance premiums – members		F2 \$
SMSF auditor fee	H1 \$	H2 \$
Investment expenses	I1 \$	12 \$
Management and administration expenses		J2 \$
Forestry managed investment scheme expense	U1 \$	U2 \$
Other amounts	L1 \$	L2\$
Tax losses deducted	M1 \$	

Loss

TOTAL DEDUCTIONS N \$ (Total A1 to M1)

***TAXABLE INCOME OR LOSS**

#This is a mandatory (TOTAL ASSESSABLE INCOME less TOTAL DEDUCTIONS

label.

TOTAL NON-DEDUCTIBLE EXPENSES **Y**\$ (Total A2 to L2)

TOTAL SMSF EXPENSES Z\$ (N plus Y)

Section D: Income tax calculation statement

#Important:

Section B label R3, Section C label O and Section D labels A,T1, J, T5 and I are mandatory. If you leave these labels blank, you will have specified a zero amount.

13 Calculation statement

Please refer to the Self-managed superannuation fund annual return instructions 2020 on how to complete the calculation statement. #Taxable income A\$

(an amount must be included even if it is zero)

#Tax on taxable income

#Tax on taxable income

#Tax on no-TFN-quoted contributions

(an amount must be included even if it is zero)

(an amount must be included even if it is zero)

Gross tax **B** \$

(T1 plus J)

Foreign income tax offset

C1 \$

Rebates and tax offsets

Non-refundable non-carry forward tax offsets

C2 \$

(C1 plus C2)

SUBTOTAL 1

T2\$

(B less C - cannot be less than zero)

Early stage venture capital limited partnership tax offset

D1\$

Early stage venture capital limited partnership tax offset carried forward from previous year

D2\$

Early stage investor tax offset

D3\$

Early stage investor tax offset carried forward from previous year

D4\$

Non-refundable carry forward tax offsets

D\$

(D1 plus D2 plus D3 plus D4)

SUBTOTAL 2

T3 \$

(T2 less D - cannot be less than zero)

Complying fund's franking credits tax offset

E1\$

No-TFN tax offset

E2\$

National rental affordability scheme tax offset

E3\$

Exploration credit tax offset Refundable tax offsets

E4\$

E\$

(E1 plus E2 plus E3 plus E4)

*TAX PAYABLE **T5** \$

(T3 less E – cannot be less than zero)

Section 102AAM interest charge

G\$

Credit for interest on early payments – amount of interest

H1\$

Credit for tax withheld – foreign resident withholding (excluding capital gains)

H2\$

Credit for tax withheld – where ABN or TFN not quoted (non-individual)

H3\$

Credit for TFN amounts withheld from payments from closely held trusts

H5\$

Credit for interest on no-TFN tax offset

H6\$

Credit for foreign resident capital gains withholding amounts

H8\$

Eligible credits

H\$

1\$

(H1 plus H2 plus H3 plus H5 plus H6 plus H8)

*Tax offset refunds

(Remainder of refundable tax offsets)

(unused amount from label **E** – an amount must be included even if it is zero)

PAYG instalments raised

K\$

Supervisory levy

L \$

Supervisory levy adjustment for wound up funds

M\$

Supervisory levy adjustment for new funds

N\$

AMOUNT DUE OR REFUNDABLE

S\$

A positive amount at ${\bf S}$ is what you owe, while a negative amount is refundable to you.

(T5 plus G less H less I less K plus L less M plus N)

#This is a mandatory label.

Section E: Losses

14 Losses

A 16 1 1 1

If total loss is greater than \$100,000, complete and attach a Losses schedule 2020.

Tax losses carried forward to later income years

U \$

Net capital losses carried forward to later income years

V \$

Section F: Member information **MEMBER 1** Title: Mr Other Family name First given name Other given names Member's TFN Date of birth See the Privacy note in the Declaration. OPENING ACCOUNT BALANCE \$ Contributions Proceeds from primary residence disposal Refer to instructions for completing these labels. \$ Employer contributions Receipt date **A** \$ ABN of principal employer Assessable foreign superannuation fund amount Α1 Personal contributions Non-assessable foreign superannuation fund amount CGT small business retirement exemption Transfer from reserve: assessable amount CGT small business 15-year exemption amount Transfer from reserve: non-assessable amount Personal injury election Contributions from non-complying funds and previously non-complying funds Т Spouse and child contributions Any other contributions (including Super Co-contributions and Low Income Super Amounts) Other third party contributions G M TOTAL CONTRIBUTIONS N \$ (Sum of labels A to M) Other transactions Allocated earnings **O** \$ or losses Inward Accumulation phase account balance rollovers and transfers **S1**\$ Outward Retirement phase account balance rollovers and **Q** \$ transfers Non CDBIS Code Lump Sum payments R1 \$ **S2** \$ Retirement phase account balance Code - CDBIS Income stream R2 \$ **S3**\$ payments CLOSING ACCOUNT BALANCE \$ \$ TRIS Count (S1 plus S2 plus S3) Accumulation phase value X1 \$ Retirement phase value X2 \$

Outstanding limited recourse borrowing arrangement amount

Sensitive (when completed)

MEMBER 2 Title: Mr Other Miss Family name First given name Other given names Member's TFN Date of birth See the Privacy note in the Declaration. OPENING ACCOUNT BALANCE \$ Contributions Proceeds from primary residence disposal Refer to instructions for completing these labels. Н \$ Employer contributions Receipt date **A** \$ ABN of principal employer Assessable foreign superannuation fund amount Α1 Personal contributions Non-assessable foreign superannuation fund amount **B** \$ CGT small business retirement exemption Transfer from reserve: assessable amount CGT small business 15-year exemption amount Transfer from reserve: non-assessable amount Personal injury election Contributions from non-complying funds and previously non-complying funds Т Spouse and child contributions Any other contributions (including Super Co-contributions and Low Income Super Amounts) Other third party contributions G M \$ TOTAL CONTRIBUTIONS N \$ (Sum of labels A to M) Loss Other transactions Allocated earnings **O** \$ or losses Inward Accumulation phase account balance rollovers and **P**\$ transfers **S1**\$ Outward Retirement phase account balance rollovers and **Q** \$ transfers Non CDBIS Code Lump Sum payments R1 \$ **S2** \$ Retirement phase account balance Code - CDBIS Income stream R2 \$ **S3**\$ payments

Accumulation phase value X1 \$

Retirement phase value X2 \$

Outstanding limited recourse borrowing arrangement amount **Y** \$

CLOSING ACCOUNT BALANCE \$ \$

TRIS Count

(S1 plus S2 plus S3)

MEMBER 3 Title: Mr Other Miss Family name First given name Other given names Member's TFN Date of birth See the Privacy note in the Declaration. OPENING ACCOUNT BALANCE \$ Contributions Proceeds from primary residence disposal Refer to instructions for completing these labels. Н \$ Employer contributions Receipt date **A** \$ ABN of principal employer Assessable foreign superannuation fund amount Α1 Personal contributions Non-assessable foreign superannuation fund amount **B** \$ CGT small business retirement exemption Transfer from reserve: assessable amount CGT small business 15-year exemption amount Transfer from reserve: non-assessable amount Personal injury election Contributions from non-complying funds and previously non-complying funds Т Spouse and child contributions Any other contributions (including Super Co-contributions and Low Income Super Amounts) Other third party contributions G M \$ TOTAL CONTRIBUTIONS N \$ (Sum of labels A to M) Loss Other transactions Allocated earnings **O** \$ or losses Inward Accumulation phase account balance rollovers and **P**\$ transfers **S1**\$ Outward Retirement phase account balance rollovers and **Q** \$ transfers Non CDBIS Code Lump Sum R1 \$ **S2** \$ payments Retirement phase account balance Code - CDBIS Income stream R2 \$ **S3**\$ payments

Accumulation phase value X1 \$

Retirement phase value X2 \$

Outstanding limited recourse borrowing arrangement amount **Y** \$

CLOSING ACCOUNT BALANCE \$ \$

TRIS Count

(S1 plus S2 plus S3)

MEMBER 4 Title: Mr Other Miss Family name First given name Other given names Member's TFN Date of birth See the Privacy note in the Declaration. OPENING ACCOUNT BALANCE \$ Contributions Proceeds from primary residence disposal Refer to instructions for completing these labels. Н \$ Employer contributions Receipt date **A** \$ ABN of principal employer Assessable foreign superannuation fund amount Α1 Personal contributions Non-assessable foreign superannuation fund amount **B** \$ CGT small business retirement exemption Transfer from reserve: assessable amount CGT small business 15-year exemption amount Transfer from reserve: non-assessable amount Personal injury election Contributions from non-complying funds and previously non-complying funds Т Spouse and child contributions Any other contributions (including Super Co-contributions and Low Income Super Amounts) Other third party contributions G M \$ TOTAL CONTRIBUTIONS N \$ (Sum of labels A to M) Loss Other transactions Allocated earnings **O** \$ or losses Inward Accumulation phase account balance rollovers and **P**\$ transfers **S1**\$ Outward Retirement phase account balance rollovers and **Q** \$ transfers Non CDBIS Code Lump Sum payments R1 \$ **S2** \$ Retirement phase account balance Code - CDBIS Income stream R2 \$ **S3**\$ payments CLOSING ACCOUNT BALANCE \$ \$ TRIS Count (S1 plus S2 plus S3) Accumulation phase value X1 \$

Retirement phase value X2 \$

Outstanding limited recourse borrowing arrangement amount

= =	ementary member	information
MEMBER 5 Title: Mr Mrs Miss Family name	Ms Other	Account status Cod
First given name	Other give	n names
Member's TFN See the Privacy note in the Declara	Date of birth ation.	If deceased, date of death Day Month Year / /
Contributions	OPENING ACCOUNT BALANC	E \$
Refer to instructions for o	completing these labels.	Proceeds from primary residence disposal H \$
D \$ Personal injury election E \$ Spouse and child conti F \$ Other third party contri G \$	tirement exemption 5-year exemption amount ributions butions L CONTRIBUTIONS N \$	Receipt date Day Month Year H1 / Assessable foreign superannuation fund amount I \$ Non-assessable foreign superannuation fund amount J Transfer from reserve: assessable amount K \$ Transfer from reserve: non-assessable amount L \$ Contributions from non-complying funds and previously non-complying funds T \$ Any other contributions (including Super Co-contributions and Low Income Super Amounts) M \$ In of labels A to M)
Other transactions	Allocated earning or losse	1. U D
Accumulation phase ac \$1 \$	Inwa ccount balance rollovers ar transfe Outwa	nd P\$ rrs
Retirement phase accor-	ount balance rollovers ar transfe	nd Q \$ ers Code
Retirement phase according 52 \$ Retirement phase according 53 \$	Incom	e Code R2 \$
TRIS Count	CLOSING ACCOUNT BALAN	CE \$ \$ (S1 plus S2 plus S3)
	Accumulation phase valu	

Retirement phase value X2 \$

Outstanding limited recourse borrowing arrangement amount **Y** \$

at given name Other given names ember's TFN the Privacy note in the Declaration. OPENING ACCOUNT BALANCE \$ OPENING ACCOUNT BALANCE \$ Proceeds from primary residence disposal H S Receipt date Day North New H1 / North New Assessable foreign superannuation fund amount I S Receipt date Day North New Assessable foreign superannuation fund amount I S Transfer from reserve: assessable amount K S Transfer from reserve: non-assessable amount L S Contributions F S Cother third party contributions F S Cother third party cont	
Title: Mr Mrs Miss Ms Other Family name Other given names If deceased, date of death Day Morth Year Other third party contributions OPENING ACCOUNT BALANCE \$ Proceeds from primary residence disposal H \$ Receipt date Day Morth Vitar Name H1 / Assessable foreign superannuation fund amount I \$ Non-assessable foreign superannuation fund amount	
Contributions OPENING ACCO	JNT BALANCE \$
Refer to instructions for completing these lab	CIS
A \$ ABN of principal employer A1 Personal contributions B \$ CGT small business retirement exemption C \$ CGT small business 15-year exemption an D \$ Personal injury election E \$ Spouse and child contributions F \$ Other third party contributions	Assessable foreign superannuation fund amount I \$ Non-assessable foreign superannuation fund amount J \$ Transfer from reserve: assessable amount K \$ Transfer from reserve: non-assessable amount L \$ Contributions from non-complying funds and previously non-complying funds T \$ Any other contributions (including Super Co-contributions and Low Income Super Amounts)
TOTAL CONTRIBUTION	*
Other transactions All	ocated earnings or losses O \$
S1 \$ Retirement phase account balance	rollovers and transfers Outward rollovers and Q\$
S2 \$ Retirement phase account balance	Lump Sum payments R1 \$ Income stream R2 \$
TRIS Count CLOSING ACCO	UNT BALANCE S \$ (S1 plus S2 plus S3)
Accumula	ion phase value X1 \$

Retirement phase value X2 \$

Outstanding limited recourse borrowing arrangement amount **Y** \$

MEMBER 7 Title: Mr Mrs Miss Family name	Ms Other	Account status Code
First given name	Other give	n names
Member's TFN See the Privacy note in the Declara	Date of birth tition.	If deceased, date of death Day Month Year / /
Contributions	OPENING ACCOUNT BALANC	E \$
Refer to instructions for contractions.	completing these labels.	Proceeds from primary residence disposal H \$
D \$ Personal injury election E \$ Spouse and child contr F \$ Other third party contril G \$	virement exemption i-year exemption amount ributions outions CONTRIBUTIONS N \$	Receipt date Day Month Year H1 / Assessable foreign superannuation fund amount I \$ Non-assessable foreign superannuation fund amount J \$ Transfer from reserve: assessable amount K \$ Transfer from reserve: non-assessable amount L \$ Contributions from non-complying funds and previously non-complying funds T \$ Any other contributions (including Super Co-contributions and Low Income Super Amounts) M \$
Other transactions	Allocated earning or loss	
Accumulation phase accommodate Accumulation phase accumulation phase accommodate Accumulation phase accumul	transfe Outwa	nd P\$ ers
- Non CDBIS S2 \$ Retirement phase acco - CDBIS S3 \$	transfe Lump Sur payment punt balance Incom	Code R1 \$ R R2 \$
TRIS Count	CLOSING ACCOUNT BALAN	ICE S \$ (S1 plus S2 plus S3)
	Accumulation phase val	ue X1 \$

Retirement phase value X2 \$

Outstanding limited recourse borrowing arrangement amount **Y** \$

MEMBER 8 Title: Mr Mrs Miss Ms Other Family name	Account status Code		
First given name	Other given names		
Member's TFN See the Privacy note in the Declaration.	F birth If deceased, date of death Day Month Year / /		
Title: Mr Mrs Miss Me Other Family name Other given names Other giv			
Title: Mr Mrs Miss Ms Other Family name Cher given names Contributions Contributions OPENING ACCOUNT BALANCE \$ Proceeds from primary residence disposal H S Receipt date Day Mornin Near H1 S Receipt date Day Mornin			
A \$ ABN of principal employer A1 Personal contributions B \$ CGT small business retirement exemption C \$ CGT small business 15-year exemption am D \$ Personal injury election E \$ Spouse and child contributions F \$ Other third party contributions	H1 / / Assessable foreign superannuation fund amount I \$ Non-assessable foreign superannuation fund amount J \$ Transfer from reserve: assessable amount K \$ unt Transfer from reserve: non-assessable amount L \$ Contributions from non-complying funds and previously non-complying funds T \$ Any other contributions (including Super Co-contributions and Low Income Super Amounts)		
TOTAL CONTRIBUTIONS			
Other transactions Alle	eated earnings or losses o \$		
S1 \$ Retirement phase account balance	rollovers and transfers Outward rollovers and transfers Q \$		
S2 \$ Retirement phase account balance	Lump Sum payments R1 \$		
TRIS Count CLOSING ACCC	NT BALANCE \$\$ (\$1 plus \$2 plus \$3)		
Accumulat	n phase value X1 \$		

Sensitive (when completed)

Retirement phase value **X2** \$

Section H: Assets and liabilities 15 ASSETS Listed trusts A\$ 15a Australian managed investments Unlisted trusts **B** \$ Insurance policy C\$ Other managed investments **D** \$ 15b Australian direct investments Cash and term deposits **E**\$ Limited recourse borrowing arrangements Debt securities **F**\$ Australian residential real property Loans G\$ Australian non-residential real property Listed shares **H** \$ **J2**\$ Unlisted shares | \$ Overseas real property **J3**\$ Australian shares Limited recourse borrowing arrangements ${f J}$ \$ **J4**\$ Overseas shares Non-residential **J5**\$ real property Residential Other real property **J6**\$ Collectables and personal use assets **M** \$ Property count **J7** Other assets **O** \$ 15c Other investments Crypto-Currency N \$ 15d Overseas direct investments Overseas shares **P**\$ Overseas non-residential real property Q \$ Overseas residential real property **R**\$ Overseas managed investments \$\$ Other overseas assets **T** \$ TOTAL AUSTRALIAN AND OVERSEAS ASSETS **U**\$ (Sum of labels A to T) 15e In-house assets Did the fund have a loan to, lease to A No \$ or investment in, related parties (known as in-house assets)

at the end of the income year?

15f Limited recourse borrowing arrangements

If the fund had an LRBA were the LRBA borrowings from a licensed financial institution?

No Yes

Did the members or related parties of the fund use personal guarantees or other security for the LRBA?

No Yes

16 LIABILITIES

Borrowings for limited recourse borrowing arrangements

V1 \$

Permissible temporary borrowings

V2\$

Other borrowings

V3\$

Borrowings V \$

Total member closing account balances (total of all **CLOSING ACCOUNT BALANCE**s from Sections F and G) **W** \$

x \$

Reserve accounts X S

Other liabilities Y \$

TOTAL LIABILITIES **Z** \$

Section I: Taxation of financial arrangements

17 Taxation of financial arrangements (TOFA)

Total TOFA gains **H** \$

Total TOFA losses | \$

Section J: Other information

Family trust election status

If the trust or fund has made, or is making, a family trust election, write the four-digit **income year specified** of the election (for example, for the 2019-20 income year, write **2020**).

If revoking or varying a family trust election, print **R** for revoke or print **V** for variation, and complete and attach the *Family trust election, revocation or variation* **2020**.

Interposed entity election status

If the trust or fund has an existing election, write the earliest income year specified. If the trust or fund is making one or more elections this year, write the earliest income year being specified and complete an *Interposed entity election or revocation 2020* for each election.

If revoking an interposed entity election, print **R**, and complete and attach the *Interposed entity election or revocation* **2020**.

01!	17.	D	larations	_
Sechon	Ν.	Dec	iarations	5



Penalties may be imposed for false or misleading information in addition to penalties relating to any tax shortfalls.

Before making this declaration check to ensure that all income has been disclosed and the annual return, all attached schedules and any additional documents are true and correct in every detail. If you leave labels blank, you will have specified a zero amount or the label was not applicable to you. If you are in doubt about any aspect of the annual return, place all the facts before the ATO.

The ATO is authorised by the Taxation Administration Act 1953 to request the provision of tax file numbers (TFNs). We will use the TFN to identify the entity in our records. It is not an offence not to provide the TFN. However if you do not provide the TFN, the processing of this form may be delayed.

Taxation law authorises the ATO to collect information and disclose it to other government agencies. For information about your privacy go to ato.gov.au/privacy

TRUSTEE'S OR DIRECTOR'S DECLARATION:

I declare that, the current trustees and directors have authorised this annual return and i records. I have received a copy of the audit report and are aware of any matters raised return, including any attached schedules and additional documentation is true and corre	herein. Th					
Authorised trustee's, director's or public officer's signature						
		Day	N	onth		Year
	Date	,	/		/	
Preferred trustee or director contact details:			,		,	
Title: Mr Mrs Miss Ms Other						
Family name						
First given name Other given names						
Phone number						
Email address						
Non-individual trustee name (if applicable)						
Non-individual trustee name (if applicable)						
ABN of non-individual trustee						
Time taken to prepare and complete this annual return	H	Irs				
The Commissioner of Taxation, as Registrar of the Australian Business Register, may us provide on this annual return to maintain the integrity of the register. For further information	se the ABN ion, refer to	N and b o the ir	ousines	s deta ons.	ails whic	ch you
TAX AGENT'S DECLARATION: I declare that the Self-managed superannuation fund annual return 2020 has been prepared by the trustees, that the trustees have given me a declaration stating that the incomplete trustees have given me and declaration stating that the incomplete trustees have given me and declaration stating that the incomplete trustees have given me and declaration stating that the incomplete trustees have given me and declaration stating that the incomplete trustees have given me and declaration stating that the incomplete trustees have given me and declaration stating that the incomplete trustees have given me and declaration stating that the incomplete trustees have given me and declaration stating that the incomplete trustees have given me and declaration stating that the incomplete trustees have given me and declaration stating that the incomplete trustees have given me and declaration stating that the incomplete trustees have given me and declaration stating that the incomplete trustees have given me and declaration stating that the incomplete trustees have given me and declaration stating that the incomplete trustees have given me and declaration stating that the incomplete trustees have given me and declaration stating that the incomplete trustees have given me and declaration stating that the incomplete trustees have given me and declaration stating that the incomplete trustees have given me and declaration stating that the incomplete trustees have given me and declaration stating that the incomplete trustees have given me and declaration stating that the incomplete trustees have given me and declaration stating that the incomplete trustees have given the incomplete trustees have gi						
and correct, and that the trustees have authorised me to lodge this annual return.						
Tax agent's signature						
•	Date	Day	, /	l onth	/	Year
Tax agent's signature	Date	Day	/	l onth	/	Year
•	Date	Day	/	Ionth	/	Year
Tax agent's signature Tax agent's contact details	Date	Day	/	l onth	/	Year
Tax agent's signature Tax agent's contact details Title: Mr Mrs Miss Ms Other	Date	Day	/	I onth	/	Year
Tax agent's signature Tax agent's contact details Title: Mr Mrs Miss Ms Other	Date	Day	/	l onth	/	Year
Tax agent's signature Tax agent's contact details Title: Mr Mrs Miss Ms Other Family name Other given names	Date	Day	/	1onth	/	Year
Tax agent's signature Tax agent's contact details Title: Mr Mrs Miss Ms Other Family name	Date	Day	/	lonth	/	Year
Tax agent's signature Tax agent's contact details Title: Mr Mrs Miss Ms Other Family name First given name Other given names Tax agent's practice			/		/	Year
Tax agent's signature Tax agent's contact details Title: Mr Mrs Miss Ms Other Family name Other given names			/ / gent nu		/	Year
Tax agent's signature Tax agent's contact details Title: Mr Mrs Miss Ms Other Family name First given name Other given names Tax agent's practice			/		/	Year

For the year ended 30 June 2020





2,278.28

259.00

793.28

(1,744.00)

2020 (57,526.00)Benefits accrued as a result of operations Less Realised Accounting Capital Gains 13,969.00 Accounting Trust Distributions 1,839.00 Non Taxable Contributions 1,500.00 Tax Adjustment - Capital Works Expenditure (D1) 70.00 17,378.00 Add Decrease in MV of investments 114,815.00 Franking Credits 6,206.00 Foreign Credits 28.00 **Net Capital Gains** 9,848.00 **Taxable Trust Distributions** 624.00 Distributed Foreign income 137.00 131,658.00 SMSF Annual Return Rounding (4.00)**Taxable Income or Loss** 56,750.00 Income Tax on Taxable Income or Loss 8,512.50 Less Franking Credits 6,206.04 Foreign Credits 28.18

CURRENT TAX OR REFUND

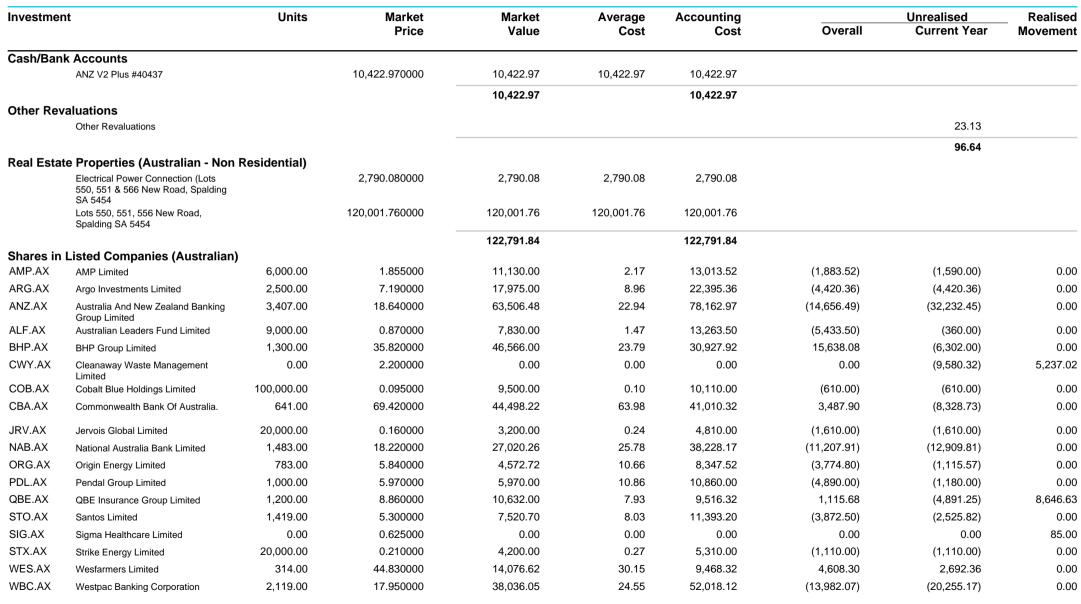
Income Tax Instalments Paid

AMOUNT DUE OR REFUNDABLE

Supervisory Levy

^{*} Distribution tax components review process has not been completed for the financial year.

Investment Summary with Market Movement



Investment Summary with Market Movement



Investment		Units	Market Price	Market Value	Average Cost	Accounting Cost	Overall	Unrealised Current Year	Realised Movement
WPL.AX \	Woodside Petroleum Ltd	500.00	21.650000	10,825.00	33.30	16,650.24	(5,825.24)	(5,825.24)	0.00
				327,059.05		375,485.48	(48,426.43)	(112,154.36)	13,968.65
Stapled Secu	urities								
SYD.AX S	Sydney Airport	1,600.00	5.670000	9,072.00	6.51	10,422.00	(1,350.00)	(3,792.00)	0.00
				9,072.00		10,422.00	(1,350.00)	(3,792.00)	0.00
Units in Liste	ed Unit Trusts (Australian)								
MGE.AX	Mag Global Equities	4,500.00	3.980000	17,910.00	3.66	16,490.00	1,420.00	1,035.00	0.00
				17,910.00		16,490.00	1,420.00	1,035.00	0.00
				487,255.86		535,612.29	(48,356.43)	(114,814.72)	13,968.65

Investment Performance



Investment	Opening Value	Purchases / Additions	Sales / Reductions	Closing Value	Realised Market Gain	Unrealised Market Gain	Net Income	Income and Market Gain	Return %
Bank Accounts									
ANZ V2 Plus #40437	46,660.85	0.00	0.00	10,422.97	0.00	0.00	62.82	62.82	0.13 %
	46,660.85	0.00	0.00	10,422.97	0.00	0.00	62.82	62.82	0.13 %
Real Estate Properties (Australian - N	Ion Residential)								
Electrical Power Connection (Lots 550, 551 & 566 New Road, Spalding SA 5454	2,790.08	0.00	0.00	2,790.08	0.00	0.00	0.00	0.00	0.00 %
Lots 550, 551, 556 New Road Spalding SA 5454	120,001.76	0.00	0.00	120,001.76	0.00	0.00	2,477.57	2,477.57	2.06 %
	122,791.84	0.00	0.00	122,791.84	0.00	0.00	2,477.57	2,477.57	2.02 %
Shares in Listed Companies (Austral	ian)								
AMP.AX AMP Limited	12,720.00	0.00	0.00	11,130.00	0.00	(1,590.00)	0.00	(1,590.00)	(12.50) %
ARG.AX Argo Investments Limited	0.00	22,395.36	0.00	17,975.00	0.00	(4,420.36)	0.00	(4,420.36)	(19.74) %
ANZ.AX Australia And New Zealand Banking Group Limited	90,554.10	5,184.83	0.00	63,506.48	0.00	(32,232.45)	7,102.65	(25,129.80)	(26.25) %
ALF.AX Australian Leaders Fund Limited	8,190.00	0.00	0.00	7,830.00	0.00	(360.00)	498.21	138.21	1.69 %
BHP.AX BHP Group Limited	41,160.00	11,708.00	0.00	46,566.00	0.00	(6,302.00)	3,470.40	(2,831.60)	(5.36) %
CWY.AX Cleanaway Waste Management Limited	23,300.00	0.00	13,719.68	0.00	5,237.02	(9,580.32)	271.43	(4,071.87)	(42.50) %
COB.AX Cobalt Blue Holdings Limited	0.00	10,110.00	0.00	9,500.00	0.00	(610.00)	0.00	(610.00)	(6.03) %
CBA.AX Commonwealth Bank Of Australia.	50,164.68	2,662.27	0.00	44,498.22	0.00	(8,328.73)	3,782.66	(4,546.07)	(8.61) %
JRV.AX Jervois Global Limited	0.00	4,810.00	0.00	3,200.00	0.00	(1,610.00)	0.00	(1,610.00)	(33.47) %
NAB.AX National Australia Bank Limited	27,147.52	12,782.55	0.00	27,020.26	0.00	(12,909.81)	2,448.50	(10,461.31)	(26.20) %
ORG.AX Origin Energy Limited	5,460.57	227.72	0.00	4,572.72	0.00	(1,115.57)	323.14	(792.43)	(13.93) %
PDL.AX Pendal Group Limited	7,150.00	0.00	0.00	5,970.00	0.00	(1,180.00)	260.71	(919.29)	(12.86) %
QBE.AX QBE Insurance Group Limited	14,077.70	9,813.82	8,368.27	10,632.00	8,646.63	(4,891.25)	374.00	4,129.38	26.60 %
09/44/2022 44:20:52									

Investment Performance



Investme	ent	Opening Value	Purchases / Additions	Sales / Reductions	Closing Value	Realised Market Gain	Unrealised Market Gain	Net Income	Income and Market Gain	Return %
STO.AX	Santos Limited	10,046.52	0.00	0.00	7,520.70	0.00	(2,525.82)	333.36	(2,192.46)	(21.82) %
SIG.AX	Sigma Healthcare Limited	0.00	5,810.00	5,810.00	0.00	85.00	0.00	142.86	227.86	0.00 %
STX.AX	Strike Energy Limited	0.00	5,310.00	0.00	4,200.00	0.00	(1,110.00)	0.00	(1,110.00)	(20.90) %
WES.AX	Wesfarmers Limited	10,920.32	463.94	0.00	14,076.62	0.00	2,692.36	666.51	3,358.87	29.50 %
WBC.AX	Westpac Banking Corporation	46,964.16	11,327.06	0.00	38,036.05	0.00	(20,255.17)	1,892.57	(18,362.60)	(31.50) %
WPL.AX	Woodside Petroleum Ltd	0.00	16,650.24	0.00	10,825.00	0.00	(5,825.24)	593.80	(5,231.44)	(31.42) %
		347,855.57	119,255.79	27,897.95	327,059.05	13,968.65	(112,154.36)	22,160.80	(76,024.91)	(17.31) %
Stapled S	ecurities									
SYD.AX	Sydney Airport	12,864.00	0.00	0.00	9,072.00	0.00	(3,792.00)	624.00	(3,168.00)	(24.63) %
		12,864.00	0.00	0.00	9,072.00	0.00	(3,792.00)	624.00	(3,168.00)	(24.63) %
Units in L	isted Unit Trusts (Australian)								
MGE.AX	Mag Global Equities	16,875.00	0.00	0.00	17,910.00	0.00	1,035.00	1,215.00	2,250.00	13.33 %
		16,875.00	0.00	0.00	17,910.00	0.00	1,035.00	1,215.00	2,250.00	13.33 %
		547,047.26	119,255.79	27,897.95	487,255.86	13,968.65	(114,911.36)	26,540.19	(74,402.52)	(11.65) %

Investment Income Report

As at 30 June 2020



Investme	nt	Total Income	Franked	Unfranked	Interest/ Other	Franking Credits	Foreign Income	As Foreign Credits * 1	ssessable Income (Excl. Capital Gains) * 2	Other TFN Deductions Credits	Distributed Capital Gains	Non- Assessable Payments
Bank Acc	ounts											
	ANZ V2 Plus #40437	62.82			62.82	0.00	0.00	0.00	62.82		0.00	0.00
		62.82			62.82	0.00	0.00	0.00	62.82		0.00	0.00
Real Esta	te Properties (Australian - No	n Residential)										
	Lots 550, 551, 556 New Road, Spalding SA 5454	4,160.00							4,160.00			
		4,160.00							4,160.00			
Shares in	Listed Companies (Australia	n)										
ANZ.AX	Australia And New Zealand Banking Group Limited	5,209.60	4,417.12	792.48		1,893.05			7,102.65	0.00		
ALF.AX	Australian Leaders Fund Limited	450.00	112.50	337.50		48.21			498.21	0.00		
BHP.AX	BHP Group Limited	2,429.28	2,429.28	0.00		1,041.12			3,470.40	0.00		
CWY.AX	Cleanaway Waste Management Limited	190.00	190.00	0.00		81.43			271.43	0.00		
CBA.AX	Commonwealth Bank Of Australia.	2,647.86	2,647.86	0.00		1,134.80			3,782.66	0.00		
NAB.AX	National Australia Bank Limited	1,713.95	1,713.95	0.00		734.55			2,448.50	0.00		
ORG.AX	Origin Energy Limited	226.20	226.20	0.00		96.94			323.14	0.00		
PDL.AX	Pendal Group Limited	250.00	25.00	225.00		10.71			260.71	0.00		
QBE.AX	QBE Insurance Group Limited	297.50	178.50	119.00		76.50			374.00	0.00		
STO.AX	Santos Limited	233.35	233.35	0.00		100.01			333.36	0.00		
SIG.AX	Sigma Healthcare Limited	100.00	100.00	0.00		42.86			142.86	0.00		
WES.AX	Wesfarmers Limited	466.56	466.56	0.00		199.95			666.51	0.00		
WBC.AX	Westpac Banking Corporation	1,324.80	1,324.80	0.00		567.77			1,892.57	0.00		
WPL.AX	Woodside Petroleum Ltd	415.66	415.66	0.00		178.14			593.80	0.00		
		15,954.76	14,480.78	1,473.98		6,206.04			22,160.80	0.00		
Stapled S	ecurities											
SYD.AX	Sydney Airport	624.00		459.20	164.31	0.00	0.00	0.00	623.51	0.00	0.00	0.49
		624.00		459.20	164.31	0.00	0.00	0.00	623.51	0.00	0.00	0.49

Units in Listed Unit Trusts (Australian)

Investment Income Report



Investment		Total Income	Franked	Unfranked	Interest/ Other	Franking Credits	Foreign Income	Foreign Credits * 1	Assessable Income (Excl. Capital Gains) * 2	Other		Non- Assessable Payments
MGE.AX	Mag Global Equities	1,215.00			0.06	0.00	137.48	28.18	165.72	0.00	480.00	222.68
		1,215.00			0.06	0.00	137.48	28.18	165.72	0.00	480.00	222.68
		22,016.58	14,480.78	1,933.18	227.19	6,206.04	137.48	28.18	27,172.85	0.00	480.00	223.17

Total Assessable Income	27,652.85
Net Capital Gain	480.00
Assessable Income (Excl. Capital Gains)	27,172.85

^{* 1} Includes foreign credits from foreign capital gains.

^{* 2} Assessable Income in the SMSF Annual Return will be different as capital gains and losses from disposals of assets have not been included. For a breakdown of Distributed Capital Gains and Non-Assessable Payments refer to Distributions Reconciliation Report.

Coles Choice Meats Pty Ltd Superannuation Fund Investment Total Return Report



As at 30 June 2020

Investmen	t	Units	Market Price	Market Value	Accounting Cost	Unrealised Gain/(Loss)	Gain/ (Loss)%	YTD Income * (Gross)	Income Since* Held (Gross)
Cash/Bank	k Accounts								
	ANZ V2 Plus #40437		10,422.970000	10,422.97	10,422.97			62.82	111.83
				10,422.97	10,422.97			62.82	111.83
Real Estat	e Properties (Australian - N	on Residential)							
	Electrical Power Connection (Lots 550, 551 & 566 New Road, Spalding SA 5454		2,790.080000	2,790.08	2,790.08				
	Lots 550, 551, 556 New Road, Spalding SA 5454		120,001.760000	120,001.76	120,001.76			4,160.00	8,320.00
				122,791.84	122,791.84			4,160.00	8,320.00
Shares in	Listed Companies (Australi	an)							
AMP.AX	AMP Limited	6,000.00	1.855000	11,130.00	13,013.52	(1,883.52)	(14.47) %		460.85
ARG.AX	Argo Investments Limited	2,500.00	7.190000	17,975.00	22,395.36	(4,420.36)	(19.74) %		
ANZ.AX	Australia And New Zealand Banking Group Limited	3,407.00	18.640000	63,506.48	78,162.97	(14,656.49)	(18.75) %	7,102.65	17,427.55
ALF.AX	Australian Leaders Fund Limited	9,000.00	0.870000	7,830.00	13,263.50	(5,433.50)	(40.97) %	498.21	1,232.90
BHP.AX	BHP Group Limited	1,300.00	35.820000	46,566.00	30,927.92	15,638.08	50.56 %	3,470.40	9,754.07
COB.AX	Cobalt Blue Holdings Limited	100,000.00	0.095000	9,500.00	10,110.00	(610.00)	(6.03) %		
CBA.AX	Commonwealth Bank Of Australia.	641.00	69.420000	44,498.22	41,010.32	3,487.90	8.50 %	3,782.66	8,882.67
JRV.AX	Jervois Global Limited	20,000.00	0.160000	3,200.00	4,810.00	(1,610.00)	(33.47) %		
NAB.AX	National Australia Bank Limited	1,483.00	18.220000	27,020.26	38,228.17	(11,207.91)	(29.32) %	2,448.50	4,937.50
ORG.AX	Origin Energy Limited	783.00	5.840000	4,572.72	8,347.52	(3,774.80)	(45.22) %	323.14	473.55
PDL.AX	Pendal Group Limited	1,000.00	5.970000	5,970.00	10,860.00	(4,890.00)	(45.03) %	260.71	1,055.37
QBE.AX	QBE Insurance Group Limited	1,200.00	8.860000	10,632.00	9,516.32	1,115.68	11.72 %	374.00	1,245.24
STO.AX	Santos Limited	1,419.00	5.300000	7,520.70	11,393.20	(3,872.50)	(33.99) %	333.36	720.99
STX.AX	Strike Energy Limited	20,000.00	0.210000	4,200.00	5,310.00	(1,110.00)	(20.90) %		
WES.AX	Wesfarmers Limited	314.00	44.830000	14,076.62	9,468.32	4,608.30	48.67 %	666.51	2,513.05
WBC.AX	Westpac Banking Corporation	2,119.00	17.950000	38,036.05	52,018.12	(13,982.07)	(26.88) %	1,892.57	7,927.70
WPL.AX	Woodside Petroleum Ltd	500.00	21.650000	10,825.00	16,650.24	(5,825.24)	(34.99) %	593.80	593.80

08/11/2022 11:39:54

Investment Total Return Report

Investment	Units	Market Price	Market Value	Accounting Cost	Unrealised Gain/(Loss)	Gain/ (Loss)%	YTD Income* (Gross)	Income Since* Held (Gross)
			327,059.05	375,485.48	(48,426.43)	(12.90) %	21,746.51	57,225.24
Stapled Securities								
SYD.AX Sydney Airport	1,600.00	5.670000	9,072.00	10,422.00	(1,350.00)	(12.95) %	624.00	1,224.00
			9,072.00	10,422.00	(1,350.00)	(12.95) %	624.00	1,224.00
Units in Listed Unit Trusts (Austra	lian)							
MGE.AX Mag Global Equities	4,500.00	3.980000	17,910.00	16,490.00	1,420.00	8.61 %	1,243.18	1,243.18
			17,910.00	16,490.00	1,420.00	8.61 %	1,243.18	1,243.18
		_	487,255.86	535,612.29	(48,356.43)	(9.03) %	27,836.51	68,124.25



^{*} Gross income includes the cash component and credits

Realised Capital Gains Report

For The Period 01 July 2019 - 30 June 2020



Investment		Acc	ounting Treatme	nt		Tax Treatment							
Purchase Contract Date	Disposal Contract Date	Units	Cost	Proceeds	Accounting Profit/(Loss)	Adjusted Cost Base	Reduced Cost Base	Indexed Cost Base	Indexed Gains	Discounted Gains (Gross)	Other Gains	Capital Loss	
Shares in Lis	ted Companies	(Australian)											
CWY.AX -	Cleanaway Wast	e Management	Limited										
14/02/2018	13/02/2020	10,000.00	13,719.68	18,956.70	5,237.02	13,719.68	13,719.68	0.00	0.00	5,237.02	0.00	0.00	
		10,000.00	13,719.68	18,956.70	5,237.02	13,719.68	13,719.68	0.00	0.00	5,237.02	0.00	0.00	
QBE.AX - C	QBE Insurance G	roup Limited											
28/08/2015	14/02/2020	16.00	207.36	224.25	16.89	207.36	207.36	0.00	0.00	16.89	0.00	0.00	
13/04/2017	14/02/2020	28.00	357.72	392.44	34.72	357.72	357.72	0.00	0.00	34.72	0.00	0.00	
13/03/2014	14/02/2020	5.00	62.60	70.08	7.48	62.60	62.60	0.00	0.00	7.48	0.00	0.00	
24/08/2018	14/02/2020	23.00	251.62	322.36	70.74	251.62	251.62	0.00	0.00	70.74	0.00	0.00	
14/04/2016	14/02/2020	29.00	311.46	406.45	94.99	311.46	311.46	0.00	0.00	94.99	0.00	0.00	
05/09/2014	14/02/2020	511.00	5,359.17	7,161.96	1,802.79	5,359.17	5,359.17	0.00	0.00	1,802.79	0.00	0.00	
29/09/2017	14/02/2020	24.00	246.72	336.37	89.65	246.72	246.72	0.00	0.00	89.65	0.00	0.00	
20/04/2018	14/02/2020	5.00	48.65	70.08	21.43	48.65	48.65	0.00	0.00	21.43	0.00	0.00	
28/09/2016	14/02/2020	23.00	222.81	322.36	99.55	222.81	222.81	0.00	0.00	99.55	0.00	0.00	
30/06/2014	14/02/2020	500.00	680.00	7,007.78	6,327.78	680.00	680.00	0.00	0.00	6,327.78	0.00	0.00	
08/03/2019	14/02/2020	26.00	322.66	364.40	41.74	322.66	322.66	0.00	0.00	0.00	41.74	0.00	
04/10/2019	14/02/2020	24.00	297.50	336.37	38.87	297.50	297.50	0.00	0.00	0.00	38.87	0.00	
		1,214.00	8,368.27	17,014.90	8,646.63	8,368.27	8,368.27	0.00	0.00	8,566.02	80.61	0.00	
SIG.AX - S	igma Healthcare	Limited											
05/07/2019	22/05/2020	10,000.00	5,810.00	5,895.00	85.00	5,810.00	5,810.00	0.00	0.00	0.00	85.00	0.00	
		10,000.00	5,810.00	5,895.00	85.00	5,810.00	5,810.00	0.00	0.00	0.00	85.00	0.00	
		21,214.00	27,897.95	41,866.60	13,968.65	27,897.95	27,897.95	0.00	0.00	13,803.04	165.61	0.00	

Realised Capital Gains Report





Investment		Accounting Treatm	ent		Tax Treatment							
Purchase Contract Date	Disposal Units Contract Date	Cost	Proceeds	Accounting Profit/(Loss)	Adjusted Cost Base	Reduced Cost Base	Indexed Cost Base	Indexed Gains	Discounted Gains (Gross)	Other Gains	Capital Loss	
Units in Liste	d Unit Trusts (Australian)											
MGE.AX - I	Mag Global Equities											
	0.00	0.00	0.00	0.00	0.00	0.00	0.00	0.00	720.00	0.00	0.00	
	0.00	0.00	0.00	0.00	0.00	0.00	0.00	0.00	720.00	0.00	0.00	
	0.00	0.00	0.00	0.00	0.00	0.00	0.00	0.00	720.00	0.00	0.00	
	21,214.00	27,897.95	41,866.60	13,968.65	27,897.95	27,897.95	0.00	0.00	14,523.04	165.61	0.00	