Statement of Financial Position

Operating Statement

Notes to the Financial Statements

Trustees Declaration

Compilation Report

Members Statement

Trustee Minute / Resolution

Statement of Taxable Income

Investment Summary

Investment Income

Realised Capital Gains

SMSF Annual Return

Capital Gains Schedule

Losses Schedule

General Ledger - Audit View

Trial Balance

Jenbers Superannuation Fund Statement of Financial Position

As at 30 June 2021

	Note	2021	2020
• •		\$	\$
Assets			
Investments			
Derivatives (Options, Hybrids, Future Contracts)	2	2,695.98	0.00
Managed Investments (Australian)	3	358,216.52	326,208.98
Shares in Listed Companies (Australian)	4	107,290.55	63,976.76
Shares in Listed Companies (Overseas)	5	81,301.78	106,536.12
Units in Listed Unit Trusts (Australian)	6	6,286.50	5,012.00
Total Investments	_	555,791.33	501,733.86
Other Assets			
Distributions Receivable		25,616.07	18,712.65
Cash at Bank - Macquarie No. 1		2,040.69	618.93
Cash at Bank - Macquarie No. 2		786.50	1,541.77
Interactive Brokers		4,267.50	0.00
ANZ E Trade Account		10,908.05	36,056.48
Reinvestment Residual Account		2.21	4.30
SAXO AUD		246.38	19,167.77
SAXO USD		63,423.78	10,887.20
Jenbers Superannuation Fund		19,000.00	0.00
GST Refundable		600.41	3,227.92
Income Tax Refundable		2,080.03	2,817.87
Total Other Assets	_	128,971.62	93,034.89
Total Assets	-	684,762.95	594,768.75
Net assets available to pay benefits	-	684,762.95	594,768.75
Represented by:			
Liability for accrued benefits allocated to members' accounts	8, 9		
Taylor, Jennifer - Pension (Account Based Pension)		684,762.95	594,768.75
Total Liability for accrued benefits allocated to members' accounts	=	684,762.95	594,768.75

The accompanying notes form part of these financial statements.

Jenbers Superannuation Fund Operating Statement

	Note	2021	2020
		\$	\$
Income			
Investment Income			
Trust Distributions	12	29,834.46	24,348.23
Dividends Received	11	2,399.70	1,699.69
Interest Received		20.53	90.35
Investment Gains			
Changes in Market Values	13	83,116.53	6,722.62
Total Income	-	115,371.22	32,860.89
Expenses			
Accountancy Fees		2,310.00	3,884.75
Administration Costs		275.00	275.00
ATO Supervisory Levy		259.00	259.00
Auditor's Remuneration		495.00	495.00
ASIC Fees		55.00	54.00
Investment Expenses		7,362.05	4,166.93
	-	10,756.05	9,134.68
Member Payments			
Pensions Paid		16,000.00	14,600.00
Total Expenses	-	26,756.05	23,734.68
Benefits accrued as a result of operations before income tax	-	88,615.17	9,126.21
Income Tax Expense	14	(1,379.03)	(2,093.87)
Benefits accrued as a result of operations	-	89,994.20	11,220.08

For the year ended 30 June 2021

Note 1: Summary of Significant Accounting Policies

The trustees have prepared the financial statements on the basis that the superannuation fund is a non-reporting entity because there are no users dependent on general purpose financial statements. The financial statements are therefore special purpose financial statements that have been prepared in order to meet the requirements of the Superannuation Industry (Supervision) Act 1993 and accompanying Regulations, the trust deed of the fund and the needs of members.

The financial statements have also been prepared on a cash basis and are based on historical costs, except for investments, which have been measured at market values.

The following significant accounting policies, which are consistent with the policies applied in the previous period unless otherwise stated, have been adopted in the preparation of the financial statements.

The financial statements were authorised for issue by the Director(s).

a. Measurement of Investments

The fund initially recognises:

- (i) an investment when it controls the future economic benefits expected to flow from the asset. For financial assets, the trade date is considered to be the date on which control of the future economic benefits attributable to the asset passes to the fund; and
- (ii) a financial liability on the date it becomes a party to the contractual provisions of the instrument.

Investments of the fund have been measured at their market values, which refers to the amount that a willing buyer could reasonably be expected to pay to acquire the asset from a willing seller if the following assumptions were made:

- that the buyer and the seller deal with each other at arm's length in relation to the sale;
- that the sale occurred after proper marketing of the asset; and
- that the buyer and the seller acted knowledgeably and prudentially in relation to the sale.

Market values have been determined as follows:

- (i) shares and other securities listed on the Australian Securities Exchange by reference to the relevant market quotations at the end of the reporting period;
- (ii) units in managed funds by reference to the unit redemption price at the end of the reporting period;
- (iii) fixed-interest securities by reference to the redemption price at the end of the reporting period;
- (iv) unlisted investments are stated at trustees' assessment based on estimated market value at balance date or where necessary, an external valuer's opinion; and
- (v) investment properties at the trustees' assessment of the market value or where necessary a qualified independent valuer's opinion at the end of reporting period.

Financial liabilities, such as trade creditors and other payables, are measured at the gross value of the outstanding balance at the end of the reporting period. The trustees have determined that the gross values of the fund's financial liabilities are equivalent to their market values. Any remeasurement changes in the gross values of non-current financial liabilities (including liabilities for members' accrued benefits) are recognised in the operating statement in the periods in which they occur.

b. Cash and Cash Equivalents

Cash and cash equivalents include cash on hand and at call, deposits with banks and short-term, highly liquid investments that are readily convertible to cash and subject to an insignificant risk of change in value.

c. Revenue

Revenue is recognised at the fair value of the consideration received or receivable.

Interest revenue

Interest revenue is recognised in respect of fixed-interest securities, and cash and cash equivalent balances. Interest revenue is recognised upon receipt.

For the year ended 30 June 2021

Dividend revenue

Dividend revenue is recognised when the dividend has been paid or, in the case of dividend reinvestment schemes, when the dividend is credited to the benefit of the fund.

Rental revenue

Rental revenue arising from operating leases on investment properties is recognised upon receipt.

Distribution revenue

Distributions from unit trusts and managed funds are recognised as at the date the unit value is quoted ex-distribution and if not received at the end of the reporting period, are reflected in the statement of financial position as a receivable at market value.

Remeasurement changes in market values

Remeasurement changes in the market values of assets are recognised as income and are determined as the difference between the market value at year-end or consideration received (if sold during the year) and the market value as at the prior year-end or cost (if the investment was acquired during the period).

d. Liability for Accrued Benefits

The liability for accrued benefits represents the fund's present obligation to pay benefits to members and beneficiaries and has been calculated as the difference between the carrying amount of the assets and the carrying amount of the other payables and income tax liabilities as at the end of the reporting period.

e. Goods and Services Tax (GST)

Revenues, expenses and assets are recognised net of the amount of GST, except where the amount of GST incurred is not recoverable from the Australian Taxation Office (ATO).

The net amount of GST recoverable from, or payable to, the ATO is included with other receivables or other payables in the statement of financial position.

f. Critical Accounting Estimates and Judgements

The preparation of financial statements requires the trustees to make judgements, estimates and assumptions that affect the application of accounting policies and the reported amounts of assets and liabilities, income and expenses. Actual results may differ from these estimates.

Estimates and underlying assumptions are reviewed on an ongoing basis. Revisions to accounting estimates are recognised in the period in which the estimate is revised and in any future period affected.

Note 2: Derivatives (Options, Hybrids, Future Contracts)

	2021 \$	2020 \$
Short Open Positions	2,695.98	0.00
	2,695.98	0.00
Note 3: Managed Investments (Australian)		
	2021 \$	2020 \$
APN AREIT Fund	19,797.88	16,469.43

For the year ended 30 June 2021

Hyperion Small Growth Companies Fund	52,031.74	45,850.65
Bentham Ws Global Income Fund	10,146.97	9,727.48
Pimco Aust Bond Fund - Wholesale	10,547.66	10,855.26
PIMCO Global Bond Fd - Ws Class	20,094.60	20,525.31
Fidelity Aust Equities Fund	33,491.37	28,007.94
Greencape High Conviction Fund	34,369.15	29,341.09
IFP Global Franchise	45,009.56	44,005.49
Arrowstreet Global Equity Fund	38,075.54	36,379.01
Platinum - International Fund	20,289.09	17,346.40
Platinum - Asia Fund	22,011.86	22,895.64
Pendal Small Comps Fund	24,163.10	21,347.67
Resolution Cap Glbl Prop Sec Fund	28,188.00	23,457.61
	358,216.52	326,208.98

Note 4: Shares in Listed Companies (Australian)

Note 4: Shares in Listed Companies (Australian)	2021 \$	2020 \$
The A2 Milk Company Limited	7,500.00	0.00
Altium Limited	14,676.00	0.00
Bigtincan Holdings Limited	6,810.00	0.00
Dubber Corporation Limited	0.00	5,650.00
EML Payments Limited	0.00	10,020.00
Flexigroup Limited	0.00	4,500.00
Humm Group Limited	6,435.00	0.00
IGO Limited	7,630.00	0.00
Kalium Lakes Limited	980.00	580.00
Mcpherson's Limited	4,400.00	0.00
Moneyme Limited	6,720.00	0.00
Propel Funeral Partners Limited	0.00	4,214.00
Raiz Invest Limited	8,415.00	0.00
Superloop Limited	0.00	4,455.00
Spdr S&p/asx 200 Fund	43,724.55	34,557.76
	107,290.55	63,976.76

For the year ended 30 June 2021

Note 5: Shares in Listed Companies (Overseas)	2021	2020
	\$	\$
Comcast Corp - Ordinary Shares - Class A	11,528.38	8,633.19
iShs Cr S&P MC Shs	0.00	34,046.88
Nektar Therapeutics	0.00	10,461.32
Invesco Capital Management LLC - Invesco QQQ Trust Series 1	69,773.40	53,394.73
	81,301.78	106,536.12
Note 6: Units in Listed Unit Trusts (Australian)		
	2021 \$	2020 \$
Betashares Aus Top20 Equity Yield Max Fund (Mg Fd) - Trading Managed Fund Units	6,286.50	5,012.00
	6,286.50	5,012.00

Note 8: Liability for Accrued Benefits

	2021 \$	2020 \$
Liability for accrued benefits at beginning of year	594,768.75	583,548.67
Benefits accrued as a result of operations	89,994.20	11,220.08
Current year member movements	0.00	0.00
Liability for accrued benefits at end of year	684,762.95	594,768.75

Note 9: Vested Benefits

Vested benefits are benefits which are not conditional upon continued membership of the fund (or any factor other than resignation from the plan) and include benefits which members were entitled to receive had they terminated their fund membership as at the end of the reporting period.

	2021 \$	2020 \$
Vested Benefits	684,762.95	594,768.75

Note 10: Guaranteed Benefits

No guarantees have been made in respect of any part of the liability for accrued benefits.

For the year ended 30 June 2021

Note 11: Dividends

	2021 \$	2020 \$
BHP Group Limited	0.00	341.11
Coles Group Limited.	0.00	196.50
Comcast Corp - Ordinary Shares - Class A	163.27	47.00
Invesco Capital Management LLC - Invesco QQQ Trust Series 1	299.30	288.87
Mcpherson's Limited	280.00	180.00
Propel Funeral Partners Limited	168.00	137.20
Sonic Healthcare Limited	153.00	0.00
Spdr S&p/asx 200 Fund	917.09	0.00
iShs Cr S&P MC Shs	419.04	509.01
	2,399.70	1,699.69

Note 12: Trust Distributions

	2021 \$	2020 \$
Bentham Ws Global Income Fund	606.52	401.90
Resolution Cap Glbl Prop Sec Fund	477.69	484.75
Pimco Aust Bond Fund - Wholesale	160.65	311.27
Hyperion Small Growth Companies Fund	4,205.77	5,377.75
Fidelity Aust Equities Fund	1,454.51	1,911.66
PIMCO Global Bond Fd - Ws Class	551.16	702.54
Greencape High Conviction Fund	2,950.44	355.82
Platinum - Asia Fund	4,359.59	2,008.74
Platinum - International Fund	603.04	793.31
Betashares Aus Top20 Equity Yield Max Fund (Mg Fd) - Trading Managed Fund Units Spdr S&p/asx Small Ordinaries Fund	435.66 38.77	463.44 0.00
APN AREIT Fund	1,076.28	1,300.58
Arrowstreet Global Equity Fund	7,070.96	3,509.27
Pendal Small Comps Fund	3,264.42	408.11
IFP Global Franchise	2,579.00	4,684.01
Spdr S&p/asx 200 Fund	0.00	1,635.08
	29,834.46	24,348.23

Note 13: Changes in Market ValuesUnrealised Movements in Market V	/alue 2021 \$	2020 \$
Derivatives (Options, Hybrids, Future Contracts) Interactive Brokers US/AUD Portfolio	0.02	216.57
Short Open Positions	(203.05)	0.00
	(203.03)	216.57
Managed Investments (Australian) APN AREIT Fund	3,328.45	(6,214.64)
Arrowstreet Global Equity Fund	1,696.53	983.92
Bentham Ws Global Income Fund	419.49	(411.76)
Fidelity Aust Equities Fund	5,483.43	(2,354.00)
Greencape High Conviction Fund	5,028.06	81.06
Hyperion Small Growth Companies Fund	6,181.09	5,936.68
IFP Global Franchise	1,004.07	2,899.62
PIMCO Global Bond Fd - Ws Class	(430.71)	(360.25)
Pendal Small Comps Fund	2,815.43	(2,415.59)
Pimco Aust Bond Fund - Wholesale	(307.60)	(442.31)
Platinum - Asia Fund	(883.78)	2,934.32
Platinum - International Fund	2,942.69	(740.85)
Resolution Cap Glbl Prop Sec Fund	4,730.39	(2,913.23)
	32,007.54	(3,017.03)
Shares in Listed Companies (Australian)		
Altium Limited	2,653.50	0.00
Bigtincan Holdings Limited	64.50	0.00
Dubber Corporation Limited	2,513.70	(2,513.70)
EML Payments Limited	(470.50)	470.50
Flexigroup Limited	1,142.50	(1,142.50)
Humm Group Limited	(2,415.00)	0.00
IGO Limited	(112.50)	0.00
Kalium Lakes Limited	400.00	(1,542.50)
Mcpherson's Limited	(4,555.00)	0.00
Moneyme Limited	2,200.43	0.00
Pioneer Credit Limited - Ordinary Fully Paid	0.00	(2,343.64)

Propel Funeral Partners Limited	768.50	(406.00)
Raiz Invest Limited	1,743.00	0.00
Rhipe Limited	0.00	(790.04)
Spdr S&p/asx 200 Fund	8,390.25	(4,177.65)
Superloop Limited	532.50	(532.50)
The A2 Milk Company Limited	(545.00)	0.00
Volpara Health Technologies Limited	0.00	(1,857.50)
Woodside Petroleum Ltd	(0.01)	0.00
	12,310.87	(14,835.53)
Shares in Listed Companies (Overseas) Comcast Corp - Ordinary Shares - Class A	2,895.19	(1,805.95)
Invesco Capital Management LLC - Invesco QQQ Trust Series 1	16,378.67	13,289.47
Nektar Therapeutics	151.27	(151.27)
iShs Cr S&P MC Shs	(746.88)	(329.83)
	18,678.25	11,002.42
Units in Listed Unit Trusts (Australian) Betashares Aus Top20 Equity Yield Max Fund (Mg Fd) - Trading Managed Fund Units	824.77	(1,154.47)
	824.77	(1,154.47)
Total Unrealised Movement	63,618.40	(7,788.04)
Realised Movements in Market Value	2021 \$	2020 \$
Derivatives (Options, Hybrids, Future Contracts) Interactive Brokers US/AUD Portfolio	3,580.37	188.06
	3,580.37	188.06
Shares in Listed Companies (Australian) Af Legal Group Ltd	1,592.00	0.00
Altium Limited	0.00	397.50
BHP Group Limited	0.00	787.06
Bigtincan Holdings Limited	(1,210.50)	0.00
Challenger Limited	0.00	24.55

Coles Group Limited.	0.00	357.00
Dubber Corporation Limited	3.80	0.00
EML Payments Limited	(212.00)	306.00
Electro Optic Systems Holdings Limited	0.00	1,433.20
Imexhs Limited	0.00	(1,065.00
Isignthis Ltd	0.00	4,578.44
Macquarie Group Limited	330.22	0.00
Mcpherson's Limited	0.00	1,095.00
Nextdc Limited - Ordinary Fully Paid	0.00	540.00
Oz Minerals Limited	1,856.01	0.00
Pioneer Credit Limited - Ordinary Fully Paid	0.00	(76.36)
Propel Funeral Partners Limited	(81.00)	0.00
Pushpay Holdings Limited	785.00	798.05
Raiz Invest Limited	2,509.50	0.00
Rhipe Limited	0.00	607.54
Sonic Healthcare Limited	307.10	(5.92
Superloop Limited	577.50	0.00
Volpara Health Technologies Limited	0.00	2,302.50
Webjet Limited	0.00	1,192.50
Woodside Petroleum Ltd	1,102.50	0.00
Zip Co Limited.	0.00	1,530.00
	7,560.13	14,802.06
n ares in Listed Companies (Overseas) Nektar Therapeutics	(3,823.26)	0.00
iShs Cr S&P MC Shs	11,718.90	0.00
	7,895.64	0.00
n its in Listed Unit Trusts (Australian) Spdr S&p/asx Small Ordinaries Fund	462.00	0.00
	462.00	0.00
al Realised Movement	19,498.14	14,990.12
al Market Movement	83,116.54	7,202.08

For the year ended 30 June 2021

Note 14: Income Tax Expense

The components of tax expense comprise	2021 \$	2020 \$
Current Tax	(1,379.03)	(2,093.87)
Income Tax Expense	(1,379.03)	(2,093.87)

The prima facie tax on benefits accrued before income tax is reconciled to the income tax as follows:

Prima facie tax payable on benefits accrued before income tax at 15%	13,292.28	1,368.93
Less: Tax effect of:		
Increase in MV of Investments	9,542.76	0.00
Exempt Pension Income	1,306.05	1,794.15
Realised Accounting Capital Gains	2,924.72	2,248.52
Accounting Trust Distributions	4,475.17	3,652.23
Tax Adjustment – Investment Expenses (I1)	0.00	0.00
Other Non Taxable Income	0.00	(71.92)
Add: Tax effect of:		
Decrease in MV of Investments	0.00	1,168.21
Pension non deductible expenses	1,613.40	1,369.95
Pension Payments	2,400.00	2,190.00
Franking Credits	206.85	314.08
Foreign Credits	71.58	84.52
Taxable Trust Distributions	214.58	568.31
Distributed Foreign Income	450.19	559.02
Rounding	(0.18)	(0.04)
Less credits:		
Franking Credits	1,379.03	2,093.87
Current Tax or Refund	(1,379.03)	(2,093.87)

The directors of the trustee company have determined that the fund is not a reporting entity and that the special purpose financial statements should be prepared in accordance with the accounting policies described in Note 1 to the financial statements.

In the opinion of the directors of the trustee company:

- the financial statements and notes to the financial statements for the year ended 30 June 2021 present fairly, in all material respects, the financial position of the superannuation fund at 30 June 2021 and the results of its operations for the year then ended in accordance with the accounting policies described in Note 1 to the financial statements;
- (ii) the financial statements and notes to the financial statements have been prepared in accordance with the requirements of the trust deed; and
- (iii) the operation of the superannuation fund has been carried out in accordance with its trust deed and in compliance with the requirements of the Superannuation Industry (Supervision) Act 1993 and associated Regulations during the year ended 30 June 2021.

Signed in accordance with a resolution of the directors of the trustee company by:

Jennifer Taylor Jenbers Pty Ltd Director

Compilation Report

We have compiled the accompanying special purpose financial statements of the Jenbers Superannuation Fund which comprise the statement of financial position as at 30/06/2021 the operating statement for the year then ended, a summary of significant accounting policies and other explanatory notes. The specific purpose for which the special purpose financial statements have been prepared is set out in Note 1 to the financial statements.

The Responsibility of the Trustee

The Trustee of Jenbers Superannuation Fund are solely responsible for the information contained in the special purpose financial statements, the reliability, accuracy and completeness of the information and for the determination that the financial reporting framework used is appropriate to meet their needs and for the purpose that the financial statements were prepared.

Our Responsibility

On the basis of information provided by the Trustee, we have compiled the accompanying special purpose financial statements in accordance with the financial reporting framework as described in Note 1 to the financial statements and APES 315: Compilation of Financial Information.

We have applied our expertise in accounting and financial reporting to compile these financial statements in accordance with the financial reporting framework described in Note 1 to the financial statements. We have complied with the relevant ethical requirements of APES 110: Code of Ethics for Professional Accountants.

Assurance Disclaimer

Since a compilation engagement is not an assurance engagement, we are not required to verify the reliability, accuracy or completeness of the information provided to us by management to compile these financial statements. Accordingly, we do not express an audit opinion or a review conclusion on these financial statements.

The special purpose financial statements were compiled exclusively for the benefit of the directors of the trustee company who are responsible for the reliability, accuracy and completeness of the information used to compile them. We do not accept responsibility for the contents of the special purpose financial statements.

Michelle Gargar

of

Superannuation Professionals Pty Ltd Suite 2A, Ground Floor Suite 2A, Ground Floor, 140 Bundall Road, Bundall, Queensland 4217

Signed:

Dated: 20/05/2022

Jenbers Superannuation Fund Members Statement

Jennifer Taylor 2/15 Gordon Street Labrador, Queensland, 4215, Australia

Your Details

Your Details		Nominated Beneficiaries	N/A
Date of Birth :	Provided	Vested Benefits	
Age:	67	Total Death Benefit	0.00
Tax File Number:	Provided	Current Salary	0.00
Date Joined Fund:	24/10/2012	Previous Salary	0.00
Service Period Start Date:	20/11/1994	Disability Benefit	0.00
Date Left Fund:			
Member Code:	TAYJEN00001A		
Account Start Date:	24/10/2012		
Account Phase:	Accumulation Phase		
Account Description:	Accumulation		

Your Balance **Total Benefits**

Preservation Components Preserved Unrestricted Non Preserved **Restricted Non Preserved**

Tax Components Tax Free Taxable

Your Detailed Account Summary
This Year
Opening balance at 01/07/2020
Increases to Member account during the period
Employer Contributions
Personal Contributions (Concessional)
Personal Contributions (Non Concessional)
Government Co-Contributions
Other Contributions
Proceeds of Insurance Policies
Transfers In
Net Earnings
Internal Transfer In
Decreases to Member account during the period
Pensions Paid
Contributions Tax
Income Tax
No TFN Excess Contributions Tax
Excess Contributions Tax
Refund Excess Contributions
Division 293 Tax
Insurance Policy Premiums Paid
Management Fees
Member Expenses
Benefits Paid/Transfers Out
Superannuation Surcharge Tax
Internal Transfer Out
Closing balance at 30/06/2021 0.00

Jenbers Superannuation Fund **Members Statement**

Jennifer Taylor 2/15 Gordon Street Labrador, Queensland, 4215, Australia

Your Details

Your Details		Nominated Beneficiaries	N/A
Date of Birth :	Provided	Vested Benefits	684,762.95
Age:	67	Total Death Benefit	684,762.95
Tax File Number:	Provided	Current Salary	0.00
Date Joined Fund:	24/10/2012	Previous Salary	0.00
Service Period Start Date:	20/11/1994	Disability Benefit	0.00
Date Left Fund:			
Member Code:	TAYJEN00002P		
Account Start Date:	01/07/2019		
Account Phase:	Retirement Phase		
Account Description:	Account Based Pension		

Your Balance		Your Detailed Account Summary	
Total Benefits	684,762.95		This Year
		Opening balance at 01/07/2020	594,768.75
Preservation Components			554,700.75
Preserved		Increases to Member account during the period	
Inrestricted Non Preserved	684,762.95	Employer Contributions	
Restricted Non Preserved		Personal Contributions (Concessional)	
ax Components		Personal Contributions (Non Concessional)	
Tax Free (40.93%)	280,300.55	Government Co-Contributions	
Taxable	404,462.40	Other Contributions	
axable	404,402.40	Proceeds of Insurance Policies	
		Transfers In	
		Net Earnings	105,994.20
		Internal Transfer In	
		Decreases to Member account during the period	
		Pensions Paid	16,000.00
		Contributions Tax	
		Income Tax	
		No TFN Excess Contributions Tax	
		Excess Contributions Tax	
		Refund Excess Contributions	
		Division 293 Tax	
		Insurance Policy Premiums Paid	
		Management Fees	
		Member Expenses	
		Benefits Paid/Transfers Out	
		Superannuation Surcharge Tax	
		Internal Transfer Out	
		Closing balance at 30/06/2021	684,762.95

Memorandum of Resolutions of the Director(s) of Jenbers Pty Ltd ACN: 160901860

ATF Jenbers Superannuation Fund

FINANCIAL STATEMENTS OF SUPERANNUATION FUND:	It was resolved that the financial statements would be prepared as special purpose financial statements as, in the opinion of the trustee(s), the superannuation fund is a non-reporting entity and therefore is not required to comply with all Australian Accounting Standards.
	The Chair tabled the financial statements and notes to the financial statements of the superannuation fund in respect of the year ended 30 June 2021 and it was resolved that such statements be and are hereby adopted as tabled.
ANNUAL RETURN:	Being satisfied that the fund had complied with the requirements of the Superannuation Industry (Supervision) Act 1993 (SISA) and Regulations during the year ended 30 June 2021, it was resolved that the annual return be approved, signed and lodged with the Australian Taxation Office.
INVESTMENT STRATEGY:	The allocation of the fund's assets and the fund's investment performance over the financial year were reviewed and found to be within the acceptable ranges outlined in the investment strategy. After considering the risk, rate of return and liquidity of the investments and the ability of the fund to discharge its existing liabilities, it was resolved that the investment strategy continues to reflect the purposes and circumstances of the fund and its members. Accordingly, no changes in the investment strategy were required.
INSURANCE COVER:	The trustee(s) reviewed the current life and total and permanent disability insurance coverage on offer to the members and resolved that the current insurance arrangements were appropriate for the fund.
ALLOCATION OF INCOME:	It was resolved that the income of the fund would be allocated to the members based on their average daily balance (an alternative allocation basis may be percentage of opening balance).
INVESTMENT ACQUISITIONS:	It was resolved to ratify the investment acquisitions throughout the financial year ended 30 June 2021.
INVESTMENT DISPOSALS:	It was resolved to ratify the investment disposals throughout the financial year ended 30 June 2021.
AUDITORS:	It was resolved that
	Tony Boys
	of
	GPO Box 3376, Rundle Mall, South Australia 5000
	act as auditors of the Fund for the next financial year.
TAX AGENTS:	It was resolved that
	Superannuation Professionals Pty Ltd
	act as tax agents of the Fund for the next financial year.
PAYMENT OF BENEFITS:	The trustee has ensured that any payment of benefits made from the Fund, meets the requirements of the Fund's deed and does not breach the superannuation laws in relation to:
	1. making payments to members; and,
	2. breaching the Fund or the member investment strategy.
	The trustee has reviewed the payment of the benefit and received advice that

Memorandum of Resolutions of the Director(s) of

Jenbers Pty Ltd ACN: 160901860

ATF Jenbers Superannuation Fund

the transfer is in accordance with the Deed and the superannuation laws. As such the trustee has resolved to allow the payment of the benefits on behalf of the member.

CLOSURE:

Signed as a true record -

.....

Jennifer Taylor

20 May 2022

Jenbers Superannuation Fund Statement of Taxable Income

For the year ended 30 June 2021

	2021
	\$
Benefits accrued as a result of operations	88,615.17
Less	
Increase in MV of investments	63,618.40
Exempt current pension income	8,707.00
Realised Accounting Capital Gains	19,498.13
Accounting Trust Distributions	29,834.46
	121,657.99
Add	
SMSF non deductible expenses	10,756.00
Pension Payments	16,000.00
Franking Credits	1,379.03
Foreign Credits	477.23
Taxable Trust Distributions	1,430.53
Distributed Foreign income	3,001.28
	33,044.07
SMSF Annual Return Rounding	(1.25)
Taxable Income or Loss	0.00
Income Tax on Taxable Income or Loss	0.00
Less	
Franking Credits	1,379.03
CURRENT TAX OR REFUND	(1,379.03)
Supervisory Levy	259.00
Income Tax Instalments Paid	(701.00)
AMOUNT DUE OR REFUNDABLE	(1,821.03)

* Distribution tax components review process has not been completed for the financial year.

Jenbers Superannuation Fund Investment Summary Report

As at 30 June 2021

Investment	Units	Market Price	Market Value	Average Cost	Accounting Cost	Unrealised Gain/(Loss)	Gain/ (Loss)%	Portfolio Weight%
Cash/Bank Accounts								
ANZ E Trade Account		10,908.050000	10,908.05	10,908.05	10,908.05			1.66 %
Cash at Bank - Macquarie No. 1		2,040.690000	2,040.69	2,040.69	2,040.69			0.31 %
Cash at Bank - Macquarie No. 2		786.500000	786.50	786.50	786.50			0.12 %
Interactive Brokers		4,267.500000	4,267.50	4,267.50	4,267.50			0.65 %
Jenbers Superannuation Fund		19,000.000000	19,000.00	19,000.00	19,000.00			2.89 %
SAXO AUD		246.380000	246.38	246.38	246.38			0.04 %
SAXO USD		63,423.780000	63,423.78	63,423.78	63,423.78			9.66 %
			100,672.90		100,672.90			15.34 %
Derivatives (Options, Hybrids, Future	Contracts)							
JENBSF_SH Short Open Positions ORTOPENP OSI	3.00	898.660000	2,695.98	987.36	2,962.07	(266.09)	(8.98) %	0.41 %
			2,695.98		2,962.07	(266.09)	(8.98) %	0.41 %
Managed Investments (Australian)								
APN0008AU APN AREIT Fund	12,895.96	1.535200	19,797.88	1.63	20,982.15	(1,184.27)	(5.64) %	3.02 %
MAQ0464AU Arrowstreet Global Equity Fund	32,688.48	1.164800	38,075.54	1.04	34,108.96	3,966.58	11.63 %	5.80 %
CSA0038AU Bentham Ws Global Income Fund	9,665.62	1.049800	10,146.97	1.07	10,379.72	(232.75)	(2.24) %	1.55 %
FID0008AU Fidelity Aust Equities Fund	858.06	39.031500	33,491.37	29.85	25,612.76	7,878.61	30.76 %	5.10 %
HOW0035AU Greencape High Conviction Fund	20,785.70	1.653500	34,369.15	1.44	30,000.00	4,369.15	14.56 %	5.24 %
BNT0101AU Hyperion Small Growth Companies Fund	9,584.57	5.428700	52,031.74	4.18	40,026.43	12,005.31	29.99 %	7.93 %
MAQ0404AU IFP Global Franchise	18,457.13	2.438600	45,009.56	2.26	41,797.99	3,211.57	7.68 %	6.86 %
RFA0819AU Pendal Small Comps Fund	10,331.85	2.338700	24,163.10	2.42	25,000.00	(836.90)	(3.35) %	3.68 %
ETL0015AU Pimco Aust Bond Fund - Wholesale	10,607.06	0.994400	10,547.66	1.00	10,649.81	(102.15)	(0.96) %	1.61 %
ETL0018AU PIMCO Global Bond Fd - Ws Class	20,126.80	0.998400	20,094.60	0.99	20,000.00	94.60	0.47 %	3.06 %

Jenbers Superannuation Fund Investment Summary Report

As at 30 June 2021

Investmen	t	Units	Market Price	Market Value	Average Cost	Accounting Cost	Unrealised Gain/(Loss)	Gain/ (Loss)%	Portfolio Weight%
PLA0004AU	J Platinum - Asia Fund	8,085.76	2.722300	22,011.86	2.35	19,035.43	2,976.43	15.64 %	3.35 %
PLA0002AU	J Platinum - International Fund	9,413.58	2.155300	20,289.09	2.31	21,737.59	(1,448.50)	(6.66) %	3.09 %
WHT0015A	U Resolution Cap Glbl Prop Sec Fund	15,180.96	1.856800	28,188.00	1.65	25,000.00	3,188.00	12.75 %	4.29 %
				358,216.52		324,330.84	33,885.68	10.45 %	54.57 %
Shares in	Listed Companies (Australi	an)							
ALU.AX	Altium Limited	400.00	36.690000	14,676.00	30.06	12,022.50	2,653.50	22.07 %	2.24 %
BTH.AX	Bigtincan Holdings Limited	6,000.00	1.135000	6,810.00	1.12	6,745.50	64.50	0.96 %	1.04 %
HUM.AX	Humm Group Limited	6,500.00	0.990000	6,435.00	1.36	8,850.00	(2,415.00)	(27.29) %	0.98 %
IGO.AX	IGO Limited	1,000.00	7.630000	7,630.00			(112.50)	(1.45) %	1.16 %
KLL.AX	Kalium Lakes Limited	4,000.00	0.245000			(1,142.50)	(53.83) %	0.15 %	
MCP.AX	Mcpherson's Limited	4,000.00	1.100000	\$60.00 0.55 2,122.50 4,400.00 2.24 8,955.00 6,720.00 1.51 4,519.57		(4,555.00)	(50.87) %	0.67 %	
MME.AX	Moneyme Limited	3,000.00	2.240000	6,720.00	1.51			1.02 %	
RZI.AX	Raiz Invest Limited	5,500.00	1.530000	8,415.00	8,415.00 1.21 6,672.00 1,743.00 26.12 %		26.12 %	1.28 %	
STW.AX	Spdr S&p/asx 200 Fund	645.00	67.790000	43,724.55	1.216,672.001,743.0026.12 %57.5237,101.736,622.8217.85 %		6.66 %		
A2M.AX	The A2 Milk Company Limited	1,250.00	6.000000	7,500.00	6.44	8,045.00	(545.00)	(6.77) %	1.14 %
				107,290.55		102,776.30	4,514.25	4.39 %	16.34 %
Shares in	Listed Companies (Oversea	as)							
CMCSA.ND	Q Comcast Corp - Ordinary Shares - Class A	152.00	75.844600	11,528.38	68.68	10,439.14	1,089.24	10.43 %	1.76 %
QQQ.NDQ	Invesco Capital Management LLC - Invesco QQQ Trust Series 1	148.00	471.441900	69,773.40	225.00	33,300.00	36,473.40	109.53 %	10.63 %
				81,301.78		43,739.14	37,562.64	85.88 %	12.38 %
Units in Li	sted Unit Trusts (Australian	ı)							
YMAX.AX	Betashares Aus Top20 Equity Yield Max Fund (Mg Fd) - Trading Managed Fund Units	762.00	8.250000	6,286.50	9.69	7,380.70	(1,094.20)	(14.83) %	0.96 %
				6,286.50		7,380.70	(1,094.20)	(14.83) %	0.96 %
				656,464.23		581,861.95	74,602.28	12.82 %	100.00 %

Jenbers Superannuation Fund Investment Income Report

As at 30 June 2021

Investme	nt	Total Income	Franked	Unfranked	Interest/ Other	Franking Credits	Foreign Income	A Foreign Credits * 1	ssessable Income (Excl. Capital Gains) * 2		Other eductions	Distributed Capital Gains	Non- Assessable Payments
Bank Acc										oround			
	ANZ E Trade Account	2.20			2.20	0.00	0.00	0.00	2.20			0.00	0.00
	Cash at Bank - Macquarie No. 1	17.60			17.60	0.00	0.00	0.00	17.60			0.00	0.00
	Cash at Bank - Macquarie No. 2	0.73			0.73	0.00	0.00	0.00	0.73			0.00	0.00
		20.53			20.53	0.00	0.00	0.00	20.53			0.00	0.00
Managed	Investments (Australian)												
APN0008A	J APN AREIT Fund	1,076.28	0.00	0.00	142.55	0.00	4.05	0.71	147.31	0.00	0.00	967.21	(37.53)
MAQ0464A	U Arrowstreet Global Equity Fund	7,070.96			98.15	0.00	782.75	111.62	992.52		0.00	6,190.06	0.00
CSA0038A	J Bentham Ws Global Income Fund	606.52			71.94	0.00	528.54	0.00	600.48		0.00	0.00	6.04
FID0008AL	Fidelity Aust Equities Fund	1,454.51	437.19	64.46	7.38	282.20	0.74	0.04	792.01	0.00	0.00	944.74	0.00
HOW00354	UGreencape High Conviction Fund	2,950.44	307.96	73.41	50.90	205.04	40.03	8.41	685.75		0.00	2,474.19	3.95
BNT0101A	J Hyperion Small Growth Companies Fund	4,205.77	0.00	0.00	0.00	93.78	0.00	0.00	1.04	0.00	92.74	4,205.78	92.73
MAQ0404A	U IFP Global Franchise	2,579.00			2.33	0.00	615.47	117.97	735.77		0.00	1,961.20	0.00
RFA0819A	J Pendal Small Comps Fund	3,264.42	110.68	14.47	1.39	157.07	12.40	8.87	304.88		0.00	3,069.96	55.52
ETL0015AU	J Pimco Aust Bond Fund - Wholesale	160.65			14.69	0.00	14.77	0.00	29.46		0.00	0.00	131.19
ETL0018AU	J PIMCO Global Bond Fd - Ws Class	551.16	0.00	0.00	7.20	0.00	543.96	0.00	551.16	0.00	0.00	0.00	0.00
PLA0004AU	J Platinum - Asia Fund	4,359.59	0.00	0.00	0.00	0.00	0.00	38.65	0.00	0.00	0.00	4,398.25	(0.01)
PLA0002AU	J Platinum - International Fund	603.04	0.00	0.00	0.00	1.21	0.00	0.00	0.00	0.00	1.21	604.26	(0.01)
WHT0015A	U Resolution Cap Glbl Prop Sec Fund	477.69	0.49		18.56	0.00	454.33	73.60	546.98		0.00	0.00	4.31
		29,360.03	856.32	152.34	415.09	739.30	2,997.04	359.87	5,387.36	0.00	93.95	24,815.65	256.19
Shares in	Listed Companies (Australian	ו)											
MCP.AX	Mcpherson's Limited	280.00	280.00	0.00		120.00			400.00		0.00		
PFP.AX	Propel Funeral Partners Limited	168.00	168.00	0.00		72.00			240.00		0.00		
SHL.AX	Sonic Healthcare Limited	153.00	45.90	107.10		19.67			172.67		0.00		

Jenbers Superannuation Fund Investment Income Report

As at 30 June 2021

Investmer	ıt	Total Income	Franked	Unfranked	Interest/ Other	Franking Credits	Foreign Income	Foreign Credits * 1	Assessable Income (Excl. Capital Gains) * 2		Other Deductions	Distributed Capital Gains	Non- Assessable Payments
STW.AX	Spdr S&p/asx 200 Fund	917.09	740.13	176.96		347.81			1,264.90		0.00		
		1,518.09	1,234.03	284.06		559.48			2,077.57		0.00		
Shares in	Listed Companies (Overseas)												
CMCSA.ND	QComcast Corp - Ordinary Shares - Class A	163.27					163.27	28.78	192.05		0.00		
QQQ.NDQ	Invesco Capital Management LLC - Invesco QQQ Trust Series 1	299.30					299.30	52.81	352.11		0.00		
IJH.ARCX	iShs Cr S&P MC Shs	419.04					419.04	73.96	493.00		0.00		
		881.61					881.61	155.55	1,037.16		0.00		
Units in Li	sted Unit Trusts (Australian)												
YMAX.AX	Betashares Aus Top20 Equity Yield Max Fund (Mg Fd) - Trading Managed Fund Units	435.66	64.81	4.75	1.34	67.81	2.13	0.17	141.01	0.00	0.00	0.00	362.63
SSO.AX	Spdr S&p/asx Small Ordinaries Fund	38.77	23.24	5.59	1.00	12.44	2.11	0.29	44.67	0.00	0.00	0.00	6.83
		474.43	88.05	10.34	2.34	80.25	4.24	0.46	185.68	0.00	0.00	0.00	369.46
		32,254.69	2,178.40	446.74	437.96	1,379.03	3,882.89	515.88	8,708.30	0.00	93.95	24,815.65	625.65

Total Assessable Income	28,251.29
Net Capital Gain	19,542.99
Assessable Income (Excl. Capital Gains)	8,708.30

* 1 Includes foreign credits from foreign capital gains.

*2 Assessable Income in the SMSF Annual Return will be different as capital gains and losses from disposals of assets have not been included.

For a breakdown of Distributed Capital Gains and Non-Assessable Payments refer to Distributions Reconciliation Report.

Investment		Acco	unting Treatme	nt		Tax Treatment								
Purchase Contract Date	Disposal Contract Date	Units	Cost	Proceeds	Accounting Profit/(Loss)	Adjusted Cost Base	Reduced Cost Base	Indexed Cost Base	Indexed Gains	Discounted Gains (Gross)	Other Gains	Capital Loss		
Derivatives (C	Options, Hybrids	, Future Contra	acts)											
JENBSF_C	PENPOSITIONS	- Interactive Br	okers US/AUD	Portfolio										
25/11/2020	27/11/2020	0.25	480.76	119.82	(360.94)	480.76	480.76	0.00	0.00	0.00	0.00	(360.94)		
25/11/2020	30/11/2020	0.25	480.76	164.22	(316.54)	480.76	480.76	0.00	0.00	0.00	0.00	(316.54)		
25/11/2020	01/12/2020	0.25	480.76	156.78	(323.98)	480.76	480.76	0.00	0.00	0.00	0.00	(323.98)		
25/11/2020	02/12/2020	0.25	480.76	78.96	(401.80)	480.76	480.76	0.00	0.00	0.00	0.00	(401.80)		
04/12/2020	07/12/2020	0.50	195.12	942.18	747.06	195.12	195.12	0.00	0.00	0.00	747.06	0.00		
03/12/2020	07/12/2020	0.50	97.92	942.18	844.26	97.92	97.92	0.00	0.00	0.00	844.26	0.00		
11/02/2021	12/02/2021	0.50	711.10	2,395.63	1,684.53	711.10	711.10	0.00	0.00	0.00	1,684.53	0.00		
10/02/2021	12/02/2021	0.50	3,805.80	2,395.63	(1,410.17)	3,805.80	3,805.80	0.00	0.00	0.00	0.00	(1,410.17)		
19/04/2021	21/04/2021	0.50	2,638.41	848.58	(1,789.83)	2,638.41	2,638.41	0.00	0.00	0.00	0.00	(1,789.83)		
20/04/2021	22/04/2021	0.50	168.30	347.82	179.52	168.30	168.30	0.00	0.00	0.00	179.52	0.00		
23/04/2021	03/05/2021	0.33	249.72	115.86	(133.86)	249.72	249.72	0.00	0.00	0.00	0.00	(133.86)		
30/04/2021	04/05/2021	0.33	323.40	620.70	297.30	323.40	323.40	0.00	0.00	0.00	297.30	0.00		
29/04/2021	05/05/2021	0.10	65.04	506.46	441.42	65.04	65.04	0.00	0.00	0.00	441.42	0.00		
29/04/2021	06/05/2021	0.10	65.04	240.86	175.82	65.04	65.04	0.00	0.00	0.00	175.82	0.00		
29/04/2021	07/05/2021	0.13	84.55	216.74	132.19	84.55	84.55	0.00	0.00	0.00	132.19	0.00		
19/03/2021	07/05/2021	0.01	0.06	16.67	16.61	0.06	0.06	0.00	0.00	0.00	16.61	0.00		
22/01/2021	07/05/2021	0.01	0.17	16.67	16.50	0.17	0.17	0.00	0.00	0.00	16.50	0.00		
28/04/2021	10/05/2021	0.16	84.54	236.58	152.04	84.54	84.54	0.00	0.00	0.00	152.04	0.00		
28/04/2021	11/05/2021	0.16	84.54	72.00	(12.54)	84.54	84.54	0.00	0.00	0.00	0.00	(12.54)		
26/04/2021	12/05/2021	0.16	82.26	123.84	41.58	82.26	82.26	0.00	0.00	0.00	41.58	0.00		
26/04/2021	13/05/2021	0.16	82.26	65.46	(16.80)	82.26	82.26	0.00	0.00	0.00	0.00	(16.80)		
27/04/2021	14/05/2021	0.16	12.69	87.60	74.91	12.69	12.69	0.00	0.00	0.00	74.91	0.00		

Investment		Acc	ounting Treatme	nt					Tax Treatme	ent		
Purchase Contract Date	Disposal Contract Date	Units	Cost	Proceeds	Accounting Profit/(Loss)	Adjusted Cost Base	Reduced Cost Base	Indexed Cost Base	Indexed Gains	Discounted Gains (Gross)	Other Gains	Capital Loss
Derivatives (C	Options, Hybrids,	Future Cont	racts)									
18/05/2021	19/05/2021	0.50	100.50	30.45	(70.05)	100.50	100.50	0.00	0.00	0.00	0.00	(70.05)
17/05/2021	19/05/2021	0.34	16.78	20.40	3.62	16.78	16.78	0.00	0.00	0.00	3.62	0.00
27/04/2021	19/05/2021	0.16	12.69	10.05	(2.64)	12.69	12.69	0.00	0.00	0.00	0.00	(2.64)
17/05/2021	21/05/2021	0.66	33.32	716.10	682.78	33.32	33.32	0.00	0.00	0.00	682.78	0.00
02/06/2021	03/06/2021	0.50	157.12	3,100.08	2,942.96	157.12	157.12	0.00	0.00	0.00	2,942.96	0.00
20/05/2021	03/06/2021	0.01	75.60	62.00	(13.60)	75.60	75.60	0.00	0.00	0.00	0.00	(13.60)
		8.01	11,069.97	14,650.32	3,580.35	11,069.97	11,069.97	0.00	0.00	0.00	8,433.10	(4,852.75)
		8.01	11,069.97	14,650.32	3,580.35	11,069.97	11,069.97	0.00	0.00	0.00	8,433.10	(4,852.75)
Managed Inve	estments (Austral	ian)										
APN0008A	U - APN AREIT Fu	nd										
		0.00	0.00	0.00	0.00	0.00	0.00	0.00	0.00	937.76	29.45	0.00
		0.00	0.00	0.00	0.00	0.00	0.00	0.00	0.00	937.76	29.45	0.00
BNT0101A	U - Hyperion Small	Growth Corr	npanies Fund									
		0.00	0.00	0.00	0.00	0.00	0.00	0.00	0.00	4,205.78	0.00	0.00
		0.00	0.00	0.00	0.00	0.00	0.00	0.00	0.00	4,205.78	0.00	0.00
FID0008AL	J - Fidelity Aust Equ	uities Fund										
		0.00	0.00	0.00	0.00	0.00	0.00	0.00	0.00	944.74	0.00	0.00
		0.00	0.00	0.00	0.00	0.00	0.00	0.00	0.00	944.74	0.00	0.00
HOW0035/	AU3 - Greencape H	ligh Convictio	on Fund									
		0.00	0.00	0.00	0.00	0.00	0.00	0.00	0.00	1,584.42	889.77	0.00

Investment		Acc	ounting Treatme	nt					Tax Treatme	ent		
Purchase Contract Date	Disposal Contract Date	Units	Cost	Proceeds	Accounting Profit/(Loss)	Adjusted Cost Base	Reduced Cost Base	Indexed Cost Base	Indexed Gains	Discounted Gains (Gross)	Other Gains	Capita Loss
Managed Invo	estments (Austra	ılian)										
MAQ0404/	AU - IFP Global Fr	anchise										
		0.00	0.00	0.00	0.00	0.00	0.00	0.00	0.00	1,961.20	0.00	0.00
		0.00	0.00	0.00	0.00	0.00	0.00	0.00	0.00	1,961.20	0.00	0.00
MAQ0464A	AU - Arrowstreet G	Blobal Equity F	und									
		0.00	0.00	0.00	0.00	0.00	0.00	0.00	0.00	1,922.10	4,267.96	0.00
		0.00	0.00	0.00	0.00	0.00	0.00	0.00	0.00	1,922.10	4,267.96	0.00
PLA0002A	U - Platinum - Inte	rnational Fund	I									
		0.00	0.00	0.00	0.00	0.00	0.00	0.00	0.00	604.26	0.00	0.00
		0.00	0.00	0.00	0.00	0.00	0.00	0.00	0.00	604.26	0.00	0.00
PLA0004A	U - Platinum - Asia	a Fund										
		0.00	0.00	0.00	0.00	0.00	0.00	0.00	0.00	729.46	3,630.14	0.00
		0.00	0.00	0.00	0.00	0.00	0.00	0.00	0.00	729.46	3,630.14	0.00
RFA0819A	U6 - Pendal Smal	I Comps Fund										
		0.00	0.00	0.00	0.00	0.00	0.00	0.00	0.00	2,928.28	141.68	0.00
		0.00	0.00	0.00	0.00	0.00	0.00	0.00	0.00	2,928.28	141.68	0.00
		0.00	0.00	0.00	0.00	0.00	0.00	0.00	0.00	15,818.00	8,959.00	0.00
Shares in Lis	ted Companies (Australian)										
AFL.AX - A	f Legal Group Ltd											
12/11/2020	05/05/2021	2,371.00	1,021.90	1,508.15	486.25	1,021.90	1,021.90	0.00	0.00	0.00	486.25	0.00
12/11/2020	06/05/2021	1,629.00	702.10	1,058.85	356.75	702.10	702.10	0.00	0.00	0.00	356.75	0.00

nvestment		Acc	ounting Treatme	nt		Tax Treatment									
Purchase Contract Date	Disposal Contract Date	Units	Cost	Proceeds	Accounting Profit/(Loss)	Adjusted Cost Base	Reduced Cost Base	Indexed Cost Base	Indexed Gains	Discounted Gains (Gross)	Other Gains	Capita Loss			
Shares in Lis	ted Companies (Australian)													
18/03/2021	29/06/2021	1,220.00	610.00	694.18	84.18	610.00	610.00	0.00	0.00	0.00	84.18	0.00			
18/03/2021	29/06/2021	2,780.00	1,400.00	1,581.82	181.82	1,400.00	1,400.00	0.00	0.00	0.00	181.82	0.00			
12/11/2020	29/06/2021	3,500.00	1,508.50	1,991.50	483.00	1,508.50	1,508.50	0.00	0.00	0.00	483.00	0.00			
		11,500.00	5,242.50	6,834.50	1,592.00	5,242.50	5,242.50	0.00	0.00	0.00	1,592.00	0.00			
BTH.AX - B	Bigtincan Holdings	Limited													
22/10/2020	25/06/2021	3,000.00	4,567.50	3,357.00	(1,210.50)	4,567.50	4,567.50	0.00	0.00	0.00	0.00	(1,210.50)			
		3,000.00	4,567.50	3,357.00	(1,210.50)	4,567.50	4,567.50	0.00	0.00	0.00	0.00	(1,210.50)			
DUB.AX - D	Dubber Corporatio	on Limited													
03/10/2019	25/11/2020	5,000.00	8,163.70	8,167.50	3.80	8,163.70	8,163.70	0.00	0.00	3.80	0.00	0.00			
		5,000.00	8,163.70	8,167.50	3.80	8,163.70	8,163.70	0.00	0.00	3.80	0.00	0.00			
EML.AX - E	EML Payments Lir	nited													
16/03/2020	30/07/2020	1,500.00	3,967.50	4,668.75	701.25	3,967.50	3,967.50	0.00	0.00	0.00	701.25	0.00			
25/11/2019	30/07/2020	700.00	2,485.00	2,178.75	(306.25)	2,485.00	2,485.00	0.00	0.00	0.00	0.00	(306.25)			
10/09/2019	30/07/2020	800.00	3,097.00	2,490.00	(607.00)	3,097.00	3,097.00	0.00	0.00	0.00	0.00	(607.00)			
		3,000.00	9,549.50	9,337.50	(212.00)	9,549.50	9,549.50	0.00	0.00	0.00	701.25	(913.25)			
MQG.AX -	Macquarie Group	Limited													
14/01/2021	19/03/2021	82.00	11,439.95	11,710.58	270.63	11,439.95	11,439.95	0.00	0.00	0.00	270.63	0.00			
14/01/2021	19/03/2021	18.00	2,511.03	2,570.62	59.59	2,511.03	2,511.03	0.00	0.00	0.00	59.59	0.00			
		100.00	13,950.98	14,281.20	330.22	13,950.98	13,950.98	0.00	0.00	0.00	330.22	0.00			
OZL.AX - C	Dz Minerals Limite	d													
25/11/2020	07/12/2020	600.00	9,622.50	11,478.51	1,856.01	9,622.50	9,622.50	0.00	0.00	0.00	1,856.01	0.00			

nvestment		Acco	ounting Treatme	nt					Tax Treatme	ent		
Purchase Contract Date	Disposal Contract Date	Units	Cost	Proceeds	Accounting Profit/(Loss)	Adjusted Cost Base	Reduced Cost Base	Indexed Cost Base	Indexed Gains	Discounted Gains (Gross)	Other Gains	Capita Los
Shares in List	ted Companies (/	Australian)										
		600.00	9,622.50	11,478.51	1,856.01	9,622.50	9,622.50	0.00	0.00	0.00	1,856.01	0.0
PFP.AX - P	ropel Funeral Par	tners Limited										
15/01/2018	31/05/2021	1,400.00	4,982.50	4,901.50	(81.00)	4,982.50	4,982.50	0.00	0.00	0.00	0.00	(81.00
		1,400.00	4,982.50	4,901.50	(81.00)	4,982.50	4,982.50	0.00	0.00	0.00	0.00	(81.00
PPH.AX - P	Pushpay Holdings	Limited										
18/08/2020	22/10/2020	1,000.00	7,802.50	8,587.50	785.00	7,802.50	7,802.50	0.00	0.00	0.00	785.00	0.0
		1,000.00	7,802.50	8,587.50	785.00	7,802.50	7,802.50	0.00	0.00	0.00	785.00	0.0
RZI.AX - Ra	aiz Invest Limited											
22/01/2021	06/04/2021	2,500.00	3,282.50	4,167.50	885.00	3,282.50	3,282.50	0.00	0.00	0.00	885.00	0.0
03/12/2020	19/04/2021	2,000.00	1,993.00	3,617.50	1,624.50	1,993.00	1,993.00	0.00	0.00	0.00	1,624.50	0.0
		4,500.00	5,275.50	7,785.00	2,509.50	5,275.50	5,275.50	0.00	0.00	0.00	2,509.50	0.0
SHL.AX - S	Sonic Healthcare L	imited										
02/09/2020	07/10/2020	300.00	9,838.50	10,145.60	307.10	9,838.50	9,838.50	0.00	0.00	0.00	307.10	0.0
		300.00	9,838.50	10,145.60	307.10	9,838.50	9,838.50	0.00	0.00	0.00	307.10	0.0
SLC.AX - S	Superloop Limited											
09/06/2020	18/08/2020	4,500.00	4,987.50	5,565.00	577.50	4,987.50	4,987.50	0.00	0.00	0.00	577.50	0.0
		4,500.00	4,987.50	5,565.00	577.50	4,987.50	4,987.50	0.00	0.00	0.00	577.50	0.0
WPL.AX - V	Noodside Petroleu	ım Ltd										
12/11/2020	22/01/2021	300.00	6,313.88	6,967.50	653.63	6,313.88	6,313.88	0.00	0.00	0.00	653.63	0.0
12/11/2020	22/01/2021	100.00	2,104.63	2,553.50	448.88	2,104.63	2,104.63	0.00	0.00	0.00	448.88	0.0

Investment		Ace	counting Treatme	ent		Tax Treatment									
Purchase Contract Date	Disposal Contract Date	Units	Cost	Proceeds	Accounting Profit/(Loss)	Adjusted Cost Base	Reduced Cost Base	Indexed Cost Base	Indexed Gains	Discounted Gains (Gross)	Other Gains	Capita Loss			
Shares in List	ted Companies (Australian)													
		400.00	8,418.51	9,521.00	1,102.51	8,418.51	8,418.51	0.00	0.00	0.00	1,102.51	0.00			
		35,300.00	92,401.69	99,961.81	7,560.14	92,401.69	92,401.69	0.00	0.00	3.80	9,761.09	(2,204.75			
Shares in List	ted Companies (Overseas)													
IJH.NYE - i	Shs Cr S&P MC S	Shs													
31/05/2018	23/06/2021	127.00	33,300.00	45,018.90	11,718.90	33,300.00	33,300.00	0.00	0.00	11,718.90	0.00	0.00			
		127.00	33,300.00	45,018.90	11,718.90	33,300.00	33,300.00	0.00	0.00	11,718.90	0.00	0.00			
NKTR.NDC) - Nektar Therape	eutics													
14/02/2020	23/06/2021	310.00	10,612.59	6,789.33	(3,823.26)	10,612.59	10,612.59	0.00	0.00	0.00	0.00	(3,823.26)			
		310.00	10,612.59	6,789.33	(3,823.26)	10,612.59	10,612.59	0.00	0.00	0.00	0.00	(3,823.26)			
		437.00	43,912.59	51,808.23	7,895.64	43,912.59	43,912.59	0.00	0.00	11,718.90	0.00	(3,823.26)			
Units in Liste	d Unit Trusts (Au	ustralian)													
SSO.AX - S	Spdr S&p/asx Sma	all Ordinaries	Fund												
12/11/2020	24/06/2021	250.00	4,077.50	4,539.50	462.00	4,070.67	4,070.67	0.00	0.00	0.00	468.83	0.00			
		250.00	4,077.50	4,539.50	462.00	4,070.67	4,070.67	0.00	0.00	0.00	468.83	0.00			
		250.00	4,077.50	4,539.50	462.00	4,070.67	4,070.67	0.00	0.00	0.00	468.83	0.00			
		35,995.01	151,461.75	170,959.86	19,498.13	151,454.92	151,454.92	0.00	0.00	27,540.70	27,622.02	(10,880.76)			

Self-managed superannuation 2021 fund annual return

Who should complete this annual return?

Only self-managed superannuation funds (SMSFs) can complete this annual return. All other funds must complete the Fund income tax return 2021 (NAT 71287).

The Self-managed superannuation fund annual return instructions 2021 (NAT 71606) (the instructions) can assist you to complete this annual return.

The SMSF annual return cannot be used to notify us of a change in fund membership. You must update fund details via ABR.gov.au or complete the Change of details for superannuation entities form (NAT 3036).

To complete this annual return

- Print clearly, using a BLACK pen only.
- Use BLOCK LETTERS and print one character per box.



Place $|\mathcal{X}|$ in ALL applicable boxes.

Postal address for annual returns:

Australian Taxation Office GPO Box 9845 [insert the name and postcode of your capital city]

For example;

Australian Taxation Office GPO Box 9845 SYDNEY NSW 2001

Section A: Fund information

Tax file number (TFN) 1

To assist processing, write the fund's TFN at the top of pages 3, 5, 7 and 9.

The ATO is authorised by law to request your TFN. You are not obliged to quote your TFN but not quoting it could increase the chance of delay or error in processing your annual return. See the Privacy note in the Declaration.

Name of self-managed superannuation fund (SMSF) 2

Australian business number (ABN) (if applicable) 3

Current postal address 4

Sub	urb/town			State/territory	Postcode
5	Annual return status Is this an amendment to the SMSF's 2021 return?	A No	Yes		
	Is this the first required return for a newly registered SMSF?	B No	Yes		

6 SMSF auditor Auditor's name Title: Mr Mrs Miss Ms Other				
Family name				
First given name	Other	r given names		
SMSF Auditor Number Auditor's phone	numb	er		
Postal address				
Suburb/town			State/territory	Postcode
Date audit was completed A / /	Ye	ar		
Was Part A of the audit report qualified?	No	Yes		
Was Part B of the audit report qualified?	No	Yes		
If Part B of the audit report was qualified, have the reported issues been rectified?	No	Yes		

7 Electronic funds transfer (EFT)

We need your self-managed super fund's financial institution details to pay any super payments and tax refunds owing to you.

A Fund's financial institution account details

This account is used for super contributions and rollovers. Do not provide a tax agent account here.Fund BSB numberFund account numberFund account name

I would like my tax refunds made to this account. Go to C.

B Financial institution account details for tax refunds

This account is used for tax refunds. You can provide a tax agent account here.BSB numberAccount numberAccount nameAccount number

C Electronic service address alias

Provide the electronic service address alias (ESA) issued by your SMSF messaging provider. (For example, SMSFdataESAAlias). See instructions for more information.

Status of SMSF	f SMSF Australian superannuation fun			n fund	AN	0	Yes	Fund benefit structure B	Code
		ernment's Super	Co-contributio	on and	CN	o	Yes		
Was the	e fund wo	und up during	the income	e year	?				
No	Yes	f yes, provide the o vhich the fund was	date on s wound up	Day /	Month	/	Year	and navment	Yes
Exempt	t current p	pension incom	ne						
Did the fu	und pay reti	rement phase su	perannuation i	income	strean	n ben	efits to on	e or more members in the income year	?
					you n	nust p	bay at leas	t the minimum benefit payment under th	ne law.
No	Go to Sect	tion B: Income.							
Yes	Exempt cu	irrent pension inc	ome amount	A \$					
	Which met	hod did you use	to calculate yo	our exer	npt cu	irrent	pension ir	ncome?	
		Segregated as	ssets method	в					
		Unsegregated as	ssets method	С	Was	an ac	tuarial cer	rtificate obtained? D Yes	
Did the fu	und have ar	ny other income t	hat was asses	sable?					
E Yes	Go to S	Section B: Incom	e.						
No	Choos	ina 'No' means th	hat you do not	t have a	nv ass	essal	ble income		0
	No Did the fu To Rev No Yes Did the fu E Yes	the Gov Was the fund wo No Yes Exempt current p Did the fund pay reti To claim a tax Record exempt No Go to Sect Yes Exempt cu Which met Did the fund have ar E Yes Go to S	the Government's Super Low Incol Was the fund wound up during No Yes If yes, provide the o which the fund was Exempt current pension incor Did the fund pay retirement phase su To claim a tax exemption for cu Record exempt current pension No Go to Section B: Income. Yes Exempt current pension inco Which method did you use Segregated as Unsegregated as Did the fund have any other income t E Yes Go to Section B: Income	 the Government's Super Co-contribution Low Income Super Ama Was the fund wound up during the income No Yes If yes, provide the date on which the fund was wound up Exempt current pension income Did the fund pay retirement phase superannuation in Record exempt current pension income at La No Go to Section B: Income. Yes Exempt current pension income amount Which method did you use to calculate you Segregated assets method Did the fund have any other income that was asses E Yes Go to Section B: Income. 	No Yes If yes, provide the date on which the fund was wound up / Exempt current pension income Did the fund pay retirement phase superannuation income To claim a tax exemption for current pension income, Record exempt current pension income at Label A. No Go to Section B: Income. Yes Exempt current pension income amount A \$ Which method did you use to calculate your exer Segregated assets method B Unsegregated assets method C Did the fund have any other income that was assessable? E Yes Go to Section B: Income.	 the Government's Super Co-contribution and Low Income Super Amounts? Was the fund wound up during the income year? No Yes) If yes, provide the date on which the fund was wound up / Exempt current pension income Did the fund pay retirement phase superannuation income stream To claim a tax exemption for current pension income, you n Record exempt current pension income at Label A. No) Go to Section B: Income. Yes) Exempt current pension income amount A \$ Which method did you use to calculate your exempt curses geregated assets method B Unsegregated assets method C) Was Did the fund have any other income that was assessable? E Yes) Go to Section B: Income. 	 the Government's Super Co-contribution and Low Income Super Amounts? Was the fund wound up during the income year? No Yes) If yes, provide the date on which the fund was wound up / / / / Exempt current pension income Did the fund pay retirement phase superannuation income stream ben To claim a tax exemption for current pension income, you must precord exempt current pension income at Label A. No) Go to Section B: Income. Yes) Exempt current pension income amount A \$ Which method did you use to calculate your exempt current Segregated assets method B Unsegregated assets method C) Was an ac Did the fund have any other income that was assessable? E Yes) Go to Section B: Income. 	 the Government's Super Co-contribution and Low Income Super Amounts? Was the fund wound up during the income year? No Yes If yes, provide the date on which the fund was wound up / Month / Year Exempt current pension income Did the fund pay retirement phase superannuation income stream benefits to on To claim a tax exemption for current pension income, you must pay at leas Record exempt current pension income at Label A. No Go to Section B: Income. Yes Exempt current pension income amount A \$ Unsegregated assets method B Unsegregated assets method C Was an actuarial certification of the fund have any other income that was assessable? F Yes Go to Section B: Income. 	the Government's Super Co-contribution and Low Income Super Amounts? Was the fund wound up during the income year? No Yes I fryes, provide the date on which the fund was wound up / / / Year Have all tax lodgment and payment obligations been met? No Exempt current pension income Did the fund pay retirement phase superannuation income stream benefits to one or more members in the income year? To claim a tax exemption for current pension income, you must pay at least the minimum benefit payment under the Record exempt current pension income at Label A. No Go to Section B: Income. Yes Exempt current pension income amount A \$ Which method did you use to calculate your exempt current pension income? Segregated assets method B Unsegregated assets method C Was an actuarial certificate obtained? D Yes Did the fund have any other income that was assessable?

these at Section D: Income tax calculation statement.

Section B: Income Do not complete this section if all superannuation interests in the SMSF were supporting superannuation income streams in the retirement phase for the entire year, there was no other income that was assessable, and you have not realised a deferred notional gain. If you are entitled to claim any tax offsets, you can record these at Section D: Income tax calculation statement. If the total capital loss or total capital gain is greater than 11 Income \$10,000 or you elected to use the transitional CGT relief in Did you have a capital gains tax G No Yes 2017 and the deferred notional gain has been realised, (CGT) event during the year? complete and attach a Capital gains tax (CGT) schedule 2021. Code Have you applied an M No Yes exemption or rollover? Net capital gain **A** \$ Gross rent and other leasing and hiring income **B**\$ **C** \$ Gross interest Forestry managed investment **X**\$ scheme income Gross foreign income Loss **D1**\$ Net foreign income D\$ E \$ Australian franking credits from a New Zealand company Number Transfers from **F**\$ foreign funds Gross payments where **H** \$ ABN not quoted Loss Calculation of assessable contributions Gross distribution Assessable employer contributions 1\$ from partnerships **R1**\$ Unfranked dividend J \$ amount plus Assessable personal contributions *Franked dividend **R2**\$ **K** \$ amount plus **No-TFN-quoted contributions *Dividend franking L \$ credit **R3** \$ Code *Gross trust (an amount must be included even if it is zero) **M**\$ distributions less Transfer of liability to life insurance company or PST Assessable contributions **R6**\$ **R** \$ (R1 plus R2 plus R3 less R6) Calculation of non-arm's length income Code *Net non-arm's length private company dividends *Other income **S** \$ U1 \$ *Assessable income plus *Net non-arm's length trust distributions due to changed tax Т\$ status of fund U2 \$ Net non-arm's plus *Net other non-arm's length income (subject to 45% tax rate) (U1 plus U2 plus U3) **U**\$ **U3** \$ Loss *This is a mandatory **GROSS INCOME W** \$ label. (Sum of labels A to U) *If an amount is **Y**\$ Exempt current pension income entered at this label. check the instructions Loss TOTAL ASSESSABLE to ensure the correct V \$ INCOME (W less Y) tax treatment has

been applied.

OFFICIAL: Sensitive (when completed)

Code

Section C: Deductions and non-deductible expenses

12 Deductions and non-deductible expenses

Under 'Deductions' list all expenses and allowances you are entitled to claim a deduction for. Under 'Non-deductible expenses', list all other expenses or normally allowable deductions that you cannot claim as a deduction (for example, all expenses related to exempt current pension income should be recorded in the 'Non-deductible expenses' column).

	DEDUCTIONS	NON-DEDUCTIBLE EXPENSE	S
Interest expenses within Australia	A1 \$	A2 \$	
Interest expenses overseas	B1 \$	B2 \$	
Capital works expenditure		D2 \$	
Decline in value of depreciating assets	E1 \$	E2 \$	
Insurance premiums – members	F1 \$	F2 \$	
SMSF auditor fee	H1 \$	H2 \$	
Investment expenses	l1 \$	12 \$	
Management and administration expenses	J1 \$	J2 \$	
Forestry managed investment scheme expense	U1 \$	U2 \$	
Other amounts	L1 \$	L2 \$	

Tax losses deducted M1 \$

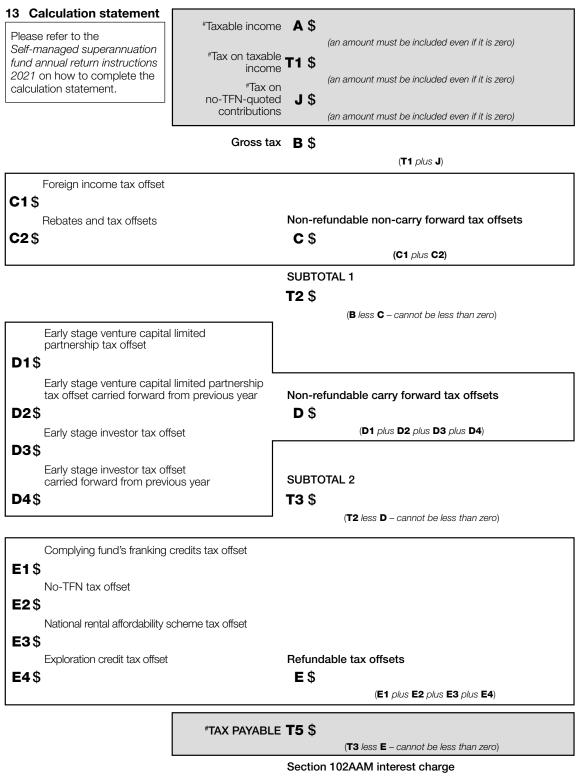
TOTAL DEDUCTIONS	TOTAL NON-DEDUCTIBLE EXPENSES	
N \$	Y \$	
(Total A1 to M1)	(Total A2 to L2)	
*TAXABLE INCOME OR LOSS	Loss TOTAL SMSF EXPENSES	
O \$	Z \$	
(TOTAL ASSESSABLE INCOME less TOTAL DEDUCTIONS)	(N plus Y)	

[#]This is a mandatory label.

Section D: Income tax calculation statement

#Important:

Section B label **R3**, Section C label **O** and Section D labels **A**,**T1**, **J**, **T5** and **I** are mandatory. If you leave these labels blank, you will have specified a zero amount.



G\$

	Credit for interest on early payments -	
	amount of interest	
H1\$		
	Credit for tax withheld – foreign resident withholding (excluding capital gains)	
H2\$		
	Credit for tax withheld – where ABN or TFN not quoted (non-individual)	
H3 \$		
	Credit for TFN amounts withheld from payments from closely held trusts	
H5 \$		
	Credit for interest on no-TFN tax offset	
H6 \$		
	Credit for foreign resident capital gains withholding amounts	Eligible credits
H8 \$		Н\$
		(H1 plus H2 plus H3 plus H5 plus H6 plus H8)
	*Tax offset refunds (Remainder of refundable tax offsets)	
		(unused amount from label E – an amount must be included even if it is zero)
		PAYG instalments raised
		К\$
		Supervisory levy
		L \$
		Supervisory levy adjustment for wound up funds
		+

М\$

Supervisory levy adjustment for new funds

N \$

AMOUNT DUE OR REFUNDABLE A positive amount at **S** is what you owe, while a negative amount is refundable to you. (T5 *plus* G

(T5 plus G less H less I less K plus L less M plus N)

*This is a mandatory label.

Section E: Losses

14 Losses

If total loss is greater than \$100,000, complete and attach a Losses schedule 2021. Tax losses carried forward to later income years **U** \$

Net capital losses carried forward to later income years

Section F: Member information

MEMBER 1

Title: Mr Mrs Miss Ms Other Family name

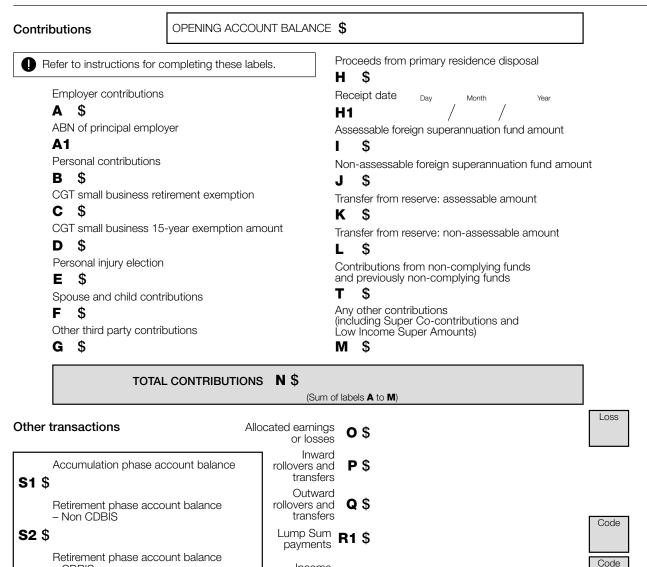
First given name

Other given names

Member's TFN

See the Privacy note in the Declaration.

Date of birth



(S1 plus S2 plus S3)

Accumulation phase value X1 \$

Retirement phase value X2 \$

Income stream **R2** \$

payments

Outstanding limited recourse borrowing arrangement amount

CLOSING ACCOUNT BALANCE **S**\$

OFFICIAL: Sensitive (when completed)

- CDBIS

TRIS Count

S3\$

Sectio 15 Assi	n H: Assets and liabilitie	es			
	tralian managed investments	Listed trusts	A	;	
		Unlisted trusts	B	5	
		Insurance policy	C	5	
	Othe	r managed investments	D	;	
5b Aust	tralian direct investments	Cash and term deposits	E	6	
	nited recourse borrowing arrangements stralian residential real property	Debt securities	F	5	
	I \$	Loans	G	5	
	stralian non-residential real property	Listed shares	H	5	
	2 \$ erseas real property	Unlisted shares	I	5	
	3\$	Limited recourse		`	
		orrowing arrangements	J)	
	1\$	Non-residential real property	K	;	
	erseas shares	Residential	L	1	
Oth	5\$	real property			
	5 \$	Collectables and personal use assets	M	5	
	pperty count	Other assets	0	5	
J7					
5c Othe	er investments	Crypto-Currency	N	3	
5d Over	rseas direct investments	Overseas shares	P	;	
	Overseas non-	residential real property	Q	6	
	Overseas	residential real property	R	5	
	Oversea	s managed investments	S	5	
		Other overseas assets	Т	;	
	TOTAL AUSTRALIAN AND	OVERSEAS ASSETS	U		

15e In-house assets

Did the fund have a loan to, lease to or investment in, related parties (known as in-house assets) at the end of the income year?

Yes 🕨 \$

15f	Limited recourse borrowing arrangements If the fund had an LRBA were the LRBA borrowings from a licensed financial institution?	A No Yes			
	Did the members or related parties of the fund use personal guarantees or other security for the LRBA?	B No Yes			
16	LIABILITIES	_			
	Borrowings for limited recourse borrowing arrangements				
	V1 \$				
	Permissible temporary borrowings				
	V2 \$				
	Other borrowings				-
	V3 \$	Borrowings	V	\$	
	Total member closi (total of all CLOSING ACCOUNT BALANCE s fro	ing account balances om Sections F and G)		\$	
		Reserve accounts	Х	\$	
		Other liabilities	Y	\$	
		TOTAL LIABILITIE	s Z	\$	

Section I: Taxation of financial arrangements

17 Taxation of financial arrangements (TOFA)

Total TOFA gains H \$

Total TOFA losses

Section J: Other information

Family trust election status

A	If the trust or fund has made, or is making, a family trust election, write the four-digit income year specified of the election (for example, for the 2020–21 income year, write 2021).
В	If revoking or varying a family trust election, print R for revoke or print V for variation, and complete and attach the <i>Family trust election, revocation or variation 2021.</i>
	Interposed entity election status
С	If the trust or fund has an existing election, write the earliest income year specified. If the trust or fund is making one or more elections this year, write the earliest income year being specified and complete an <i>Interposed entity election or revocation 2021</i> for each election.
D	If revoking an interposed entity election, print R , and complete and attach the <i>Interposed entity election or revocation 2021</i> .

Section K: Declarations

Penalties may be imposed for false or misleading information in addition to penalties relating to any tax shortfalls.

Important

Before making this declaration check to ensure that all income has been disclosed and the annual return, all attached schedules and any additional documents are true and correct in every detail. If you leave labels blank, you will have specified a zero amount or the label was not applicable to you. If you are in doubt about any aspect of the annual return, place all the facts before the ATO.

Privacy

The ATO is authorised by the *Taxation Administration Act 1953* to request the provision of tax file numbers (TFNs). We will use the TFN to identify the entity in our records. It is not an offence not to provide the TFN. However if you do not provide the TFN, the processing of this form may be delayed.

Taxation law authorises the ATO to collect information and disclose it to other government agencies. For information about your privacy go to **ato.gov.au/privacy**

TRUSTEE'S OR DIRECTOR'S DECLARATION:

I declare that, the current trustees and directors have authorised this annual return and it is documented as such in the SMSF's records. I have received a copy of the audit report and are aware of any matters raised therein. The information on this annual return, including any attached schedules and additional documentation is true and correct.

Authorised trustee's, director's or public officer's signature

	Day		Month		Year
Date		/		/	

Preferred trustee or director contact details:

Title:	Mr	Mrs	Miss	Ms	Other
Family I	name				

First given name

Other given names

Phone number Email address

Non-individual trustee name (if applicable)

ABN of non-individual trustee

Time taken to prepare and complete this annual return

Hrs

Day

Month

Year

The Commissioner of Taxation, as Registrar of the Australian Business Register, may use the ABN and business details which you provide on this annual return to maintain the integrity of the register. For further information, refer to the instructions.

TAX AGENT'S DECLARATION:

I declare that the *Self-managed superannuation fund annual return 2021* has been prepared in accordance with information provided by the trustees, that the trustees have given me a declaration stating that the information provided to me is true and correct, and that the trustees have authorised me to lodge this annual return.

Tax agent's signature

		Date	/	/
Tax agent's contact details				
Title: Mr Mrs Miss Ms Other Family name				
First given name	Other given names			
Tax agent's practice				
Tax agent's phone number	Reference number	Tax	agent numbe	r

Capital gains tax (CGT) schedule



Print clearly, using a black or dark blue pen only.



- Do not use correction fluid or covering stickers.
- Sign next to any corrections with your full signature (not initials).
- Use in conjunction with company, trust, fund income tax return or the self-managed superannuation fund annual return.
- Refer to the Guide to capital gains tax 202F available on our website at ato.gov.au for instructions on how to complete this schedule.

Tax file number (TFN)

We are authorised by law to request your TFN. You do not have to quote your TFN. However, if you don't it could increase the chance of delay or error in processing your form.

Australian business number (ABN)

Taxpayer's name

1 Current year capital gains and capital losses

Shares in companies listed on an Australian securities exchange	A \$	Capital gain	К\$	Capital loss
Other shares	В\$		L \$	
Units in unit trusts listed on an Australian securities exchange	C \$		M\$	
Other units	D \$		N \$	
Real estate situated in Australia	Е\$		O \$	
Other real estate	F \$		P \$	
Amount of capital gains from a trust (including a managed fund)	G \$			
Collectables	Н\$		Q \$	
Other CGT assets and any other CGT events			R \$	
Amount of capital gain previously deferred under transitional CGT relief for superannuation funds	S \$: labels K to R and write bel A – Total current year
Total current year capital gains	J \$			

202%

2	Capital losses	
	Total current year capital losses	A \$
	Total current year capital losses applied	В\$
	Total prior year net capital losses applied	C \$
	Total capital losses transferred in applied (only for transfers involving a foreign bank branch or permanent establishment of a foreign financial entity)	D \$
	Total capital losses applied	E \$
		Add amounts at B , C and D .
3	Unapplied net capital losses carried forward	
	Net capital losses from collectables carried forward to later income years	A \$
	Other net capital losses carried forward to later income years	в\$
		Add amounts at A and B and transfer the total to label V – Net capital losses carried forward to later income years on your tax return.
4	CGT discount	
	Total CGT discount applied	A \$
5	CGT concessions for small business	
-	Small business active asset reduction	A \$
	Small business retirement exemption	В\$
	Small business rollover	C \$
	Total small business concessions applied	D \$
6	Net capital gain	
	Net capital gain	A \$
		1.1 less 2E less 44 less 5D (cannot be less than

1J less 2E less 4A less 5D (cannot be less than zero). Transfer the amount at A to label A – Net capital gain on your tax return.

Are you a party to an earnout arrangement? A Yes, as a buyer Yes, as a seller No (Pint []] in the appropriate box.) If you are a party to more than one earnout arrangement, copy and attach a separate sheet to this schedule providing the details requested here for each additional earnout arrangement. No If you are a party to more than one earnout arrangement, copy and attach a separate sheet to this schedule providing the details requested here for each additional earnout arrangement run for? B What year of that arrangement are you in? C If you are the seller, what is the total estimated capital proceeds p \$ D \$ Amount of any capital gain or loss you made under E \$ /	7	Earnout arrangements		
details requested here for each additional earnout arrangement. How many years does the earnout arrangement run for? B What year of that arrangement are you in? C If you are the seller, what is the total estimated capital proceeds from the earnout arrangement? D \$ Amount of any capital gain or loss you made under your non-qualifying arrangement in the income year. Request for amendment If you received or provided a financial benefit under a look-through earnout right created in an earlier income year and you wish to seek an amendment to that earlier income year, complete the following: Income year earnout right created F Amended net capital gain or capital losses carried forward G \$ Mended net capital gain or capital losses carried forward G \$ Mended net capital gain or capital losses carried forward G \$ Capital gains disregarded by a foreign resident B \$ Capital gains disregarded as a result of an inter-company asset rollover D \$			Yes, as a seller	No
What year of that arrangement are you in? C If you are the seller, what is the total estimated capital proceeds from the earnout arrangement? D\$ Amount of any capital gain or loss you made under your non-qualifying arrangement in the income year. E \$ () Request for amendment If you received or provided a financial benefit under a look-through earnout right created in an earlier income year and you wish to seek an amendment to that earlier income year, complete the following: Income year earnout right created F Amended net capital gain or capital losses carried forward G\$ () Method (If applicable) Small business 15 year exemption – exempt capital gains Capital gains disregarded by a foreign resident B\$ Capital gains disregarded as a result of an inter-company asset rollover C\$			d attach a separate sheet to this schedule provic	ling the
If you are the seller, what is the total estimated capital proceeds from the earnout arrangement? D \$ Amount of any capital gain or loss you made under your non-qualifying arrangement in the income year. E \$ // ^{Loss} Pequest for amendment If you received or provided a financial benefit under a look-through earnout right created in an earlier income year and you wish to seek an amendment to that earlier income year, complete the following: Income year earnout right created F Amended net capital gain or capital losses carried forward G \$ // 8 Other CGT information required (if applicable) Small business 15 year exemption – exempt capital gains A \$ Capital gains disregarded by a foreign resident B \$ Capital gains disregarded as a result of a scrip for scrip rollover C \$ Capital gains disregarded as a result of an inter-company asset rollover D \$		How many years does the earnout arrangement run for?	В	
from the earnout arrangement? D \$ Amount of any capital gain or loss you made under your non-qualifying arrangement in the income year. E \$ Amount of any capital gain or loss you made under your non-qualifying arrangement in the income year. E \$ Amount of amount of any capital benefit under a look-through earnout right created in an earlier income year and you wish to seek an amendment to that earlier income year, complete the following: Income year earnout right created F Amended net capital gain or capital losses carried forward G \$ Amount of a gains disregarded (if applicable) Small business 15 year exemption – exempt capital gains A \$ Capital gains disregarded by a foreign resident B \$ Capital gains disregarded as a result of a scrip for scrip rollover C \$ Capital gains disregarded as a result of an inter-company asset rollover D \$		What year of that arrangement are you in?	C	
Amount of any capital gain or loss you made under estimation of the series of the seri		If you are the seller, what is the total estimated capital proceeds from the earnout arrangement?	D \$	
If you received or provided a financial benefit under a look-through earnout right created in an earlier income year and you wish to seek an amendment to that earlier income year, complete the following: Income year earnout right created F Amended net capital gain or capital losses carried forward G \$ 8 Other CGT information required (if applicable) Small business 15 year exemption – exempt capital gains A \$ Capital gains disregarded by a foreign resident B \$ Capital gains disregarded as a result of a scrip for scrip rollover C \$ Capital gains disregarded as a result of an inter-company asset rollover D \$		Amount of any capital gain or loss you made under your non-qualifying arrangement in the income year.	E \$	LOSS
Amended net capital gain or capital losses carried forward G \$ 8 Other CGT information required (if applicable) Small business 15 year exemption – exempt capital gains A \$ Capital gains disregarded by a foreign resident B \$ Capital gains disregarded as a result of a scrip for scrip rollover C \$ Capital gains disregarded as a result of an inter-company asset rollover D \$		If you received or provided a financial benefit under a look-through earr		′ou wish
Amended net capital gain or capital losses carried forward G \$ / 8 Other CGT information required (if applicable) Small business 15 year exemption – exempt capital gains A \$ / Capital gains disregarded by a foreign resident B \$ Capital gains disregarded as a result of a scrip for scrip rollover C \$ Capital gains disregarded as a result of an inter-company asset rollover D \$		Income year earnout right created	F	
Small business 15 year exemption – exempt capital gains A \$ / Capital gains disregarded by a foreign resident B \$ Capital gains disregarded as a result of a scrip for scrip rollover C \$ Capital gains disregarded as a result of an inter-company asset rollover D \$		Amended net capital gain or capital losses carried forward	G \$	LOSS
Capital gains disregarded by a foreign resident B \$ Capital gains disregarded as a result of a scrip for scrip rollover C \$ Capital gains disregarded as a result of an inter-company asset rollover D \$	8	Other CGT information required (if applicable)		CODE
Capital gains disregarded as a result of a scrip for scrip rollover C \$ Capital gains disregarded as a result of an inter-company asset rollover D \$		Small business 15 year exemption - exempt capital gains	A \$	/
Capital gains disregarded as a result of an inter-company asset rollover D \$		Capital gains disregarded by a foreign resident	В\$	
		Capital gains disregarded as a result of a scrip for scrip rollover	C \$	
Capital gains disregarded by a demerging entity E \$		Capital gains disregarded as a result of an inter-company asset rollover	D \$	
		Capital gains disregarded by a demerging entity	E \$	

Taxpayer's declaration

If the schedule is not lodged with the income tax return you are required to sign and date the schedule.

Important


Before making this declaration check to ensure that all the information required has been provided on this form and any attachments to this form, and that the information provided is true and correct in every detail. If you are in doubt about any aspect of the tax return, place all the facts before the ATO. The income tax law imposes heavy penalties for false or misleading statements.

Privacy

Taxation law authorises the ATO to collect information and disclose it to other government agencies. This includes personal information of the person authorised to sign the declaration. For information about your privacy go to ato.gov.au/privacy

I declare that the information on this form is true and correct.			
Signature			
	Date		
	Dav	Month	Year
		/ /	
Contact name			
Daytime contact number (include area code)			

Losses schedule



Companies and trusts that do not join consolidated groups should complete and attach this schedule to their 202F tax return. Superannuation funds should complete and attach this schedule to their 202F tax return. Print neatly in BLOCK LETTERS with a black or blue ballpoint pen only. Print one letter or number in each box. Do not use correction fluid or tape. Place \overline{X} in all applicable boxes.

Refer to *Losses schedule instructions 202F*, available on our website **ato.gov.au** for instructions on how to complete this schedule.

1 Tax losses carried forward to later income years

Tax file number (TFN)

Name of entity

Australian business number

Part A - Losses carried forward to the 202%-2& income year - excludes film losses

Year of loss	
20 G€ –2F	В
201J–G€	С
201Ì –1J	D
201Ï –1Ì	Е
201Î –1Ï	F
201Í –1Î and earlier income years	G
Total	U

Transfer the amount at U to the Tax losses carried forward to later income years label on your tax return.

2	Net capital losses carried forward to later income years		
		Year of loss	
		2020–21	Η
		2019–20	I
		201Ì –19	J
		201ï –1Ì	Κ
		201Î –1Ï	L
	earlie	201Í –1Î and r income years	Μ
		Total	V
	Transfer the amount at V to the Net canital I	Decos carried fr	

Transfer the amount at V to the Net capital losses carried forward to later income years label on your tax return.

OFFICIAL: Sensitive (when completed)

Part B – Ownership and business continuity test - company and listed widely held trust only

Complete item **3** of **Part B** if a loss is being carried forward to later income years and the business continuity test has to be satis ied in relation to that loss.

Do not complete items **1** or **2** of **Part B** if, in the 2020–21 income year, no loss has been claimed as a deduction, applied against a net capital gain or, in the case of companies, losses have not been transferred in or out.

Whether continuity of majority	Year of loss			
ownership test passed	2020–21	Α	Yes	No
Note: If the entity has deducted, applied, transferred in or transferred out (as applicable) in the 2020–21 income year a loss incurred in	2019–20	В	Yes	No
any of the listed years, print X in the Yes or No box to indicate whether the entity has satisfied	2018–19	С	Yes	No
he continuity of majority ownership test in espect of that loss.	2017–18	D	Yes	No
	2016–17	Е	Yes	No
	2015–16 and earlier income years	F	Yes	No

2 Amount of losses deducted/applied for which the continuity of majority ownership test is not passed but the business continuity test is satisfied - excludes film losses

Tax losses	G
Net capital losses	н

3 Losses carried forward for which the business continuity test must be satisfied before they can be deducted/ applied in later years - excludes film losses

	Tax losses	I		
	Net capital losses	J		
4	Do current year loss provisions apply? Is the company required to calculate its taxable income or tax loss for the year under Subdivision 165-B or its net capital gain or net capital loss for the year under Subdivision 165-CB of the <i>Income Tax Assessment Act</i> <i>1997</i> (ITAA 1997)?	K	Yes	No

Part C - Unrealised losses - company only

Note: These questions relate to the operation of Subdivision 165-CC of ITAA 1997.			
Has a changeover time occurred in relation to the company after 1.00pm by legal time in the Australian Capital Territory on 11 November 1999?	L	Yes	No
If you printed X in the No box at L , do not complete M , N or O .			
At the changeover time did the company satisfy the maximum net asset value test under section 152-15 of ITAA 1997?	М	Yes	No
If you printed X in the No box at M , has the company determined it had an unrealised net loss at the changeover time?	N	Yes	No
If you printed X in the Yes box at N , what was the amount of unrealised net loss calculated under section 165-115E of ITAA 1997?	ο		

Part D – Life insurance companies

Complying superannuation class tax losses carried forward to later income years	Ρ
Complying superannuation net capital losses carried forward to later income years	Q

Part E – Controlled foreign company losses

- Current year CFC losses
 - CFC losses deducted N
- CFC losses carried forward **O**

Part F – Tax losses reconciliation statement

 Balance of tax losses brought forward from the prior income year
 A

 ADD Uplift of tax losses of designated infrastructure project entities
 B

 SUBTRACT Net forgiven amount of debt
 C

 ADD Tax loss incurred (if any) during current year
 D

 ADD Tax loss amount from conversion of excess franking offsets
 E

 SUBTRACT Net exempt income
 F

 SUBTRACT Tax losses forgone
 G

 SUBTRACT Tax losses deducted
 H

 Conly for transfers involving a foreign bank branch or a PE of a foreign financial entity
 I

 Total tax losses carried forward to later income years
 J

Transfer the amount at J to the Tax losses carried forward to later income years label on your tax return.

If the schedule is not lodged with the income tax return you are required to sign and date the schedule.

Important

Before making this declaration check to ensure that all the information required has been provided on this form and any attachments to this form, and that the information provided is true and correct in every detail. If you are in doubt about any aspect of the tax return, place all the facts before the ATO. The income tax law imposes heavy penalties for false or misleading statements.

Privacy

Taxation law authorises the ATO to collect information and disclose it to other government agencies. This includes personal information of the person authorised to sign the declaration. For information about your privacy go to **ato.gov.au/privacy**

Taxpayer's declaration

I declare that the information on this form is true and correct.

Signature

	Day	Month		Year
Date	/	1	/	

Contact person

Daytime contact number (include area code)

Transaction Date	Transaction Source	Processed Date	Last Modified By	Transaction Type	Description	Units	Amount \$	Balance \$
istributions Re	<u>eceived (23800)</u>							
APN AREIT F	und (APN0008AU)							
10/08/2020	Bank Data Service	21/03/2022	michelle@pamilyaacco untants.com.au	Bank Statement	APNFM LTD CLRACC AREIT02777 Distrib 50		(89.69)	(89.69)
10/09/2020	Bank Data Service	21/03/2022	michelle@pamilyaacco untants.com.au	Bank Statement	APNFM LTD CLRACC AREIT02777 Distrib 50		(89.69)	(179.38)
12/10/2020	Bank Data Service	21/03/2022	michelle@pamilyaacco untants.com.au	Bank Statement	APNFM LTD CLRACC AREIT02777 Distrib 50		(89.69)	(269.07)
10/11/2020	Bank Data Service	21/03/2022	michelle@pamilyaacco untants.com.au	Bank Statement	APNFM LTD CLRACC AREIT02777 Distrib 50		(89.69)	(358.76)
10/12/2020	Bank Data Service	21/03/2022	michelle@pamilyaacco untants.com.au	Bank Statement	APNFM LTD CLRACC AREIT02777 Distrib 50		(89.69)	(448.45)
11/01/2021	Bank Data Service	21/03/2022	michelle@pamilyaacco untants.com.au	Bank Statement	APNFM LTD CLRACC AREIT02777 Distrib 50		(89.69)	(538.14)
10/02/2021	Bank Data Service	21/03/2022	michelle@pamilyaacco untants.com.au	Bank Statement	APNFM LTD CLRACC AREIT02777 Distrib 50		(89.69)	(627.83)
10/03/2021	Bank Data Service	21/03/2022	michelle@pamilyaacco untants.com.au	Bank Statement	APNFM LTD CLRACC AREIT02777 Distrib 50 [System Matched Income Data]		(89.69)	(717.52)
12/04/2021	Bank Data Service	21/03/2022	michelle@pamilyaacco untants.com.au	Bank Statement	APNFM LTD CLRACC AREIT02777 Distrib 50		(89.69)	(807.21)
10/05/2021	Bank Data Service	21/03/2022	michelle@pamilyaacco untants.com.au	Bank Statement	APNFM LTD CLRACC AREIT02777 Distrib 50		(89.69)	(896.90)
10/06/2021	Bank Data Service	21/03/2022	michelle@pamilyaacco untants.com.au	Bank Statement	APNFM LTD CLRACC AREIT02777 Distrib 50		(89.69)	(986.59)
30/06/2021	michelle@pamilyaacco untants.com.au	21/03/2022	michelle@pamilyaacco untants.com.au	General Journal	APN AREIT Fund Distribution Received		(89.69)	(1,076.28)
30/06/2021	michelle@pamilyaacco untants.com.au	21/03/2022		General Journal	APN0008AU - APN AREIT Fund - Generate Tax Data - 30/06/2021		0.00	(1,076.28)
							(1,076.28)	(1,076.28)
Hyperion Sma	Il Growth Companies Fun	<u>d (BNT0101AL</u>	<u>1)</u>					
07/10/2020	Bank Data Service	21/03/2022	michelle@pamilyaacco untants.com.au	Bank Statement	RBC IST Distr aubqB26G00000975 DVND 56 [System Matched Income Data]		(44.90)	(44.90)
08/04/2021	Bank Data Service	21/03/2022	michelle@pamilyaacco untants.com.au	Bank Statement	RBC IST Distr aubqB26G00000A07 DVND 56		(1.61)	(46.51)
30/06/2021	michelle@pamilyaacco untants.com.au	21/03/2022	michelle@pamilyaacco untants.com.au	General Journal	Hyperion Small Growth Companies Fund Distribution Received		(4,159.26)	(4,205.77)
30/06/2021	michelle@pamilyaacco untants.com.au	21/03/2022		General Journal	BNT0101AU - Hyperion Small Growth Companies Fund - Generate Tax Data - 30/06/2021		0.00	(4,205.77)

Transaction Date	Transaction Source	Processed Date	Last Modified By	Transaction Type	Description	Units	Amount \$	Balance \$
							(4,205.77)	(4,205.77)
Bentham Ws (Global Income Fund (CSA	<u>0038AU)</u>						
07/08/2020	Bank Data Service	21/03/2022	michelle@pamilyaacco untants.com.au	Bank Statement	FPSL DISTRIBUTIO FPL DI 400220118 50		(28.17)	(28.17)
04/09/2020	Bank Data Service	21/03/2022	michelle@pamilyaacco untants.com.au	Bank Statement	FPSL DISTRIBUTIO FPL DI 400220118 50		(28.52)	(56.69)
08/10/2020	Bank Data Service	21/03/2022	michelle@pamilyaacco untants.com.au	Bank Statement	FPSL DISTRIBUTIO FPL DI 400220118 50		(28.81)	(85.50)
06/11/2020	Bank Data Service	21/03/2022	michelle@pamilyaacco untants.com.au	Bank Statement	FPSL DISTRIBUTIO FPL DI 400220118 50		(28.85)	(114.35)
07/12/2020	Bank Data Service	21/03/2022	michelle@pamilyaacco untants.com.au	Bank Statement	FPSL DISTRIBUTIO FPL DI 400220118 50		(29.02)	(143.37)
11/01/2021	Bank Data Service	21/03/2022	michelle@pamilyaacco untants.com.au	Bank Statement	FPSL DISTRIBUTIO FPL DI 400220118 50		(29.60)	(172.97)
05/02/2021	Bank Data Service	21/03/2022	michelle@pamilyaacco untants.com.au	Bank Statement	FPSL DISTRIBUTIO FPL DI 400220118 50		(29.88)	(202.85)
05/03/2021	Bank Data Service	21/03/2022	michelle@pamilyaacco untants.com.au	Bank Statement	FPSL DISTRIBUTIO FPL DI 400220118 50		(30.08)	(232.93)
12/04/2021	Bank Data Service	21/03/2022	michelle@pamilyaacco	Bank Statement	FPSL DISTRIBUTIO FPL DI 400220118 50		(87.34)	(320.27)
11/05/2021	Bank Data Service	21/03/2022	michelle@pamilyaacco untants.com.au	Bank Statement	FPSL DISTRIBUTIO FPL DI 400220118 50		(88.71)	(408.98)
07/06/2021	Bank Data Service	21/03/2022	michelle@pamilyaacco untants.com.au	Bank Statement	FPSL DISTRIBUTIO FPL DI 400220118 50		(87.84)	(496.82)
30/06/2021	michelle@pamilyaacco untants.com.au	21/03/2022	michelle@pamilyaacco untants.com.au	General Journal	Bentham Global Income Fund Distribution Received		(109.70)	(606.52)
30/06/2021	michelle@pamilyaacco untants.com.au	21/03/2022		General Journal	CSA0038AU - Bentham Ws Global Income Fund - Custom Tax Data - 30/06/2021		0.00	(606.52)
							(606.52)	(606.52)
Pimco Aust Bo	ond Fund - Wholesale (ET	<u>L0015AU)</u>						
05/10/2020	Bank Data Service	21/03/2022	michelle@pamilyaacco untants.com.au	Bank Statement	PIMCO Funds 300118718 DVND 56		(85.37)	(85.37)
06/01/2021	Bank Data Service	21/03/2022	michelle@pamilyaacco untants.com.au	Bank Statement	PIMCO Funds 300118718 DVND 56		(69.97)	(155.34)
30/06/2021	michelle@pamilyaacco untants.com.au	21/03/2022	michelle@pamilyaacco untants.com.au	General Journal	Pimco Australian Bond Fund Distribution Received		(5.31)	(160.65)
30/06/2021	michelle@pamilyaacco untants.com.au	21/03/2022		General Journal	ETL0015AU - Pimco Aust Bond Fund - Wholesale - Custom Tax Data - 30/06/2021		0.00	(160.65)
							(160.65)	(160.65)

Transaction Date	Transaction Source	Processed Date	Last Modified By	Transaction Type	Description	Units	Amount \$	Balance \$
PIMCO Globa	l Bond Fd - Ws Class (ET	L0018AU9)						
05/10/2020	Bank Data Service	21/03/2022	michelle@pamilyaacco untants.com.au	Bank Statement	PIMCO Funds 300118718 DVND 56		(210.68)	(210.68)
06/01/2021	Bank Data Service	21/03/2022	michelle@pamilyaacco untants.com.au	Bank Statement	PIMCO Funds 300118718 DVND 56		(304.38)	(515.06)
07/04/2021	Bank Data Service	21/03/2022	michelle@pamilyaacco untants.com.au	Bank Statement	PIMCO Funds 300118718 DVND 56		(10.20)	(525.26)
30/06/2021	michelle@pamilyaacco untants.com.au	21/03/2022	michelle@pamilyaacco untants.com.au	General Journal	Pimco Global Bond Fund Distribution Received		(25.90)	(551.16)
30/06/2021	michelle@pamilyaacco untants.com.au	21/03/2022		General Journal	ETL0018AU9 - PIMCO Global Bond Fd - Ws Class - Generate Tax Data - 30/06/2021		0.00	(551.16)
							(551.16)	(551.16)
Fidelity Aust E	Equities Fund (FID0008AU	D)						
13/11/2020	Bank Data Service	21/03/2022	michelle@pamilyaacco untants.com.au	Bank Statement	FIL RESPONSIBLE FIL0003574011 50 [System Matched Income Data]		(218.75)	(218.75)
12/04/2021	Bank Data Service	21/03/2022	michelle@pamilyaacco untants.com.au	Bank Statement	FIL RESPONSIBLE FIL0003690253 50		(43.69)	(262.44)
30/06/2021	michelle@pamilyaacco untants.com.au	21/03/2022	michelle@pamilyaacco untants.com.au	General Journal	Fidelity Australian Equities Fund Distribution Received		(1,192.07)	(1,454.51)
30/06/2021	michelle@pamilyaacco untants.com.au	21/03/2022		General Journal	FID0008AU - Fidelity Aust Equities Fund - Generate Tax Data - 30/06/2021		0.00	(1,454.51)
							(1,454.51)	(1,454.51)
Greencape Hi	gh Conviction Fund (HOW	<u>/0035AU3)</u>						
12/10/2020	Bank Data Service	21/03/2022	michelle@pamilyaacco untants.com.au	Bank Statement	FPL DISTRIBUTION FPL DI 400275385 50		(149.80)	(149.80)
13/01/2021	Bank Data Service	21/03/2022	michelle@pamilyaacco untants.com.au	Bank Statement	FPL DISTRIBUTION FPL DI 400275385 50		(44.30)	(194.10)
13/04/2021	Bank Data Service	21/03/2022	michelle@pamilyaacco untants.com.au	Bank Statement	FPL DISTRIBUTION FPL DI 400275385 50		(197.98)	(392.08)
30/06/2021	michelle@pamilyaacco untants.com.au	21/03/2022	michelle@pamilyaacco untants.com.au	General Journal	Greencape High Conviction Fund Distribution Received		(2,558.36)	(2,950.44)
30/06/2021	michelle@pamilyaacco untants.com.au	21/03/2022		General Journal	HOW10035AU3 - Greencape High Conviction Fund - Custom Tax Data - 30/06/2021		0.00	(2,950.44)
							(2,950.44)	(2,950.44)
IFP Global Fra	anchise (MAQ0404AU)							
30/06/2021	michelle@pamilyaacco untants.com.au	21/03/2022	michelle@pamilyaacco untants.com.au	General Journal	IFP Global Franchise Fund Distribution Fund		(2,579.00)	(2,579.00)

Transaction Date	Transaction Source	Processed Date	Last Modified By	Transaction Type	Description	Units	Amount \$	Balance \$
30/06/2021	michelle@pamilyaacco untants.com.au	21/03/2022		General Journal	MAQ0404AU - IFP Global Franchise - Custom Tax Data - 30/06/2021		0.00	(2,579.00)
	untants.com.au				Data - 50/00/2021		(2,579.00)	(2,579.00)
Arrowstreet G	Blobal Equity Fund (MAQ0	<u>464AU)</u>						
12/01/2021	Bank Data Service	21/03/2022	michelle@pamilyaacco untants.com.au	Bank Statement	MIML 1 88889 14077 50		(89.51)	(89.51)
30/06/2021	michelle@pamilyaacco untants.com.au	21/03/2022	michelle@pamilyaacco untants.com.au	General Journal	Arrowstreet Global Equity Fund Distribution Received		(6,981.45)	(7,070.96)
30/06/2021	michelle@pamilyaacco untants.com.au	21/03/2022		General Journal	MAQ0464AU - Arrowstreet Global Equity Fund - Custom Tax Data - 30/06/2021		0.00	(7,070.96)
							(7,070.96)	(7,070.96)
Platinum - Inte	ernational Fund (PLA0002	<u>2AU)</u>						
30/06/2021	michelle@pamilyaacco untants.com.au	21/03/2022	michelle@pamilyaacco untants.com.au	General Journal	Platinum International Fund Distribution Received		(603.04)	(603.04)
30/06/2021	michelle@pamilyaacco untants.com.au	21/03/2022		General Journal	PLA0002AU - Platinum - International Fund - Generate Tax Data - 30/06/2021		0.00	(603.04)
							(603.04)	(603.04)
Platinum - As	ia Fund (PLA0004AU)							
30/06/2021	michelle@pamilyaacco untants.com.au	21/03/2022	michelle@pamilyaacco untants.com.au	General Journal	Platinum Asia Fund Distribution Received		(4,359.59)	(4,359.59)
30/06/2021	michelle@pamilyaacco untants.com.au	21/03/2022		General Journal	PLA0004AU - Platinum - Asia Fund - Generate Tax Data - 30/06/2021		0.00	(4,359.59)
							(4,359.59)	(4,359.59)
Pendal Small	Comps Fund (RFA0819A	<u>U6)</u>						
16/11/2020	Bank Data Service	21/03/2022	michelle@pamilyaacco untants.com.au	Bank Statement	BT SWT C13863876 50		(516.59)	(516.59)
30/06/2021	michelle@pamilyaacco untants.com.au	21/03/2022	michelle@pamilyaacco untants.com.au	General Journal	Pendal Smaller Companies Fund Distribution Received		(2,747.83)	(3,264.42)
30/06/2021	michelle@pamilyaacco untants.com.au	21/03/2022		General Journal	RFA0819AU6 - Pendal Small Comps Fund - Custom Tax Data - 30/06/2021		0.00	(3,264.42)
							(3,264.42)	(3,264.42)
<u>Spdr S&p/asx</u>	CSmall Ordinaries Fund (S	SSO.AX)						
13/01/2021	CSV Bank Importer	19/05/2022	michelle@pamilyaacco untants.com.au	Bank Statement	DIVIDEND FROM 550 DST 001254966792 [System Matched Income Data]		(38.77)	(38.77)
30/06/2021	michelle@pamilyaacco untants.com.au	19/05/2022		General Journal	SSO.AX - Spdr S&p/asx Small Ordinaries Fund - Generate Tax Data - 30/06/2021		0.00	(38.77)

Transaction Date	Transaction Source	Processed Date	Last Modified By	Transaction Type	Description	Units	Amount \$	Balance \$
							(38.77)	(38.77)
Resolution Ca	p Glbl Prop Sec Fund (W	<u>HT0015AU12)</u>						
15/01/2021	Bank Data Service	21/03/2022	michelle@pamilyaacco untants.com.au	Bank Statement	RBC IST Distr aubqB26G000009BC DVND 56		(269.64)	(269.64)
16/04/2021	Bank Data Service	21/03/2022	michelle@pamilyaacco untants.com.au	Bank Statement	RBC IST Distr aubqB26G00000A47 DVND 56		(97.33)	(366.97)
30/06/2021	michelle@pamilyaacco untants.com.au	21/03/2022	michelle@pamilyaacco untants.com.au	General Journal	Resolution Capital Global Property Securities Fund Distribution Received		(110.72)	(477.69)
30/06/2021	michelle@pamilyaacco untants.com.au	21/03/2022		General Journal	WHT0015AU12 - Resolution Cap Glbl Prop Sec Fund - Custom Tax Data - 30/06/2021		0.00	(477.69)
							(477.69)	(477.69)
Betashares Au	us Top20 Equity Yield Ma	<u>x Fund (Mg Fd)</u>	- Trading Managed Fund	<u>I Units (YMAX.AX)</u>				
16/10/2020	michelle@pamilyaacco untants.com.au	19/05/2022	michelle@pamilyaacco untants.com.au	General Journal	Betashares distribution		(107.28)	(107.28)
19/01/2021	michelle@pamilyaacco untants.com.au	19/05/2022	michelle@pamilyaacco untants.com.au	General Journal	Betashares distribution reinvested		(106.43)	(213.71)
20/04/2021	michelle@pamilyaacco untants.com.au	19/05/2022	michelle@pamilyaacco untants.com.au	General Journal	Betashres reinvested		(127.81)	(341.52)
30/06/2021	michelle@pamilyaacco untants.com.au	19/05/2022	michelle@pamilyaacco untants.com.au	General Journal	distribution receivable for Betashares		(94.14)	(435.66)
30/06/2021	michelle@pamilyaacco untants.com.au	19/05/2022		General Journal	YMAX.AX - Betashares Aus Top20 Equity Yield Max Fund (Mg Fd) - Trading Managed Fund Units - Generate Tax Data - 30/06/2021		0.00	(435.66)
							(435.66)	(435.66)
vidends Rece	<u>ived (23900)</u>							
Comcast Corp	o - Ordinary Shares - Clas	<u>s A (CMCSA.N</u>	<u>DQ)</u>					
22/07/2020	michelle@pamilyaacco untants.com.au	21/03/2022	michelle@pamilyaacco untants.com.au	Bank Statement	corp action CMCSA (USD -29.72 / 0.7152)		(41.55)	(41.55)
28/10/2020	michelle@pamilyaacco untants.com.au	21/03/2022	michelle@pamilyaacco untants.com.au	Bank Statement	corp action CMCSA (USD -29.72 / 0.7145)		(41.60)	(83.15)
27/01/2021	michelle@pamilyaacco untants.com.au	21/03/2022	michelle@pamilyaacco untants.com.au	Bank Statement	corp action CmCSA (USD -29.72 / 0.7736)		(38.42)	(121.57)
28/04/2021	michelle@pamilyaacco untants.com.au	21/03/2022	michelle@pamilyaacco untants.com.au	Bank Statement	corp action CMCSA (USD -32.30 / 0.7745)		(41.70)	(163.27)
							(163.27)	(163.27)

For The Period 01 July 2020 - 30 June 2021

Transaction Date	Transaction Source	Processed Date	Last Modified By	Transaction Type	Description	Units	Amount \$	Balance \$
iShs Cr S&P	MC Shs (IJH.NYE)							
29/09/2020	michelle@pamilyaacco untants.com.au	21/03/2022	michelle@pamilyaacco untants.com.au	Bank Statement	Corporate action IJH (USD -89.93 / 0.7084)		(126.95)	(126.95)
18/12/2020	michelle@pamilyaacco untants.com.au	21/03/2022	michelle@pamilyaacco untants.com.au	Bank Statement	corp action IJH (USD -71.20 / 0.7594)		(93.76)	(220.71)
31/03/2021	michelle@pamilyaacco untants.com.au	21/03/2022	michelle@pamilyaacco untants.com.au	Bank Statement	corp action IJH (USD -72.02 / 0.7602)		(94.74)	(315.45)
16/06/2021	michelle@pamilyaacco untants.com.au	21/03/2022	michelle@pamilyaacco untants.com.au	Bank Statement	corp action IJH (USD -79.70 / 0.7694)		(103.59)	(419.04)
							(419.04)	(419.04)
Mcpherson's	Limited (MCP.AX)							
24/09/2020	CSV Bank Importer	25/03/2022	kim@pamilyaaccounta nts.com.au	Bank Statement	DIVIDEND FROM MCPHERSON'S LTD SEP20/00802745 [System Matched Income Data]		(140.00)	(140.00)
18/03/2021	CSV Bank Importer	25/03/2022	kim@pamilyaaccounta nts.com.au	Bank Statement	DIVIDEND FROM MCPHERSON'SLTD MAR21/00804092 [System Matched Income Data]		(140.00)	(280.00)
							(280.00)	(280.00)
Propel Funera	al Partners Limited (PFP.A	<u>X)</u>						
01/10/2020	CSV Bank Importer	25/03/2022	kim@pamilyaaccounta nts.com.au	Bank Statement	DIVIDEND FROM PFP FNL DIV 001251218530 [System Matched Income Data]		(84.00)	(84.00)
09/04/2021	CSV Bank Importer	25/03/2022	kim@pamilyaaccounta nts.com.au	Bank Statement	DIVIDEND [System Matched Income Data]		(84.00)	(168.00)
			no.oom.aa				(168.00)	(168.00)
Invesco Capit	tal Management LLC - Inve	esco QQQ Tru	<u>st Series 1 (QQQ.NDQ)</u>					
31/07/2020	michelle@pamilyaacco untants.com.au	21/03/2022	michelle@pamilyaacco untants.com.au	Bank Statement	corp action QQQ (USD -53.37 / 0.7213)		(73.99)	(73.99)
02/11/2020	michelle@pamilyaacco untants.com.au	21/03/2022	michelle@pamilyaacco untants.com.au	Bank Statement	corp action QQQ (USD -48.84 / 0.7000)		(69.77)	(143.76)
31/12/2020	michelle@pamilyaacco untants.com.au	21/03/2022	michelle@pamilyaacco untants.com.au	Bank Statement	corp action QQQ (USD -70.62 / 0.7702)		(91.69)	(235.45)
30/04/2021	michelle@pamilyaacco untants.com.au	21/03/2022	michelle@pamilyaacco untants.com.au	Bank Statement	corp action QQQ (USD -49.65 / 0.7776)		(63.85)	(299.30)
							(299.30)	(299.30)

Sonic Healthcare Limited (SHL.AX)

Transaction Date	Transaction Source	Processed Date	Last Modified By	Transaction Type	Description	Units	Amount \$	Balance \$
22/09/2020	CSV Bank Importer	25/03/2022	kim@pamilyaaccounta nts.com.au	Bank Statement	DIVIDEND FROM SONIC HEALTHCARE FIN20/00845917 [System Matched Income Data]		(153.00)	(153.00)
							(153.00)	(153.00)
Spdr S&p/asx	200 Fund (STW.AX)							
05/10/2020	michelle@pamilyaacco untants.com.au	20/05/2022	michelle@pamilyaacco untants.com.au	Bank Statement	corp action STW		(68.10)	(68.10)
25/02/2021	michelle@pamilyaacco untants.com.au	20/05/2022	michelle@pamilyaacco untants.com.au	Bank Statement	corp action STW		(274.26)	(342.36)
05/04/2021	michelle@pamilyaacco untants.com.au	20/05/2022	michelle@pamilyaacco untants.com.au	Bank Statement	corp action STW		(243.33)	(585.69)
16/04/2021	michelle@pamilyaacco untants.com.au	20/05/2022	michelle@pamilyaacco untants.com.au	Bank Statement	corp action STW		(331.40)	(917.09)
							(917.09)	(917.09)
Changes in Mar	ket Values of Investmen	<u>nts (24700)</u>						
Changes in M	arket Values of Investmer	<u>nts (24700)</u>						
30/07/2020	CSV Bank Importer	25/03/2022	kim@pamilyaaccounta nts.com.au	Bank Statement	Sold 3000 EML @ 3.1400 (EML.AX)		212.00	212.00
30/07/2020	SYSTEM	25/03/2022		System Journal	Unrealised Gain writeback as at 30/07/2020 (EML.AX)		470.50	682.50
18/08/2020	CSV Bank Importer	25/03/2022	kim@pamilyaaccounta nts.com.au	Bank Statement	Sold 4500 SLC @ 1.2550 (SLC.AX)		(577.50)	105.00
18/08/2020	SYSTEM	25/03/2022		System Journal	Unrealised Gain writeback as at 18/08/2020 (SLC.AX)		(532.50)	(427.50)
07/10/2020	CSV Bank Importer	25/03/2022	kim@pamilyaaccounta nts.com.au	Bank Statement	Sold 300 SHL @ 34.1000 (SHL.AX)		(307.10)	(734.60)
22/10/2020	CSV Bank Importer	25/03/2022	kim@pamilyaaccounta nts.com.au	Bank Statement	Sold 1000 PPH @ 8.6700 (PPH.AX)		(785.00)	(1,519.60)
25/11/2020	CSV Bank Importer	25/03/2022	kim@pamilyaaccounta nts.com.au	Bank Statement	Sold 5000 DUB @ 1.6500 (DUB.AX)		(3.80)	(1,523.40)
25/11/2020	SYSTEM	25/03/2022		System Journal	Unrealised Gain writeback as at 25/11/2020 (DUB.AX)		(2,513.70)	(4,037.10)
27/11/2020	CSV Bank Importer	19/05/2022	michelle@pamilyaacco untants.com.au	Bank Statement	JNL788905 Derivative Journal (JENBSF_OPENPOSITIONS)		360.94	(3,676.16)
30/11/2020	CSV Bank Importer	19/05/2022	michelle@pamilyaacco untants.com.au	Bank Statement	JNL980008 Derivative Journal (JENBSF_OPENPOSITIONS)		316.54	(3,359.62)
01/12/2020	CSV Bank Importer	19/05/2022	michelle@pamilyaacco untants.com.au	Bank Statement	JNL791670 Derivative Journal (JENBSF_OPENPOSITIONS)		323.98	(3,035.64)

Transaction Date	Transaction Source	Processed Date	Last Modified By	Transaction Type	Description	Units	Amount \$	Balance \$
02/12/2020	CSV Bank Importer	19/05/2022	michelle@pamilyaacco untants.com.au	Bank Statement	JNL792716 Derivative Journal (JENBSF_OPENPOSITIONS)		401.80	(2,633.84)
07/12/2020	CSV Bank Importer	25/03/2022	kim@pamilyaaccounta nts.com.au	Bank Statement	Sold 600 OZL @ 19.2900 (OZL.AX)		(1,856.01)	(4,489.85)
07/12/2020	CSV Bank Importer	19/05/2022	michelle@pamilyaacco untants.com.au	Bank Statement	JNL795808 Derivative Journal (JENBSF_OPENPOSITIONS)		(1,591.32)	(6,081.17)
22/01/2021	CSV Bank Importer	25/03/2022	kim@pamilyaaccounta nts.com.au	Bank Statement	Sold 300 WPL @ 23.5000 (WPL.AX)		(653.63)	(6,734.80)
22/01/2021	CSV Bank Importer	25/03/2022	kim@pamilyaaccounta nts.com.au	Bank Statement	Sold 100 WPL @ 26.3600 (WPL.AX)		(448.88)	(7,183.68)
12/02/2021	CSV Bank Importer	19/05/2022	michelle@pamilyaacco untants.com.au	Bank Statement	JNL919960 Derivative Journal (JENBSF_OPENPOSITIONS)		(274.36)	(7,458.04)
19/03/2021	CSV Bank Importer	25/03/2022	kim@pamilyaaccounta nts.com.au	Bank Statement	Sold 100 MQG @ 144.000 (MQG.AX)		(330.22)	(7,788.26)
31/03/2021	SYSTEM	30/03/2021	nis.com.au	System Journal	Revaluation - 29/03/2021 @ \$2.403400 (Exit) - 10,331.850000 Units on hand (RFA0819AU)		(3,483.90)	(11,272.16)
31/03/2021	SYSTEM	30/03/2021		System Journal	Revaluation - 29/03/2021 @ \$2.187000 (Exit) - 9,413.580000 Units on hand (PLA0002AU)		(3,241.10)	(14,513.26)
31/03/2021	SYSTEM	30/03/2021		System Journal	Revaluation - 29/03/2021 @ \$3.207600 (Exit) - 8,085.760000 Units on hand (PLA0004AU)		(3,040.24)	(17,553.50)
31/03/2021	SYSTEM	30/03/2021		System Journal	Revaluation - 30/03/2021 @ \$4.880000 (System Price) - 3,000.000000 Units on hand (EML.AX)		(4,620.00)	(22,173.50)
31/03/2021	SYSTEM	30/03/2021		System Journal	Revaluation - 30/03/2021 @ \$7.820000 (System Price) - 700.000000 Units on hand (YMAX.AX)		(462.00)	(22,635.50)
31/03/2021	SYSTEM	30/03/2021		System Journal	Revaluation - 29/03/2021 @ \$25.645400 (System Price) - 310.000000 Units on hand (NKTR.NDQ)		2,511.25	(20,124.25)
31/03/2021	SYSTEM	30/03/2021		System Journal	Revaluation - 30/03/2021 @ \$0.215000 (System Price) - 4,000.000000 Units on hand (KLL.AX)		(280.00)	(20,404.25)
31/03/2021	SYSTEM	30/03/2021		System Journal	Revaluation - 30/03/2021 @ \$0.955000 (System Price) - 4,500.000000 Units on hand (SLC.AX)		157.50	(20,246.75)
31/03/2021	SYSTEM	30/03/2021		System Journal	Revaluation - 29/03/2021 @ \$1.412800 (Exit) - 12,895.960000 Units on hand (APN0008AU)		(1,749.98)	(21,996.73)
31/03/2021	SYSTEM	30/03/2021		System Journal	Revaluation - 29/03/2021 @ \$1.649000		(4,934.53)	(26,931.26)

Transaction Date	Transaction Source	Processed Date	Last Modified By	Transaction Type	Description	Units	Amount \$	Balance \$
					(Exit) - 20,785.699400 Units on hand (HOW0035AU)			
31/03/2021	SYSTEM	30/03/2021		System Journal	Revaluation - 30/03/2021 @ \$3.060000 (System Price) - 1,400.000000 Units on hand (PFP.AX)		(70.00)	(27,001.26)
31/03/2021	SYSTEM	30/03/2021		System Journal	Revaluation - 29/03/2021 @ \$413.982400 (System Price) - 148.000000 Units on hand (QQQ.NDQ)		(7,874.67)	(34,875.93)
31/03/2021	SYSTEM	30/03/2021		System Journal	Revaluation - 29/03/2021 @ \$5.153800 (Exit) - 9,584.566500 Units on hand (BNT0101AU)		(3,546.29)	(38,422.22)
31/03/2021	SYSTEM	30/03/2021		System Journal	Revaluation - 29/03/2021 @ \$0.984000 (Exit) - 10,607.055100 Units on hand (ETL0015AU)		417.92	(38,004.30)
31/03/2021	SYSTEM	30/03/2021		System Journal	Revaluation - 29/03/2021 @ \$0.992900 (Exit) - 20,126.798800 Units on hand (ETL0018AU)		541.41	(37,462.89)
31/03/2021	SYSTEM	30/03/2021		System Journal	Revaluation - 27/11/2020 @ \$1.240000 (System Price) - 4,000.000000 Units on hand (FXL.AX)		(460.00)	(37,922.89)
31/03/2021	SYSTEM	30/03/2021		System Journal	Revaluation - 26/03/2021 @ \$1.086000 (Exit) - 9,665.620000 Units on hand (CSA0038AU)		(769.38)	(38,692.27)
31/03/2021	SYSTEM	30/03/2021		System Journal	Revaluation - 30/03/2021 @ \$62.650000 (System Price) - 632.000000 Units on hand (STW.AX)		(5,037.04)	(43,729.31)
31/03/2021	SYSTEM	30/03/2021		System Journal	Revaluation - 29/03/2021 @ \$2.426100 (Exit) - 18,457.130000 Units on hand (MAQ0404AU)		(773.35)	(44,502.66)
31/03/2021	SYSTEM	30/03/2021		System Journal	Revaluation - 29/03/2021 @ \$72.323400 (System Price) - 152.000000 Units on hand (CMCSA.NDQ)		(2,359.97)	(46,862.63)
31/03/2021	SYSTEM	30/03/2021		System Journal	Revaluation - 30/03/2021 @ \$1.775000 (System Price) - 5,000.000000 Units on hand (DUB.AX)		(3,225.00)	(50,087.63)
31/03/2021	SYSTEM	30/03/2021		System Journal	Revaluation - 29/03/2021 @ \$1.274100 (Exit) - 32,688.480000 Units on hand (MAQ0464AU)		(5,269.38)	(55,357.01)
31/03/2021	SYSTEM	30/03/2021		System Journal	Revaluation - 29/03/2021 @ \$1.722900 (Exit) - 15,180.957000 Units on hand (WHT0015AU)		(2,697.66)	(58,054.67)
31/03/2021	SYSTEM	30/03/2021		System Journal	Revaluation - 29/03/2021 @ \$36.777000 (Exit) - 858.060000 Units on hand		(3,548.93)	(61,603.60)

Transaction Date	Transaction Source	Processed Date	Last Modified By	Transaction Type	Description	Units	Amount \$	Balance \$
					(FID0008AU)			
06/04/2021	CSV Bank Importer	25/03/2022	kim@pamilyaaccounta nts.com.au	Bank Statement	Sold 2500 RZI @ 1.700 (RZI.AX)		(885.00)	(62,488.60)
19/04/2021	CSV Bank Importer	25/03/2022	kim@pamilyaaccounta nts.com.au	Bank Statement	Sold 2000 RZI @ 1.8500 (RZI.AX)		(1,624.50)	(64,113.10)
21/04/2021	CSV Bank Importer	19/05/2022	michelle@pamilyaacco untants.com.au	Bank Statement	JNL999207 Derivative Journal (JENBSF_OPENPOSITIONS)		1,789.83	(62,323.27)
22/04/2021	CSV Bank Importer	19/05/2022	michelle@pamilyaacco untants.com.au	Bank Statement	JNL1000282 Derivative Journal (JENBSF_OPENPOSITIONS)		(179.52)	(62,502.79)
30/04/2021	SYSTEM	29/04/2021		System Journal	Revaluation - 28/04/2021 @ \$2.525800 (Exit) - 10,331.850000 Units on hand (RFA0819AU)		(1,264.62)	(63,767.41)
30/04/2021	SYSTEM	29/04/2021		System Journal	Revaluation - 28/04/2021 @ \$2.184000 (Exit) - 9,413.580000 Units on hand (PLA0002AU)		28.24	(63,739.17)
30/04/2021	SYSTEM	29/04/2021		System Journal	Revaluation - 28/04/2021 @ \$3.212100 (Exit) - 8,085.760000 Units on hand (PLA0004AU)		(36.39)	(63,775.56)
30/04/2021	SYSTEM	29/04/2021		System Journal	Revaluation - 29/04/2021 @ \$5.750000 (System Price) - 3,000.000000 Units on hand (EML.AX)		(2,610.00)	(66,385.56)
30/04/2021	SYSTEM	29/04/2021		System Journal	Revaluation - 29/04/2021 @ \$7.970000 (System Price) - 700.000000 Units on hand (YMAX.AX)		(105.00)	(66,490.56)
30/04/2021	SYSTEM	29/04/2021		System Journal	Revaluation - 28/04/2021 @ \$26.145900 (System Price) - 310.000000 Units on hand (NKTR.NDQ)		(155.16)	(66,645.72)
30/04/2021	SYSTEM	29/04/2021		System Journal	Revaluation - 29/04/2021 @ \$0.200000 (System Price) - 4,000.000000 Units on hand (KLL.AX)		60.00	(66,585.72)
30/04/2021	SYSTEM	29/04/2021		System Journal	Revaluation - 29/04/2021 @ \$1.040000 (System Price) - 4,500.000000 Units on hand (SLC.AX)		(382.50)	(66,968.22)
30/04/2021	SYSTEM	29/04/2021		System Journal	Revaluation - 27/04/2021 @ \$1.450200 (Exit) - 12,895.960000 Units on hand (APN0008AU)		(482.31)	(67,450.53)
30/04/2021	SYSTEM	29/04/2021		System Journal	Revaluation - 28/04/2021 @ \$1.702200 (Exit) - 20,785.699400 Units on hand (HOW0035AU)		(1,105.80)	(68,556.33)
30/04/2021	SYSTEM	29/04/2021		System Journal	Revaluation - 29/04/2021 @ \$3.170000 (System Price) - 1,400.000000 Units on hand (PFP.AX)		(154.00)	(68,710.33)

Transaction Date	Transaction Source	Processed Date	Last Modified By	Transaction Type	Description	Units	Amount \$	Balance \$
30/04/2021	SYSTEM	29/04/2021		System Journal	Revaluation - 28/04/2021 @ \$437.701700 (System Price) - 148.000000 Units on hand (QQQ.NDQ)		(3,510.45)	(72,220.78)
30/04/2021	SYSTEM	29/04/2021		System Journal	Revaluation - 28/04/2021 @ \$5.605900 (Exit) - 9,584.566500 Units on hand (BNT0101AU)		(4,333.18)	(76,553.96)
30/04/2021	SYSTEM	29/04/2021		System Journal	Revaluation - 28/04/2021 @ \$0.986600 (Exit) - 10,607.055100 Units on hand (ETL0015AU)		(27.58)	(76,581.54)
30/04/2021	SYSTEM	29/04/2021		System Journal	Revaluation - 28/04/2021 @ \$0.994300 (Exit) - 20,126.798800 Units on hand (ETL0018AU)		(28.18)	(76,609.72)
30/04/2021	SYSTEM	29/04/2021		System Journal	Revaluation - 27/04/2021 @ \$1.077500 (Exit) - 9,665.620000 Units on hand (CSA0038AU)		82.15	(76,527.57)
30/04/2021	SYSTEM	29/04/2021		System Journal	Revaluation - 29/04/2021 @ \$65.840000 (System Price) - 632.000000 Units on hand (STW.AX)		(2,016.08)	(78,543.65)
30/04/2021	SYSTEM	29/04/2021		System Journal	Revaluation - 28/04/2021 @ \$2.452500 (Exit) - 18,457.130000 Units on hand (MAQ0404AU)		(487.27)	(79,030.92)
30/04/2021	SYSTEM	29/04/2021		System Journal	Revaluation - 28/04/2021 @ \$69.851500 (System Price) - 152.000000 Units on hand (CMCSA.NDQ)		375.73	(78,655.19)
30/04/2021	SYSTEM	29/04/2021		System Journal	Revaluation - 29/04/2021 @ \$2.150000 (System Price) - 5,000.000000 Units on hand (DUB.AX)		(1,875.00)	(80,530.19)
30/04/2021	SYSTEM	29/04/2021		System Journal	Revaluation - 28/04/2021 @ \$1.310800 (Exit) - 32,688.480000 Units on hand (MAQ0464AU)		(1,199.67)	(81,729.86)
30/04/2021	SYSTEM	29/04/2021		System Journal	Revaluation - 28/04/2021 @ \$1.790000 (Exit) - 15,180.957000 Units on hand (WHT0015AU)		(1,018.64)	(82,748.50)
30/04/2021	SYSTEM	29/04/2021		System Journal	Revaluation - 28/04/2021 @ \$38.646500 (Exit) - 858.060000 Units on hand (FID0008AU)		(1,604.15)	(84,352.65)
03/05/2021	CSV Bank Importer	19/05/2022	michelle@pamilyaaco untants.com.au	o Bank Statement	JNL1008314 Derivative Journal (JENBSF_OPENPOSITIONS)		133.86	(84,218.79)
04/05/2021	CSV Bank Importer	19/05/2022	michelle@pamilyaaco untants.com.au	o Bank Statement	JNL1009329 Derivative Journal (JENBSF_OPENPOSITIONS)		(297.30)	(84,516.09)
05/05/2021	CSV Bank Importer	25/03/2022	kim@pamilyaaccount nts.com.au	a Bank Statement	Sold 2371 AFL @ 0.6500 (AFL.AX)		(486.25)	(85,002.34)

Transaction Date	Transaction Source	Processed Date	Last Modified By	Transaction Type	Description	Units	Amount \$	Balance \$
05/05/2021	CSV Bank Importer	20/05/2022	michelle@pamilyaacco untants.com.au	Bank Statement	JNL1010664 Derivative Journal (JENBSF_OPENPOSITIONS)		(441.42)	(85,443.76)
06/05/2021	CSV Bank Importer	25/03/2022	kim@pamilyaaccounta nts.com.au	Bank Statement	Sold 1629 AFL @ 0.6500 (AFL.AX)		(356.75)	(85,800.51)
06/05/2021	CSV Bank Importer	20/05/2022	michelle@pamilyaacco untants.com.au	Bank Statement	JNL1012527 Derivative Journal (JENBSF_OPENPOSITIONS)		(175.82)	(85,976.33)
07/05/2021	michelle@pamilyaacco untants.com.au	20/05/2022	michelle@pamilyaacco untants.com.au	Bank Statement	interactive JNL1013787 Derivate Journal (JENBSF_OPENPOSITIONS)		(165.30)	(86,141.63)
10/05/2021	CSV Bank Importer	19/05/2022	michelle@pamilyaacco untants.com.au	Bank Statement	JNL1015040 Derivative Journal (JENBSF_OPENPOSITIONS)		(152.04)	(86,293.67)
11/05/2021	CSV Bank Importer	19/05/2022	michelle@pamilyaacco untants.com.au	Bank Statement	JNL1016901 Derivative Journal (JENBSF_OPENPOSITIONS)		12.54	(86,281.13)
12/05/2021	CSV Bank Importer	19/05/2022	michelle@pamilyaacco untants.com.au	Bank Statement	JNL1018436 Derivative Journal (JENBSF_OPENPOSITIONS)		(41.58)	(86,322.71)
13/05/2021	CSV Bank Importer	19/05/2022	michelle@pamilyaacco untants.com.au	Bank Statement	JNL1019776 Derivative Journal (JENBSF_OPENPOSITIONS)		16.80	(86,305.91)
14/05/2021	CSV Bank Importer	19/05/2022	michelle@pamilyaacco untants.com.au	Bank Statement	JNL1020973 Derivative Journal (JENBSF_OPENPOSITIONS)		(74.91)	(86,380.82)
19/05/2021	CSV Bank Importer	19/05/2022	michelle@pamilyaacco untants.com.au	Bank Statement	JNL1023801 Derivative Journal (JENBSF_OPENPOSITIONS)		69.07	(86,311.75)
21/05/2021	CSV Bank Importer	19/05/2022	michelle@pamilyaacco untants.com.au	Bank Statement	JNL1027143 Derivative Journal (JENBSF_OPENPOSITIONS)		(682.78)	(86,994.53)
31/05/2021	SYSTEM	30/05/2021		System Journal	Revaluation - 27/05/2021 @ \$2.480700 (Exit) - 10,331.850000 Units on hand (RFA0819AU)		465.97	(86,528.56)
31/05/2021	SYSTEM	30/05/2021		System Journal	Revaluation - 27/05/2021 @ \$2.234800 (Exit) - 9,413.580000 Units on hand (PLA0002AU)		(478.21)	(87,006.77)
31/05/2021	SYSTEM	30/05/2021		System Journal	Revaluation - 27/05/2021 @ \$3.236700 (Exit) - 8,085.760000 Units on hand (PLA0004AU)		(198.91)	(87,205.68)
31/05/2021	SYSTEM	30/05/2021		System Journal	Revaluation - 28/05/2021 @ \$3.420000 (System Price) - 3,000.000000 Units on hand (EML.AX)		6,990.00	(80,215.68)
31/05/2021	SYSTEM	30/05/2021		System Journal	Revaluation - 28/05/2021 @ \$8.230000 (System Price) - 700.000000 Units on hand (YMAX.AX)		(182.00)	(80,397.68)
31/05/2021	SYSTEM	30/05/2021		System Journal	Revaluation - 28/05/2021 @ \$23.385500 (System Price) - 310.000000 Units on hand (NKTR.NDQ)		855.72	(79,541.96)
31/05/2021	SYSTEM	30/05/2021		System Journal	Revaluation - 28/05/2021 @ \$0.210000 (System Price) - 4,000.000000 Units on		(40.00)	(79,581.96)

Transaction Date	Transaction Source	Processed Date	Last Modified By	Transaction Type	Description	Units	Amount \$	Balance \$
					hand (KLL.AX)			
31/05/2021	SYSTEM	30/05/2021		System Journal	Revaluation - 28/05/2021 @ \$1.000000 (System Price) - 4,500.000000 Units on hand (SLC.AX)		180.00	(79,401.96)
31/05/2021	SYSTEM	30/05/2021		System Journal	Revaluation - 27/05/2021 @ \$1.462800 (Exit) - 12,895.960000 Units on hand (APN0008AU)		(162.49)	(79,564.45)
31/05/2021	SYSTEM	30/05/2021		System Journal	Revaluation - 27/05/2021 @ \$1.723500 (Exit) - 20,785.699400 Units on hand (HOW0035AU)		(442.73)	(80,007.18)
31/05/2021	SYSTEM	30/05/2021		System Journal	Revaluation - 28/05/2021 @ \$3.410000 (System Price) - 1,400.000000 Units on hand (PFP.AX)		(336.00)	(80,343.18)
31/05/2021	SYSTEM	30/05/2021		System Journal	Revaluation - 28/05/2021 @ \$432.160000 (System Price) - 148.000000 Units on hand (QQQ.NDQ)		820.17	(79,523.01)
31/05/2021	SYSTEM	30/05/2021		System Journal	Revaluation - 27/05/2021 @ \$5.412400 (Exit) - 9,584.566500 Units on hand (BNT0101AU)		1,854.61	(77,668.40)
31/05/2021	SYSTEM	30/05/2021		System Journal	Revaluation - 27/05/2021 @ \$0.993000 (Exit) - 10,607.055100 Units on hand (ETL0015AU)		(67.89)	(77,736.29)
31/05/2021	SYSTEM	30/05/2021		System Journal	Revaluation - 27/05/2021 @ \$0.995700 (Exit) - 20,126.798800 Units on hand (ETL0018AU)		(28.17)	(77,764.46)
31/05/2021	SYSTEM	30/05/2021		System Journal	Revaluation - 26/05/2021 @ \$1.068600 (Exit) - 9,665.620000 Units on hand (CSA0038AU)		86.03	(77,678.43)
31/05/2021	SYSTEM	30/05/2021		System Journal	Revaluation - 28/05/2021 @ \$67.000000 (System Price) - 632.000000 Units on hand (STW.AX)		(733.12)	(78,411.55)
31/05/2021	SYSTEM	30/05/2021		System Journal	Revaluation - 27/05/2021 @ \$2.491800 (Exit) - 18,457.130000 Units on hand (MAQ0404AU)		(725.37)	(79,136.92)
31/05/2021	SYSTEM	30/05/2021		System Journal	Revaluation - 28/05/2021 @ \$74.207300 (System Price) - 152.000000 Units on hand (CMCSA.NDQ)		(662.08)	(79,799.00)
31/05/2021	SYSTEM	30/05/2021		System Journal	Revaluation - 28/05/2021 @ \$2.890000 (System Price) - 5,000.000000 Units on hand (DUB.AX)		(3,700.00)	(83,499.00)
31/05/2021	SYSTEM	30/05/2021		System Journal	Revaluation - 27/05/2021 @ \$1.321800 (Exit) - 32,688.480000 Units on hand		(359.57)	(83,858.57)

Balance	Amount \$	Units	Description	Transaction Type	Last Modified By	Processed Date	Transaction Source	Transaction Date
			(MAQ0464AU)					
(84,236.58	(378.01)		Revaluation - 27/05/2021 @ \$1.814900 (Exit) - 15,180.957000 Units on hand (WHT0015AU)	System Journal		30/05/2021	SYSTEM	31/05/2021
(84,583.32	(346.74)		Revaluation - 27/05/2021 @ \$39.050600 (Exit) - 858.060000 Units on hand (FID0008AU)	System Journal		30/05/2021	SYSTEM	31/05/2021
(84,502.32	81.00		Sold 1400 PFP @ 3.5600 (PFP.AX)	Bank Statement	kim@pamilyaaccounta nts.com.au	25/03/2022	CSV Bank Importer	31/05/2021
(84,710.82	(208.50)		Unrealised Gain writeback as at 31/05/2021 (PFP.AX)	System Journal		25/03/2022	SYSTEM	31/05/2021
(87,640.18	(2,929.36)		JNL1039832 Derivative Journal (JENBSF_OPENPOSITIONS)	Bank Statement	michelle@pamilyaacco untants.com.au	20/05/2022	CSV Bank Importer	03/06/2021
(99,359.08	(11,718.90)		shares IJH (USD -33,966.76 / 0.7545) (IJH.ARCX)	Bank Statement	michelle@pamilyaacco untants.com.au	21/03/2022	michelle@pamilyaacco untants.com.au	23/06/2021
(98,612.20	746.88		Unrealised Gain writeback as at 23/06/2021 (IJH.ARCX)	System Journal		21/03/2022	SYSTEM	23/06/2021
(94,788.94	3,823.26		shares NKTR (USD -5,122.55 / 0.7545) (NKTR.NDQ)	Bank Statement	michelle@pamilyaacco untants.com.au	21/03/2022	michelle@pamilyaacco untants.com.au	23/06/2021
(98,152.02	(3,363.08)		Unrealised Gain writeback as at 23/06/2021 (NKTR.NDQ)	System Journal		21/03/2022	SYSTEM	23/06/2021
(98,614.02	(462.00)		Sold 250 SSO @ 18.2900 (Auto reprocessed due to distribution entered / deleted on 30/06/2021) (SSO.AX)	Bank Statement	kim@pamilyaaccounta nts.com.au	25/03/2022	CSV Bank Importer	24/06/2021
(97,403.52	1,210.50		Sold 3000 BTH @ 1.1300 (BTH.AX)	Bank Statement	kim@pamilyaaccounta nts.com.au	25/03/2022	CSV Bank Importer	25/06/2021
(98,152.52	(749.00)		Sold 7500 AFL @ 0.58 (AFL.AX)	Bank Statement	kim@pamilyaaccounta nts.com.au	25/03/2022	kim@pamilyaaccounta nts.com.au	29/06/2021
(96,685.40	1,467.12		Revaluation - 30/06/2021 @ \$2.338700 (Custom) - 10,331.850000 Units on hand (RFA0819AU)	System Journal		20/05/2022	Michelle Gargar	30/06/2021
(95,937.02	748.38		Revaluation - 30/06/2021 @ \$2.155300 (Custom) - 9,413.580000 Units on hand (PLA0002AU)	System Journal		20/05/2022	Michelle Gargar	30/06/2021
(91,777.70	4,159.32		Revaluation - 30/06/2021 @ \$2.722300 (Custom) - 8,085.760000 Units on hand (PLA0004AU)	System Journal		20/05/2022	Michelle Gargar	30/06/2021
(91,537.70	240.00		Revaluation - 30/06/2021 @ \$0.000000 -	System Journal		20/05/2022	Michelle Gargar	30/06/2021
(91,613.47	(75.77)		0.000000 Units on hand (EML.AX) Revaluation - 30/06/2021 @ \$8.250000 (System Price) - 762.000000 Units on hand (YMAX.AX)	System Journal		20/05/2022	Michelle Gargar	30/06/2021

Transaction Date	Transaction Source	Processed Date	Last Modified By	Transaction Type	Description	Units	Amount \$	Balance \$
30/06/2021	Michelle Gargar	20/05/2022		System Journal	Revaluation - 30/06/2021 @ \$0.245000 (System Price) - 4,000.000000 Units on hand (KLL.AX)		(140.00)	(91,753.47)
30/06/2021	Michelle Gargar	20/05/2022		System Journal	Revaluation - 30/06/2021 @ \$0.000000 - 0.000000 Units on hand (SLC.AX)		45.00	(91,708.47)
30/06/2021	Michelle Gargar	20/05/2022		System Journal	Revaluation - 30/06/2021 @ \$0.990000 (System Price) - 6,500.000000 Units on hand (HUM.AX)		2,415.00	(89,293.47)
30/06/2021	Michelle Gargar	20/05/2022		System Journal	Revaluation - 30/06/2019 @ \$22,276.840000 (Exit) - 0.500000 Units on hand (JENBSF_OPENPOSITIONS)		(10,981.32)	(100,274.79)
30/06/2021	Michelle Gargar	20/05/2022		System Journal	Revaluation - 30/06/2021 @ \$1.100000 (System Price) - 4,000.000000 Units on hand (MCP.AX)		4,555.00	(95,719.79)
30/06/2021	Michelle Gargar	20/05/2022		System Journal	Revaluation - 30/06/2021 @ \$1.535200 (Custom) - 12,895.960000 Units on hand (APN0008AU)		(933.67)	(96,653.46)
30/06/2021	Michelle Gargar	20/05/2022		System Journal	Revaluation - 30/06/2021 @ \$1.653500 (Custom) - 20,785.699400 Units on hand (HOW0035AU)		1,455.00	(95,198.46)
30/06/2021	Michelle Gargar	20/05/2022		System Journal	Revaluation - 30/06/2021 @ \$2.240000 (System Price) - 3,000.000000 Units on hand (MME.AX)		(2,200.43)	(97,398.89)
30/06/2021	Michelle Gargar	20/05/2022		System Journal	Revaluation - 30/06/2021 @ \$471.441900 (System Price) - 148.000000 Units on hand (QQQ.NDQ)		(5,813.72)	(103,212.61)
30/06/2021	Michelle Gargar	20/05/2022		System Journal	Revaluation - 30/06/2021 @ \$1.135000 (System Price) - 6,000.000000 Units on hand (BTH.AX)		(64.50)	(103,277.11)
30/06/2021	Michelle Gargar	20/05/2022		System Journal	Revaluation - 30/06/2021 @ \$5.428700 (Custom) - 9,584.566500 Units on hand (BNT0101AU)		(156.23)	(103,433.34)
30/06/2021	Michelle Gargar	20/05/2022		System Journal	Revaluation - 30/06/2021 @ \$6.000000 (System Price) - 1,250.000000 Units on hand (A2M.AX)		545.00	(102,888.34)
30/06/2021	Michelle Gargar	20/05/2022		System Journal	Revaluation - 30/06/2021 @ \$7.630000 (System Price) - 1,000.000000 Units on hand (IGO.AX)		112.50	(102,775.84)
30/06/2021	Michelle Gargar	20/05/2022		System Journal	Revaluation - 30/06/2021 @ \$0.994400 (Custom) - 10,607.055100 Units on hand (ETL0015AU)		(14.85)	(102,790.69)
30/06/2021	Michelle Gargar	20/05/2022		System Journal	Revaluation - 30/06/2021 @ \$0.998400		(54.35)	(102,845.04)

Transaction Date	Transaction Source	Processed Date	Last Modified By	Transaction Type	Description	Units	Amount \$	Balance \$
					(Custom) - 20,126.798800 Units on hand (ETL0018AU)			
30/06/2021	Michelle Gargar	20/05/2022		System Journal	Revaluation - 30/06/2021 @ \$0.000000 - 0.000000 Units on hand (FXL.AX)		(682.50)	(103,527.54)
30/06/2021	Michelle Gargar	20/05/2022		System Journal	Revaluation - 30/06/2021 @ \$36.690000 (System Price) - 400.000000 Units on hand (ALU.AX)		(2,653.50)	(106,181.04)
30/06/2021	Michelle Gargar	20/05/2022		System Journal	Revaluation - 30/06/2021 @ \$1.049800 (Custom) - 9,665.620000 Units on hand (CSA0038AU)		181.71	(105,999.33)
30/06/2021	Michelle Gargar	20/05/2022		System Journal	Revaluation - 30/06/2021 @ \$67.790000 (System Price) - 632.000000 Units on hand (STW.AX)		(499.28)	(106,498.61)
30/06/2021	Michelle Gargar	20/05/2022		System Journal	Revaluation - 30/06/2021 @ \$2.438600 (Custom) - 18,457.130000 Units on hand (MAQ0404AU)		981.92	(105,516.69)
30/06/2021	Michelle Gargar	20/05/2022		System Journal	Revaluation - 30/06/2021 @ \$898.660000 (Exit) - 3.000000 Units on hand (JENBSF_SHORTOPENPOSI)		203.05	(105,313.64)
30/06/2021	Michelle Gargar	20/05/2022		System Journal	Revaluation - 30/06/2021 @ \$1.530000 (System Price) - 5,500.000000 Units on hand (RZI.AX)		(1,743.00)	(107,056.64)
30/06/2021	Michelle Gargar	20/05/2022		System Journal	Revaluation - 30/06/2021 @ \$75.844600 (System Price) - 152.000000 Units on hand (CMCSA.NDQ)		(248.87)	(107,305.51)
30/06/2021	Michelle Gargar	20/05/2022		System Journal	Revaluation - 30/06/2021 @ \$0.000000 - 0.000000 Units on hand (WPL.AX)		0.01	(107,305.50)
30/06/2021	Michelle Gargar	20/05/2022		System Journal	Revaluation - 30/06/2021 @ \$0.000000 - 0.000000 Units on hand (DUB.AX)		8,800.00	(98,505.50)
30/06/2021	Michelle Gargar	20/05/2022		System Journal	Revaluation - 30/06/2021 @ \$1.164800 (Custom) - 32,688.480000 Units on hand (MAQ0464AU)		5,132.09	(93,373.41)
30/06/2021	Michelle Gargar	20/05/2022		System Journal	Revaluation - 30/06/2021 @ \$1.856800 (Custom) - 15,180.957000 Units on hand (WHT0015AU)		(636.08)	(94,009.49)
30/06/2021	Michelle Gargar	20/05/2022		System Journal	Revaluation - 30/06/2021 @ \$39.031500 (Custom) - 858.060000 Units on hand (FID0008AU)		16.39	(93,993.10)
30/06/2021	Michelle Gargar	20/05/2022		System Journal	Revaluation - 30/06/2021 @ \$0.000000 - 0.000000 Units on hand		10,981.30	(83,011.80)
30/06/2021	Michelle Gargar	20/05/2022		System Journal	(JENBSF_OPENPOSITIONS) Revaluation - 30/06/2021 @ \$67.790000		(104.73)	(83,116.53)

Transaction Date	Transaction Source	Processed Date	Last Modified By	Transaction Type	Description	Units	Amount \$	Balance \$
					(System Price) - 645.000000 Units on hand (STW.AX)			
torest Dessiv	d (25000)						(83,116.53)	(83,116.53)
ANZ E Trade	Account (ANZETradeAcc	count)						
31/07/2020	CSV Bank Importer	24/03/2022	kim@pamilyaaccounta	Bank Statement	CREDIT INTEREST PAID		(0.30)	(0.30)
	Cov Bank Importer		nts.com.au				· · · · ·	(0.30)
31/08/2020	CSV Bank Importer	24/03/2022	kim@pamilyaaccounta nts.com.au	Bank Statement	CREDIT INTEREST PAID		(0.30)	(0.60)
30/09/2020	CSV Bank Importer	24/03/2022	kim@pamilyaaccounta nts.com.au	Bank Statement	CREDIT INTEREST PAID		(0.18)	(0.78)
30/10/2020	CSV Bank Importer	24/03/2022	kim@pamilyaaccounta nts.com.au	Bank Statement	CREDIT INTEREST PAID		(0.23)	(1.01)
30/11/2020	CSV Bank Importer	24/03/2022	kim@pamilyaaccounta nts.com.au	Bank Statement	CREDIT INTEREST PAID		(0.24)	(1.25)
31/12/2020	CSV Bank Importer	24/03/2022	kim@pamilyaaccounta nts.com.au	Bank Statement	CREDIT INTEREST PAID		(0.18)	(1.43)
29/01/2021	CSV Bank Importer	24/03/2022	kim@pamilyaaccounta nts.com.au	Bank Statement	CREDIT INTEREST PAID		(0.15)	(1.58)
26/02/2021	CSV Bank Importer	24/03/2022	kim@pamilyaaccounta nts.com.au	Bank Statement	CREDIT INTEREST PAID		(0.10)	(1.68)
31/03/2021	CSV Bank Importer	24/03/2022	kim@pamilyaaccounta nts.com.au	Bank Statement	CREDIT INTEREST PAID		(0.14)	(1.82)
30/04/2021	CSV Bank Importer	24/03/2022	kim@pamilyaaccounta nts.com.au	Bank Statement	CREDIT INTEREST PAID		(0.19)	(2.01)
31/05/2021	CSV Bank Importer	24/03/2022	kim@pamilyaaccounta nts.com.au	Bank Statement	CREDIT INTEREST PAID		(0.10)	(2.11)
30/06/2021	CSV Bank Importer	24/03/2022	kim@pamilyaaccounta nts.com.au	Bank Statement	CREDIT INTEREST PAID		(0.09)	(2.20)
			no.comaa				(2.20)	(2.20)
Cash at Bank	- Macquarie No. 1 (MBL	<u>962162590)</u>						
31/07/2020	Bank Data Service	18/03/2022	michelle@pamilyaacco untants.com.au	Bank Statement	MACQUARIE CMA INTEREST PAID INTR 73		(0.63)	(0.63)
31/08/2020	Bank Data Service	18/03/2022	michelle@pamilyaacco untants.com.au	Bank Statement	MACQUARIE CMA INTEREST PAID INTR 73		(0.93)	(1.56)
30/09/2020	Bank Data Service	18/03/2022	michelle@pamilyaacco untants.com.au	Bank Statement	MACQUARIE CMA INTEREST PAID INTR 73		(0.90)	(2.46)
31/12/2020	Bank Data Service	18/03/2022	michelle@pamilyaac	Bank Statement	MACQUARIE CMA INTEREST PAID INTR 73		(4.92)	(7.38)

For The Period 01 July 2020 - 30 June 2021

Transaction Date	Transaction Source	Processed Date	Last Modified By	Transaction Type	Description	Units	Amount \$	Balance \$
			countants.com.au					
29/01/2021	Bank Data Service	18/03/2022	michelle@pamilyaacco untants.com.au	Bank Statement	MACQUARIE CMA INTEREST PAID INTR 73		(2.45)	(9.83)
26/02/2021	Bank Data Service	18/03/2022	michelle@pamilyaacco untants.com.au	Bank Statement	MACQUARIE CMA INTEREST PAID INTR 73		(1.96)	(11.79)
31/03/2021	Bank Data Service	18/03/2022	michelle@pamilyaacco untants.com.au	Bank Statement	MACQUARIE CMA INTEREST PAID INTR 73		(2.07)	(13.86)
30/04/2021	Bank Data Service	18/03/2022	michelle@pamilyaacco untants.com.au	Bank Statement	MACQUARIE CMA INTEREST PAID INTR 73		(1.73)	(15.59)
31/05/2021	Bank Data Service	18/03/2022	michelle@pamilyaacco untants.com.au	Bank Statement	MACQUARIE CMA INTEREST PAID INTR 73		(1.00)	(16.59)
30/06/2021	Bank Data Service	18/03/2022	michelle@pamilyaacco untants.com.au	Bank Statement	MACQUARIE CMA INTEREST PAID INTR 73		(1.01)	(17.60)
							(17.60)	(17.60)
Cash at Bank	- Macquarie No. 2 (MBL	<u>962181210)</u>						
31/07/2020	Bank Data Service	18/03/2022	michelle@pamilyaacco untants.com.au	Bank Statement	MACQUARIE CMA INTEREST PAID INTR 73		(0.05)	(0.05)
31/08/2020	Bank Data Service	18/03/2022	michelle@pamilyaacco untants.com.au	Bank Statement	MACQUARIE CMA INTEREST PAID INTR 73		(0.04)	(0.09)
30/09/2020	Bank Data Service	18/03/2022	michelle@pamilyaacco untants.com.au	Bank Statement	MACQUARIE CMA INTEREST PAID INTR 73		(0.04)	(0.13)
31/12/2020	Bank Data Service	18/03/2022	michelle@pamilyaacco untants.com.au	Bank Statement	MACQUARIE CMA INTEREST PAID INTR 73		(0.31)	(0.44)
29/01/2021	Bank Data Service	18/03/2022	michelle@pamilyaacco untants.com.au	Bank Statement	MACQUARIE CMA INTEREST PAID INTR 73		(0.08)	(0.52)
26/02/2021	Bank Data Service	18/03/2022	michelle@pamilyaacco untants.com.au	Bank Statement	MACQUARIE CMA INTEREST PAID INTR 73		(0.04)	(0.56)
31/03/2021	Bank Data Service	18/03/2022	michelle@pamilyaacco untants.com.au	Bank Statement	MACQUARIE CMA INTEREST PAID INTR 73		(0.04)	(0.60)
30/04/2021	Bank Data Service	18/03/2022	michelle@pamilyaacco untants.com.au	Bank Statement	MACQUARIE CMA INTEREST PAID INTR 73		(0.04)	(0.64)
31/05/2021	Bank Data Service	18/03/2022	michelle@pamilyaacco untants.com.au	Bank Statement	MACQUARIE CMA INTEREST PAID INTR 73		(0.05)	(0.69)
30/06/2021	Bank Data Service	18/03/2022	michelle@pamilyaacco untants.com.au	Bank Statement	MACQUARIE CMA INTEREST PAID INTR 73		(0.04)	(0.73)
							(0.73)	(0.73)

Accountancy Fees (30100)

Accountancy Fees (30100)

Transaction Date	Transaction Source	Processed Date	Last Modified By	Transaction Type	Description	Units	Amount \$	Balance \$
05/05/2021 Bank Data Servi	Bank Data Service	22/04/2022	michelle@pamilyaacco untants.com.au	Bank Statement	SP TAX & ACC INV# 2857 DT		2,310.00	2,310.00
			untants.com.au				2,310.00	2,310.00
dministration	<u>Costs (30200)</u>							
Administration	n Costs (30200)							
05/05/2021	Bank Data Service	22/04/2022	michelle@pamilyaacco untants.com.au	Bank Statement	SP TAX & ACC INV# 2857 DT		275.00	275.00
							275.00	275.00
-	ry Levy (30400)							
	ory Levy (30400)	00/00/0000		Deals Oferfament			050.00	050.00
07/05/2021	Bank Data Service	20/03/2022	michelle@pamilyaacco untants.com.au	Bank Statement	ATO ATO006000014592057 50		259.00	259.00
							259.00	259.00
	<u>neration (30700)</u>							
	uneration (30700)							
05/05/2021	Bank Data Service	22/04/2022	michelle@pamilyaacco untants.com.au	Bank Statement	SP TAX & ACC INV# 2857 DT		495.00	495.00
							495.00	495.00
SIC Fees (308	<u>00)</u>							
ASIC Fees (3	<u>0800)</u>							
04/01/2021	Bank Data Service	18/03/2022	michelle@pamilyaacco untants.com.au	Bank Statement	BPAY TO ASIC BP		55.00	55.00
	<i></i>						55.00	55.00
nvestment Exp								
	(penses (00010)							
15/07/2020	Bank Data Service	18/03/2022	michelle@pamilyaacco untants.com.au	Bank Statement	JUNE 2020 IMS FEE DT		1,248.62	1,248.62
15/10/2020	Bank Data Service	18/03/2022	michelle@pamilyaacco untants.com.au	Bank Statement	30 SEPTEMBER 2020 IMS FEE DT		1,316.62	2,565.24
15/01/2021	Bank Data Service	18/03/2022	michelle@pamilyaacco untants.com.au	Bank Statement	DECEMBER 2020 IMS FEE DT		1,423.97	3,989.21
02/03/2021	Bank Data Service	25/03/2022	kim@pamilyaaccou	Bank Statement	TRANSACT FUNDS TFR TO SHARE WEALTH		1,146.13	5,135.34

For The Period 01 July 2020 - 30 June 2021

Transaction Date	Transaction Source	Processed Date	Last Modified By	Transaction Type	Description	Units	Amount \$	Balance \$
			ntants.com.au		SYSTE TD [TRANSACT FUNDS TFR TO Share Wealth Syste TD]			
15/04/2021	Bank Data Service	18/03/2022	michelle@pamilyaaco untants.com.au	co Bank Statement	MARCH 2021 IMS FEE DT		1,451.98	6,587.32
23/06/2021	Bank Data Service	22/04/2022	michelle@pamilyaaco untants.com.au	co Bank Statement	TRANSACT FUNDS TFR TO FINANCIAL PROFESSI TD		563.75	7,151.07
							7,151.07	7,151.07
<u>111457US Pc</u>	<u>ortfolio (111457US)</u>							
01/07/2020	michelle@pamilyaacco untants.com.au	21/03/2022	michelle@pamilyaaco untants.com.au	co Bank Statement	Client custody fee shares Jun 2020 (USD 7.85 / 0.6895)		11.39	11.39
03/08/2020	michelle@pamilyaacco untants.com.au	21/03/2022	michelle@pamilyaaco untants.com.au	co Bank Statement	client custody fee shares Jul (USD 8.53 / 0.7213)		11.83	23.22
01/09/2020	michelle@pamilyaacco untants.com.au	21/03/2022	michelle@pamilyaaco untants.com.au	co Bank Statement	client custody fee shares Aug (USD 8.91 / 0.7412)		12.02	35.24
01/10/2020	michelle@pamilyaacco untants.com.au	21/03/2022	michelle@pamilyaaco untants.com.au	co Bank Statement	client custody fee Sep (USD 8.49 / 0.7188)		11.81	47.05
02/11/2020	michelle@pamilyaacco untants.com.au	21/03/2022	michelle@pamilyaaco untants.com.au	co Bank Statement	client custody fee Oct (USD 8.95 / 0.7000)		12.79	59.84
01/12/2020	michelle@pamilyaacco untants.com.au	21/03/2022	michelle@pamilyaaco untants.com.au	co Bank Statement	client custody fee Nov (USD 8.75 / 0.7368)		11.88	71.72
04/01/2021	michelle@pamilyaacco untants.com.au	21/03/2022	michelle@pamilyaaco untants.com.au	co Bank Statement	client custody fee Dec (USD 9.94 / 0.7703)		12.90	84.62
01/02/2021	michelle@pamilyaacco untants.com.au	21/03/2022	michelle@pamilyaaco untants.com.au	co Bank Statement	client custody fee Jan (USD 10.28 / 0.7652)		13.43	98.05
01/03/2021	michelle@pamilyaacco untants.com.au	21/03/2022	michelle@pamilyaaco untants.com.au	co Bank Statement	client custody fee Feb (USD 9.78 / 0.7745)		12.63	110.68
01/04/2021	michelle@pamilyaacco untants.com.au	21/03/2022	michelle@pamilyaaco untants.com.au	co Bank Statement	client custody fee Mar (USD 10.74 / 0.7543)		14.24	124.92
03/05/2021	michelle@pamilyaacco untants.com.au	21/03/2022	michelle@pamilyaaco untants.com.au	co Bank Statement	client custody fee Apr (USD 10.81 / 0.7714)		14.01	138.93
01/06/2021	michelle@pamilyaacco untants.com.au	21/03/2022	michelle@pamilyaaco untants.com.au	co Bank Statement	client custody fee May (USD 11.10 / 0.7744)		14.33	153.26
							153.26	153.26
<u>Spdr S&p/asx</u>	200 Fund (STW.AX)							
05/04/2021	michelle@pamilyaacco untants.com.au	20/05/2022	michelle@pamilyaaco untants.com.au	co Bank Statement	corp action STW		57.72	57.72
							57.72	57.72

Pensions Paid (41600)

Transaction Date	Transaction Source	Processed Date	Last Modified By	Transaction Type	Description	Units	Amount \$	Balance \$
(Pensions Paid	d <u>) Taylor, Jennifer - Pens</u>	ion (Account Ba	sed Pension) (TAYJEN00	0002P)				
22/04/2021	Bank Data Service	21/03/2022	michelle@pamilyaacco untants.com.au	Bank Statement	TRANSACT FUNDS TFR TO JENNIFER TAYLOR TD		8,000.00	8,000.00
15/06/2021	Bank Data Service	21/03/2022	michelle@pamilyaacco untants.com.au	Bank Statement	TRANSACT FUNDS TFR TO JENNIFER TAYLOR TD		8,000.00	16,000.00
							16,000.00	16,000.00
Income Tax Exp	<u>ense (48500)</u>							
Income Tax Ex	<u> kpense (48500)</u>							
30/06/2021	Michelle Gargar	20/05/2022		System Journal	Create Entries - Franking Credits Adjustment - 30/06/2021		(1,379.03)	(1,379.03)
							(1,379.03)	(1,379.03)
Profit/Loss Alloc	cation Account (49000)							
Profit/Loss Allo	ocation Account (49000)							
22/04/2021	SYSTEM	21/03/2022		System Journal	System Member Journals		(8,000.00)	(8,000.00)
15/06/2021	SYSTEM	21/03/2022		System Journal	System Member Journals		(8,000.00)	(16,000.00)
30/06/2021	Michelle Gargar	20/05/2022		System Journal	Create Entries - Profit/Loss Allocation - 30/06/2021		105,994.20	89,994.20
							89,994.20	89,994.20
Opening Balance	<u>e (50010)</u>							
<u>(Opening Bala</u>	<u>nce) Taylor, Jennifer - A</u>	ccumulation (TA	<u>YJEN00001A)</u>					
01/07/2020	Opening Balance				Opening Balance			(583,548.67)
01/07/2020	86306	17/03/2021		System Journal	Close Period Journal		583,548.67	0.00
							583,548.67	0.00
(Opening Bala	nce) Taylor, Jennifer - Pe	ension (Account	Based Pension) (TAYJEN	<u>N00002P)</u>				
01/07/2020	86306	17/03/2021		System Journal	Close Period Journal	(594,768.75)	(594,768.75)
						(594,768.75)	(594,768.75)
Share of Profit/(I	Loss <u>) (53100)</u>							
<u>(Share of Profi</u>	t/(Loss)) Taylor, Jennifer	- Pension (Acco	ount Based Pension) (TA)	<u> </u>				
01/07/2020	Opening Balance				Opening Balance			(25,820.08)

Balance \$	Amount \$	Units	Description	Transaction Type	Last Modified By	Processed Date	Transaction Source	Transaction Date
0.00	25,820.08		Close Period Journal	System Journal		17/03/2021	86306	01/07/2020
(105,994.20)	(105,994.20)		Create Entries - Profit/Loss Allocation - 30/06/2021	System Journal		20/05/2022	Michelle Gargar	30/06/2021
(105,994.20)	(80,174.12)						54160)	ensions Paid (5
				0002P)	sed Pension) (TAY IENIO	ion (Account Ba	<u>d) Taylor, Jennifer - Pens</u>	-
14,600.00			Opening Balance				Opening Balance	01/07/2020
0.00	(14,600.00)		Close Period Journal	System Journal		17/03/2021	86306	01/07/2020
8,000.00	8,000.00		System Member Journals	System Journal		21/03/2022	SYSTEM	22/04/2021
16,000.00	8,000.00		System Member Journals	System Journal		21/03/2022	SYSTEM	15/06/2021
16,000.00	1,400.00					, 00, _0	0.0.2	
							<u>rs In (56100)</u>	ternal Transfer
				<u> </u>	unt Based Pension) (TAY	Pension (Accou	sfers In) Taylor, Jennifer -	(Internal Trans
(583,548.67)			Opening Balance				Opening Balance	01/07/2020
0.00	583,548.67		Close Period Journal	System Journal		17/03/2021	86306	01/07/2020
0.00	583,548.67							
							<u>rs Out (57100)</u>	ternal Transfer
					(TAYJEN00001A)	r - Accumulation	sfers Out) Taylor, Jennife	(Internal Trans
583,548.67			Opening Balance				Opening Balance	01/07/2020
0.00	(583,548.67)		Close Period Journal	System Journal		17/03/2021	86306	01/07/2020
0.00	(583,548.67)							
							<u>(60400)</u>	ank Accounts
						<u>ount)</u>	Account (ANZETradeAcc	ANZ E Trade A
36,056.48			Opening Balance				Opening Balance	01/07/2020
36,056.78	0.30		CREDIT INTEREST PAID	Bank Statement	kim@pamilyaaccounta nts.com.au	24/03/2022	CSV Bank Importer	31/07/2020
29,974.28	(6,082.50)		WdI ANZCIA 012012 215284733 0982565	Bank Statement	kim@pamilyaaccounta nts.com.au	24/03/2022	CSV Bank Importer	03/08/2020
39,311.78	9,337.50		Dep ANZCIA 012012 215284733 C10982227	Bank Statement	kim@pamilyaaccounta nts.com.au	24/03/2022	CSV Bank Importer	03/08/2020

Transaction Date	Transaction Source	Processed Date	Last Modified By	Transaction Type	Description	Units	Amount \$	Balance \$
04/08/2020	CSV Bank Importer	24/03/2022	kim@pamilyaaccounta nts.com.au	Bank Statement	WdI ANZCIA 012012 215284733 0999803		(3,207.50)	36,104.28
20/08/2020	CSV Bank Importer	24/03/2022	kim@pamilyaaccounta nts.com.au	Bank Statement	Dep ANZCIA 012012 2152847331205325		5,565.00	41,669.28
20/08/2020	CSV Bank Importer	24/03/2022	kim@pamilyaaccounta nts.com.au	Bank Statement	WdI ANZCIA 012012 215284733 1205385		(7,802.50)	33,866.78
31/08/2020	CSV Bank Importer	24/03/2022	kim@pamilyaaccounta nts.com.au	Bank Statement	CREDIT INTEREST PAID		0.30	33,867.08
04/09/2020	CSV Bank Importer	24/03/2022	kim@pamilyaaccounta nts.com.au	Bank Statement	WdI ANZCIA 012012 215284733 1438375		(9,838.50)	24,028.58
04/09/2020	CSV Bank Importer	24/03/2022	kim@pamilyaaccounta nts.com.au	Bank Statement	WdI ANZCIA 012012 215284733 1438359		(3,922.50)	20,106.08
22/09/2020	CSV Bank Importer	25/03/2022	kim@pamilyaaccounta nts.com.au	Bank Statement	DIVIDEND FROM SONIC HEALTHCARE FIN20/00845917 [System Matched Income Data]		153.00	20,259.08
24/09/2020	CSV Bank Importer	25/03/2022	kim@pamilyaaccounta nts.com.au	Bank Statement	DIVIDEND FROM MCPHERSON'S LTD SEP20/00802745 [System Matched Income Data]		140.00	20,399.08
30/09/2020	CSV Bank Importer	24/03/2022	kim@pamilyaaccounta nts.com.au	Bank Statement	CREDIT INTEREST PAID		0.18	20,399.26
01/10/2020	CSV Bank Importer	25/03/2022	kim@pamilyaaccounta nts.com.au	Bank Statement	DIVIDEND FROM PFP FNL DIV 001251218530 [System Matched Income Data]		84.00	20,483.26
09/10/2020	CSV Bank Importer	24/03/2022	kim@pamilyaaccounta nts.com.au	Bank Statement	Dep ANZCIA 012012 215284733 1835170		10,145.60	30,628.86
26/10/2020	CSV Bank Importer	24/03/2022	kim@pamilyaaccounta nts.com.au	Bank Statement	Dep ANZCIA 012012 215284733 2026574		8,587.50	39,216.36
26/10/2020	CSV Bank Importer	24/03/2022	kim@pamilyaaccounta nts.com.au	Bank Statement	WdI ANZCIA 012012 215284733 2027049		(4,567.50)	34,648.86
30/10/2020	CSV Bank Importer	24/03/2022	kim@pamilyaaccounta nts.com.au	Bank Statement	CREDIT INTEREST PAID		0.23	34,649.09
16/11/2020	CSV Bank Importer	24/03/2022	kim@pamilyaaccounta nts.com.au	Bank Statement	WdI ANZCIA 012012 215284733 2284980		(3,232.50)	31,416.59
16/11/2020	CSV Bank Importer	24/03/2022	kim@pamilyaaccounta nts.com.au	Bank Statement	WdI ANZCIA 012012 215284733 2285043		(4,077.50)	27,339.09
16/11/2020	CSV Bank Importer	24/03/2022	kim@pamilyaaccounta nts.com.au	Bank Statement	WdI ANZCIA 012012 215284733 2285014		(8,418.50)	18,920.59
26/11/2020	CSV Bank Importer	24/03/2022	kim@pamilyaaccounta nts.com.au	Bank Statement	WdI ANZCIA 012012 215284733 13421997		(1,923.03)	16,997.56
27/11/2020	CSV Bank Importer	24/03/2022	kim@pamilyaaccounta nts.com.au	Bank Statement	WdI ANZCIA 012012 215284733 2456499		(9,622.50)	7,375.06

Transaction Date	Transaction Source	Processed Date	Last Modified By	Transaction Type	Description	Units	Amount \$	Balance \$
27/11/2020	CSV Bank Importer	24/03/2022	kim@pamilyaaccounta nts.com.au	Bank Statement	Dep ANZCIA 012012 215284733 13449373		119.82	7,494.88
27/11/2020	CSV Bank Importer	24/03/2022	kim@pamilyaaccounta nts.com.au	Bank Statement	Dep ANZCIA 012012 215284733 2456283		8,167.50	15,662.38
30/11/2020	CSV Bank Importer	24/03/2022	kim@pamilyaaccounta nts.com.au	Bank Statement	CREDIT INTEREST PAID		0.24	15,662.62
30/11/2020	CSV Bank Importer	24/03/2022	kim@pamilyaaccounta nts.com.au	Bank Statement	Dep ANZCIA 012012 215284733 13469912		164.22	15,826.84
01/12/2020	CSV Bank Importer	24/03/2022	kim@pamilyaaccounta nts.com.au	Bank Statement	Dep ANZCIA 012012 215284733 13489116		156.78	15,983.62
02/12/2020	CSV Bank Importer	24/03/2022	kim@pamilyaaccounta nts.com.au	Bank Statement	Dep ANZCIA 012012 215284733 13512548		78.96	16,062.58
03/12/2020	CSV Bank Importer	24/03/2022	kim@pamilyaaccounta nts.com.au	Bank Statement	WdI ANZCIA 012012 215284733 13529968		(97.92)	15,964.66
04/12/2020	CSV Bank Importer	24/03/2022	kim@pamilyaaccounta nts.com.au	Bank Statement	WdI ANZCIA 012012 215284733 13S49023		(195.12)	15,769.54
07/12/2020	CSV Bank Importer	24/03/2022	kim@pamilyaaccounta nts.com.au	Bank Statement	Dep ANZCIA 012012 215284733 13591393		1,884.36	17,653.90
07/12/2020	CSV Bank Importer	24/03/2022	kim@pamilyaaccounta nts.com.au	Bank Statement	WdI ANZCIA 012012 215284733 2562205		(4,982.50)	12,671.40
09/12/2020	CSV Bank Importer	24/03/2022	kim@pamilyaaccounta nts.com.au	Bank Statement	Dep ANZCIA 012012 215284733 12594675		11,478.51	24,149.91
31/12/2020	CSV Bank Importer	24/03/2022	kim@pamilyaaccounta nts.com.au	Bank Statement	CREDIT INTEREST PAID		0.18	24,150.09
13/01/2021	CSV Bank Importer	19/05/2022	michelle@pamilyaacco untants.com.au	Bank Statement	DIVIDEND FROM 550 DST 001254966792 [System Matched Income Data]		38.77	24,188.86
18/01/2021	CSV Bank Importer	24/03/2022	kim@pamilyaaccounta nts.com.au	Bank Statement	WdI ANZCIA 012012 215284733 3028834		(2,872.50)	21,316.36
18/01/2021	CSV Bank Importer	24/03/2022	kim@pamilyaaccounta nts.com.au	Bank Statement	WdI ANZCIA 012012 215284733 3028682		(13,950.98)	7,365.38
22/01/2021	CSV Bank Importer	24/03/2022	kim@pamilyaaccounta nts.com.au	Bank Statement	WdI ANZCIA 012012 215284733 14239170		(0.17)	7,365.21
25/01/2021	CSV Bank Importer	24/03/2022	kim@pamilyaaccounta nts.com.au	Bank Statement	Dep ANZCIA 012012 215284733 13146014		6,967.50	14,332.71
27/01/2021	CSV Bank Importer	24/03/2022	kim@pamilyaaccounta nts.com.au	Bank Statement	Dep ANZCIA 012012 215284733 3159936		2,553.50	16,886.21
27/01/2021	CSV Bank Importer	24/03/2022	kim@pamilyaaccounta nts.com.au	Bank Statement	WdI ANZCIA 012012 215284733 3160172		(3,282.50)	13,603.71
29/01/2021	CSV Bank Importer	24/03/2022	kim@pamilyaaccounta	Bank Statement	CREDIT INTEREST PAID		0.15	13,603.86
10/02/2021	CSV Bank Importer	24/03/2022	nts.com.au kim@pamilyaaccou	Bank Statement	WdI ANZCIA 012012 215284733		(3,805.80)	9,798.06

Transaction Date	Transaction Source	Processed Date	Last Modified By	Transaction Type	Description	Units	Amount \$	Balance \$
			ntants.com.au		14641784			
11/02/2021	CSV Bank Importer	24/03/2022	kim@pamilyaaccounta nts.com.au	Bank Statement	WdI ANZCIA 012012 215284733 14673007		(711.10)	9,086.96
12/02/2021	CSV Bank Importer	24/03/2022	kim@pamilyaaccounta nts.com.au	Bank Statement	Dep ANZCIA 012012 215284733 147401 0		4,791.26	13,878.22
26/02/2021	CSV Bank Importer	24/03/2022	kim@pamilyaaccounta nts.com.au	Bank Statement	CREDIT INTEREST PAID		0.10	13,878.32
18/03/2021	CSV Bank Importer	25/03/2022	kim@pamilyaaccounta nts.com.au	Bank Statement	DIVIDEND FROM MCPHERSON'SLTD MAR21/00804092 [System Matched Income Data]		140.00	14,018.32
18/03/2021	CSV Bank Importer	24/03/2022	kim@pamilyaaccounta nts.com.au	Bank Statement	WdI ANZCIA 012012 215284733 15329680		(2,010.00)	12,008.32
19/03/2021	CSV Bank Importer	24/03/2022	kim@pamilyaaccounta nts.com.au	Bank Statement	WdI ANZCIA 012012 215284733 15343232		(0.06)	12,008.26
19/03/2021	CSV Bank Importer	24/03/2022	kim@pamilyaaccounta nts.com.au	Bank Statement	WdI ANZCIA 012012 215284733 C14006570		(2,823.00)	9,185.26
22/03/2021	CSV Bank Importer	24/03/2022	kim@pamilyaaccounta nts.com.au	Bank Statement	Dep ANZCIA 012012 215284733 14035588		14,281.20	23,466.46
31/03/2021	CSV Bank Importer	24/03/2022	kim@pamilyaaccounta nts.com.au	Bank Statement	CREDIT INTEREST PAID		0.14	23,466.60
08/04/2021	CSV Bank Importer	24/03/2022	kim@pamilyaaccounta nts.com.au	Bank Statement	Dep ANZCIA 012012 215284733 4199534		4,167.50	27,634.10
09/04/2021	CSV Bank Importer	25/03/2022	kim@pamilyaaccounta nts.com.au	Bank Statement	DIVIDEND [System Matched Income Data]		84.00	27,718.10
19/04/2021	CSV Bank Importer	24/03/2022	kim@pamilyaaccounta nts.com.au	Bank Statement	WdI ANZCIA 012012 215284733 15717238		(2,638.41)	25,079.69
20/04/2021	CSV Bank Importer	24/03/2022	kim@pamilyaaccounta nts.com.au	Bank Statement	WdI ANZCIA 012012 215284733 15737247		(168.30)	24,911.39
20/04/2021	CSV Bank Importer	24/03/2022	kim@pamilyaaccounta nts.com.au	Bank Statement	WdI ANZCIA 012012 215284733 4345243		(12,022.50)	12,888.89
21/04/2021	CSV Bank Importer	24/03/2022	kim@pamilyaaccounta nts.com.au	Bank Statement	Dep ANZCIA 012012 215284733 15756605		848.58	13,737.47
21/04/2021	CSV Bank Importer	24/03/2022	kim@pamilyaaccounta nts.com.au	Bank Statement	Dep ANZCIA 012012 215284733 14352050		3,617.50	17,354.97
22/04/2021	CSV Bank Importer	24/03/2022	kim@pamilyaaccounta nts.com.au	Bank Statement	Dep ANZCIA 012012 215284733 15776185		347.82	17,702.79
23/04/2021	CSV Bank Importer	24/03/2022	kim@pamilyaaccounta nts.com.au	Bank Statement	WdI ANZCIA 012012 215284733 15795101		(249.72)	17,453.07
26/04/2021	CSV Bank Importer	24/03/2022	kim@pamilyaaccounta nts.com.au	Bank Statement	WdI ANZCIA 012012 215284733 15812706		(164.52)	17,288.55
27/04/2021	CSV Bank Importer	24/03/2022	kim@pamilyaaccou	Bank Statement	WdI ANZCIA 012012 215284733		(25.38)	17,263.17

Transaction Date	Transaction Source	Processed Date	Last Modified By	Transaction Type	Description	Units	Amount \$	Balance \$
			ntants.com.au		15829480			
28/04/2021	CSV Bank Importer	24/03/2022	kim@pamilyaaccounta nts.com.au	Bank Statement	WdI ANZCIA 012012 215284733 15845135		(169.08)	17,094.09
29/04/2021	CSV Bank Importer	24/03/2022	kim@pamilyaaccounta nts.com.au	Bank Statement	WdI ANZCIA 012012 215284733 15862871		(214.62)	16,879.47
30/04/2021	CSV Bank Importer	24/03/2022	kim@pamilyaaccounta nts.com.au	Bank Statement	CREDIT INTEREST PAID		0.19	16,879.66
30/04/2021	CSV Bank Importer	24/03/2022	kim@pamilyaaccounta nts.com.au	Bank Statement	WdI ANZCIA 012012 215284733 15879936		(323.40)	16,556.26
03/05/2021	CSV Bank Importer	24/03/2022	kim@pamilyaaccounta nts.com.au	Bank Statement	Dep ANZCIA 012012 215284733 15897834		115.86	16,672.12
04/05/2021	CSV Bank Importer	24/03/2022	kim@pamilyaaccounta nts.com.au	Bank Statement	Dep ANZCIA 012012 215284733 15915112		620.70	17,292.82
05/05/2021	CSV Bank Importer	24/03/2022	kim@pamilyaaccounta nts.com.au	Bank Statement	Dep ANZCIA 012012 215284733 15933867		506.46	17,799.28
06/05/2021	CSV Bank Importer	24/03/2022	kim@pamilyaaccounta nts.com.au	Bank Statement	Dep ANZCIA 012012 215284733 15955326		240.86	18,040.14
07/05/2021	CSV Bank Importer	24/03/2022	kim@pamilyaaccounta nts.com.au	Bank Statement	WdI ANZCIA 012012 215284733 4561882		(7,742.50)	10,297.64
07/05/2021	CSV Bank Importer	24/03/2022	kim@pamilyaaccounta nts.com.au	Bank Statement	Dep ANZCIA 012012 215284733 15971955		250.08	10,547.72
07/05/2021	CSV Bank Importer	24/03/2022	kim@pamilyaaccounta nts.com.au	Bank Statement	Dep ANZCIA 012012 215284733 14563495		1,508.15	12,055.87
07/05/2021	CSV Bank Importer	24/03/2022	kim@pamilyaaccounta nts.com.au	Bank Statement	WdI ANZCIA 012012 215284733 4561981		(3,682.50)	8,373.37
10/05/2021	CSV Bank Importer	24/03/2022	kim@pamilyaaccounta nts.com.au	Bank Statement	Dep ANZCIA 012012 215284733 4579563		1,058.85	9,432.22
10/05/2021	CSV Bank Importer	24/03/2022	kim@pamilyaaccounta nts.com.au	Bank Statement	Dep ANZCIA 012012 215284733 15996107		236.58	9,668.80
11/05/2021	CSV Bank Importer	24/03/2022	kim@pamilyaaccounta nts.com.au	Bank Statement	Dep ANZCIA 012012 215284733 16015743		72.00	9,740.80
12/05/2021	CSV Bank Importer	24/03/2022	kim@pamilyaaccounta nts.com.au	Bank Statement	Dep ANZCIA 012012 215284733 16037171		123.84	9,864.64
13/05/2021	CSV Bank Importer	24/03/2022	kim@pamilyaaccounta nts.com.au	Bank Statement	Dep ANZCIA 012012 215284733 16056918		65.46	9,930.10
14/05/2021	CSV Bank Importer	24/03/2022	kim@pamilyaaccounta nts.com.au	Bank Statement	Dep ANZCIA 012012 215284733 16075531		87.60	10,017.70
17/05/2021	CSV Bank Importer	24/03/2022	kim@pamilyaaccounta nts.com.au	Bank Statement	WdI ANZCIA 012012 215284733 16093346		(50.10)	9,967.60
18/05/2021	CSV Bank Importer	24/03/2022	kim@pamilyaaccounta nts.com.au	Bank Statement	WdI ANZCIA 012012 215284733 16111129		(100.50)	9,867.10

Transaction Date	Transaction Source	Processed Date	Last Modified By	Transaction Type	Description	Units	Amount \$	Balance \$
19/05/2021	CSV Bank Importer	24/03/2022	kim@pamilyaaccounta nts.com.au	Bank Statement	Dep ANZCIA 012012 215284733 16128624		60.90	9,928.00
20/05/2021	CSV Bank Importer	24/03/2022	kim@pamilyaaccounta nts.com.au	Bank Statement	WdI ANZCIA 012012 215284733 16146536		(75.60)	9,852.40
21/05/2021	CSV Bank Importer	24/03/2022	kim@pamilyaaccounta nts.com.au	Bank Statement	Dep ANZCIA 012012 215284733 16164337		716.10	10,568.50
31/05/2021	CSV Bank Importer	24/03/2022	kim@pamilyaaccounta nts.com.au	Bank Statement	CREDIT INTEREST PAID		0.10	10,568.60
01/06/2021	CSV Bank Importer	24/03/2022	kim@pamilyaaccounta nts.com.au	Bank Statement	WdI ANZCIA 012012 215284733 16280973		(2,899.03)	7,669.57
02/06/2021	CSV Bank Importer	24/03/2022	kim@pamilyaaccounta nts.com.au	Bank Statement	WdI ANZCIA 012012 215284733 16298478		(157.12)	7,512.45
02/06/2021	CSV Bank Importer	24/03/2022	kim@pamilyaaccounta nts.com.au	Bank Statement	WdI ANZCIA 012012 215284733 4861706		(4,519.57)	2,992.88
02/06/2021	CSV Bank Importer	24/03/2022	kim@pamilyaaccounta nts.com.au	Bank Statement	Dep ANZCIA 012012 215284733 14861609		4,901.50	7,894.38
03/06/2021	CSV Bank Importer	24/03/2022	kim@pamilyaaccounta nts.com.au	Bank Statement	Dep ANZCIA 012012 215284733 16314208		3,162.08	11,056.46
28/06/2021	CSV Bank Importer	24/03/2022	kim@pamilyaaccounta nts.com.au	Bank Statement	Dep ANZCIA 012012 215284733 5145768		4,539.50	15,595.96
29/06/2021	CSV Bank Importer	24/03/2022	kim@pamilyaaccounta nts.com.au	Bank Statement	Dep ANZCIA 012012 215284733 5148655		3,357.00	18,952.96
29/06/2021	CSV Bank Importer	24/03/2022	kim@pamilyaaccounta nts.com.au	Bank Statement	WdI ANZCIA 012-012 215284733 15154546		(8,045.00)	10,907.96
30/06/2021	CSV Bank Importer	24/03/2022	kim@pamilyaaccounta nts.com.au	Bank Statement	CREDIT INTEREST PAID		0.09	10,908.05
							(25,148.43)	10,908.05
Jenbers Supe	rannuation Fund (CBA29	<u>640620)</u>						
23/06/2021	Bank Data Service	25/06/2021		Bank Statement	TRANSACT FUNDS TFR TO JENBERS SUPERANNUA TD [Transfer]		19,000.00	19,000.00
							19,000.00	19,000.00
Cash at Bank	- Macquarie No. 1 (MBL	<u>962162590)</u>						
01/07/2020	Opening Balance				Opening Balance			618.93
02/07/2020	Bank Data Service	25/03/2022	kim@pamilyaaccounta nts.com.au	Bank Statement	ATO ATO009000012350336 50		2,930.00	3,548.93
09/07/2020	Bank Data Service	18/03/2022	michelle@pamilyaacco untants.com.au	Bank Statement	MIML 1 88889 13693 50		3,357.79	6,906.72
09/07/2020	Bank Data Service	18/03/2022	michelle@pamilyaacco untants.com.au	Bank Statement	MIML 1 88889 13695 50		4,684.01	11,590.73

Transaction Date	Transaction Source	Processed Date	Last Modified By	Transaction Type	Description	Units	Amount \$	Balance \$
10/07/2020	Bank Data Service	15/03/2021	tax@finprof.com.au	Bank Statement	PIMCO Funds 300118718 DVND 56		221.69	11,812.42
10/07/2020	Bank Data Service	15/03/2021	tax@finprof.com.au	Bank Statement	PIMCO Funds 300118718 DVND 56		544.80	12,357.22
10/07/2020	Bank Data Service	18/03/2022	michelle@pamilyaacco untants.com.au	Bank Statement	RBC IST Distr aubqB26G0000086B DVND 56		216.72	12,573.94
10/07/2020	Bank Data Service	18/03/2022	michelle@pamilyaacco untants.com.au	Bank Statement	APNFM LTD CLRACC AREIT02777 Distrib 50		89.69	12,663.63
14/07/2020	Bank Data Service	25/03/2022	kim@pamilyaaccounta nts.com.au	Bank Statement	ATO ATO001000012955992 50		225.00	12,888.63
14/07/2020	Bank Data Service	18/03/2022	michelle@pamilyaacco untants.com.au	Bank Statement	PLATINUM INVEST PAF 68636CPAMdis20 50		2,008.74	14,897.37
14/07/2020	Bank Data Service	18/03/2022	michelle@pamilyaacco untants.com.au	Bank Statement	PLATINUM INVEST PIF 68636CPAMdis20 50		793.31	15,690.68
14/07/2020	Bank Data Service	18/03/2022	michelle@pamilyaacco untants.com.au	Bank Statement	FPSL DISTRIBUTIO FPL DI 400220118 50		71.29	15,761.97
15/07/2020	Bank Data Service	18/03/2022	michelle@pamilyaacco untants.com.au	Bank Statement	JUNE 2020 IMS FEE DT		(1,339.99)	14,421.98
15/07/2020	Bank Data Service	18/03/2022	michelle@pamilyaacco untants.com.au	Bank Statement	RBC IST Distr aubqB26G00000924 DVND 56		5,241.64	19,663.62
16/07/2020	Bank Data Service	15/03/2021	tax@finprof.com.au	Bank Statement	FIL RESPONSIBLE FIL0003480453 50 [System Matched Income Data]		1,376.84	21,040.46
31/07/2020	Bank Data Service	18/03/2022	michelle@pamilyaacco untants.com.au	Bank Statement	MACQUARIE CMA INTEREST PAID INTR 73		0.63	21,041.09
07/08/2020	Bank Data Service	21/03/2022	michelle@pamilyaacco untants.com.au	Bank Statement	FPSL DISTRIBUTIO FPL DI 400220118 50		28.17	21,069.26
10/08/2020	Bank Data Service	21/03/2022	michelle@pamilyaacco untants.com.au	Bank Statement	APNFM LTD CLRACC AREIT02777 Distrib 50		89.69	21,158.95
31/08/2020	Bank Data Service	18/03/2022	michelle@pamilyaacco untants.com.au	Bank Statement	MACQUARIE CMA INTEREST PAID INTR 73		0.93	21,159.88
04/09/2020	Bank Data Service	21/03/2022	michelle@pamilyaacco untants.com.au	Bank Statement	FPSL DISTRIBUTIO FPL DI 400220118 50		28.52	21,188.40
10/09/2020	Bank Data Service	21/03/2022	michelle@pamilyaacco untants.com.au	Bank Statement	APNFM LTD CLRACC AREIT02777 Distrib 50		89.69	21,278.09
30/09/2020	Bank Data Service	18/03/2022	michelle@pamilyaacco untants.com.au	Bank Statement	MACQUARIE CMA INTEREST PAID INTR 73		0.90	21,278.99
05/10/2020	Bank Data Service	21/03/2022	michelle@pamilyaacco untants.com.au	Bank Statement	PIMCO Funds 300118718 DVND 56		85.37	21,364.36
05/10/2020	Bank Data Service	21/03/2022	michelle@pamilyaacco untants.com.au	Bank Statement	PIMCO Funds 300118718 DVND 56		210.68	21,575.04
07/10/2020	Bank Data Service	21/03/2022	michelle@pamilyaacco untants.com.au	Bank Statement	RBC IST Distr aubqB26G00000975 DVND 56 [System Matched Income Data]		44.90	21,619.94

Transaction Date	Transaction Source	Processed Date	Last Modified By	Transaction Type	Description	Units	Amount \$	Balance \$
08/10/2020	Bank Data Service	21/03/2022	michelle@pamilyaacco untants.com.au	Bank Statement	FPSL DISTRIBUTIO FPL DI 400220118 50		28.81	21,648.75
12/10/2020	Bank Data Service	21/03/2022	michelle@pamilyaacco untants.com.au	Bank Statement	FPL DISTRIBUTION FPL DI 400275385 50		149.80	21,798.55
12/10/2020	Bank Data Service	21/03/2022	michelle@pamilyaacco untants.com.au	Bank Statement	APNFM LTD CLRACC AREIT02777 Distrib 50		89.69	21,888.24
15/10/2020	Bank Data Service	18/03/2022	michelle@pamilyaacco untants.com.au	Bank Statement	30 SEPTEMBER 2020 IMS FEE DT		(1,412.96)	20,475.28
06/11/2020	Bank Data Service	21/03/2022	michelle@pamilyaacco untants.com.au	Bank Statement	FPSL DISTRIBUTIO FPL DI 400220118 50		28.85	20,504.13
10/11/2020	Bank Data Service	21/03/2022	michelle@pamilyaacco untants.com.au	Bank Statement	APNFM LTD CLRACC AREIT02777 Distrib 50		89.69	20,593.82
13/11/2020	Bank Data Service	21/03/2022	michelle@pamilyaacco untants.com.au	Bank Statement	FIL RESPONSIBLE FIL0003574011 50 [System Matched Income Data]		218.75	20,812.57
16/11/2020	Bank Data Service	21/03/2022	michelle@pamilyaacco untants.com.au	Bank Statement	BT SWT C13863876 50		516.59	21,329.16
07/12/2020	Bank Data Service	21/03/2022	michelle@pamilyaacco untants.com.au	Bank Statement	FPSL DISTRIBUTIO FPL DI 400220118 50		29.02	21,358.18
10/12/2020	Bank Data Service	21/03/2022	michelle@pamilyaacco untants.com.au	Bank Statement	APNFM LTD CLRACC AREIT02777 Distrib 50		89.69	21,447.87
31/12/2020	Bank Data Service	18/03/2022	michelle@pamilyaacco untants.com.au	Bank Statement	MACQUARIE CMA INTEREST PAID INTR 73		4.92	21,452.79
06/01/2021	Bank Data Service	21/03/2022	michelle@pamilyaacco untants.com.au	Bank Statement	PIMCO Funds 300118718 DVND 56		69.97	21,522.76
06/01/2021	Bank Data Service	21/03/2022	michelle@pamilyaacco untants.com.au	Bank Statement	PIMCO Funds 300118718 DVND 56		304.38	21,827.14
11/01/2021	Bank Data Service	21/03/2022	michelle@pamilyaacco untants.com.au	Bank Statement	APNFM LTD CLRACC AREIT02777 Distrib 50		89.69	21,916.83
11/01/2021	Bank Data Service	21/03/2022	michelle@pamilyaacco untants.com.au	Bank Statement	FPSL DISTRIBUTIO FPL DI 400220118 50		29.60	21,946.43
12/01/2021	Bank Data Service	21/03/2022	michelle@pamilyaacco untants.com.au	Bank Statement	MIML 1 88889 14077 50		89.51	22,035.94
13/01/2021	Bank Data Service	21/03/2022	michelle@pamilyaacco untants.com.au	Bank Statement	FPL DISTRIBUTION FPL DI 400275385 50		44.30	22,080.24
15/01/2021	Bank Data Service	18/03/2022	michelle@pamilyaacco untants.com.au	Bank Statement	DECEMBER 2020 IMS FEE DT		(1,528.16)	20,552.08
15/01/2021	Bank Data Service	21/03/2022	michelle@pamilyaacco untants.com.au	Bank Statement	RBC IST Distr aubqB26G000009BC DVND 56		269.64	20,821.72
29/01/2021	Bank Data Service	18/03/2022	michelle@pamilyaacco untants.com.au	Bank Statement	MACQUARIE CMA INTEREST PAID INTR 73		2.45	20,824.17
05/02/2021	Bank Data Service	21/03/2022		Bank Statement	FPSL DISTRIBUTIO FPL DI 400220118 50		29.88	20,854.05

Transaction Date	Transaction Source	Processed Date	Last Modified By	Transaction Type	Description	Units	Amount \$	Balance \$
			countants.com.au					
10/02/2021	Bank Data Service	21/03/2022	michelle@pamilyaacco untants.com.au	Bank Statement	APNFM LTD CLRACC AREIT02777 Distrib 50		89.69	20,943.74
26/02/2021	Bank Data Service	18/03/2022	michelle@pamilyaacco untants.com.au	Bank Statement	MACQUARIE CMA INTEREST PAID INTR 73		1.96	20,945.70
02/03/2021	Bank Data Service	25/03/2022	kim@pamilyaaccounta nts.com.au	Bank Statement	TRANSACT FUNDS TFR TO SHARE WEALTH SYSTE TD [TRANSACT FUNDS TFR TO Share Wealth Syste TD]		(1,230.00)	19,715.70
05/03/2021	Bank Data Service	21/03/2022	michelle@pamilyaacco untants.com.au	Bank Statement	FPSL DISTRIBUTIO FPL DI 400220118 50		30.08	19,745.78
10/03/2021	Bank Data Service	21/03/2022	michelle@pamilyaacco untants.com.au	Bank Statement	APNFM LTD CLRACC AREIT02777 Distrib 50 [System Matched Income Data]		89.69	19,835.47
31/03/2021	Bank Data Service	18/03/2022	michelle@pamilyaacco untants.com.au	Bank Statement	MACQUARIE CMA INTEREST PAID INTR 73		2.07	19,837.54
07/04/2021	Bank Data Service	21/03/2022	michelle@pamilyaacco untants.com.au	Bank Statement	PIMCO Funds 300118718 DVND 56		10.20	19,847.74
08/04/2021	Bank Data Service	21/03/2022	michelle@pamilyaacco untants.com.au	Bank Statement	RBC IST Distr aubqB26G00000A07 DVND 56		1.61	19,849.35
12/04/2021	Bank Data Service	21/03/2022	michelle@pamilyaacco untants.com.au	Bank Statement	FIL RESPONSIBLE FIL0003690253 50		43.69	19,893.04
12/04/2021	Bank Data Service	21/03/2022	michelle@pamilyaacco untants.com.au	Bank Statement	APNFM LTD CLRACC AREIT02777 Distrib 50		89.69	19,982.73
12/04/2021	Bank Data Service	21/03/2022	michelle@pamilyaacco untants.com.au	Bank Statement	FPSL DISTRIBUTIO FPL DI 400220118 50		87.34	20,070.07
13/04/2021	Bank Data Service	21/03/2022	michelle@pamilyaacco untants.com.au	Bank Statement	FPL DISTRIBUTION FPL DI 400275385 50		197.98	20,268.05
15/04/2021	Bank Data Service	18/03/2022	michelle@pamilyaacco untants.com.au	Bank Statement	MARCH 2021 IMS FEE DT		(1,558.23)	18,709.82
16/04/2021	Bank Data Service	21/03/2022	michelle@pamilyaacco untants.com.au	Bank Statement	RBC IST Distr aubqB26G00000A47 DVND 56		97.33	18,807.15
22/04/2021	Bank Data Service	21/03/2022	michelle@pamilyaacco untants.com.au	Bank Statement	TRANSACT FUNDS TFR TO JENNIFER TAYLOR		(8,000.00)	10,807.15
30/04/2021	Bank Data Service	18/03/2022	michelle@pamilyaacco untants.com.au	Bank Statement	MACQUARIE CMA INTEREST PAID INTR 73		1.73	10,808.88
05/05/2021	Bank Data Service	22/04/2022	michelle@pamilyaacco untants.com.au	Bank Statement	SP TAX & ACC INV# 2857 DT		(3,080.00)	7,728.88
07/05/2021	Bank Data Service	20/03/2022	michelle@pamilyaacco untants.com.au	Bank Statement	ATO ATO006000014592057 50		2,558.87	10,287.75
10/05/2021	Bank Data Service	21/03/2022	michelle@pamilyaacco untants.com.au	Bank Statement	APNFM LTD CLRACC AREIT02777 Distrib 50		89.69	10,377.44
11/05/2021	Bank Data Service	21/03/2022		Bank Statement	FPSL DISTRIBUTIO FPL DI 400220118 50		88.71	10,466.15

Transaction Date	Transaction Source	Processed Date	Last Modified By	Transaction Type	Description	Units	Amount \$	Balance \$
			countants.com.au					
31/05/2021	Bank Data Service	18/03/2022	michelle@pamilyaacco untants.com.au	Bank Statement	MACQUARIE CMA INTEREST PAID INTR 73		1.00	10,467.15
07/06/2021	Bank Data Service	21/03/2022	michelle@pamilyaacco untants.com.au	Bank Statement	FPSL DISTRIBUTIO FPL DI 400220118 50		87.84	10,554.99
10/06/2021	Bank Data Service	21/03/2022	michelle@pamilyaacco untants.com.au	Bank Statement	APNFM LTD CLRACC AREIT02777 Distrib 50		89.69	10,644.68
15/06/2021	Bank Data Service	21/03/2022	michelle@pamilyaacco untants.com.au	Bank Statement	TRANSACT FUNDS TFR TO JENNIFER TAYLOR TD		(8,000.00)	2,644.68
16/06/2021	Bank Data Service	17/06/2021		Bank Statement	SAME DAY DEPOSIT /36000/111457JENBERS PT RD [withdrawal]		19,000.00	21,644.68
23/06/2021	Bank Data Service	22/04/2022	michelle@pamilyaacco untants.com.au	Bank Statement	TRANSACT FUNDS TFR TO FINANCIAL PROFESSI TD		(605.00)	21,039.68
23/06/2021	Bank Data Service	25/06/2021		Bank Statement	TRANSACT FUNDS TFR TO JENBERS SUPERANNUA TD [Transfer]		(19,000.00)	2,039.68
30/06/2021	Bank Data Service	18/03/2022	michelle@pamilyaacco untants.com.au	Bank Statement	MACQUARIE CMA INTEREST PAID INTR 73		1.01	2,040.69
							1,421.76	2,040.69
Cash at Bank	- Macquarie No. 2 (MBL	<u>962181210)</u>						
01/07/2020	Opening Balance				Opening Balance			1,541.77
16/07/2020	Bank Data Service	25/03/2022	kim@pamilyaaccounta nts.com.au	Bank Statement	BPAY TO TAX OFFICE PAYMENTS BP		(241.00)	1,300.77
31/07/2020	Bank Data Service	18/03/2022	michelle@pamilyaacco untants.com.au	Bank Statement	MACQUARIE CMA INTEREST PAID INTR 73		0.05	1,300.82
31/08/2020	Bank Data Service	18/03/2022	michelle@pamilyaacco untants.com.au	Bank Statement	MACQUARIE CMA INTEREST PAID INTR 73		0.04	1,300.86
30/09/2020	Bank Data Service	18/03/2022	michelle@pamilyaacco untants.com.au	Bank Statement	MACQUARIE CMA INTEREST PAID INTR 73		0.04	1,300.90
31/12/2020	Bank Data Service	18/03/2022	michelle@pamilyaacco untants.com.au	Bank Statement	MACQUARIE CMA INTEREST PAID INTR 73		0.31	1,301.21
04/01/2021	Bank Data Service	18/03/2022	michelle@pamilyaacco untants.com.au	Bank Statement	BPAY TO ASIC BP		(55.00)	1,246.21
04/01/2021	Bank Data Service	25/03/2022	kim@pamilyaaccounta nts.com.au	Bank Statement	BPAY TO TAX OFFICE PAYMENTS BP		(230.00)	1,016.21
29/01/2021	Bank Data Service	18/03/2022	michelle@pamilyaacco untants.com.au	Bank Statement	MACQUARIE CMA INTEREST PAID INTR 73		0.08	1,016.29
26/02/2021	Bank Data Service	18/03/2022	michelle@pamilyaacco untants.com.au	Bank Statement	MACQUARIE CMA INTEREST PAID INTR 73		0.04	1,016.33
02/03/2021	Bank Data Service	25/03/2022	kim@pamilyaaccou	Bank Statement	BPAY TO TAX OFFICE PAYMENTS BP		(230.00)	786.33

Transaction Date	Transaction Source	Processed Date	Last Modified By	Transaction Type	Description	Units	Amount \$	Balance \$
			ntants.com.au					
31/03/2021	Bank Data Service	18/03/2022	michelle@pamilyaacco untants.com.au	Bank Statement	MACQUARIE CMA INTEREST PAID INTR 73		0.04	786.37
30/04/2021	Bank Data Service	18/03/2022	michelle@pamilyaacco untants.com.au	Bank Statement	MACQUARIE CMA INTEREST PAID INTR 73		0.04	786.41
31/05/2021	Bank Data Service	18/03/2022	michelle@pamilyaacco untants.com.au	Bank Statement	MACQUARIE CMA INTEREST PAID INTR 73		0.05	786.46
30/06/2021	Bank Data Service	18/03/2022	michelle@pamilyaacco untants.com.au	Bank Statement	MACQUARIE CMA INTEREST PAID INTR 73		0.04	786.50
							(755.27)	786.50
Interactive Bro	<u>okers (RegTMargin)</u>							
30/07/2020	CSV Bank Importer	25/03/2022	kim@pamilyaaccounta nts.com.au	Bank Statement	Sold 3000 EML @ 3.1400		9,337.50	9,337.50
30/07/2020	CSV Bank Importer	25/03/2022	kim@pamilyaaccounta nts.com.au	Bank Statement	Bght 2000 MCP @ 3.0000		(6,082.50)	3,255.00
30/07/2020	CSV Bank Importer	25/03/2022	kim@pamilyaaccounta nts.com.au	Bank Statement	Bght 2500 FXL @ 1.2500		(3,207.50)	47.50
03/08/2020	CSV Bank Importer	24/03/2022	kim@pamilyaaccounta nts.com.au	Bank Statement	Dep ANZCIA 012012 215284733 C10982227		(9,337.50)	(9,290.00)
03/08/2020	CSV Bank Importer	24/03/2022	kim@pamilyaaccounta nts.com.au	Bank Statement	WdI ANZCIA 012012 215284733 0982565		6,082.50	(3,207.50)
04/08/2020	CSV Bank Importer	24/03/2022	kim@pamilyaaccounta nts.com.au	Bank Statement	WdI ANZCIA 012012 215284733 0999803		3,207.50	0.00
18/08/2020	CSV Bank Importer	25/03/2022	kim@pamilyaaccounta nts.com.au	Bank Statement	Sold 4500 SLC @ 1.2550		5,565.00	5,565.00
18/08/2020	CSV Bank Importer	25/03/2022	kim@pamilyaaccounta nts.com.au	Bank Statement	Bght 1000 PPH @ 7.7200		(7,802.50)	(2,237.50)
20/08/2020	CSV Bank Importer	24/03/2022	kim@pamilyaaccounta nts.com.au	Bank Statement	Dep ANZCIA 012012 2152847331205325		(5,565.00)	(7,802.50)
20/08/2020	CSV Bank Importer	24/03/2022	kim@pamilyaaccounta nts.com.au	Bank Statement	WdI ANZCIA 012012 215284733 1205385		7,802.50	0.00
02/09/2020	CSV Bank Importer	25/03/2022	kim@pamilyaaccounta nts.com.au	Bank Statement	Bght 3000 BTH @ 1.2800		(3,922.50)	(3,922.50)
02/09/2020	CSV Bank Importer	25/03/2022	kim@pamilyaaccounta nts.com.au	Bank Statement	Bght 300 SHL @ 32.5200		(9,838.50)	(13,761.00)
04/09/2020	CSV Bank Importer	24/03/2022	kim@pamilyaaccounta nts.com.au	Bank Statement	WdI ANZCIA 012012 215284733 1438359		3,922.50	(9,838.50)
04/09/2020	CSV Bank Importer	24/03/2022	kim@pamilyaaccounta nts.com.au	Bank Statement	WdI ANZCIA 012012 215284733 1438375		9,838.50	0.00
07/10/2020	CSV Bank Importer	25/03/2022		Bank Statement	Sold 300 SHL @ 34.1000		10,145.60	10,145.60

Transaction Date	Transaction Source	Processed Date	Last Modified By	Transaction Type	Description	Units	Amount \$	Balance \$
			ntants.com.au					
09/10/2020	CSV Bank Importer	24/03/2022	kim@pamilyaaccounta nts.com.au	Bank Statement	Dep ANZCIA 012012 215284733 1835170		(10,145.60)	0.00
22/10/2020	CSV Bank Importer	25/03/2022	kim@pamilyaaccounta nts.com.au	Bank Statement	Sold 1000 PPH @ 8.6700		8,587.50	8,587.50
22/10/2020	CSV Bank Importer	25/03/2022	kim@pamilyaaccounta nts.com.au	Bank Statement	Bght 3000 BTH @ 1.4950		(4,567.50)	4,020.00
26/10/2020	CSV Bank Importer	24/03/2022	kim@pamilyaaccounta nts.com.au	Bank Statement	Dep ANZCIA 012012 215284733 2026574		(8,587.50)	(4,567.50)
26/10/2020	CSV Bank Importer	24/03/2022	kim@pamilyaaccounta nts.com.au	Bank Statement	WdI ANZCIA 012012 215284733 2027049		4,567.50	0.00
12/11/2020	CSV Bank Importer	25/03/2022	kim@pamilyaaccounta nts.com.au	Bank Statement	Bght 400 WPL @ 20.8400		(8,418.50)	(8,418.50)
12/11/2020	CSV Bank Importer	25/03/2022	kim@pamilyaaccounta nts.com.au	Bank Statement	Bght 250 SSO @ 15.9800		(4,077.50)	(12,496.00)
12/11/2020	CSV Bank Importer	25/03/2022	kim@pamilyaaccounta nts.com.au	Bank Statement	Bght 7500 AFL @ 0.4200		(3,232.50)	(15,728.50)
16/11/2020	CSV Bank Importer	24/03/2022	kim@pamilyaaccounta nts.com.au	Bank Statement	WdI ANZCIA 012012 215284733 2284980		3,232.50	(12,496.00)
16/11/2020	CSV Bank Importer	24/03/2022	kim@pamilyaaccounta nts.com.au	Bank Statement	WdI ANZCIA 012012 215284733 2285043		4,077.50	(8,418.50)
16/11/2020	CSV Bank Importer	24/03/2022	kim@pamilyaaccounta nts.com.au	Bank Statement	WdI ANZCIA 012012 215284733 2285014		8,418.50	0.00
25/11/2020	CSV Bank Importer	25/03/2022	kim@pamilyaaccounta nts.com.au	Bank Statement	Sold 5000 DUB @ 1.6500		8,167.50	8,167.50
25/11/2020	CSV Bank Importer	25/03/2022	kim@pamilyaaccounta nts.com.au	Bank Statement	Bght 600 OZL @ 15.9000		(9,622.50)	(1,455.00)
25/11/2020	CSV Bank Importer	19/05/2022	michelle@pamilyaacco untants.com.au	Bank Statement	JNL787800 Derivative Journal		(1,923.03)	(3,378.03)
26/11/2020	CSV Bank Importer	24/03/2022	kim@pamilyaaccounta nts.com.au	Bank Statement	WdI ANZCIA 012012 215284733 13421997		1,923.03	(1,455.00)
27/11/2020	CSV Bank Importer	24/03/2022	kim@pamilyaaccounta nts.com.au	Bank Statement	Dep ANZCIA 012012 215284733 13449373		(119.82)	(1,574.82)
27/11/2020	CSV Bank Importer	24/03/2022	kim@pamilyaaccounta nts.com.au	Bank Statement	Dep ANZCIA 012012 215284733 2456283		(8,167.50)	(9,742.32)
27/11/2020	CSV Bank Importer	19/05/2022	michelle@pamilyaacco untants.com.au	Bank Statement	JNL788905 Derivative Journal		119.82	(9,622.50)
27/11/2020	CSV Bank Importer	24/03/2022	kim@pamilyaaccounta nts.com.au	Bank Statement	WdI ANZCIA 012012 215284733 2456499		9,622.50	0.00
30/11/2020	CSV Bank Importer	19/05/2022	michelle@pamilyaacco untants.com.au	Bank Statement	JNL980008 Derivative Journal		164.22	164.22

Transaction Date	Transaction Source	Processed Date	Last Modified By	Transaction Type	Description	Units	Amount \$	Balance \$
30/11/2020	CSV Bank Importer	24/03/2022	kim@pamilyaaccounta nts.com.au	Bank Statement	Dep ANZCIA 012012 215284733 13469912		(164.22)	0.00
01/12/2020	CSV Bank Importer	19/05/2022	michelle@pamilyaacco untants.com.au	Bank Statement	JNL791670 Derivative Journal		156.78	156.78
01/12/2020	CSV Bank Importer	24/03/2022	kim@pamilyaaccounta nts.com.au	Bank Statement	Dep ANZCIA 012012 215284733 13489116		(156.78)	0.00
02/12/2020	CSV Bank Importer	19/05/2022	michelle@pamilyaacco untants.com.au	Bank Statement	JNL792716 Derivative Journal		78.96	78.96
02/12/2020	CSV Bank Importer	24/03/2022	kim@pamilyaaccounta nts.com.au	Bank Statement	Dep ANZCIA 012012 215284733 13512548		(78.96)	0.00
03/12/2020	CSV Bank Importer	19/05/2022	michelle@pamilyaacco untants.com.au	Bank Statement	JNL793668 Derivative Journal		(97.92)	(97.92)
03/12/2020	CSV Bank Importer	24/03/2022	kim@pamilyaaccounta nts.com.au	Bank Statement	WdI ANZCIA 012012 215284733 13529968		97.92	0.00
03/12/2020	CSV Bank Importer	25/03/2022	kim@pamilyaaccounta nts.com.au	Bank Statement	Bght 5000 RZI @ 0.9800		(4,982.50)	(4,982.50)
04/12/2020	CSV Bank Importer	19/05/2022	michelle@pamilyaacco untants.com.au	Bank Statement	JNL794709 Derivative Journal		(195.12)	(5,177.62)
04/12/2020	CSV Bank Importer	24/03/2022	kim@pamilyaaccounta nts.com.au	Bank Statement	WdI ANZCIA 012012 215284733 13S49023		195.12	(4,982.50)
07/12/2020	CSV Bank Importer	19/05/2022	michelle@pamilyaacco untants.com.au	Bank Statement	JNL795808 Derivative Journal		1,884.36	(3,098.14)
07/12/2020	CSV Bank Importer	24/03/2022	kim@pamilyaaccounta nts.com.au	Bank Statement	Dep ANZCIA 012012 215284733 13591393		(1,884.36)	(4,982.50)
07/12/2020	CSV Bank Importer	24/03/2022	kim@pamilyaaccounta nts.com.au	Bank Statement	WdI ANZCIA 012012 215284733 2562205		4,982.50	0.00
07/12/2020	CSV Bank Importer	25/03/2022	kim@pamilyaaccounta nts.com.au	Bank Statement	Sold 600 OZL @ 19.2900		11,478.51	11,478.51
09/12/2020	CSV Bank Importer	24/03/2022	kim@pamilyaaccounta nts.com.au	Bank Statement	Dep ANZCIA 012012 215284733 12594675		(11,478.51)	0.00
14/01/2021	CSV Bank Importer	25/03/2022	kim@pamilyaaccounta nts.com.au	Bank Statement	Bght 100 MQG @ 138.382		(13,950.98)	(13,950.98)
14/01/2021	CSV Bank Importer	25/03/2022	kim@pamilyaaccounta nts.com.au	Bank Statement	Bght 2000 MCP @ 1.3950		(2,872.50)	(16,823.48)
18/01/2021	CSV Bank Importer	24/03/2022	kim@pamilyaaccounta nts.com.au	Bank Statement	WdI ANZCIA 012012 215284733 3028834		2,872.50	(13,950.98)
18/01/2021	CSV Bank Importer	24/03/2022	kim@pamilyaaccounta nts.com.au	Bank Statement	WdI ANZCIA 012012 215284733 3028682		13,950.98	0.00
22/01/2021	CSV Bank Importer	19/05/2022	michelle@pamilyaacco untants.com.au	Bank Statement	JNL847698 Derivative Journal		(0.17)	(0.17)
22/01/2021	CSV Bank Importer	24/03/2022		Bank Statement	WdI ANZCIA 012012 215284733		0.17	0.00

Transaction Date	Transaction Source	Processed Date	Last Modified By	Transaction Type	Description	Units	Amount \$	Balance \$
			ntants.com.au		14239170			
22/01/2021	CSV Bank Importer	25/03/2022	kim@pamilyaaccounta nts.com.au	Bank Statement	Sold 300 WPL @ 23.5000 (Contract Cancelled)		7,032.40	7,032.40
22/01/2021	CSV Bank Importer	25/03/2022	kim@pamilyaaccounta nts.com.au	Bank Statement	Cancel Contract 13145994 WPL (300 WPL @ 23.5000)		(7,032.40)	0.00
22/01/2021	CSV Bank Importer	25/03/2022	kim@pamilyaaccounta nts.com.au	Bank Statement	Sold 300 WPL @ 23.5000		6,967.50	6,967.50
22/01/2021	CSV Bank Importer	25/03/2022	kim@pamilyaaccounta nts.com.au	Bank Statement	Sold 100 WPL @ 26.3600		2,553.50	9,521.00
22/01/2021	CSV Bank Importer	25/03/2022	kim@pamilyaaccounta nts.com.au	Bank Statement	Bght 2500 RZI @ 1.2800		(3,282.50)	6,238.50
25/01/2021	CSV Bank Importer	24/03/2022	kim@pamilyaaccounta nts.com.au	Bank Statement	Dep ANZCIA 012012 215284733 13146014		(6,967.50)	(729.00)
27/01/2021	CSV Bank Importer	24/03/2022	kim@pamilyaaccounta nts.com.au	Bank Statement	Dep ANZCIA 012012 215284733 3159936		(2,553.50)	(3,282.50)
27/01/2021	CSV Bank Importer	24/03/2022	kim@pamilyaaccounta nts.com.au	Bank Statement	WdI ANZCIA 012012 215284733 3160172		3,282.50	0.00
10/02/2021	CSV Bank Importer	19/05/2022	michelle@pamilyaacco untants.com.au	Bank Statement	JNL896083 Derivative Journal		(3,805.80)	(3,805.80)
10/02/2021	CSV Bank Importer	24/03/2022	kim@pamilyaaccounta nts.com.au	Bank Statement	WdI ANZCIA 012012 215284733 14641784		3,805.80	0.00
11/02/2021	CSV Bank Importer	19/05/2022	michelle@pamilyaacco untants.com.au	Bank Statement	JNL897083 Derivative Journal		(711.10)	(711.10)
11/02/2021	CSV Bank Importer	24/03/2022	kim@pamilyaaccounta nts.com.au	Bank Statement	WdI ANZCIA 012012 215284733 14673007		711.10	0.00
12/02/2021	CSV Bank Importer	19/05/2022	michelle@pamilyaacco untants.com.au	Bank Statement	JNL919960 Derivative Journal		4,791.26	4,791.26
12/02/2021	CSV Bank Importer	24/03/2022	kim@pamilyaaccounta nts.com.au	Bank Statement	Dep ANZCIA 012012 215284733 147401 0		(4,791.26)	0.00
17/03/2021	CSV Bank Importer	25/03/2022	kim@pamilyaaccounta nts.com.au	Bank Statement	Bght 3000 BTH @ 0.9300		(2,823.00)	(2,823.00)
18/03/2021	CSV Bank Importer	25/03/2022	kim@pamilyaaccounta nts.com.au	Bank Statement	JNL959982 AFL Entitlement Fee		(10.00)	(2,833.00)
18/03/2021	CSV Bank Importer	25/03/2022	kim@pamilyaaccounta nts.com.au	Bank Statement	JNL959983 AFL Entitlement		(2,000.00)	(4,833.00)
18/03/2021	CSV Bank Importer	24/03/2022	kim@pamilyaaccounta nts.com.au	Bank Statement	WdI ANZCIA 012012 215284733 15329680		2,010.00	(2,823.00)
19/03/2021	CSV Bank Importer	19/05/2022	michelle@pamilyaacco untants.com.au	Bank Statement	JNL960360 Derivative Journal		(0.06)	(2,823.06)
19/03/2021	CSV Bank Importer	24/03/2022	kim@pamilyaaccounta nts.com.au	Bank Statement	WdI ANZCIA 012012 215284733 15343232		0.06	(2,823.00)

Transaction Date	Transaction Source	Processed Date	Last Modified By	Transaction Type	Description	Units	Amount \$	Balance \$
19/03/2021	CSV Bank Importer	24/03/2022	kim@pamilyaaccounta nts.com.au	Bank Statement	WdI ANZCIA 012012 215284733 C14006570		2,823.00	0.00
19/03/2021	CSV Bank Importer	25/03/2022	kim@pamilyaaccounta nts.com.au	Bank Statement	Sold 100 MQG @ 144.000		14,281.20	14,281.20
22/03/2021	CSV Bank Importer	24/03/2022	kim@pamilyaaccounta nts.com.au	Bank Statement	Dep ANZCIA 012012 215284733 14035588		(14,281.20)	0.00
06/04/2021	CSV Bank Importer	25/03/2022	kim@pamilyaaccounta nts.com.au	Bank Statement	Sold 2500 RZI @ 1.700		4,167.50	4,167.50
08/04/2021	CSV Bank Importer	24/03/2022	kim@pamilyaaccounta nts.com.au	Bank Statement	Dep ANZCIA 012012 215284733 4199534		(4,167.50)	0.00
16/04/2021	CSV Bank Importer	25/03/2022	kim@pamilyaaccounta nts.com.au	Bank Statement	Bght 400 ALU @ 29.8500		(12,022.50)	(12,022.50)
19/04/2021	CSV Bank Importer	19/05/2022	michelle@pamilyaacco untants.com.au	Bank Statement	JNL996275 Derivative Journal		(2,638.41)	(14,660.91)
19/04/2021	CSV Bank Importer	24/03/2022	kim@pamilyaaccounta nts.com.au	Bank Statement	WdI ANZCIA 012012 215284733 15717238		2,638.41	(12,022.50)
19/04/2021	CSV Bank Importer	25/03/2022	kim@pamilyaaccounta nts.com.au	Bank Statement	Sold 2000 RZI @ 1.8500		3,617.50	(8,405.00)
19/04/2021	CSV Bank Importer	25/03/2022	kim@pamilyaaccounta nts.com.au	Bank Statement	Bght 1500 IGO @ 7.0200 (Contract Cancelled)		(10,616.88)	(19,021.88)
19/04/2021	CSV Bank Importer	25/03/2022	kim@pamilyaaccounta nts.com.au	Bank Statement	Cancel Contract 14355492 IGO (1500 IGO @ 7.0200)		10,616.88	(8,405.00)
20/04/2021	CSV Bank Importer	24/03/2022	kim@pamilyaaccounta nts.com.au	Bank Statement	WdI ANZCIA 012012 215284733 15737247		168.30	(8,236.70)
20/04/2021	CSV Bank Importer	24/03/2022	kim@pamilyaaccounta nts.com.au	Bank Statement	WdI ANZCIA 012012 215284733 4345243		12,022.50	3,785.80
20/04/2021	CSV Bank Importer	19/05/2022	michelle@pamilyaacco untants.com.au	Bank Statement	JNL998076 Derivative Journal		(168.30)	3,617.50
21/04/2021	CSV Bank Importer	19/05/2022	michelle@pamilyaacco untants.com.au	Bank Statement	JNL999207 Derivative Journal		848.58	4,466.08
21/04/2021	CSV Bank Importer	24/03/2022	kim@pamilyaaccounta nts.com.au	Bank Statement	Dep ANZCIA 012012 215284733 15756605		(848.58)	3,617.50
21/04/2021	CSV Bank Importer	24/03/2022	kim@pamilyaaccounta nts.com.au	Bank Statement	Dep ANZCIA 012012 215284733 14352050		(3,617.50)	0.00
22/04/2021	CSV Bank Importer	19/05/2022	michelle@pamilyaacco untants.com.au	Bank Statement	JNL1000282 Derivative Journal		347.82	347.82
22/04/2021	CSV Bank Importer	24/03/2022	kim@pamilyaaccounta nts.com.au	Bank Statement	Dep ANZCIA 012012 215284733 15776185		(347.82)	0.00
23/04/2021	CSV Bank Importer	24/03/2022	kim@pamilyaaccounta nts.com.au	Bank Statement	WdI ANZCIA 012012 215284733 15795101		249.72	249.72
23/04/2021	CSV Bank Importer	19/05/2022		Bank Statement	JNL1001671 Derivative Journal		(249.72)	0.00

Transaction Date	Transaction Source	Processed Date	Last Modified By	Transaction Type	Description	Units	Amount \$	Balance \$
			countants.com.au					
26/04/2021	CSV Bank Importer	24/03/2022	kim@pamilyaaccounta nts.com.au	Bank Statement	WdI ANZCIA 012012 215284733 15812706		164.52	164.52
26/04/2021	CSV Bank Importer	19/05/2022	michelle@pamilyaacco untants.com.au	Bank Statement	JNL1002653 Derivative Journal		(164.52)	0.00
27/04/2021	CSV Bank Importer	24/03/2022	kim@pamilyaaccounta nts.com.au	Bank Statement	WdI ANZCIA 012012 215284733 15829480		25.38	25.38
27/04/2021	CSV Bank Importer	19/05/2022	michelle@pamilyaacco untants.com.au	Bank Statement	JNL1003970 Derivative Journal		(25.38)	0.00
28/04/2021	CSV Bank Importer	24/03/2022	kim@pamilyaaccounta nts.com.au	Bank Statement	WdI ANZCIA 012012 215284733 15845135		169.08	169.08
28/04/2021	CSV Bank Importer	19/05/2022	michelle@pamilyaacco untants.com.au	Bank Statement	JNL1004869 Derivative Journal		(169.08)	0.00
29/04/2021	CSV Bank Importer	24/03/2022	kim@pamilyaaccounta nts.com.au	Bank Statement	WdI ANZCIA 012012 215284733 15862871		214.62	214.62
29/04/2021	CSV Bank Importer	19/05/2022	michelle@pamilyaacco untants.com.au	Bank Statement	JNL1006117 Derivative Journal		(214.62)	0.00
30/04/2021	CSV Bank Importer	24/03/2022	kim@pamilyaaccounta nts.com.au	Bank Statement	WdI ANZCIA 012012 215284733 15879936		323.40	323.40
30/04/2021	CSV Bank Importer	19/05/2022	michelle@pamilyaacco untants.com.au	Bank Statement	JNL1007143 Derivative Journal		(323.40)	0.00
03/05/2021	CSV Bank Importer	24/03/2022	kim@pamilyaaccounta nts.com.au	Bank Statement	Dep ANZCIA 012012 215284733 15897834		(115.86)	(115.86)
03/05/2021	CSV Bank Importer	19/05/2022	michelle@pamilyaacco untants.com.au	Bank Statement	JNL1008314 Derivative Journal		115.86	0.00
04/05/2021	CSV Bank Importer	24/03/2022	kim@pamilyaaccounta nts.com.au	Bank Statement	Dep ANZCIA 012012 215284733 15915112		(620.70)	(620.70)
04/05/2021	CSV Bank Importer	19/05/2022	michelle@pamilyaacco untants.com.au	Bank Statement	JNL1009329 Derivative Journal		620.70	0.00
05/05/2021	CSV Bank Importer	24/03/2022	kim@pamilyaaccounta nts.com.au	Bank Statement	Dep ANZCIA 012012 215284733 15933867		(506.46)	(506.46)
05/05/2021	CSV Bank Importer	20/05/2022	michelle@pamilyaacco untants.com.au	Bank Statement	JNL1010664 Derivative Journal		506.46	0.00
05/05/2021	CSV Bank Importer	25/03/2022	kim@pamilyaaccounta nts.com.au	Bank Statement	Bght 100 IGO @ 7.6600		(7,742.50)	(7,742.50)
05/05/2021	CSV Bank Importer	25/03/2022	kim@pamilyaaccounta nts.com.au	Bank Statement	Bght 2500 RZI @ 1.4400		(3,682.50)	(11,425.00)
05/05/2021	CSV Bank Importer	25/03/2022	kim@pamilyaaccounta nts.com.au	Bank Statement	Sold 2371 AFL @ 0.6500		1,508.15	(9,916.85)
06/05/2021	CSV Bank Importer	24/03/2022	kim@pamilyaaccounta nts.com.au	Bank Statement	Dep ANZCIA 012012 215284733 15955326		(240.86)	(10,157.71)

Transaction Date	Transaction Source	Processed Date	Last Modified By	Transaction Type	Description	Units	Amount \$	Balance \$
06/05/2021	CSV Bank Importer	20/05/2022	michelle@pamilyaacco untants.com.au	Bank Statement	JNL1012527 Derivative Journal		240.86	(9,916.85)
06/05/2021	CSV Bank Importer	25/03/2022	kim@pamilyaaccounta nts.com.au	Bank Statement	Sold 1629 AFL @ 0.6500		1,058.85	(8,858.00)
07/05/2021	CSV Bank Importer	24/03/2022	kim@pamilyaaccounta nts.com.au	Bank Statement	Dep ANZCIA 012012 215284733 15971955		(250.08)	(9,108.08)
07/05/2021	CSV Bank Importer	24/03/2022	kim@pamilyaaccounta nts.com.au	Bank Statement	Dep ANZCIA 012012 215284733 14563495		(1,508.15)	(10,616.23)
07/05/2021	CSV Bank Importer	24/03/2022	kim@pamilyaaccounta nts.com.au	Bank Statement	WdI ANZCIA 012012 215284733 4561981		3,682.50	(6,933.73)
07/05/2021	CSV Bank Importer	24/03/2022	kim@pamilyaaccounta nts.com.au	Bank Statement	WdI ANZCIA 012012 215284733 4561882		7,742.50	808.77
07/05/2021	michelle@pamilyaacco untants.com.au	20/05/2022	michelle@pamilyaacco untants.com.au	Bank Statement	interactive JNL1013787 Derivate Journal		250.08	1,058.85
10/05/2021	CSV Bank Importer	24/03/2022	kim@pamilyaaccounta nts.com.au	Bank Statement	Dep ANZCIA 012012 215284733 4579563		(1,058.85)	0.00
10/05/2021	CSV Bank Importer	24/03/2022	kim@pamilyaaccounta nts.com.au	Bank Statement	Dep ANZCIA 012012 215284733 15996107		(236.58)	(236.58)
10/05/2021	CSV Bank Importer	19/05/2022	michelle@pamilyaacco untants.com.au	Bank Statement	JNL1015040 Derivative Journal		236.58	0.00
11/05/2021	CSV Bank Importer	24/03/2022	kim@pamilyaaccounta nts.com.au	Bank Statement	Dep ANZCIA 012012 215284733 16015743		(72.00)	(72.00)
11/05/2021	CSV Bank Importer	19/05/2022	michelle@pamilyaacco untants.com.au	Bank Statement	JNL1016901 Derivative Journal		72.00	0.00
12/05/2021	CSV Bank Importer	24/03/2022	kim@pamilyaaccounta nts.com.au	Bank Statement	Dep ANZCIA 012012 215284733 16037171		(123.84)	(123.84)
12/05/2021	CSV Bank Importer	19/05/2022	michelle@pamilyaacco untants.com.au	Bank Statement	JNL1018436 Derivative Journal		123.84	0.00
13/05/2021	CSV Bank Importer	24/03/2022	kim@pamilyaaccounta nts.com.au	Bank Statement	Dep ANZCIA 012012 215284733 16056918		(65.46)	(65.46)
13/05/2021	CSV Bank Importer	19/05/2022	michelle@pamilyaacco untants.com.au	Bank Statement	JNL1019776 Derivative Journal		65.46	0.00
14/05/2021	CSV Bank Importer	24/03/2022	kim@pamilyaaccounta nts.com.au	Bank Statement	Dep ANZCIA 012012 215284733 16075531		(87.60)	(87.60)
14/05/2021	CSV Bank Importer	19/05/2022	michelle@pamilyaacco untants.com.au	Bank Statement	JNL1020973 Derivative Journal		87.60	0.00
17/05/2021	CSV Bank Importer	24/03/2022	kim@pamilyaaccounta nts.com.au	Bank Statement	WdI ANZCIA 012012 215284733 16093346		50.10	50.10
17/05/2021	CSV Bank Importer	19/05/2022	michelle@pamilyaacco untants.com.au	Bank Statement	JNL1021901 Derivative Journal		(50.10)	0.00
18/05/2021	CSV Bank Importer	24/03/2022	kim@pamilyaaccou	Bank Statement	WdI ANZCIA 012012 215284733		100.50	100.50

Transaction Date	Transaction Source	Processed Date	Last Modified By	Transaction Type	Description	Units	Amount \$	Balance \$
			ntants.com.au		16111129			
18/05/2021	CSV Bank Importer	19/05/2022	michelle@pamilyaacco untants.com.au	Bank Statement	JNL1022909 Derivative Journal		(100.50)	0.00
19/05/2021	CSV Bank Importer	24/03/2022	kim@pamilyaaccounta nts.com.au	Bank Statement	Dep ANZCIA 012012 215284733 16128624		(60.90)	(60.90)
19/05/2021	CSV Bank Importer	19/05/2022	michelle@pamilyaacco untants.com.au	Bank Statement	JNL1023801 Derivative Journal		60.90	0.00
20/05/2021	CSV Bank Importer	24/03/2022	kim@pamilyaaccounta nts.com.au	Bank Statement	WdI ANZCIA 012012 215284733 16146536		75.60	75.60
20/05/2021	michelle@pamilyaacco untants.com.au	20/05/2022	michelle@pamilyaacco untants.com.au	Bank Statement	Interactive JNL1026151 Derivative Journal		(75.60)	0.00
21/05/2021	CSV Bank Importer	24/03/2022	kim@pamilyaaccounta nts.com.au	Bank Statement	Dep ANZCIA 012012 215284733 16164337		(716.10)	(716.10)
21/05/2021	CSV Bank Importer	19/05/2022	michelle@pamilyaacco untants.com.au	Bank Statement	JNL1027143 Derivative Journal		716.10	0.00
31/05/2021	CSV Bank Importer	25/03/2022	kim@pamilyaaccounta nts.com.au	Bank Statement	Sold 1400 PFP @ 3.5600		4,901.50	4,901.50
31/05/2021	CSV Bank Importer	25/03/2022	kim@pamilyaaccounta nts.com.au	Bank Statement	Bght 3000 MME @ 1.4790		(4,519.57)	381.93
01/06/2021	CSV Bank Importer	24/03/2022	kim@pamilyaaccounta nts.com.au	Bank Statement	WdI ANZCIA 012012 215284733 16280973		2,899.03	3,280.96
01/06/2021	CSV Bank Importer	20/05/2022	michelle@pamilyaacco untants.com.au	Bank Statement	JNL1037395 Derivative Journal		(2,899.03)	381.93
02/06/2021	CSV Bank Importer	24/03/2022	kim@pamilyaaccounta nts.com.au	Bank Statement	Dep ANZCIA 012012 215284733 14861609		(4,901.50)	(4,519.57)
02/06/2021	CSV Bank Importer	24/03/2022	kim@pamilyaaccounta nts.com.au	Bank Statement	WdI ANZCIA 012012 215284733 16298478		157.12	(4,362.45)
02/06/2021	CSV Bank Importer	19/05/2022	michelle@pamilyaacco untants.com.au	Bank Statement	JNL1038742 Derivative Journal		(157.12)	(4,519.57)
02/06/2021	CSV Bank Importer	24/03/2022	kim@pamilyaaccounta nts.com.au	Bank Statement	WdI ANZCIA 012012 215284733 4861706		4,519.57	0.00
03/06/2021	CSV Bank Importer	24/03/2022	kim@pamilyaaccounta nts.com.au	Bank Statement	Dep ANZCIA 012012 215284733 16314208		(3,162.08)	(3,162.08)
03/06/2021	CSV Bank Importer	20/05/2022	michelle@pamilyaacco untants.com.au	Bank Statement	JNL1039832 Derivative Journal		3,162.08	0.00
24/06/2021	CSV Bank Importer	25/03/2022	kim@pamilyaaccounta nts.com.au	Bank Statement	Sold 250 SSO @ 18.2900 (Auto reprocessed due to distribution entered / deleted on 30/06/2021)		4,539.50	4,539.50
25/06/2021	CSV Bank Importer	25/03/2022	kim@pamilyaaccounta nts.com.au	Bank Statement	Sold 3000 BTH @ 1.1300		3,357.00	7,896.50
25/06/2021	CSV Bank Importer	25/03/2022	kim@pamilyaaccou	Bank Statement	Bght 1250 A2M @ 6.3700		(8,045.00)	(148.50)

Transaction Date	Transaction Source	Processed Date	Last Modified By	Transaction Type	Description	Units	Amount \$	Balance \$
			ntants.com.au					
28/06/2021	CSV Bank Importer	24/03/2022	kim@pamilyaaccounta nts.com.au	Bank Statement	Dep ANZCIA 012012 215284733 5145768		(4,539.50)	(4,688.00)
29/06/2021	CSV Bank Importer	24/03/2022	kim@pamilyaaccounta nts.com.au	Bank Statement	Dep ANZCIA 012012 215284733 5148655		(3,357.00)	(8,045.00)
29/06/2021	CSV Bank Importer	24/03/2022	kim@pamilyaaccounta nts.com.au	Bank Statement	WdI ANZCIA 012-012 215284733 15154546		8,045.00	0.00
29/06/2021	kim@pamilyaaccounta nts.com.au	25/03/2022	kim@pamilyaaccounta nts.com.au	Bank Statement	Sold 7500 AFL @ 0.58		4,267.50	4,267.50
							4,267.50	4,267.50
<u>SAXO AUD (S</u>								
01/07/2020	Opening Balance				Opening Balance			19,167.77
05/10/2020	michelle@pamilyaacco untants.com.au	20/05/2022	michelle@pamilyaacco untants.com.au	Bank Statement	corp action STW		13.07	19,180.84
25/02/2021	michelle@pamilyaacco untants.com.au	20/05/2022	michelle@pamilyaacco untants.com.au	Bank Statement	corp action STW		56.02	19,236.86
05/04/2021	michelle@pamilyaacco untants.com.au	20/05/2022	michelle@pamilyaacco untants.com.au	Bank Statement	corp action STW		(4.43)	19,232.43
16/04/2021	michelle@pamilyaacco untants.com.au	20/05/2022	michelle@pamilyaacco untants.com.au	Bank Statement	corp action STW		13.95	19,246.38
16/06/2021	Bank Data Service	17/06/2021		Bank Statement	SAME DAY DEPOSIT /36000/111457JENBERS PT RD [withdrawal]		(19,000.00)	246.38
							(18,921.39)	246.38
<u>SAXO USD (S</u>	<u>SAXOUSD)</u>							
01/07/2020	Opening Balance				Opening Balance			10,887.20
01/07/2020	michelle@pamilyaacco untants.com.au	21/03/2022	michelle@pamilyaacco untants.com.au	Bank Statement	Client custody fee shares Jun 2020 (USD 7.85 / 0.6895)		(11.39)	10,875.81
22/07/2020	michelle@pamilyaacco untants.com.au	21/03/2022	michelle@pamilyaacco untants.com.au	Bank Statement	corp action CMCSA (USD -29.72 / 0.7152)		41.55	10,917.36
31/07/2020	michelle@pamilyaacco untants.com.au	21/03/2022	michelle@pamilyaacco untants.com.au	Bank Statement	corp action QQQ (USD -53.37 / 0.7213)		73.99	10,991.35
03/08/2020	michelle@pamilyaacco untants.com.au	21/03/2022	michelle@pamilyaacco untants.com.au	Bank Statement	client custody fee shares Jul (USD 8.53 / 0.7213)		(11.83)	10,979.52
01/09/2020	michelle@pamilyaacco untants.com.au	21/03/2022	michelle@pamilyaacco untants.com.au	Bank Statement	client custody fee shares Aug (USD 8.91 / 0.7412)		(12.02)	10,967.50
29/09/2020	michelle@pamilyaacco untants.com.au	21/03/2022	michelle@pamilyaacco untants.com.au	Bank Statement	Corporate action IJH (USD -89.93 / 0.7084)		126.95	11,094.45
01/10/2020	michelle@pamilyaac	21/03/2022		Bank Statement	client custody fee Sep (USD 8.49 / 0.7188)		(11.81)	11,082.64

For The Period 01 July 2020 - 30 June 2021

Transaction Date	Transaction Source	Processed Date	Last Modified By	Transaction Type	Description	Units	Amount \$	Balance \$
	countants.com.au		countants.com.au					
28/10/2020	michelle@pamilyaacco untants.com.au	21/03/2022	michelle@pamilyaacco untants.com.au	Bank Statement	corp action CMCSA (USD -29.72 / 0.7145)		41.60	11,124.24
02/11/2020	michelle@pamilyaacco untants.com.au	21/03/2022	michelle@pamilyaacco untants.com.au	Bank Statement	corp action QQQ (USD -48.84 / 0.7000)		69.77	11,194.01
02/11/2020	michelle@pamilyaacco untants.com.au	21/03/2022	michelle@pamilyaacco untants.com.au	Bank Statement	client custody fee Oct (USD 8.95 / 0.7000)		(12.79)	11,181.22
01/12/2020	michelle@pamilyaacco untants.com.au	21/03/2022	michelle@pamilyaacco untants.com.au	b Bank Statement	client custody fee Nov (USD 8.75 / 0.7368)		(11.88)	11,169.34
18/12/2020	michelle@pamilyaacco untants.com.au	21/03/2022	michelle@pamilyaacco untants.com.au	b Bank Statement	corp action IJH (USD -71.20 / 0.7594)		93.76	11,263.10
31/12/2020	michelle@pamilyaacco untants.com.au	21/03/2022	michelle@pamilyaacco untants.com.au	Bank Statement	corp action QQQ (USD -70.62 / 0.7702)		91.69	11,354.79
04/01/2021	michelle@pamilyaacco untants.com.au	21/03/2022	michelle@pamilyaacco untants.com.au	Bank Statement	client custody fee Dec (USD 9.94 / 0.7703)		(12.90)	11,341.89
27/01/2021	michelle@pamilyaacco untants.com.au	21/03/2022	michelle@pamilyaacco untants.com.au	Bank Statement	corp action CmCSA (USD -29.72 / 0.7736)		38.42	11,380.31
01/02/2021	michelle@pamilyaacco untants.com.au	21/03/2022	michelle@pamilyaacco untants.com.au	Bank Statement	client custody fee Jan (USD 10.28 / 0.7652)		(13.43)	11,366.88
01/03/2021	michelle@pamilyaacco untants.com.au	21/03/2022	michelle@pamilyaacco untants.com.au	Bank Statement	client custody fee Feb (USD 9.78 / 0.7745)		(12.63)	11,354.25
31/03/2021	michelle@pamilyaacco untants.com.au	21/03/2022	michelle@pamilyaacco untants.com.au	Bank Statement	corp action IJH (USD -72.02 / 0.7602)		94.74	11,448.99
01/04/2021	michelle@pamilyaacco untants.com.au	21/03/2022	michelle@pamilyaacco untants.com.au	Bank Statement	client custody fee Mar (USD 10.74 / 0.7543)		(14.24)	11,434.75
28/04/2021	michelle@pamilyaacco untants.com.au	21/03/2022	michelle@pamilyaacco untants.com.au	Bank Statement	corp action CMCSA (USD -32.30 / 0.7745)		41.70	11,476.45
30/04/2021	michelle@pamilyaacco untants.com.au	21/03/2022	michelle@pamilyaacco untants.com.au	Bank Statement	corp action QQQ (USD -49.65 / 0.7776)		63.85	11,540.30
03/05/2021	michelle@pamilyaacco untants.com.au	21/03/2022	michelle@pamilyaacco untants.com.au	Bank Statement	client custody fee Apr (USD 10.81 / 0.7714)		(14.01)	11,526.29
01/06/2021	michelle@pamilyaacco untants.com.au	21/03/2022	michelle@pamilyaacco untants.com.au	Bank Statement	client custody fee May (USD 11.10 / 0.7744)		(14.33)	11,511.96
16/06/2021	michelle@pamilyaacco untants.com.au	21/03/2022	michelle@pamilyaacco untants.com.au	Bank Statement	corp action IJH (USD -79.70 / 0.7694)		103.59	11,615.55
23/06/2021	michelle@pamilyaacco untants.com.au	21/03/2022	michelle@pamilyaacco untants.com.au	Bank Statement	shares IJH (USD -33,966.76 / 0.7545)		45,018.90	56,634.45
23/06/2021	michelle@pamilyaacco untants.com.au	21/03/2022	michelle@pamilyaacco untants.com.au	Bank Statement	shares NKTR (USD -5,122.55 / 0.7545)		6,789.33	63,423.78
	anano.oom.aa		unantoloomlaa				52,536.58	63,423.78

Transaction Date	Transaction Source	Processed Date	Last Modified By	Transaction Type	Description	Units	Amount \$	Balance
Distributions Re	eceivable (61800)							
APN AREIT F	<u>und (APN0008AU)</u>							
01/07/2020	Opening Balance				Opening Balance			89.69
10/07/2020	Bank Data Service	18/03/2022	michelle@pamilyaacco untants.com.au	Bank Statement	APNFM LTD CLRACC AREIT02777 Distrib 50		(89.69)	0.00
30/06/2021	michelle@pamilyaacco untants.com.au	21/03/2022	michelle@pamilyaacco untants.com.au	General Journal	APN AREIT Fund Distribution Received		89.69	89.69
			D.				0.00	89.69
	all Growth Companies Fur	<u>na (BN10101A</u>	<u>))</u>		On a sing Delayer			5 0 4 4 0 4
01/07/2020	Opening Balance	40/00/0000		Deal Otelessed	Opening Balance		(5.044.04)	5,241.64
15/07/2020	Bank Data Service	18/03/2022	michelle@pamilyaacco untants.com.au	Bank Statement	RBC IST Distr aubqB26G00000924 DVND 56		(5,241.64)	0.00
30/06/2021	michelle@pamilyaacco	21/03/2022	michelle@pamilyaacco	General Journal	Hyperion Small Growth Companies Fund		4,159.26	4,159.26
	untants.com.au		untants.com.au		Distribution Received		(1,082.38)	4,159.26
Bentham Ws	Global Income Fund (CSA	<u> 40038AU)</u>						
01/07/2020	Opening Balance				Opening Balance			71.29
14/07/2020	Bank Data Service	18/03/2022	michelle@pamilyaacco untants.com.au	Bank Statement	FPSL DISTRIBUTIO FPL DI 400220118 50		(71.29)	0.00
30/06/2021	michelle@pamilyaacco	21/03/2022	michelle@pamilyaacco	General Journal	Bentham Global Income Fund Distribution		109.70	109.70
	untants.com.au		untants.com.au		Received		38.41	109.70
Pimco Aust B	ond Fund - Wholesale (E	<u>TL0015AU)</u>						
01/07/2020	Opening Balance				Opening Balance			221.69
10/07/2020	Bank Data Service	15/03/2021	tax@finprof.com.au	Bank Statement	PIMCO Funds 300118718 DVND 56		(221.69)	0.00
30/06/2021	michelle@pamilyaacco untants.com.au	21/03/2022	michelle@pamilyaacco untants.com.au	General Journal	Pimco Australian Bond Fund Distribution Received		5.31	5.31
							(216.38)	5.31
PIMCO Globa	<u>I Bond Fd - Ws Class (ET</u>	<u>[L0018AU9)</u>						
01/07/2020	Opening Balance				Opening Balance			544.80
10/07/2020	Bank Data Service	15/03/2021	tax@finprof.com.au	Bank Statement	PIMCO Funds 300118718 DVND 56		(544.80)	0.00
30/06/2021	michelle@pamilyaacco untants.com.au	21/03/2022	michelle@pamilyaacco untants.com.au	General Journal	Pimco Global Bond Fund Distribution Received		25.90	25.90

Transaction Date	Transaction Source	Processed Date	Last Modified By	Transaction Type	Description	Units	Amount \$	Balance \$
							(518.90)	25.90
Fidelity Aust E	Equities Fund (FID0008AL	<u>(L</u>						
01/07/2020	Opening Balance				Opening Balance			1,376.84
16/07/2020	Bank Data Service	15/03/2021	tax@finprof.com.au	Bank Statement	FIL RESPONSIBLE FIL0003480453 50 [System Matched Income Data]		(1,376.84)	0.00
30/06/2021	michelle@pamilyaacco untants.com.au	21/03/2022	michelle@pamilyaacco(untants.com.au	General Journal	Fidelity Australian Equities Fund Distribution Received		1,192.07	1,192.07
							(184.77)	1,192.07
Greencape Hi	igh Conviction Fund (HOV	<u> V0035AU3)</u>						
30/06/2021	michelle@pamilyaacco untants.com.au	21/03/2022	michelle@pamilyaacco (untants.com.au	General Journal	Greencape High Conviction Fund Distribution Received		2,558.36	2,558.36
							2,558.36	2,558.36
IFP Global Fra	anchise (MAQ0404AU)							
01/07/2020	Opening Balance				Opening Balance			4,684.01
09/07/2020	Bank Data Service	18/03/2022	michelle@pamilyaacco I untants.com.au	Bank Statement	MIML 1 88889 13695 50		(4,684.01)	0.00
30/06/2021	michelle@pamilyaacco untants.com.au	21/03/2022	michelle@pamilyaacco(untants.com.au	General Journal	IFP Global Franchise Fund Distribution Fund		2,579.00	2,579.00
							(2,105.01)	2,579.00
Arrowstreet G	lobal Equity Fund (MAQ0	<u>464AU)</u>						
01/07/2020	Opening Balance				Opening Balance			3,357.79
09/07/2020	Bank Data Service	18/03/2022	michelle@pamilyaacco I untants.com.au	Bank Statement	MIML 1 88889 13693 50		(3,357.79)	0.00
30/06/2021	michelle@pamilyaacco untants.com.au	21/03/2022	michelle@pamilyaacco(untants.com.au	General Journal	Arrowstreet Global Equity Fund Distribution Received		6,981.45	6,981.45
							3,623.66	6,981.45
Platinum - Inte	ernational Fund (PLA0002	<u>2AU)</u>						
01/07/2020	Opening Balance				Opening Balance			793.31
14/07/2020	Bank Data Service	18/03/2022	michelle@pamilyaacco I untants.com.au	Bank Statement	PLATINUM INVEST PIF 68636CPAMdis20 50		(793.31)	0.00
30/06/2021	michelle@pamilyaacco untants.com.au	21/03/2022	michelle@pamilyaacco (untants.com.au	General Journal	Platinum International Fund Distribution Received		603.04	603.04
							(190.27)	603.04

Transaction Date	Transaction Source	Processed Date	Last Modified By	Transaction Type	Description	Units	Amount \$	Balance
Platinum - Asi	a Fund (PLA0004AU)							
01/07/2020	Opening Balance				Opening Balance			2,008.74
14/07/2020	Bank Data Service	18/03/2022	michelle@pamilyaacco untants.com.au	Bank Statement	PLATINUM INVEST PAF 68636CPAMdis20 50		(2,008.74)	0.00
30/06/2021	michelle@pamilyaacco untants.com.au	21/03/2022	michelle@pamilyaacco untants.com.au	General Journal	Platinum Asia Fund Distribution Received		4,359.59	4,359.59
Pendal Small	Comps Fund (RFA0819A	(16)					2,350.85	4,359.59
30/06/2021	michelle@pamilyaacco untants.com.au	,	michelle@pamilyaacco untants.com.au	General Journal	Pendal Smaller Companies Fund Distribution Received		2,747.83	2,747.83
	untants.com.au		untants.com.au		Received		2,747.83	2,747.83
Resolution Ca	p Glbl Prop Sec Fund (WI	<u>HT0015AU12)</u>						
01/07/2020	Opening Balance				Opening Balance			216.73
10/07/2020	Bank Data Service	18/03/2022	michelle@pamilyaacco untants.com.au	Bank Statement	RBC IST Distr aubqB26G0000086B DVND 56		(216.72)	0.01
30/06/2021	michelle@pamilyaacco untants.com.au	21/03/2022	michelle@pamilyaacco untants.com.au	General Journal	Resolution Capital Global Property Securities Fund Distribution Received		110.72	110.73
							(106.00)	110.73
Betashares Au	us Top20 Equity Yield Max	<u>x Fund (Mg Fd)</u>	- Trading Managed Fund	<u>Units (YMAX.AX)</u>				
01/07/2020	Opening Balance				Opening Balance			106.12
16/07/2020	michelle@pamilyaacco untants.com.au	19/05/2022		General Journal	bring in distribution reinvested Betashares		(106.12)	0.00
30/06/2021	michelle@pamilyaacco untants.com.au	19/05/2022	michelle@pamilyaacco untants.com.au	General Journal	distribution receivable for Betashares		94.14	94.14
							(11.98)	94.14
einvestment R	esidual Account (62550))						
Betashares Au	us Top20 Equity Yield Max	x Fund (Mg Fd)	- Trading Managed Fund	Units (YMAX.AX)				
01/07/2020	Opening Balance				Opening Balance			4.30
16/07/2020	michelle@pamilyaacco untants.com.au	19/05/2022		General Journal	bring in distribution reinvested Betashares		0.63	4.93
16/10/2020	michelle@pamilyaacco untants.com.au	19/05/2022	michelle@pamilyaacco untants.com.au	General Journal	Betashares distribution		(2.84)	2.09
19/01/2021	michelle@pamilyaacco untants.com.au	19/05/2022	michelle@pamilyaacco untants.com.au	General Journal	Betashares distribution reinvested		3.05	5.14

Transaction Date	Transaction Source	Processed Date	Last Modified By	Transaction Type	Description	Units	Amount \$	Balance \$
20/04/2021	michelle@pamilyaacco untants.com.au	19/05/2022	michelle@pamilyaacco untants.com.au	General Journal	Betashres reinvested		(2.93)	2.21
	untants.com.au		untants.com.au				(2.09)	2.21
erivatives (Opt	<u>tions, Hybrids, Future C</u>	ontracts) (723	<u>00)</u>					
Interactive Bro	okers US/AUD Portfolio (J	ENBSF_OPEN	POSITIONS)					
25/11/2020	CSV Bank Importer	19/05/2022	michelle@pamilyaacco untants.com.au	Bank Statement	JNL787800 Derivative Journal	1.00	1,923.03	1,923.03
27/11/2020	CSV Bank Importer	19/05/2022	michelle@pamilyaacco untants.com.au	Bank Statement	JNL788905 Derivative Journal	(0.25)	(480.76)	1,442.27
30/11/2020	CSV Bank Importer	19/05/2022	michelle@pamilyaacco untants.com.au	Bank Statement	JNL980008 Derivative Journal	(0.25)	(480.76)	961.51
01/12/2020	CSV Bank Importer	19/05/2022	michelle@pamilyaacco untants.com.au	Bank Statement	JNL791670 Derivative Journal	(0.25)	(480.76)	480.75
02/12/2020	CSV Bank Importer	19/05/2022	michelle@pamilyaacco untants.com.au	Bank Statement	JNL792716 Derivative Journal	(0.25)	(480.76)	(0.01)
03/12/2020	CSV Bank Importer	19/05/2022	michelle@pamilyaacco untants.com.au	Bank Statement	JNL793668 Derivative Journal	0.50	97.92	97.91
04/12/2020	CSV Bank Importer	19/05/2022	michelle@pamilyaacco untants.com.au	Bank Statement	JNL794709 Derivative Journal	0.50	195.12	293.03
07/12/2020	CSV Bank Importer	19/05/2022	michelle@pamilyaacco untants.com.au	Bank Statement	JNL795808 Derivative Journal	(1.00)	(293.04)	(0.01)
22/01/2021	CSV Bank Importer	19/05/2022	michelle@pamilyaacco untants.com.au	Bank Statement	JNL847698 Derivative Journal	0.01	0.17	0.16
10/02/2021	CSV Bank Importer	19/05/2022	michelle@pamilyaacco untants.com.au	Bank Statement	JNL896083 Derivative Journal	0.50	3,805.80	3,805.96
11/02/2021	CSV Bank Importer	19/05/2022	michelle@pamilyaacco untants.com.au	Bank Statement	JNL897083 Derivative Journal	0.50	711.10	4,517.06
12/02/2021	CSV Bank Importer	19/05/2022	michelle@pamilyaacco untants.com.au	Bank Statement	JNL919960 Derivative Journal	(1.00)	(4,516.90)	0.16
19/03/2021	CSV Bank Importer	19/05/2022	michelle@pamilyaacco untants.com.au	Bank Statement	JNL960360 Derivative Journal	0.01	0.06	0.22
19/04/2021	CSV Bank Importer	19/05/2022	michelle@pamilyaacco untants.com.au	Bank Statement	JNL996275 Derivative Journal	0.50	2,638.41	2,638.63
20/04/2021	CSV Bank Importer	19/05/2022	michelle@pamilyaacco untants.com.au	Bank Statement	JNL998076 Derivative Journal	0.50	168.30	2,806.93
21/04/2021	CSV Bank Importer	19/05/2022	michelle@pamilyaacco untants.com.au	Bank Statement	JNL999207 Derivative Journal	(0.50)	(2,638.41)	168.52
22/04/2021	CSV Bank Importer	19/05/2022	michelle@pamilyaacco untants.com.au	Bank Statement	JNL1000282 Derivative Journal	(0.50)	(168.30)	0.22

Transaction Date	Transaction Source	Processed Date	Last Modified By	Transaction Type	Description	Units	Amount \$	Balance \$
23/04/2021	CSV Bank Importer	19/05/2022	michelle@pamilyaacco untants.com.au	Bank Statement	JNL1001671 Derivative Journal	0.33	249.72	249.94
26/04/2021	CSV Bank Importer	19/05/2022	michelle@pamilyaacco untants.com.au	Bank Statement	JNL1002653 Derivative Journal	0.33	164.52	414.46
27/04/2021	CSV Bank Importer	19/05/2022	michelle@pamilyaacco untants.com.au	Bank Statement	JNL1003970 Derivative Journal	0.33	25.38	439.84
28/04/2021	CSV Bank Importer	19/05/2022	michelle@pamilyaacco untants.com.au	Bank Statement	JNL1004869 Derivative Journal	0.33	169.08	608.92
29/04/2021	CSV Bank Importer	19/05/2022	michelle@pamilyaacco untants.com.au	Bank Statement	JNL1006117 Derivative Journal	0.33	214.62	823.54
30/04/2021	CSV Bank Importer	19/05/2022	michelle@pamilyaacco untants.com.au	Bank Statement	JNL1007143 Derivative Journal	0.33	323.40	1,146.94
03/05/2021	CSV Bank Importer	19/05/2022	michelle@pamilyaacco untants.com.au	Bank Statement	JNL1008314 Derivative Journal	(0.33)	(249.72)	897.22
04/05/2021	CSV Bank Importer	19/05/2022	michelle@pamilyaacco untants.com.au	Bank Statement	JNL1009329 Derivative Journal	(0.33)	(323.40)	573.82
05/05/2021	CSV Bank Importer	20/05/2022	michelle@pamilyaacco untants.com.au	Bank Statement	JNL1010664 Derivative Journal	(0.10)	(65.04)	508.78
06/05/2021	CSV Bank Importer	20/05/2022	michelle@pamilyaacco untants.com.au	Bank Statement	JNL1012527 Derivative Journal	(0.10)	(65.04)	443.74
07/05/2021	michelle@pamilyaacco untants.com.au	20/05/2022	michelle@pamilyaacco untants.com.au	Bank Statement	interactive JNL1013787 Derivate Journal	(0.15)	(84.78)	358.96
10/05/2021	CSV Bank Importer	19/05/2022	michelle@pamilyaacco untants.com.au	Bank Statement	JNL1015040 Derivative Journal	(0.17)	(84.54)	274.42
11/05/2021	CSV Bank Importer	19/05/2022	michelle@pamilyaacco untants.com.au	Bank Statement	JNL1016901 Derivative Journal	(0.17)	(84.54)	189.88
12/05/2021	CSV Bank Importer	19/05/2022	michelle@pamilyaacco untants.com.au	Bank Statement	JNL1018436 Derivative Journal	(0.17)	(82.26)	107.62
13/05/2021	CSV Bank Importer	19/05/2022	michelle@pamilyaacco untants.com.au	Bank Statement	JNL1019776 Derivative Journal	(0.17)	(82.26)	25.36
14/05/2021	CSV Bank Importer	19/05/2022	michelle@pamilyaacco untants.com.au	Bank Statement	JNL1020973 Derivative Journal	(0.17)	(12.69)	12.67
17/05/2021	CSV Bank Importer	19/05/2022	michelle@pamilyaacco untants.com.au	Bank Statement	JNL1021901 Derivative Journal	1.00	50.10	62.77
18/05/2021	CSV Bank Importer	19/05/2022	michelle@pamilyaacco untants.com.au	Bank Statement	JNL1022909 Derivative Journal	0.50	100.50	163.27
19/05/2021	CSV Bank Importer	19/05/2022	michelle@pamilyaacco untants.com.au	Bank Statement	JNL1023801 Derivative Journal	(1.00)	(129.97)	33.30
20/05/2021	michelle@pamilyaacco untants.com.au	20/05/2022	michelle@pamilyaacco untants.com.au	Bank Statement	Interactive JNL1026151 Derivative Journal	0.01	75.60	108.90
21/05/2021	CSV Bank Importer	19/05/2022		Bank Statement	JNL1027143 Derivative Journal	(0.67)	(33.32)	75.58

Transaction Date	Transaction Source	Processed Date	Last Modified By	Transaction Type	Description	Units	Amount \$	Balance \$
			countants.com.au					
02/06/2021	CSV Bank Importer	19/05/2022	michelle@pamilyaacco untants.com.au	Bank Statement	JNL1038742 Derivative Journal	0.50	157.12	232.70
03/06/2021	CSV Bank Importer	20/05/2022	michelle@pamilyaacco untants.com.au	Bank Statement	JNL1039832 Derivative Journal	(0.51)	(232.72)	(0.02)
30/06/2021	Michelle Gargar	20/05/2022		System Journal	Revaluation - 30/06/2019 @ \$22,276.840000 (Exit) - 0.500000 Units on hand		10,981.32	10,981.30
30/06/2021	Michelle Gargar	20/05/2022		System Journal	Revaluation - 30/06/2021 @ \$0.000000 - 0.000000 Units on hand		(10,981.30)	0.00
						0.00	0.00	0.00
Short Open P	ositions (JENBSF_SHOF	RTOPENPOSI)						
01/06/2021	CSV Bank Importer	20/05/2022	michelle@pamilyaacco untants.com.au	Bank Statement	JNL1037395 Derivative Journal	3.00	2,899.03	2,899.03
30/06/2021	Michelle Gargar	20/05/2022		System Journal	Revaluation - 30/06/2021 @ \$898.660000 (Exit) - 3.000000 Units on hand		(203.05)	2,695.98
						3.00	2,695.98	2,695.98
lanaged Invest	ments (Australian) (747	<u>700)</u>						
<u>APN AREIT F</u>	und (APN0008AU)							
01/07/2020	Opening Balance				Opening Balance	12,895.96		16,469.43
31/03/2021	SYSTEM	30/03/2021		System Journal	Revaluation - 29/03/2021 @ \$1.412800 (Exit) - 12,895.960000 Units on hand		1,749.98	18,219.41
30/04/2021	SYSTEM	29/04/2021		System Journal	Revaluation - 27/04/2021 @ \$1.450200 (Exit) - 12,895.960000 Units on hand		482.31	18,701.72
31/05/2021	SYSTEM	30/05/2021		System Journal	Revaluation - 27/05/2021 @ \$1.462800 (Exit) - 12,895.960000 Units on hand		162.49	18,864.21
30/06/2021	Michelle Gargar	20/05/2022		System Journal	Revaluation - 30/06/2021 @ \$1.535200 (Custom) - 12,895.960000 Units on hand		933.67	19,797.88
						12,895.96	3,328.45	19,797.88
Hyperion Sma	all Growth Companies Fu	nd (BNT0101AL	<u>1)</u>					
01/07/2020	Opening Balance				Opening Balance	9,584.57		45,850.65
31/03/2021	SYSTEM	30/03/2021		System Journal	Revaluation - 29/03/2021 @ \$5.153800 (Exit) - 9,584.566500 Units on hand		3,546.29	49,396.94
30/04/2021	SYSTEM	29/04/2021		System Journal	Revaluation - 28/04/2021 @ \$5.605900 (Exit) - 9,584.566500 Units on hand		4,333.18	53,730.12
31/05/2021	SYSTEM	30/05/2021		System Journal	Revaluation - 27/05/2021 @ \$5.412400		(1,854.61)	51,875.51

Transaction Date	Transaction Source	Processed Date	Last Modified By	Transaction Type	Description	Units	Amount \$	Balance \$
					(Exit) - 9,584.566500 Units on hand			
30/06/2021	Michelle Gargar	20/05/2022		System Journal	Revaluation - 30/06/2021 @ \$5.428700 (Custom) - 9,584.566500 Units on hand		156.23	52,031.74
						9,584.57	6,181.09	52,031.74
Bentham Ws (Global Income Fund (CS	<u>A0038AU)</u>						
01/07/2020	Opening Balance				Opening Balance	9,665.62		9,727.48
31/03/2021	SYSTEM	30/03/2021		System Journal	Revaluation - 26/03/2021 @ \$1.086000 (Exit) - 9,665.620000 Units on hand		769.38	10,496.86
30/04/2021	SYSTEM	29/04/2021		System Journal	Revaluation - 27/04/2021 @ \$1.077500 (Exit) - 9,665.620000 Units on hand		(82.15)	10,414.71
31/05/2021	SYSTEM	30/05/2021		System Journal	Revaluation - 26/05/2021 @ \$1.068600 (Exit) - 9,665.620000 Units on hand		(86.03)	10,328.68
30/06/2021	Michelle Gargar	20/05/2022		System Journal	Revaluation - 30/06/2021 @ \$1.049800 (Custom) - 9,665.620000 Units on hand		(181.71)	10,146.97
						9,665.62	419.49	10,146.97
Pimco Aust Bo	ond Fund - Wholesale (E	<u>TL0015AU)</u>						
01/07/2020	Opening Balance				Opening Balance	10,607.06		10,855.26
31/03/2021	SYSTEM	30/03/2021		System Journal	Revaluation - 29/03/2021 @ \$0.984000 (Exit) - 10,607.055100 Units on hand		(417.92)	10,437.34
30/04/2021	SYSTEM	29/04/2021		System Journal	Revaluation - 28/04/2021 @ \$0.986600 (Exit) - 10,607.055100 Units on hand		27.58	10,464.92
31/05/2021	SYSTEM	30/05/2021		System Journal	Revaluation - 27/05/2021 @ \$0.993000 (Exit) - 10,607.055100 Units on hand		67.89	10,532.81
30/06/2021	Michelle Gargar	20/05/2022		System Journal	Revaluation - 30/06/2021 @ \$0.994400 (Custom) - 10,607.055100 Units on hand		14.85	10,547.66
						10,607.06	(307.60)	10,547.66
PIMCO Globa	<u>I Bond Fd - Ws Class (E</u>	<u>TL0018AU9)</u>						
01/07/2020	Opening Balance				Opening Balance	20,126.80		20,525.31
31/03/2021	SYSTEM	30/03/2021		System Journal	Revaluation - 29/03/2021 @ \$0.992900 (Exit) - 20,126.798800 Units on hand		(541.41)	19,983.90
30/04/2021	SYSTEM	29/04/2021		System Journal	Revaluation - 28/04/2021 @ \$0.994300 (Exit) - 20,126.798800 Units on hand		28.18	20,012.08
31/05/2021	SYSTEM	30/05/2021		System Journal	Revaluation - 27/05/2021 @ \$0.995700 (Exit) - 20,126.798800 Units on hand		28.17	20,040.25
30/06/2021	Michelle Gargar	20/05/2022		System Journal	Revaluation - 30/06/2021 @ \$0.998400 (Custom) - 20,126.798800 Units on hand		54.35	20,094.60

For The Period 01 July 2020 - 30 June 2021

Transaction Date	Transaction Source	Processed Date	Last Modified By	Transaction Type	Description	Units	Amount \$	Balance \$
						20,126.80	(430.71)	20,094.60
Fidelity Aust E	Equities Fund (FID0008A	<u>U)</u>						
01/07/2020	Opening Balance				Opening Balance	858.06		28,007.94
31/03/2021	SYSTEM	30/03/2021		System Journal	Revaluation - 29/03/2021 @ \$36.777000 (Exit) - 858.060000 Units on hand		3,548.93	31,556.87
30/04/2021	SYSTEM	29/04/2021		System Journal	Revaluation - 28/04/2021 @ \$38.646500 (Exit) - 858.060000 Units on hand		1,604.15	33,161.02
31/05/2021	SYSTEM	30/05/2021		System Journal	Revaluation - 27/05/2021 @ \$39.050600 (Exit) - 858.060000 Units on hand		346.74	33,507.76
30/06/2021	Michelle Gargar	20/05/2022		System Journal	Revaluation - 30/06/2021 @ \$39.031500 (Custom) - 858.060000 Units on hand		(16.39)	33,491.37
						858.06	5,483.43	33,491.37
Greencape Hig	gh Conviction Fund (HO)	<u>W0035AU3)</u>						
01/07/2020	Opening Balance				Opening Balance	20,785.70		29,341.09
31/03/2021	SYSTEM	30/03/2021		System Journal	Revaluation - 29/03/2021 @ \$1.649000 (Exit) - 20,785.699400 Units on hand		4,934.53	34,275.62
30/04/2021	SYSTEM	29/04/2021		System Journal	Revaluation - 28/04/2021 @ \$1.702200 (Exit) - 20,785.699400 Units on hand		1,105.80	35,381.42
31/05/2021	SYSTEM	30/05/2021		System Journal	Revaluation - 27/05/2021 @ \$1.723500 (Exit) - 20,785.699400 Units on hand		442.73	35,824.15
30/06/2021	Michelle Gargar	20/05/2022		System Journal	Revaluation - 30/06/2021 @ \$1.653500 (Custom) - 20,785.699400 Units on hand		(1,455.00)	34,369.15
						20,785.70	5,028.06	34,369.15
IFP Global Fra	anchise (MAQ0404AU)							
01/07/2020	Opening Balance				Opening Balance	18,457.13		44,005.49
31/03/2021	SYSTEM	30/03/2021		System Journal	Revaluation - 29/03/2021 @ \$2.426100 (Exit) - 18,457.130000 Units on hand		773.35	44,778.84
30/04/2021	SYSTEM	29/04/2021		System Journal	Revaluation - 28/04/2021 @ \$2.452500 (Exit) - 18,457.130000 Units on hand		487.27	45,266.11
31/05/2021	SYSTEM	30/05/2021		System Journal	Revaluation - 27/05/2021 @ \$2.491800 (Exit) - 18,457.130000 Units on hand		725.37	45,991.48
30/06/2021	Michelle Gargar	20/05/2022		System Journal	Revaluation - 30/06/2021 @ \$2.438600 (Custom) - 18,457.130000 Units on hand		(981.92)	45,009.56
						18,457.13	1,004.07	45,009.56

Arrowstreet Global Equity Fund (MAQ0464AU)

Transaction Date	Transaction Source	Processed Date	Last Modified By	Transaction Type	Description	Units	Amount \$	Balance \$
01/07/2020	Opening Balance				Opening Balance	32,688.48		36,379.01
31/03/2021	SYSTEM	30/03/2021		System Journal	Revaluation - 29/03/2021 @ \$1.274100 (Exit) - 32,688.480000 Units on hand		5,269.38	41,648.39
30/04/2021	SYSTEM	29/04/2021		System Journal	Revaluation - 28/04/2021 @ \$1.310800 (Exit) - 32,688.480000 Units on hand		1,199.67	42,848.06
31/05/2021	SYSTEM	30/05/2021		System Journal	Revaluation - 27/05/2021 @ \$1.321800 (Exit) - 32,688.480000 Units on hand		359.57	43,207.63
30/06/2021	Michelle Gargar	20/05/2022		System Journal	Revaluation - 30/06/2021 @ \$1.164800 (Custom) - 32,688.480000 Units on hand		(5,132.09)	38,075.54
						32,688.48	1,696.53	38,075.54
Platinum - Inte	ernational Fund (PLA000	<u>2AU)</u>						
01/07/2020	Opening Balance				Opening Balance	9,413.58		17,346.40
31/03/2021	SYSTEM	30/03/2021		System Journal	Revaluation - 29/03/2021 @ \$2.187000 (Exit) - 9,413.580000 Units on hand		3,241.10	20,587.50
30/04/2021	SYSTEM	29/04/2021		System Journal	Revaluation - 28/04/2021 @ \$2.184000 (Exit) - 9,413.580000 Units on hand		(28.24)	20,559.26
31/05/2021	SYSTEM	30/05/2021		System Journal	Revaluation - 27/05/2021 @ \$2.234800 (Exit) - 9,413.580000 Units on hand		478.21	21,037.47
30/06/2021	Michelle Gargar	20/05/2022		System Journal	Revaluation - 30/06/2021 @ \$2.155300 (Custom) - 9,413.580000 Units on hand		(748.38)	20,289.09
						9,413.58	2,942.69	20,289.09
Platinum - Asi	<u>ia Fund (PLA0004AU)</u>							
01/07/2020	Opening Balance				Opening Balance	8,085.76		22,895.64
31/03/2021	SYSTEM	30/03/2021		System Journal	Revaluation - 29/03/2021 @ \$3.207600 (Exit) - 8,085.760000 Units on hand		3,040.24	25,935.88
30/04/2021	SYSTEM	29/04/2021		System Journal	Revaluation - 28/04/2021 @ \$3.212100 (Exit) - 8,085.760000 Units on hand		36.39	25,972.27
31/05/2021	SYSTEM	30/05/2021		System Journal	Revaluation - 27/05/2021 @ \$3.236700 (Exit) - 8,085.760000 Units on hand		198.91	26,171.18
30/06/2021	Michelle Gargar	20/05/2022		System Journal	Revaluation - 30/06/2021 @ \$2.722300 (Custom) - 8,085.760000 Units on hand		(4,159.32)	22,011.86
						8,085.76	(883.78)	22,011.86
Pendal Small	Comps Fund (RFA08194	<u>AU6)</u>						
01/07/2020	Opening Balance				Opening Balance	10,331.85		21,347.67
31/03/2021	SYSTEM	30/03/2021		System Journal	Revaluation - 29/03/2021 @ \$2.403400 (Exit) - 10,331.850000 Units on hand		3,483.90	24,831.57

Transaction Date	Transaction Source	Processed Date	Last Modified By	Transaction Type	Description	Units	Amount \$	Balance \$
30/04/2021	SYSTEM	29/04/2021		System Journal	Revaluation - 28/04/2021 @ \$2.525800 (Exit) - 10,331.850000 Units on hand		1,264.62	26,096.19
31/05/2021	SYSTEM	30/05/2021		System Journal	Revaluation - 27/05/2021 @ \$2.480700 (Exit) - 10,331.850000 Units on hand		(465.97)	25,630.22
30/06/2021	Michelle Gargar	20/05/2022		System Journal	Revaluation - 30/06/2021 @ \$2.338700 (Custom) - 10,331.850000 Units on hand		(1,467.12)	24,163.10
						10,331.85	2,815.43	24,163.10
Resolution Ca	ap Glbl Prop Sec Fund (V	<u>VHT0015AU12)</u>						
01/07/2020	Opening Balance				Opening Balance	15,180.96		23,457.61
31/03/2021	SYSTEM	30/03/2021		System Journal	Revaluation - 29/03/2021 @ \$1.722900 (Exit) - 15,180.957000 Units on hand		2,697.66	26,155.27
30/04/2021	SYSTEM	29/04/2021		System Journal	Revaluation - 28/04/2021 @ \$1.790000 (Exit) - 15,180.957000 Units on hand		1,018.64	27,173.91
31/05/2021	SYSTEM	30/05/2021		System Journal	Revaluation - 27/05/2021 @ \$1.814900 (Exit) - 15,180.957000 Units on hand		378.01	27,551.92
30/06/2021	Michelle Gargar	20/05/2022		System Journal	Revaluation - 30/06/2021 @ \$1.856800 (Custom) - 15,180.957000 Units on hand		636.08	28,188.00
						15,180.96	4,730.39	28,188.00
Shares in Liste	d Companies (Australia	<u>in) (77600)</u>						
The A2 Milk C	Company Limited (A2M.A	<u>X)</u>						
25/06/2021	CSV Bank Importer	25/03/2022	kim@pamilyaaccounta nts.com.au	Bank Statement	Bght 1250 A2M @ 6.3700	1,250.00	8,045.00	8,045.00
30/06/2021	Michelle Gargar	20/05/2022		System Journal	Revaluation - 30/06/2021 @ \$6.000000 (System Price) - 1,250.000000 Units on hand		(545.00)	7,500.00
						1,250.00	7,500.00	7,500.00
Af Legal Grou	<u>up Ltd (AFL.AX)</u>							
12/11/2020	CSV Bank Importer	25/03/2022	kim@pamilyaaccounta nts.com.au	Bank Statement	Bght 7500 AFL @ 0.4200	7,500.00	3,232.50	3,232.50
18/03/2021	CSV Bank Importer	25/03/2022	kim@pamilyaaccounta nts.com.au	Bank Statement	JNL959983 AFL Entitlement	1,220.00	610.00	3,842.50
18/03/2021	CSV Bank Importer	25/03/2022	kim@pamilyaaccounta nts.com.au	Bank Statement	JNL959983 AFL Entitlement	2,780.00	1,390.00	5,232.50
18/03/2021	CSV Bank Importer	25/03/2022	kim@pamilyaaccounta nts.com.au	Bank Statement	JNL959982 AFL Entitlement Fee	0.00	10.00	5,242.50
05/05/2021	CSV Bank Importer	25/03/2022	kim@pamilyaaccounta nts.com.au	Bank Statement	Sold 2371 AFL @ 0.6500	(2,371.00)	(1,021.90)	4,220.60

Transaction Date	Transaction Source	Processed Date	Last Modified By	Transaction Type	Description	Units	Amount \$	Balance \$
06/05/2021	CSV Bank Importer	25/03/2022	kim@pamilyaaccounta nts.com.au	Bank Statement	Sold 1629 AFL @ 0.6500	(1,629.00)	(702.10)	3,518.50
29/06/2021	kim@pamilyaaccounta nts.com.au	25/03/2022	kim@pamilyaaccounta nts.com.au	Bank Statement	Sold 7500 AFL @ 0.58	(7,500.00)	(3,518.50)	0.00
						0.00	0.00	0.00
Altium Limited	I <u>(ALU.AX)</u>							
16/04/2021	CSV Bank Importer	25/03/2022	kim@pamilyaaccounta nts.com.au	Bank Statement	Bght 400 ALU @ 29.8500	400.00	12,022.50	12,022.50
30/06/2021	Michelle Gargar	20/05/2022		System Journal	Revaluation - 30/06/2021 @ \$36.690000 (System Price) - 400.000000 Units on hand		2,653.50	14,676.00
						400.00	14,676.00	14,676.00
Bigtincan Hold	<u>dings Limited (BTH.AX)</u>							
02/09/2020	CSV Bank Importer	25/03/2022	kim@pamilyaaccounta nts.com.au	Bank Statement	Bght 3000 BTH @ 1.2800	3,000.00	3,922.50	3,922.50
22/10/2020	CSV Bank Importer	25/03/2022	kim@pamilyaaccounta nts.com.au	Bank Statement	Bght 3000 BTH @ 1.4950	3,000.00	4,567.50	8,490.00
17/03/2021	CSV Bank Importer	25/03/2022	kim@pamilyaaccounta nts.com.au	Bank Statement	Bght 3000 BTH @ 0.9300	3,000.00	2,823.00	11,313.00
25/06/2021	CSV Bank Importer	25/03/2022	kim@pamilyaaccounta nts.com.au	Bank Statement	Sold 3000 BTH @ 1.1300	(3,000.00)	(4,567.50)	6,745.50
30/06/2021	Michelle Gargar	20/05/2022		System Journal	Revaluation - 30/06/2021 @ \$1.135000 (System Price) - 6,000.000000 Units on hand		64.50	6,810.00
						6,000.00	6,810.00	6,810.00
Dubber Corpo	ration Limited (DUB.AX)							
01/07/2020	Opening Balance				Opening Balance	5,000.00		5,650.00
25/11/2020	CSV Bank Importer	25/03/2022	kim@pamilyaaccounta nts.com.au	Bank Statement	Sold 5000 DUB @ 1.6500	(5,000.00)	(8,163.70)	(2,513.70)
25/11/2020	SYSTEM	25/03/2022		System Journal	Unrealised Gain writeback as at 25/11/2020		2,513.70	0.00
31/03/2021	SYSTEM	30/03/2021		System Journal	Revaluation - 30/03/2021 @ \$1.775000 (System Price) - 5,000.000000 Units on hand		3,225.00	3,225.00
30/04/2021	SYSTEM	29/04/2021		System Journal	Revaluation - 29/04/2021 @ \$2.150000 (System Price) - 5,000.000000 Units on hand		1,875.00	5,100.00
31/05/2021	SYSTEM	30/05/2021		System Journal	Revaluation - 28/05/2021 @ \$2.890000 (System Price) - 5,000.000000 Units on		3,700.00	8,800.00

Transaction Date	Transaction Source	Processed Date	Last Modified By	Transaction Type	Description	Units	Amount \$	Balance \$
					hand			
30/06/2021	Michelle Gargar	20/05/2022		System Journal	Revaluation - 30/06/2021 @ \$0.000000 - 0.000000 Units on hand		(8,800.00)	0.00
						0.00	(5,650.00)	0.00
EML Payment	ts Limited (EML.AX)							
01/07/2020	Opening Balance				Opening Balance	3,000.00		10,020.00
30/07/2020	CSV Bank Importer	25/03/2022	kim@pamilyaaccounta nts.com.au	Bank Statement	Sold 3000 EML @ 3.1400	(3,000.00)	(9,549.50)	470.50
30/07/2020	SYSTEM	25/03/2022		System Journal	Unrealised Gain writeback as at 30/07/2020		(470.50)	0.00
31/03/2021	SYSTEM	30/03/2021		System Journal	Revaluation - 30/03/2021 @ \$4.880000 (System Price) - 3,000.000000 Units on hand		4,620.00	4,620.00
30/04/2021	SYSTEM	29/04/2021		System Journal	Revaluation - 29/04/2021 @ \$5.750000 (System Price) - 3,000.000000 Units on hand		2,610.00	7,230.00
31/05/2021	SYSTEM	30/05/2021		System Journal	Revaluation - 28/05/2021 @ \$3.420000 (System Price) - 3,000.000000 Units on hand		(6,990.00)	240.00
30/06/2021	Michelle Gargar	20/05/2022		System Journal	Revaluation - 30/06/2021 @ \$0.000000 - 0.000000 Units on hand		(240.00)	0.00
						0.00	(10,020.00)	0.00
Flexigroup Lin	nited (FXL.AX)							
01/07/2020	Opening Balance				Opening Balance	4,000.00		4,500.00
30/07/2020	CSV Bank Importer	25/03/2022	kim@pamilyaaccounta nts.com.au	Bank Statement	Bght 2500 FXL @ 1.2500	2,500.00	3,207.50	7,707.50
30/11/2020	michelle@pamilyaacco untants.com.au	11/04/2022		Corporate Action	FXL.AX to HUM.AX	(6,500.00)	0.00	7,707.50
30/11/2020	michelle@pamilyaacco untants.com.au	11/04/2022		Corporate Action	FXL.AX to HUM.AX	0.00	(8,850.00)	(1,142.50)
31/03/2021	SYSTEM	30/03/2021		System Journal	Revaluation - 27/11/2020 @ \$1.240000 (System Price) - 4,000.000000 Units on hand		460.00	(682.50)
30/06/2021	Michelle Gargar	20/05/2022		System Journal	Revaluation - 30/06/2021 @ \$0.000000 - 0.000000 Units on hand		682.50	0.00
						0.00	(4,500.00)	0.00
Humm Group	Limited (HUM.AX)							
30/11/2020	michelle@pamilyaac	11/04/2022		Corporate Action	FXL.AX to HUM.AX	6,500.00	8,850.00	8,850.00

Transaction Date	Transaction Source	Processed Date	Last Modified By	Transaction Type	Description	Units	Amount \$	Balance \$
	countants.com.au							
30/06/2021	Michelle Gargar	20/05/2022		System Journal	Revaluation - 30/06/2021 @ \$0.990000 (System Price) - 6,500.000000 Units on hand		(2,415.00)	6,435.00
						6,500.00	6,435.00	6,435.00
IGO Limited (I	<u>GO.AX)</u>							
19/04/2021	CSV Bank Importer	25/03/2022	kim@pamilyaaccounta nts.com.au	Bank Statement	Bght 1500 IGO @ 7.0200 (Contract Cancelled)		10,616.88	10,616.88
19/04/2021	CSV Bank Importer	25/03/2022	kim@pamilyaaccounta nts.com.au		Cancel Contract 14355492 IGO (1500 IGO @ 7.0200)		(10,616.88)	0.00
05/05/2021	CSV Bank Importer	25/03/2022	kim@pamilyaaccounta nts.com.au	Bank Statement	Bght 100 IGO @ 7.6600	1,000.00	7,742.50	7,742.50
30/06/2021	Michelle Gargar	20/05/2022	neroonnaa	System Journal	Revaluation - 30/06/2021 @ \$7.630000 (System Price) - 1,000.000000 Units on hand		(112.50)	7,630.00
						1,000.00	7,630.00	7,630.00
Kalium Lakes	Limited (KLL.AX)							
01/07/2020	Opening Balance				Opening Balance	4,000.00		580.00
31/03/2021	SYSTEM	30/03/2021		System Journal	Revaluation - 30/03/2021 @ \$0.215000 (System Price) - 4,000.000000 Units on hand		280.00	860.00
30/04/2021	SYSTEM	29/04/2021		System Journal	Revaluation - 29/04/2021 @ \$0.200000 (System Price) - 4,000.000000 Units on hand		(60.00)	800.00
31/05/2021	SYSTEM	30/05/2021		System Journal	Revaluation - 28/05/2021 @ \$0.210000 (System Price) - 4,000.000000 Units on hand		40.00	840.00
30/06/2021	Michelle Gargar	20/05/2022		System Journal	Revaluation - 30/06/2021 @ \$0.245000 (System Price) - 4,000.000000 Units on hand		140.00	980.00
						4,000.00	400.00	980.00
Mcpherson's L	<u>_imited (MCP.AX)</u>							
30/07/2020	CSV Bank Importer	25/03/2022	kim@pamilyaaccounta nts.com.au	Bank Statement	Bght 2000 MCP @ 3.0000	2,000.00	6,082.50	6,082.50
14/01/2021	CSV Bank Importer	25/03/2022	kim@pamilyaaccounta	Bank Statement	Bght 2000 MCP @ 1.3950	2,000.00	2,872.50	8,955.00
30/06/2021	Michelle Gargar	20/05/2022	nts.com.au	System Journal	Revaluation - 30/06/2021 @ \$1.100000 (System Price) - 4,000.000000 Units on		(4,555.00)	4,400.00

Transaction Date	Transaction Source	Processed Date	Last Modified By	Transaction Type	Description	Units	Amount \$	Balance \$
					hand			
						4,000.00	4,400.00	4,400.00
Moneyme Lim	nited (MME.AX)							
31/05/2021	CSV Bank Importer	25/03/2022	kim@pamilyaaccounta nts.com.au	Bank Statement	Bght 3000 MME @ 1.4790	3,000.00	4,519.57	4,519.57
30/06/2021	Michelle Gargar	20/05/2022	nis.com.au	System Journal	Revaluation - 30/06/2021 @ \$2.240000 (System Price) - 3,000.000000 Units on hand		2,200.43	6,720.00
						3,000.00	6,720.00	6,720.00
Macquarie Gr	oup Limited (MQG.AX)							
14/01/2021	CSV Bank Importer	25/03/2022	kim@pamilyaaccounta nts.com.au	Bank Statement	Bght 100 MQG @ 138.382	82.00	11,439.95	11,439.95
14/01/2021	CSV Bank Importer	25/03/2022	kim@pamilyaaccounta nts.com.au	Bank Statement	Bght 100 MQG @ 138.382	18.00	2,511.03	13,950.98
19/03/2021	CSV Bank Importer	25/03/2022	kim@pamilyaaccounta nts.com.au	Bank Statement	Sold 100 MQG @ 144.000	(100.00)	(13,950.98)	0.00
						0.00	0.00	0.00
Oz Minerals L	<u>imited (OZL.AX)</u>							
25/11/2020	CSV Bank Importer	25/03/2022	kim@pamilyaaccounta nts.com.au	Bank Statement	Bght 600 OZL @ 15.9000	600.00	9,622.50	9,622.50
07/12/2020	CSV Bank Importer	25/03/2022	kim@pamilyaaccounta nts.com.au	Bank Statement	Sold 600 OZL @ 19.2900	(600.00)	(9,622.50)	0.00
						0.00	0.00	0.00
Propel Funera	al Partners Limited (PFP.	<u>AX)</u>						
01/07/2020	Opening Balance				Opening Balance	1,400.00		4,214.00
31/03/2021	SYSTEM	30/03/2021		System Journal	Revaluation - 30/03/2021 @ \$3.060000 (System Price) - 1,400.000000 Units on hand		70.00	4,284.00
30/04/2021	SYSTEM	29/04/2021		System Journal	Revaluation - 29/04/2021 @ \$3.170000 (System Price) - 1,400.000000 Units on hand		154.00	4,438.00
31/05/2021	SYSTEM	30/05/2021		System Journal	Revaluation - 28/05/2021 @ \$3.410000 (System Price) - 1,400.000000 Units on hand		336.00	4,774.00
31/05/2021	CSV Bank Importer	25/03/2022	kim@pamilyaaccounta nts.com.au	Bank Statement	Sold 1400 PFP @ 3.5600	(1,400.00)	(4,982.50)	(208.50)

Transaction Date	Transaction Source	Processed Date	Last Modified By	Transaction Type	Description	Units	Amount \$	Balance \$
31/05/2021	SYSTEM	25/03/2022		System Journal	Unrealised Gain writeback as at 31/05/2021		208.50	0.00
						0.00	(4,214.00)	0.00
Pushpay Hold	lings Limited (PPH.AX)							
18/08/2020	CSV Bank Importer	25/03/2022	kim@pamilyaaccounta nts.com.au	Bank Statement	Bght 1000 PPH @ 7.7200	1,000.00	7,802.50	7,802.50
22/10/2020	CSV Bank Importer	25/03/2022	kim@pamilyaaccounta nts.com.au	Bank Statement	Sold 1000 PPH @ 8.6700	(1,000.00)	(7,802.50)	0.00
						0.00	0.00	0.00
Raiz Invest Lir	<u>mited (RZI.AX)</u>							
03/12/2020	CSV Bank Importer	25/03/2022	kim@pamilyaaccounta nts.com.au	Bank Statement	Bght 5000 RZI @ 0.9800	5,000.00	4,982.50	4,982.50
22/01/2021	CSV Bank Importer	25/03/2022	kim@pamilyaaccounta nts.com.au	Bank Statement	Bght 2500 RZI @ 1.2800	2,500.00	3,282.50	8,265.00
06/04/2021	CSV Bank Importer	25/03/2022	kim@pamilyaaccounta nts.com.au	Bank Statement	Sold 2500 RZI @ 1.700	(2,500.00)	(3,282.50)	4,982.50
19/04/2021	CSV Bank Importer	25/03/2022	kim@pamilyaaccounta nts.com.au	Bank Statement	Sold 2000 RZI @ 1.8500	(2,000.00)	(1,993.00)	2,989.50
05/05/2021	CSV Bank Importer	25/03/2022	kim@pamilyaaccounta nts.com.au	Bank Statement	Bght 2500 RZI @ 1.4400	2,500.00	3,682.50	6,672.00
30/06/2021	Michelle Gargar	20/05/2022		System Journal	Revaluation - 30/06/2021 @ \$1.530000 (System Price) - 5,500.000000 Units on hand		1,743.00	8,415.00
						5,500.00	8,415.00	8,415.00
Sonic Healthc	are Limited (SHL.AX)							
02/09/2020	CSV Bank Importer	25/03/2022	kim@pamilyaaccounta nts.com.au	Bank Statement	Bght 300 SHL @ 32.5200	300.00	9,838.50	9,838.50
07/10/2020	CSV Bank Importer	25/03/2022	kim@pamilyaaccounta nts.com.au	Bank Statement	Sold 300 SHL @ 34.1000	(300.00)	(9,838.50)	0.00
						0.00	0.00	0.00
Superloop Lim	nited (SLC.AX)							
01/07/2020	Opening Balance				Opening Balance	4,500.00		4,455.00
18/08/2020	CSV Bank Importer	25/03/2022	kim@pamilyaaccounta nts.com.au	Bank Statement	Sold 4500 SLC @ 1.2550	(4,500.00)	(4,987.50)	(532.50)
18/08/2020	SYSTEM	25/03/2022		System Journal	Unrealised Gain writeback as at 18/08/2020		532.50	0.00
31/03/2021	SYSTEM	30/03/2021		System Journal	Revaluation - 30/03/2021 @ \$0.955000 (System Price) - 4,500.000000 Units on		(157.50)	(157.50)

Balance \$	Amount \$	Units	Description	Transaction Type	Last Modified By	Processed Date	Transaction Source	Transaction Date
			hand					
225.00	382.50		Revaluation - 29/04/2021 @ \$1.040000 (System Price) - 4,500.000000 Units on hand	System Journal		29/04/2021	SYSTEM	30/04/2021
45.00	(180.00)		Revaluation - 28/05/2021 @ \$1.000000 (System Price) - 4,500.000000 Units on hand	System Journal		30/05/2021	SYSTEM	31/05/2021
0.00	(45.00)		Revaluation - 30/06/2021 @ \$0.000000 - 0.000000 Units on hand	System Journal		20/05/2022	Michelle Gargar	30/06/2021
0.00	(4,455.00)	0.00						
							200 Fund (STW.AX)	<u>Spdr S&p/asx</u>
34,557.76		632.00	Opening Balance				Opening Balance	01/07/2020
34,612.79	55.03	1.00	corp action STW		michelle@pamilyaacco untants.com.au	20/05/2022	michelle@pamilyaacco untants.com.au	05/10/2020
34,831.03	218.24	4.00	corp action STW	co Bank Statement	michelle@pamilyaacco untants.com.au	20/05/2022	michelle@pamilyaacco untants.com.au	25/02/2021
39,868.07	5,037.04		Revaluation - 30/03/2021 @ \$62.650000 (System Price) - 632.000000 Units on hand	System Journal		30/03/2021	SYSTEM	31/03/2021
40,053.89	185.82	3.00	corp action STW	co Bank Statement	michelle@pamilyaacco untants.com.au	20/05/2022	michelle@pamilyaacco untants.com.au	05/04/2021
40,371.34	317.45	5.00	corp action STW	co Bank Statement	michelle@pamilyaacco untants.com.au	20/05/2022	michelle@pamilyaacco untants.com.au	16/04/2021
42,387.42	2,016.08		Revaluation - 29/04/2021 @ \$65.840000 (System Price) - 632.000000 Units on hand	System Journal		29/04/2021	SYSTEM	30/04/2021
43,120.54	733.12		Revaluation - 28/05/2021 @ \$67.000000 (System Price) - 632.000000 Units on hand	System Journal		30/05/2021	SYSTEM	31/05/2021
43,619.82	499.28		Revaluation - 30/06/2021 @ \$67.790000 (System Price) - 632.000000 Units on hand	System Journal		20/05/2022	Michelle Gargar	30/06/2021
43,724.55	104.73		Revaluation - 30/06/2021 @ \$67.790000 (System Price) - 645.000000 Units on hand	System Journal		20/05/2022	Michelle Gargar	30/06/2021
43,724.55	9,166.79	645.00	,					
							roleum Ltd (WPL.AX)	Woodside Pet
8,418.50	8,418.50	400.00	Bght 400 WPL @ 20.8400	ta Bank Statement	kim@pamilyaaccounta nts.com.au	25/03/2022	CSV Bank Importer	12/11/2020
2,104.63	(6,313.87)	(300.00)	Sold 300 WPL @ 23.5000	ta Bank Statement	kim@pamilyaaccounta nts.com.au	25/03/2022	CSV Bank Importer	22/01/2021
0.01	(2,104.62)	(100.00)	Sold 100 WPL @ 26.3600	ta Bank Statement	kim@pamilyaaccounta nts.com.au	25/03/2022	CSV Bank Importer	22/01/2021

Balance \$	Amount \$	Units	Description	Transaction Type	Last Modified By	Processed Date	Transaction Source	Transaction Date
(7,032.39)	(7,032.40)		Sold 300 WPL @ 23.5000 (Contract Cancelled)	Bank Statement	kim@pamilyaaccounta nts.com.au	25/03/2022	CSV Bank Importer	22/01/2021
0.01	7,032.40		Cancel Contract 13145994 WPL (300 WPL @ 23.5000)	Bank Statement	kim@pamilyaaccounta nts.com.au	25/03/2022	CSV Bank Importer	22/01/2021
0.00	(0.01)		Revaluation - 30/06/2021 @ \$0.000000 - 0.000000 Units on hand	System Journal		20/05/2022	Michelle Gargar	30/06/2021
0.00	0.00	0.00						
						<u>(77700)</u>	I Companies (Overseas)	nares in Listed
					<u>DQ)</u>	<u>SA (CMCSA.NE</u>	- Ordinary Shares - Class	Comcast Corp
8,633.19		152.00	Opening Balance				Opening Balance	01/07/2020
10,993.16	2,359.97		Revaluation - 29/03/2021 @ \$72.323400 (System Price) - 152.000000 Units on hand	System Journal		30/03/2021	SYSTEM	31/03/2021
10,617.43	(375.73)		Revaluation - 28/04/2021 @ \$69.851500 (System Price) - 152.000000 Units on hand	System Journal		29/04/2021	SYSTEM	30/04/2021
11,279.51	662.08		Revaluation - 28/05/2021 @ \$74.207300 (System Price) - 152.000000 Units on hand	System Journal		30/05/2021	SYSTEM	31/05/2021
11,528.38	248.87		Revaluation - 30/06/2021 @ \$75.844600 (System Price) - 152.000000 Units on hand	System Journal		20/05/2022	Michelle Gargar	30/06/2021
11,528.38	2,895.19	152.00						
							<u>//C Shs (IJH.NYE)</u>	iShs Cr S&P M
34,046.88		127.00	Opening Balance				Opening Balance	01/07/2020
746.88	(33,300.00)	(127.00)	shares IJH (USD -33,966.76 / 0.7545)	Bank Statement	michelle@pamilyaacco untants.com.au	21/03/2022	michelle@pamilyaacco untants.com.au	23/06/2021
0.00	(746.88)		Unrealised Gain writeback as at 23/06/2021	System Journal		21/03/2022	SYSTEM	23/06/2021
0.00	(34,046.88)	0.00						
							eutics (NKTR.NDQ)	Nektar Therap
10,461.32		310.00	Opening Balance				Opening Balance	01/07/2020
7,950.07	(2,511.25)		Revaluation - 29/03/2021 @ \$25.645400 (System Price) - 310.000000 Units on hand	System Journal		30/03/2021	SYSTEM	31/03/2021
8,105.23	155.16		Revaluation - 28/04/2021 @ \$26.145900 (System Price) - 310.000000 Units on hand	System Journal		29/04/2021	SYSTEM	30/04/2021
7,249.51	(855.72)		Revaluation - 28/05/2021 @ \$23.385500 (System Price) - 310.000000 Units on hand	System Journal		30/05/2021	SYSTEM	31/05/2021
(3,363.08)	(10,612.59)	(310.00)	shares NKTR (USD -5,122.55 / 0.7545)	Bank Statement	michelle@pamilyaacco untants.com.au	21/03/2022	michelle@pamilyaacco untants.com.au	23/06/2021

Transaction Date	Transaction Source	Processed Date	Last Modified By	Transaction Type	Description	Units	Amount \$	Balance \$
23/06/2021	SYSTEM	21/03/2022		System Journal	Unrealised Gain writeback as at 23/06/2021		3,363.08	0.00
						0.00	(10,461.32)	0.00
Invesco Capi	tal Management LLC - Inv	esco QQQ Trus	<u>st Series 1 (QQQ.NDQ)</u>					
01/07/2020	Opening Balance				Opening Balance	148.00		53,394.73
31/03/2021	SYSTEM	30/03/2021		System Journal	Revaluation - 29/03/2021 @ \$413.982400 (System Price) - 148.000000 Units on hand		7,874.67	61,269.40
30/04/2021	SYSTEM	29/04/2021		System Journal	Revaluation - 28/04/2021 @ \$437.701700 (System Price) - 148.000000 Units on hand		3,510.45	64,779.85
31/05/2021	SYSTEM	30/05/2021		System Journal	Revaluation - 28/05/2021 @ \$432.160000 (System Price) - 148.000000 Units on hand		(820.17)	63,959.68
30/06/2021	Michelle Gargar	20/05/2022		System Journal	Revaluation - 30/06/2021 @ \$471.441900 (System Price) - 148.000000 Units on hand		5,813.72	69,773.40
						148.00	16,378.67	69,773.40
Units in Listed	<u>Unit Trusts (Australian)</u>	<u>(78200)</u>						
Spdr S&p/as	CSmall Ordinaries Fund (S	<u>SSO.AX)</u>						
12/11/2020	CSV Bank Importer	25/03/2022	kim@pamilyaaccounta nts.com.au	Bank Statement	Bght 250 SSO @ 15.9800	250.00	4,077.50	4,077.50
24/06/2021	CSV Bank Importer	25/03/2022	kim@pamilyaaccounta nts.com.au	Bank Statement	Sold 250 SSO @ 18.2900 (Auto reprocessed due to distribution entered / deleted on 30/06/2021)	(250.00)	(4,077.50)	0.00
						0.00	0.00	0.00
Betashares A	us Top20 Equity Yield Ma	<u>ix Fund (Mg Fd)</u>	- Trading Managed Fund	Units (YMAX.AX)				
01/07/2020	Opening Balance				Opening Balance	700.00		5,012.00
16/07/2020	michelle@pamilyaacco untants.com.au	19/05/2022		General Journal	bring in distribution reinvested Betashares	15.00	105.49	5,117.49
16/10/2020	michelle@pamilyaacco untants.com.au	19/05/2022	michelle@pamilyaacco untants.com.au	General Journal	Betashares distribution	16.00	110.12	5,227.61
19/01/2021	michelle@pamilyaacco untants.com.au	19/05/2022	michelle@pamilyaacco untants.com.au	General Journal	Betashares distribution reinvested	14.00	103.38	5,330.99
31/03/2021	SYSTEM	30/03/2021		System Journal	Revaluation - 30/03/2021 @ \$7.820000 (System Price) - 700.000000 Units on hand		462.00	5,792.99
20/04/2021	michelle@pamilyaacco untants.com.au	19/05/2022	michelle@pamilyaacco untants.com.au	General Journal	Betashres reinvested	17.00	130.74	5,923.73
30/04/2021	SYSTEM	29/04/2021		System Journal	Revaluation - 29/04/2021 @ \$7.970000 (System Price) - 700.000000 Units on hand		105.00	6,028.73
31/05/2021	SYSTEM	30/05/2021		System Journal	Revaluation - 28/05/2021 @ \$8.230000		182.00	6,210.73

Transaction Date	Transaction Source	Processed Date	Last Modified By	Transaction Type	Description	Units	Amount \$	Balance \$
					(System Price) - 700.000000 Units on hand			
30/06/2021	Michelle Gargar	20/05/2022		System Journal	Revaluation - 30/06/2021 @ \$8.250000 (System Price) - 762.000000 Units on hand	700.00	75.77	6,286.50
OGT Develop						762.00	1,274.50	6,286.50
-	<u>efundable (84000)</u>							
<u>GST Payable</u>	<u>/Refundable (84000)</u>							
01/07/2020	Opening Balance				Opening Balance			3,227.92
02/07/2020	Bank Data Service	25/03/2022	kim@pamilyaaccounta nts.com.au	Bank Statement	ATO ATO009000012350336 50		(2,930.00)	297.92
14/07/2020	Bank Data Service	25/03/2022	kim@pamilyaaccounta nts.com.au	Bank Statement	ATO ATO001000012955992 50		(225.00)	72.92
15/07/2020	Bank Data Service	18/03/2022	michelle@pamilyaacco untants.com.au	Bank Statement	JUNE 2020 IMS FEE DT		91.37	164.29
15/10/2020	Bank Data Service	18/03/2022	michelle@pamilyaacco untants.com.au	Bank Statement	30 SEPTEMBER 2020 IMS FEE DT		96.34	260.63
15/01/2021	Bank Data Service	18/03/2022	michelle@pamilyaacco untants.com.au	Bank Statement	DECEMBER 2020 IMS FEE DT		104.19	364.82
02/03/2021	Bank Data Service	25/03/2022	kim@pamilyaaccounta nts.com.au	Bank Statement	TRANSACT FUNDS TFR TO SHARE WEALTH SYSTE TD [TRANSACT FUNDS TFR TO Share Wealth Syste TD]		83.87	448.69
05/04/2021	michelle@pamilyaacco untants.com.au	20/05/2022	michelle@pamilyaacco untants.com.au	Bank Statement	corp action STW		4.22	452.91
15/04/2021	Bank Data Service	18/03/2022	michelle@pamilyaacco untants.com.au	Bank Statement	MARCH 2021 IMS FEE DT		106.25	559.16
23/06/2021	Bank Data Service	22/04/2022	michelle@pamilyaacco untants.com.au	Bank Statement	TRANSACT FUNDS TFR TO FINANCIAL PROFESSI TD		41.25	600.41
							(2,627.51)	600.41
Income Tax Pay	able/Refundable (85000))						
Income Tax P	ayable/Refundable (8500	<u>0)</u>						
01/07/2020	Opening Balance				Opening Balance			2,817.87
16/07/2020	Bank Data Service	25/03/2022	kim@pamilyaaccounta nts.com.au	Bank Statement	BPAY TO TAX OFFICE PAYMENTS BP		241.00	3,058.87
04/01/2021	Bank Data Service	25/03/2022	kim@pamilyaaccounta nts.com.au	Bank Statement	BPAY TO TAX OFFICE PAYMENTS BP		230.00	3,288.87
02/03/2021	Bank Data Service	25/03/2022	kim@pamilyaaccounta nts.com.au	Bank Statement	BPAY TO TAX OFFICE PAYMENTS BP		230.00	3,518.87

Transaction Date	Transaction Source	Processed Date	Last Modified By	Transaction Type	Description	Units	Amount \$	Balance \$
 07/05/2021	Bank Data Service	20/03/2022	michelle@pamilyaacco untants.com.au	Bank Statement	ATO ATO006000014592057 50		(2,817.87)	701.00
30/06/2021	Michelle Gargar	20/05/2022		System Journal	Create Entries - Franking Credits Adjustment - 30/06/2021		1,379.03	2,080.03
							(737.84)	2,080.03

	23800	Distributions Received	\$	\$
(1,300.58)	23800/APN0008AU	APN AREIT Fund		1,076.28
(5,377.75)	23800/BNT0101AU	Hyperion Small Growth Companies Fund		4,205.77
(401.90)	23800/CSA0038AU	Bentham Ws Global Income Fund		606.52
(311.27)	23800/ETL0015AU	Pimco Aust Bond Fund - Wholesale		160.65
(702.54)	23800/ETL0018AU9	PIMCO Global Bond Fd - Ws Class		551.16
(1,911.66)	23800/FID0008AU	Fidelity Aust Equities Fund		1,454.51
(355.82)	23800/HOW0035AU3	Greencape High Conviction Fund		2,950.44
(4,684.01)	23800/MAQ0404AU	IFP Global Franchise		2,579.00
(3,509.27)	23800/MAQ0464AU	Arrowstreet Global Equity Fund		7,070.96
(793.31)	23800/PLA0002AU	Platinum - International Fund		603.04
(2,008.74)	23800/PLA0004AU	Platinum - Asia Fund		4,359.59
(408.11)	23800/RFA0819AU6	Pendal Small Comps Fund		3,264.42
	23800/SSO.AX	Spdr S&p/asx Small Ordinaries Fund		38.77
(1,635.08)	23800/STW.AX	Spdr S&p/asx 200 Fund		
(484.75)	23800/WHT0015AU12	Resolution Cap Glbl Prop Sec Fund		477.69
(463.44)	23800/YMAX.AX	Betashares Aus Top20 Equity Yield Max Fund (Mg Fd) - Trading Managed Fund Units		435.66
	23900	Dividends Received		
(341.11)	23900/BHP.AX	BHP Group Limited		
(47.00)	23900/CMCSA.NDQ	Comcast Corp - Ordinary Shares - Class A		163.27
(196.50)	23900/COL.AX	Coles Group Limited.		
(509.01)	23900/IJH.NYE	iShs Cr S&P MC Shs		419.04
(180.00)	23900/MCP.AX	Mcpherson's Limited		280.00
(137.20)	23900/PFP.AX	Propel Funeral Partners Limited		168.00
(288.87)	23900/QQQ.NDQ	Invesco Capital Management LLC - Invesco QQQ Trust Series 1		299.30
	23900/SHL.AX	Sonic Healthcare Limited		153.00
	23900/STW.AX	Spdr S&p/asx 200 Fund		917.09
(7,202.08)	24700	Changes in Market Values of Investments		83,116.53

oun (70.49) 250 (5.37) 250 3,884.75 301 275.00 302 259.00 304 495.00 307 54.00 308 375 4,055.09 375	000 000/ANZETradeAcc nt 000/MBL962162590 000/MBL962181210 100 200 400	Changes in Market Values of Other Assets Interest Received ANZ E Trade Account Cash at Bank - Macquarie No. 1 Cash at Bank - Macquarie No. 2 Accountancy Fees Administration Costs ATO Supervisory Levy		\$,310.00 275.00	17.60
 (14.49) (70.49) 250 (5.37) 250 3,884.75 301 275.00 302 259.00 304 495.00 307 54.00 308 375 4,055.09 375 	000/ANZETradeAcc ht 000/MBL962162590 000/MBL962181210 100 200 400	Interest Received ANZ E Trade Account Cash at Bank - Macquarie No. 1 Cash at Bank - Macquarie No. 2 Accountancy Fees Administration Costs ATO Supervisory Levy			17.60
oun (70.49) 250 (5.37) 250 3,884.75 301 275.00 302 259.00 304 495.00 307 54.00 308 375 4,055.09 375	nt 2000/MBL962162590 2000/MBL962181210 100 200 400 700	Cash at Bank - Macquarie No. 1 Cash at Bank - Macquarie No. 2 Accountancy Fees Administration Costs ATO Supervisory Levy			
 (5.37) 250 3,884.75 301 275.00 302 259.00 304 495.00 307 54.00 308 375 4,055.09 375 	000/MBL962181210 100 200 400 700	Cash at Bank - Macquarie No. 2 Accountancy Fees Administration Costs ATO Supervisory Levy			17.60 0.73
3,884.75 301 275.00 302 259.00 304 495.00 307 54.00 308 375 4,055.09 375	100 200 400 700	Accountancy Fees Administration Costs ATO Supervisory Levy			0.73
275.00 302 259.00 304 495.00 307 54.00 308 375 4,055.09 375	200 400 700	Administration Costs ATO Supervisory Levy			
259.00 304 495.00 307 54.00 308 375 4,055.09 375	400 700	ATO Supervisory Levy		275 00	
495.00 307 54.00 308 375 4,055.09 375	700			_10.00	
54.00 308 375 4,055.09 375				259.00	
375 4,055.09 375	300	Auditor's Remuneration		495.00	
4,055.09 375		ASIC Fees		55.00	
	500	Investment Expenses			
444.04 075	500/00010	Investment Expenses	7	,151.07	
111.84 375	500/111457US	111457US Portfolio		153.26	
375	500/STW.AX	Spdr S&p/asx 200 Fund		57.72	
416	600	Pensions Paid			
14,600.00 416	600/TAYJEN00002P	(Pensions Paid) Taylor, Jennifer - Pension (Account Based Pension)	16	,000.00	
(2,093.87) 485	500	Income Tax Expense			1,379.03
11,220.08 490	000	Profit/Loss Allocation Account	89	,994.20	
500	010	Opening Balance			
(583,548.67) 500	010/TAYJEN00001A	(Opening Balance) Taylor, Jennifer - Accumulation			0.00
500	010/TAYJEN00002P	(Opening Balance) Taylor, Jennifer - Pension (Account Based Pension)			594,768.75
531	100	Share of Profit/(Loss)			
(25,820.08) 531	100/TAYJEN00002P	(Share of Profit/(Loss)) Taylor, Jennifer - Pension (Account Based Pension)			105,994.20
541	160	Pensions Paid			
14,600.00 541	160/TAYJEN00002P	(Pensions Paid) Taylor, Jennifer - Pension (Account Based Pension)	16	,000.00	
561	100	Internal Transfers In			
(583,548.67) 561	100/TAYJEN00002P	(Internal Transfers In) Taylor, Jennifer - Pension (Account Based Pension)			0.00
571					

st Year	Code	Account Name	Units Debits	Credi
			\$	
583,548.67	57100/TAYJEN00001A	(Internal Transfers Out) Taylor, Jennifer - Accumulation		0.0
	60400	Bank Accounts		
36,056.48	60400/ANZETradeAcc ount	ANZ E Trade Account	10,908.05	
	60400/CBA29640620	Jenbers Superannuation Fund	19,000.00	
618.93	60400/MBL962162590	Cash at Bank - Macquarie No. 1	2,040.69	
1,541.77	60400/MBL962181210	Cash at Bank - Macquarie No. 2	786.50	
0.00	60400/RegTMargin	Interactive Brokers	4,267.50	
19,167.77	60400/SAXO	SAXO AUD	246.38	
10,887.20	60400/SAXOUSD	SAXO USD	63,423.78	
	61800	Distributions Receivable		
89.69	61800/APN0008AU	APN AREIT Fund	89.69	
5,241.64	61800/BNT0101AU	Hyperion Small Growth Companies Fund	4,159.26	
71.29	61800/CSA0038AU	Bentham Ws Global Income Fund	109.70	
221.69	61800/ETL0015AU	Pimco Aust Bond Fund - Wholesale	5.31	
544.80	61800/ETL0018AU9	PIMCO Global Bond Fd - Ws Class	25.90	
1,376.84	61800/FID0008AU	Fidelity Aust Equities Fund	1,192.07	
0.00	61800/HOW0035AU3	Greencape High Conviction Fund	2,558.36	
4,684.01	61800/MAQ0404AU	IFP Global Franchise	2,579.00	
3,357.79	61800/MAQ0464AU	Arrowstreet Global Equity Fund	6,981.45	
793.31	61800/PLA0002AU	Platinum - International Fund	603.04	
2,008.74	61800/PLA0004AU	Platinum - Asia Fund	4,359.59	
0.00	61800/RFA0819AU6	Pendal Small Comps Fund	2,747.83	
216.73	61800/WHT0015AU12	Resolution Cap Glbl Prop Sec Fund	110.73	
106.12	61800/YMAX.AX	Betashares Aus Top20 Equity Yield Max Fund (Mg Fd) - Trading Managed Fund Units	94.14	
	62550	Reinvestment Residual Account		
4.30	62550/YMAX.AX	Betashares Aus Top20 Equity Yield Max Fund (Mg Fd) - Trading Managed Fund Units	2.21	
	72300	Derivatives (Options, Hybrids, Future Contracts)		

Last Year	Code	Account Name	Units	Debits \$	Credits \$
0.00	72300/JENBSF_SHOR TOPENPOSI	Short Open Positions	3.0000	2,695.98	
	74700	Managed Investments (Australian)			
16,469.43	74700/APN0008AU	APN AREIT Fund	12,895.9600	19,797.88	
45,850.65	74700/BNT0101AU	Hyperion Small Growth Companies	9,584.5665	52,031.74	
9,727.48	74700/CSA0038AU	Fund Bentham Ws Global Income Fund	9,665.6200	10,146.97	
10,855.26	74700/ETL0015AU	Pimco Aust Bond Fund - Wholesale	10,607.0551	10,547.66	
20,525.31	74700/ETL0018AU9	PIMCO Global Bond Fd - Ws Class	20,126.7988	20,094.60	
28,007.94	74700/FID0008AU	Fidelity Aust Equities Fund	858.0600	33,491.37	
29,341.09	74700/HOW0035AU3	Greencape High Conviction Fund	20,785.6994	34,369.15	
44,005.49	74700/MAQ0404AU	IFP Global Franchise	18,457.1300	45,009.56	
36,379.01	74700/MAQ0464AU	Arrowstreet Global Equity Fund	32,688.4800	38,075.54	
17,346.40	74700/PLA0002AU	Platinum - International Fund	9,413.5800	20,289.09	
22,895.64	74700/PLA0004AU	Platinum - Asia Fund	8,085.7600	22,011.86	
21,347.67	74700/RFA0819AU6	Pendal Small Comps Fund	10,331.8500	24,163.10	
23,457.61	74700/WHT0015AU12	Resolution Cap Glbl Prop Sec Fund	15,180.9570	28,188.00	
	77600	Shares in Listed Companies (Australian)			
	77600/A2M.AX	The A2 Milk Company Limited	1,250.0000	7,500.00	
0.00	77600/ALU.AX	Altium Limited	400.0000	14,676.00	
	77600/BTH.AX	Bigtincan Holdings Limited	6,000.0000	6,810.00	
5,650.00	77600/DUB.AX	Dubber Corporation Limited	0.0000		0.00
10,020.00	77600/EML.AX	EML Payments Limited	0.0000		0.00
4,500.00	77600/FXL.AX	Flexigroup Limited	0.0000		0.00
	77600/HUM.AX	Humm Group Limited	6,500.0000	6,435.00	
	77600/IGO.AX	IGO Limited	1,000.0000	7,630.00	
580.00	77600/KLL.AX	Kalium Lakes Limited	4,000.0000	980.00	
0.00	77600/MCP.AX	Mcpherson's Limited	4,000.0000	4,400.00	
	77600/MME.AX	Moneyme Limited	3,000.0000	6,720.00	
4,214.00	77600/PFP.AX	Propel Funeral Partners Limited	0.0000		0.00
	77600/RZI.AX	Raiz Invest Limited	5,500.0000	8,415.00	

As at 30 June 2021

Credits	Debits	Units	Account Name	Code	Last Year
\$	\$				
0.00		0.0000	Superloop Limited	77600/SLC.AX	4,455.00
	43,724.55	645.0000	Spdr S&p/asx 200 Fund	77600/STW.AX	34,557.76
			Shares in Listed Companies (Overseas)	77700	
	11,528.38	152.0000	Comcast Corp - Ordinary Shares - Class A	77700/CMCSA.NDQ	8,633.19
0.00		0.0000	iShs Cr S&P MC Shs	77700/IJH.NYE	34,046.88
0.00		0.0000	Nektar Therapeutics	77700/NKTR.NDQ	10,461.32
	69,773.40	148.0000	Invesco Capital Management LLC - Invesco QQQ Trust Series 1	77700/QQQ.NDQ	53,394.73
			Units in Listed Unit Trusts (Australian)	78200	
	6,286.50	762.0000	Betashares Aus Top20 Equity Yield Max Fund (Mg Fd) - Trading Managed Fund Units	78200/YMAX.AX	5,012.00
	600.41		GST Payable/Refundable	84000	3,227.92
	2,080.03		Income Tax Payable/Refundable	85000	2,817.87
817,513.20	817,513.20	-			

Current Year Profit/(Loss): 88,615.17