RIHANI SUPER FUND

Statement of Financial Position

		As at 30 Jun 2021 Balance	Quantity	Þ	As at 30 Jun 2022 Balance	Quantity
Acceto			,			,
Assets Investments						
Direct Property						
25 / 89 Oaks Avenue	\$	1,310,000.00	1	\$	1,010,000.00	
Total Direct Property	\$	1,310,000.00		\$	1,010,000.00	
Other Fixed Interest Securitie	s					
CBA Term Deposit 5492	\$	0.00		\$	480,000.00	480,00
Total Other Fixed Interest Securities	s \$	0.00		\$	480,000.00	
Total Investments	\$	1,310,000.00		\$	1,490,000.00	
Other Assets						
Cash At Bank						
CBA Commonwealth Direct Inv	es t\$ ne	ent A đđơ 3,54 1.43		\$	35,186.48	
CBA Term Deposit XXXX9724	\$	107,156.59		\$	107,745.95	
National Australia Bank IBD	\$	509,743.34		\$	0.00	
Total Cash At Bank	\$	730,441.36		\$	142,932.43	
Receivables Investment Income Receivable Rent Direct Property 25 / 89 Oaks Avenu		176.95		s	0.00	
Total Direct Property	\$	176.95		\$	0.00	
Total Rent	\$	176.95		\$	0.00	
Total Investment Income Recei	-	176.95		\$	0.00	
Total Receivables	\$	176.95		\$	0.00	
	\$			\$		
Total Other Assets Fotal Assets	\$	730,618.31 2,040,618.31		3 \$	142,932.43 1,632,932.43	
	•	2,040,010.01		Ŷ	1,002,702.40	
L iabilities Fotal Liabilities	•	0.00		•	0.00	
	\$	0.00		\$	0.00	
Net Assets						
Total Net Assets	\$	2,040,618.31		\$	1,632,932.43	
Member Entitlements Member Entitlement Account	S					
Mr Suleiman Rihani						
SULIEMAN RIHANI	\$	927,923.24		\$	737,942.20	
Total Mr Suleiman Rihani	\$	927,923.24		\$	737,942.20	
Mrs Nadia Rihani						
Accumulation	\$	115,815.80		\$	0.00	
NADIA RIHANI	\$	996,879.27		\$	801,823.92	
NADIA RIHANI 2	\$	0.00		\$	93,166.31	
Total Mrs Nadia Rihani	\$	1,112,695.07		\$	894,990.23	
Total Member Entitlement Accounts	\$	2,040,618.31		\$	1,632,932.43	
Total Member Entitlements	\$	2,040,618.31		\$	1,632,932.43	

RIHANI SUPER FUND

Operating Statement

om 1 Jul 2021 to 30 Jun 2022		1 Jul 2020 to 30 Jun 2021		1 Jul 2021 to 30 Jun 2022
come				
Investment Income				
Interest				
Cash At Bank				
CBA Commonwealth Direct Investment Account	\$	92.85	\$	68.86
CBA Term Deposit XXXX9724 National Australia Bank IBD	\$ \$	1,498.94 6,227.44	\$ \$	589.36 513.17
Total Cash At Bank	\$	7,819.23	\$	1,171.39
Total Interest	\$	7,819.23	\$	1,171.39
Rent				
Direct Property				
25 / 89 Oaks Avenue	\$	37,230.00	\$	39,338.75
Total Direct Property	\$	37,230.00	\$	39,338.75
Total Rent	\$	37,230.00	\$	39,338.75
Total Investment Income	\$	45,049.23	\$	40,510.14
al Income	\$	45,049.23	\$	40,510.14
penses Member Payments				
Pensions Paid				
Mr Suleiman Rihani				
SULIEMAN RIHANI	\$	19,060.00	\$	27,840.00
Total Mr Suleiman Rihani	\$	19,060.00	\$	27,840.00
Mrs Nadia Rihani				
NADIA RIHANI	\$	18,940.00	\$	20,760.00
NADIA RIHANI 2	\$	0.00	\$	2,400.00
Total Mrs Nadia Rihani	\$	18,940.00	\$	23,160.00
Total Pensions Paid	\$	38,000.00	\$	51,000.00
Total Member Payments	\$	38,000.00	\$	51,000.00
Other Expenses				
Accountancy Fee	\$	1,947.00	\$	1,963.50
Auditor Fee	\$	797.50	\$	797.50
Bank Fees				
Cash At Bank				
National Australia Bank IBD	\$	0.00	\$	12.00
Total Cash At Bank	\$	0.00	\$	12.00
Total Bank Fees	\$	0.00	\$	12.00
Property Expenses				
Agents Management Fee				
Direct Property				
25 / 89 Oaks Avenue	\$	2,090.65	\$	2,206.65
Total Direct Property	\$	2,090.65	\$	2,206.65
Total Agents Management Fee	\$	2,090.65	\$	2,206.65
Council Rates				
Direct Property				
25 / 89 Oaks Avenue	\$	1,435.48	\$	1,465.80
Total Direct Property	\$	1,435.48	\$	1,465.80
Total Council Rates	\$	1,435.48	\$	1,465.80
Insurance Premium				
Direct Property				
25 / 89 Oaks Avenue	\$	479.00	\$	449.00

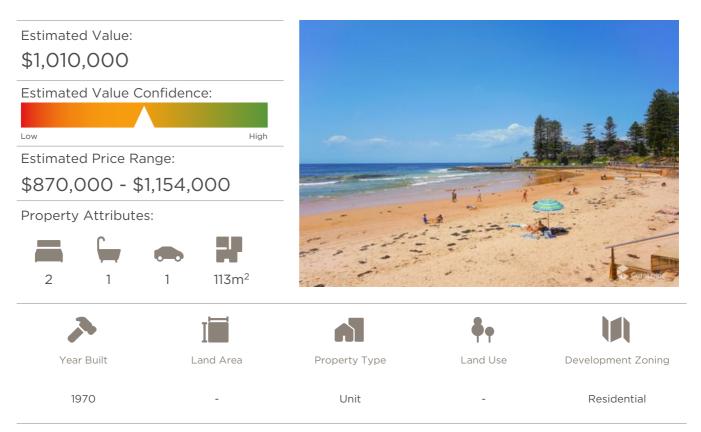
1 of 2

Total Direct Property	\$	479.00	\$	449.00
Total Insurance Premium	\$	479.00	\$	449.00
Legal Fees				
Direct Property				
25 / 89 Oaks Avenue	\$	0.00	\$	841.50
Total Direct Property	\$	0.00	\$	841.50
Total Legal Fees	\$	0.00	\$	841.50
Property Capital Improvement				
Direct Property				
25 / 89 Oaks Avenue	\$	0.00	\$	78,750.22
Total Direct Property	\$	0.00	\$	78,750.22
Total Property Capital Improvement	\$	0.00	\$	78,750.22
Repairs Maintenance				
Direct Property 25 / 89 Oaks Avenue	*	2.112.34	ć	2 0 E 1 7 C
	\$	•	\$	3,851.76
Total Direct Property	\$	2,112.34	\$	3,851.76
Total Repairs Maintenance	\$	2,112.34	\$	3,851.76
Strata Levy Fee				
Direct Property				
25 / 89 Oaks Avenue	\$	5,101.00	\$	5,944.05
Total Direct Property	\$	5,101.00	\$	5,944.05
Total Strata Levy Fee	\$	5,101.00	\$	5,944.05
Water Rates				
Direct Property				
25 / 89 Oaks Avenue	\$	584.44	\$	599.04
Total Direct Property	\$	584.44	\$	599.04
Total Water Rates	\$	584.44	\$	599.04
Total Property Expenses	\$	11,802.91	\$	94,108.02
Regulatory Fees	\$	55.00	\$	56.00
SMSF Supervisory Levy	\$	259.00	\$	259.00
Total Other Expenses	\$	14,861.41	\$	97,196.02
Investment Losses				
Decrease in Market Value				
Direct Property				
25 / 89 Oaks Avenue	\$	-375,000.00	\$	300,000.00
Total Direct Property	\$	-375,000.00	\$	300,000.00
Total Decrease in Market Value	\$	-375,000.00	\$	300,000.00
Total Investment Losses	\$	-375,000.00	\$	300,000.00
I Expenses	\$	-322,138.59	\$	448,196.02
	Ŷ	-322,130.37		440,190.02
ome Tax				
ome Tax I Income Tax	\$	0.00	\$	0.00

IntelliVal Automated Valuation Estimate Prepared on 16 November 2022



25/89 Oaks Avenue Dee Why NSW 2099



Sales History

Sale Date	Sale Price	Sale Type
17 Nov 2012	\$643,000	Unknown
07 May 2001	\$445,000	Unknown

Estimated Value as at 14 November 2022. An automated valuation model estimate (Estimated Value) is a statistically derived estimate of the value of the subject property. An Estimated Value must not be relied upon as a professional valuation or an accurate representation of the market value of the subject property as determined by the valuer.

For further information about confidence levels, please refer to the end of this document.

CoreLogic IntelliVal Automated Valuation Estimate



Prepared on 16 November 2022

Location Highlights



CoreLogic IntelliVal Automated Valuation Estimate



Prepared on 16 November 2022

Recently Sold Properties









6/100 Pacific Parade Dee Why NSW 2099

Sold Price: \$875,000

Sold Date: 26 August 2022

Distance from Subject: 0.1km

Features: Medium Density Residential, Internal Laundry, Timber Floor, RESIDENTIAL



3/102 Pacific Parade Dee Why NSW 2099

Sold Price: \$875,000

Sold Date: 21 September 2022

Distance from Subject: 0.1km

Features: Medium Density Residential, 1 Floor Level Of Unit, Dishwasher, 1 Lounge/Dining Rooms Combined, Close to Schools, Close to



16/106-108 Pacific Parade Dee Why NSW 2099

Sold Price: \$975,000

Sold Date: 15 June 2022

Distance from Subject: 0.1km

Features: Medium Density Residential, RESIDENTIAL

CoreLogic IntelliVal Automated Valuation Estimate



Prepared on 16 November 2022









4/93 Pacific Parade Dee Why NSW 2099

Sold Price: \$870,000

Sold Date: 09 August 2022

Distance from Subject: 0.1km

Features: Medium Density Residential, Terrace-Balcony, RESIDENTIAL



8/93 Pacific Parade Dee Why NSW 2099

Sold Price: **\$880,000**

Sold Date: 29 October 2022

Distance from Subject: 0.1km

Features: Medium Density Residential, 1 Dining Rooms, Residential



2/101 Pacific Parade Dee Why NSW 2099

Sold Price: \$900,000

Sold Date: 04 July 2022

Distance from Subject: 0.1km

Features: Medium Density Residential, RESIDENTIAL


*Agent Advised

CoreLogic IntelliVal Automated Valuation Estimate



Prepared on 16 November 2022

Dee Why Insights: A Snapshot



Houses

Median Price

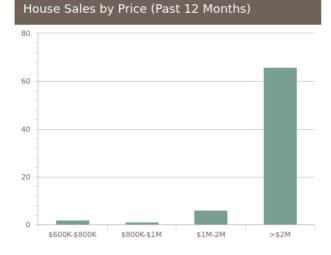
\$2,427,484

	Past Sales	Capital Growth
2022	75	↓ 10.55%
2021	76	↑ 48.62%
2020	68	↑ 16.59%
2019	50	1.51%
2018	67	12.15%

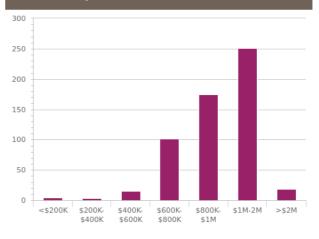
Units Median Price

\$942,461

	Past Sales	Capital Growth
2022	572	↓ 10.09%
2021	593	↑ 24.48%
2020	521	↑ 16.02%
2019	505	↓ 4.20%
2018	557	↓ 8.16%



Unit Sales by Price (Past 12 Months)



CoreLogic IntelliVal Automated Valuation Estimate



Prepared on 16 November 2022

Disclaimers

This publication reproduces materials and content owned or licenced by RP Data Pty Ltd trading as CoreLogic Asia Pacific (CoreLogic) and may include data, statistics, estimates, indices, photographs, maps, tools, calculators (including their outputs), commentary, reports and other information (CoreLogic Data).

The CoreLogic Data provided in this publication is of a general nature and should not be construed as specific advice or relied upon in lieu of appropriate professional advice.

While CoreLogic uses commercially reasonable efforts to ensure the CoreLogic Data is current, CoreLogic does not warrant the accuracy, currency or completeness of the CoreLogic Data and to the full extent permitted by law excludes all loss or damage howsoever arising (including through negligence) in connection with the CoreLogic Data.

Contains property sales information provided under licence from the Land and Property Information ("LPI"). RP Data Pty Ltd trading as CoreLogic is authorised as a Property Sales Information provider by the LPI.

An Estimated Value is generated (i) by a computer driven mathematical model in reliance on available data; (ii) without the physical inspection of the subject property; (iii) without taking into account any market conditions (including building, planning, or economic), and/or (iv) without identifying observable features or risks (including adverse environmental issues, state of repair, improvements, renovations, aesthetics, views or aspect) which may, together or separately, affect the value.

An Estimated Value is current only at the date of publication or supply. CoreLogic expressly excludes any warranties and representations that an Estimated Value is an accurate representation as to the market value of the subject property.

To the full extent permitted by law, CoreLogic excludes all liability for any loss or damage howsoever arising or suffered by the recipient, whether as a result of the recipient's reliance on the accuracy of an Estimated Value or otherwise arising in connection with an Estimated Value.

How to read Estimated Value

The Confidence is based on a statistical calculation as to the probability of the Estimated Value being accurate compared to market value. The available confidence values returned are High, Medium-High, Medium, Medium-Low, and Low. An Estimated Value with a 'High' confidence is considered more reliable than an Estimated Value with a 'Medium-High', 'Medium', 'Medium-Low' or 'Low' confidence. The Confidence is a reflection of the amount of data we have on the property and similar properties in the surrounding areas. Generally, the more data we have for the local real estate market and subject property, the higher the Confidence level will be. Confidence should be considered alongside the Estimated Value.

Confidence is displayed as a coloured coded range with red representing low confidence, through to amber which represents medium confidence to green for higher confidence.

Low	Medium	High

For more information on estimated values: https://www.corelogic.com.au/estimated-value-fags

If you have any questions or concerns about the information in this report, please contact our customer care team.

Within Australia:1300 734 318Email Us:customercare@corelogic.com.au

CoreLogic IntelliVal Automated Valuation Estimate

CommonwealthBank

Commonwealth Bank of Australia ABN 48 123 123 124 AFSL and Australian credit licence 234945



Page 1 of 1

THE TRUSTEE RIHANI SUPER FUND 49 HILLCREST AVE MONA VALE NSW 2103

003

Date printed	31 December 2021
Term Deposit number	06 2205 50195492
Investment balance	\$480,000.00
Investment term	12 months
At an interest rate of	0.55% p.a.
Invested on	15 December 2021
To mature on	15 December 2022
Interest option	Compound Annually
and the second second states and the second s	and the second

Account statement for your Term Deposit

For your records this is your account statement for the period from 1 July to 31 December 2021.

Things you should know

This Transaction Notice provides Term Deposit transactions for the first six months of the financial year from 1 July 2021 to 31 December 2021.

For taxation purposes the End of Financial Year Notice displays all Term Deposit transactions for the full financial year from 1 July 2021 to 30 June 2022.

We're here to help

If you want to view our latest Terms and Conditions or have any questions, you can visit **commbank.com.au**, drop into your nearest branch, contact your Relationship Manager or Adviser, or call **13 2221**.

Important information for Term Deposits opened after 1 July

The opening balance of this Term Deposit will display as 'Nil' on this account statement. The opening deposit will be listed as a separate transaction on the date that the Term Deposit was opened or the value date specified for the Term Deposit.

Account name

NADIA RIHANI AND SULEIMAN RIHANI AND S A ND N RIHANI PTY LTD AS TRUSTEES FOR RIHA NI SUPER FUND

Date	Transaction	Debit Credit	Balance
15 Dec	OPENING BALANCE		Nil
15 Dec	Chq Dep Branch MONA VALE	\$480,000.00	\$480,000.00 CR
31 Dec	CLOSING BALANCE		\$480,000.00

Important Information:

We try to get things right the first time - but if we don't, we'll do what we can to fix it.

You can fix most problems simply by contacting us,

Write to: CBA Group Customer Relations, Reply Paid 41, Sydney NSW 2001

Tell us online: commbank.com.au/support/compliments-and-complaints.html

Call: 1800 805 605 (free call)

You can also contact the Australian Financial Complaints Authority, AFCA, an independent external dispute resolution body approved by ASIC - time limits may apply, visit AFCA, afca.org.au, website for more information. Write to: Australian Financial Complaints Authority, GPO Box 3, Melbourne VIC 3001 Email: info@afca.org.au

Call: 1800 931 678, free call Monday to Friday 9am~ 5pm, AEST



Commonwealth Bank of Australia ABN 48 123 123 124 AFSL and Australian credit licence 234945

THE TRUSTEES 49 HILLCREST AVE MONA VALE NSW 2103

Your Statement

Statement 26	(Page 1 of 2)
Account Numbe	r 06 2205 10339447
Statement	May 2022 - 12 Aug 2022
Closing Balance	
Enquiries (24 hou	13 1998 Jrs a day, 7 days a week)

Direct Investment Account

003

If this account has an attached overdraft limit or facility and we send you a statement every 4 or 6 months, we will update your statement preference to every 3 months as part of changes made to the new Banking Code of Practice from 1 July 2019.

The Commonwealth Direct Investment Account is the preferred cash account for SMSF customers. Enjoy the convenience of managing your investments through NetBank and the CommBank app.

Name: S AND N RIHANI PTY LTD ITF RIHANI SUPER FUND

Note: Have you checked your statement today? It's easy to find out more information about each of your transactions by logging on to the CommBank App or NetBank. Should you have any questions on fees or see an error please contact us on the details above. Cheque proceeds are available when cleared.

The date of transactions shown here may be different on your other transaction lists (for example, the transaction list that appears on the CommBank app).

Date	Transaction		Deb	it Crei	tit 👘	Balance
13 May	2022 OPENING BALANCE					\$160,763.94 CR
16 May	Chq 000042 presented	ne na serie and a series and a series of the series of t	78,750.2	22	en e	\$82,013.72 CR
31 May	Direct Credit 441702 THE NOVAK AGENCY OWNER PAYMNT RIHAN	, and a second second (em esti ana eterta dia y tyta erata ana ay	2,975.	09	\$84,988,81 CR
01 Jun	Credit Interest	an a	***	7.	77	\$84,996.58 CR
07 Jun	Wdl Branch MONA VALE	nin dar menandar produktion and an and and	51,000.0)0	aan astrono Spans	\$33,996.58 CR
30 Jun	Direct Credit 441702 THE NOVAK AGENCY OWNER PAYMNT RIHAN			1,189.	90	\$35,186.48 CR
01 Jul	CREDIT INTEREST EARNED on this accour to June 30, 2022 is \$68.86	nt		en etten etten generationen die sternen er		nen egen underen statuten bei den Schenden under gung.
01 Jul	Credit Interest	an na artige graf ang ana tang kanatar ang	1, ng ma taona 1, ann an Annaichean ag mar g	6.	44	\$35,192.92 CR
29 Jul	Direct Credit 441702 THE NOVAK AGENCY OWNER PAYMNT RIHAN	an de en demonte de marce de la construction de la Construction de la Construction de la Construction de la con Construction de la construction de l	namma (n. 2000) an land ann an san tarainn an s	2,593.	91	\$37,786.83 CR
01 Aug	Credit Interest	a na she da sa a gara sa ili ina basan anatara da ba sa		11.	99	\$37,798.82 CR
12 Aug	2022 CLOSING BALANCE					\$37,798.82 CR
	Opening balance -	Total debits	+ Tol	al credits	esian traj	Closing balance
	\$160,763.94 CR	\$129,750.22	n daa daa yo a dhar daada	\$6,785.10		\$37,798.82 CR

* 44



Your account confirmation as at 03 March 2022

Thank you for banking with us. Here is a quick summary of some of the important features of your Account.

If you have any questions or need more information please go to netbank.com.au, call 13 2221 or visit any branch.

Account details	
Account type	Term Deposit
Account number	220550179724
BIC/SWIFT Code	CTBAAU2S
Account holder(s)	NADIA RIHANI AND SULEIMAN RIHANI AND S AND N RIHANI PTY LTD AS TRUSTEES FOR RIHANI SUPER FUND
Investment term	12 Months
Amount invested at start of term	\$107,156.59
Current balance	\$107,745.95
Start date	03/03/2022
Maturity date	03/03/2023
TFN/ABN/Exemption quoted	Yes
Early withdrawal	31 days' notice is required to withdraw before maturity. A prepayment interest adjustment and administration fee will apply.
Maturity instructions	Place in Holding Facility
	At maturity we will place your funds in the holding facility of your account, where you can choose to reinvest or withdraw your funds anytime once you decide what to do. Holding facility interest is paid every 7 days at the applicable interest rate, and may be lower than for a fixed term. Please refer to the Term Deposit General Information and Terms and Conditions for more information.
	If you wish to update your maturity instructions, please visit any of our branches, contact your Relationship Manager, call 13 2221 or provide your instructions on netbank.com.au before the maturity date.
Features	You can use NetBank to manage your Term Deposit online, including keeping track of your maturity date and interest payments. Contact us to get started using NetBank today.
Credit interest	
Interest rate	0.30% p.a.
When is interest paid?	You have chosen to receive your interest every 12 months and/or at maturity. For terms of 12 months or less, interest is paid at maturity.
Nominated account for interest payments	Added to your Term Deposit balance.

NOVAK

Freshwater Management Group P/L 822 PITTWATER ROAD, DEE WHY NSW 2099 CALL US 8978 6888 or EMAIL info@novak.com.au ABN: 44 770 739 215

S & N RIHANI P/L ITF RIHANI SUPER FUND 49 HILLCREST AVENUE MONA VALE NSW 2103

Ref: RIHANSUL Page: 1

S & N RIHANI P/L ITF RIHANI SUPER FUND Owner Income & Expenditure for July 2021 to June 2022 Manager: Cleo Whithear & Angela

յս	l Aug	Sep	Oct	Nov	Dec	Jau	Feb	م ا	Apr	Мау	Jun	' Tol
Propert	y: 2	25/89 0/	AKS AV	ENUE	DEE WI	IY NS	N 2099				**************************************	
Balance Bro	ught Forward											
176.9		0.00	0.00	0.00	0.00	0.00	2611.69	2222.03	5240.12	6759.64	0.00	176.95
Income												
101 Rent	tal income											
2920.00	0 2920.00	4380,00	2920.00	2920.00	2920.00	2920.00	4663.75	3193.75	3193,75	3193.75	3193.75	39338.75
2920.00	0 2920,00	4380.00	2920.00	2920.00	2920.00	2920.00	4663,75	3193.75	3193.75	3193.75	3193.75	39338.75
Expanditure												
201 State	utory Outgoing	- COUNCIL P	RATES									
0.00) 366.60	0.00	366,40	0.00	0.00	0.00	366.40	0.00	0.00	366.40	0.00	1465,80
202 State	utory Outgoing	- WATER RA	ATES									
150.99	90.00	0,00	150.99	0.00	0.00	147.71	0.00	0.00	149.35	0.00	0,00	599.04
203 State	utory Outgoing	- STRATA LI	EVIES									
0.00	0.00	1416.87	0.00	1349.77	0.00	0.00	0.00	0.00	1349.22	0.00	1828.19	5944.05
210 State	utory Outgoing	- INSURANC	e levy									
0.00	0.00	0.00	0.00	0.00	0.00	0.00	449.00	0.00	0,00	0.00	0.00	449.00
330 REP	AIRS & MAINI	l' (Varied Job	5)									
0.00	0.00	0.00	0.00	0.00	0.00	0.00	3140.00	0.00	0.00	0.00	0,00	3140.00
	CTRICIAN											
352.00		0.00	0.00	0.00	0.00	0.00	0,00	0.00	0.00	0.00	0,00	352.00
	MBING											
0.00		0.00	0.00	0,00	359.78	0.00	0.00	0.00	0.00	0.00	0.00	359.76
	SING FEES									A		
0.00		0.00	0.00	0.00	0.00	0.00	841.50	0.00	0.00	0.00	0.00	841.50
	AGEMENT SE											
146.00		219.00	146.00	146.00	146.00	146.00	233,19	159,69	159.69	159.69	159.69	1966.95
	ON FEES	44.00	43.00	48.00	44.00	44.00	44 44	4 ° 47	10 04	10.00	9 M / 10	0.06
14,60) 14.60	21.90	14.60	14.60	14.60	14.60	23.32	15.97	15.97	19.88	15.97	200.61

NOVAK

Freshwater Management Group P/L 822 PITTWATER ROAD, DEE WHY NSW 2099 CALL US 8978 6888 or EMAIL info@novak.com.au ABN: 44 770 739 215

S & N RIHANI P/L ITF RIHANI SUPER FUND 49 HILLCREST AVENUE MONA VALE NSW 2103

Ref: RIHANSUL Page: 2

S & N RIHANI P/L ITF RIHANI SUPER FUND Owner Income & Expenditure for July 2021 to June 2022 Manager: Cleo Whithear & Angela

Jul	Aug	Sep	Oct	Nov	Dec	Jan	Feb	Mar	Apr	May	Jun	Tot
					;- /;- - ;-;;-;				e en		2007 factores conserve a server con	a)
0.00	0.00	0.00	0,00	0,00	0.00	0.00	0.00	0.00	0.00	39.09	0.00	39.09
663,59	527.20	1657,77	677.99	1510.37	520,38	308.31	5053.41	175.66	1674.23	585,08	2003.85	15357,80
ed Forward 0.00	0.00	0.00	0.00	0.00	0.00	2611.69	2222.03	5240.12	6759,64	0.00	0.00	0.00
ncome 2433.36	2392.80	2722.23	2242.01	1409.63	2399,64	0.00	0.00	0.00	0.00	9368.33	1189,90	24157,90
	END OF 0.00 663.59 ed Forward 0.00	END OF FINANCIA 0.00 0.00 663.59 527.20 ad Forward 0.00 0.00	END OF FINANCIAL YEAR SUM 0.00 0.00 0.00 663.59 527.20 1657.77 ed Forward 0.00 0.00 0.00	END OF FINANCIAL YEAR SUMMARY 0.00 0.00 0.00 0.00 663.59 527.20 1657.77 677.99 ad Forward 0.00 0.00 0.00 0.00 0.00 0.00 0.00	END OF FINANCIAL YEAR SUMMARY 0.00 0.00 0.00 0.00 0.00 663.59 527.20 1657.77 677.99 1510.37 ad Forward 0.00 0.00 0.00 0.00 0.00 1000116	END OF FINANCIAL YEAR SUMMARY 0.00 0.00 0.00 0.00 0.00 663.59 527.20 1657.77 677.99 1510.37 520.36 ad Forward 0.00 0.00 0.00 0.00 0.00 acome 0.00 0.00 0.00 0.00 0.00	END OF FINANCIAL YEAR SUMMARY 0.00 0.00 0.00 0.00 0.00 663.59 527.20 1657.77 677.99 1510.37 520.36 308.31 ad Forward 0.00 0.00 0.00 0.00 0.00 2611.69 acome 0.00 0.00 0.00 0.00 0.00 2611.69	END OF FINANCIAL YEAR SUMMARY 0.00 0.00 0.00 0.00 0.00 0.00 663.59 527.20 1657.77 677.99 1510.37 520.36 308.31 5053.41 ed Forward 0.00 0.00 0.00 0.00 2611.69 2222.03 tcothe 0.00 0.00 0.00 0.00 0.00 169	END OF FINANCIAL YEAR SUMMARY 0.00 0.00 0.00 0.00 0.00 0.00 0.00 663.59 527.20 1657.77 677.99 1510.37 520.36 308.31 5053.41 175.66 ad Forward 0.00 0.00 0.00 0.00 2611.69 2222.03 5240.12 tcothe 100 100 100 100 100 100 100	END OF FINANCIAL YEAR SUMMARY 0.00 0.00 0.00 0.00 0.00 0.00 0.00 0.00 663.59 527.20 1657.77 677.99 1510.37 520.36 308.31 5053.41 175.66 1674.23 ad Forward 0.00 0.00 0.00 0.00 2611.69 2222.03 5240.12 6759.64 tcortrie 100 100 100 100 100 100 100 100 100	END OF FINANCIAL YEAR SUMMARY 0.00 0.00 0.00 0.00 0.00 0.00 0.00 0.00 39.09 663.59 527.20 1657.77 677.99 1510.37 520.36 308.31 5053.41 175.66 1674.23 585.06 ad Forward 0.00 0.00 0.00 0.00 0.00 2611.69 2222.03 5240.12 6759.64 0.00 tcortrie 100 0.00 0.00 0.00 0.00 10.00 10.00	END OF FINANCIAL YEAR SUMMARY 0.00

PLAN NO. 4669

ABN: 12375418701 89 OAKS AVENUE DEE WHY NSW 2099 Accounts: 1300889227 Mason & Brophy Strata Management Pty Limited

OWNERS CORPORATION NOTICE OF LEVY CONTRIBUTION BEING DUE

S & N RIHANI P/LInvoice No: 0000235Issue Date:01/05/22THE NOVAK AGENCYPO BOX 1665Net Amount Payable:\$ 78,750.22DEE WHYNSW2099Due Date:10/06/2022

New Charges for Owners Corporation for Plan No. 4669 - ABN: 12375418701

Lot No. 25 Unit 26 info@novak.com.au			Previous Balance:		\$68,077.21 DR
Address: 89 OAKS AVENUE, DEE WHY, NSW 2099			Penalty Interest:		0.00
Lot Entitlement: 265			Issued Levies Not	Due:	. 0.00
Description	Transaction Type	Fund	Net	GST	Totals
Levy - Replacing the Roof Membrane - 10 JUNE 2022	Special	Capital	9,702.74	\$970.27	10,673.01
Arrears at time of printing					68,077.21
Gross Amount					78,750.22
Net Amount Payable				\$	78,750.22
Penalty Interest will be applied at 10.00% per annum if not paid	within one month of due da	ste.			

If mailing your payment please tear off this slip and return with payment. DO NOT include correspondence with your payment.

Please make cheques payable to: Owners Corporation for Plan No. 4669

	DEFT Reference Number: AYMENT SYSTEMS 3052 7541 4361 1660 0188		EBB TIDE Lot No. 25 Unit 25 EBB TIDE	
How to I By post:	Agy Mail this slip with your cheque te: DEFT Payment Systems, GPO Box 4690, SYUNEY NSW 2001		Involce No:	0000235
Враў:	Contact your bank, crodit unlen or building society to make this payment from your cheque or savings account.		Net Amount Payable: Due Date:	\$ 78,750.22 10/06/2022
By phone:	Please call 1300 301 090 to make your payment using Mastercard, Visa, Diners Club or American Express.	if PAY	Biller Code: 96503 Reference: 3052 7541 4361	1660 0199
Internét:	Visit www.deft.com.au and use the DEFT reference number supplied on this page.	A Dest		
In persón:	Present this page to make your payment by cheque or EFTPOS at any post office.	Bilipay	заложите на поставание на постав	

Paymenta by credit or debit card may attract a surcharge. Registration is required for payments from cheque or savings accounts. Registration forms available from www.deft.com.au or calt 1800 672 162. *496 305275414 36116600188

Invoice Date 31 Jan 2022

Invoice Number INV-9294

TAX INVOICE

Rihani Super Fund 49 Hillcrest Avenue MONA VALE NSW 2103 AUSTRALIA ABN: 96 284 640 498

Description	Quantity	Unit Price	GST Ar	mount AUD
SF, Preparation and Lodgement of financial Accounts for the Self-Managed Superannuation Fund for the period ended 30th June 2021.	1.00	1,625.00	10%	1,625.00
ASF, Audit of Self-Managed Superannuation Fund and calculation of minimum pension.	1.00	725.00	10%	725.00
			Subtotal	2,350.00
		Tota	GST 10%	235.00
		Invoice 1	otal AUD	2,585.00
		Total Net	Payments AUD	2,585.00
		Amount	Due AUD	0.00


PAYMENT ADVICE

To: Pacific Ridge Capital PO BOX 613 BALGOWLAH NSW 2093 AUSTRALIA **Due Date: 07 Feb 2022**

Customer	Rihani Super Fund
Invoice Number	INV-9294
Amount Due	0.00
Due Date	07 Feb 2022
Amount Enclosed	

Enter the amount you are paying above

Pacific Ridge Capital BSB: 032-101 ACCOUNT NO: 148238





Australian Government Australian Taxation Office AgentMONEYTAX (BROOKVALE)ClientTHE TRUSTEE FOR RIHANISUPER FUNDABN96 284 640 498TFN916 378 418

Income tax 551

Date generated	08/11/2022
Overdue	\$0.00
Not yet due	\$0.00
Balance	\$0.00

Transactions

2 results found - from 08 November 2020 to 08 November 2022 sorted by processed date ordered newest to oldest

Processed date	Effective date	Description	Debit (DR)	Credit (CR)	Balance
17 Feb 2022	16 Feb 2022	Payment received		\$259.00	\$0.00
2 Feb 2022	16 May 2022	Tax return Self Man Superfund - Income Tax for the period from 01 Jul 20 to 30 Jun 21	\$259.00		\$259.00 DR

RIHANI SUPER FUND

Trial Balance

s At 30 Jun 2022						
		As at 30 Jun 2021		As at 30 Jun 2022		
De	bit	Credit	Quantity	Debit	Credit	Quantity
ncome						
Investment Income						
Interest						
Cash At Bank						
CBA Commonwealth Direct	In \$ esti	ment Acc002u86		\$	68.86	
CBA Term Deposit XXXX972	4\$	1,498.94		\$	589.36	
National Australia Bank IBD	\$	6,227.44		\$	513.17	
Total Cash At Bank	\$	7,819.23		\$	1,171.39	
Total Interest	\$	7,819.23		\$	1,171.39	
Rent						
Direct Property						
25 / 89 Oaks Avenue	\$	37,230.00		\$	39,338.75	
Total Direct Property	\$	37,230.00		\$	39,338.75	
Total Rent	\$	37,230.00		\$	39,338.75	
Total Investment Income	\$	45,049.23		\$	40,510.14	
otal Income	\$	45,049.23		\$	40,510.14	

Expenses

Member Payments

Pensions Paid				
Mr Suleiman Rihani				
SULIEMSAN RIHANN9,060.00			\$ 27,840.00	
Total Mr Sul \$ iman Ri f1&;060.00			\$ 27,840.00	
Mrs Nadia Rihani				
NADIA 🕸 HANI 18,940.00			\$ 20,760.00	
NADIA RIHANI 2	\$	0.00	\$ 2,400.00	
Total Mrs Nadia Riha i18,940.00			\$ 23,160.00	
Total Pensions Raid 38,000.00			\$ 51,000.00	
Total Member Paym ê nts 38,000.00			\$ 51,000.00	
Other Expenses				
Accountancy Fee 1,947.00			\$ 1,963.50	
Auditor Fee \$ 797.50			\$ 797.50	
Bank Fees				
Cash At Bank				
National Australia Bank IBD	Ś	0.00	\$ 12.00	
. <u></u>			\$	
Total Cash At Bank	\$	0.00	12.00	
Total Bank Fees	\$	0.00	\$ 12.00	
Property Expenses				
Agents Management Fee				
Direct Property				
25 /\$89 Oaks A2,6690e65			\$ 2,206.65	
Total Diract Proper2)090.65			\$ 2,206.65	
Total Agents Manager 2,019 0.65			\$ 2,206.65	
Council Rates				
Direct Property				
25 / \$ 89 Oaks A iy465e4 8			\$ 1,465.80	
Total Dir ê ct Proper ty435.48			\$ 1,465.80	
Total Counc \$ Rates 1,435.48			\$ 1,465.80	
Insurance Premium				
Direct Property				
25 / \$ 89 Oaks Av 4 779€00			\$ 449.00	

Total Dir \$ ct Property 479.00				\$	449.00		
Total Insurar \$ ce Premiun 479.00				\$	449.00		
Legal Fees							
Direct Property							
25 / 89 Oaks Avenue	\$	0.00		\$	841.50		
Total Direct Property	\$	0.00		\$	841.50		
Total Legal Fees	\$	0.00		\$	841.50		
Total Legal Fees	Ş	0.00		\$	841.50		
Property Capital Improvement							
Direct Property		0.00			70 750 00		
25 / 89 Oaks Avenue	\$	0.00		\$	78,750.22		
Total Direct Property	\$	0.00		\$	78,750.22		
Total Property Capital Improvem	er \$ t	0.00		\$	78,750.22		
Repairs Maintenance							
Direct Property							
25 /\$89 Oaks A2√@efn12c84				\$	3,851.76		
Total Dirêct Properay112.34				\$	3,851.76		
Total Repair\$Mainten☎€€2.34				\$	3,851.76		
Strata Levy Fee							
Direct Property							
25 /\$89 Oaks A5√≜£00ue00				\$	5,944.05		
Total Dir \$ ct Prope 5y101.00				\$	5,944.05		
Total Strata Sevy Fee 5,101.00				\$	5,944.05		
				Ŷ	0,544.00		
Water Rates							
Direct Property 25 /\$ 89 Oaks Av ēfi¢e 44				\$	599.04		
· · · · · · · · · · · · · · · · · · ·							
Total Dir \$ ct Property 584.44				\$	599.04		
Total Water Nates 584.44				\$	599.04		
Total Property E \$ penses 11,802.91				\$	94,108.02		
Regulatory Fees 55.00				\$	56.00		
SMSF Superv\$sory Levy259.00				\$	259.00		
Total Other Expense \$ 14,861.41				\$	97,196.02		
Investment Losses							
Decrease in Market Value Direct Property							
25 / 89 Oaks Avenue	\$	375,000.00		\$	300,000.00		
Total Dispet Dreporty	\$			\$			
Total Direct Property		375,000.00			300,000.00		
Total Decrease in Market Value	\$	375,000.00		\$	300,000.00		
Total Investment Losses	\$	375,000.00		\$	300,000.00		
otal Expenses	\$	322,138.59		\$	448,196.02		
_							
ncome Tax							
otal Income Tax	\$	0.00				\$ 0.00	
rofit & Loss Clearing Account							
otal Profit & Loss Clearing \$ ccoun 867,187.82						\$ 407,685.88	
ssets							
Investments							
Direct Property			4	ć	1 010 000 00		1
25 / 89 Oak \$ Aven 1,8 10,000.00			I	\$	1,010,000.00		1
Total Direct Property 1,310,000.00				\$	1,010,000.00		
Other Fixed Interest Securities	;						
CBA Term Deposit 5492	\$	0.00		\$	480,000.00		480,000

Total Other Fixed Interest Securities	s \$	0.00	\$ 480,000.00		
Total Investments \$ 1,310,000.00)		\$ 1,490,000.00		
Other Assets					
Cash At Bank					
CBA Comm ŝ nwealt h 120/541. IAS	estme	nt Account	\$ 35,186.48		
CBA Term D&posit XIXXX/19562549			\$ 107,745.95		
National Au \$ tralia B 500%,7819 .34	ļ			\$ 0.00	
Total Cash At Bashk 730,441.36)		\$ 142,932.43		
Receivables					
Investment Income Receivable	•				
Rent					
Direct Property					
\$\$5 / 89 Oaks 760 And 7	ue			\$ 0.00	
Tota \$ Direct Prop te76,95	i			\$ 0.00	
Total Re \$ t 176.95	i			\$ 0.00	
Total Investr \$ ent Incom e R695	vable			\$ 0.00	
Total Receivable \$176.95	i			\$ 0.00	
Total Other Assets \$ 730,618.31			\$ 142,932.43		
al Assets \$ 2,040,618.31			\$ 1,632,932.43		
bilities					
al Liabilities	\$	0.00		\$ 0.00	
ember Entitlements Member Entitlement Account	s				
Mr Suleiman Rihani					
SULIEMAN RIHANI	\$	927,923.24		\$ 737,942.20	
Total Mr Suleiman Rihani	\$	927,923.24		\$ 737,942.20	
Mrs Nadia Rihani					
Accumulation	\$	115,815.80		\$ 0.00	
NADIA RIHANI	\$	996,879.27		\$ 801,823.92	
NADIA RIHANI 2	\$	0.00		\$ 93,166.31	
Total Mrs Nadia Rihani	\$	1,112,695.07		\$ 894,990.23	
	\$	2,040,618.31		\$ 1,632,932.43	
Total Member Entitlement Accounts	Ş				
Total Member Entitlement Accounts al Member Entitlements	\$	2,040,618.31		\$ 1,632,932.43	