Contributions Report

As at 30 June 2021

MEMBER AGE:

Mr Alan Jennings 92 (at 30/06/2021)

DATE OF BIRTH: STATUS:

17 Jun 1929

Member must meet the work test criteria to make further contributions.

'Bring Forward Rule' can NOT be triggered this year; member was 67 or older.

Contribution Summary

	Note	2021	2020	2019
Concessional Cap	1,6			
- General		25,000.00	25,000.00	25,000.00
- Unused Carried Forward		50,000.00	25,000.00	-
- Maximum		75,000.00	50,000.00	25,000.00
Concessional Claimed (Member)		-	-	-
Concessional Claimed (Linked)		=	-	-
Concessional Claimed (External)		-	-	-
Allowable to 30/06/2021		75,000.00	50,000.00	25,000.00
Non-Concessional Cap	1	-	-	-
Concessional Excess		-	-	-
Non-Concessional Claimed (Member)		-	-	-
Non-Concessional Claimed (Linked)		-	-	-
Non-Concessional Claimed (External)		-	-	-
Allowable to 30/06/2021		-	-	-
Non-Concessional Excess		-	-	-
Total Super Balance	8	177,371.92	166,303.20	213,011.81
Previous Year Non-Concessional - Trigger Ye	ar Activated	2020		0.00
		2019		0.00

Notes

6.If the Total Super Balance at 30/06 prior is equal to or greater than the general transfer balance cap your Non-Concessional Cap for this income year is zero 8.If the Total Super Balance at 30/06 prior is less than \$500,000 unused concessional contributions in previous years may be brought forward commencing 1/7/2018. The Total Super Balance does not include any balances in other Superannuation Funds

^{1.} These figures should not be relied upon without confirming prior year contributions. Your Non-Concessional Contributions and bring forward entitlement may be reduced if you have balances in other Superannuation Funds

Contributions Report

As at 30 June 2021

MEMBER AGE:

Mrs Susan Jennings 77 (at 30/06/2021)

DATE OF BIRTH: STATUS:

Member must meet the work test criteria to make further contributions. 03 Jun 1944

'Bring Forward Rule' can NOT be triggered this year; member was 67 or older.

Contribution Summary

	Note	2021	2020	2019
Concessional Cap	1,6			
- General		25,000.00	25,000.00	25,000.00
- Unused Carried Forward		50,000.00	25,000.00	-
- Maximum		25,000.00	25,000.00	25,000.00
Concessional Claimed (Member)		-	-	-
Concessional Claimed (Linked)		-	-	-
Concessional Claimed (External)		-	-	-
Allowable to 30/06/2021		25,000.00	25,000.00	25,000.00
Non-Concessional Cap	1	-	-	-
Concessional Excess		-	-	-
Non-Concessional Claimed (Member)		-	-	-
Non-Concessional Claimed (Linked)		-	-	-
Non-Concessional Claimed (External)		-	-	-
Allowable to 30/06/2021		-	-	-
Non-Concessional Excess		-	-	-
Total Super Balance	8	3,594,817.68	3,225,631.71	4,350,131.28
Previous Year Non-Concessional - Trigger Ye	ar Activated	2020		0.00
		2019		0.00

Notes

6.If the Total Super Balance at 30/06 prior is equal to or greater than the general transfer balance cap your Non-Concessional Cap for this income year is zero 8.If the Total Super Balance at 30/06 prior is less than \$500,000 unused concessional contributions in previous years may be brought forward commencing 1/7/2018. The Total Super Balance does not include any balances in other Superannuation Funds

^{1.} These figures should not be relied upon without confirming prior year contributions. Your Non-Concessional Contributions and bring forward entitlement may be reduced if you have balances in other Superannuation Funds

Trial Balance

As at 30 June 2021

			2021		2020
Account Number	Account Units Description	Debit \$	Credit \$	Debit \$	Credit \$
106	Pension Member Balance				
106 00002	Jennings, Alan (00001) ACCOUNT RETIREMENT PENSION		166,303.20		213,011.81
106 00004	Jennings, Susan (00003) ACCOUNT RETIREMENT PENSION		1,256,173.22		1,558,682.54
125	Accumulation Member Balance				
125 00003	Jennings, Susan		1,969,458.49		2,791,448.74
201	Term Deposits				
201 0005	BOQ	-		485,352.81	
205	Australian Listed Shares				
205 00003	NABPF : Nat. Bank Cap Note 3- Bbsw+4.00% PERP				
	4,953.0000	534,379.17		507,632.97	
205 0146	ANZ Banking Grp Ltd				
	3,500.0000	98,525.00		-	
205 0380	BHP Billiton Limited 6,895.0000	334,890.15		246,978.90	
205 0592	Colesgroup Ordinary Fully Paid 6,350.0000	108,521.50		_	
205 0661	COMMONWEALTH BANK OF AUSTRALIA. CAP NOTE 3-BBSW+3.90%	,			
	4,952.0000	505,104.00		501,142.40	
205 0736	Westpac Capital Notes Deferred Settlement				
205 0777	5,000.0000 AGL Energy Ordinary Fully Paid	525,000.00		505,000.00 246,798.75	
205 0995	Fortescue Metals Grp 10,000.0000	233,400.00		-	
205 1671	National Aust. Bank 13,540.0000	355,018.80		246,698.80	
205 2346	Telstra Corporation. 118,000.0000	443,680.00		-	
205 25	ANZ Bank Cap Note 3-Bbsw+4.70% Perp 4,830.0000	516,568.50		501,112.50	
205 9363	Medibank Private Limited 24,000.0000	75,840.00		_	
290	Cash at Bank				
290 0005	CBA Direct Investment Account	14,091.86		102,097.44	
450	Provisions for Tax - Fund				
450 0009	Provision for Income Tax (Fund)		(27,170.62)		(49,120.34)
601	Term Deposits				
601 0005	BOQ		4,753.48		9,136.24
Fund: IENIN					Pago 1

Trial Balance

As at 30 June 2021

			2021		2020
Account Number	Account Units Description	Debit \$	Credit \$	Debit \$	Credit \$
605	Australian Listed Shares				
605 00003	NABPF : Nat. Bank Cap Note 3- Bbsw+4.00% PERP		14,076.42		3,994.59
605 0146	ANZ Banking Grp Ltd - Dividends		-		16,000.00
605 0380	BHP Billiton Limited - Dividends		14,244.44		-
605 0660	Commonwealth Bank Dividends		-		34,480.00
605 0661	Commonwealth Bank. Brokerfir - Dividends		13,734.87		3,925.95
605 0736	Westpac Capital Notes Deferred Settlement		13,158.50		3,838.00
605 0777	AGL Energy Ordinary Fully Paid		7,382.25		-
605 1671	National Aust. Bank - Dividends		4,062.00		49,800.00
605 2340	Technology One - Dividends		=		6,146.00
605 2346	Telstra Corporation Dividends		9,440.00		16,000.00
605 25	ANZ Bank Cap Note 3-Bbsw+4.70% Perp		16,049.13		4,545.03
605 2553	Westpac Banking Corp - Dividends		-		35,400.00
690	Cash at Bank				
690 0005	CBA Direct Investment Account		252.70		2,141.74
780	Market Movement Non-Realised				
780 0014	Market Movement Non-Realised - Securities - Fixed Interest		15,456.00		(481.23)
780 0015	Market Movement Non-Realised - Shares - Listed		363,009.89		(1,363.36)
785	Market Movement Realised				
785 0015	Market Movement Realised - Shares - Listed		(70,671.76)		(972,027.48)
801	Fund Administration Expenses				
801 0001	Accountancy Fees	1,220.00		1,220.00	
801 0005	Audit Fees	385.00		385.00	
825	Fund Lodgement Expenses				
825 0005	ATO Annual Return Fee - Supervisory levy	259.00		259.00	
860	Fund Tax Expenses				
860 0004	Income Tax Expense	(27,170.77)		(49,120.34)	
906	Pension Member Payments				
906 00002	Jennings, Alan (00001) ACCOUNT RETIREMENT PENSION	10,000.00		12,000.00	
906 00004	Jennings, Susan (00003) ACCOUNT RETIREMENT PENSION	40,000.00		48,000.00	
925	Accumulation Member Payments				
925 00003	Jennings, Susan	=		370,000.00	
		3,769,712.21	3,769,712.21	3,725,558.23	3,725,558.23
	=	3,703,712.21	5,705,712.21	J,12J,330.23	J, 1 ZJ, JJ0.ZJ

Operating Statement

For the year ended 30 June 2021

	Note	2021 \$	2020 \$
REVENUE			
Investment Revenue			
Australian Listed Shares	3	92,147.61	174,129.57
		92,147.61	174,129.57
Other Revenue			
Term Deposits	2	4,753.48	9,136.24
Cash at Bank	4	252.70	2,141.74
Market Movement Non-Realised	5	378,465.89	(1,844.59)
Market Movement Realised	6	(70,671.76)	(972,027.48)
	_	312,800.31	(962,594.09)
Total Revenue	_	404,947.92	(788,464.52)
EXPENSES			
General Expense			
Fund Administration Expenses	7	1,605.00	1,605.00
Fund Lodgement Expenses	8	259.00	259.00
		1,864.00	1,864.00
BENEFITS ACCRUED AS A RESULT OF OPERATIONS BEFORE INCOME TAX		403,083.92	(790,328.52)
		403,063.92	(790,328.32)
Tax Expense	0	(27.470.77)	(40.4.20.2.4)
Fund Tax Expenses	9 —	(27,170.77)	(49,120.34)
	_	(27,170.77)	(49,120.34)
BENEFITS ACCRUED AS A RESULT OF OPERATIONS		430,254.69	(741,208.18)

Statement of Financial Position

As at 30 June 2021

	Note	2021 \$	2020 \$
INVESTMENTS			
Australian Listed Shares	11	3,730,927.12	2,755,364.32
	-	3,730,927.12	2,755,364.32
OTHER ASSETS	-		
Term Deposits	10	-	485,352.81
Cash at Bank	12	14,091.86	102,097.44
		14,091.86	587,450.25
TOTAL ASSETS	_	3,745,018.98	3,342,814.57
LIABILITIES			
Provisions for Tax - Fund	13	(27,170.62)	(49,120.34)
		(27,170.62)	(49,120.34)
TOTAL LIABILITIES	_	(27,170.62)	(49,120.34)
NET ASSETS AVAILABLE TO PAY BENEFITS		3,772,189.60	3,391,934.91
REPRESENTED BY: LIABILITY FOR MEMBERS' BENEFITS	=		
Allocated to Members' Accounts	14	3,772,189.60	3,391,934.91
	-	3,772,189.60	3,391,934.91

This Statement is to be read in conjunction with the notes to the Financial Statements

Notes to the Financial Statements

For the year ended 30 June 2021

Note 1: Statement of Significant Accounting Policies

This financial report is a special purpose financial report prepared for distribution to members to satisfy the accountability requirements of the Superannuation Industry (Supervision) Act 1993 and the Trust Deed. The Trustees have determined that the fund is not a reporting entity. The following is a summary of the material accounting policies adopted by the fund in the preparation of the financial report.

Measurement of Assets

Assets of the fund have been measured at net market values after allowing for costs of realisation. Changes in the net market value of assets are brought to account in the operating statement in the periods in which they occur.

Net market values have been determined as follows:

- (i) Shares in listed companies, government securities and other fixed interest securities by reference to the relevant market quotations at the reporting date;
- (ii) Mortgage loans by reference to the outstanding principal of the loans;
- (iii) Units in managed funds by reference to the unit redemption price at reporting date;
- (iv) Insurance policies by reference to the surrender value of the policy; and
- (v) Property, Plant and equipment at trustees' assessment of their realisable value.

Liability for Accrued Benefits

The liability for accrued benefits is the fund's present obligation to pay benefits to members and beneficiaries and has been calculated as the difference between the carrying amounts of the assets and the carrying amounts of the sundry liabilities and income tax liabilities as at reporting date.

Income Tax

The income tax expense (revenue) for the year comprises current income tax expense (income and deferred tax expense (income).

Current income tax expenses charged to the profit or loss is the tax payable on taxable income calculated using the applicable income tax rates enacted, or substantially enacted, as at reporting date. Current tax liabilities (assets) are therefore measured at the amounts expected to be paid (recovered from) the relevant taxation authority.

Future income tax benefits are not brought to account unless there is virtual certainty of realisation of the asset or tax loss as the case may be.

The fund brings to account the future tax liability and corresponding expense for unrealised capital gains. Due to the uncertainty of realisation no future tax benefit is recognised for unrealised capital losses.

As the fund is a full pension fund, the net fund income is exempt pension income and hence there is no income tax liability on earnings.

Superannuation Contributions Surcharge (abolished from 1/7/05)

The trustees are unable to determine the amount of the surcharge liability for the current reporting period with sufficient accuracy for inclusion in the financial report until an assessment is received from the Australian Taxation Office. The fund recognises superannuation contributions surcharge as an expense at the time of receipt of an assessment and the cost is charged to the relevant member's account.

Fund: JENN Page 1

Notes to the Financial Statements

For the year ended 30 June 2021

	2021 \$	2020 \$
Note 2: Term Deposits		
BOQ	4,753.48	9,136.24
	4,753.48	9,136.24
Note 3: Australian Listed Shares		
AGL Energy Ordinary Fully Paid	7,382.25	-
ANZ Bank Cap Note 3-Bbsw+4.70% Perp	16,049.13	4,545.03
ANZ Banking Grp Ltd - Dividends	-	16,000.00
BHP Billiton Limited - Dividends	14,244.44	-
Commonwealth Bank Dividends	-	34,480.00
Commonwealth Bank. Brokerfir - Dividends	13,734.87	3,925.95
NABPF : Nat. Bank Cap Note 3-Bbsw+4.00% PERP	14,076.42	3,994.59
National Aust. Bank - Dividends	4,062.00	49,800.00
Technology One - Dividends	-	6,146.00
Telstra Corporation Dividends	9,440.00	16,000.00
Westpac Banking Corp - Dividends	-	35,400.00
Westpac Capital Notes Deferred Settlement	13,158.50	3,838.00
	92,147.61	174,129.57
Note 4: Cash at Bank		
CBA Direct Investment Account	252.70	2,141.74
	252.70	2,141.74
Note 5: Market Movement Non-Realised		
Market Movement Non-Realised - Securities - Fixed Interest	15,456.00	(481.23)
Market Movement Non-Realised - Shares - Listed	363,009.89	(1,363.36)
	378,465.89	(1,844.59)
Note 6: Market Movement Realised		
Market Movement Realised - Shares - Listed	(70,671.76)	(972,027.48)
	(70,671.76)	(972,027.48)
Note 7: Fund Administration Expenses		
Accountancy Fees	1,220.00	1,220.00
Audit Fees	385.00	385.00
, doit : CC	1,605.00	1,605.00
Note 8: Fund Lodgement Expenses	.,000.00	-,000.00
ATO Annual Return Fee - Supervisory levy	259.00	259.00
	259.00	259.00

Notes to the Financial Statements

For the year ended 30 June 2021

	2021 \$	2020 \$
Note 9: Fund Tax Expenses		
Income Tax Expense	(27,170.77)	(49,120.34)
	(27,170.77)	(49,120.34)
Note 10: Term Deposits		
BOQ	-	485,352.81
	-	485,352.81
Note 11: Australian Listed Shares		
AGL Energy Ordinary Fully Paid	-	246,798.75
ANZ Bank Cap Note 3-Bbsw+4.70% Perp	516,568.50	501,112.50
ANZ Banking Grp Ltd	98,525.00	-
BHP Billiton Limited	334,890.15	246,978.90
Colesgroup Ordinary Fully Paid	108,521.50	-
COMMONWEALTH BANK OF AUSTRALIA. CAP NOTE 3-BBSW+3.90%	505,104.00	501,142.40
Fortescue Metals Grp	233,400.00	-
Medibank Private Limited	75,840.00	-
NABPF : Nat. Bank Cap Note 3-Bbsw+4.00% PERP	534,379.17	507,632.97
National Aust. Bank	355,018.80	246,698.80
Telstra Corporation.	443,680.00	-
Westpac Capital Notes Deferred Settlement	525,000.00	505,000.00
	3,730,927.12	2,755,364.32
Note 12: Cash at Bank		
CBA Direct Investment Account	14,091.86	102,097.44
	14,091.86	102,097.44
Note 13: Provisions for Tax - Fund		
Provision for Income Tax (Fund)	(27,170.62)	(49,120.34)
	(27,170.62)	(49,120.34)

Fund: JENN docId: 60505:JENN:d2d300e5-ca3a-6d97-8b14-739d30c8acd7

Notes to the Financial Statements

For the year ended 30 June 2021

	2021	2020
	\$	\$
Note 14A: Movements in Members' Benefits		
Liability for Members' Benefits Beginning:	3,391,934.91	4,563,143.09
Add: Increase (Decrease) in Members' Benefits	430,254.69	(741,208.18)
Less: Benefit Paid	50,000.00	430,000.00
Liability for Members' Benefits End	3,772,189.60	3,391,934.91
Note 14B: Members' Other Details		
Total Unallocated Benefits	-	-
Total Forfeited Benefits	-	-
Total Preserved Benefits	-	-
Total Vested Benefits	3,772,189.60	3,391,934.91

Fund: JENN Page 3



Capital gains tax (CGT) schedule 2021

When completing this form

- Print clearly, using a black or dark blue pen only.
- Use BLOCK LETTERS and print one character in each box.
- Do not use correction fluid or covering stickers.
- Sign next to any corrections with your **full signature** (not initials).
- Use in conjunction with company, trust, fund income tax return or the self-managed superannuation fund annual return.
- Refer to the Guide to capital gains tax 2021 available on our website at ato.gov.au for instructions on how to complete this schedule.



Tax file number (TFN) On File

We are authorised by law to request your TFN. You do not have to quote your TFN. However, if you don't it could increase the chance of delay or error in processing your form.

Australian business number (ABN) 93692061467

Taxpayer's name

THE JENNINGS SUPERANNUATION FUND

Current year capital gains and capital losses

Shares in companies		Capital gain		Capital loss
listed on an Australian securities exchange	A \$	735	⋉ К \$	75,220 -⊠
Other shares	В\$	0	₩ L\$	0 -%
Units in unit trusts listed on an Australian securities exchange	C \$	0	№ M \$	0 -><
Other units	D \$	0	N \$	0
Real estate situated in Australia	E \$	0		0 -><
Other real estate	F \$	0	P \$	0 -><
Amount of capital gains from a trust (including a managed fund)	G \$	0	90	
Collectables	Н\$	0	Ø Q \$	0
Other CGT assets and any other CGT events		0	№ R\$	0
Amount of capital gain previously deferred under transitional CGT relief for superannuation funds	S \$	0		unts at labels K to R and write m 2 label A – Total current year s .

Total current year

capital gains

J \$

735

•		
2	Capital losses	- A
	Total current year capital losses	A \$
		. —
	Total current year capital losses applied	B \$
	Total prior year net capital losses applied	C \$ 0 ·∞
	Total capital losses transferred in applied (only for transfers involving a foreign bank branch or permanent establishment of a foreign financial entity)	D \$ 0 ⋅ ∞
	Total capital losses applied	E \$
		Add amounts at B, C and D.
3	Unapplied net capital losses carried forward	
	Net capital losses from collectables carried forward to later income years	A \$ 0 ⋅∞
	Other net capital losses carried forward to later income years	B \$ 2,097,790 ⋅∞
		Add amounts at A and B and transfer the total to label V – Net capital losses carried forward to later income years on your tax return.
4	CGT discount	
	Total CGT discount applied	A \$ 0-><
5	CGT concessions for small business	
	Small business active asset reduction	A \$0
	Small business retirement exemption	B \$ 0 ⋅∞
	Small business rollover	C \$ 0 ·∞
	Total small business concessions applied	D \$ 0 · ×

6 Net capital gain

Net capital gain A \$ 0

1J less 2E less 4A less 5D (cannot be less than zero). Transfer the amount at A to label A – Net capital gain on your tax return.

•	
7	Earnout arrangements
	Are you a party to an earnout arrangement? A Yes, as a buyer Yes, as a seller No Print I in the appropriate box.)
	If you are a party to more than one earnout arrangement, copy and attach a separate sheet to this schedule providing the details requested here for each additional earnout arrangement.
	How many years does the earnout arrangement run for? B 0
	What year of that arrangement are you in? C 0
	If you are the seller, what is the total estimated capital proceeds from the earnout arrangement?
	Amount of any capital gain or loss you made under your non-qualifying arrangement in the income year.
	Request for amendment If you received or provided a financial benefit under a look-through earnout right created in an earlier income year and you wish to seek an amendment to that earlier income year, complete the following:
	Income year earnout right created F 0
	Amended net capital gain or capital losses carried forward G \$
8	Other CGT information required (if applicable)
	Small business 15 year exemption – exempt capital gains A\$
	Capital gains disregarded by a foreign resident B \$
	Capital gains disregarded as a result of a scrip for scrip rollover C\$
	Capital gains disregarded as a result of an inter-company asset rollover D\$
	Capital gains disregarded by a demerging entity E \$

Г	
Taxpayer's declaration	
① If the schedule is not lodged with the income tax return you are required to	sign and date the schedule.
Important Before making this declaration check to ensure that all the information required has be to this form, and that the information provided is true and correct in every detail. If you return, place all the facts before the ATO. The income tax law imposes heavy penalties	are in doubt about any aspect of the tax
Privacy Taxation law authorises the ATO to collect information and disclose it to other government information of the person authorised to sign the declaration. For information about your	
I declare that the information on this form is true and correct.	
Signature	
	Date
	Day Month Year

Contact name

Alan Jennings

0299871958

Daytime contact number (include area code)



Losses schedule

2021

Companies and trusts that do not join consolidated groups should complete and attach this schedule to their 2021 tax return. Superannuation funds should complete and attach this schedule to their 2021 tax return.

Print neatly in BLOCK LETTERS with a black or blue ballpoint pen only. Print one letter or number in each box. Do not use correction fluid or tape.


Place |X| in all applicable boxes.

Refer to Losses schedule instructions 2021, available on our website ato.gov.au for instructions on how to complete this schedule.

Tax file number (TFN)

On File

Name of entity



93692061467

Part A – Losses carried forward to the 2021–22 income year – excludes film losses

1 Tax losses carried forward to later income years

Year of loss		
2020–21	В	0 -><
2019–20	С	0 -><
2018–19	D	0 -><
2017–18	E	0 -><
2016–17	F	0 -><
2015–16 and earlier income years	G	0 -><
Total	U	0 -≫⊲

Transfer the amount at **U** to the **Tax losses carried forward to later income years** label on your tax return.

2 Net capital losses carried forward to later income years

		y c ai s
		Year of loss
74,485 -≫	Н	2020–21
1,292,077	I	2019–20
232,299	J	2018–19
205,759 -≫	K	2017–18
0-><	L	2016–17
293,170 -≫	M	2015–16 and earlier income years
2,097,790	V	Total

Transfer the amount at V to the Net capital losses carried forward to later income years label on your tax return.



Г

Part B - Ownership and business continuity test - company and listed widely held trust only

Complete item 3 of Part B if a loss is being carried forward to later income years and the business continuity test has to be satisfied in relation to that loss.

Do not complete items 1 or 2 of Part B if, in the 2020–21 income year, no loss has been claimed as a deduction, applied against a net capital gain or, in the case of companies, losses have not been transferred in or out.

1	Whether continuity of majority
	ownership test passed

Note: If the entity has deducted, applied, transferred in or transferred out (as applicable) in the 2020–21 income year loss incurred in any of the listed years, print **X** in the **Yes** or **No** box to indicate whether the entity has satisfied the continuity of majority ownership test in respect of that loss.

Year of loss

2020–21	A	Yes	No
2019–20	В	Yes	No
2018–19	С	Yes	No
2017–18	D	Yes	No
2016–17	Ε	Yes	No

2 Amount of losses deducted/applied for which the continuity of majority ownership test is not passed but the business continuity test is satisfied – excludes film losses

2015–16 and earlier income years

Tax losses	G	0	
Net capital losses	н	0	Q

3 Losses carried forward for which the business continuity test must be satisfied before they can be deducted/ applied in later years – excludes film losses

Tax losses	I	0 ->	3
Net capital losses	J	0	3

4 Do current year loss provisions apply?

Is the company required to calculate its taxable income or tax loss for the year under Subdivision 165-B or its net capital gain or net capital loss for the year under Subdivision 165-CB of the *Income Tax Assessment Act* 1997 (ITAA 1997)?

K Yes	No	
--------------	----	--

Part C - Unrealised losses - company only

Note: These questions relate to the operation of Subdivision 165-CC of ITAA 1997.

Has a changeover time occurred in relation to the company after 1.00pm by legal time in the Australian Capital Territory on 11 November 1999?

L Yes No

If you printed \boldsymbol{X} in the \boldsymbol{No} box at $\boldsymbol{L},$ do not complete $\boldsymbol{M},$ \boldsymbol{N} or $\boldsymbol{O}.$

At the changeover time did the company satisfy the maximum net asset value test under section 152-15 of ITAA 1997?

If you printed ${\bf X}$ in the ${\bf No}$ box at ${\bf M}$, has the company determined it had an unrealised net loss at the changeover time?

If you printed **X** in the **Yes** box at **N**, what was the amount of unrealised net loss calculated under section 165-115E of ITAA 1997?

R/I	Voc	No	
IVI	Yes	NO	

n	l ol	-08
	U	200

•	
Part D – Life insurance companies	
Complying superannuation class tax losses carried forward to later income years	P 0-0
Complying superannuation net capital losses carried forward to later income years	Q 0-D
Part E – Controlled foreign company losses	
Current year CFC losses	M 0-D
CFC losses deducted	N 0->
CFC losses carried forward	O
Part F – Tax losses reconciliation statement	
Balance of tax losses brought forward from the prior income year	A 0-0
ADD Uplift of tax losses of designated infrastructure project entities	B 0->
SUBTRACT Net forgiven amount of debt	C 0-D
ADD Tax loss incurred (if any) during current year	D 0-0
ADD Tax loss amount from conversion of excess franking offsets	E 0-⊳
SUBTRACT Net exempt income	F 0-0
SUBTRACT Tax losses forgone	G 0-⊅
SUBTRACT Tax losses deducted	H 0-D
SUBTRACT Tax losses transferred out under Subdivision 170-A (only for transfers involving a foreign bank branch or a PE of a foreign financial entity)	I 0-⊳

Transfer the amount at $\bf J$ to the $\bf Tax$ losses carried forward to later income years label on your tax return.

Total tax losses carried forward to later income years $\,$ $\,$

Г			

If the schedule is not lodged with the income tax return you are required to sign and date the schedule.

Important

Before making this declaration check to ensure that all the information required has been provided on this form and any attachments to this form, and that the information provided is true and correct in every detail. If you are in doubt about any aspect of the tax return, place all the facts before the ATO. The income tax law imposes heavy penalties for false or misleading statements.

Privacy

Taxation law authorises the ATO to collect information and disclose it to other government agencies. This includes personal information of the person authorised to sign the declaration. For information about your privacy go to ato.gov.au/privacy

Taxpayer's declaration

I declare that the information on this form is true and correct.

Signature	
	Date / / /
Contact person	Daytime contact number (include area code)
Alan Jennings	0299871958

Member Account Balances

For the year ended 30 June 2021

Member Accounts	Opening Balance	Transfers & Tax Free Contributions	Taxable Contributions	Transfers to Pension Membership	Less: Member Tax	Less: Member Expenses	Less: Withdrawals	Distributions	Closing Balance
Jennings, Alan (92)									
Accumulation									
Accum (00001)	-	-	-	-	-	-	-	-	-
Pension									
ABP (00002) - 94.72%	166,303.20	-	-	-	-	-	10,000.00	21,068.72	177,371.92
	166,303.20	-	-	-	-	-	10,000.00	21,068.72	177,371.92
	166,303.20	-	-	-	-	-	10,000.00	21,068.72	177,371.92
Jennings, Susan (77)									
Accumulation									
Accum (00003)	1,969,458.49	-	-	-	-	-	-	249,919.62	2,219,378.11
Pension									
ABP (00004) - 94.49%	1,256,173.22	-	-	-	-	-	40,000.00	159,266.35	1,375,439.57
	1,256,173.22	-	-	-	-	-	40,000.00	159,266.35	1,375,439.57
	3,225,631.71	-	-	-	-	-	40,000.00	409,185.97	3,594,817.68
Reserve	-	-	-	-	-	-	-	-	-
TOTALS	3,391,934.91	-	-	-	-	-	50,000.00	430,254.69	3,772,189.60

CALCULATED FUND EARNING RATE:

APPLIED FUND EARNING RATE:

12.6898 %

12.6898 %

Market Values

For the year ended 30 June 2021

Account Number	Account Description	Code	Market Price Date	Market Price	Unit Balance	Market Value
20500003	NABPF : Nat. Bank Cap Note 3-Bbsw+4.00% PERP	NABPF	30/06/2021	107.8900000000	4,953.0000	534,379.17
2050146	ANZ Banking Grp Ltd	ANZ	30/06/2021	28.1500000000	3,500.0000	98,525.00
2050380	BHP Billiton Limited	ВНР	30/06/2021	48.5700000000	6,895.0000	334,890.15
2050592	Colesgroup Ordinary Fully Paid	COL	30/06/2021	17.0900000000	6,350.0000	108,521.50
2050661	COMMONWEALTH BANK OF AUSTRALIA. CAP NOTE 3-BBSW+3.90%	CBAPF	30/06/2021	102.0000000000	4,952.0000	505,104.00
2050736	Westpac Capital Notes Deferred Settlement	WBCPI	30/06/2021	105.0000000000	5,000.0000	525,000.00
2050995	Fortescue Metals Grp	FMG	30/06/2021	23.3400000000	10,000.0000	233,400.00
2051671	National Aust. Bank	NAB	30/06/2021	26.2200000000	13,540.0000	355,018.80
2052346	Telstra Corporation.	TLS	30/06/2021	3.7600000000	118,000.0000	443,680.00
20525	ANZ Bank Cap Note 3-Bbsw+4.70% Perp	ANZPG	30/06/2021	106.9500000000	4,830.0000	516,568.50
2059363	Medibank Private Limited	MPL	30/06/2021	3.1600000000	24,000.0000	75,840.00
	TOTALS					3,730,927.12

^{*} The market value has not been populated via a data feed

Investment Summary

As at 30 June 2021

Investment	Code	Units	Average Unit Cost \$	Market Price \$	Adjusted Cost \$	Market Value \$	Gain / Loss \$	Gain / Loss %	Portfolio Weight %
Cash									
CBA Direct Investment Account	-	-	-	-	14,091.86	14,091.86	-	-	0.38
				-	14,091.86	14,091.86	-		0.38
Domestic Shares									
ANZ Banking Grp Ltd	ANZ	3,500.0000	28.5898	28.1500	100,064.24	98,525.00	(1,539.24)	(1.54)	2.63
BHP Billiton Limited	BHP	6,895.0000	36.2768	48.5700	250,128.39	334,890.15	84,761.76	33.89	8.94
Colesgroup Ordinary Fully Paid	COL	6,350.0000	15.7862	17.0900	100,242.23	108,521.50	8,279.27	8.26	2.90
COMMONWEALTH BANK OF AUSTRALIA.	CBAPF	4,952.0000	101.2966	102.0000	501,620.92	505,104.00	3,483.08	0.69	13.49
Fortescue Metals Grp	FMG	10,000.0000	20.3140	23.3400	203,139.70	233,400.00	30,260.30	14.90	6.23
Medibank Private Limited	MPL	24,000.0000	3.0428	3.1600	73,027.17	75,840.00	2,812.83	3.85	2.03
NABPF: Nat. Bank Cap Note 3-	NABPF	4,953.0000	101.4268	107.8900	502,366.99	534,379.17	32,012.18	6.37	14.27
National Aust. Bank	NAB	13,540.0000	18.4871	26.2200	250,315.56	355,018.80	104,703.24	41.83	9.48
Telstra Corporation.	TLS	118,000.0000	3.1137	3.7600	367,422.32	443,680.00	76,257.68	20.75	11.85
Westpac Capital Notes Deferred	WBCPI	5,000.0000	100.1143	105.0000	500,571.71	525,000.00	24,428.29	4.88	14.02
				-	2,848,899.23	3,214,358.62	365,459.39	12.83	85.83
Fixed Interest Securities									
ANZ Bank Cap Note 3-Bbsw+4.70% Perp	ANZPG	4,830.0000	103.8496	106.9500	501,593.73	516,568.50	14,974.77	2.99	13.79
				-	501,593.73	516,568.50	14,974.77	2.99	13.79
Total Investments					3,364,584.82	3,745,018.98	380,434.16	11.31	100.00

Gain / Loss \$ is equal to Market Value \$ less Adjusted Cost \$ Gain / Loss % is equal to Gain Loss \$ divided by Adjusted Cost \$, expressed as a percentage.

Fund: JENN

Page 1

Registry Reconciliation

As at 30 June 2021

Investment	Code	Investor Reference	Units	Confirmed Balance	Confirmed by	Date confirmed	Difference
Domestic Shares							
ANZ Banking Grp Ltd	ANZ	HIN:X0014478744	3,500.00	3,500.00	COMPUTERSHARE	30/06/2021	-
BHP Billiton Limited	BHP	HIN:X0014478744	6,895.00	6,895.00	COMPUTERSHARE	30/06/2021	=
Colesgroup Ordinary Fully Paid	COL	HIN:X0014478744	6,350.00				
COMMONWEALTH BANK OF AUSTRA	ALIA. CBAPF	HIN:X0014478744	4,952.00	4,952.00	LINK	30/06/2021	-
Fortescue Metals Grp	FMG	HIN:X0014478744	10,000.00	10,000.00	LINK	30/06/2021	=
Medibank Private Limited	MPL	HIN:X0014478744	24,000.00				
NABPF: Nat. Bank Cap Note 3-	NABPF	HIN:X0014478744	4,953.00	4,953.00	COMPUTERSHARE	30/06/2021	=
National Aust. Bank	NAB	HIN:X0014478744	13,540.00	13,540.00	COMPUTERSHARE	30/06/2021	=
Telstra Corporation.	TLS	HIN:X0014478744	118,000.00	118,000.00	LINK	30/06/2021	-
Westpac Capital Notes Deferred	WBCPI	HIN:X0014478744	5,000.00	5,000.00	LINK	30/06/2021	-
Fixed Interest Securities							
ANZ Bank Cap Note 3-Bbsw+4.70% F	Perp ANZPG	HIN:X0014478744	4,830.00	4,830.00	COMPUTERSHARE	30/06/2021	=

Investment Income Comparison

As at 30 June 2021

	General Led	ger Details				Corporate Acti	on Details			Differen	ces
Tran Date	Income	Tax Credits	Reconciled	Effective Date	Record Date	Units	Per Unit	Est. Income	Est. Tax Credits	Income	Tax Credit
ash											
CBA Direct Investme	nt Account										
1/07/2020	252.70	=	Yes			=	=	=	=	252.70	
	252.70	-						-	-	252.70	
Total	252.70	-						-	-	252.70	
omestic Shares											
AGL Energy Ordinary	Fully Paid (AGL)										
25/09/2020	7,382.25	2,531.06	Yes	25/09/2020	26/08/2020	14,475.0000	0.51	7,382.25	2,531.06	=	
	7,382.25	2,531.06						7,382.25	2,531.06	_	
ANZ Banking Grp Ltd	I (ANZ)										
No income recor	ded or expected	for the selected of	date range								
BHP Billiton Limited	(BHP)										
22/09/2020	5,202.70	2,229.73	Yes	22/09/2020	3/09/2020	6,895.0000	0.75	5,202.70	2,229.73	=	
23/03/2021	9,041.74	3,875.03	Yes	23/03/2021	4/03/2021	6,895.0000	1.31	9,041.74	3,875.03	=	
	14,244.44	6,104.76						14,244.44	6,104.76	=	
Colesgroup Ordinary	Fully Paid (COL)										
No income recor	ded or expected	for the selected of	date range								
COMMONWEALTH B	ANK OF AUSTRAL	IA. CAP NOTE 3-E	3BSW+3.90% (CB	APF)							
15/09/2020	3,495.12	1,497.91	Yes	15/09/2020	4/09/2020	4,952.0000	0.71	3,495.12	1,497.91	-	
15/12/2020	3,451.05	1,479.02	Yes	15/12/2020	4/12/2020	4,952.0000	0.70	3,451.05	1,479.02	=	
		1 425 20	Yes	15/03/2021	4/03/2021	4,952.0000	0.68	3,349.04	1,435.30	_	
15/03/2021	3,349.04	1,435.30		13/03/2021		.,					
15/03/2021 15/06/2021	3,349.04 3,439.66	1,435.30	Yes	15/06/2021	4/06/2021	4,952.0000	0.69	3,439.66	1,474.14	-	
					4/06/2021	,			1,474.14 5,886.37	-	
	3,439.66 13,734.87	1,474.14			4/06/2021	,		3,439.66		<u> </u>	
15/06/2021	3,439.66 13,734.87	1,474.14 5,886.37	Yes		4/06/2021	,		3,439.66		<u>-</u>	
15/06/2021	3,439.66 13,734.87 o (FMG) rded or expected	1,474.14 5,886.37	Yes		4/06/2021	,		3,439.66		-	
15/06/2021 Fortescue Metals Grp No income recor Medibank Private Lin	3,439.66 13,734.87 o (FMG) rded or expected	1,474.14 5,886.37 for the selected of	Yes date range		4/06/2021	,		3,439.66		-	
15/06/2021 Fortescue Metals Grp No income recor Medibank Private Lin	3,439.66 13,734.87 o (FMG) rded or expected nited (MPL) rded or expected	1,474.14 5,886.37 for the selected of	Yes date range date range		4/06/2021	,		3,439.66		<u> </u>	
15/06/2021 Fortescue Metals Grp No income recor Medibank Private Lin No income recor	3,439.66 13,734.87 o (FMG) rded or expected nited (MPL) rded or expected	1,474.14 5,886.37 for the selected of	Yes date range date range		4/06/2021 8/09/2020	,		3,439.66		<u> </u>	
Fortescue Metals Grp No income recor Medibank Private Lin No income recor NABPF: Nat. Bank Ca	3,439.66 13,734.87 o (FMG) rded or expected nited (MPL) rded or expected ap Note 3-Bbsw+4	1,474.14 5,886.37 for the selected of the selected of the selected of 1,00% PERP (NAB)	Yes date range date range PF)	15/06/2021		4,952.0000	0.69	3,439.66 13,734.87	5,886.37	- - - -	
Fortescue Metals Grp No income recor Medibank Private Lin No income recor NABPF: Nat. Bank Ca 17/09/2020	3,439.66 13,734.87 o (FMG) rded or expected inited (MPL) rded or expected ap Note 3-Bbsw+4 3,583.00	1,474.14 5,886.37 for the selected of for the selected of 1.00% PERP (NAB 1,535.57	Yes date range date range PF) Yes	15/06/2021 17/09/2020	8/09/2020	4,952.0000 4,953.0000	0.69	3,439.66 13,734.87 3,583.00	5,886.37 1,535.57	- - - -	
Fortescue Metals Gry No income recor Medibank Private Lin No income recor NABPF: Nat. Bank Ca 17/09/2020 17/12/2020	3,439.66 13,734.87 o (FMG) rded or expected nited (MPL) rded or expected ap Note 3-Bbsw+4 3,583.00 3,535.45	1,474.14 5,886.37 for the selected of 4.00% PERP (NAB 1,535.57 1,515.19	Yes date range date range PF) Yes Yes	15/06/2021 17/09/2020 17/12/2020	8/09/2020 8/12/2020	4,953.0000 4,953.0000 4,953.0000	0.69 0.72 0.71	3,439.66 13,734.87 3,583.00 3,535.45	5,886.37 1,535.57 1,515.19	- - - - - -	
Fortescue Metals Gry No income recor Medibank Private Lin No income recor NABPF: Nat. Bank Ca 17/09/2020 17/12/2020 17/03/2021	3,439.66 13,734.87 o (FMG) rded or expected nited (MPL) rded or expected ap Note 3-Bbsw+4 3,583.00 3,535.45 3,431.93	1,474.14 5,886.37 for the selected of 4.00% PERP (NAB 1,535.57 1,515.19 1,470.83	Yes date range date range PF) Yes Yes Yes Yes	15/06/2021 17/09/2020 17/12/2020 17/03/2021	8/09/2020 8/12/2020 8/03/2021	4,953.0000 4,953.0000 4,953.0000	0.69 0.72 0.71 0.69	3,439.66 13,734.87 3,583.00 3,535.45 3,431.93	1,535.57 1,515.19 1,470.83	- - - - - - -	
Fortescue Metals Gry No income recor Medibank Private Lin No income recor NABPF: Nat. Bank Ca 17/09/2020 17/12/2020 17/03/2021	3,439.66 13,734.87 o (FMG) rded or expected inited (MPL) rded or expected ap Note 3-Bbsw+4 3,583.00 3,535.45 3,431.93 3,526.04 14,076.42	1,474.14 5,886.37 for the selected of 4.00% PERP (NAB 1,535.57 1,515.19 1,470.83 1,511.16	Yes date range date range PF) Yes Yes Yes Yes	15/06/2021 17/09/2020 17/12/2020 17/03/2021	8/09/2020 8/12/2020 8/03/2021	4,953.0000 4,953.0000 4,953.0000	0.69 0.72 0.71 0.69	3,439.66 13,734.87 3,583.00 3,535.45 3,431.93 3,526.04	1,535.57 1,515.19 1,470.83 1,511.16	- - - - - -	

Fund: JENN

Page 1

docId: 60505:JENN:d2d300e5-ca3a-6d97-8b14-739d30c8acd7

Investment Income Comparison

As at 30 June 2021

	General Ledg	ger Details				Corporate Ac	tion Details			Differen	ces
Tran Date	Income	Tax Credits	Reconciled	Effective Date	Record Date	Units	Per Unit	Est. Income	Est. Tax Credits	Income	Tax Credits
	4,062.00	1,740.86						4,062.00	1,740.86	-	-
Telstra Corporation.	(TLS)										
26/03/2021	9,440.00	4,045.71	Yes	26/03/2021	24/02/2021	118,000.0000	0.08	9,440.00	4,045.71	-	-
	9,440.00	4,045.71						9,440.00	4,045.71	-	-
Westpac Capital Not	es Deferred Settle	ment (WBCPI)									
18/09/2020	3,356.50	1,438.50	Yes	18/09/2020	9/09/2020	5,000.0000	0.67	3,356.50	1,438.50	=	-
18/12/2020	3,307.00	1,417.29	Yes	18/12/2020	9/12/2020	5,000.0000	0.66	3,307.00	1,417.29	=	=
18/03/2021	3,205.00	1,373.57	Yes	18/03/2021	9/03/2021	5,000.0000	0.64	3,205.00	1,373.57	=	-
18/06/2021	3,290.00	1,410.00	Yes	18/06/2021	9/06/2021	5,000.0000	0.66	3,290.00	1,410.00	-	-
	13,158.50	5,639.36					_	13,158.50	5,639.36	-	-
Total	76,098.48	31,980.87					_	76,098.48	31,980.87	-	-
Fixed Interest Securi	ties										
ANZ Bank Cap Note	3-Bbsw+4.70% Pe	rp (ANZPG)									
21/09/2020	4,049.96	1,735.70	Yes	21/09/2020	10/09/2020	4,830.0000	0.84	4,049.96	1,735.69	=	0.01
21/12/2020	4,037.88	1,730.52	Yes	21/12/2020	10/12/2020	4,830.0000	0.84	4,037.88	1,730.52	=	=
22/03/2021	3,973.64	1,702.99	Yes	22/03/2021	11/03/2021	4,830.0000	0.82	3,973.64	1,702.99	=	=
21/06/2021	3,987.65	1,708.99	Yes	21/06/2021	10/06/2021	4,830.0000	0.83	3,987.65	1,708.99	=	=
	16,049.13	6,878.20						16,049.13	6,878.19	=	0.01
BOQ											
15/03/2021	4,753.48	=	Yes			=	-	=	=	4,753.48	=
	4,753.48	-					_	-		4,753.48	-
Total	20,802.61	6,878.20					_	16,049.13	6,878.19	4,753.48	0.01
TOTALS	97,153.79	38,859.07					-	92,147.61	38,859.06	5,006.18	0.01

Accrued Capital Gains

For the year ended 30 June 2021

	Date Acquired	Units	Market Value	Cost Base Used	Cost Base Adjustment	Gain Method	Adjusted Cost	Gain/Loss
Capital Gains Tax Assets								
205 00003 NABPF : Nat. Bank Cap Note 3-Bbsw+4.00% Pl	ERP (NABPF)							
	28/05/2020	4,953.0000	534,379.17	502,366.99	-	Discount	502,366.99	32,012.18
		4,953.0000	534,379.17	502,366.99	-		502,366.99	32,012.18
205 0146 ANZ Banking Grp Ltd (ANZ)								
	1/04/2021	3,500.0000	98,525.00	100,064.24	-	Loss	100,064.24	(1,539.24)
		3,500.0000	98,525.00	100,064.24	-		100,064.24	(1,539.24)
205 0380 BHP Billiton Limited (BHP)	2/06/2020	6.005.0000	22400045	250 420 20			250 420 20	0.4764.76
	3/06/2020	6,895.0000	334,890.15	250,128.39	-	Discount	250,128.39	84,761.76
205 0592 Colesgroup Ordinary Fully Paid (COL)		6,895.0000	334,890.15	250,128.39	-		250,128.39	84,761.76
203 0392 Colesgroup Ordinary Fully Paid (COL)	14/04/2021	6,350.0000	108,521.50	100,242.23		Other	100,242.23	8,279.27
	14/04/2021	6,350.0000	108,521.50	100,242.23		Other	100,242.23	8,279.27
205 0661 COMMONWEALTH BANK OF AUSTRALIA. CAP N	NOTE 3-BBSW+3 90% (C	•	100,521.50	100,242.23	_		100,242.23	0,273.27
	28/05/2020	4,952.0000	505,104.00	501,620.92	-	Discount	501,620.92	3,483.08
		4,952.0000	505,104.00	501,620.92	-		501,620.92	3,483.08
205 0736 Westpac Capital Notes Deferred Settlement (V	VBCPI)	•		-			•	-
	28/05/2020	5,000.0000	525,000.00	500,571.71	-	Discount	500,571.71	24,428.29
	_	5,000.0000	525,000.00	500,571.71	-		500,571.71	24,428.29
205 0995 Fortescue Metals Grp (FMG)								
	1/04/2021	4,900.0000	114,366.00	99,534.57	-	Other	99,534.57	14,831.43
	9/04/2021	5,100.0000	119,034.00	103,605.13	-	Other	103,605.13	15,428.87
		10,000.0000	233,400.00	203,139.70	-		203,139.70	30,260.30
205 1671 National Aust. Bank (NAB)								
	3/06/2020	13,540.0000	355,018.80	250,315.56	=	Discount	250,315.56	104,703.24
205 2246 Talatas Carra araticas (TLC)		13,540.0000	355,018.80	250,315.56	-		250,315.56	104,703.24
205 2346 Telstra Corporation. (TLS)	29/01/2021	118,000.0000	443,680.00	367,422.32		Other	367,422.32	76,257.68
	29/01/2021	118,000.0000	443,680.00	367,422.32	-	Otriei	367,422.32	76,257.68
205 25 ANZ Bank Cap Note 3-Bbsw+4.70% Perp (ANZP	G)	118,000.0000	443,080.00	307,422.32	-		307,422.32	70,237.08
203 23 MAZ Bank Cap Note 3 Bb3W 4.7070 Telp (MAZI	28/05/2020	4,830.0000	516,568,50	501,593.73	_	Discount	501,593,73	14,974.77
	20,00,2020	4,830.0000	516,568.50	501,593.73	-	2.3count	501,593.73	14,974.77
205 9363 Medibank Private Limited (MPL)		,	,				,	-,
	6/05/2021	24,000.0000	75,840.00	73,027.17	=	Other	73,027.17	2,812.83
	_	24,000.0000	75,840.00	73,027.17	_		73,027.17	2,812.83

Fund: JENN

Page 1

Accrued Capital Gains

For the year ended 30 June 2021

	Date Acquired	Units	Market Value	Cost Base Used	Cost Base Adjustment	Gain Method	Adjusted Cost	Gain/Loss
Less Carried Capital Loss								(2,097,790.25)
TOTALS			3,730,927.12	3,350,492.96	-		3,350,492.96	(1,717,356.09)
GRAND TOTAL								(1,717,356.09)

Provision for Deferred Income Tax = (1,717,356.09) x 0.15 = 0.00

Realised Capital Gains

For the year ended 30 June 2021

Capital Gains Worksheet

Capital Gaills Worksheet										
	Date	Date	Units	Amount	Cost Base	Cost Base	Gain	Adjusted Cost	Gain/Loss	Losses
	Acquired	Disposed		Received	Used	Adjustment	Method			Recouped
205 0777 AGL Energy Ordinary Fully Paid (AGL)										
	3/06/2020	24/12/2020	14,475.0000	175,391.26	250,611.61	=	Loss	250,611.61	(75,220.35)	-
			14,475.0000	175,391.26	250,611.61	-		250,611.61	(75,220.35)	-
205 2346 Telstra Corporation. (TLS)										
	29/01/2021	29/01/2021	118,000.0000	368,158.05	367,422.32	=	Other	367,422.32	735.73	735.73
			118,000.0000	368,158.05	367,422.32	-		367,422.32	735.73	735.73
Less non-collectable capital loss from last y	ear								(2,023,305.63)	=
TOTALS				543,549.31	618,033.93	-		618,033.93	(2,097,790.25)	735.73

Audit Trail

As at 30 June 2021

Credit \$	Debit \$	Details	Batch	Cash/ Journal	Account Number	Date
-	252.70	INT CDIA	24	С	290 0005	1/07/2020
252.70	-	INT CDIA	59	C	690 0005	1/07/2020
3,495.12	-	CBAPF AUD 0.7058 FRANKED, 30% CTR	3	J	605 0661	15/09/2020
-	3,495.12	CBAPF AUD 0.7058 FRANKED, 30% CTR	3	J	310 0002	15/09/2020
3,495.12	-	CBAPF AUD 0.7058 FRANKED, 30% CTR	3	C	310 0002	15/09/2020
-	3,495.12	PERLS IX	25	C	290 0005	15/09/2020
3,583.00	-	NABPF AUD 0.7234 FRANKED, 30% CTR	4	J	605 00003	17/09/2020
-	3,583.00	NABPF AUD 0.7234 FRANKED, 30% CTR	4	J	310 0002	17/09/2020
3,583.00	-	NABPF AUD 0.7234 FRANKED, 30% CTR	4	C	310 0002	17/09/2020
-	3,583.00	NABPF	26	C	290 0005	17/09/2020
3,356.50	-	WBCPI AUD 0.6713 FRANKED, 30% CTR	5	J	605 0736	18/09/2020
-	3,356.50	WBCPI AUD 0.6713 FRANKED, 30% CTR	5	J	310 0002	18/09/2020
3,356.50	-	WBCPI AUD 0.6713 FRANKED, 30% CTR	5	C	310 0002	18/09/2020
-	3,356.50	WBCPI	27	C	290 0005	18/09/2020
4,049.96	-	ANZPG AUD 0.8385 FRANKED, 30% CTR	6	J	605 25	21/09/2020
-	4,049.96	ANZPG AUD 0.8385 FRANKED, 30% CTR	6	J	310 0002	21/09/2020
4,049.96	-	ANZPG AUD 0.8385 FRANKED, 30% CTR	6	C	310 0002	21/09/2020
-	4,049.96	CAP NOTES 4	28	C	290 0005	21/09/2020
5,202.70	-	BHP USD 0.55, 0.55 FRANKED, 30% CTR, DRP	8	J	605 0380	22/09/2020
-	5,202.70	BHP USD 0.55, 0.55 FRANKED, 30% CTR, DRP	8	J	310 0002	22/09/2020
5,202.70	-	BHP USD 0.55, 0.55 FRANKED, 30% CTR, DRP	8	C	310 0002	22/09/2020
-	5,202.70	BHP	29	C	290 0005	22/09/2020
7,382.25	-	AGL AUD 0.408 FRANKED, 30% CTR, NIL CFI, D	7	J	605 0777	25/09/2020
-	7,382.25	AGL AUD 0.408 FRANKED, 30% CTR, NIL CFI, D	7	J	310 0002	25/09/2020
7,382.25	-	AGL AUD 0.408 FRANKED, 30% CTR, NIL CFI, D	7	C	310 0002	25/09/2020
-	7,382.25	AGL	30	C	290 0005	25/09/2020
-	48,861.49	ATO	31	C	290 0005	13/10/2020
49,120.49	-	Final Tax Refund	60	C	450 0009	13/10/2020
-	259.00	ATO Levy Refund	60	C		13/10/2020
1,220.00	-	ACCOUNTING	32	C		15/10/2020
385.00	-	AUDIT	33	C		15/10/2020
-	1,220.00	ACCOUNTING	61	C		15/10/2020
-	385.00	AUDIT	62	C		15/10/2020
4,062.00	-	NAB AUD 0.3 FRANKED, 30% CTR, DRP NIL DIS	9	1		10/12/2020
-	4,062.00	NAB AUD 0.3 FRANKED, 30% CTR, DRP NIL DIS	9	I		10/12/2020
4,062.00	-	NAB AUD 0.3 FRANKED, 30% CTR, DRP NIL DIS	9	C		10/12/2020
-	4,062.00	NAB	34	C		10/12/2020
3,451.05	-	CBAPF AUD 0.6969 FRANKED, 30% CTR	10	ı		15/12/2020
-	3,451.05	CBAPF AUD 0.6969 FRANKED, 30% CTR	10	I		15/12/2020
3,451.05	-	CBAPF AUD 0.6969 FRANKED, 30% CTR	10	C		15/12/2020
=, .555	3,451.05	PERLS IX	35	C		15/12/2020
3,535.45	-,	NABPF AUD 0.7138 FRANKED, 30% CTR	11	I		17/12/2020
-	3,535.45	NABPF AUD 0.7138 FRANKED, 30% CTR	11	J		17/12/2020
3,535.45	2,000.10	NABPF AUD 0.7138 FRANKED, 30% CTR	11	C		17/12/2020

Fund: JENN

Page 1

docId: 60505:JENN:d2d300e5-ca3a-6d97-8b14-739d30c8acd7

Audit Trail

As at 30 June 2021

FRANKED, 30% CTR 3,307.00 - FRANKED, 30% CTR - 3,307.00 - RANKED, 30% CTR - 4,037.88 RANKED, 30% CTR 4,037.88 - RANKED, 30% CTR 4,037.88 - RANKED, 30% CTR 4,037.88 - RANKED, 30% CTR - 4,037.88 - 175,391.26 - 175,391.26 Corporation. 367,422.32 - Corporation. 367,422.32 - Corporation. 367,422.32 - Corporation. 368,158.05 FRANKED, 30% CTR - 3,349.04 - FRANKED, 30% CTR 3,349.04 - FRANKED, 30% CTR 3,349.04 - 136,994.54 - 197,830.16 - 155,281.59 - 490,106.29 VESTED LESS PENALTY 4,753.48 - FRANKED, 30% CTR 3,431.93 - FRANKED, 30% CTR 3,205.00 - TRANKED, 30% CTR 3	Date	Account Number	Cash/ Journal	Batch	Details	Debit \$	Credit \$
FRANKED, 30% CTR 3,307.00 - FRANKED, 30% CTR - 3,307.00 - RANKED, 30% CTR - 4,037.88 RANKED, 30% CTR 4,037.88 - T75,391.26 - 175,391.26 - Corporation. 367,422.32 - Corporation. 367,422.32 - Corporation. 367,422.32 - Corporation. 368,158.05 - FRANKED, 30% CTR 3,349.04 - FRANKED, 30% CTR 3,349.04 - FRANKED, 30% CTR 3,349.04 - T36,994.54 - T97,830.16 - T	17/12/2020	290 0005	С	36	NABPF	3,535.45	-
FRANKED, 30% CTR 3,307.00 - FRANKED, 30% CTR - 3,307.00 - RANKED, 30% CTR - 4,037.88 RANKED, 30% CTR 4,037.88 - T75,391.26 - 175,391.26 - Corporation. 367,422.32 - Corporation. 367,422.32 - Corporation. 367,422.32 - Corporation. 368,158.05 - FRANKED, 30% CTR 3,349.04 - FRANKED, 30% CTR 3,349.04 - FRANKED, 30% CTR 3,349.04 - T36,994.54 - T97,830.16 - T	18/12/2020	605 0736	J	12	WBCPI AUD 0.6614 FRANKED, 30% CTR	-	3,307.00
RANKED, 30% CTR	18/12/2020	310 0002	J	12	WBCPI AUD 0.6614 FRANKED, 30% CTR	3,307.00	-
RANKED, 30% CTR	18/12/2020	310 0002	C	12	WBCPI AUD 0.6614 FRANKED, 30% CTR	-	3,307.00
RANKED, 30% CTR	18/12/2020	290 0005	C	37	WBCPI	3,307.00	-
RANKED, 30% CTR	21/12/2020	605 25	J	13	ANZPG AUD 0.836 FRANKED, 30% CTR	-	4,037.88
RANKED, 30% CTR 4,037.88 4,037.88 175,391.26 - 175,391.26 Corporation. 367,422.32 - 368,158.05 FRANKED, 30% CTR - 3,349.04 - 3,349.04 - 3,349.04 - 3,349.04 - 3,349.04 - 136,994.54 - 197,830.16 - 155,281.59 - 490,106.29 VESTED LESS PENALTY FRANKED, 30% CTR - 3,431.93 - 4,401.41 - 4,531.41 - 4,631.41 - 4,631.41 - 4,631.41 - 4,631.41 - 4,631.4	21/12/2020	310 0002	J	13	ANZPG AUD 0.836 FRANKED, 30% CTR	4,037.88	-
T75,391.26 - 175,391.26 Corporation. 367,422.32 - 207,422.32 - 368,158.05 Toration 368,158.05 TRANKED, 30% CTR - 3,349.04 TRANKED, 30% CTR - 490,106.29 TORETO LESS PENALTY - 4,753.48 TRANKED, 30% CTR - 3,431.93 TRANKED, 30% CTR - 3,205.00	21/12/2020	310 0002	C	13	ANZPG AUD 0.836 FRANKED, 30% CTR	-	4,037.88
T75,391.26 - 175,391.26 Corporation. 367,422.32 - 207,422.32 - 368,158.05 Toration 368,158.05 TRANKED, 30% CTR - 3,349.04 TRANKED, 30% CTR - 490,106.29 TORETO LESS PENALTY - 4,753.48 TRANKED, 30% CTR - 3,431.93 TRANKED, 30% CTR - 3,205.00	21/12/2020	290 0005	C	38	CAPS NOTES 4	4,037.88	-
- 175,391.26 Corporation. 367,422.32 Corporation. 367,422.32 368,158.05 FRANKED, 30% CTR 3,349.04 FRANKED, 30% CTR 3,349.04 FRANKED, 30% CTR 3,349.04 FRANKED, 30% CTR 490,106.29 VESTED LESS PENALTY 4,753.48 VESTED LESS PENALTY 4,753.48 FRANKED, 30% CTR 3,431.93 FRANKED, 30% CTR 3,431.93 FRANKED, 30% CTR 3,431.93 FRANKED, 30% CTR 3,431.93 FRANKED, 30% CTR 3,205.00	24/12/2020		C	39	COMMSEC		-
Corporation. 367,422.32 Corporation. 367,422.32 Corporation Corporat	24/12/2020		C	65	COMMSEC	-	175,391.26
Corporation. 367,422.32 - pration 368,158.05 - 366,686.59 - 366,686.59 - 37,349.04 - 37	29/01/2021		C	69	Purchase of Telstra Corporation.	367,422.32	, -
PRANKED, 30% CTR - 3,349.04 - 3,3	29/01/2021		C	71	Purchase of Telstra Corporation.		-
- 366,686.59 -RANKED, 30% CTR - 3,349.04 -RANKED, 30% CTR - 3,349.04 -RANKED, 30% CTR - 3,349.04 - 3,349.04 - 3,349.04 - 136,994.54 - 197,830.16 - 155,281.59 - 490,106.29 - 4	29/01/2021	205 2346	C	73	Sale of Telstra Corporation.	-	368,158.05
FRANKED, 30% CTR - 3,349.04 FRANKED, 30% CTR 3,349.04 FRANKED, 30% CTR - 3,349.04 - 3,349.04 - 3,349.04 - 3,349.04 - 136,994.54 - 197,830.16 - 155,281.59 - 490,106.29 VESTED LESS PENALTY - 4,753.48 VESTED LESS PENALTY 4,753.48 FRANKED, 30% CTR - 3,431.93 FRANKED, 30% CTR - 3,431.93 FRANKED, 30% CTR - 3,431.93 FRANKED, 30% CTR - 3,205.00	2/02/2021	290 0005	C	40	COMMSEC	-	
FRANKED, 30% CTR FRANKED, 30% CTR FRANKED, 30% CTR 3,349.04 136,994.54 197,830.16 155,281.59 - 490,106.29 VESTED LESS PENALTY - 4,753.48 VESTED LESS PENALTY - 4,753.48 FRANKED, 30% CTR - 3,431.93 FRANKED, 30% CTR - 3,431.93 - 4,753.48 - 4,753.48 - 4,753.48 - 5,753.48 - 7,753.48	15/03/2021		J	14	CBAPF AUD 0.6763 FRANKED, 30% CTR	-	
FRANKED, 30% CTR 3,349.04 136,994.54 197,830.16 155,281.59 - 490,106.29 VESTED LESS PENALTY VESTED LESS PENALTY VESTED LESS PENALTY 4,753.48 FRANKED, 30% CTR 5,431.93 FRANKED, 30% CTR 7,4753.48 - 3,431.93 - RANKED, 30% CTR 7,3431.93 7,4	15/03/2021		I	14	CBAPF AUD 0.6763 FRANKED, 30% CTR	3,349.04	-
3,349.04 - 136,994.54 - 197,830.16 - 197,830.16 - 155,281.59 - 490,106.29 VESTED LESS PENALTY - 4,753.48 VESTED LESS PENALTY 4,753.48 - FRANKED, 30% CTR - 3,431.93 FRANKED, 30% CTR 3,431.93 - FRANKED, 30% CTR - 3,431.93 RANKED, 30% CTR - 3,205.00 RANKED, 30% CTR - 3,205.00 FRANKED, 30% CTR - 3,973.64 FRANKED, 30% CTR - 3,973.64	15/03/2021		C	14	CBAPF AUD 0.6763 FRANKED, 30% CTR	-	3,349.04
136,994.54 - 197,830.16 - 155,281.59 - 490,106.29 VESTED LESS PENALTY - 4,753.48 VESTED LESS PENALTY 4,753.48 - FRANKED, 30% CTR - 3,431.93 - FRANKED, 30% CTR 3,431.93 - FRANKED, 30% CTR - 3,431.93 - RANKED, 30% CTR - 3,205.00 RANKED, 30% CTR 3,205.00 - RANKED, 30% CTR - 3,205.00 - FRANKED, 30% CTR - 3,205.00 - FRANKED, 30% CTR - 3,205.00 - FRANKED, 30% CTR - 3,973.64 FRANKED, 30% CTR - 3,973.64	15/03/2021		C	41	PERLS IX	3.349.04	-
197,830.16 - 155,281.59 - 490,106.29 VESTED LESS PENALTY - 4,753.48 VESTED LESS PENALTY 4,753.48 - FRANKED, 30% CTR 3,431.93 - FRANKED, 30% CTR 3,431.93 - FRANKED, 30% CTR 3,431.93 - FRANKED, 30% CTR 3,205.00 - RANKED, 30% CTR 3,205.00 - FRANKED, 30% CTR 3,973.64 -	15/03/2021		C	42	BOQ		_
155,281.59 - 490,106.29 VESTED LESS PENALTY - 4,753.48 VESTED LESS PENALTY 4,753.48 - 5 FRANKED, 30% CTR - 3,431.93 FRANKED, 30% CTR 3,431.93 - 3,431.93 RANKED, 30% CTR - 3,205.00 RANKED, 30% CTR 3,205.00 - 5 RANKED, 30% CTR 3,205.00 - 5 RANKED, 30% CTR 3,205.00 - 5 FRANKED, 30% CTR 3,973.64 FRANKED, 30% CTR 3,973.64	15/03/2021		C	43	BOQ		_
- 490,106.29 VESTED LESS PENALTY - 4,753.48 VESTED LESS PENALTY 4,753.48 - FRANKED, 30% CTR - 3,431.93 FRANKED, 30% CTR - 3,431.93 - FRANKED, 30% CTR - 3,205.00 RANKED, 30% CTR - 3,205.00 RANKED, 30% CTR - 3,205.00 FRANKED, 30% CTR - 3,205.00 FRANKED, 30% CTR - 3,973.64 FRANKED, 30% CTR - 3,973.64 FRANKED, 30% CTR - 3,973.64	15/03/2021		C	44	BOQ		_
VESTED LESS PENALTY - 4,753.48 VESTED LESS PENALTY 4,753.48 - FRANKED, 30% CTR - 3,431.93 FRANKED, 30% CTR - 3,431.93 RANKED, 30% CTR - 3,205.00 RANKED, 30% CTR - 3,205.00 RANKED, 30% CTR - 3,205.00 FRANKED, 30% CTR - 3,205.00 FRANKED, 30% CTR - 3,205.00 FRANKED, 30% CTR - 3,973.64 FRANKED, 30% CTR - 3,973.64	15/03/2021		C	77	Sale of BOQ	-	490 106 29
VESTED LESS PENALTY 4,753.48 - FRANKED, 30% CTR - 3,431.93 - FRANKED, 30% CTR - 3,431.93 - FRANKED, 30% CTR - 3,205.00 RANKED, 30% CTR - 3,205.00 - RANKED, 30% CTR - 3,205.00 - FRANKED, 30% CTR - 3,205.00 - FRANKED, 30% CTR - 3,973.64 FRANKED, 30% CTR - 3,973.64 -	15/03/2021		C	78	BOQ INTEREST REINVESTED LESS PENALTY	_	
FRANKED, 30% CTR - 3,431.93 FRANKED, 30% CTR 3,431.93 - 3,431.93 FRANKED, 30% CTR - 3,431.93 FRANKED, 30% CTR - 3,205.00 FRANKED, 30% CTR - 3,205.00 FRANKED, 30% CTR - 3,205.00 FRANKED, 30% CTR - 3,973.64 FRANKED, 30% CTR - 3,973.64	15/03/2021		C	78	BOQ INTEREST REINVESTED LESS PENALTY	4 753 48	1,733.10
FRANKED, 30% CTR 3,431.93 - FRANKED, 30% CTR - 3,431.93 - RANKED, 30% CTR - 3,205.00 RANKED, 30% CTR 3,205.00 - RANKED, 30% CTR - 3,205.00 - FRANKED, 30% CTR - 3,973.64 FRANKED, 30% CTR 3,973.64 -	17/03/2021		I	15	NABPF AUD 0.6929 FRANKED, 30% CTR	-,733.40	3 431 93
FRANKED, 30% CTR - 3,431.93 RANKED, 30% CTR - 3,205.00 RANKED, 30% CTR 3,205.00 - 3,205.00 RANKED, 30% CTR - 3,205.00 FRANKED, 30% CTR - 3,973.64 FRANKED, 30% CTR 3,973.64	17/03/2021		J	15	NABPF AUD 0.6929 FRANKED, 30% CTR	3 431 93	5,451.55
3,431.93 - RANKED, 30% CTR - 3,205.00 RANKED, 30% CTR 3,205.00 - RANKED, 30% CTR - 3,205.00 - FRANKED, 30% CTR - 3,973.64 FRANKED, 30% CTR 3,973.64 -	17/03/2021		C	15	NABPF AUD 0.6929 FRANKED, 30% CTR	رد.۱. ۱	3 //31 93
RANKED, 30% CTR - 3,205.00 RANKED, 30% CTR 3,205.00 - 3,205.00 RANKED, 30% CTR - 3,973.64 FRANKED, 30% CTR 3,973.64 -	17/03/2021		C	45	NABPF	3 431 93	- در.۱ کټرو
RANKED, 30% CTR 3,205.00 - RANKED, 30% CTR - 3,205.00 - FRANKED, 30% CTR - 3,973.64 FRANKED, 30% CTR 3,973.64 -	18/03/2021		I	16	WBCPI AUD 0.641 FRANKED, 30% CTR	J,751.55	3 205 00
RANKED, 30% CTR - 3,205.00 3,205.00 - FRANKED, 30% CTR - 3,973.64 FRANKED, 30% CTR 3,973.64 -	18/03/2021		J	16	WBCPI AUD 0.641 FRANKED, 30% CTR	3 205 00	3,203.00
3,205.00 - FRANKED, 30% CTR - 3,973.64 FRANKED, 30% CTR 3,973.64 -	18/03/2021		C	16	WBCPI AUD 0.641 FRANKED, 30% CTR	5,205.00	3 205 00
FRANKED, 30% CTR - 3,973.64 FRANKED, 30% CTR 3,973.64 -	18/03/2021		C	46	WBCPI	3 205 00	3,203.00
FRANKED, 30% CTR 3,973.64 -	22/03/2021		I	17	ANZPG AUD 0.8227 FRANKED, 30% CTR	5,205.00	3 973 64
	22/03/2021		J	17	ANZPG AUD 0.8227 FRANKED, 30% CTR	3 973 64	3,573.04
110 (((LD, 50 / 0 C)))	22/03/2021		C	17	ANZPG AUD 0.8227 FRANKED, 30% CTR	3,373.04	3 973 64
3,973.64 -	22/03/2021		C	47	CAPS NOTES 4	3 973 64	3,373.04
	23/03/2021		1	19	BHP USD 1.01, 1.01 FRANKED, 30% CTR, DRP	3,373.04	0.041.74
	23/03/2021		J	19	BHP USD 1.01, 1.01 FRANKED, 30% CTR, DRP	- 0	2,041.74
	23/03/2021		C	19	BHP USD 1.01, 1.01 FRANKED, 30% CTR, DRP	<i>9,</i> ∪+1./4	- 0 0/1 7/
9,041.74 - 9,041.74	23/03/2021		C	48	BHP	- Ω Ω/1 7/	5,041.74
			C				-
9,440.00 - 0.440.00	26/03/2021			49 70	TLS	9,440.00	0.440.00
	26/03/2021 26/03/2021		J	79 79	TLS AUD 0.03 SPEC, 0.08 FRANKED, 30% CTR, TLS AUD 0.03 SPEC, 0.08 FRANKED, 30% CTR,	0.440.00	9,440.00

Fund: JENN

Page 2

Audit Trail

As at 30 June 2021

Credit \$	Debit \$	Details	Batch	Cash/ Journal	Account Number	Date
9,440.00	-	TLS AUD 0.03 SPEC, 0.08 FRANKED, 30% CTR,	79	С	310 0002	26/03/2021
-	100,064.24	Purchase of ANZ	75	C	205 0146	1/04/2021
-	99,534.57	Purchase of Fortescue Metals Grp	76	C	205 0995	1/04/2021
199,598.81	-	COMMSEC	50	C	290 0005	6/04/2021
103,605.13	-	COMMSEC	51	C	290 0005	9/04/2021
-	103,605.13	COMMSEC	66	C	205 0995	9/04/2021
100,242.23	-	COMMSEC	52	C	290 0005	14/04/2021
-	100,242.23	COMMSEC	68	C	205 0592	14/04/2021
73,027.17	-	COMMSEC	53	C	290 0005	6/05/2021
-	73,027.17	COMMSEC	67	C	205 9363	6/05/2021
3,439.66	-	CBAPF AUD 0.6946 FRANKED, 30% CTR	20	J	605 0661	15/06/2021
-	3,439.66	CBAPF AUD 0.6946 FRANKED, 30% CTR	20	J	310 0002	15/06/2021
3,439.66	-	CBAPF AUD 0.6946 FRANKED, 30% CTR	20	C	310 0002	15/06/2021
-	3,439.66	PERLS IX	54	C	290 0005	15/06/2021
3,526.04	-	NABPF AUD 0.7119 FRANKED, 30% CTR	21	J	605 00003	17/06/2021
-	3,526.04	NABPF AUD 0.7119 FRANKED, 30% CTR	21	J	310 0002	17/06/2021
3,526.04	-	NABPF AUD 0.7119 FRANKED, 30% CTR	21	C	310 0002	17/06/2021
-	3,526.04	NABPF	55	C	290 0005	17/06/2021
3,290.00	-	WBCPI AUD 0.658 FRANKED, 30% CTR	22	J	605 0736	18/06/2021
-	3,290.00	WBCPI AUD 0.658 FRANKED, 30% CTR	22	J	310 0002	18/06/2021
3,290.00	-	WBCPI AUD 0.658 FRANKED, 30% CTR	22	C	310 0002	18/06/2021
-	3,290.00	WBCPI	56	C	290 0005	18/06/2021
3,987.65	-	ANZPG AUD 0.8256 FRANKED, 30% CTR	23	J	605 25	21/06/2021
-	3,987.65	ANZPG AUD 0.8256 FRANKED, 30% CTR	23	j	310 0002	21/06/2021
3,987.65	-	ANZPG AUD 0.8256 FRANKED, 30% CTR	23	C	310 0002	21/06/2021
-	3,987.65	CAPS NOTES 4	57	C	290 0005	21/06/2021
50,000.00	-	PENSION	58	C	290 0005	21/06/2021
-	10,000.00	Payment to Jennings, Alan (JENN(00002))	63	C	906 00002	21/06/2021
-	40,000.00	Payment to Jennings, Susan (JENN(00004))	64	C	906 00004	21/06/2021
-	(27,170.77)	Current year tax expense	2	J	860 0004	30/06/2021
(27,170.77)	-	Current year tax expense	2	j	450 0009	30/06/2021
-	26,746.20	Unrealised market movement	2	j	205 00003	30/06/2021
1,539.24	-	Unrealised market movement	2	J	205 0146	30/06/2021
-	87,911.25	Unrealised market movement	2	j	205 0380	30/06/2021
-	8,279.27	Unrealised market movement	2	j	205 0592	30/06/2021
-	3,961.60	Unrealised market movement	2	J	205 0661	30/06/2021
-	20,000.00	Unrealised market movement	2	j	205 0736	30/06/2021
71,407.49	-	Realised market movement	2	J		30/06/2021
-	30,260.30	Unrealised market movement	2	J		30/06/2021
-	108,320.00	Unrealised market movement	2	J		30/06/2021
-	735.73	Realised market movement	2	J		30/06/2021
-	76,257.68	Unrealised market movement	2	J		30/06/2021
-	2,812.83	Unrealised market movement	2	Ī		30/06/2021
	70,671.76	Realised market movement - Domestic Shares	2	,		30/06/2021

Fund: JENN

Page 3

Audit Trail

As at 30 June 2021

Date	Account Number	Cash/ Journal	Batch	Details	Debit \$	Credit \$
30/06/2021	780 0015	J	2	Unrealised market movement - Domestic Shar	-	363,009.89
30/06/2021	205 25	J	2	Unrealised market movement	15,456.00	-
30/06/2021	780 0014	J	2	Unrealised market movement - Fixed Interest	-	15,456.00

Transactions that have been reconciled to each other within the Master Clearing Account in the selected report period have not been included in this report.

Fund: JENN Page 4

General Ledger

As at 30 June 2021

Account Number	Account Description	Units	Amount \$	Opening \$	Closing \$
000	Master Clearing	Account		-	-
106	Pension Membe	er Balance		1,422,476.42	1,422,476.42
00002 00004	, .		FIREMENT PENSION ETIREMENT PENSION	166,303.20 1,256,173.22	166,303.20 1,256,173.22
125	Accumulation M	lember Balance		1,969,458.49	1,969,458.49
00003	Jennings, Susan			1,969,458.49	1,969,458.49
199	Current Period	Surplus		-	430,254.69
201	Term Deposits			485,352.81	-
201 0005	BOQ			485,352.81	-
	15/03/2021 15/03/2021		4,753.48 BOQ INTEREST REINVESTED LESS (490,106.29) Sale of BOQ	PENALTY	
205	Australian Liste	d Shares		2,755,364.32	3,730,927.12
205		k Cap Note 3-Bbsw-	+4.00% PERP	507,632.97	534,379.17
	1/07/2020 30/06/2021	4,953.0000 	26,746.20 Unrealised market movement		
205 0146	ANZ Banking Grp	4,953.0000			98,525.00
203 0140	1/07/2020	-		-	90,323.00
	1/04/2021	3,500.0000	100,064.24 Purchase of ANZ		
	30/06/2021	<u>-</u>	(1,539.24) Unrealised market movement		
		3,500.0000			
205 0380	BHP Billiton Limite 1/07/2020	ea 6,895.0000		246,978.90	334,890.15
	30/06/2021	-	87,911.25 Unrealised market movement		
	_	6,895.0000			
205 0592	Colesgroup Ordin	nary Fully Paid		-	108,521.50
	1/07/2020 14/04/2021	- 6,350.0000	100,242.23 COMMSEC		
	30/06/2021	0,330.0000	8,279.27 Unrealised market movement		
		6,350.0000	6/27 3.27 Officialised Market Movement		
205 0661	COMMONWEALT	H BANK OF AUSTRA	ALIA. CAP NOTE 3-	501,142.40	505,104.00
	1/07/2020	4,952.0000	0.054.50.11		
	30/06/2021	- 4.052.0000	3,961.60 Unrealised market movement		
205 0736	Westnac Canital N	4,952.0000 Notes Deferred Sett	lement	505,000.00	525,000.00
203 0730	1/07/2020	5,000.0000	actification and the second and the	303,000.00	323,000.00
	30/06/2021	_	20,000.00 Unrealised market movement		
		5,000.0000			
205 0777	AGL Energy Ordin			246,798.75	-
	1/07/2020 24/12/2020	14,475.0000 (14,475.0000)	(175,391.26) COMMSEC		
	30/06/2021	-	(71,407.49) Realised market movement		
205 0995	Fortescue Metals	- Grp		-	233,400.00
_00 0000	1/07/2020	- P			233, 100.00
	1/04/2021	4,900.0000	99,534.57 Purchase of Fortescue Metals Grp		
	9/04/2021	5,100.0000	103,605.13 COMMSEC		
	30/06/2021	- 10,000,0000	30,260.30 Unrealised market movement		
		10,000.0000			

General Ledger

As at 30 June 2021

Account Number	Account Description	Units	Amount \$		Opening \$	Closing \$
205 1671	National Aust. E				246,698.80	355,018.80
	1/07/2020	13,540.0000			2 .0,030.00	333,013.00
	30/06/2021		108,320.00	Unrealised market movement		
		13,540.0000				
205 2346	Telstra Corpora	tion.			-	443,680.00
	1/07/2020	-	267 422 22	Durchage of Toletra Corporation		
	29/01/2021 29/01/2021	118,000.0000 (118,000.0000)		Purchase of Telstra Corporation. Sale of Telstra Corporation.		
	29/01/2021	118,000.0000		Purchase of Telstra Corporation.		
	30/06/2021	-		Realised market movement		
	30/06/2021	-		Unrealised market movement		
		118,000.0000	,			
205 25	ANZ Bank Cap N	Note 3-Bbsw+4.70%	Perp		501,112.50	516,568.50
	1/07/2020	4,830.0000				
	30/06/2021		15,456.00	Unrealised market movement		
		4,830.0000				
205 9363	Medibank Priva	te Limited			-	75,840.00
	1/07/2020	-	72 027 47	CON 11 15 F.C		
	6/05/2021	24,000.0000		COMMSEC		
	30/06/2021	-	2,812.83	Unrealised market movement		
		24,000.0000				
290	Cash at Bank				102,097.44	14,091.86
290 0005	CBA Direct Inve	stment Account			102,097.44	14,091.86
	1/07/2020			INT CDIA		
	15/09/2020			PERLS IX		
	17/09/2020		3,583.00			
	18/09/2020 21/09/2020		3,356.50			
	21/09/2020		4,049.96 5,202.70	CAP NOTES 4		
	25/09/2020		7,382.25			
	13/10/2020		48,861.49			
	15/10/2020			ACCOUNTING		
	15/10/2020		(385.00)			
	10/12/2020		4,062.00	NAB		
	15/12/2020		3,451.05	PERLS IX		
	17/12/2020		3,535.45			
	18/12/2020		3,307.00			
	21/12/2020			CAPS NOTES 4		
	24/12/2020		175,391.26			
	2/02/2021 15/03/2021		(366,686.59)	PERLS IX		
	15/03/2021		136,994.54			
	15/03/2021		197,830.16	•		
	15/03/2021		155,281.59	•		
	17/03/2021		3,431.93	•		
	18/03/2021		3,205.00			
	22/03/2021			CAPS NOTES 4		
	23/03/2021		9,041.74			
	26/03/2021		9,440.00			
	6/04/2021		(199,598.81)			
	9/04/2021 14/04/2021		(103,605.13) (100,242.23)			
	17/04/2021		(100,242.23)	COMMUNIC		

General Ledger

As at 30 June 2021

Account Number	Account Description	Units	Amount \$	Openi	ing \$	Closing \$
	6/05/2021		(73,027.17) COMMSEC			
	15/06/2021		3,439.66 PERLS IX			
	17/06/2021		3,526.04 NABPF			
	18/06/2021		3,290.00 WBCPI			
	21/06/2021		3,987.65 CAPS NOTE	S 4		
	21/06/2021		(50,000.00) PENSION			
310	Accrued Income				-	
310 0002	Accrued Income				-	-
	15/09/2020			0.7058 FRANKED, 30% CTR		
	15/09/2020			0.7058 FRANKED, 30% CTR		
	17/09/2020			0.7234 FRANKED, 30% CTR		
	17/09/2020			0.7234 FRANKED, 30% CTR		
	18/09/2020		3,356.50 WBCPI AUD	0.6713 FRANKED, 30% CTR		
	18/09/2020		(3,356.50) WBCPI AUD	0.6713 FRANKED, 30% CTR		
	21/09/2020			0.8385 FRANKED, 30% CTR		
	21/09/2020		(4,049.96) ANZPG AUI	0.8385 FRANKED, 30% CTR		
	22/09/2020		5,202.70 BHP USD 0	.55, 0.55 FRANKED, 30% CTR, DRP N	IIL DISC	
	22/09/2020		(5,202.70) BHP USD 0	.55, 0.55 FRANKED, 30% CTR, DRP N	IIL DISC	
	25/09/2020		7,382.25 AGL AUD 0	408 FRANKED, 30% CTR, NIL CFI, DI	RP NIL DIS	C
	25/09/2020		(7,382.25) AGL AUD 0	408 FRANKED, 30% CTR, NIL CFI, DI	RP NIL DIS	C
	10/12/2020		4,062.00 NAB AUD 0	.3 FRANKED, 30% CTR, DRP NIL DIS	C, BSP	
	10/12/2020		(4,062.00) NAB AUD 0	.3 FRANKED, 30% CTR, DRP NIL DIS	C, BSP	
	15/12/2020		3,451.05 CBAPF AUD	0.6969 FRANKED, 30% CTR		
	15/12/2020		(3,451.05) CBAPF AUD	0.6969 FRANKED, 30% CTR		
	17/12/2020		3,535.45 NABPF AUI	0.7138 FRANKED, 30% CTR		
	17/12/2020		(3,535.45) NABPF AUI	0.7138 FRANKED, 30% CTR		
	18/12/2020		3,307.00 WBCPI AUD	0.6614 FRANKED, 30% CTR		
	18/12/2020		(3,307.00) WBCPI AUD	0.6614 FRANKED, 30% CTR		
	21/12/2020		4,037.88 ANZPG AUI	0.836 FRANKED, 30% CTR		
	21/12/2020		(4,037.88) ANZPG AUI	0.836 FRANKED, 30% CTR		
	15/03/2021		3,349.04 CBAPF AUD	0.6763 FRANKED, 30% CTR		
	15/03/2021		(3,349.04) CBAPF AUD	0.6763 FRANKED, 30% CTR		
	17/03/2021		3,431.93 NABPF AUI	0.6929 FRANKED, 30% CTR		
	17/03/2021		(3,431.93) NABPF AUI	0.6929 FRANKED, 30% CTR		
	18/03/2021		3,205.00 WBCPI AUD	0.641 FRANKED, 30% CTR		
	18/03/2021		(3,205.00) WBCPI AUD	0.641 FRANKED, 30% CTR		
	22/03/2021		3,973.64 ANZPG AUI	0.8227 FRANKED, 30% CTR		
	22/03/2021		(3,973.64) ANZPG AUI	0.8227 FRANKED, 30% CTR		
	23/03/2021		9,041.74 BHP USD 1	.01, 1.01 FRANKED, 30% CTR, DRP N	IIL DISC	
	23/03/2021		(9,041.74) BHP USD 1	.01, 1.01 FRANKED, 30% CTR, DRP N	IIL DISC	
	26/03/2021		9,440.00 TLS AUD 0.	03 SPEC, 0.08 FRANKED, 30% CTR, [DRP NIL DI	SC
	26/03/2021		(9,440.00) TLS AUD 0.	03 SPEC, 0.08 FRANKED, 30% CTR, [DRP NIL DI	SC
	15/06/2021		3,439.66 CBAPF AUD	0.6946 FRANKED, 30% CTR		
	15/06/2021		(3,439.66) CBAPF AUD	0.6946 FRANKED, 30% CTR		
	17/06/2021		3,526.04 NABPF AUI	0.7119 FRANKED, 30% CTR		
	17/06/2021		(3,526.04) NABPF AUI	0.7119 FRANKED, 30% CTR		
	18/06/2021		3,290.00 WBCPI AUE	0.658 FRANKED, 30% CTR		
	18/06/2021		(3,290.00) WBCPI AUE	0.658 FRANKED, 30% CTR		
	21/06/2021		3,987.65 ANZPG AUI	0.8256 FRANKED, 30% CTR		
	21/06/2021		(3,987.65) ANZPG AUI	0.8256 FRANKED, 30% CTR		
450	Provisions for Tax - Fund			(49,120.)	34) (2	27,170.62
450 0009	Provision for Income Tax (Fu	ınd)		(49,120.		27,170.62)

General Ledger

As at 30 June 2021

Account Number	Account Description	Units	Amount \$	Open	ing \$	Closing \$
	13/10/2020		49,120.49	Final Tax Refund		
	30/06/2021			Current year tax expense		
601	Term Deposits				-	4,753.48
601 0005	BOQ				-	4,753.48
	15/03/2021		4,753.48	BOQ INTEREST REINVESTED LESS PENALTY		
605	Australian Listed	Shares			-	92,147.61
605	NABPF : Nat. Bank C	ap Note 3-Bbsw+	4.00% PERP		-	14,076.42
	17/09/2020			NABPF AUD 0.7234 FRANKED, 30% CTR		
	17/12/2020			NABPF AUD 0.7138 FRANKED, 30% CTR		
	17/03/2021			NABPF AUD 0.6929 FRANKED, 30% CTR		
605 0000	17/06/2021	6: : 1	3,526.04	NABPF AUD 0.7119 FRANKED, 30% CTR		4 4 0 4 4 4 4
605 0380	BHP Billiton Limited 22/09/2020	- Dividends	E 202 70	BHP USD 0.55, 0.55 FRANKED, 30% CTR, DRP	-	14,244.44
	23/03/2021			BHP USD 1.01, 1.01 FRANKED, 30% CTR, DRP		
605 0661	Commonwealth Bar	nk Brokerfir - Divi		BIII 030 1.01, 1.01 HANNED, 30% CIN, BIN	-	13,734.87
003 0001	15/09/2020	IK. DI OKCI III DIVI		CBAPF AUD 0.7058 FRANKED, 30% CTR		13,734.07
	15/12/2020			CBAPF AUD 0.6969 FRANKED, 30% CTR		
	15/03/2021			CBAPF AUD 0.6763 FRANKED, 30% CTR		
	15/06/2021		3,439.66	CBAPF AUD 0.6946 FRANKED, 30% CTR		
605 0736	Westpac Capital Not	tes Deferred Settl			-	13,158.50
	18/09/2020			WBCPI AUD 0.6713 FRANKED, 30% CTR		
	18/12/2020			WBCPI AUD 0.6614 FRANKED, 30% CTR		
	18/03/2021			WBCPI AUD 0.641 FRANKED, 30% CTR		
60E 0777	18/06/2021	y Fully Daid	3,290.00	WBCPI AUD 0.658 FRANKED, 30% CTR		7 202 25
605 0777	AGL Energy Ordinar 25/09/2020	y Fully Palu	7 382 25	AGL AUD 0.408 FRANKED, 30% CTR, NIL CFI, D	- IRP NII D	7,382.25
605 1671	National Aust. Bank	- Dividends	7,302.23	7.GE7.GD 0.400 FTV (WILD, 30% CTV, ME CF), D	-	4,062.00
	10/12/2020	5	4,062.00	NAB AUD 0.3 FRANKED, 30% CTR, DRP NIL DIS	SC, BSP	1,002.00
605 2346	Telstra Corporation.	Dividends	•	, ,	-	9,440.00
	26/03/2021			TLS AUD 0.03 SPEC, 0.08 FRANKED, 30% CTR,	DRP NIL	DISC
605 25	ANZ Bank Cap Note	3-Bbsw+4.70% P			-	16,049.13
	21/09/2020			ANZPG AUD 0.8385 FRANKED, 30% CTR		
	21/12/2020			ANZPG AUD 0.836 FRANKED, 30% CTR		
	22/03/2021			ANZPG AUD 0.8227 FRANKED, 30% CTR		
	21/06/2021		3,987.65	ANZPG AUD 0.8256 FRANKED, 30% CTR		
690	Cash at Bank				-	252.70
690 0005	CBA Direct Investme 1/07/2020	ent Account	252.70	INT CDIA	-	252.70
780	Market Movemen	t Non-Realised			-	378,465.89
780 0014	Market Movement N	Non-Realised - Sec	curities - Fixed	Interest	-	15,456.00
	30/06/2021			Unrealised market movement - Fixed Interest	Securitie	•
780 0015	Market Movement N	Non-Realised - Sha	ares - Listed		-	363,009.89
	30/06/2021		363,009.89	Unrealised market movement - Domestic Sha	res	
785	Market Movemen	t Realised			-	(70,671.76)
785 0015	Market Movement F		Listed		-	(70,671.76)
	30/06/2021			Realised market movement - Domestic Shares	5	(* 5/5 * * * * * * * * * * * * * * * * *
801	Fund Administrat	ion Expenses			-	1,605.00
801 0001	Accountancy Fees				-	1,220.00
	15/10/2020		1 220 00	ACCOUNTING		

General Ledger

As at 30 June 2021

Account Number	Account Description	Units	Amount \$	Opening \$	Closing \$
801 0005	Audit Fees 15/10/2020		385.00 AUDIT	-	385.00
825	Fund Lodgement Expe	nses		-	259.00
825 0005	ATO Annual Return Fee -	Supervisory I	evy 259.00 ATO Levy Refund	-	259.00
860	Fund Tax Expenses			-	(27,170.77)
860 0004	Income Tax Expense 30/06/2021		(27,170.77) Current year tax expense	-	(27,170.77)
906	Pension Member Payr	nents		-	50,000.00
00002	Jennings, Alan (00001) At 21/06/2021	CCOUNT RETII	REMENT PENSION 10,000.00 Payment to Jennings, Alan (JENN(00002)	-	10,000.00
00004	Jennings, Susan (00003) 21/06/2021	ACCOUNT RE		-	40,000.00

Transactions that have been reconciled to each other within the Master Clearing Account in the selected report period have not been included in this report.

docId: 60505:JENN:d2d300e5-ca3a-6d97-8b14-739d30c8acd7

Tax Reconciliation

For the year ended 30 June 2021

INCOME			
Gross Interest Income		5,006.00	
Gross Dividend Income		2,000.00	
Imputation Credits	38,859.07		
Franked Amounts	90,671.16		
Unfranked Amounts	1,476.45	131,006.00	
Gross Rental Income		-	
Gross Foreign Income		-	
Gross Trust Distributions		-	
Gross Assessable Contributions			
Employer Contributions/Untaxed Transfers	-		
Member Contributions	_	-	
Gross Capital Gain			
Net Capital Gain	-		
Pension Capital Gain Revenue	_	-	
Non-arm's length income		-	
Net Other Income		-	
Gross Income			136,012.00
Less Exempt Current Pension Income		57,007.00	
(using a Pension Exempt Factor of 0.41913561)			
Total Income			79,005.00
LESS DEDUCTIONS			
Other Deduction		1,083.00	
Total Deductions			1,083.00
TAXABLE INCOME			77,922.00
Gross Income Tax Expense (15% of Standard Component) (45% of Non-arm's length income)		11,688.30	
Less Foreign Tax Offset	-		
Less Other Tax Credit		-	
Tax Assessed			11,688.30
Less Imputed Tax Credit		38,859.07	
Less Amount Already paid (for the year)			38,859.07
TAX DUE OR REFUNDABLE			(27,170.77)
Supervisory Levy			259.00
AMOUNT DUE OR REFUNDABLE			(26,911.77)

Notes to the Tax Reconciliation

Revenue Summary

For the year ended 30 June 2021

Account	Description	Date	Revenue Amount	TFN Credit	TFN Closely Held Trusts	ABN Credit	Notes
Assessable	Revenue Accounts						
601 0005	BOQ	15/03/2021	4,753.48	-	-	-	
605 00003	NABPF : Nat. Bank Cap Note 3- Bbsw+4.00% PERP	17/09/2020	3,583.00	-	-	-	
605 00003	NABPF : Nat. Bank Cap Note 3- Bbsw+4.00% PERP	17/12/2020	3,535.45	-	-	-	
605 00003	NABPF : Nat. Bank Cap Note 3- Bbsw+4.00% PERP	17/03/2021	3,431.93	-	-	-	
605 00003	NABPF : Nat. Bank Cap Note 3- Bbsw+4.00% PERP	17/06/2021	3,526.04	-	-	-	
605 0380	BHP Billiton Limited - Dividends	22/09/2020	5,202.70	-	-	-	
605 0380	BHP Billiton Limited - Dividends	23/03/2021	9,041.74	-	-	-	
605 0661	Commonwealth Bank. Brokerfir - Dividends	15/09/2020	3,495.12	-	-	-	
605 0661	Commonwealth Bank. Brokerfir - Dividends	15/12/2020	3,451.05	-	-	-	
605 0661	Commonwealth Bank. Brokerfir - Dividends	15/03/2021	3,349.04	-	-	-	
605 0661	Commonwealth Bank. Brokerfir - Dividends	15/06/2021	3,439.66	-	-	-	
605 0736	Westpac Capital Notes Deferred Settlement	18/09/2020	3,356.50	-	-	-	
605 0736	Westpac Capital Notes Deferred Settlement	18/12/2020	3,307.00	-	-	-	
605 0736	Westpac Capital Notes Deferred Settlement	18/03/2021	3,205.00	-	-	-	
605 0736	Westpac Capital Notes Deferred Settlement	18/06/2021	3,290.00	-	-	-	
605 0777	AGL Energy Ordinary Fully Paid	25/09/2020	7,382.25	-	-	-	
605 1671	National Aust. Bank - Dividends	10/12/2020	4,062.00	-	-	-	
605 2346	Telstra Corporation Dividends	26/03/2021	9,440.00	-	-	-	
605 25	ANZ Bank Cap Note 3-Bbsw+4.70% Perp	21/09/2020	4,049.96	-	-	-	

Fund: JENN

Notes to the Tax Reconciliation

Revenue Summary

For the year ended 30 June 2021

Account	Description	Date	Revenue Amount	TFN Credit	TFN Closely Held Trusts	ABN Credit
605 25	ANZ Bank Cap Note 3-Bbsw+4.70% Perp	21/12/2020	4,037.88	-	-	-
605 25	ANZ Bank Cap Note 3-Bbsw+4.70% Perp	22/03/2021	3,973.64	-	-	-
605 25	ANZ Bank Cap Note 3-Bbsw+4.70% Perp	21/06/2021	3,987.65	-	-	-
690 0005	CBA Direct Investment Account	01/07/2020	252.70	-	-	-
	Total Assessable Revenue		97,153.79	-	-	-
Non-asses	sable Revenue Accounts					
	Total Non-assessable Revenue					
	Total Revenue		97,153.79			-

Notes:

FMIS - Forestry Managed Investment Scheme (FMIS) income, NZL - Australian franking credits from a New Zealand company, ABN - Payment where ABN not quoted, PARTNERSHIP - Distribution from partnership

Fund: JENN

Notes to the Tax Reconciliation

Exempt Pension Income / Deduction Apportionment

For the year ended 30 June 2021

EXEMPT CURRENT PENSION INCOME

The Exempt Current Pension Income is calculated using a Pension Exempt Factor of 0.41913561.

Gross Income which may be exempted:

Gross Income 136,012.00
LESS Gross Taxable Contributions LESS Non-arm's length income 136,012.00

Exempt Current Pension Income
Gross Income which may be exempted 136,012.00

x Pension Exempt Factor 0.4191356100
57,007.47

Fund: JENN Page 1

Notes to the Tax Reconciliation

Exempt Pension Income / Deduction Apportionment

For the year ended 30 June 2021

APPORTIONMENT FACTOR FOR GENERAL ADMINISTRATIVE EXPENSES

Fund Income:

136,012.00
-
136,012.00

Reduced Fund Income:

Fund Income	136,012.00
LESS Exempt Current Pension Income	57,007.47
	79,004.53

Apportionment Factor:

Reduced Fund Income	79,004.53
Fund Income	136,012.00

0.5808643900

APPORTIONMENT FACTOR FOR INVESTMENT EXPENSES

Assessable Investment Income:

Gross Income	136,012.00
LESS Gross Taxable Contributions	-
LESS Exempt Current Pension Income	57,007.47
	79,004.53
Total Investment Income:	
Gross Income	136,012.00
LESS Gross Taxable Contributions	
	136,012.00
Apportionment Factor:	
Assessable Investment Income	79,004.53
Total Investment Income	136,012.00

Fund: JENN Page 2

0.5808643900

Notes to the Tax Reconciliation

Other Deductions

For the year ended 30 June 2021

Account	Member Date	Description	Transaction Amount	Deductible %	Deductible \$	Pension Exempt Apportionment	Apportionment Factor	Tagged to Member	Deduction
825 0005	13/10/2020	ATO Levy Refund	259.00	100.00	259.00	Yes	0.5809		150.44
801 0001	15/10/2020	ACCOUNTING	1,220.00	100.00	1,220.00	Yes	0.5809		708.65
801 0005	15/10/2020	AUDIT	385.00	100.00	385.00	Yes	0.5809		223.63
TOTALS									1,082.73

Fund: JENN

Notes to the Tax Reconciliation

Non-Trust Income - Assessable Amounts

For the year ended 30 June 2021

Account	Description	Date	Rent	Unfranked	Unfranked CFI	Franked	Imputation Credit	NALI	Interest	Other Taxable	Total
601 0005	BOQ	15/03/2021	-	-	=	-	-	-	4,753.48	-	4,753.48
605 00003	NABPF : Nat. Bank Cap Note 3- Bbsw+4.00% PERP	17/09/2020	=	-	-	3,583.00	1,535.57	=	-	-	5,118.57
605 00003	NABPF : Nat. Bank Cap Note 3- Bbsw+4.00% PERP	17/12/2020	-	-	-	3,535.45	1,515.19	-	-	-	5,050.64
605 00003	NABPF : Nat. Bank Cap Note 3- Bbsw+4.00% PERP	17/03/2021	=	=	=	3,431.93	1,470.83	=	=	=	4,902.76
605 00003	NABPF : Nat. Bank Cap Note 3- Bbsw+4.00% PERP	17/06/2021	=	-	-	3,526.04	1,511.16	-	-	-	5,037.20
605 0380	BHP Billiton Limited - Dividends	22/09/2020	-	-	-	5,202.70	2,229.73	-	-	-	7,432.43
605 0380	BHP Billiton Limited - Dividends	23/03/2021	-	-	-	9,041.74	3,875.03	-	-	-	12,916.77
605 0661	Commonwealth Bank. Brokerfir - Dividends	15/09/2020	=	-	-	3,495.12	1,497.91	=	-	-	4,993.03
605 0661	Commonwealth Bank. Brokerfir - Dividends	15/12/2020	=	-	-	3,451.05	1,479.02	-	-	-	4,930.07
605 0661	Commonwealth Bank. Brokerfir - Dividends	15/03/2021	-	-	-	3,349.04	1,435.30	-	-	-	4,784.34
605 0661	Commonwealth Bank. Brokerfir - Dividends	15/06/2021	-	-	-	3,439.66	1,474.14	-	-	-	4,913.80
605 0736	Westpac Capital Notes Deferred Settlement	18/09/2020	-	-	-	3,356.50	1,438.50	-	-	-	4,795.00
605 0736	Westpac Capital Notes Deferred Settlement	18/12/2020	-	-	-	3,307.00	1,417.29	-	-	-	4,724.29
605 0736	Westpac Capital Notes Deferred Settlement	18/03/2021	-	-	-	3,205.00	1,373.57	-	-	-	4,578.57
605 0736	Westpac Capital Notes Deferred Settlement	18/06/2021	-	-	-	3,290.00	1,410.00	-	-	-	4,700.00
605 0777	AGL Energy Ordinary Fully Paid	25/09/2020	=	1,476.45	=	5,905.80	2,531.06	=	=	=	9,913.31
605 1671	National Aust. Bank - Dividends	10/12/2020	=	-	-	4,062.00	1,740.86	=	-	-	5,802.86
605 2346	Telstra Corporation Dividends	26/03/2021	-	-	-	9,440.00	4,045.71	-	-	-	13,485.71
605 25	ANZ Bank Cap Note 3-Bbsw+4.70% Perp	21/09/2020	-	-	-	4,049.96	1,735.70	-	-	-	5,785.66
605 25	ANZ Bank Cap Note 3-Bbsw+4.70% Perp	21/12/2020	-	-	-	4,037.88	1,730.52	-	-	-	5,768.40

Fund: JENN

Page 1

docId: 60505:JENN:d2d300e5-ca3a-6d97-8b14-739d30c8acd7

Notes to the Tax Reconciliation

Non-Trust Income - Assessable Amounts

For the year ended 30 June 2021

Account	Description	Date	Rent	Unfranked	Unfranked CFI	Franked	Imputation Credit	NALI	Interest	Other Taxable	Total
605 25	ANZ Bank Cap Note 3-Bbsw+4.70% Perp	22/03/2021	-	-	=	3,973.64	1,702.99	-	=	-	5,676.63
605 25	ANZ Bank Cap Note 3-Bbsw+4.70% Perp	21/06/2021	-	-	-	3,987.65	1,708.99	-	-	-	5,696.64
690 0005	CBA Direct Investment Account	01/07/2020	=	=	=	-	=	=	252.70	=	252.70
TOTALS			-	1,476.45	-	90,671.16	38,859.07	-	5,006.18	-	136,012.86

Fund: JENN

Market Value Movements

From 01/07/2020 to 30/06/2021

Account Number	Account Description	Code	Opening Balance	Purchases	Sales	Adjustments	Closing Market Value	Realised Movement	Unrealised Movement
Domestic Sl	nares								
20500003	NABPF: Nat. Bank Cap Note 3-Bbsw+4.00%	NABPF	507,632.97	-	-	-	534,379.17	-	26,746.20
2050146	ANZ Banking Grp Ltd	ANZ	-	100,064.24	-	-	98,525.00	-	(1,539.24)
2050380	BHP Billiton Limited	BHP	246,978.90	-	-	-	334,890.15	-	87,911.25
2050592	Colesgroup Ordinary Fully Paid	COL	-	100,242.23	-	-	108,521.50	-	8,279.27
2050661	COMMONWEALTH BANK OF AUSTRALIA.	CBAPF	501,142.40	-	-	-	505,104.00	-	3,961.60
2050736	Westpac Capital Notes Deferred Settlement	WBCPI	505,000.00	-	-	-	525,000.00	-	20,000.00
2050777	AGL Energy Ordinary Fully Paid	AGL	246,798.75	-	175,391.26	-	-	(71,407.49)	-
2050995	Fortescue Metals Grp	FMG	-	203,139.70	-	-	233,400.00	-	30,260.30
2051671	National Aust. Bank	NAB	246,698.80	-	-	-	355,018.80	-	108,320.00
2052346	Telstra Corporation.	TLS	-	734,844.64	368,158.05	-	443,680.00	735.73	76,257.68
2059363	Medibank Private Limited	MPL	-	73,027.17	-	-	75,840.00	-	2,812.83
			2,254,251.82	1,211,317.98	543,549.31	-	3,214,358.62	(70,671.76)	363,009.89
Fixed Intere	est Securities								
20525	ANZ Bank Cap Note 3-Bbsw+4.70% Perp	ANZPG	501,112.50	-	-	-	516,568.50	-	15,456.00
			501,112.50	-	-	-	516,568.50	-	15,456.00
	TOTALS		2,755,364.32	1,211,317.98	543,549.31	-	3,730,927.12	(70,671.76)	378,465.89

Fund: JENN

Page 1



Self-managed superannuation fund annual return

Who should complete this annual return?

Only self-managed superannuation funds (SMSFs) can complete this annual return. All other funds must complete the Fund income tax return 2021 (NAT 71287).

- The Self-managed superannuation fund annual return instructions 2021 (NAT 71606) (the instructions) can assist you to complete this annual return.
- The SMSF annual return cannot be used to notify us of a change in fund membership. You must update fund details via ABR.gov.au or complete the Change of details for superannuation entities form (NAT 3036).

To complete this annual return

- Print clearly, using a BLACK pen only.
- Use BLOCK LETTERS and print one character per box.

- Place in ALL applicable boxes.
- Postal address for annual returns: **Australian Taxation Office**

GPO Box 9845 finsert the name and postcode of your capital city]

For example;

Australian Taxation Office GPO Box 9845 SYDNEY NSW 2001

Section A: Fund information

- Tax file number (TFN) On File
- To assist processing, write the fund's TFN at the top of pages 3, 5, 7 and 9.
- The ATO is authorised by law to request your TFN. You are not obliged to quote your TFN but not quoting it could increase the chance of delay or error in processing your annual return. See the Privacy note in the Declaration.
- Name of self-managed superannuation fund (SMSF)

THE JENNINGS SUPERANNUATION FUND

Australian business number (ABN) (if applicable)

93692061467

Current postal address

PO BOX 65 State/territory Postcode

Suburb/town **Mount Colah**

NSW 2079

Annual return status

Is this an amendment to the SMSF's 2021 return?

Is this the first required return for a newly registered SMSF?

6 SM	ISF auditor
Auditor's	
Title: M Family nar	me Miss Miss Ms Other
Boys	
First given	name Other given names
Antho	ny William
SMSF A	uditor Number Auditor's phone number
100014	4140 0410712708
Postal ad	
SUPE	RAUDITS
РО ВС	OX 3376
Suburb/to	
Rundle	
Date auc	dit was completed A Day Month Year
Was Par	t A of the audit report qualified? B No X Yes
Was Par	t B of the audit report qualified? C No X Yes
	of the audit report was qualified, reported issues been rectified? D No Yes
	rectronic funds transfer (EFT) need your self-managed super fund's financial institution details to pay any super payments and tax refunds owing to you. Fund's financial institution account details This account is used for super contributions and rollovers. Do not provide a tax agent account here. Fund BSB number 062000 Fund account number 10909871 Fund account name JENNINGS SUPER FUND
	I would like my tax refunds made to this account. X Go to C.
В	Financial institution account details for tax refunds This account is used for tax refunds. You can provide a tax agent account here. BSB number
С	Electronic service address alias
	Provide the electronic service address alias (ESA) issued by your SMSF messaging provider. (For example, SMSFdataESAAlias). See instructions for more information.
	SuperMate

	Fund's tax file number (TFN) On File							
8	Status of SMSF Australian su	perannuation fund	A No	Yes X	Fund benefit structure	B	A Code	
	Does the fund trust deed at the Government's Super C Low Incom-		C No	Yes X				
9	Was the fund wound up during to the No X Yes) If yes, provide the day which the fund was to	Day	Month	Year	Have all tax lodgment and payment obligations been met?	1o 🗌	Yes	
10	Exempt current pension income Did the fund pay retirement phase superannuation income stream benefits to one or more members in the income year?							
	To claim a tax exemption for current pension income, you must pay at least the minimum benefit payment under the law Record exempt current pension income at Label A.							
	No Go to Section B: Income.							
	Yes X Exempt current pension incor	me amount A		5	7,007			
	Which method did you use to	calculate your exer	npt current pe	ension incor	ne?			
	Segregated asse	ets method B						
	Unsegregated asse	ets method C	Was an actu	arial certifica	ate obtained? D Yes			
	Did the fund have any other income that	at was assessable?						
	E Yes X) Go to Section B: Income.							
	No Choosing 'No' means that Go to Section C: Deduction	at you do not have a ons and non-deduc	ny assessable tible expenses	e income, in s. (Do not c	cluding no-TFN quoted cor omplete Section B: Income	ntributio e.)	ons.	
	If you are entitled to claim any tax these at Section D: Income tax ca							



OFFICIAL: Sensitive (when completed)

Page 3

Section B: Income

the retirement phase for the entire year , the notional gain. If you are entitled to claim any				
11 Income Did you have a capital gains tax (CGT) event during the year?		\$10,000 2017 an	tal capital loss or total capital gain is greated or you elected to use the transitional CGT and the deferred notional gain has been realise and attach a Capital gains tax (CGT) sch	relief in sed,
Have you applied an exemption or rollover?	No Yes	Code		
	Net capital gain	A \$	0 - 🔎	
Gross rent and other leas	sing and hiring income	B \$	0 - 🞾	
	Gross interest	c \$[5,006	
Forestry	managed investment scheme income	x \$[0 -><	
Gross foreign income 0-94	Net foreign income	D \$[0 - ><	Loss
Australian franking credits from a N	lew Zealand company	E \$	0 - ><	
	Transfers from foreign funds	F \$[0 - 00	lumber 0
C	Gross payments where ABN not quoted	н \$	0 - ><	
Calculation of assessable contributions Assessable employer contributions	Gross distribution	ı \$	0-50	Loss
R1 \$ 0-94	from partnerships *Unfranked dividend	J \$[1,476	
plus Assessable personal contributions	amount *Franked dividend	к \$[90,671	
R2 \$ 0-90	amount *Dividend franking	· L		
R3 \$ 0-94	credit	L \$[38,859	Code
(an amount must be included even if it is zero) less Transfer of liability to life insurance	*Gross trust distributions	М \$[0	
company or PST R6 \$ 0-54	Assessable contributions (R1 plus R2 plus R3 less R6)	R \$[0 -><	
Calculation of non-arm's length income *Net non-arm's length private company dividend	*Other income	s \$	0 - 00	Code
U1 \$0·№	*Assessable income	၁ ⊅[0 -	Ш
plus *Net non-arm's length trust distributions U2 \$ 0-№	due to changed tax status of fund	T \$	0 -><	
plus *Net other non-arm's length income U3 \$ 0-94	Net non-arm's length income (subject to 45% tax rate) (U1 plus U2 plus U3)	U \$[0	
#This is a mandatory label.	GROSS INCOME (Sum of labels A to U)	w \$[136,012	Loss
*If an amount is entered at this label, Exempt co	urrent pension income	Y \$[57,007 - №	
	SSESSABLE ME (W less Y) V \$		79,005	Loss

Do not complete this section if all superannuation interests in the SMSF were supporting superannuation income streams in

Fund's tax file number (TFN)	On File
` '	

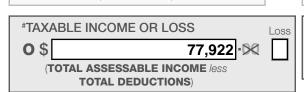
Section C: Deductions and non-deductible expenses

12 Deductions and non-deductible expenses

Under 'Deductions' list all expenses and allowances you are entitled to claim a deduction for. Under 'Non-deductible expenses', list all other expenses or normally allowable deductions that you cannot claim as a deduction (for example, all expenses related to exempt current pension income should be recorded in the 'Non-deductible expenses' column).


		DEDUCTIONS		NON-DEDUCTIBLE EXPE		,	
Interest expenses within Australia	A1 \$	0 ⋅⋈	A	12 \$	0-₿	K	
Interest expenses overseas	B1 \$	0 -⋈	Е	32 \$	0-⊳	K	
Capital works expenditure	D1 \$	0 ⋅⋈	D	02 \$	0-0	K	
Decline in value of depreciating assets	E1 \$	0-%	E	2 \$	0-0	K	
Insurance premiums – members	F1 \$	0-%	F	-2 \$	0-0	K	
SMSF auditor fee	H1 \$	224 -⊠	H	12 \$ 16	1.0	K	
Investment expenses	I1 \$	0-%		12 \$	0-0	K	
Management and administration expenses	J1 \$	709 -⊠		J2 \$ 51	1-0	K	
Forestry managed investment scheme expense	U1 \$	0-84	Code	J2 \$	0-⊳		ode
Other amounts	L1 \$	150 - №		_2 \$ 10	9-0		0
Tax losses deducted	M1 \$	0-%					
			_				_
	TOTA	L DEDUCTIONS		TOTAL NON-DEDUCTIBLE EXPENS	SES		
	N \$	1,083		Y\$ 78	1 ⋅0	K	

#This is a mandatory label.



(Total A1 to M1)







Section D: Income tax calculation statement

#Important:

Section B label **R3**, Section C label **O** and Section D labels **A,T1**, **J**, **T5** and **I** are mandatory. If you leave these labels blank, you will have specified a zero amount.

40 0-	Januarian atatamant			
13 Ga	lculation statement	#Taxable income	A \$	77,922
	refer to the	Taxable II loome	Αψ	(an amount must be included even if it is zero)
	anaged superannuation	#Tax on taxable	T4 ¢	,
	nnual return instructions on how to complete the	income	T1 \$	· · · · · · · · · · · · · · · · · · ·
	ition statement.	#Tax on		(an amount must be included even if it is zero)
		no-TFN-quoted		0.00
		contributions		(an amount must be included even if it is zero)
		Gross tax	В\$	11,688.30
		0.000 tax		(T1 plus J)
				(Fi plus 6)
	Foreign income tax offset			
C1\$		0.00		
	Rebates and tax offsets		Non-	refundable non-carry forward tax offsets
C2 \$		0.00	C \$	0.00
•				(C1 plus C2)
			SUB1	ΓΟΤΑL 1
			T2 \$	11,688.30
			+	(B less C – cannot be less than zero)
	Early stage venture capital	limited		(2.000 0 0 0 0 0 0 0 0 0 0 0 0 0 0 0 0 0
	partnership tax offset	III III CO		
D1 \$		0.00		
	Early stage venture capital	limited partnership		
	tax offset carried forward fi		Non-	refundable carry forward tax offsets
D2 \$		0.00	D \$	0.00
	Early stage investor tax offs	set		(D1 plus D2 plus D3 plus D4)
D3 \$, 0	0.00		
- •	Early stage investor tax offs			
	carried forward from previo		SUB1	TOTAL 2
D4 \$		0.00	T3 \$	11,688.30
				(T2 less D – cannot be less than zero)
	Complying fund's franking of	credits tax offset		
E1 \$		38,859.07		
	No-TFN tax offset			
E2 \$		0.00		
	National rental affordability s	cheme tax offset		
E3 \$		0.00		
	Exploration credit tax offset		Refur	ndable tax offsets
E4 \$		0.00	E \$	38,859.07
				(E1 plus E2 plus E3 plus E4)
		*TAX PAYABLE	T5 \$	0.00
				(T3 less E – cannot be less than zero)
	'		Secti	on 102AAM interest charge
			G\$	
			→ Ψ	0.00

Fund's tax file number (TFN) On File

Credit for interest on early payments amount of interest H1\$ 0.00 Credit for tax withheld - foreign resident withholding (excluding capital gains) **H2**\$ 0.00 Credit for tax withheld - where ABN or TFN not quoted (non-individual) **H3**\$ 0.00 Credit for TFN amounts withheld from payments from closely held trusts **H5**\$ 0.00 Credit for interest on no-TFN tax offset **H6**\$ 0.00 Credit for foreign resident capital gains withholding amounts Eligible credits **H**\$ **H8**\$ 0.00 0.00 (H1 plus H2 plus H3 plus H5 plus H6 plus H8)



*Tax offset refunds

(Remainder of refundable tax offsets)

1\$ 27,170.77

> (unused amount from label E an amount must be included even if it is zero)

PAYG instalments raised

K\$ 0.00

Supervisory levy

L\$ 259.00

Supervisory levy adjustment for wound up funds

M\$ 0.00

Supervisory levy adjustment for new funds

N\$ 0.00

AMOUNT DUE OR REFUNDABLE

A positive amount at **S** is what you owe, while a negative amount is refundable to you.

S\$ -26,911.77 (T5 plus G less H less I less K plus L less M plus N)

*This is a mandatory label.

Section E: Losses

14 Losses

If total loss is greater than \$100,000, complete and attach a Losses schedule 2021.

Tax losses carried forward to later income years

Net capital losses carried forward to later income years

2,097,790

Page 7

Section F: Me	ember informatio	n		
MEMBER 1				
Title: Mr X Mrs Miss	Ms Other			
Family name				
Jennings First given name	Other o	given names		
Alan				
Member's TFN See the Privacy note in the De	claration. On File		Date of birth 17	Month Year 1929
Contributions	OPENING ACCOUNT BALA	NCE \$	10	66,303.20
Refer to instructions for o	completing these labels.	Proceeds from	n primary residence dispo	
Employer contributions	3	Receipt date	Day Month	0.00 Year
A \$	0.00	H1		
ABN of principal emplo	yer	¬ —	reign superannuation fund	
Personal contributions		_ I \$	ole foreign superannuation	0.00
B \$	0.00	J \$	ole loreigi i superani idatior	0.00
CGT small business re	tirement exemption		reserve: assessable amou	
C \$	0.00	K \$		0.00
	5-year exemption amount		reserve: non-assessable	amount
D \$	0.00	L \$		0.00
Personal injury election	0.00	Contributions and previously	from non-complying fund y non-complying funds	is
Spouse and child cont		T \$	y Herr cerriplying range	0.00
F \$	0.00	Any other con	tributions	
Other third party contri		(including Sup Low Income S	per Co-contributions and Super Amounts)	
G \$	0.00	M \$		0.00
TOTA	L CONTRIBUTIONS N \$		0.00	
	(1	Sum of labels A to M)		
Other transactions	Allocated ear	nings os	;	21,068.72 Loss
Accumulation phase a		ward P \$		0.00
S1 \$	0.00	nsfers		
Retirement phase acco	ount balance rollovers	ward s and Q \$ nsfers		0.00
S2 \$	177,371.92 Lump s paym	Sum R1 \$		0.00
Retirement phase according - CDBIS	Inc	ome		Code
S3 \$	0.00 str paym	ream R2 \$ents		10,000.00 M
0 TRIS Count	CLOSING ACCOUNT BAL	ANCE S \$	17	77,371.92

Accumulation phase value X1 \$ 0.00 Retirement phase value X2 \$ 0.00 **Y**\$ 0.00

(**S1** plus **S2** plus **S3**)

Outstanding limited recourse borrowing arrangement amount

MEMBER 2				
Title: Mr Mrs X Miss Ms Other				
Jennings				
First given name	Other given r	names		
Susan		1011100		
Member's TFN			Day Month	Year
See the Privacy note in the Declaration. On File			Date of birth 3 / 6 /	1944
				 1
Contributions OPENING ACCOU	NT BALANCE	\$	3,225,631.71	
		1 6		1
Refer to instructions for completing these labe	10.	eas tron	n primary residence disposal 0.00	
Employer contributions	'	ot date		
A \$ 0.00	H1	Ji dale	Day Month Year	
ABN of principal employer		sable fo	reign superannuation fund amount	
A1		\$	0.00	
Personal contributions	Non-a	ssessal	ole foreign superannuation fund amount	
B \$ 0.00	J	6	0.00	
CGT small business retirement exemption			reserve: assessable amount	
C \$ 0.00	K S	\$	0.00	
CGT small business 15-year exemption amount D \$ 0.00			reserve: non-assessable amount	
D \$ 0.00 Personal injury election	_ `	5	0.00	712
E \$ 0.00	Contri and pr	butions eviously	from non-complying funds y non-complying funds	2261
Spouse and child contributions	•	\$	0.00	021
F \$ 0.00	Any ot	her con	ntributions	
Other third party contributions	(includ Low Ir	ing Sup icome S	per Co-contributions and Super Amounts)	
G \$ 0.00	M S	5	0.00	
TOTAL CONTRIBUTIONS N S			0.00	
	(Sum of labels	A to M)		
Other transactions Allo	cated earnings		409,185.97	Loss
	or losses		403,103.31	
Accumulation phase account balance	Inward rollovers and		0.00	
S1 \$ 2,219,378.11	transfers			
Retirement phase account balance	Outward rollovers and		0.00	
– Non CDBIS	transfers		3335	Code
S2 \$ 1,375,439.57	Lump Sum payments	R1 \$	0.00	
Retirement phase account balance				Code
- CDBIS	Income stream	R2 \$	40,000.00	M
S3 \$ 0.00	payments	+	.,	
		_ +		٦
0 TRIS Count CLOSING ACCOU	JNT BALANCI	S \$		
			(S1 plus S2 plus S3)	
A 001	on phose value	V4 ¢	0.00	
	on phase value			
Retireme	nt phase value	X2 \$	0.00	
. Outstanding lir	mited recourse	Y \$	0.00	
borrowing arrang	ement amount	- Ψ	3.00	

Fund's tax file number (TFN) On File

MEMBER 3						
Title: Mr Mrs Miss	Ms Other					
Family name						
First given name	0	ther given name:	S			
Member's TFN See the Privacy note in the Dec	laration.		Da	ate of birth	Month	Year
Contributions	OPENING ACCOUNT BA	ALANCE \$			0.00	
Refer to instructions for c	ompleting these labels.	Proc	ceeds from pr	imary residence dispos	0.00	
Employer contributions			oint data	Day Month	Year	
A \$	0.00	7		/ [NOTH] / [Teal	
ABN of principal emplo	yer	_	ــــ essable foreigi	n superannuation fund	amount	
A1			\$		0.00	
Personal contributions		Non-	,	oreign superannuation		
В \$	0.00		\$	<u> </u>	0.00	
CGT small business ret	irement exemption	Tran	sfer from rese	erve: assessable amou	ınt	
C \$	0.00	K	\$		0.00	
	-year exemption amount	Tran	sfer from rese	erve: non-assessable a	amount	
D \$	0.00	L	\$		0.00	
Personal injury election			tributions fror	n non-complying funds	S	
E \$	0.00	and	\$ previously no	n-complying funds	0.00	
Spouse and child contr			other contrib	utions	0.00	
F \$	0.00	inclu (inclu	uding Super (Co-contributions and		
Other third party contrib	0.00	-	Income Supe	er Amounts)	0.00	
Φ Ψ	0.00		Ψ		0.00	
TOTAL	CONTRIBUTIONS N	•	olo A to M)	0.00		
		(Sum of labe	eis A (O IVI)			1
Other transactions	Allocated	or losses	\$		0.00	Loss
Accumulation phase ac		Inward povers and transfers	\$		0.00	
Retirement phase acco	ount balance rolld		\$		0.00	
- Non CDBIS	0.00 Lu	transfers mp Sum payments	\$		0.00	Code
Retirement phase acco						Code
- CDBIS	0.00	Income stream R2 ayments	2 \$		0.00	
		, ,,,,,,,				
1 TRIS Count	CLOSING ACCOUNT E	BALANCE S		S1 plus S2 plus S3)	0.00	
	Accumulation ph	ase value X1	`		0.00	
	Retirement ph				0.00	
	Outstanding limited		' \$			
I	borrowing arrangemen	nt amount	Φ		0.00	

MEMBER 4				
Title: Mr Mrs Miss	Ms Other			
Family name				
First given name	Oth	er given names		
Member's TFN See the Privacy note in the De	claration.		Date of birth Day	Month Year
Contributions	OPENING ACCOUNT BAL	LANCE \$		0.00
Refer to instructions for	completing these labels.	Proceeds fro	om primary residence disposal	0.00
Employer contribution	3	Receipt date	9 Day Month	Year
A \$	0.00	H1		Total
ABN of principal emplo	oyer		foreign superannuation fund an	nount
A1		I \$	0 1	0.00
Personal contributions		Non-assess	able foreign superannuation fu	
В \$	0.00	J \$		0.00
CGT small business re	tirement exemption	· <u> </u>	n reserve: assessable amount	
C \$	0.00	K \$		0.00
CGT small business 1	5-year exemption amount	Transfer fron	n reserve: non-assessable am	
D \$	0.00	L \$		0.00
Personal injury election	1	Contribution	ns from non-complying funds	
E \$	0.00		sly non-complying funds	
Spouse and child con	ributions	T \$		0.00
F \$	0.00	Any other co	uper Co-contributions and	
Other third party contr		Low Income	Super Amounts)	
G \$	0.00	M \$		0.00
TOTA	L CONTRIBUTIONS N \$	(Sum of labels A to N	0.00	
Other transactions	Allocated e	earnings os		0.00 Loss
		Inward _		
Accumulation phase a		rers and P\$		0.00
S1 \$	0.00	Outward		
Retirement phase acc	ount balance rollov	ers and Q\$		0.00
– Non CDBIS		ransfers		Code
S2 \$	0.00 Lum	p Sum R1 \$		0.00
Retirement phase acc	ount balance			Code
- CDBIS		ncome stream R2 \$		0.00
S3 \$	0.00 pay	yments		
		. —		
0 TRIS Count	CLOSING ACCOUNT BA	ALANCE S \$		0.00
			(S1 plus S2 plus S3)	
	Accumulation phas	se value X1 \$		0.00
	Retirement phas	se value X2 \$		0.00
	Outstanding limited re	ecourse v ¢		0.00
	borrowing arrangement			

Costion O. Complementors manhaulinformation	
Section G: Supplementary member information	
Title: Mr Mrs Miss Ms Other	Cod
Family name	ccount status
First given name Other given names	
Its giver manie	
Member's TFN Date of birth See the Privacy note in the Declaration. Day Month Year Day Mon	
See the Privacy note in the Declaration. Day Month Year Day Month On Day Month Year Day Month Y	th Year
Contributions OPENING ACCOUNT BALANCE \$	0.00
Refer to instructions for completing these labels. Proceeds from primary residence disposal	
H \$	0.00
Employer contributions A \$ 0.00 H1	Year
ABN of principal employer ABN of principal employer Assessable foreign superannuation fund an	nount
A1 I \$	0.00
Personal contributions Non-assessable foreign superannuation fu	ınd amount
B \$ 0.00 J \$ CGT small business retirement exemption Transfer from reserve; assessable amount	0.00
Transfer from reserve: assessable amount C \$ 0.00	0.00
CGT small business 15-year exemption amount Transfer from reserve: non-assessable am	
D \$ 0.00 L \$	0.00
Personal injury election Contributions from non-complying funds and previously non-complying funds	
Spouse and child contributions T \$	0.00
E & Any other contributions	<u></u>
Other third party contributions (including Super Co-contributions and Low Income Super Amounts)	
G \$ 0.00 M \$	0.00
TOTAL CONTRIBUTIONS N \$ 0.00	
(Sum of labels A to M)	
Other transactions Allocated earnings or leaves	0.00 Loss
OI losses	0.00
Accumulation phase account balance rollovers and P\$	0.00
S1 \$ 0.00 transfers Outward	
Retirement phase account balance rollovers and transfers	0.00
S2 \$ Lump Sum p4 ¢	0.00 Code
Retirement phase account balance	
- CDBIS Income stream R2 \$	0.00 Code
S3 \$ 0.00 payments	0.00
	0.00
0 TRIS Count CLOSING ACCOUNT BALANCE \$ \$ (S1 plus S2 plus S3)	0.00
(31 pius 32 pius 33)	
Accumulation phase value X1 \$	0.00
Retirement phase value X2 \$	0.00
Outstanding limited recourse	0.00

First given name Contributions OPENING ACCOUNT BALANCE \$ 0.00 ABly of principal employer A1	MEMBER 6	
Member's TFN One time Protection in the Declaration. Date of birth One time Protection in the Declaration. Date of birth One time Protection in the Declaration. One time Protection in the Declaration. One time Protection in the Declaration. One of Declaration in the Declaration. One of Declarati	Title: Mr Mrs Miss Ms Other	_
Member's TFN Set the Princety note in the Declaration. OPENING ACCOUNT BALANCE \$	Family name	Account status
Member's TFN Set the Princey note in the Declaration. OPENING ACCOUNT BALANCE \$ 0.00 Refer to instructions for completing these labels. Employer contributions A \$ 0.00 ABN of principal employer A1		
Contributions OPENING ACCOUNT BALANCE \$ 0.00 Refer to instructions for completing these labels. Employer contributions A \$ 0.00 AEN of principal employer A1	First given name Oth	ner given names
Contributions OPENING ACCOUNT BALANCE \$ 0.00 Refer to instructions for completing these labels. Employer contributions A \$ 0.00 AEN of principal employer A1		
Contributions OPENING ACCOUNT BALANCE \$ 0.00] Refer to instructions for completing these labels. Employer contributions A \$ 0.00 ABN of principal employer A1 Personal contributions B \$ 0.00 CGT small business retirement exemption C \$ 0.00 CGT small business 15-year exemption amount D \$ 0.00 Personal injury election E \$ 0.00 Spouse and child contributions F \$ 0.00 Other third party contributions G \$ 0.00 TOTAL CONTRIBUTIONS Allocated amounts Allocated amounts Other transactions Allocated amounts Allocated amounts Allocated amounts Other transactions Allocated amounts Other transactions Allocated amounts Allocated amounts Other transactions Allocated amounts Other transactions Allocated amounts Allocated amounts Other transactions Allocated amount Accumulation phase account balance ODBIS ODBIS Accumulation phase account balance CDBIS ODBIS O		
Refer to instructions for completing these labels. Employer contributions A \$ 0.00 ANN of principal employer A1		
Refer to instructions for completing these labels. Employer contributions A \$ 0.00 ANN of principal employer A1		
Employer contributions A \$ 0.00 ABN of principal employer A1	Contributions OPENING ACCOUNT BA	LANCE \$ 0.00
Employer contributions A \$	Refer to instructions for completing these labels.	
A \$ 0.00 ABN of principal employer A1	Employer contributions	Pagaint data
Personal contributions B \$ 0.00 CGT small business retirement exemption C \$ 0.00 CGT small business 15-year exemption amount D \$ 0.00 Personal injury election E \$ 0.00 Spouse and child contributions F \$ 0.00 Other third party contributions G \$ 0.00 TOTAL CONTRIBUTIONS N \$ 0.00 TOTAL CONTRIBUTIONS N \$ 0.00 Any other contributions including Super Amounts) Other transactions Allocated earnings or losses and payments S2 \$ 0.00 Retirement phase account balance - Non CDBIS S3 \$ 0.00 Retirement phase account balance - CDBIS S3 \$ 0.00 OTRIS Count CLOSING ACCOUNT BALANCE \$ 0.00 Retirement phase value X1 \$ 0.00 Retirement phase value X1 \$ 0.00 Code S1 \$ 0.00 Retirement phase account balance - CDBIS Retirement phase account balance - CDBIS Accumulation phase value X1 \$ 0.00 Retirement phase value X2 \$ 0.00 Code C	A \$ 0.00	
Personal contributions B S	ABN of principal employer	Assessable foreign superannuation fund amount
B\$ 0.00 CGT small business retirement exemption C\$ 0.00 GGT small business 15-year exemption amount D\$ 0.00 Personal injury election E\$ 0.00 Spouse and child contributions F\$ 0.00 Other third party contributions G\$ 0.00 TOTAL CONTRIBUTIONS Allocated earnings or losses and l	A1	- +
CGT small business retirement exemption C\$\$ 0.00 CGT small business 15-year exemption amount D\$ 0.00 Personal injury election E\$ 0.00 Spouse and child contributions F\$ 0.00 Other third party contributions G\$ 0.00 TOTAL CONTRIBUTIONS Allocated earnings or losses Inward rollovers and transfers O.00 Retirement phase account balance - Non CDBIS S3\$ 0.00 TRIS Count CLOSING ACCOUNT BALANCE S\$ 0.00 Retirement phase value Accumulation phase Accumulation phase Accumulation phase Accumulation phase Accumulation phase Accumulation phase Accumulation Accumul		Non-assessable foreign superannuation fund amount
C \$ 0.00 CGT small business 15-year exemption amount D \$ 0.00 Personal injury election E \$ 0.00 Spouse and child contributions F \$ 0.00 Other third party contributions G \$ 0.00 TOTAL CONTRIBUTIONS Allocated earnings or losses Inward Or losses Inward Olovers and Fetirement phase account balance - Non CDBIS S2 \$ 0.00 Retirement phase account balance - CDBIS S3 \$ 0.00 TRansfer from reserve: non-assessable amount L \$ 0.00 Contributions from non-complying funds and previously non-complying funds T \$ 0.00 Any other contributions (Sum of labels A to M) Other transactions Allocated earnings or losses Inward rollovers and transfers Outward rollovers and transfers Lump Sum payments Income stream payments P \$ 0.00 Retirement phase account balance - CDBIS Accumulation phase value Income stream payments Accumulation phase value X1 \$ 0.00 Retirement phase value X2 \$ 0.00 Outstanding limited recourse X \$ 0.00	B \$ 0.00	
CGT small business 15-year exemption amount D \$ 0.00 Personal injury election E \$ 0.00 Spouse and child contributions F \$ 0.00 Other third party contributions G \$ 0.00 TOTAL CONTRIBUTIONS Allocated earnings or losses or losses or losses and transfers Accumulation phase account balance - Non CDBIS Retirement phase account balance - CDBIS S1 \$ 0.00 Retirement phase account balance - CDBIS CLOSING ACCOUNT BALANCE S \$ 0.00 Retirement phase account balance - CDBIS Accumulation phase account balance - Non CDBIS - CLOSING ACCOUNT BALANCE - CDBIS - CLOSING ACCOUNT BALANCE - CLOSIN		Transfer from reserve: assessable amount
D \$		K \$ 0.00
Personal injury election E \$ 0.00 Spouse and child contributions F \$ 0.00 Other third party contributions G \$ 0.00 TOTAL CONTRIBUTIONS N \$ 0.00 Contributions Contribut		Transfer from reserve: non-assessable amount
E \$ 0.00 Spouse and child contributions F \$ 0.00 Other third party contributions G \$ 0.00 TOTAL CONTRIBUTIONS N \$ 0.00 Some of labels A to M) Other transactions Allocated earnings or losses or losses Outward rollovers and transfers Outward rollovers and transfers Outward rollovers and transfers S2 \$ 0.00 Retirement phase account balance - Non CDBIS S2 \$ 0.00 Retirement phase account balance - CDBIS S3 \$ 0.00 OTRIS Count CLOSING ACCOUNT BALANCE \$ 0.00 Retirement phase value X1 \$ 0.00 Retirement phase value X2 \$ 0.00 Outstanding limited recourse		L \$ 0.00
Spouse and child contributions F \$ 0.00 Other third party contributions G \$ 0.00 TOTAL CONTRIBUTIONS N \$ 0.00 Some of labels A to M) Other transactions Allocated earnings or losses or losses Accumulation phase account balance Invard rollovers and transfers Outward rollovers and transfers S2 \$ 0.00 Retirement phase account balance - CDBIS S3 \$ 0.00 TRIS Count CLOSING ACCOUNT BALANCE \$ 0.00 Retirement phase value X1 \$ 0.00 Retirement phase value X2 \$ 0.00 Outstanding limited recourse Accumulation phase value X2 \$ 0.00 Outstanding limited recourse Y \$ 0.00 Any other contributions (including Super Co-contributions and Low Income Sincluding Super Co-contributions (including Super Co-contributions		Contributions from non-complying funds
Any other contributions (including Super Co-contributions and Low Income Super Amounts) TOTAL CONTRIBUTIONS N \$ 0.00 TOTAL CONTRIBUTIONS N \$ 0.00 Sum of labels A to M) Other transactions Allocated earnings or losses or lo		_ ' +
Other third party contributions G \$ 0.00 M \$ 0.00 TOTAL CONTRIBUTIONS N \$ 0.00 Sum of labels A to M) Other transactions Allocated earnings or losses or losses or losses or losses and transfers Outward rollovers and transfers Outward rollovers and transfers Outward rollovers and transfers S2 \$ 0.00 Retirement phase account balance - Non CDBIS S3 \$ 0.00 TRIS Count CLOSING ACCOUNT BALANCE S \$ 0.00 Retirement phase account balance stream payments Accumulation phase value X1 \$ 0.00 Retirement phase value X2 \$ 0.00 Outstanding limited recourse y c	·	
TOTAL CONTRIBUTIONS N \$ 0.00 Common	7	(including Super Co-contributions and
TOTAL CONTRIBUTIONS N\$		
Other transactions Allocated earnings or losses or loss	5. 4	↓
Other transactions Allocated earnings or losses or losses Accumulation phase account balance S1 \$ 0.00 Retirement phase account balance - Non CDBIS S2 \$ 0.00 Retirement phase account balance - CDBIS S3 \$ 0.00 TRIS Count CLOSING ACCOUNT BALANCE \$ 0.00 Retirement phase value X1 \$ 0.00 Retirement phase value X2 \$ 0.00 Outstanding limited recourse	TOTAL CONTRIBUTIONS N S	0.00
Accumulation phase account balance Accumulation phase account balance		(Sum of labels A to M)
Accumulation phase account balance S1 \$		Loss
Accumulation phase account balance S1 \$ 0.00 Retirement phase account balance - Non CDBIS S2 \$ 0.00 Retirement phase account balance - CDBIS S3 \$ 0.00 TRIS Count CLOSING ACCOUNT BALANCE Accumulation phase value X1 \$ 0.00 Retirement phase value X2 \$ 0.00 Outstanding limited recourse Code (S1 plus S2 plus S3)		
S1 \$ 0.00 Retirement phase account balance - Non CDBIS S2 \$ 0.00 Retirement phase account balance - CDBIS S3 \$ 0.00 TRIS Count CLOSING ACCOUNT BALANCE S \$ 0.00 Retirement phase value X1 \$ 0.00 Retirement phase value X2 \$ 0.00 Outstanding limited recourse V \$ 0.00		
Retirement phase account balance - Non CDBIS S2 \$ 0.00 Retirement phase account balance - CDBIS S3 \$ 0.00 TRIS Count CLOSING ACCOUNT BALANCE S \$ 0.00 Retirement phase value X1 \$ 0.00 Retirement phase value X2 \$ 0.00 Outstanding limited recourse Outward rollovers and transfers Lump Sum payments Income stream payments Outward rollovers and transfers Lump Sum payments Outward rollovers and transfers Outward rollovers and transfers Lump Sum payments Outward rollovers and transfers Outward rollovers and transfers Lump Sum payments Outward rollovers and transfers Out		vers and P\$ 0.00
Retirement phase account balance - Non CDBIS S2 \$ 0.00 Retirement phase account balance - CDBIS S3 \$ 0.00 TRIS Count CLOSING ACCOUNT BALANCE \$ 0.00 Retirement phase value X1 \$ 0.00 Retirement phase value X2 \$ 0.00 Outstanding limited recourse O 0.00 Retirement phase account balance - Code - C	51 5 0.00	
S2 \$	Retirement phase account balance rollov	vers and Q\$ 0.00
Retirement phase account balance - CDBIS 0.00 Code Stream Payments Stream Payments Stream Payments Code	11011 05510	Code
Retirement phase account balance - CDBIS 0.00 R2 \$ 0.00 TRIS Count CLOSING ACCOUNT BALANCE S \$ 0.00 (S1 plus S2 plus S3) Accumulation phase value X1 \$ 0.00 Retirement phase value X2 \$ 0.00 Outstanding limited recourse	S2 \$ 0.00 Lum	np Sum R1 \$ 0.00
S3 \$ 0.00 Payments R2 \$ 0.00	Retirement phase account balance	Codo
O TRIS Count CLOSING ACCOUNT BALANCE \$ 0.00 (S1 plus S2 plus S3) Accumulation phase value X1 \$ 0.00 Retirement phase value X2 \$ 0.00 Outstanding limited recourse V \$ 0.00		Income
Accumulation phase value X1 \$ 0.00 Retirement phase value X2 \$ 0.00 Outstanding limited recourse V \$ 0.00	S3 \$ pa	
Accumulation phase value X1 \$ 0.00 Retirement phase value X2 \$ 0.00 Outstanding limited recourse V \$ 0.00		
Accumulation phase value X1 \$ 0.00 Retirement phase value X2 \$ 0.00 Outstanding limited recourse V \$ 0.00	TRIS Count CLOSING ACCOUNT B	ALANCE S \$ 0.00
Retirement phase value X2 \$ 0.00 Outstanding limited recourse V C 0.00		(S1 plus S2 plus S3)
Retirement phase value X2 \$ 0.00 Outstanding limited recourse V C 0.00		
Outstanding limited recourse v c	Accumulation pha	se value X1 \$ 0.00
Outstanding limited recourse horrowing arrangement amount	Retirement pha	use value X2 \$ 0.00
	Outstanding limited r	recourse y \$ 0.00

- 1			
	г		

MEMBER 7	
Title: Mr Mrs Miss Ms Other	Account status Code
Family name	Account status
First six on name	
First given name Other given names	
Member's TFN Date of birth If decease	d, date of death
See the Privacy note in the Declaration. Day Month Year Day	Month Year
Contributions OPENING ACCOUNT BALANCE \$	0.00
Contributions OPENING ACCOUNT BALANCE \$	0.00
Refer to instructions for completing these labels. Proceeds from primary residence disposate the second se	0.00
Employer contributions Receipt date Day Month	Year
A \$ 0.00 H1 / /	
ABN of principal employer Assessable foreign superannuation fund	amount
A1 I \$	0.00
Personal contributions Non-assessable foreign superannuatio	n fund amount
B \$ 0.00 J \$	0.00
CGT small business retirement exemption Transfer from reserve: assessable amo	
COT and the reinage of 5 years are properties and a supply	0.00
CGT small business 15-year exemption amount Transfer from reserve: non-assessable 0.00	
Description of the state of the	0.00
Contributions from non-complying funds E \$ 0.00	ds
Spouse and child contributions T \$	0.00
Any other contributions	
Other third party contributions (including Super Co-contributions and Low Income Super Amounts)	
G \$ 0.00 M \$	0.00
TOTAL CONTRIBUTIONS N \$ 0.00	
(Sum of labels A to M)	
	Loss
Other transactions Allocated earnings or losses	0.00
Inward	
Accumulation phase account balance rollovers and P\$	0.00
S1 \$ 0.00 transfers Outward	
Retirement phase account balance rollovers and Q\$	0.00
- Non CDBIS transfers	Code
S2 \$ Lump Sum payments R1 \$	0.00
Retirement phase account balance	Code
- CDBIS Income stream R2 \$	0.00
S3 \$	
0 TRIS Count CLOSING ACCOUNT BALANCE \$ \$	0.00
(S1 plus S2 plus S3)	
Accumulation phase value X1 \$	0.00
Accumulation phase value A1 5	
Retirement phase value X2 \$	0.00
Outstanding limited recourse borrowing arrangement amount	0.00

MEMBER 8				ı	
Title: Mr Mrs Miss Ms Other				Account status	Code
Family name				Account status	Ш
First given name	Other given	names			
Member's TFN See the Privacy note in the Declaration. Date o	f birth Month	Year	If de	eceased, date of death	
	/ [] / [
	/ L				
Contributions OPENING ACCOU	NT BALANCE	\$		0.00	
Refer to instructions for completing these label	ls.	Proceeds	s from primary residenc	ce disposal	
Employer contributions		Receipt of	date Day Month	Year	
A \$	0.00	H1		7/	
ABN of principal employer		Assessal	ole foreign superannuat	ion fund amount	
A1		I \$		0.00	
Personal contributions		Non-ass	essable foreign superai	nnuation fund amount	
B \$	0.00	J \$		0.00	
CGT small business retirement exemption		Transfer	from reserve: assessab	le amount	
C \$	0.00	K \$[0.00	
CGT small business 15-year exemption amo	 1	_	from reserve: non-asse	ssable amount	
D \$	0.00	L \$[0.00	_
Personal injury election E \$	0.00	Contributed and previous	tions from non-comply iously non-complying f	ng funds	
Spouse and child contributions	0.00	T \$[loadiy Horr comprying i	0.00	
F \$	0.00	Any othe	er contributions		
Other third party contributions	0.00	(including	g Super Co-contribution ome Super Amounts)	ns and	
G \$	0.00	M \$[me caper / unicarite)	0.00	
TOTAL CONTRIBUTIONS	N \$		0	.00	
	(Sum o	of labels A	to M)		
Other transations				Los	38
Other transactions Alloc	cated earnings or losses			0.00	
	Inward				
Accumulation phase account balance	rollovers and transfers			0.00	
S1 \$ 0.00	Outward				
Retirement phase account balance	rollovers and transfers			0.00	
- Non CDBIS	Lump Sum			Coc	7
S2 \$ 0.00	payments	R1 \$		0.00	9
Retirement phase account balance - CDBIS	Income			Coc	de
S3 \$ 0.00	stream	R2 \$		0.00	
33 \$	payments				
	INIT DAL ANIO	- o d [2.00	
0 TRIS Count CLOSING ACCOL	JNI BALANC	- 3 ⊅[0.00	
			(S1 plus S2 plus	53)	
Aggregation	on phase value	γ ₄ ¢Γ		0.00	
Retireme	nt phase value	X2 \$		0.00	
Outstanding lir borrowing arrang	mited recourse	Y \$		0.00	
bollowing allang	ornorit arribulli				

15	Section H: Assets and liab ASSETS	ilities				
	Australian managed investments	Listed trusts	A	\$	0-94	
		Unlisted trusts	В	\$[0-94	
		Insurance policy	C	\$[0 -⊗⊲	
	Other	managed investments	D	\$	0	
15b	Australian direct investments	Cash and term deposits	E	\$[530,661 - №	
	Limited recourse borrowing arrangements	Debt securities	F	\$[0	
	Australian residential real property 11 \$ 0->	Loans	G	\$[0-94	
	Australian non-residential real property	Listed shares	Н	\$[3,214,359	
	J2 \$ 0 · 0 · 0	Unlisted shares	ı	\$[0-90	
	J3 \$0->≪	Limited recourse orrowing arrangements	J	\$	0-5%	
	Australian shares J4 \$ 0-50	Non-residential	ĸ	\$	0-54	
	Overseas shares	real property Residential		Ψ[\$[0.80	
	J5 \$ 0 ·≫ (real property Collectables and	М	· L	0-94	
	J6 \$ 0 - ≫⊲	personal use assets				
	Property count J7 0	Other assets	U	Þ[27,170	
15c	Other investments	Crypto-Currency	N	\$[0 -⊗⊲	
15d	5d Overseas direct investments Overseas shares			\$	0-80	
	Overseas non-residential real property				0-94	
	Overseas residential real property				0-04	
	Overseas managed investments				0-94	
	Other overseas assets				0-04	
	TOTAL AUSTRALIAN AND OVERSEAS ASSETS (Sum of labels A to T)			\$[3,772,190	
15e	5e In-house assets Did the fund have a loan to, lease to or investment in, related parties A No X Yes Yes O-M					

Page 16 **OFFICIAL: Sensitive** (when completed)

(known as in-house assets) at the end of the income year?

15f	Limited recourse borrowing arrangements If the fund had an LRBA were the LRBA borrowings from a licensed financial institution? Did the members or related parties of the fund use personal guarantees or other security for the LRBA?	A No	Yes Yes]			
16	LIABILITIES	7					
	Borrowings for limited recourse borrowing arrangements						
	V1 \$ 0-90						
	Permissible temporary borrowings						
	V2 \$ 0 ·∞						
	Other borrowings				Φ.	0 00	
	V3 \$0	Во	orrowings	V	\$	0-94	
	Total member clos (total of all CLOSING ACCOUNT BALANCE s fr			W	\$	3,772,189	
		Reserve a	accounts	X	\$	0-000	
		Other	liabilities	Y	\$	1-00	
		TOTAL LI	IABILITIES	3 Z	\$	3,772,190 - №	
	ction I: Taxation of financia Taxation of financial arrangements (TOF		geme	nts	•		
••		Total TOFA	gains H	\$		0-90	
		Total TOFA	losses	\$		0-><	_
Se	ction J: Other information						
Fam	ily trust election status						
	If the trust or fund has made, or is making, a fan specified of the election (for ex					A	
	If revoking or varying a family trust and complete and attach the <i>l</i>					В	
Inte	rposed entity election status If the trust or fund has an existing election, or fund is making one or more elections specified and complete an Interposed e	ions this year	r, write the	earlie	est income year being	c	
					orint R , and complete or revocation 2021.	D 🗌	

OFFICIAL: Sensitive (when completed)

Section K: Declarations



Penalties may be imposed for false or misleading information in addition to penalties relating to any tax shortfalls.

Important

Before making this declaration check to ensure that all income has been disclosed and the annual return, all attached schedules and any additional documents are true and correct in every detail. If you leave labels blank, you will have specified a zero amount or the label was not applicable to you. If you are in doubt about any aspect of the annual return, place all the facts before the ATO.

The ATO is authorised by the Taxation Administration Act 1953 to request the provision of tax file numbers (TFNs). We will use the TFN to identify the entity in our records. It is not an offence not to provide the TFN. However if you do not provide the TFN, the processing of this

Taxation law authorises the ATO to collect information and disclose it to other government agencies. For information about your privacy go to ato.gov.au/privacy

TRUSTEE'S OR DIRECTOR'S DECLARATION:

I declare that, the current trustees and directors have authorised this annual return and it is documented as such in the SMSF's records. I have received a copy of the audit report and are aware of any matters raised therein. The information on this annual return, including any attached schedules and additional documentation is true and correct.

Authorised trustee's, director's or publ	ic officer's signature					
				Day	Month	Year
				Date		
Preferred trustee or director co	ntact details:					
Title: Mr X Mrs Miss Ms	Other]		
Family name				-		
Jennings						
First given name	Other gi	ven names				
Alan						
Phone number 0299871958 Email address						
Email address						
	1.1.\					
Non-individual trustee name (if applica	DIE)					
ABN of non-individual trustee]			
			, 			
Time tak	en to prepare and compl	ete this annual re	eturn	0 Hrs		
The Commissioner of Taxation, as provide on this annual return to ma						ails which you
TAX AGENT'S DECLARATION: I declare that the Self-managed supera provided by the trustees, that the trust correct, and that the trustees have aut Tax agent's signature	ees have given me a dec	laration stating that				
Tax agents signature						
				Date	Month /	Year
Tax agent's contact details	_			_		
Title: Mr Mrs X Miss Ms	Other					
Family name						
Gibbon						
First given name	Other gi	ven names				
Jennifer						
Tax agent's practice						
Jennifer Gibbon						
Tax agent's phone number	Reference	number		Tax a	igent number	<u> </u>
0299871958	JENN				30009	

OFFICIAL: Sensitive (when completed) Page 18

Declaration Instructions

Please read this page carefully before completing this declaration.

When should this declaration be completed?

Complete this declaration if you would like your tax agent to prepare and lodge your tax return and any applicable schedule or notification of a consolidated group via an approved ATO electronic lodgement channel.

About this declaration

The declaration is divided into four parts:

PART A (Compulsory) - Taxpayer's declaration relating to an approved ATO electronic lodgement channel component of lodgement of a tax return.

As your tax return or request for amendment is to be lodged via an approved ATO electronic lodgement channel, you are required to complete Part A of this declaration. This gives your tax agent the authority to lodge via an approved ATO electronic lodgement channel your tax return or request for amendment.

PART B (Optional) - Taxpayer's consent relating to the electronic funds transfer (EFT) of an anticipated income tax refund.

If you are expecting a tax refund, it is to be deposited by EFT to a bank account. You must provide the name of the account at Part B of this declaration (BSB and account number details are to be included on the tax return). If the account is your tax agent's account include the agent reference number at part B of this declaration.

Note: Care should be taken when completing EFT details, as the amount refundable will be paid into the account named on this declaration and transmitted via an approved ATO electronic lodgement channel.

PART C (Optional) - Taxpayers declaration relating to schedules that are also being transmitted with the return form.

If either an Interposed Entity Election/Revocation or Family Trust Election/Revocation schedules are being transmitted with a return form, the taxpayer must sign the declaration in relation to the schedule. Other schedules transmitted with a return do not require a declaration to be made.

PART D (Compulsory if a share facility user) - Tax agent's declaration relating to the taxpayer's authorisation.

If the taxpayer has authorised the lodgement of their tax return via an approved ATO electronic lodgement channel by completing Part A of this declaration, and you (the tax agent) are registered and lodging with an approved ATO electronic lodgement channel under the shared facility arrangements, you must complete Part D.

Legislation requires that the original declaration be maintained by the taxpayer for a period of five years, penalties may apply for failure to do so.

PART A

Electronic Lodgement declaration (Form F or SMSF)

This declaration is to be completed where the tax return is to be lodged via an approved ATO electronic lodgement channel. It is the reponsibility of the taxpayer to retain this declaration for a period of five years after the declaration is made, penalties may apply for failure to do so.

Privacy

The ATO is authorised by the Taxation Administration Act 1953 to request the provision of tax file numbers (TFNs). The ATO will use the TFNs to identify the entity in our records. It is not an offence not to provide the TFNs. However, lodgements cannot be accepted electronically if the TFN is not quoted.

Taxation law authorises the ATO to collect information and to disclose it to other government agencies. For information about your privacy go to ato.gov.au/privacy

The Australian Business Register

The Commissioner of Taxation, as Registrar of the Australian Business Register, may use the ABN and business details which you provide on this tax return to maintain the integrity of the register.

Please refer to the privacy statement on the Australian Business Register (ABR) website (www.abr.gov.au) for further information - it outlines our commitment to safeguarding your details.

Electronic funds transfer - direct debit

Where you have requested an EFT direct debit some of your details will be provided to your financial institution and the Tax Office's sponsor bank to facilitate the payment of your taxation liability from your nominated account.

Tax file number	Name of partnership, trust, fund or entity	Year
On File	THE JENNINGS SUPERANNUATION FUND	2021

I authorise my tax agent to electronically transmit this tax return via an approved ATO electronic lodgement channel.

Important

Before making this declaration please check to ensure that all income has been disclosed and the tax return is true and correct in every detail. If you are in doubt about any aspect of the tax return, place all the facts before the Tax Office. The tax law provides heavy penalties for false or misleading statements on tax returns.

Declaration: I declare that:

- All of the information I have provided to the agent for the preparation of this document, including any applicable schedules, is true and correct
- I authorise the agent to give this document, including any applicable schedules, to the Commissioner of Taxation.

Signature of partner, trustee or director	Date

PART B

ELECTRONIC FUNDS TRANSFER CONSENT

This declaration is to be completed when an electronic funds transfer (EFT) of a refund is requested and the tax return is being lodged through an approved ATO electronic lodgement channel.

This declaration must be signed by the partner, trustee, director or public officer prior to the EFT details being transmitted to the Tax Office. If you elect for an EFT, all details below must be completed.

Important: Care should be taken when completing EFT details as the payment of any refund will be made to the account specified.

account specified.				
Agent's reference number: 65330009				
Account name: JENNINGS SUPER FUND				
I authorise the refund to be deposited directly to the specified	account			
Signature	Date			
	1			

PART D

Tax agent's certificate (shared facilities only)

I declare that:

- I have prepared this tax return in accordance with the information supplied by the partner, trustee, director or public officer
- I have received a declaration made by the entity that the information provided to me for the preparation of this tax return is true and correct, and
- I am authorised by the partner, trustee, director or public officer to lodge this tax return, including any applicable schedules.

Agent's signature	Date	Client reference JENN
Contact Name Jennifer Gibbon		Agent's reference number 65330009
Agent's phone number 02 99871958		