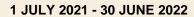
Financial Year Summary

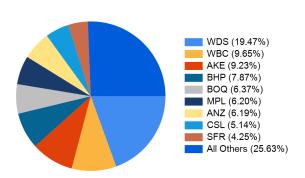




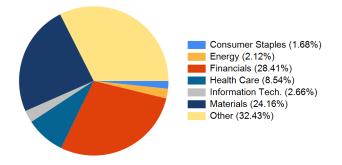
Portfolio Valuation	Account Number	Account Name	Value as at 30 June 2022
Shares	541185	MR MICHAEL ANTHONY CLARKE + MRS DEIRDRE MICHELE CLARKE <the a="" c="" clarke="" f="" family="" s=""></the>	\$1,047,673.17
CDIA	10450063	THE CLARKE FAMILY SUPER FUND	\$4,588.45
TOTAL PORTFOLIO VAL	UE		\$1,052,261.62

Allocation as at 30 June 2022

Shares in your portfolio



Sectors in your portfolio



Estimated Interest & Dividends	2021-2022 Financial Year
Est. Franked Dividends	\$40,935.38
Est. Unfranked Dividends	\$1,992.45
Est. Franking Credits	\$17,543.73
Est. Interest Received from Interest Rate Securities	\$0.00
TOTAL INCOME	\$42,927.83

Fees & Charges	2021-2022 Financial Year
Total Brokerage (inc. GST)	\$819.52
Total Subscriptions (inc. GST)	\$0.00
Other Fees (inc. GST)	\$0.00
TOTAL FEES & CHARGES	\$819.52

Financial Year Summary

1 JULY 2021 - 30 JUNE 2022



This statement only provides information for CDIA accounts that have been designated as the settlement account for your Commonwealth Securities Limited Share Trading account as at 30 June. Please refer to NetBank for interest income from all other CBA accounts.

The interest shown is net of any non-resident or TFN withholding tax (if applicable). Please refer to Netbank for bank fees paid on your designated CDIA settlement account in the financial year.

The total brokerage outlined does not include any rebates you may have received over the financial year. Refer to your transaction statement records for this information.

This report only includes an estimate of dividends paid for holdings held with Commonwealth Securities Limited as at the ex-dividend date. For instance, any dividends paid prior to holdings being transferred to Commonwealth Securities Limited are not included.

This statement is an estimated summary document only and it is not intended to replace any document which contains information that may be required for taxation purposes. You should therefore refer to your CHESS statements, dividend statements, confirmation contract notes and other investment or bank account statements for your records in this regard. This statement may not include information on accounts which have been closed, switched product type, transferred Holder Identification Number (HIN), or switched Participant Identification Number (PID) during the financial year.

This statement is issued by Commonwealth Securities Limited ABN 60 067 254 399 AFSL 238814, a market participant of ASX and Cboe Australia Pty Ltd (formerly Chi-X Australia Pty Limited), a clearing participant of ASX Clear Pty Limited and a settlement participant of ASX Settlement Pty Limited. Commonwealth Securities Limited is a wholly owned but non-guaranteed subsidiary of the Commonwealth Bank of Australia ABN 48 123 123 124 AFSL 234945 ("CBA"). Information contained in this statement is believed to be accurate at the time the statement is generated. CBA and its subsidiaries do not accept any liability for any errors or omissions contained in this statement, or any responsibility for any action taken in reliance on this statement. This document contains general information only and does not take into account your individual objectives, financial and taxation situations or needs. Before acting on the information, consider the appropriateness of your own objectives, needs, financial and taxation situations and, if necessary, seek appropriate independent financial and taxation advice. CBA is not a registered tax (financial) adviser under the Tax Agent Services Act 2009. If there are any errors in this statement, please contact us.

Address: Commonwealth Securities Limited, Locked Bag 22, Australia Square NSW 1215 | Phone: 13 15 19 | Website: www.commsec.com.au

If you are not satisfied with the service or advice you receive from us, you are entitled to complain. We have established procedures to ensure that all enquiries and complaints are properly dealt with. Please refer to our Financial Services Guide for more information. If an issue has not been resolved to your satisfaction, you can lodge a complaint with the Australian Financial Complaints Authority. AFCA provides fair and independent financial services complaint resolution that is free to consumers. Website: www.afca.org.au, Telephone: 1800 931 678 (free call), Email: info@afca.org.au, In writing to: Australian Financial Complaints Authority, GPO Box 3, Melbourne VIC 3001.

Portfolio Valuation

30 JUNE 2022



SHARES - 541185 - HIN 25772211

MR MICHAEL ANTHONY CLARKE + MRS DEIRDRE MICHELE CLARKE <THE CLARKE FAMILY S/F A/C>

Portfolio	Units	Unit Price	Portfolio Value	% of Portfolio
A2M - THE A2 MILK COMPANY FPO NZ (ORDINARY FULLY PAID)	4,000	\$4.3900	\$17,560.00	1.67%
ACP - AUDALIA RES LTD FPO (ORDINARY FULLY PAID)	226,116	\$0.0120	\$2,713.39	0.26%
AIS - AERIS RESOURCES LTD FPO (ORDINARY FULLY PAID)	100,000	\$0.0670	\$6,700.00	0.64%
AKE - ALLKEM LIMITED FPO (ORDINARY FULLY PAID)	9,380	\$10.3100	\$96,707.80	9.19%
ANZ - ANZ BANKING GRP LTD FPO (ORDINARY FULLY PAID)	2,942	\$22.0300	\$64,812.26	6.16%
BHP - BHP GROUP LIMITED FPO (ORDINARY FULLY PAID)	2,000	\$41.2500	\$82,500.00	7.84%
BOQ - BANK OF QUEENSLAND. FPO (ORDINARY FULLY PAID)	10,000	\$6.6700	\$66,700.00	6.34%
CDA - CODAN LIMITED FPO (ORDINARY FULLY PAID)	4,000	\$6.9600	\$27,840.00	2.65%
COL - COLES GROUP FPO (ORDINARY FULLY PAID)	1,000	\$17.8100	\$17,810.00	1.69%
CSL - CSL LIMITED FPO (ORDINARY FULLY PAID)	200	\$269.0600	\$53,812.00	5.11%
CXO - CORE LITHIUM FPO (ORDINARY FULLY PAID)	30,000	\$0.9550	\$28,650.00	2.72%
EVR - EV RESOURCES LTD FPO (ORDINARY FULLY PAID)	500,000	\$0.0240	\$12,000.00	1.14%
FPH - FISHER & PAYKEL H. FPO NZX (ORDINARY FULLY PAID FOREIGN EXEMPT NZX)	2,000	\$17.8400	\$35,680.00	3.39%
MGU - MAGNUM MINING & EXP FPO (ORDINARY FULLY PAID)	500,000	\$0.0360	\$18,000.00	1.71%
MPL - MEDIBANK PRIVATE LTD FPO (ORDINARY FULLY PAID)	20,000	\$3.2500	\$65,000.00	6.18%
NCM - NEWCREST MINING FPO (ORDINARY FULLY PAID)	1,000	\$20.8900	\$20,890.00	1.99%
NST - NORTHERN STAR FPO (ORDINARY FULLY PAID)	2,000	\$6.8400	\$13,680.00	1.30%
POS - POSEIDON NICK LTD FPO (ORDINARY FULLY PAID)	100,000	\$0.0470	\$4,700.00	0.45%
RRL - REGIS RESOURCES FPO (ORDINARY FULLY PAID)	15,000	\$1.3000	\$19,500.00	1.85%
SBM - ST BARBARA LIMITED FPO (ORDINARY FULLY PAID)	15,000	\$0.7500	\$11,250.00	1.07%
SFR - SANDFIRE RESOURCES FPO (ORDINARY FULLY PAID)	10,000	\$4.4500	\$44,500.00	4.23%
SLB - STELARMETALSLIMITED FPO (ORDINARY FULLY PAID)	50,000	\$0.1850	\$9,250.00	0.88%
STO - SANTOS LTD FPO (ORDINARY FULLY PAID)	3,000	\$7.4200	\$22,260.00	2.12%
WBC - WESTPAC BANKING CORP FPO (ORDINARY FULLY PAID)	5,186	\$19.5000	\$101,127.00	9.61%
WDS - WOODSIDE ENERGY FPO (ORDINARY FULLY PAID)	6,408	\$31.8400	\$204,030.72	19.39%
		Sub Total	\$1,047,673.17	99.56%
Cash Accounts			Portfolio Value	% of Portfolio
CDIA - 06600010450063			\$4,588.45	0.44%
		TOTAL	\$1,052,261.62	100.00%

Portfolio Valuation

30 JUNE 2022



This statement only provides information for CDIA accounts that have been designated as the settlement account for your Commonwealth Securities Limited Share Trading account as at 30 June. Please refer to NetBank for interest income from all other CBA accounts.

The interest shown is net of any non-resident or TFN withholding tax (if applicable). Please refer to Netbank for bank fees paid on your designated CDIA settlement account in the financial year.

The total brokerage outlined does not include any rebates you may have received over the financial year. Refer to your transaction statement records for this information.

This report only includes an estimate of dividends paid for holdings held with Commonwealth Securities Limited as at the ex-dividend date. For instance, any dividends paid prior to holdings being transferred to Commonwealth Securities Limited are not included.

This statement is an estimated summary document only and it is not intended to replace any document which contains information that may be required for taxation purposes. You should therefore refer to your CHESS statements, dividend statements, confirmation contract notes and other investment or bank account statements for your records in this regard. This statement may not include information on accounts which have been closed, switched product type, transferred Holder Identification Number (HIN), or switched Participant Identification Number (PID) during the financial year.

This statement is issued by Commonwealth Securities Limited ABN 60 067 254 399 AFSL 238814, a market participant of ASX and Cboe Australia Pty Ltd (formerly Chi-X Australia Pty Limited), a clearing participant of ASX Clear Pty Limited and a settlement participant of ASX Settlement Pty Limited. Commonwealth Securities Limited is a wholly owned but non-guaranteed subsidiary of the Commonwealth Bank of Australia ABN 48 123 123 124 AFSL 234945 ("CBA"). Information contained in this statement is believed to be accurate at the time the statement is generated. CBA and its subsidiaries do not accept any liability for any errors or omissions contained in this statement, or any responsibility for any action taken in reliance on this statement. This document contains general information only and does not take into account your individual objectives, financial and taxation situations or needs. Before acting on the information, consider the appropriateness of your own objectives, needs, financial and taxation situation and, if necessary, seek appropriate independent financial and taxation advice. CBA is not a registered tax (financial) adviser under the Tax Agent Services Act 2009. If there are any errors in this statement, please contact us.

Address: Commonwealth Securities Limited, Locked Bag 22, Australia Square NSW 1215 | Phone: 13 15 19 | Website: www.commsec.com.au

If you are not satisfied with the service or advice you receive from us, you are entitled to complain. We have established procedures to ensure that all enquiries and complaints are properly dealt with. Please refer to our Financial Services Guide for more information. If an issue has not been resolved to your satisfaction, you can lodge a complaint with the Australian Financial Complaints Authority. AFCA provides fair and independent financial services complaint resolution that is free to consumers. Website: www.afca.org.au, Telephone: 1800 931 678 (free call), Email: info@afca.org.au, In writing to: Australian Financial Complaints

1 JULY 2021 - 30 JUNE 2022



MR MICHAEL ANTHONY CLARKE + MRS DEIRDRE MICHELE CLARKE < THE CLARKE FAMILY S/F A/C>

Total Buys and Sells2021 - 2022 Financial YearTotal Buys (inc. Brokerage + GST)\$258,534.52Total Sells (inc. Brokerage + GST)\$161,829.14

SHARES - 541185 - HIN 25772211

ACP - AUD	ACP - AUDALIA RES LTD FPO (ORDINARY FULLY PAID)											
Date	Туре	Quantity	Unit Price	Trade Value	Brokerage+GST	GST	CNote	Total Value				
18-Mar-202	22 Buy	52,000	\$.0100	\$520.00	\$11.95	\$1.09	131241047	\$531.95				
14-Mar-202	22 Buy	174,116	\$.0100	\$1,741.16	\$21.90	\$1.99	131045503	\$1,763.06				
				Sub Total	\$33.85	\$3.08		\$2,295.01				

AIS - AERIS	AIS - AERIS RESOURCES LTD FPO (ORDINARY FULLY PAID)									
Date	Туре	Quantity	Unit Price	Trade Value	Brokerage+GST	GST	CNote	Total Value		
23-Jun-2022	Buy	60,000	\$.0650	\$3,900.00	\$21.90	\$1.99	134670038	\$3,921.90		
04-Feb-2022	Buy	40,000	\$.1300	\$5,200.00	\$21.90	\$1.99	129582715	\$5,221.90		
				Sub Total	\$43.80	\$3.98		\$9,143.80		

AKE - ALLKEM LIMITED FPO (ORDINARY FULLY PAID)								
Date	Туре	Quantity	Unit Price	Trade Value	Brokerage+GST	GST	CNote	Total Value
28-Jan-2022	Sell	-2,000	\$9.0400	-\$18,080.00	\$31.90	\$2.90	129312416	-\$18,048.10
				Sub Total	\$31.90	\$2.90		-\$18,048.10

BOQ - BANK OF QUEENSLAND. FPO (ORDINARY FULLY PAID)								
Date	Type	Quantity	Unit Price	Trade Value	Brokerage+GST	GST	CNote	Total Value
15-Jun-202	22 Buy	5,000	\$6.5000	\$32,500.00	\$40.95	\$3.73	134375582	\$32,540.95
06-May-20	22 Buy	2,000	\$7.7000	\$15,400.00	\$31.90	\$2.90	132999167	\$15,431.90
05-May-20	22 Buy	3,000	\$7.8300	\$23,490.00	\$31.90	\$2.90	132930869	\$23,521.90
				Sub Total	\$104.75	\$9.53		\$71,494.75

CDA - CODAN LIMITED FPO (ORDINARY FULLY PAID)										
Date	Туре	Quantity	Unit Price	Trade Value	Brokerage+GST	GST	CNote	Total Value		
24-Jan-2022	Buy	2,000	\$8.2384	\$16,476.72	\$31.90	\$2.90	128994309	\$16,508.62		
01-Dec-2021	Buy	2,000	\$9.5741	\$19,148.28	\$31.90	\$2.90	127125340	\$19,180.18		
				Sub Total	\$63.80	\$5.80		\$35,688.80		

cos - coso	COS - COSOL LIMITED FPO (ORDINARY FULLY PAID)									
Date	Туре	Quantity	Unit Price	Trade Value	Brokerage+GST	GST	CNote	Total Value		
12-Aug-2021	Sell	-45,352	\$.6500	-\$29,478.80	\$37.33	\$3.40	121821433	-\$29,441.47		



				Sub Total	\$37.33	\$3.40		-\$29,441.47
CXO - CORE	LITHIUM	FPO (ORDINAR		ID)				
Date	Туре	Quantity	Unit Price	Trade Value	Brokerage+GST	GST	CNote	Total Value
12-Aug-2021	Buy	30,000	\$.3800	\$11,400.00	\$31.90	\$2.90	121838921	\$11,431.90
				Sub Total	\$31.90	\$2.90		\$11,431.90
EVR - EV RE	SOURCE	S LTD FPO (ORE	DINARY FULI	_Y PAID)				
Date	Туре	Quantity	Unit Price	Trade Value	Brokerage+GST	GST	CNote	Total Value
10-Jun-2022		200,000	\$.0290	\$5,800.00	\$21.90	\$1.99	134179583	\$5,821.90
21-Jan-2022	•	-200,000	\$.0900	-\$18,000.00	\$31.90		128923662	-\$17,968.10
			ψ.σσσσ	Sub Total	\$53.80	\$4.89	.2002002	-\$12,146.20
				oub rotar	ψ00.00	ψ-1.00		ψ12,140.20
FPH - FISHE	R & PAY	KEL H. FPO NZX	(ORDINARY	FULLY PAID FO	REIGN EXEMPT	NZX)		
Date	Туре	Quantity	Unit Price	Trade Value	Brokerage+GST	GST	CNote	Total Value
03-May-2022	2 Buy	1,000	\$19.5000	\$19,500.00	\$31.90	\$2.90	132852278	\$19,531.90
				Sub Total	\$31.90	\$2.90		\$19,531.90
		PO (ORDINARY			Drokerene CCT		CNote	Total Value
Date	Туре	Quantity		Trade Value	Brokerage+GST	GST	CNote	Total Value
29-Jul-2021	Sell	-40,000	\$.1700	-\$6,800.00	\$21.90		121184241	-\$6,778.10
				Sub Total	\$21.90	\$1.99		-\$6,778.10
IRE - IRESS	LIMITED	FPO (ORDINARY	FULLY PAIL	0)				
Date	Туре	Quantity	Unit Price	Trade Value	Brokerage+GST	GST	CNote	Total Value
10-Nov-2021	Sell	-2,000	\$12.2091	-\$24,418.21	\$31.90	\$2.90	126171770	-\$24,386.31
				Sub Total	\$31.90	\$2.90		-\$24,386.31
MGX - MOU	NT GIBSO	N IRON FPO (OF	RDINARY FUI	LLY PAID)				
Date	Туре	Quantity	Unit Price	Trade Value	Brokerage+GST	GST	CNote	Total Value
14-Apr-2022	Sell	-40,000	\$.6600	-\$26,400.00	\$33.63	\$3.06	132260549	-\$26,366.37
06-Sep-2021	Buy	20,000	\$.5500	\$11,000.00	\$31.90	\$2.90	122989329	\$11,031.90
17-Aug-2021	Buy	20,000	\$.7500	\$15,000.00	\$31.90	\$2.90	122020148	\$15,031.90
				Sub Total	\$97.43	\$8.86		-\$302.57
DOS DOSE	IDON NIC	K LTD FPO (ORI		I V DAID)				
Date	Type	•	Unit Price	•	Brokerage+GST	GST	CNote	Total Value
10-Jun-2022		50,000	\$.0590	\$2,950.00	\$21.90		134186353	\$2,971.90
10-Jan-2022		50,000	\$.1000	\$5,000.00	\$21.90		128343320	\$5,021.90
10 0011 2022	<i>D</i> uy	30,000	ψ.1000	Sub Total	\$43.80	\$3.98	7200+0020	\$7,993.80
					/ 10100	70.00		
Generated 09	May 2023			Transaction S	Summary			Page 2 of 4



KFF - KUK	AL FUNDS	GROUP STAPLE	D (FULLI F	AID UNITS STAF	PLED SECURITIES	')		
Date	Туре	Quantity	Unit Price	Trade Value	Brokerage+GST	GST	CNote	Total Value
24-Mar-202	2 Sell	-10,000	\$2.9550	-\$29,550.00	\$37.41	\$3.40	131427035	-\$29,512.59
				Sub Total	\$37.41	\$3.40		-\$29,512.59
SLB - STE	LARMETAL	SLIMITED FPO (ORDINARY F	FULLY PAID)				
Date	Туре	,	Unit Price	Trade Value	Brokerage+GST	GST	CNote	Total Value
27-Apr-202	2 Buy	30,000	\$.2200	\$6,600.00	\$21.90	\$1.99	132655572	\$6,621.90
29-Mar-202	2 Buy	20,000	\$.2500	\$5,000.00	\$21.90	\$1.99	131590197	\$5,021.90
				Sub Total	\$43.80	\$3.98		\$11,643.80
CTO CAN	TOC L TD F	DO (ODDINADY						
		PO (ORDINARY	<u> </u>				211	
Date	Туре	Quantity	Unit Price	Trade Value	Brokerage+GST	GST	CNote	Total Value
17-Feb-202	2 Buy	3,000	\$7.0550	\$21,165.00	\$31.90	\$2.90	130053156	\$21,196.90
				Sub Total	\$31.90	\$2.90		\$21,196.90
WBC - WE	STPAC BAN	NKING CORP FP	O (ORDINAR	Y FULLY PAID)				
Date	Туре	Quantity	Unit Price	Trade Value	Brokerage+GST	GST	CNote	Total Value
09-Nov-202	21 Buy	1,200	\$22.6431	\$27,171.71	\$34.55	\$3.14	126092785	\$27,206.26
				Sub Total	\$34.55	\$3.14		\$27,206.26
WCY WE	STOOLD DE	ESOURCES ERO	A (ODDINAD)	/ ELIL L V BAID)				
		ESOURCES. FPC	•	•			0 11 1	
Date	Туре		Unit Price	Trade Value	Brokerage+GST	GST	CNote	Total Value
13-Apr-202		-5,000	\$1.8700	-\$9,350.00	\$21.90	\$1.99	132224304	-\$9,328.10
03-Feb-202	2 Buy	5,000	\$1.8000	\$9,000.00	\$21.90	\$1.99	129498395	\$9,021.90
				Sub Total	\$43.80	\$3.98		-\$306.20

1 JULY 2021 - 30 JUNE 2022



The transaction summary is only able to display information available to Commonwealth Securities Limited. Certain transactions may not be displayed, including but not limited to transactions made off market such as Initial Public Offerings (IPOs) and Delivery vs Payment Settlements (DvP). Transactions regarding corporate actions or stock transfers are not included and can be found on your statements as issued by the company or the share registry. Transactions for Issuer Sponsored holdings placed outside of this account are not included in this summary. Links to some of the key share registries can be found below:

Computershare (http://www.computershare.com/au/Pages/default.aspx) Link Market Services (https://investorcentre.linkmarketservices.com.au/Login.aspx/Login) Boardroom Limited (https://boardroomlimited.com.au) Security Transfer Registrars (https://www.securitytransfer.com.au) Advanced Share Registry Services (http://www.advancedshare.com.au/Home.aspx)

The total brokerage outlined does not include any rebates you may have received over the financial year. Refer to your transaction statement records for this information.

This report only includes an estimate of dividends paid for holdings held with Commonwealth Securities Limited as at the ex-dividend date. For instance, any dividends paid prior to holdings being transferred to Commonwealth Securities Limited are not included.

This statement is an estimated summary document only and it is not intended to replace any document which contains information that may be required for taxation purposes. You should therefore refer to your CHESS statements, dividend statements, confirmation contract notes and other investment or bank account statements for your records in this regard. This statement may not include information on accounts which have been closed, switched product type, transferred Holder Identification Number (HIN), or switched Participant Identification Number (PID) during the financial year.

This statement is issued by Commonwealth Securities Limited ABN 60 067 254 399 AFSL 238814, a market participant of ASX and Close Australia Ptv Ltd (formerly Chi-X Australia Ptv Limited), a clearing participant of ASX Clear Pty Limited and a settlement participant of ASX Settlement Pty Limited. Commonwealth Securities Limited is a wholly owned but non-guaranteed subsidiary of the Commonwealth Bank of Australia ABN 48 123 123 124 AFSL 234945 ("CBA"). Information contained in this statement is believed to be accurate at the time the statement is generated. CBA and its subsidiaries do not accept any liability for any errors or omissions contained in this statement, or any responsibility for any action taken in reliance on this statement. This document contains general information only and does not take into account your individual objectives, financial and taxation situations or needs. Before acting on the information, consider the appropriateness of your own objectives, needs, financial and taxation situation and, if necessary, seek appropriate independent financial and taxation advice. CBA is not a registered tax (financial) adviser under the Tax Agent Services Act 2009. If there are any errors in this statement, please contact us.

Address: Commonwealth Securities Limited, Locked Bag 22, Australia Square NSW 1215 | Phone: 13 15 19 | Website: www.commsec.com.au

If you are not satisfied with the service or advice you receive from us, you are entitled to complain. We have established procedures to ensure that all enquiries and complaints are properly dealt with. Please refer to our Financial Services Guide for more information. If an issue has not been resolved to your satisfaction, you can lodge a complaint with the Australian Financial Complaints Authority. AFCA provides fair and independent financial services complaint resolution that is free to consumers. Website: www.afca.org.au, Telephone: 1800 931 678 (free call), Email: info@afca.org.au, In writing to: Australian Financial Complaints Authority, GPO Box 3, Melbourne VIC 3001.



1 JULY 2021 - 30 JUNE 2022

SHARES - 541185 - HIN 25772211

ESTIMATE	D DIVIDEND	SUMM	ARY					
	NKING GRP L			ILLY PAID)				
Ex-div date	Payment Date	Туре	Dividend per share	Units	Est. Unfranked Amount	Est. Franked Amount	Est. Total Dividend	Est. Frankin
08-Nov-2021	16-Dec-2021	Final	\$0.7200	2,868	\$0.00	\$2,064.96	\$2,064.96	\$884.9
10-May-2021	01-Jul-2021	Interim	\$0.7000	2,798	\$0.00	\$1,958.60	\$1,958.60	\$839.4
				Sub Total	\$0.00	\$4,023.56	\$4,023.56	\$1,724.3
BHP - BHP GI	ROUP LIMITED	FPO (ORI	DINARY FULL	Y PAID)				
Ex-div date	Payment Date	Туре	Dividend per share	Units	Est. Unfranked Amount	Est. Franked Amount	Est. Total Dividend	Est. Frankin Credi
24-Feb-2022	28-Mar-2022	Interim	\$2.0806	2,000	\$0.00	\$4,161.12	\$4,161.12	\$1,783.3
02-Sep-2021	21-Sep-2021	Final	\$2.7153	2,000	\$0.00	\$5,430.54	\$5,430.54	\$2,327.3
				Sub Total	\$0.00	\$9,591.66	\$9,591.66	\$4,110.7°
CDA - CODAN	I LIMITED FPO	(ORDINA	RY FULLY PA	ID)				
Ex-div date	Payment Date	Туре	Dividend per share	Units	Est. Unfranked Amount	Est. Franked Amount	Est. Total Dividend	Est. Franking Credi
23-Feb-2022	10-Mar-2022	Interim	\$0.1300	4,000	\$0.00	\$520.00	\$520.00	\$222.80
				Sub Total	\$0.00	\$520.00	\$520.00	\$222.86
COL - COLES	GROUP FPO (ORDINAR	Y FULLY PAII	D)				
Ex-div date	Payment Date	Туре	Dividend per share	Units	Est. Unfranked Amount	Est. Franked Amount	Est. Total Dividend	Est. Franking Credi
03-Mar-2022	31-Mar-2022	Interim	\$0.3300	1,000	\$0.00	\$330.00	\$330.00	\$141.4
26-Aug-2021	28-Sep-2021	Final	\$0.2800	1,000	\$0.00	\$280.00	\$280.00	\$120.00
				Sub Total	\$0.00	\$610.00	\$610.00	\$261.43
CSL - CSL LIN	MITED FPO (OF	RDINARY I	FULLY PAID)					
Ex-div date	Payment Date	Туре	Dividend per share	Units	Est. Unfranked Amount	Est. Franked Amount	Est. Total Dividend	Est. Franking Credi
07-Mar-2022	06-Apr-2022	Interim	\$1.4229	200	\$284.58	\$0.00	\$284.58	\$0.00
02-Sep-2021	30-Sep-2021	Final	\$1.5897	200	\$286.13	\$31.80	\$317.93	\$13.60
				Sub Total	\$570.71	\$31.80	\$602.51	\$13.63
FPH - FISHER	& PAYKEL H.	FPO NZX	(ORDINARY F	ULLY PAID I	FOREIGN EXEMPT	NZX)		
Ex-div date	Payment Date	Туре	Dividend per share	Units	Est. Unfranked Amount	Est. Franked Amount	Est. Total Dividend	Est. Franking Credi
02-Dec-2021	15-Dec-2021	Interim	\$0.1784	1,000	\$178.37	\$0.00	\$178.37	\$0.00
		F: 1	Φ0 00 10	1 000	Φ004 F0	Φ0.00	Φ004 F6	ФО О
24-Jun-2021	07-Jul-2021	Final	\$0.2046	1,000	\$204.56	\$0.00	\$204.56	\$0.00



1 JULY 20	021 - 30 JUNE	2022						
IRE - IRESS L	IMITED FPO (C	ORDINARY	FULLY PAID)				
Ex-div date	Payment Date	Туре	Dividend per share	Units	Est. Unfranked Amount	Est. Franked Amount	Est. Total Dividend	Est. Franking Credit
01-Sep-2021	24-Sep-2021	Interim	\$0.1600	2,000	\$64.00	\$256.00	\$320.00	\$109.71
				Sub Total	\$64.00	\$256.00	\$320.00	\$109.71
	T GIBSON IRO	N FPO (OF	RDINARY FUL	LY PAID)				
Ex-div date	Payment Date	Туре	Dividend per share	Units	Est. Unfranked Amount	Est. Franked Amount	Est. Total Dividend	Est. Franking Credit
01-Sep-2021	06-Oct-2021	Final	\$0.0200	20,000	\$0.00	\$400.00	\$400.00	\$171.43
				Sub Total	\$0.00	\$400.00	\$400.00	\$171.43
	ANK PRIVATE		•					
Ex-div date	Payment Date	Туре	Dividend per share	Units	Est. Unfranked Amount	Est. Franked Amount	Est. Total Dividend	Est. Franking Credit
04-Mar-2022	24-Mar-2022	Interim	\$0.0610	20,000	\$0.00	\$1,220.00	\$1,220.00	\$522.86
08-Sep-2021	30-Sep-2021	Final	\$0.0690	20,000	\$0.00	\$1,380.00	\$1,380.00	\$591.43
				Sub Total	\$0.00	\$2,600.00	\$2,600.00	\$1,114.29
NOM NEWO	DECT MINING	EDO (ODD	INIADV EULI V	(DAID)				
Ex-div date	REST MINING I Payment	Type	Dividend	Units	Est. Unfranked	Est. Franked	Est. Total	Est. Franking
05 F-I- 0000	Date	lata da	per share	1 000	Amount	Amount	Dividend	Credit
25-Feb-2022 26-Aug-2021	31-Mar-2022 30-Sep-2021	Interim Final	\$0.1044 \$0.5520	1,000	\$0.00 \$0.00	\$104.43 \$551.95	\$104.43 \$551.95	\$44.75 \$236.55
20-Aug-2021	30-3 e p-2021	i iriai	φ0.3320	Sub Total	\$0.00	\$656.38	\$656.38	\$281.30
				oub rotar	ψ0.00	ψοσοίσο	Ψ000.00	\$201.00
NST - NORTH	ERN STAR FP	O (ORDIN	ARY FULLY P	AID)				
Ex-div date	Payment Date	Туре	Dividend per share	Units	Est. Unfranked Amount	Est. Franked Amount	Est. Total Dividend	Est. Franking Credit
07-Mar-2022	29-Mar-2022	Interim	\$0.1000	2,000	\$0.00	\$200.00	\$200.00	\$85.71
06-Sep-2021	29-Sep-2021	Final	\$0.0950	2,000	\$0.00	\$190.00	\$190.00	\$81.43
				Sub Total	\$0.00	\$390.00	\$390.00	\$167.14
					APLED SECURITIE	S)		
Ex-div date	Payment Date	Туре	Dividend per share	Units	Est. Unfranked Amount	Est. Franked Amount	Est. Total Dividend	Est. Franking Credit
30-Dec-2021	31-Jan-2022	Interim	\$0.0293	10,000	\$293.31	\$0.00	\$293.31	\$0.00
29-Sep-2021	29-Oct-2021	Interim	\$0.0293	10,000	\$293.31	\$0.00	\$293.31	\$0.00
29-Jun-2021	30-Jul-2021	Final	\$0.0282	10,000	\$282.03	\$0.00	\$282.03	\$0.00
				Sub Total	\$868.65	\$0.00	\$868.65	\$0.00
RHP - RHIPE	LTD FPO [RHP	ין						
Ex-div date	Payment Date	Туре	Dividend per share	Units	Est. Unfranked Amount	Est. Franked Amount	Est. Total Dividend	Est. Franking Credit
15-Oct-2021	25-Oct-2021	Interim	\$0.1300	10,000	\$0.00	\$1,300.00	\$1,300.00	\$557.14
				Sub Total	\$0.00	\$1,300.00	\$1,300.00	\$557.14



1 JULY 2021 - 30 JUNE 2022

Ex-div date	Payment Date	Туре	Dividend per share	Units	Est. Unfranked Amount	Est. Franked Amount	Est. Total Dividend	Est. Franking Credi
13-Sep-2021	28-Sep-2021	Final	\$0.0300	15,000	\$0.00	\$450.00	\$450.00	\$192.86
				Sub Total	\$0.00	\$450.00	\$450.00	\$192.8
SBM - ST BAF	RBARA LIMITE	D FPO (OF	RDINARY FUL	LY PAID)				
Ex-div date	Payment Date	Туре	Dividend per share	Units	Est. Unfranked Amount	Est. Franked Amount	Est. Total Dividend	Est. Franking Credi
08-Sep-2021	30-Sep-2021	Final	\$0.0200	15,000	\$0.00	\$300.00	\$300.00	\$128.5
				Sub Total	\$0.00	\$300.00	\$300.00	\$128.5
SFR - SANDF	IRE RESOURC	ES FPO (C	RDINARY FU	LLY PAID)				
Ex-div date	Payment Date	Туре	Dividend per share	Units	Est. Unfranked Amount	Est. Franked Amount	Est. Total Dividend	Est. Franking Credi
15-Mar-2022	30-Mar-2022	Interim	\$0.0300	10,000	\$0.00	\$300.00	\$300.00	\$128.5
06-Sep-2021	22-Sep-2021	Final	\$0.2600	10,000	\$0.00	\$2,600.00	\$2,600.00	\$1,114.29
				Sub Total	\$0.00	\$2,900.00	\$2,900.00	\$1,242.8
STO - SANTO	S LTD FPO (OF	RDINARY	FULLY PAID)					
Ex-div date	Payment Date	Type	Dividend per share	Units	Est. Unfranked Amount	Est. Franked Amount	Est. Total Dividend	Est. Franking Credi
21-Feb-2022	24-Mar-2022	Final	\$0.1181	3,000	\$106.16	\$248.10	\$354.26	\$106.33
				Sub Total	\$106.16	\$248.10	\$354.26	\$106.33
NDO WEST	DAO DANIKINO		O (ODDINAD)	/ ELLL L V DAIR	- ·			
	PAC BANKING		•		•	Est Establish	Est Estat	F.4 F
Ex-div date	Payment Date	Туре	Dividend per share	Units	Est. Unfranked Amount	Est. Franked Amount	Est. Total Dividend	Est. Franking Credi
19-May-2022	24-Jun-2022	Interim	\$0.6100	5,057	\$0.00	\$3,084.77	\$3,084.77	\$1,322.0
05-Nov-2021	21-Dec-2021	Final	\$0.6000	3,756	\$0.00	\$2,253.60	\$2,253.60	\$965.83
				Sub Total	\$0.00	\$5,338.37	\$5,338.37	\$2,287.8
NPL - WOOD	SIDE FPO [WP	L1						
Ex-div date	Payment	Туре	Dividend	Units	Est. Unfranked	Est. Franked	Est. Total	Est. Franking
0451.000	Date	F	per share	00:=	Amount	Amount	Dividend	Credi
24-Feb-2022	23-Mar-2022	Final	\$1.4616	6,047	\$0.00	\$8,838.18	\$8,838.18	\$3,787.79
30-Aug-2021	24-Sep-2021	Interim	\$0.4103	6,047 Sub Total	\$0.00 \$0.00	\$2,481.33 \$11,319.51	\$2,481.33 \$11,319.51	\$1,063.43 \$4,851.2 3
				TOTAL	\$1,992.45	\$40,935.38	\$42,927.83	\$17,543.73
				— TOTAL		740,9 33.36	742,921. 03	- \$17,343.73

There are no transactions on this account.

TOTAL

\$0.00



INTEREST INCOME SUMMARY		
Account		Interest
CDIA - 10450063		\$0.00
	TOTAL	\$0.00



1 JULY 2021 - 30 JUNE 2022

This statement only provides information for CDIA accounts that have been designated as the settlement account for your Commonwealth Securities Limited Share Trading account as at 30 June. Please refer to NetBank for interest income from all other CBA accounts.

The interest shown is net of any non-resident or TFN withholding tax (if applicable). Please refer to Netbank for bank fees paid on your designated CDIA settlement account in the financial year.

(1) This is an estimate prepared by Commonwealth Securities Limited based upon units that you hold in accordance with our records and may not distinguish between cash dividends or dividends reinvested through any particular company's dividend reinvestment plan. Your actual entitlement will be determined by information recorded in the company's share registry at the relevant record dates. Amounts that may have been withheld for failing to provide your tax file number to your share registries are not disclosed on this report.

Dividends are estimated by CommSec based on the total registered Units held on the Record Date of the dividend. The following fields are estimated in accordance with the calculations outlined below: (a) Units = Total registered units of security held on the Record Date of the dividend

- (b) Est. Unfranked Amount = Units X Dividend per security X Unfranked %
- (c) Est. Franked Amount = Units X Dividend per security X Franked %
 (d) Est. Franking Credit = (Est. Franked Amount X company tax rate)/(100 company tax rate)
- (e) Est. Total Dividend = Units x Dividend per security

(2) In order to be eligible to claim the benefit of a franking credit, you must be a 'qualified person'. You will be a qualified person if you satisfy:

One of the specific concessions in the legislation (for example, you are an individual whose total franking credit entitlement for the income year does not exceed \$5,000); and/or The 45-day rule

The 45-day rule requires that if you are an Australian tax resident shareholder, you must have held the security 'at risk' for at least 45 consecutive days, not including date of purchase and date of sale. Where the 45 day holding requirement has not been satisfied, the 45-day rule may apply to deny the franking credits attached to the dividend received in respect of the particular security. The 45-day rule is complex. You should obtain your own taxation advice to understand how these provisions apply to you.

Please refer to the statements provided by the Share Registry for tax return purposes. These may include details of any foreign tax credits you may be entitled to and breakdown of any trust distribution you may

For details of the components of your ASX listed trust distributions you will need to refer to the Annual Tax Statement issued by the trust manager.

The total brokerage outlined does not include any rebates you may have received over the financial year. Refer to your transaction statement records for this information

This report only includes an estimate of dividends paid for holdings held with Commonwealth Securities Limited as at the ex-dividend date. For instance, any dividends paid prior to holdings being transferred to Commonwealth Securities Limited are not included.

This statement is an estimated summary document only and it is not intended to replace any document which contains information that may be required for taxation purposes. You should therefore refer to your CHESS statements, dividend statements, confirmation contract notes and other investment or bank account statements for your records in this regard. This statement may not include information on accounts which have been closed, switched product type, transferred Holder Identification Number (HIN), or switched Participant Identification Number (PID) during the financial year

This statement is issued by Commonwealth Securities Limited ABN 60 067 254 399 AFSL 238814, a market participant of ASX and Cloe Australia Pty Ltd (formerly Chi-X Australia Pty Limited), a clearing participant of ASX Clear Pty Limited and a settlement participant of ASX Settlement Pty Limited. Commonwealth Securities Limited is a wholly owned but non-guaranteed subsidiary of the Commonwealth Bank of Australia ABN 48 123 124 AFSL 234945 ("CBA"). Information contained in this statement is believed to be accurate at the time the statement is generated. CBA and its subsidiaries do not accept any liability for any errors or omissions contained in this statement, or any responsibility for any action taken in reliance on this statement. This document contains general information only and does not take into account your individual objectives, financial and taxation situations or needs. Before acting on the information, consider the appropriateness of your own objectives, needs, financial and taxation situation and, if necessary, seek appropriate independent financial and taxation advice. CBA is not a registered tax (financial) adviser under the Tax Agent Services Act 2009. If there are any errors in this statement, please contact us.

Address: Commonwealth Securities Limited, Locked Bag 22, Australia Square NSW 1215 | Phone: 13 15 19 | Website: www.commsec.com.au

If you are not satisfied with the service or advice you receive from us, you are entitled to complain. We have established procedures to ensure that all enquiries and complaints are properly dealt with. Please refer to our Financial Services Guide for more information. If an issue has not been resolved to your satisfaction, you can lodge a complaint with the Australian Financial Complaints Authority. AFCA provides fair and independent financial services complaint resolution that is free to consumers. Website: www.afca.org.au, Telephone: 1800 931 678 (free call), Email: info@afca.org.au, In writing to: Australian Financial Complaints Authority, GPO Box 3, Melbourne VIC 3001.

CommSec

1 JULY 2021 - 30 JUNE 2022

GLOSSARY

Ex-dividend date

Interim dividend

Units The number of registered securities that you own.

Unit Price The Portfolio Valuation 'Unit Price' is calculated using a 'Reference' Price provided by the ASX which takes into account an adjustment to determine value at Close of

Market if the Security does not trade in the Closing Single Price Auction on the Valuation Date.

Brokerage The fee or charge that is paid by you when transacting a buy or sell.

Holder Identification Number (HIN) When you are CHESS sponsored with a Broker you will be issued a unique number, called a HIN. Multiple holdings can be registered under the single HIN. A HIN starts

with the letter X and usually followed by 10 numbers, e.g. X0001234567.

Dividend A dividend is a payment made to shareholders from the company. This payment is a portion of the company's profits. ASX listed companies typically pay dividends twice a year, usually as an 'interim' dividend and a 'final dividend'. From time to time, a company may also pay a 'special' dividend.

The ex-dividend date occurs two business days before the company's Record Date. To be entitled to a dividend a shareholder must have purchased the shares before

the ex-dividend date. If you purchase shares on or after that date, the previous owner of the shares (and not you) is entitled to the

A dividend paid during the year, usually accompanying a company's interim financial statements.

Final dividend A dividend paid at the end of a company's financial year, representing a return based on the previous twelve months' financial performance and the future outlook.

Special dividend A dividend paid by the company outside typical recurring (interim and final) dividend cycle.

Record date The record date is the date the share registries use in determining who is entitled to a dividend or entitlement associated with a security. Those who held the security in

the company and were on the register on the record date are eligible for the entitlement.

Payment date The date on which a declared dividend is scheduled to be paid.

Unfranked dividend Dividends which do not carry a franking credit.

Franked dividend Franked dividends are paid to security holders out of profits on which the company has already paid tax

Franking /Imputation Credit A franking credit is your share of tax paid by a company on the profits from which your dividend is paid. They are also known as Imputation Credits.

Total subscription Total subscription can include, but is not limited to market data and research subscription fees and share trade alerts.

Other fees Other fees can include, but are not limited to: Off market transfer fees, conditional trading fees, rejection fees, early and late settlement fees, fail fees, SRN query,

rebooking fees, cheque payment fee or cheque dishonour fees and the printing and posting of contract notes.

Corporate action (CA)

Any action initiated by the company or corporation, for the purpose of giving an entitlement to shareholders