# **Workpapers - 2021 Financial Year** Joben Superannuation Fund Preparer: Kelly Fu Reviewer: Kelly Fu Printed: 08 February 2022

## **Lead Schedule**

#### 2021 Financial Year

Code	Workpaper	CY Balance	LY Balance	Change	Status
23800	Distributions Received	(\$72,089.00)	(\$82,404.40)	(12.52)%	Completed
23900	Dividends Received	(\$634.90)	(\$3,736.88)	(83.01)%	Completed
24200	Contributions	(\$34,880.46)	(\$30,043.01)	16.1%	Completed
24700	Changes in Market Values of Investments	\$16,407.89	(\$101,173.34)	(116.22)%	Completed
25000	Interest Received	(\$23.25)	(\$64.56)	(63.99)%	Completed
30100	Accountancy Fees	\$1,540.00	\$1,540.00	0%	Completed
30400	ATO Supervisory Levy	\$259.00	\$259.00	0%	Completed
30700	Auditor's Remuneration	\$660.00 \$660.00		0%	Completed
30800	ASIC Fees		\$54.00	100%	N/A - Not Applicable
31500	Bank Charges		\$47.42	100%	N/A - Not Applicable
38000	Insurance	\$370.00	\$370.00	0%	Completed
39000	Life Insurance Premiums	\$1,868.21		100%	Completed
48500	Income Tax Expense	\$12,359.72	\$23,493.64	(47.39)%	Completed
49000	Profit/Loss Allocation Account	\$74,162.79	\$190,998.13	(61.17)%	Completed
50000	Members	(\$1,364,858.79)	(\$1,290,696.00)	5.75%	Completed
60400	Bank Accounts	\$130,145.11	\$15,748.30	726.41%	Completed
61800	Distributions Receivable	\$149,789.28	\$138,942.00	7.81%	Completed

Code	Workpaper	CY Balance	LY Balance	Change	Status
77800	Shares in Unlisted Private Companies (Australian)	\$50.00	\$231.39	(78.39)%	Completed
78400	Units in Unlisted Unit Trusts (Australian)	\$1,124,085.86	\$1,175,312.36	(4.36)%	Completed
85000	Income Tax Payable /Refundable	(\$625.48)	\$918.69	(168.08)%	Completed
86000	PAYG Payable	(\$3,344.00)	(\$3,574.00)	(6.44)%	Completed
89000	Deferred Tax Liability /Asset	(\$35,241.98)	(\$36,882.74)	(4.45)%	Completed
А	Financial Statements				N/A - Not Applicable
В	Permanent Documents				N/A - Not Applicable
С	Other Documents				N/A - Not Applicable
D	Pension Documentation				N/A - Not Applicable
E	Estate Planning				N/A - Not Applicable

## 23800 - Distributions Received

#### 2021 Financial Year

Preparer Kelly Fu	Reviewer Kelly Fu	Status	Status Completed					
Account Code	Description	CY Balance	LY Balance	Change				
AWO.AX	Awo Unit Trust	(\$70,714.00)	(\$73,270.00)	(3.49)%				
DUPT.AX	Down Under Properties LLC Trust	(\$1,375.00)	(\$9,134.40)	(84.95)%				
	TOTAL	CY Balance	LY Balance					
		(\$72,089.00)	(\$82,404.40)					

## **Supporting Documents**

- O Distribution Reconciliation Report Report
- ° 23800, 61800 AWO Distribution Income 2021.pdf Awo.ax
- ° 23800 DULLC Trust Annual Account Statement 2021.pdf DUPT.AX

- ☑ Attach a copy of all Tax Statements.
- ☑ Attach a copy of Distribution Reconciliation Report
- ☑ Ensure all Distributions have been reviewed on <u>Distribution Tax Automation</u>

# **Distribution Reconciliation Report**

For The Period 01 July 2020 - 30 June 2021

		Non	Primary Produ	iction Income (	(A) * <sub>1</sub>		Distribute	ed Capital Gains	(B) * <sub>2</sub>		Foreign In	come* <sub>3</sub>		lon-Assessa	ble	
Date	Payment Received	Franked	Unfranked	Interest/ Other	Franking Credits	Discounted (After Discount)	Rate * 5	CGT Concession	Indexed	Other	Foreign Income	Foreign Credits	Tax Exempt	Tax Free	Tax Deferred / AMIT* <sub>6</sub>	Taxable Income
Units in Unli	sted Unit Trusts (A	ustralian)														
AWOUT Aw	o Unit Trust															
30/06/2021	70,714.00						S								0.00	
30/06/2021	0.00			63,862.00			1							6,852.00	0.00	63,862.00
	70,714.00			63,862.00										6,852.00	0.00	63,862.00
Net	Cash Distribution:	70,714.00														
DUPT.AX D	own Under Propertie	es LLC Trust														
22/10/2020	1,375.00						S								0.00	
30/06/2021	0.00						ı						1,375.00		0.00	
	1,375.00												1,375.00		0.00	
Net	Cash Distribution:	1,375.00														
	72,089.00			63,862.00									1,375.00	6,852.00	0.00	63,862.00

## **Distribution Reconciliation Report**

For The Period 01 July 2020 - 30 June 2021

		Non Primary Production Income (A) * 1			Distributed Capital Gains (B) *2			Foreign Income * 3		Non-Assessable						
Date	Payment Received	Franked	Unfranked	Interest/ Other	Franking Credits	Discounted (After Discount)	Rate * 5	CGT Concession	Indexed	Other	Foreign Income	Foreign Credits	Tax Exempt	Tax Free	Tax Deferred / AMIT*6	Taxable Income
TOTAL	72,089.00			63,862.00									1,375.00	6,852.00	0.00	63,862.00

#### **Total Distributed Gains**

Discount Rate	Discounted	Gross
Superfund 1/3	0.00	0.00
Individual 50%(I)	0.00	0.00
Total	0.00	0.00

<sup>\* 1</sup> Summary of Non Primary Production Income (A)

Tax Label	Franked	Unfranked	Interest/Other	Less Other Deduction	Income Before Credits * 7	Franking Credits	l otal Including Credits
11M Gross trust distributions			63,862.00		63,862.00		63,862.00

<sup>\* 2</sup> Forms part of the Net Capital Gains calculation for Tax Label 11A.

Taxable Income in the SMSF Annual Return will be different due to application of Capital Losses in Net Capital Gain calculation and application of different discount method.

<sup>\* 3</sup> Forms part of the Foreign Credits calculation for Tax Label 11D, D1, 13C1.

<sup>\* 4</sup> Taxable Income is designed to match Tax Statement provided by Fund Manager.

<sup>\* 5</sup> This is the discount rate selected for the transaction. "S" being Super Funds at 1/3 and "I" being Individual at 50%.

<sup>\*6</sup> AMIT cost base net increase is reflected as negative amount i.e. negative tax deferred and AMIT cost base net decrease is reflected as positive amount i.e. positive tax deferred.

<sup>\*&</sup>lt;sub>7</sub> Sum of Income Before Credits reconciles with Taxable Trust Distributions in Statement of Taxable Income.

Variance between Payment Received and Net Cash Distribution.

## AWO UNIT TRUST ABN 78 579 685 229

# NOTES TO THE FINANCIAL STATEMENTS FOR THE YEAR ENDED 30 JUNE 2021

			2021 \$	2020 \$
4	Property, plant and equipment Plant and equipment Less accumulated depreciation Total property, plant and equipment	nent _	96,000 75,251 20,749	96,000 71,589 24,411
5	Loans from directors: Current Ben O'Brien	=		70,000
6	Unit holders:			
	Joben Superannuation Fund			
	Opening balance		139,166	115,672
		\$70,490 + \$224(LY distn diff.)		- , -
	Add: Distribution of profit for the year	= \$70,714 2021 Distribution Income	70,490	73,494
	,		209,656	189,166
	Less:		50.007	50,000
	Drawings  Balance at end of financial year	_	59,867 149,789	50,000 139,166
	·	_	143,703	109,100
	Argy Superannuation Fund			
	Opening balance		139,166	115,672
	Add: Distribution of profit for the year	_	70,490 209,656	73,494 189,166
	Less:		_55,555	
	Drawings	_	59,867	50,000
	Balance at end of financial year	_	149,789	139,166
	Whalley Superannuation Fund			
	Opening balance		129,509	65,672
	Add: Distribution of profit for the year	_	70,489 199,998	63,838 129,510
	Less:		199,990	129,510
	Drawings	_	52,000	
	Balance at end of financial year		147,998	129,510
	Total of unit holders current acc	ounts =	447,576	407,842
		-		

57	Statement	οf	distrib	ution

Statement of distribution	
<b>Beneficiary</b> Title	
Surname or family name	
Given names	
Name	Joben Superannuation Fund
Business address	43 Fullarton Road
	Suburb Kent Town State SA P/C 5067
	Suburb Kent Town State SA P/C 5067  Country - if not Australia
Tour file and a second (TEN)	
Tax file number (TFN)	Date of birth
Entity code	S - Self-managed superannuation fund
Assessment calculation code V 3	5
Share of income of the trust estate W	\$63,862 Share of credit for tax withheld from
	payments from closely held trusts where TFN not quoted
Share of foreign resident withholding (excluding capital gains) credit	Net capital gain distributed
Share of Australian franking credits from a New Zealand franking company	Capital gains non-concessional MIT income
Share of primary production income A	Total capital gains excluded from non- concessional MIT income
Primary production non-concessional MIT income	Share of credit for foreign resident capital gains withholding amounts
Primary production excluded from non-concessional MIT income	Share of attributed foreign income G
Share of net other non-primary production income	\$63,862 Share of other foreign source income H
Share of non-primary production non-concessional MIT income	
Total non-primary production excluded from non-concessional MIT income	Share of National rental affordability scheme tax offset
Share of ABN credit	Share of exploration credits tax offset M
Franked distribution U	Early stage investor in venture capital limited partnerships tax offset
Share of franking credit D	Early stage investor in innovation companies tax offset
Share of TFN credit	Eligible income C1
Small business income tax offset informati	ion Non-resident beneficiary additional information
Share of net small business income Y	Section 98(3) amount
TB statement information	Section 98(4) amount
	Annual Trustee Payment report information
Tax preferred amounts	Distribution from ordinary or statutory income during the year
Untaxed part of share of net income Q	Total TFN amounts withheld from payments



1 October 2021 ABN 15 600 661 381

Benjamin O'Brien Unit 1, 1 Threfall Avenue NORWOOD SA 5067

info@pdkfinancial.com.au

PH: (08) 8271 9555 FAX: (08) 8271 9522

Dear Benjamin,

www.pdkfinancial.com.au

RE: Joben Super Pty Ltd ATF Joben Superannuation Fund

PO BOX 3685 ADELAIDE SA 5000

As of the 30<sup>th</sup> of JUNE 2021 your holding balance in Down Under Properties LLC Trust is *Nil units*.

SHOP 25 RENAISSANCE ARCADE ADELAIDE SA 5000

The following is a summary of payments made out of **Accumulated Past Years' Accounting Profits** during the year ended 30 June 2021:

22.10.2020 Payment made

\$1,375.00

**Total Amount Paid** 

\$1,375.00

Please note there is no Taxable Distribution for the year ended 30 June 2021.

Should you have any queries, please do not hesitate to contact me.

Yours faithfully,

PDK FINANCIAL SYNERGY PTY LTD

PHIL LOUNDER CPA FTIA BA (ACC)

Director

ACCOUNTING
FINANCIAL PLANNING
BUSINESS VALUATION
TAXATION
BUSINESS COACHING





## 23900 - Dividends Received

#### 2021 Financial Year

Preparer Kelly Fu	Reviewer Kelly Fu	Status Completed					
Account Code	Description	CY Balance	LY Balance	Change			
LVP	Las Vegas Properties Pty Ltd	(\$634.90)	(\$3,736.88)	(83.01)%			
	TOTAL	CY Balance	LY Balance				
		(\$634.90)	(\$3,736.88)				

## **Supporting Documents**

- Investment Income Comparison Report Report
- O Dividend Reconciliation Report Report
- ° 23900 LVPMPL Dividend Statement 2021.pdf

- ✓ Attach copies of all dividend statements.
- ☑ Attach copy of Dividend Reconciliation Report
- $\square$  Attach copy of Investment Income Comparison Report

# **Dividend Reconciliation Report**

For The Period 01 July 2020 - 30 June 2021

	_	Aı	ustralian Income		Foreign Income			Withheld		
Date	Net Payment Received	Unfranked	Franked	Franking Credits	Foreign Income	Foreign Credits	NZ Credits	TFN Withheld	Non-Resident	LIC Deduction
Shares in Unlisted Private Companies (Australian)										
LVPS Las Vegas Pro	operties Pty Ltd									
29/06/2021	634.90		634.90	240.82						
	634.90		634.90	240.82						
	634.90		634.90	240.82						
TOTAL	634.90		634.90	240.82						

#### **Tax Return Reconciliation**

	Totals	Tax Return Label
Unfranked		J
Franked Dividends	634.90	K
Franking Credits	240.82	L

# **Investment Income Comparison Report**

As at 30 June 2021

			Ledger Data				ASX & UUT Data								
Investment		Transaction Date	Income Amount	Franking Credit	Date Payable Ex Div/Dist Date	Units On Hand	45 Day Qualified	Amount per share/unit	Estimated Income	Estimated Franking*					
Unreconciled	d														
Shares in Unli	isted Private Companies (Australia	an)													
LVPS	Las Vegas Properties Pty Ltd	29/06/2021	634.90	240.82											
			634.90	240.82											
Units in Unlist	ted Unit Trusts (Australian)														
AWOUT	Awo Unit Trust	30/06/2021	70,714.00	0.00											
DUPT.AX	Down Under Properties LLC Trust	22/10/2020	1,375.00												
		-	72,089.00	0.00											
		-	72,723.90	240.82											

<sup>\*</sup>Franking credit is estimated using 45 day qualified units. The estimation might not be accurate for preference shares and hedging arrangements.

#### LAS VEGAS PROPERTIES MANAGEMENT PTY LTD ACN 087 785 840

Registered Office PDK FINANCIAL SYNERGY PTY LTD SHOP 25, RENAISSANCE ARCADE ADELAIDE SA 5000

## **Dividend Statement**

**Members Details** 

JOBEN SUPER PTY LTD <JOBEN SUPERANNUATION FUND>

UNIT 11. THRELFALL AVENUE. NORWOOD SA 5067

**Dividend Details** 

\$1.00 ORDINARY SHARES FULLY PAID Type of Shares

Number of Shares 25

Date declared 30/06/2021

Amount per share \$25.40

Tax file number RECORDED

Payment Date 30/06/2021

Details of dividend paid

\$ 634.90 Franked Amount

\$ 634.90

\$ 240.82 Details of imputed credit

27.50%

Signature

DARRELL O'BRIEN

**DIRECTOR** 

### 24200 - Contributions

#### 2021 Financial Year

ı	Preparer Kelly Fu	Reviewer Kelly Fu	Status Completed							
	Account Code	Description	CY Balance	LY Balance	Change					
	O'BBEN00001A	(Contributions) O'Brien, Benjamin - Accumulation (Accumulation)	(\$24,349.79)	(\$24,174.81)	0.72%					
	O'BJOA00001A	(Contributions) O'Brien, Joanne - Accumulation (Accumulation)	(\$10,530.67)	(\$5,868.20)	79.45%					
		TOTAL	CY	LY						

**Balance** 

(\$34,880.46)

**Balance** 

(\$30,043.01)

### **Supporting Documents**

- O Contributions Breakdown Report Report
- o 24200 SGC Ben + Jo 2021.pdf

- ☐ Attach copies of S290-170 notices (if necessary)
- ☑ Attach copy of Contributions Breakdown Report
- ☐ Attach SuperStream Contribution Data Report
- ☐ Check Fund is registered for SuperStream (if necessary)
- ☑ Ensure all Contributions have been allocated from Bank Accounts
- ☐ Ensure Work Test is satisfied if members are over 65

# **Contributions Breakdown Report**

For The Period 01 July 2020 - 30 June 2021

### **Summary**

Member	D.O.B	Age (at 30/06/2020)	Total Super Balance (at 30/06/2020) *1	Concessional	Non-Concessional	Other	Reserves	Total
O'Brien, Benjamin	Provided	47	825,315.55	24,349.79	0.00	0.00	0.00	24,349.79
O'Brien, Joanne	Provided	47	465,380.45	10,530.67	0.00	0.00	0.00	10,530.67
All Members			_	34,880.46	0.00	0.00	0.00	34,880.46

<sup>\*1</sup> TSB can include information external to current fund's transaction records. The amount is per individual across all funds.

## **Contribution Caps**

Member	Contribution Type	Contributions	Сар	<b>Current Position</b>
O'Brien, Benjamin	Concessional	24,349.79	25,000.00	650.21 Below Cap
	Non-Concessional	0.00	100,000.00	100,000.00 Below Cap
O'Brien, Joanne	Concessional	10,530.67	46,123.62	35,592.95 Below Cap
	(5 year carry forward cap available) Non-Concessional	0.00	100,000.00	100,000.00 Below Cap

## **Carry Forward Unused Concessional Contribution Cap**

Member	2016	2017	2018	2019	2020	2021	<b>Current Position</b>
O'Brien, Benjamin							
Concessional Contribution Cap	30,000.00	30,000.00	25,000.00	25,000.00	25,000.00	25,000.00	
Concessional Contribution	12,470.57	14,879.01	13,708.47	14,292.55	24,174.81	24,349.79	
<b>Unused Concessional Contribution</b>	0.00	0.00	0.00	10,707.45	825.19	650.21	
Cumulative Carry Forward Unused	N/A	N/A	N/A	0.00	0.00	0.00	
Maximum Cap Available	30,000.00	30,000.00	25,000.00	25,000.00	25,000.00	25,000.00	650.21 Below Cap
Total Super Balance	0.00	0.00	533,722.53	579,440.86	699,434.13	825,315.55	

$\sim$						
( )	нr	ien.	- 1	റമ	nn	_

Concessional Contribution Cap	30,000.00	30,000.00	25,000.00	25,000.00	25,000.00	25,000.00	
Concessional Contribution	4,110.59	4,980.58	4,606.10	23,008.18	5,868.20	10,530.67	
Unused Concessional Contribution	0.00	0.00	0.00	1,991.82	19,131.80	14,469.33	
Cumulative Carry Forward Unused	N/A	N/A	N/A	0.00	1,991.82	21,123.62	
Maximum Cap Available	30,000.00	30,000.00	25,000.00	25,000.00	26,991.82	46,123.62	35,592.95 Below Cap
Total Super Balance	0.00	0.00	297,667.26	320,504.57	400,263.74	465,380.45	

## **NCC Bring Forward Caps**

Member	Bring Forward Cap	2018	2019	2020	2021	Total	Current Position
O'Brien, Benjamin	N/A	0.00	25.00	0.00	0.00	N/A	Bring Forward Not Triggered
O'Brien, Joanne	N/A	0.00	0.00	0.00	0.00	N/A	Bring Forward Not Triggered

## O'Brien, Benjamin

		Data			SuperStream Data						
Date	Transaction Description	Contribution Type	Concessional	Non- Concession	Other	Reserves	Contribution	Employer	Concessional	Non- Concess	Other
29/07/2020	PC230720- 159310902 SuperChoice P-L	Employer	11,147.92								
26/08/2020	PC200820- 190548335 SuperChoice P-L	Employer	1,147.92								
30/09/2020	PC240920- 110115363 SuperChoice P-L	Employer	1,147.92								
05/11/2020	PC301020- 135871838 SuperChoice P-L	Employer	1,147.92								
27/11/2020	PC231120- 163079096 SuperChoice P-L	Employer	1,147.92								
30/12/2020	PC221220- 157699167 SuperChoice P-L	Employer	1,513.67								
25/01/2021	PC190121- 110101885 SuperChoice P-L	Employer	1,147.92								
24/02/2021	PC180221- 101483990 SuperChoice P-L	Employer	1,147.92								

25/03/2021	PC190321- 191142263 SuperChoice P-L	Employer	1,147.92							
29/04/2021	PC230421- 176227777 SuperChoice P-L	Employer	1,147.92							
28/05/2021	PC240521- 158793817 SuperChoice P-L	Employer	1,147.92							
28/06/2021	PC220621- 114690787 SuperChoice P-L	Employer	1,356.92							
Total - O'Brie	en, Benjamin		24,349.79	0.00	0.00	0.00		0.00	0.00	0.00

## O'Brien, Joanne

			Ledger I	Data				SuperSt	ream Data				
Date	Transaction Description	Contribution Type	Concessional	Non- Concession	Other	Reserves	Contribution	Employer	Concessional	Non- Concess	Other		
29/07/2020	PC230720- 159310903 SuperChoice P-L	Employer	5,000.00										
26/08/2020	PC200820- 190548341 SuperChoice P-L	Employer	475.00										
30/09/2020	PC240920- 110115369 SuperChoice P-L	Employer	475.00										
05/11/2020	PC301020- 135871844 SuperChoice P-L	Employer	475.00										
27/11/2020	PC231120- 163079102 SuperChoice P-L	Employer	475.00										
30/12/2020	PC221220- 157699173 SuperChoice P-L	Employer	626.05										
25/01/2021	PC190121- 110101891 SuperChoice P-L	Employer	475.00										
24/02/2021	PC180221- 101483996 SuperChoice P-L	Employer	475.00										
25/03/2021	PC190321- 191142269	Employer	475.00										

29/04/2021	PC230421- 176227782 SuperChoice P-L	Employer	475.00							
07/05/2021	PC030521- 114379753 SuperChoice P-L	Employer	54.87							
28/05/2021	PC240521- 158793822 SuperChoice P-L	Employer	475.00							
28/06/2021	PC220621- 114690792 SuperChoice P-L	Employer	574.75							
Total - O'Bri	ien, Joanne		10,530.67	0.00	0.00	0.00	_	0.00	0.00	0.00
Total for All	Members		34,880.46	0.00	0.00	0.00				



Agent PDK FINANCIAL SYNERGY PTY

LTD

Client O'BRIEN, BENJAMIN

TFN 186 343 834

## Income statements

StatusTax readyEmployee number136-009Financial year2020-21

**Employer** SYBIZ SOFTWARE PTY. LTD.

Branch 001

**Employer ABN/Branch** 22 007 969 913 / 001

**BMS ID** 9FF5BA4F-936A-4F9F-8B23-41A92CDAF490

**Period** 01/07/2020 - 30/06/2021

Reported Date 01/07/2021

Income

Gross payments - individual \$141,050.05

Tax withheld or foreign tax paid

PAYG withholding - individual \$41,154.00

Lump sum amounts

Lump sum payment A\$0.00Lump sum payment B\$0.00Lump sum payment D\$0.00Lump sum payment E\$0.00

Allowances

**Total** \$0.00

**Deductions** 

**Total** \$0.00

Employer reported super

Employer superannuation contribution liability \$14,349.79



Where your client has an entitlement to super contributions the employer must pay super into your client's fund at least quarterly. Advise your client to check their super fund for payments made by the employer.

Other amounts

Reportable employer super contributions \$10,000.00

Community Development Employment Projects \$0.00

payments

Reportable fringe benefits - total \$0.00

about:blank 1/1



Agent PDK FINANCIAL SYNERGY PTY

LTD

**Client** O'BRIEN, JOANNE **ABN** 30 932 212 468

## Income statements

StatusTax readyEmployee number134-023Financial year2020-21

**Employer** SYBIZ SOFTWARE PTY. LTD.

Branch 001

**Employer ABN/Branch** 22 007 969 913 / 001

**BMS ID** 9FF5BA4F-936A-4F9F-8B23-41A92CDAF490

**Period** 01/07/2020 - 30/06/2021

Reported Date 01/07/2021

Income

Gross payments - individual \$57,640.00

Tax withheld or foreign tax paid

PAYG withholding - individual \$11,348.00

Lump sum amounts

Lump sum payment A\$0.00Lump sum payment B\$0.00Lump sum payment D\$0.00Lump sum payment E\$0.00

**Allowances** 

**Total** \$0.00

**Deductions** 

**Total** \$0.00

Employer reported super

Employer superannuation contribution liability \$5,475.80



Where your client has an entitlement to super contributions the employer must pay super into your client's fund at least quarterly. Advise your client to check their super fund for payments made by the employer.

Other amounts

Reportable employer super contributions \$5,000.00

Community Development Employment Projects \$0.00

Community Development Employment Projects

payments

Reportable fringe benefits - total \$0.00

about:blank 1/1



Agent PDK FINANCIAL SYNERGY PTY

LTD

Client O'BRIEN, JOANNE

**ABN** 30 932 212 468

## Income statements

**Status** Tax ready

**Employee number** E541FCDE-8787-491B-B019-B5A88ABF85F6

Financial year 2020-21

Employer GHOST CRIME TOURS PTY LTD

Branch 001

**Employer ABN/Branch** 37 158 566 806 / 001

**BMS ID** XERO CBBC483A-457F-4A7D-836B-6B70AE85BA4C

Period 13/09/2020 - 30/06/2021

Reported Date 30/07/2021

Income

Gross payments - individual \$2,183.75

Tax withheld or foreign tax paid

**Total** \$0.00

Lump sum amounts

Lump sum payment A\$0.00Lump sum payment B\$0.00Lump sum payment D\$0.00Lump sum payment E\$0.00

**Allowances** 

**Total** \$0.00

**Deductions** 

**Total** \$0.00

Employer reported super

Employer superannuation contribution liability \$54.87



Where your client has an entitlement to super contributions the employer must pay super into your client's fund at least quarterly. Advise your client to check their super fund for payments made by the employer.

#### Other amounts

Community Development Employment Projects	\$0.00
payments	
Reportable employer super contributions	\$0.00
Reportable fringe benefits - total	\$0.00

about:blank 1/1

## 24700 - Changes in Market Values of Investments

#### 2021 Financial Year

Preparer Kelly Fu	Reviewer Kelly Fu	Status	s Completed	
Account Code	Description	CY Balance	LY Balance	Change
24700	Changes in Market Values of Investments	\$16,407.89	(\$101,173.34)	(116.22)%
	TOTAL	CY Balance	LY Balance	
		\$16,407.89	(\$101,173.34)	

### **Supporting Documents**

- O Realised Capital Gain Report Report
- O Market Movement Report
- O Net Capital Gains Reconciliation Report
- o 24700 Joben Tfr to Whalley Signed 2021.pdf

- ☑ Attach copies of Source Documentation (Contract Notes, Broker Statements, Chess Statements, Contracts of Sale, Managed Fund Statements etc)
- ☑ Attach copy of Market Movement report
- ☑ Attach copy of Net Capital Gains Reconciliation
- ☐ Attach copy of Realised Capital Gain Report
- ☑ Ensure all Asset Disposals have been entered
- ☑ Ensure all Market Values have been entered for June 30
- ☑ Ensure all Tax Deferred Distributions have been entered

# **Market Movement Report**

As at 30 June 2021

				Unrealised		Realised			Total		
Investment	Date	e Description	Units	Accounting Cost Movement	Market Movement	Depreciation	Balance	Consideration	Accounting Cost Base	Accounting Profit/(loss)	
AWO.AX - Aw	vo Unit Trust										
	01/07/2020	Opening Balance	806,666.00	0.00	0.00	0.00	1,175,312.36	0.00	0.00	0.00	
	15/12/2020	Disposal	(35,000.00)	(35,000.28)	0.00	0.00	1,140,312.08	35,000.00	35,000.28	(0.28)	
	15/12/2020	Writeback	0.00	0.00	(15,994.99)	0.00	1,124,317.09	0.00	0.00	0.00	
	30/06/2021	Revaluation	0.00	0.00	0.27	0.00	1,124,317.36	0.00	0.00	0.00	
	30/06/2021	Revaluation	0.00	0.00	(231.50)	0.00	1,124,085.86	0.00	0.00	0.00	
	30/06/2021		771,666.00	(35,000.28)	(16,226.22)	0.00	1,124,085.86	35,000.00	35,000.28	(0.28)	
LVP - Las Veg	gas Properties F	Pty Ltd									
	01/07/2020	Opening Balance	25.00	0.00	0.00	0.00	25.00	0.00	0.00	0.00	
	30/06/2021		25.00	0.00	0.00	0.00	25.00	0.00	0.00	0.00	
LVPM3 - Las	Vegas Propertie	es Management Pty Ltd									
	01/07/2020	Opening Balance	25.00	0.00	0.00	0.00	206.39	0.00	0.00	0.00	
	30/06/2021	Revaluation	0.00	0.00	(181.39)	0.00	25.00	0.00	0.00	0.00	
	30/06/2021		25.00	0.00	(181.39)	0.00	25.00	0.00	0.00	0.00	
Total Market	Movement				(16,407.61)					(0.28)	(16,407.89)

# **Capital Gains Reconciliation Report**

For The Period 01 July 2020 - 30 June 2021

	Total	Discounted	Indexed	Other	Notional
Losses available to offset					
Carried forward from prior losses	0.00				
Carried forward from prior losses - Collectables	0.00				
Current year capital losses	0.00				
Current year capital losses - Collectables	0.00				
Total Losses Available	0.00				
Total Losses Available - Collectables	0.00				
Capital Gains					
Capital gains from disposal of assets	0.00	0.00	0.00	0.00	0.00
Capital gains from disposal of assets - Collectables	0.00	0.00	0.00	0.00	0.00
Capital gains from trust distributions	0.00	0.00	0.00	0.00	0.00
Capital Gains Before Losses applied	0.00	0.00	0.00	0.00	0.00
Losses and discount applied					
Losses applied	0.00	0.00	0.00	0.00	0.00
Losses applied - Collectables	0.00	0.00	0.00	0.00	0.00
Capital gains after losses applied	0.00	0.00	0.00	0.00	0.00
Capital gains after losses applied - Collectables	0.00	0.00	0.00	0.00	0.00
CGT Discount applied	0.00				
CGT Discount applied - Collectables					
CC. Piccean applied Concotables	0.00				

# **Capital Gains Reconciliation Report**

For The Period 01 July 2020 - 30 June 2021

	Total	Discounted	Indexed	Other	Notional
Net Capital Gain					
Net capital gain	0.00				
Net capital gain - Collectables	0.00				
Total Net Capital Gain (11A)	0.00				
Net Capital Losses Carried Forward to later income					
Net Capital Losses Carried Forward to later income years	0.00				
Net Capital Losses Carried Forward to later income years - Collectables	0.00				
Total Net Capital Losses Carried Forward to later income years (14V)	0.00				

#### <u>Note</u>

Refer to Realised Gains Report for details of Disposals at a Security level

Refer to Distribution Reconciliation Report for Trust Distribution details at a Security level

# **Realised Capital Gains Report**

For The Period 01 July 2020 - 30 June 2021

Investment		Acc	ounting Treatme	nt					Tax Treatme	ent		
Purchase Contract Date	Disposal Contract Date	Units	Cost	Proceeds	Accounting Profit/(Loss)	Adjusted Cost Base	Reduced Cost Base	Indexed Cost Base	Indexed Gains	Discounted Gains (Gross)	Other Gains	Capital Loss
Units in Unlis	ted Unit Trusts	(Australian)										
AWO.AX -	Awo Unit Trust											
29/02/2012	15/12/2020	1,062.00	1,062.07	1,062.00	(0.07)	1,062.07	1,062.00	0.00	0.00	0.00	0.00	0.00
20/04/2012	15/12/2020	1,062.00	1,062.07	1,062.00	(0.07)	1,062.07	1,062.00	0.00	0.00	0.00	0.00	0.00
23/03/2012	15/12/2020	1,062.00	1,062.07	1,062.00	(0.07)	1,062.07	1,062.00	0.00	0.00	0.00	0.00	0.00
15/05/2012	15/12/2020	1,062.00	1,062.07	1,062.00	(0.07)	1,062.07	1,062.00	0.00	0.00	0.00	0.00	0.00
30/06/2013	15/12/2020	6,000.00	6,000.00	6,000.00	0.00	6,000.00	6,000.00	0.00	0.00	0.00	0.00	0.00
19/01/2012	15/12/2020	24,752.00	24,752.00	24,752.00	0.00	24,752.00	24,752.00	0.00	0.00	0.00	0.00	0.00
		35,000.00	35,000.28	35,000.00	(0.28)	35,000.28	35,000.00	0.00	0.00	0.00	0.00	0.00
		35,000.00	35,000.28	35,000.00	(0.28)	35,000.28	35,000.00	0.00	0.00	0.00	0.00	0.00
		35,000.00	35,000.28	35,000.00	(0.28)	35,000.28	35,000.00	0.00	0.00	0.00	0.00	0.00

Standard Unit Transfer Form		Marking Stamp					
a							
Affix Sta	amp Duty Here						
Full Name of Unit Trust and Trustee	AWO Investments Pty L						
Description of Securities	Units	Class If not Fully Pa	•				
Quantity	Words Thirty-Five Thousand ar	nd Five Hundred	Figures <b>35,500</b>				
Full Names of Transferor (Seller)	Joben Super Pty Ltd ACN ATF Joben Superannuation Fu						
Consideration	\$35,500 (Thirty-Five Thousand and Dollars Only)	d Five Hundred	Date of Purchase 15/12/2020				
Full Names of Transferee (Buyer)	RP Enterprises Pty Ltd AG ATF Whalley Super Fund	CN 106 758 221					
Full Address of Transferee (Buyer)	46 Stanley Street, Chatsw	rood, New South Wale	s, 2067				
	I the registered holder and undersigned sellers for the above consideration do hereby transfer to the above name hereinafter called the Buyer the securities as specified above standing in my name in the books of the above-named Trust, subject to the several conditions on which I held the same at the time of signing hereof and I the Buyer do hereby agree to accept the said securities subject to the same conditions. I have not received any notice of revocation of the Power of Attorney by death of the grantor or otherwise, under which this transfer is signed.						
Transferor Seller Sign Here	<i>P2</i>						
Date Signed		2 2022					
Transferee Buyer Sign Here	F						
Date Signed							

## 25000 - Interest Received

#### 2021 Financial Year

Preparer Kelly Fu

Account Code	Description	CY Balance	LY Balance	Change

Status Completed

Reviewer Kelly Fu

CBA10931611 CBA - Cash Investment Account \*\*\*1611 (\$23.25) (\$64.56)

TOTAL CY LY Balance Balance

(\$23.25) (\$64.56)

## **Supporting Documents**

O Interest Reconciliation Report Report

#### **Standard Checklist**

- ☑ Attach Interest Reconciliation Report
- ☑ Ensure all interest has been recorded from Bank Statements
- ☑ Review Statements to ensure all TFN withheld has been input

#### **Notes**

### Kelly Fu

Per bank.

Note

08/02/2022 12:13

(63.99)%

# **Interest Reconciliation Report**

For The Period 01 July 2020 - 30 June 2021

Date	Payment Amount	Gross Interest	TFN Withheld	Foreign Income	Foreign Credits	
Bank Accounts						
CBA10931611 CBA - Cash Investment Account ***1611						
01/07/2020	0.32	0.32				
01/08/2020	1.71	1.71				
01/09/2020	0.27	0.27				
01/10/2020	1.36	1.36				
01/11/2020	1.09	1.09				
01/12/2020	0.63	0.63				
01/01/2021	2.08	2.08				
01/02/2021	2.86	2.86				
01/03/2021	2.55	2.55				
01/04/2021	2.91	2.91				
01/05/2021	3.68	3.68				
01/06/2021	3.79	3.79				
	23.25	23.25				
	23.25	23.25				
TOTAL	23.25	23.25				

#### Tax Return Reconciliation

	Totals	Tax Return Label
Gross Interest	23.25	11C

# 30100 - Accountancy Fees

#### 2021 Financial Year

Preparer Kelly Fu	Reviewer Kelly Fu	Status	s Completed	
Account Code	Description	CY Balance	LY Balance	Change
30100	Accountancy Fees	\$1,540.00	\$1,540.00	0%
	TOTAL	CY Balance	LY Balance	
		\$1,540.00	\$1,540.00	

## **Supporting Documents**

- O General Ledger Report
- o 30100 Accounting fee paid 2021.pdf

- ✓ Attach all source documentation
- ☑ Ensure all Transactions have been entered

# **General Ledger**

As at 30 June 2021

Transaction Date	Description	Units	Debit	Credit	Balance \$
Accountancy F	<del></del>				
<u>Accountancy</u>	Fees (30100)				
19/01/2021	Transfer to other JOBESF42619		1,540.00		1,540.00 DR
			1,540.00		1,540.00 DR

Total Debits: 1,540.00

Total Credits: 0.00



PH: (08) 8271 9555 FAX: (08) 8271 9522 reception@pdkfinancial.com.au

ABN 15 600 661 381

## TAX INVOICE

Invoice Date 19 January 2021

Invoice No. 42619

**Client Code JOBESF** 

Joben Superannuation Fund Unit 1 1 Threlfall Avenue NORWOOD SA 5067

#### To our Professional Fees and Charges in attending to the following :-

Preparation of Financial Statements and Statutory Minutes for the Joben Superannuation Fund for the year ended 30 June 2020.

Preparation and lodgement of Fund Income Tax Return for the Joben Superannuation Fund for the year ended 30 June 2020 including schedules as required.

Preparation and lodgement of Australian Securities and Investments Commission Annual Company Statement for Joben Super Pty Ltd.

Preparation and Lodgement of Solvency Resolution.

Attendance to Lodgement, Signatures, Photocopying etc.

All matters generally.

 Our Fee Total
 1,400.00

 Plus: GST
 140.00

 TOTAL FEE
 \$1,540.00

# 30400 - ATO Supervisory Levy

#### 2021 Financial Year

Preparer Kelly Fu	Reviewer Kelly Fu	Status Completed		
Account Code	Description	CY Balance	LY Balance	Change
30400	ATO Supervisory Levy	\$259.00	\$259.00	0%
	TOTAL	CY Balance	LY Balance	
		\$259.00	\$259.00	-

## **Supporting Documents**

O General Ledger Report

- ✓ Attach all source documentation
- ☑ Ensure all Transactions have been entered

# **General Ledger**

As at 30 June 2021

Transaction Description Date	Units	Debit	Credit	Balance \$
ATO Supervisory Levy (30400)				
ATO Supervisory Levy (30400)				
24/01/2021 ATO006000014246927 ATO		259.00		259.00 DR
		259.00		259.00 DR

Total Debits: 259.00
Total Credits: 0.00

## 30700 - Auditor's Remuneration

#### 2021 Financial Year

Preparer Kelly Fu	Reviewer Kelly Fu	Status Completed		
Account Code	Description	CY Balance	LY Balance	Change
30700	Auditor's Remuneration	\$660.00	\$660.00	0%
	TOTAL	CY Balance	LY Balance	
		\$660.00	\$660.00	

## **Supporting Documents**

- O General Ledger Report
- o 30700 Auditing fee paid 2021.pdf

- ☐ Attach all source documentation
- ☐ Ensure all Transactions have been entered

# **General Ledger**

As at 30 June 2021

Transaction Date	Description	Units	Debit	Credit	Balance \$
Auditor's Remu	uneration (30700)				
Auditor's Ren	nuneration (30700)				
20/01/2021	Transfer to other JOBESF42623		660.00		660.00 DR
			660.00		660.00 DR

Total Debits: 660.00

Total Credits: 0.00



PH: (08) 8271 9555 FAX: (08) 8271 9522 reception@pdkfinancial.com.au ABN 15 600 661 381

# **TAX INVOICE**

Invoice Date 20 January 2021

Invoice No. 42623

**Client Code JOBESF** 

Joben Superannuation Fund Unit 1 1 Threlfall Avenue NORWOOD SA 5067

### To our Professional Fees and Charges in attending to the following :-

Annual audit of the records, financial statements and tax return of the Joben Superannuation Fund for the year ended 30 June 2020 as required under SIS Regulations.

Preparation of Audit Report.

×

Review of statutory minute book documentation for history of fund per requirements under SIS Legislation.

Review of investment in Down Under Properties Trust.

Our Fee Total
Plus: GST
TOTAL FEE

600.00 60.00 \$ 660.00

	Remittance Advice - Please return with your payment Payment required within Fourteen (14) Days from date of Invoice Invoice Due Date - 03 February 2021
Please forward cheques to: PDK Financial Synergy P/L PO Box 3685 ADELAIDE SA 5000	Credit Card: Mastercard/Visa (Please circle)  Card No: Expires:/
For Direct Deposit: BSB: 035-000 Account No: 683075	Name on Card:  Signature:

Client Code: JOBESF Invoice No: 42623 Amount Due: \$ 660.00 Amount Paid: \$\_Liability limited by a scheme approved under Professional Standards Legislation

# 30800 - ASIC Fees

### 2021 Financial Year

Preparer Kelly Fu	Reviewer Kelly Fu Status N/A - N			cable
Account Code	Description	CY Balance	LY Balance	Change
30800	ASIC Fees		\$54.00	100%
	TOTAL	CY Balance	LY Balance	:
			\$54.00	

# **Supporting Documents**

No supporting documents

### **Standard Checklist**

- ☐ Attach all source documentation
- ☐ Ensure all Transactions have been entered

# 31500 - Bank Charges

### 2021 Financial Year

Preparer Kelly Fu	Reviewer Kelly Fu Status N/A - Not			cable
Account Code	Description	CY Balance	LY Balance	Change
31500	Bank Charges		\$47.42	100%
	TOTAL	CY Balance	LY Balance	
			\$47.42	

# **Supporting Documents**

No supporting documents

### **Standard Checklist**

☐ Attach all source documentation

☐ Ensure all Transactions have been entered

### 38000 - Insurance

### 2021 Financial Year

Preparer Kelly Fu

Account Code	Description	CY Balance	LY Balance	Change
38000	Insurance	\$370.00	\$370.00	0%

Status Completed

Reviewer Kelly Fu

TOTAL	CY Balance	LY Balance
	\$370.00	\$370.00

### **Supporting Documents**

O General Ledger Report

### **Standard Checklist**

☐ Attach all source documentation

☑ Ensure all Transactions have been entered

### Notes

### Kelly Fu

Note

Ongoing audit shield insurance.

08/02/2022 12:30

# **General Ledger**

As at 30 June 2021

Transaction Date	Description	Units	Debit	Credit	Balance \$
Insurance (3800	<del>-</del>				
Insurance (38	<u>500)</u>				
14/10/2020	NETBANK BPAY Audit Shield		370.00		370.00 DR
			370.00		370.00 DR

Total Debits: 370.00

Total Credits: 0.00

# 39000 - Life Insurance Premiums

### 2021 Financial Year

Preparer Kelly Fu	Reviewer Kelly Fu	Kelly Fu Status Completed		
Account Code	Description	CY Balance	LY Balance	Change
O'BBEN00001A	(Life Insurance Premiums) O'Brien, Benjamin - Accumulation (Accumulation)	\$1,134.16		100%
O'BJOA00001A	(Life Insurance Premiums) O'Brien, Joanne - Accumulation (Accumulation)	\$734.05		100%
	TOTAL	CY Balance	LY Balance	
		\$1,868.21		

# **Supporting Documents**

- O General Ledger Report
- O 39000 Ben AIA TermLife 2021.PDF O'BBEN00001A
- O 39000 Jo OnePath Insurance 2021.PDF O'BJOA00001A

### **Standard Checklist**

- ✓ Attach all source documentation
- ☑ Ensure all Transactions have been entered

# **General Ledger**

As at 30 June 2021

Transaction Date	Description	Units	Debit	Credit	Balance \$
Life Insurance F	<u> Premiums (39000)</u>				_
(Life Insurance	e Premiums) O'Brien, Benjamin - Accumulation (O'BE	BEN00001A)			
14/11/2020 BenLife Transfer to xx2789	BenLife Transfer to xx2789		1,134.16		1,134.16 DR
			1,134.16		1,134.16 DR
(Life Insurance	Premiums) O'Brien, Joanne - Accumulation (O'BJO	A00001A)			
1	JoLife Transfer to xx2789		734.05		734.05 DR
			734.05		734.05 DR

Total Debits: 1,868.21
Total Credits: 0.00

# 48500 - Income Tax Expense

### 2021 Financial Year

Preparer Kelly Fu	Reviewer Kelly Fu	Status	Completed	
Account Code	Description	CY Balance	LY Balance	Change
48500	Income Tax Expense	\$12,359.72	\$23,493.64	(47.39)%
	TOTAL	CY Balance	LY Balance	
		\$12,359.72	\$23,493.64	

# **Supporting Documents**

No supporting documents

# 49000 - Profit/Loss Allocation Account

### 2021 Financial Year

Preparer Kelly Fu	Reviewer Kelly Fu	Status	s Completed	
Account Code	Description	CY Balance	LY Balance	Change
49000	Profit/Loss Allocation Account	\$74,162.79	\$190,998.13	(61.17)%
	TOTAL	CY Balance	LY Balance	
		\$74,162.79	\$190,998.13	

# **Supporting Documents**

No supporting documents

# **50000 - Members**

### 2021 Financial Year

 Preparer Kelly Fu
 Reviewer Kelly Fu
 Status Completed

Account Code	Description	Opening Balance	Contribution Income	Earnings	Member Payments	Tax & Fees	Closing Balance	Change
O'BBEN00001A	O'Brien, Benjamin - Accumulation (Accumulation)	(\$825,315.55)	(\$24,349.79)	(\$34,416.82)	\$1,134.16	\$8,379.82	(\$874,568.18)	5.97%
O'BJOA00001A	O'Brien, Joanne - Accumulation (Accumulation)	(\$465,380.45)	(\$10,530.67)	(\$19,334.26)	\$734.05	\$4,220.72	(\$490,290.61)	5.35%

TOTAL	TOTAL Opening Balance		Earnings	Member Payments	Tax & Fees	Closing Balance
	(\$1,290,696.00)	(\$34,880.46)	(\$53,751.08)	\$1,868.21	\$12,600.54	(\$1,364,858.79)

# **Supporting Documents**

- Members Summary Report
- O Members Statements (Report)

### **Standard Checklist**

☑ Attach copies of Members Statements

## **Members Statement**

# Benjamin O'Brien 1 / 1 Threlfall Avenue

Norwood, South Australia, 5067, Australia

Your	

Date of Birth:

Age:
48
Tax File Number:
Provided
Date Joined Fund:
27/08/2009
Service Period Start Date:
01/07/1996

Date Left Fund:

Member Code: O'BBEN00001A
Account Start Date: 27/08/2009

Account Phase: Accumulation Phase

Account Description: Accumulation

Nominated Beneficiaries

N/A

Vested Benefits 874,568.18
Total Death Benefit 874,568.18

Current Salary 0.00
Previous Salary 0.00
Disability Benefit 0.00

#### Your Balance

Total Benefits 874,568.18

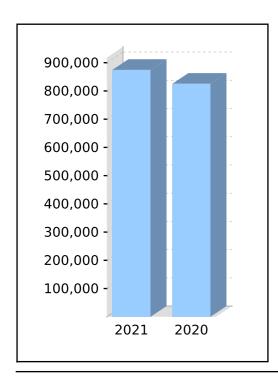
**Preservation Components** 

Preserved 874,568.18

Unrestricted Non Preserved Restricted Non Preserved

Tax Components

Tax Free 70,992.12
Taxable 803,576.06



### Your Detailed Account Summary

This Year
Opening balance at 01/07/2020 825,315.55

Increases to Member account during the period

Employer Contributions 24,349.79

Personal Contributions (Concessional)
Personal Contributions (Non Concessional)

Government Co-Contributions

Other Contributions

Proceeds of Insurance Policies

Transfers In

Net Earnings 34,416.82

Internal Transfer In

Decreases to Member account during the period

Pensions Paid

Contributions Tax 3,652.49 Income Tax 4,727.33

No TFN Excess Contributions Tax

Excess Contributions Tax
Refund Excess Contributions

Division 293 Tax

Insurance Policy Premiums Paid 1,134.16

Management Fees Member Expenses

Benefits Paid/Transfers Out Superannuation Surcharge Tax

Internal Transfer Out

Closing balance at 30/06/2021 874,568.18

## **Members Statement**

### Joanne O'Brien

#### 1 / 1 Threlfall Avenue

Norwood, South Australia, 5067, Australia

		tai	

Date of Birth:

Age:
48

Tax File Number:
Provided

Date Joined Fund:
27/08/2009

Service Period Start Date:
06/06/1996

Date Left Fund:

Member Code: O'BJOA00001A
Account Start Date: 27/08/2009

Account Phase: Accumulation Phase

Account Description: Accumulation

Nominated Beneficiaries

N/A

Vested Benefits 490,290.61

Total Death Benefit 490,290.61

Current Salary 0.00
Previous Salary 0.00
Disability Benefit 0.00

#### Your Balance

Total Benefits 490,290.61

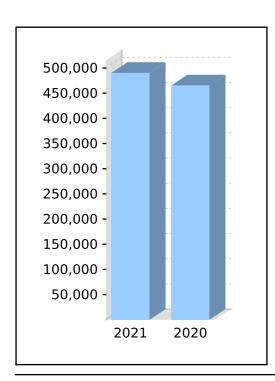
**Preservation Components** 

Preserved 490,290.61

Unrestricted Non Preserved Restricted Non Preserved

Tax Components

Tax Free 70,967.12 Taxable 419,323.49



### Your Detailed Account Summary

This Year
Opening balance at 01/07/2020 465,380.45

Increases to Member account during the period

Employer Contributions 10,530.67

Personal Contributions (Concessional)
Personal Contributions (Non Concessional)

Government Co-Contributions

Other Contributions

Proceeds of Insurance Policies

Transfers In

Net Earnings 19,334.26

Internal Transfer In

Decreases to Member account during the period

Pensions Paid

Contributions Tax 1,579.60 Income Tax 2,641.12

No TFN Excess Contributions Tax

Excess Contributions Tax
Refund Excess Contributions

Division 293 Tax

Insurance Policy Premiums Paid 734.05

Management Fees Member Expenses

Benefits Paid/Transfers Out Superannuation Surcharge Tax

Internal Transfer Out

Closing balance at 30/06/2021 490,290.61

# Joben Superannuation Fund Members Summary As at 30 June 2021

		Increases			Decreases					Decreases				
Opening Balances	Contributions	Transfers In	Net Earnings	Insurance Proceeds	Pensions Paid	Contributions Tax	Taxes Paid	Benefits Paid/ Transfers Out	Insurance Premiums	Member Expenses	Closing Balance			
Benjamin O'Brie	n (Age: 48)													
O'BBEN00001A -	Accumulation													
825,315.55	24,349.79		34,416.82			3,652.49	4,727.33		1,134.16		874,568.18			
825,315.55	24,349.79		34,416.82			3,652.49	4,727.33		1,134.16		874,568.18			
Joanne O'Brien	(Age: 48)													
O'BJOA00001A -	Accumulation													
465,380.45	10,530.67		19,334.26			1,579.60	2,641.12		734.05		490,290.61			
465,380.45	10,530.67		19,334.26			1,579.60	2,641.12		734.05		490,290.61			
1,290,696.00	34,880.46		53,751.08			5,232.09	7,368.45		1,868.21		1,364,858.79			

# 60400 - Bank Accounts

### 2021 Financial Year

Preparer Kelly Fu	Reviewer Kelly Fu	Status	<b>S</b> Completed	
Account Code	Description	CY Balance	LY Balance	Change
CBA10931611	CBA - Cash Investment Account ***1611	\$130,145.11	\$15,748.30	726.41%
	TOTAL	CY Balance	LY Balance	
		\$130,145.11	\$15,748.30	

### **Supporting Documents**

- O Bank Statement Report Report
- o 60400 CBA statements 2021.pdf

### **Standard Checklist**

- ☑ Attach Copies of Bank Statements
- ☑ Attach copy of Bank Statement Report
- ☑ Ensure all Balances match Statement Balances at June 30
- ☑ Ensure all Transactions have been entered

# **Bank Statement Report**

For The Period 01 July 2020 to 30 June 2021

**Chart Code:** 60400 / CBA10931611

Account Name: CBA - Cash Investment Account \*\*\*1611

**BSB and Account Number:** 065122 10931611

Opening Balance - Total Debits + Total Credits = Closing Balance

\$ 15,748.30 \$ 57,043.21 \$ 171,440.02 \$ 130,145.11

**Data Feed Used** 

**BGL Bank Data Service** 

Date	Description	Debit \$	Credit \$	Ledger Balance \$	Statement Balance	Variance
01/07/2020	Opening Balance	<b>*</b>	Ψ	15,748.30	•	<del>V</del>
01/07/2020	DEPOSIT INTEREST		0.32	15,748.62	15,748.62	
14/07/2020	NETBANK BPAY TAX OFFICE PAYMENTS	3,574.00		12,174.62	12,174.62	
29/07/2020	PC230720-159310902 SuperChoice P-L		11,147.92	23,322.54		
29/07/2020	PC230720-159310903 SuperChoice P-L		5,000.00	28,322.54	28,322.54	
30/07/2020	Transfer to CBA A- OBrien units	19,000.00		9,322.54		
30/07/2020	Transfer to CBA A- OBrien units		19,000.00	28,322.54	9,322.54	19,000.00
01/08/2020	DEPOSIT INTEREST		1.71	28,324.25	9,324.25	19,000.00
26/08/2020	PC200820-190548335 SuperChoice P-L		1,147.92	29,472.17		
26/08/2020	PC200820-190548341 SuperChoice P-L		475.00	29,947.17	10,947.17	19,000.00
01/09/2020	DEPOSIT INTEREST		0.27	29,947.44	10,947.44	19,000.00
30/09/2020	PC240920-110115363 SuperChoice P-L		1,147.92	31,095.36		
30/09/2020	PC240920-110115369 SuperChoice P-L		475.00	31,570.36	12,570.36	19,000.00
01/10/2020	DEPOSIT INTEREST		1.36	31,571.72	12,571.72	19,000.00
14/10/2020	NETBANK BPAY Audit Shield	370.00		31,201.72		
14/10/2020	NETBANK BPAY TAX OFFICE PAYMENTS	3,404.00		27,797.72	8,797.72	19,000.00
22/10/2020	LVPMPL LAS VEGAS PROPER		1,375.00	29,172.72	10,172.72	19,000.00

# **Bank Statement Report**

For The Period 01 July 2020 to 30 June 2021

Date	Description	Debit \$	Credit \$	Ledger Balance \$	Statement Balance	Variance \$
01/11/2020	DEPOSIT INTEREST	•	1.09	29,173.81	10,173.81	19,000.00
05/11/2020	PC301020-135871838 SuperChoice P-L		1,147.92	30,321.73		
05/11/2020	PC301020-135871844 SuperChoice P-L		475.00	30,796.73	11,796.73	19,000.00
14/11/2020	JoLife Transfer to xx2789	734.05		30,062.68		
14/11/2020	BenLife Transfer to xx2789	1,134.16		28,928.52	9,928.52	19,000.00
27/11/2020	PC231120-163079096 SuperChoice P-L		1,147.92	30,076.44		
27/11/2020	PC231120-163079102 SuperChoice P-L		475.00	30,551.44	11,551.44	19,000.00
01/12/2020	DEPOSIT INTEREST		0.63	30,552.07	11,552.07	19,000.00
02/12/2020	AWORefund SYBIZ SOFTWARE P		19,000.00	49,552.07		
02/12/2020	Transfer to CBA A- Units	500.00		49,052.07		
02/12/2020	Transfer to CBA A- Units		500.00	49,552.07		
02/12/2020	AWORefund SYBIZ SOFTWARE P	19,000.00		30,552.07	30,052.07	500.00
15/12/2020	AWOUnitSale SYBIZ SOFTWARE P (Auto reprocessed due to distribution entered / deleted on 30/06/2021)		35,500.00	66,052.07		
15/12/2020	AWOUnitSale SYBIZ SOFTWARE P (Auto reprocessed due to distribution entered / deleted on 30/06/2021)	500.00		65,552.07	65,552.07	
30/12/2020	PC221220-157699167 SuperChoice P-L		1,513.67	67,065.74		
30/12/2020	PC221220-157699173 SuperChoice P-L		626.05	67,691.79	67,691.79	
01/01/2021	DEPOSIT INTEREST		2.08	67,693.87	67,693.87	
19/01/2021	Transfer to other JOBESF42619	1,540.00		66,153.87	66,153.87	
20/01/2021	Transfer to other JOBESF42623	660.00		65,493.87	65,493.87	
24/01/2021	ATO006000014246927 ATO		659.69	66,153.56	66,153.56	

# **Bank Statement Report**

For The Period 01 July 2020 to 30 June 2021

Date	Description	Debit \$	Credit \$	Ledger Balance \$	Statement Balance	Variance \$
25/01/2021	PC190121-110101885 SuperChoice P-L	·	1,147.92	67,301.48	•	
25/01/2021	PC190121-110101891 SuperChoice P-L		475.00	67,776.48	67,776.48	
01/02/2021	DEPOSIT INTEREST		2.86	67,779.34	67,779.34	
15/02/2021	NETBANK BPAY TAX OFFICE PAYMENTS	3,404.00		64,375.34	64,375.34	
24/02/2021	PC180221-101483990 SuperChoice P-L		1,147.92	65,523.26		
24/02/2021	PC180221-101483996 SuperChoice P-L		475.00	65,998.26	65,998.26	
01/03/2021	DEPOSIT INTEREST		2.55	66,000.81	66,000.81	
25/03/2021	PC190321-191142263 SuperChoice P-L		1,147.92	67,148.73		
25/03/2021	PC190321-191142269 SuperChoice P-L		475.00	67,623.73	67,623.73	
29/03/2021	AWO SYBIZ SOFTWARE P		23,025.66	90,649.39	90,649.39	
01/04/2021	DEPOSIT INTEREST		2.91	90,652.30	90,652.30	
20/04/2021	NETBANK BPAY TAX OFFICE PAYMENTS	3,223.00		87,429.30	87,429.30	
29/04/2021	PC230421-176227777 SuperChoice P-L		1,147.92	88,577.22		
29/04/2021	PC230421-176227782 SuperChoice P-L		475.00	89,052.22	89,052.22	
01/05/2021	DEPOSIT INTEREST		3.68	89,055.90	89,055.90	
07/05/2021	PC030521-114379753 SuperChoice P-L		54.87	89,110.77	89,110.77	
28/05/2021	PC240521-158793817 SuperChoice P-L		1,147.92	90,258.69		
28/05/2021	PC240521-158793822 SuperChoice P-L		475.00	90,733.69	90,733.69	
01/06/2021	DEPOSIT INTEREST		3.79	90,737.48	90,737.48	
11/06/2021	AWODist SYBIZ SOFTWARE P		36,841.06	127,578.54	127,578.54	
28/06/2021	PC220621-114690787 SuperChoice P-L		1,356.92	128,935.46		

# **Bank Statement Report**

For The Period 01 July 2020 to 30 June 2021

Date	Description	Debit \$	Credit \$	Ledger Balance \$	Statement Balance \$	Variance \$
28/06/2021	PC220621-114690792 SuperChoice P-L		574.75	129,510.21	129,510.21	
29/06/2021	final LVP LAS VEGAS PROPER		634.90	130,145.11	130,145.11	
30/06/2021	CLOSING BALANCE			130,145.11	130,145.11	
		57,043.21	171,440.02			



երրեկ|||ս|||կլ<sub>այ</sub>լերր<sub>թ</sub>վե

047

THE TRUSTEE
UNIT 1 1 THRELFALL AVE
NORWOOD SA 5067

# Your Statement

 Statement 36
 (Page 1 of 1)

 Account Number
 06 5122 10931611

 Statement Period
 29 Jun 2021 - 30 Jun 2021

 Closing Balance
 \$130,145.11 CR

 Enquiries
 13 1998

(24 hours a day, 7 days a week)



# **Direct Investment Account**

If this account has an attached overdraft limit or facility and we send you a statement every 4 or 6 months, we will update your statement preference to every 3 months as part of changes made to the new Banking Code of Practice from 1 July 2019.

Your SMSF Commonwealth Direct Investment Account specifically designed for your Self Managed Super Fund can grow your savings while you plan your next investment. Earn a competitive rate of interest on balances over \$10,000. You can enjoy instant access to your money through ATMs, NetBank, EFTPOS, telephone banking and bank branches.

Name: JOBEN SUPER PTY LTD ITF

JOBEN SUPERANNUATION FUND

Note: Have you checked your statement today? It's easy to find out more information about each of your

transactions by logging on to the CommBank App or NetBank. Should you have any questions on fees or see an error please contact us on the details above. Cheque proceeds are available when

cleared.

The date of transactions shown here may be different on your other transaction lists (for example, the transaction list that appears on the CommBank app).

Date Transaction	n			Debit	Credit	Balance
29 Jun 2021 OPENIN	G BALANCE					<b>\$129,510.21</b> CR
29 Jun Direct Credit 4 final LVP	121520 LAS VEGAS PROPER	₹			634.90	\$130,145.11 CR
30 Jun 2021 CLOSINO	G BALANCE					\$130,145.11 CR
	Opening balance	- Total debi	ts +	Total cr	edits =	Closing balance
	\$129 510 21 CB		Vil	\$6	34 90	\$130 145 11 CB

Your Credit Interest Rate Summary							
Date	Balance	Standard Credit Interest Rate (p.a.)					
30 Jun	Less than \$10,000.00 \$10,000.00 and over	0.00% 0.05%					

Note. Interest rates are effective as at the date shown but are subject to change.



երրեկյյոյյիկյուն-իրբե

047

THE TRUSTEE
UNIT 1 1 THRELFALL AVE
NORWOOD SA 5067

# Your Statement

Statement 35 (Page 1 of 2)

**Account Number** 06 5122 10931611

Statement

**Period** 25 Feb 2021 - 28 Jun 2021

Closing Balance \$129,510.21 CR

Enquiries 13 1998

(24 hours a day, 7 days a week)



# **Direct Investment Account**

If this account has an attached overdraft limit or facility and we send you a statement every 4 or 6 months, we will update your statement preference to every 3 months as part of changes made to the new Banking Code of Practice from 1 July 2019.

Your SMSF Commonwealth Direct Investment Account specifically designed for your Self Managed Super Fund can grow your savings while you plan your next investment. Earn a competitive rate of interest on balances over \$10,000. You can enjoy instant access to your money through ATMs, NetBank, EFTPOS, telephone banking and bank branches.

Name: JOBEN SUPER PTY LTD ITF

JOBEN SUPERANNUATION FUND


Note: Have you checked your statement today? It's easy to find out more information about each of your

transactions by logging on to the CommBank App or NetBank. Should you have any questions on fees or see an error please contact us on the details above. Cheque proceeds are available when

cleared.

The date of transactions shown here may be different on your other transaction lists (for example, the transaction list that appears on the CommBank app).

Date	Transaction	Debit	Credit	Balance
25 Feb	2021 OPENING BALANCE			<b>\$65,998.26</b> CR
01 Mar	Credit Interest		2.55	\$66,000.81 CR
25 Mar	Direct Credit 481471 SuperChoice P/L PC190321-191142269		475.00	\$66,475.81 CR
25 Mar	Direct Credit 481471 SuperChoice P/L PC190321-191142263		1,147.92	\$67,623.73 CR
29 Mar	Direct Credit 301500 SYBIZ SOFTWARE P AWO		23,025.66	\$90,649.39 CR
01 Apr	Credit Interest		2.91	\$90,652.30 CR
20 Apr	TAX OFFICE PAYMENTS NetBank BPAY 75556 973021286886560	3,223.00		\$87,429.30 CR
29 Apr	Direct Credit 481471 SuperChoice P/L PC230421-176227782		475.00	\$87,904.30 CR
29 Apr	Direct Credit 481471 SuperChoice P/L PC230421-176227777		1,147.92	\$89,052.22 CR
01 May	Credit Interest		3.68	\$89,055.90 CR
07 May	Direct Credit 481471 SuperChoice P/L PC030521-114379753		54.87	\$89,110.77 CR
28 May	Direct Credit 481471 SuperChoice P/L PC240521-158793822		475.00	\$89,585.77 CR



Date	Transaction		Debit	Credit	Balance
28 May	/ Direct Credit 481471 SuperChoice P/L PC240521-158793817			1,147.92	\$90,733.69 CR
01 Jun	Credit Interest			3.79	\$90,737.48 CR
11 Jun	Direct Credit 301500 SYBIZ SOFTWARE P AWODist			36,841.06	\$127,578.54 CR
28 Jun	Direct Credit 481471 SuperChoice P/L PC220621-114690787			1,356.92	\$128,935.46 CR
28 Jun	Direct Credit 481471 SuperChoice P/L PC220621-114690792			574.75	\$129,510.21 CR
28 Jun	2021 CLOSING BALANCE				\$129,510.21 CR
	Ononing halance	Total debite	Total	wadita -	Clasing balance

Opening balance	-	Total debits	+	Total credits	=	Closing balance
\$65,998.26 CR		\$3,223.00		\$66,734.95		\$129,510.21 CR

#### **Your Credit Interest Rate Summary Date Balance** Standard Credit Interest Rate (p.a.) 28 Jun Less than \$10,000.00 0.00% \$10,000.00 and over 0.05%

Note. Interest rates are effective as at the date shown but are subject to change.



# երկեկ|||ս|||կլույերկլթիե

047

THE TRUSTEE
UNIT 1 1 THRELFALL AVE
NORWOOD SA 5067

# Your Statement

Statement 34 (Page 1 of 3)

**Account Number** 06 5122 10931611

Statement

**Period** 25 Aug 2020 - 24 Feb 2021

Closing Balance \$65,998.26 CR

Enquiries 13 1998

(24 hours a day, 7 days a week)



# **Direct Investment Account**

If this account has an attached overdraft limit or facility and we send you a statement every 4 or 6 months, we will update your statement preference to every 3 months as part of changes made to the new Banking Code of Practice from 1 July 2019.

Your SMSF Commonwealth Direct Investment Account specifically designed for your Self Managed Super Fund can grow your savings while you plan your next investment. Earn a competitive rate of interest on balances over \$10,000. You can enjoy instant access to your money through ATMs, NetBank, EFTPOS, telephone banking and bank branches.

Name: JOBEN SUPER PTY LTD ITF

JOBEN SUPERANNUATION FUND


Note: Have you checked your statement today? It's easy to find out more information about each of your

transactions by logging on to the CommBank App or NetBank. Should you have any questions on fees or see an error please contact us on the details above. Cheque proceeds are available when

cleared.

The date of transactions shown here may be different on your other transaction lists (for example, the transaction list that appears on the CommBank app).

Date	Transaction	Debit	Credit	Balance
25 Aug	2020 OPENING BALANCE			<b>\$9,324.25</b> CR
26 Aug	Direct Credit 481471 SuperChoice P/L PC200820-190548341		475.00	\$9,799.25 CR
26 Aug	Direct Credit 481471 SuperChoice P/L PC200820-190548335		1,147.92	\$10,947.17 CR
01 Sep	Credit Interest		0.27	\$10,947.44 CR
30 Sep	Direct Credit 481471 SuperChoice P/L PC240920-110115363		1,147.92	\$12,095.36 CR
30 Sep	Direct Credit 481471 SuperChoice P/L PC240920-110115369		475.00	\$12,570.36 CR
01 Oct	Credit Interest		1.36	\$12,571.72 CR
14 Oct	Audit Shield NetBank BPAY 253575 404251210868923	370.00		\$12,201.72 CR
14 Oct	TAX OFFICE PAYMENTS NetBank BPAY 75556 001973021286885160	3,404.00		\$8,797.72 CR
22 Oct	Direct Credit 421520 LAS VEGAS PROPER LVPMPL		1,375.00	\$10,172.72 CR
01 Nov	Credit Interest		1.09	\$10,173.81 CR
05 Nov	Direct Credit 481471 SuperChoice P/L PC301020-135871838		1,147.92	\$11,321.73 CR



Date	Transaction	Debit	Credit	Balance
05 Nov	Direct Credit 481471 SuperChoice P/L PC301020-135871844		475.00	\$11,796.73 CR
14 Nov	Transfer to xx2789 NetBank BenLife	1,134.16		\$10,662.57 CF
4 Nov	Transfer to xx2789 NetBank JoLife	734.05		\$9,928.52 CF
27 Nov	Direct Credit 481471 SuperChoice P/L PC231120-163079096		1,147.92	\$11,076.44 CF
7 Nov	Direct Credit 481471 SuperChoice P/L PC231120-163079102		475.00	\$11,551.44 CF
)1 Dec	Credit Interest		0.63	\$11,552.07 CF
)2 Dec	Transfer to CBA A/c NetBank Units	500.00		\$11,052.07 CF
)2 Dec	Direct Credit 301500 SYBIZ SOFTWARE P AWORefund		19,000.00	\$30,052.07 CF
5 Dec	Direct Credit 301500 SYBIZ SOFTWARE P AWOUnitSale		35,500.00	\$65,552.07 CF
30 Dec	Direct Credit 481471 SuperChoice P/L PC221220-157699173		626.05	\$66,178.12 CF
30 Dec	Direct Credit 481471 SuperChoice P/L PC221220-157699167		1,513.67	\$67,691.79 CF
)1 Jan	Credit Interest		2.08	\$67,693.87 CF
9 Jan	Transfer to other Bank NetBank JOBESF42619	1,540.00		\$66,153.87 CF
20 Jan	Transfer to other Bank NetBank JOBESF42623	660.00		\$65,493.87 CF
24 Jan	Direct Credit 012721 ATO ATO006000014246927		659.69	\$66,153.56 CF
25 Jan	Direct Credit 481471 SuperChoice P/L PC190121-110101891		475.00	\$66,628.56 CF
25 Jan	Direct Credit 481471 SuperChoice P/L PC190121-110101885		1,147.92	\$67,776.48 CF
01 Feb	Credit Interest		2.86	\$67,779.34 CF
15 Feb	TAX OFFICE PAYMENTS NetBank BPAY 75556 973021286886560	3,404.00		\$64,375.34 CF
24 Feb	Direct Credit 481471 SuperChoice P/L PC180221-101483996		475.00	\$64,850.34 CF
24 Feb	Direct Credit 481471 SuperChoice P/L PC180221-101483990		1,147.92	\$65,998.26 CF
– .	2021 CLOSING BALANCE			\$65,998.26 CR

Opening balance	-	Total debits	+	Total credits	=	Closing balance
\$9.324.25 CB		\$11.746.21		\$68,420,22		\$65,998,26 CR



երրեկյյոյյի<sub>նույ</sub>երր<sub>ու</sub>իւ

047

THE TRUSTEE
UNIT 1 1 THRELFALL AVE
NORWOOD SA 5067

# Your Statement

 Statement 33
 (Page 1 of 2)

 Account Number
 06 5122 10931611

 Statement Period
 1 Jul 2020 - 24 Aug 2020

 Closing Balance
 \$9,324.25 CR

 Enquiries
 13 1998

 (24 hours a day, 7 days a week)



# **Direct Investment Account**

If this account has an attached overdraft limit or facility and we send you a statement every 4 or 6 months, we will update your statement preference to every 3 months as part of changes made to the new Banking Code of Practice from 1 July 2019.

Your SMSF Commonwealth Direct Investment Account specifically designed for your Self Managed Super Fund can grow your savings while you plan your next investment. Earn a competitive rate of interest on balances over \$10,000. You can enjoy instant access to your money through ATMs, NetBank, EFTPOS, telephone banking and bank branches.

Name: JOBEN SUPER PTY LTD ITF

JOBEN SUPERANNUATION FUND

\$15,748.30 CR

Note: Have you checked your statement today? It's easy to find out more information about each of your

transactions by logging on to the CommBank App or NetBank. Should you have any questions on fees or see an error please contact us on the details above. Cheque proceeds are available when

cleared.

The date of transactions shown here may be different on your other transaction lists (for example, the transaction list that appears on the CommBank app).

Date	Transaction	Debit	Credit	Balance
01 Jul	2020 OPENING BALANCE			\$15,748.30 CR
01 Jul	CREDIT INTEREST EARNED on this account to June 30, 2020 is \$64.56			
01 Jul	Credit Interest		0.32	\$15,748.62 CR
14 Jul	TAX OFFICE PAYMENTS NetBank BPAY 75556 973021286886560	3,574.00		\$12,174.62 CR
29 Jul	Direct Credit 481471 SuperChoice P/L PC230720-159310902		11,147.92	\$23,322.54 CR
29 Jul	Direct Credit 481471 SuperChoice P/L PC230720-159310903		5,000.00	\$28,322.54 CR
30 Jul	Transfer to CBA A/c CommBank app OBrien units	19,000.00		\$9,322.54 CR
01 Aug	Credit Interest		1.71	\$9,324.25 CR
24 Aug	2020 CLOSING BALANCE			\$9,324.25 CR
	Opening balance - To	otal debits + Total	credits =	Closing balance

\$22,574.00

\$16,149.95

\$9,324.25 CR

# 61800 - Distributions Receivable

### 2021 Financial Year

Preparer Kelly Fu	Reviewer Kelly Fu	Status	<b>Completed</b>	
Account Code	Description	CY Balance	LY Balance	Change
AWO.AX	Awo Unit Trust	\$149,789.28	\$138,942.00	7.81%
	TOTAL	CY Balance	LY Balance	
		\$149,789.28	\$138,942.00	

### **Supporting Documents**

- O General Ledger Report
- o 23800, 61800 AWO Distribution Income 2021.pdf

### **Standard Checklist**

Review aging of amounts receivable and comment on any delay in payment.

# **General Ledger**

As at 30 June 2021

Transaction Date	Description	Units	Debit	Credit	Balance \$
Distributions R	eceivable (61800)				
Awo Unit Trus	st (AWO.AX)				
01/07/2020	Opening Balance				138,942.00 DR
29/03/2021	AWO SYBIZ SOFTWARE P			23,025.66	115,916.34 DR
11/06/2021	AWODist SYBIZ SOFTWARE P			36,841.06	79,075.28 DR
30/06/2021			70,714.00		149,789.28 DR
			70,714.00	59,866.72	149,789.28 DR

Total Debits: 70,714.00

Total Credits: 59,866.72

### AWO UNIT TRUST ABN 78 579 685 229

# NOTES TO THE FINANCIAL STATEMENTS FOR THE YEAR ENDED 30 JUNE 2021

			2021 \$	2020 \$
4	Property, plant and equipment Plant and equipment Less accumulated depreciation Total property, plant and equipment	nent _	96,000 75,251 20,749	96,000 71,589 24,411
5	Loans from directors: Current Ben O'Brien	=		70,000
6	Unit holders:			
	Joben Superannuation Fund			
	Opening balance		139,166	115,672
		\$70,490 + \$224(LY distn diff.)		- , -
	Add: Distribution of profit for the year	= \$70,714 2021 Distribution Income	70,490	73,494
	,		209,656	189,166
	Less:		50.007	50,000
	Drawings  Balance at end of financial year	_	59,867 149,789	50,000 139,166
	·	_	143,703	109,100
	Argy Superannuation Fund			
	Opening balance		139,166	115,672
	Add: Distribution of profit for the year	_	70,490 209,656	73,494 189,166
	Less:		_55,555	
	Drawings	_	59,867	50,000
	Balance at end of financial year	_	149,789	139,166
	Whalley Superannuation Fund			
	Opening balance		129,509	65,672
	Add: Distribution of profit for the year	_	70,489 199,998	63,838 129,510
	Less:		199,990	129,510
	Drawings	_	52,000	
	Balance at end of financial year		147,998	129,510
	Total of unit holders current acc	ounts =	447,576	407,842
		-		

57	Statement	οf	distrib	ution

Statement of distribution					
<b>Beneficiary</b> Title					
Surname or family name					
Given names					
Name	Joben Superannuation Fund				
Business address	43 Fullarton Road				
	Suburb Kent Town State SA P/C 5067				
	Suburb Kent Town State SA P/C 5067  Country - if not Australia				
Tour file and a second (TEN)					
Tax file number (TFN)	Date of birth				
Entity code S - Self-managed superannuation fund					
Assessment calculation code V 3	5				
Share of income of the trust estate W	\$63,862 Share of credit for tax withheld from				
	payments from closely held trusts where TFN not quoted				
Share of foreign resident withholding (excluding capital gains) credit	Net capital gain distributed				
Share of Australian franking credits from a New Zealand franking company	Capital gains non-concessional MIT income				
Share of primary production income A	Total capital gains excluded from non- concessional MIT income				
Primary production non-concessional MIT income	Share of credit for foreign resident capital gains withholding amounts				
Primary production excluded from non-concessional MIT income	Share of attributed foreign income G				
Share of net other non-primary production income	\$63,862 Share of other foreign source income H				
Share of non-primary production non-concessional MIT income					
Total non-primary production excluded from non-concessional MIT income	Share of National rental affordability scheme tax offset				
Share of ABN credit	Share of exploration credits tax offset M				
Franked distribution U	Early stage investor in venture capital limited partnerships tax offset				
Share of franking credit D	Early stage investor in innovation companies tax offset				
Share of TFN credit	Eligible income C1				
Small business income tax offset informati	ion Non-resident beneficiary additional information				
Share of net small business income Y	Section 98(3) amount				
TB statement information	Section 98(4) amount				
	Annual Trustee Payment report information				
Tax preferred amounts	Distribution from ordinary or statutory income during the year				
Untaxed part of share of net income Q	Total TFN amounts withheld from payments				

# 77800 - Shares in Unlisted Private Companies (Australian)

### 2021 Financial Year

Preparer Kelly Fu Reviewer Kelly Fu Status Completed

Account Code	Description	CY Units	CY Balance	LY Units	LY Balance	Change
LVP	Las Vegas Properties Pty Ltd	25.000000	\$25.00	25.000000	\$25.00	0%
LVPM3	Las Vegas Properties Management Pty Ltd	25.000000	\$25.00	25.000000	\$206.39	(87.89)%

TOTAL	CY Units	CY Balance	LY Units	LY Balance
	50.000000	\$50.00	50.000000	\$231.39

### **Supporting Documents**

• Investment Movement Report Report

### **Standard Checklist**

- ☑ Attach copies of Statements and Source Documentation
- ✓ Attach Investment Movement Report
- ☑ Ensure all Investments are valued correctly at June 30
- ☑ Ensure the investment is in accordance with the Fund's investment strategy
- ☑ Ensure the investment is in accordance with the SIS Act

### **Notes**

## Kelly Fu

### Note | LVP

2021 Financial Reports was not prepared due to no transactions.

Note | LVPM3

2021 Financial Reports - \$1 /share

08/02/2022 15:25

08/02/2022 15:25

# **Investment Movement Report**

As at 30 June 2021

Investment	Opening B	alance	Additio	ns		Disposals			Closing Balance		
	Units	Cost	Units	Cost	Units	Cost	Accounting Profit/(Loss)	Units	Cost	Market Value	
Bank Accounts											
CBA - Cash In	nvestment Accou	unt ***1611									
		15,748.30		171,440.02		(57,043.21)			130,145.11	130,145.11	
		15,748.30		171,440.02		(57,043.21)			130,145.11	130,145.11	
Shares in Unliste	ed Private Com	panies (Australian)									
LVPM3 - Las \	Vegas Propertie	s Management Pty Ltd									
	25.00	25.00						25.00	25.00	25.00	
LVP - Las Veg	gas Properties P	ty Ltd									
	25.00	25.00						25.00	25.00	25.00	
		50.00							50.00	50.00	
Units in Unlisted	Unit Trusts (A	ustralian)									
AWO.AX - Aw	o Unit Trust										
	806,666.00	806,666.28			(35,000.00)	(35,000.28)	(0.28)	771,666.00	771,666.00	1,124,085.86	
		806,666.28				(35,000.28)	(0.28)		771,666.00	1,124,085.86	
		822,464.58		171,440.02		(92,043.49)	(0.28)		901,861.11	1,254,280.97	

# 78400 - Units in Unlisted Unit Trusts (Australian)

### 2021 Financial Year

Preparer Kelly Fu

	<b>-</b>		.ey . c	Синис		
Account Code	Description	CY Units	CY Balance	LY Units	LY Balance	Change
AWO.AX	Awo Unit Trust	771666.000000	\$1,124,085.86	806666.000000	\$1,175,312.36	(4.36)%
			CV		LV	

Status Completed

Reviewer Kelly Fu

TOTAL	CY Units	CY Balance	LY Units	LY Balance
	771666.000000	\$1,124,085.86	806666.000000	\$1,175,312.36

### **Supporting Documents**

- O Investment Movement Report Report
- o 78400 AWO Unit Trust holding balance at 30.6.2021.pdf

#### **Standard Checklist**

- ☑ Attach copies of Statements and Source Documentation
- ☑ Attach Investment Movement Report
- ☑ Ensure all Investments are valued correctly at June 30
- ☑ Ensure the investment is in accordance with the Fund's investment strategy
- ☑ Ensure the investment is in accordance with the SIS Act

# **Investment Movement Report**

As at 30 June 2021

Investment	Opening B	alance	Additio	ns		Disposals			Closing Balance		
	Units	Cost	Units	Cost	Units	Cost	Accounting Profit/(Loss)	Units	Cost	Market Value	
Bank Accounts											
CBA - Cash In	nvestment Accou	unt ***1611									
		15,748.30		171,440.02		(57,043.21)			130,145.11	130,145.11	
		15,748.30		171,440.02		(57,043.21)			130,145.11	130,145.11	
Shares in Unliste	ed Private Com	panies (Australian)									
LVPM3 - Las \	Vegas Propertie	s Management Pty Ltd									
	25.00	25.00						25.00	25.00	25.00	
LVP - Las Veg	gas Properties P	ty Ltd									
	25.00	25.00						25.00	25.00	25.00	
		50.00							50.00	50.00	
Units in Unlisted	Unit Trusts (A	ustralian)									
AWO.AX - Aw	o Unit Trust										
	806,666.00	806,666.28			(35,000.00)	(35,000.28)	(0.28)	771,666.00	771,666.00	1,124,085.86	
		806,666.28				(35,000.28)	(0.28)		771,666.00	1,124,085.86	
		822,464.58		171,440.02		(92,043.49)	(0.28)		901,861.11	1,254,280.97	

# **AWO UNIT TRUST ABN** 78 579 685 229

### BALANCE SHEET AS AT 30 JUNE 2021

	Note	2021 \$	2020 \$
CURRENT ASSETS			
Cash at bank		9,879	42,377
Cash on hand	_	10	10
	_	9,889	42,387
FIXED ASSETS	_		_
43 Fullarton Road		3,825,589	3,825,590
Plant and equipment	4 _	20,749	24,411
		3,846,338	3,850,001
TOTAL ASSETS	_	3,856,227	3,892,388
CURRENT LIABILITIES			
Loans from directors	5	-	70,000
Unit holders current accounts	6	447,576	407,842
Revenue in advance		25,774	25,774
Other creditors		3,761	5,144
Accrued charges	_	-	5,274
Good and services tax	7 _	6,774	7,012
	_	483,885	521,046
TOTAL LIABILITIES		483,885	521,046
NET ASSETS	=	3,372,342	3,371,342
TRUST FUNDS			
Settled sum		10	10
Issued units	8	2,315,000	2,314,000
Asset revaluation reserve	_	1,057,332	1,057,332
TOTAL TRUST FUNDS	_	3,372,342	3,371,342

\$3,372,342 / 2,315,000units =\$1.4567 /units \$1.4567 x 771,666 = \$1,124,085.86

The accompanying notes form part of these financial statements.

### AWO UNIT TRUST ABN 78 579 685 229

# NOTES TO THE FINANCIAL STATEMENTS FOR THE YEAR ENDED 30 JUNE 2021

		2021 \$	2020 \$
7	Good and services tax: GST payable Input tax credit	7,734 (960) 6,774	7,732 (720) 7,012
8	Issued units: Joben Superannuation Fund Argy Superannuation Fund Whalley Superannuation Fund	771,666 771,667 771,667 2,315,000	806,666 806,667 700,667 2,314,000

# 85000 - Income Tax Payable/Refundable

### 2021 Financial Year

Preparer Kelly Fu	Reviewer Kelly Fu	Status Completed			
Account Code	Description	CY Balance	LY Balance	Change	
85000	Income Tax Payable/Refundable	(\$625.48)	\$918.69	(168.08)%	
	TOTAL	CY Balance	LY Balance		
		(\$625.48)	\$918.69		

### **Supporting Documents**

- O Tax Reconciliation Report Report
- O Non Deductible Expense Reconciliation Report
- Exempt Pension Reconciliation (Report)
- O Statement of Taxable Income Report
- o 85000 ATO ITC, PAYGI total 2021.pdf

### **Standard Checklist**

- ☐ Attach Actuarial Certificate (if applicable)
- ☐ Attach any other Tax reconciliations
- ☐ Attach copy of Exempt Pension Reconciliation (if applicable)
- ☐ Attach copy of Non Deductible Expense Reconciliation (if applicable)
- ☑ Attach copy of Statement of Taxable Income
- ☑ Attach copy of Tax Reconciliation Report
- ☑ Confirm Transactions in ATO Portal

# **Exempt Current Pension Income Reconciliation**

For The Period 01 July 2020 - 30 June 2021

	Date	Account Code	Account Description	Taxable Amount	Actuary/Pool %	Exempt Amount
Segment - 01 July 2020 to 3	0 June 2021					
Label C						
	01/07/2020	25000/CBA10931611	CBA - Cash Investment Account ***1611	0.32		
	01/08/2020	25000/CBA10931611	CBA - Cash Investment Account ***1611	1.71		
	01/09/2020	25000/CBA10931611	CBA - Cash Investment Account ***1611	0.27		
	01/10/2020	25000/CBA10931611	CBA - Cash Investment Account ***1611	1.36		
	01/11/2020	25000/CBA10931611	CBA - Cash Investment Account ***1611	1.09		
	01/12/2020	25000/CBA10931611	CBA - Cash Investment Account ***1611	0.63		
	01/01/2021	25000/CBA10931611	CBA - Cash Investment Account ***1611	2.08		
	01/02/2021	25000/CBA10931611	CBA - Cash Investment Account ***1611	2.86		
	01/03/2021	25000/CBA10931611	CBA - Cash Investment Account ***1611	2.55		
	01/04/2021	25000/CBA10931611	CBA - Cash Investment Account ***1611	2.91		
	01/05/2021	25000/CBA10931611	CBA - Cash Investment Account ***1611	3.68		
	01/06/2021	25000/CBA10931611	CBA - Cash Investment Account ***1611	3.79		
			Total	23.25	0.000 %	0.00
Label K						
	29/06/2021	23900/LVP	Las Vegas Properties Pty Ltd	634.90		
			Total	634.90	0.000 %	0.00
Label L						
	29/06/2021	23900/LVP	Las Vegas Properties Pty Ltd	240.82		
			Total	240.82	0.000 %	0.00
Label M						
	30/06/2021	23800/AWO.AX	Awo Unit Trust	63,862.00		
	30, 33, 232 1			33,332.33		

## **Exempt Current Pension Income Reconciliation**

Label M	Date	Account Code	Account Description		Taxable Amount	Actuary/Pool %	Exempt Amount
				Total	63,862.00	0.000 %	0.00
						Total Segment ECPI*	0.00
					SMSF A	nnual Return Rounding	0.00
						Total ECPI	0.00

<sup>\*</sup> Total Segment ECPI does not include ECPI amounts from Label A. The total ECPI from Label A is shown separately at the start of the report.

# **Pension Non Deductible Expense Report**

	Date	Account Code	Account Description	Amount	Expense %	Deductible	Non Deductible
Segment - 01 July 2020 to	30 June 2021						
Label F							
	14/11/2020	39000/O'BJOA00001A	(Life Insurance Premiums) O'Brien, Joanne - Accumulation (Accumul	734.05			
	14/11/2020	39000/O'BBEN00001A	(Life Insurance Premiums) O'Brien, Benjamin - Accumulation (Accum	1,134.16			
			Total	1,868.21	0.000 %	1,868.21	0.00
Label H							
	20/01/2021	30700	Auditor's Remuneration	660.00			
			Total	660.00	0.000 %	660.00	0.00
<u>Label J</u>							
	14/10/2020	38000	Insurance	370.00			
	19/01/2021	30100	Accountancy Fees	1,540.00			
			Total	1,910.00	0.000 %	1,910.00	0.00
	24/01/2021	30400	ATO Supervisory Levy	259.00			
			Total	259.00	0.000 %	259.00	0.00
					Label Total	2,169.00	0.00
				Total Sec	gment Expenses	4,697.21	0.00

# **Pension Non Deductible Expense Report**

Date	Account Code	Account Description	Amount	Expense %	Deductible	Non Deductible
				Total Expenses * 4,697.		0.00

<sup>\*</sup> General expense percentage - 0.000 %

<sup>\*</sup> Investment expense percentage - 0.000 %

## **Statement of Taxable Income**

	2021 \$
Benefits accrued as a result of operations	86,522.51
Less	
Realised Accounting Capital Gains	(0.28)
Accounting Trust Distributions	72,089.00
	72,088.72
Add	
Decrease in MV of investments	16,407.61
Franking Credits	240.82
Taxable Trust Distributions	63,862.00
	80,510.43
SMSF Annual Return Rounding	(2.22)
Taxable Income or Loss	94,942.00
Income Tax on Taxable Income or Loss	14,241.30
Less	
Franking Credits	240.82
CURRENT TAX OR REFUND	14,000.48
Supervisory Levy	259.00
Income Tax Instalments Paid	(13,375.00)
AMOUNT DUE OR REFUNDABLE	884.48
AMOUNT DOE ON NEI ONDADLE	

# **Tax Reconciliation Report**

Account Name	Account Code	Date	Tax Return Label
			C - Income - Gross interest
CBA - Cash Investment Account ***1611	25000/CBA10931611	01/07/2020	
CBA - Cash Investment Account ***1611	25000/CBA10931611	01/08/2020	
CBA - Cash Investment Account ***1611	25000/CBA10931611	01/09/2020	
CBA - Cash Investment Account ***1611	25000/CBA10931611	01/10/2020	
CBA - Cash Investment Account ***1611	25000/CBA10931611	01/11/2020	
CBA - Cash Investment Account ***1611	25000/CBA10931611	01/12/2020	
CBA - Cash Investment Account ***1611	25000/CBA10931611	01/01/2021	
CBA - Cash Investment Account ***1611	25000/CBA10931611	01/02/2021	
CBA - Cash Investment Account ***1611	25000/CBA10931611	01/03/2021	
CBA - Cash Investment Account ***1611	25000/CBA10931611	01/04/2021	
CBA - Cash Investment Account ***1611	25000/CBA10931611	01/05/2021	
CBA - Cash Investment Account ***1611	25000/CBA10931611	01/06/2021	
			Sub-Total
			Ignore Cents
			Total
			K - Franked dividend amount
Las Vegas Properties Pty Ltd	23900/LVP	29/06/2021	
			Sub-Total
			Ignore Cents
			Total
			L - Income - Dividend franking credit
Las Vegas Properties Pty Ltd	23900/LVP	29/06/2021	
			Sub-Total
			Ignore Cents
			Total
			M - Gross trust distributions
Awo Unit Trust	23800/AWO.AX	30/06/2021	0.1.7.4.1
			Sub-Total
			Ignore Cents Total
(Contributions) O'Brien, Benjamin -	24200/O'BBEN00001A	29/07/2020	R1 - Assessable employer contribution
(Contributions) O'Brien, Joanne -	24200/O'BJOA00001A	29/07/2020	
(Contributions) O'Brien, Benjamin -	24200/O'BBEN00001A	26/08/2020	
Accumulation (Accumulation)			
	CBA - Cash Investment Account ***1611 CBA - Cash Investment Account **	25000/CBA10931611	01/07/2020 25000/CBA10931611 CBA - Cash Investment Account ***1611 01/08/2020 25000/CBA10931611 CBA - Cash Investment Account ***1611 01/09/2020 25000/CBA10931611 CBA - Cash Investment Account ***1611 01/10/2020 25000/CBA10931611 CBA - Cash Investment Account ***1611 01/11/2020 25000/CBA10931611 CBA - Cash Investment Account ***1611 01/12/2020 25000/CBA10931611 CBA - Cash Investment Account ***1611 01/02/2021 25000/CBA10931611 CBA - Cash Investment Account ***1611 01/02/2021 25000/CBA10931611 CBA - Cash Investment Account ***1611 01/03/2021 25000/CBA10931611 CBA - Cash Investment Account ***1611 01/03/2021 25000/CBA10931611 CBA - Cash Investment Account ***1611 01/05/2021 25000/CBA10931611 CBA - Cash Investment Account ***1611 01/05/2021 25000/CBA10931611 CBA - Cash Investment Account ***1611 01/06/2021 23900/LVP Las Vegas Properties Pty Ltd  29/06/2021 23900/LVP Las Vegas Properties Pty Ltd  29/06/2021 23900/LVP Las Vegas Properties Pty Ltd  (Contributions) O'Brien, Benjamin - Accumulation (Accumulation) (Contributions) O'Brien, Jagane - Accumulation (Accumulation)

# **Tax Reconciliation Report**

Tax Return Label	Date	Account Code	Account Name	Amoun
R1 - Assessable employer contributi	ons			
	30/09/2020	24200/O'BBEN00001A	(Contributions) O'Brien, Benjamin - Accumulation (Accumulation)	1,147.9
	30/09/2020	24200/O'BJOA00001A	(Contributions) O'Brien, Joanne - Accumulation (Accumulation)	475.0
	05/11/2020	24200/O'BBEN00001A	(Contributions) O'Brien, Benjamin - Accumulation (Accumulation)	1,147.9
	05/11/2020	24200/O'BJOA00001A	(Contributions) O'Brien, Joanne - Accumulation (Accumulation)	475.0
	27/11/2020	24200/O'BBEN00001A	(Contributions) O'Brien, Benjamin - Accumulation (Accumulation)	1,147.9
	27/11/2020	24200/O'BJOA00001A	(Contributions) O'Brien, Joanne - Accumulation (Accumulation)	475.0
	30/12/2020	24200/O'BBEN00001A	(Contributions) O'Brien, Benjamin - Accumulation (Accumulation)	1,513.6
	30/12/2020	24200/O'BJOA00001A	(Contributions) O'Brien, Joanne - Accumulation (Accumulation)	626.0
	25/01/2021	24200/O'BJOA00001A	(Contributions) O'Brien, Joanne - Accumulation (Accumulation)	475.0
	25/01/2021	24200/O'BBEN00001A	(Contributions) O'Brien, Benjamin - Accumulation (Accumulation)	1,147.9
	24/02/2021	24200/O'BJOA00001A	(Contributions) O'Brien, Joanne - Accumulation (Accumulation)	475.0
	24/02/2021	24200/O'BBEN00001A	(Contributions) O'Brien, Benjamin - Accumulation (Accumulation)	1,147.9
	25/03/2021	24200/O'BJOA00001A	(Contributions) O'Brien, Joanne - Accumulation (Accumulation)	475.0
	25/03/2021	24200/O'BBEN00001A	(Contributions) O'Brien, Benjamin - Accumulation (Accumulation)	1,147.9
	29/04/2021	24200/O'BJOA00001A	(Contributions) O'Brien, Joanne - Accumulation (Accumulation)	475.0
	29/04/2021	24200/O'BBEN00001A	(Contributions) O'Brien, Benjamin - Accumulation (Accumulation)	1,147.9
	07/05/2021	24200/O'BJOA00001A	(Contributions) O'Brien, Joanne - Accumulation (Accumulation)	54.8
	28/05/2021	24200/O'BJOA00001A	(Contributions) O'Brien, Joanne - Accumulation (Accumulation)	475.0
	28/05/2021	24200/O'BBEN00001A	(Contributions) O'Brien, Benjamin - Accumulation (Accumulation)	1,147.9
	28/06/2021	24200/O'BJOA00001A	(Contributions) O'Brien, Joanne - Accumulation (Accumulation)	574.7
	28/06/2021	24200/O'BBEN00001A	(Contributions) O'Brien, Benjamin - Accumulation (Accumulation)	1,356.9
Sub-Total				34,880.4
Ignore Cents				0.4
Total				34,880.0
R - Assessable contributions (R1 plu	ıs R2 plus R3 less R	16)		
Assessable employer contributions				34,880.4
Sub-Total				34,880.4
Ignore Cents				0.4
Total				34,880.0

# **Tax Reconciliation Report**

Tax Return Label	Date	Account Code	Account Name	Amoun S
W - GROSS INCOME (Sum of labels A to	U)			
Sub-Total				99,639.0
Ignore Cents				0.0
Total				99,639.0
V - TOTAL ASSESSABLE INCOME (W les	ss Y)			
				99,639.0
Sub-Total				99,639.0
Ignore Cents				0.0
Total				99,639.0
F1 - Expenses - Insurance Premiums	14/11/2020	39000/O'BBEN00001A	(Life Incurence Promiume) O'Prior	4 424 4
	14/11/2020	39000/O BBEN0000TA	(Life Insurance Premiums) O'Brien, Benjamin - Accumulation (Accum	1,134.1
	14/11/2020	39000/O'BJOA00001A	(Life Insurance Premiums) O'Brien, Joanne - Accumulation (Accumul	734.0
Sub-Total			· ·	1,868.2
Ignore Cents				0.2
Total				1,868.0
H1 - Expenses - SMSF auditor fee				
	20/01/2021	30700	Auditor's Remuneration	660.0
Sub-Total				660.0
Ignore Cents				0.0
Total				660.0
J1 - Expenses - Management and admini				
	14/10/2020	38000	Insurance	370.0
	19/01/2021	30100	Accountancy Fees	1,540.0
	24/01/2021	30400	ATO Supervisory Levy	259.0
Sub-Total				2,169.0
Ignore Cents				0.0
Total				2,169.0
N - TOTAL DEDUCTIONS				4,697.0
Sub-Total				4,697.0
Ignore Cents				0.0
Total				4,697.0
O - TAXABLE INCOME OR LOSS				
- · - · ·				94,942.0
Sub-Total				94,942.0
Ignore Cents				0.0
Total				94,942.0

# **Tax Reconciliation Report**

Tax Return Label	Date	Account Code	Account Name	Amount \$
Z - TOTAL SMSF EXPENSES				<u> </u>
Sub-Total				4,697.00
Ignore Cents				0.00
Total				4,697.00
A - Taxable income				
				94,942.00
Sub-Total				94,942.00
Ignore Cents				0.00
Total				94,942.00
T1 - Tax on taxable income				
				14,241.30
Sub-Total				14,241.30
Ignore Cents				0.00
Total				14,241.30
B - Gross Tax				
				14,241.30
Sub-Total				14,241.30
Ignore Cents				0.00
Total				14,241.30
T2 - SUBTOTAL				
				14,241.30
Sub-Total				14,241.30
Ignore Cents				0.00
Total				14,241.30
T3 - SUBTOTAL 2				14,241.30
Sub-Total				14,241.30
Ignore Cents				0.00
Total				14,241.30
E1 - Complying fund's franking credi	ito tay affaat			,
E1 - Complying rund's franking credi	29/06/2021	23900/LVP	Las Vegas Properties Pty Ltd	240.82
Sub-Total	20/00/2021	20000/211	Las vogas riopolitos riy Lia	240.82
Ignore Cents				0.00
Total				240.82
E - Refundable tax offsets				
- Nordindubie tux Oliocio				240.82
Sub-Total				240.82
Ignore Cents				0.00
Total				240.82

# **Tax Reconciliation Report**

Tax Return Label	Date	Account Code	Account Name	Amount
				\$
T5 - TAX PAYABLE				
				14,000.48
Sub-Total				14,000.48
Ignore Cents				0.00
Total				14,000.48
K - PAYG instalments raised				
	14/10/2020	85000	Income Tax Payable/Refundable	3,404.00
	15/02/2021	85000	Income Tax Payable/Refundable	3,404.00
	20/04/2021	85000	Income Tax Payable/Refundable	3,223.00
	30/06/2021	85000	Income Tax Payable/Refundable	3,344.00
Sub-Total				13,375.00
Ignore Cents				0.00
Total				13,375.00
L - Supervisory levy				
				259.00
Sub-Total				259.00
Ignore Cents				0.00
Total				259.00
S - AMOUNT DUE OR REFUNDABLE				
				884.48
Sub-Total				884.48
Ignore Cents				0.00
Total				884.48



Agent PDK FINANCIAL SYNERGY PTY

LT[

Client THE TRUSTEE FOR JOBEN

SUPERANNUATION FUND

**ABN** 97 302 128 688 **TFN** 925 060 259

# Activity statement 001

## Tax type summary

Income tax year 2021

**Period** 01 July 2020 - 30 June 2021

**Type** Pay as you go Instalments

**Balance** \$13,375.00 DR

## **Transactions**

Processed date	Effective date	Description	Debit (DR)	Credit (CR)	Balance
14/10/2020	28/10/2020	Original Activity Statement for the period ending 30 Sep 20 - PAYG Instalments	\$3,404.00		\$3,404.00 DR
15/02/2021	02/03/2021	Original Activity Statement for the period ending 31 Dec 20 - PAYG Instalments	\$3,404.00		\$6,808.00 DR
29/03/2021	28/04/2021	Original Activity Statement for the period ending 31 Mar 21 - PAYG Instalments	\$3,223.00		\$10,031.00 DR
07/07/2021	28/07/2021	Original Activity Statement for the period ending 30 Jun 21 - PAYG Instalments	\$3,344.00		\$13,375.00 DR

about:blank 1/1



Agent PDK FINANCIAL SYNERGY PTY

LTI

Client THE TRUSTEE FOR JOBEN

SUPERANNUATION FUND

**ABN** 97 302 128 688 **TFN** 925 060 259

## Income tax 551

Date generated	08/02/2022
Overdue	\$0.00
Not yet due	\$0.00
Balance	\$0.00

## **Transactions**

2 results found - from 01 July 2020 to 08 February 2022 sorted by processed date ordered newest to oldest

Processed date	Effective date	Description	Debit (DR)	Credit (CR)	Balance
20 Jan 2021	25 Jan 2021	EFT refund for Income Tax for the period from 01 Jul 19 to 30 Jun 20	\$659.69		\$0.00
20 Jan 2021	20 Jan 2021	Tax return Self Man Superfund - Income Tax for the period from 01 Jul 19 to 30 Jun 20		\$659.69	\$659.69 CR

about:blank 1/1

## 86000 - PAYG Payable

#### 2021 Financial Year

Preparer Kelly Fu	Reviewer Kelly Fu	Status Completed		
Account Code	Description	CY Balance	LY Balance	Change
86000	PAYG Payable	(\$3,344.00)	(\$3,574.00)	(6.44)%
	TOTAL	CY Balance	LY Balance	
		(\$3,344.00)	(\$3,574.00)	

## **Supporting Documents**

 $^{\circ}~$  86000 - ATO ICA, PAYGI payable 30.6.2021.pdf

#### **Standard Checklist**

- ☑ Attach copy of PAYG Payment Summary
- ☑ Confirm Transactions in ATO Portal



Agent PDK FINANCIAL SYNERGY PTY

LTD

Client THE TRUSTEE FOR JOBEN

SUPERANNUATION FUND

**ABN** 97 302 128 688 **TFN** 925 060 259

# Activity statement 001

 Date generated
 08/02/2022

 Overdue
 \$0.00

 Not yet due
 \$0.00

 Balance
 \$0.00

## **Transactions**

10 results found - from 01 July 2020 to 01 October 2021 sorted by processed date ordered newest to oldest

Ρ	rocessed date	Effective date	Description	Debit (DR)	Credit (CR)	Balance
8	Jul 2021	7 Jul 2021	Payment received		\$3,344.00	\$0.00
7	Jul 2021	28 Jul 2021	Original Activity Statement for the period ending 30 Jun 21 - PAYG Instalments	\$3,344.00		\$3,344.00 DR
2	1 Apr 2021	20 Apr 2021	Payment received		\$3,223.00	\$0.00
29	9 Mar 2021	28 Apr 2021	Original Activity Statement for the period ending 31 Mar 21 - PAYG Instalments	\$3,223.00		\$3,223.00 DR
16	6 Feb 2021	15 Feb 2021	Payment received		\$3,404.00	\$0.00
1	5 Feb 2021	2 Mar 2021	Original Activity Statement for the period ending 31 Dec 20 - PAYG Instalments	\$3,404.00		\$3,404.00 DR
15	5 Oct 2020	14 Oct 2020	Payment received		\$3,404.00	\$0.00
14	4 Oct 2020	28 Oct 2020	Original Activity Statement for the period ending 30 Sep 20 - PAYG Instalments	\$3,404.00		\$3,404.00 DR
2	Aug 2020	28 Jul 2020	Original Activity Statement for the period ending 30 Jun 20 - PAYG Instalments	\$3,574.00		\$0.00
16	6 Jul 2020	15 Jul 2020	Payment received		\$3,574.00	\$3,574.00 CR

about:blank 1/1

## 89000 - Deferred Tax Liability/Asset

#### 2021 Financial Year

Preparer Kelly Fu	Reviewer Kelly Fu	Status Completed		
Account Code	Description	CY Balance	LY Balance	Change
89000	Deferred Tax Liability/Asset	(\$35,241.98)	(\$36,882.74)	(4.45)%
	TOTAL	CY Balance	LY Balance	
		(\$35,241.98)	(\$36,882.74)	

#### **Supporting Documents**

O Deferred Tax Reconciliation Report Report

#### **Standard Checklist**

- ☐ Attach all source documentation and confirmations of Liability
- ☑ Attach copy of Deferred Tax Reconciliation Report

## **Deferred Tax Reconciliation**

Investment Code	Investment Name	Revaluation/Tax Deferred	Permanent Difference (Non- Assessable)	Temporary Difference (Assessable)	Temporary Difference (Accumulation Portion)
Revaluations					
AWO.AX	Awo Unit Trust	(16,226.22)	(5,408.74)	(10,817.48)	(10,817.48)
LVPM3	Las Vegas Properties Management Pty Ltd	(181.39)	(60.46)	(120.93)	(120.93)
		(16,407.61)	(5,469.20)	(10,938.41)	(10,938.41)
Total		(16,407.61)	(5,469.20)	(10,938.41)	(10,938.41)
Deferred Tax Liability (	(Asset) Summary				
Opening Balance		36,882.74			
Current Year Transactions		(1,640.76)			
Total Capital Losses		0.00			
Total Tax Losses		0.00			
Deferred Tax WriteBacks/A	djustment	0.00			
Capital Loss carried forwar	d recouped	0.00			
Tax Loss carried forward re	ecouped	0.00			
Closing Balance		35,241.98	_		

## A - Financial Statements

#### 2021 Financial Year

Preparer Kelly Fu Reviewer Kelly Fu Status N/A - Not Applicable

## **Supporting Documents**

No supporting documents

#### **Standard Checklist**

- ☐ Attach copy of Financial Statements
- ☐ Attach copy of SMSF Annual Return

## **B - Permanent Documents**

2021 Financial Year

Preparer Kelly Fu	Reviewer Kelly Fu	Status N/A - Not Applicable
. reparer nony i a	rections itemy i d	Ctatae 1471 Hot Applicable

## **Supporting Documents**

• Fund Summary Report [Report]

	l Chec	

☐ Attach latest copy of ASIC annual company statement (if corporate trustee)
☐ Ensure latest copies of ATO Trustee Declarations and ATO confirmation that the fund is a regulated fund is attached.
☐ Ensure latest copies of trustee consents, member consents and registers are attached
☐ Ensure latest copy of trust deed (including amendments) are attached
☐ Use <u>Australian Business Register</u> to ensure details are correct
Use Super Fund Lookup to check the eligibility to receive rollovers and contributions

# Joben Superannuation Fund Fund Summary Report

As at 30 June 2021

**Fund Details** 

Date Formed: 27/08/2009 Period: 01/07/2020 - 30/06/2021

Tax File Number: Provided Fund Type: SMSF
ABN: 97302128688 GST Registered: No

Postal Address: Physical Address:

1 / 1 Threlfall Avenue 1 / 1 Threlfall Avenue

Norwood, South Australia 5067 Norwood, South Australia 5067

#### Members

Number of Members: 2

Name	Age	Member Accounts	Pension Accounts	Tax File Number	Beneficiary Details
O'Brien, Benjamin	48	1	0	Provided	Not Provided
O'Brien, Joanne	48	1	0	Provided	Not Provided

#### **Fund Relationships**

Relationship Type	Contact	
Auditor	Boys, Anthony William	
Fund Contact	O'Brien, Benjamin	
Tax Agent	PDK Financial Synergy Pty Ltd	
	Joben Super Pty Ltd	
Trustee	O'Brien, Benjamin	
	O'Brien, Joanne	

## **C** - Other Documents

2021 Financial Year

Preparer Kelly Fu	Reviewer Kelly Fu	Status N/A - Not Applicable
Supporting Documents		
No supporting documents		
Standard Checklist		
☐ Attach copy of any SOAs issue	d during the Financial Year	
☐ Attach copy of Investment Strat	egy	
☐ Attach signed Engagement Lett	er	
☐ Attach signed Trustee Represe	ntation Letter	
☐ Attach Trustee Minutes prepare	d during the year	

## **D - Pension Documentation**

2021	Financial	Voor	
<b>202</b> I	Fillalicial	ı <del>c</del> ai	

Preparer Kelly Fu	Reviewer Kelly Fu	Status N/A - Not Applicable

## **Supporting Documents**

• Transfer Balance Account Summary (Report)

#### **Standard Checklist**

Attach Actuarial Certificate
☐ Attach documentation supporting any pensions commenced during the financial year
☐ Attach documentation supporting any pensions commuted during the financial year
☐ Ensure correct Transfer Balance Account Reports have been lodged with the ATO

# **Transfer Balance Account Summary**

For The Period 01 July 2020 - 30 June 2021

			Lodgment		Event					
Member	Pension Type	Date	Date	Transaction Type	Туре	Debit	Credit	Balance	Cap Limit	Remaining Cap

Benjamin O'Brien

Joanne O'Brien

## E - Estate Planning

#### 2021 Financial Year

Preparer Kelly Fu	Reviewer Kelly Fu	Status N/A - Not Applicable
Supporting Documents	;	
No supporting documents		
Standard Checklist		
Attach Death Benefit Nomina	ations (if applicable)	
☐ Attach Life Insurance Policie	s (if applicable)	
☐ Attach Reversionary Pension	n documentation (if applicable)	
☐ Attach SMSF Will (if applical	ole)	
Review current Estate plann	ing to ensure it matches wishes of members	