Financial Statements and Reports for the year ended 30 June 2022

Popovic Super Fund

Popovic Super Fund Reports Index

Statement of Financial Position	1
Operating Statement	2
Notes to the Financial Statements	3
Statement of Taxable Income	9
Trustees Declaration	10
Compilation Report	11
Investment Summary	12
Investment Income	14
Realised Capital Gains	16
Members Statement	17

SMSF Annual Return

Popovic Super Fund Statement of Financial Position

As at 30 June 2022

	Note	2022	2021
		\$	\$
Assets			
Investments			
Shares in Listed Companies (Australian)	2	503,357.14	247,406.97
Stapled Securities	3	45,953.00	32,465.00
Units in Listed Unit Trusts (Australian)	4	42,864.00	20,490.00
Total Investments	_	592,174.14	300,361.97
Other Assets			
Bank Accounts	5	54,358.70	26,850.76
Distributions Receivable		1,756.37	662.49
GST Refundable		898.66	359.94
Income Tax Refundable		3,223.90	0.00
Deferred Tax Asset		5,121.42	0.00
Total Other Assets	_	65,359.05	27,873.19
Total Assets	_	657,533.19	328,235.16
Less:			
Liabilities			
Income Tax Payable		0.00	8,693.73
Sundry Creditors		4,346.00	0.00
Deferred Tax Liability		0.00	1,072.50
Total Liabilities	_	4,346.00	9,766.23
Net assets available to pay benefits	=	653,187.19	318,468.93
Represented by:			
Liability for accrued benefits allocated to members' accounts			
Popovic, Helena - Accumulation		653,187.19	318,468.93
Total Liability for accrued benefits allocated to members' accounts	—	653,187.19	318,468.93

Popovic Super Fund Operating Statement

For the year ended 30 June 2022

	Note	2022	2021
		\$	\$
Income			
Investment Income			
Trust Distributions	8	3,901.86	896.09
Dividends Received	7	23,246.13	1,252.54
Interest Received		827.77	83.03
Contribution Income			
Employer Contributions		90.91	0.00
Personal Concessional		27,409.09	50,000.00
Personal Non Concessional		330,000.00	100,000.00
Transfers In		0.00	160,205.62
Total Income		385,475.76	312,437.28
Expenses			
Accountancy Fees		110.00	0.00
Administration Costs		1,435.00	0.00
ATO Supervisory Levy		518.00	0.00
Auditor's Remuneration		495.00	0.00
ASIC Fees		56.00	0.00
Advisor Fees		2,437.43	371.03
Investment Management Fee		2,493.44	375.93
Trustee Fees		0.00	1,980.00
	-	7,544.87	2,726.96
Investment Losses			
Changes in Market Values		48,284.45	(18,524.84)
Total Expenses		55,829.32	(15,797.88)
Benefits accrued as a result of operations before income tax	•	329,646.44	328,235.16
Income Tax Expense	9	(5,071.82)	9,766.23
Benefits accrued as a result of operations		334,718.26	318,468.93

For the year ended 30 June 2022

Note 1: Summary of Significant Accounting Policies

The trustees have prepared the financial statements on the basis that the Superannuation Fund is not a reporting entity because it is not publicly accountable and is not required by law or governing document to prepare financial statements that comply with Australian Accounting Standards. The financial statements are therefore special purpose financial statements that have been prepared in order to meet the requirements of the Superannuation Industry (Supervision) Act 1993 and associated Regulations, the trust deed of the Fund and the needs of members.

The financial statements have been prepared on a cash basis and are based on historical costs, except for investments which have been measured at market value.

The following significant accounting policies, which are consistent with the policies applied in the previous period unless otherwise stated, have been adopted in the preparation of the financial statements.

The financial statements were authorised for issue by the Director(s).

a. Measurement of Investments

The Fund initially recognises:

- (i) an investment when it controls the future economic benefits expected to flow from the asset. For financial assets, the trade date is considered to be the date on which control of the future economic benefits attributable to the asset passes to the Fund; and
- (ii) a financial liability on the date it becomes a party to the contractual provisions of the instrument.

Investments of the Fund have been measured at market value, which refers to the amount that a willing buyer could reasonably be expected to pay to acquire an asset from a willing seller if the following assumptions were made:

- that the buyer and the seller deal with each other at arm's length in relation to the sale;
- that the sale occurred after proper marketing of the asset; and
- that the buyer and the seller acted knowledgeably and prudentially in relation to the sale.

Market value has been determined as follows:

- shares and other securities listed on the Australian Securities Exchange by reference to the relevant market quotations at the end of the reporting period;
- (ii) units in managed funds by reference to the unit redemption price at the end of the reporting period;
- (iii) fixed-interest securities by reference to the redemption price at the end of the reporting period;
- (iv) unlisted investments are stated at trustees' assessment based on estimated market value at balance date or where necessary, an external valuer's opinion; and
- (v) investment properties at the trustees' assessment of the market value or where necessary a qualified independent valuer's opinion at the end of reporting period.

Financial liabilities, such as trade creditors and other payables, are measured at the gross value of the outstanding balance at the end of the reporting period. The trustees have determined that the gross values of the Fund's financial liabilities is equivalent to their market values. Any remeasurement changes in the gross values of non-current financial liabilities (including liabilities for members' accrued benefits) are recognised in the operating statement in the periods in which they occur.

b. Cash and Cash Equivalents

Cash and cash equivalents include cash on hand and at call, deposits with banks and short-term, highly liquid investments that are readily convertible to cash and subject to an insignificant risk of change in value.

c. Revenue

Revenue is recognised to the extent that it is probable that the economic benefits will flow to the Fund and the revenue can be reliably measured. Revenue is recognised at the fair value of the consideration received or receivable.

For the year ended 30 June 2022

Interest revenue

Interest revenue is recognised in respect of fixed-interest securities, and cash and cash equivalent balances. Interest revenue is recognised upon receipt.

Dividend revenue

Dividend revenue is recognised when the dividend has been paid or, in the case of dividend reinvestment schemes, when the dividend is credited to the benefit of the fund.

Rental revenue

Rental revenue arising from operating leases on investment properties is recognised upon receipt.

Distribution revenue

Distributions from unit trusts and managed funds are recognised as at the date the unit value is quoted ex-distribution and if not received at the end of the reporting period, are reflected in the statement of financial position as a receivable at market value.

Remeasurement changes in market values

Remeasurement changes in the market values of assets are recognised as income and determined as the difference between the market value at year-end or consideration received (if sold during the year) and the market value as at the prior year-end or cost (if acquired during the period).

Contributions

Contributions and transfers in are recognised when the control and the benefits from the revenue have been attained and are recorded by the Fund, gross of any taxes, in the period to which they relate.

d. Liability for Accrued Benefits

The liability for accrued benefits represents the Fund's present obligation to pay benefits to members and beneficiaries, and has been calculated as the difference between the carrying amount of the assets and the carrying amount of the other payables and income tax liabilities as at the end of the reporting period.

e. Income Tax

The income tax expense (income) for the year comprises current income tax expense (income) and deferred tax expense (income).

Current tax expense charged to profit or loss is the tax payable on taxable income. Current tax liabilities (assets) are therefore measured at the amounts expected to be paid to (recovered from) the relevant taxation authority.

Deferred income tax expense reflects movements in deferred tax liability balances during the year as well as unused tax losses.

No deferred income tax is recognised from the initial recognition of an asset or liability where there is no effect on accounting or taxable profit or loss.

Deferred tax assets and liabilities are calculated at the tax rates that are expected to apply to the period when the asset is realised or the liability is settled, and their measurement also reflects the manner in which the trustees expect to recover or settle the carrying amount of the related asset or liability.

Deferred tax assets relating to temporary differences and unused tax losses are recognised only to the extent that it is probable that future taxable profit will be available against which the benefits of the deferred tax asset can be utilised.

f. Goods and Services Tax (GST)

Revenues, expenses and assets are recognised net of the amount of GST, except where the amount of GST incurred is not recoverable from the Australian Taxation Office (ATO).

For the year ended 30 June 2022

The net amount of GST recoverable from, or payable to, the ATO is included with other receivables or other payables in the statement of financial position.

g. Critical Accounting Estimates and Judgements

The preparation of financial statements requires the trustees to make judgements, estimates and assumptions that affect the application of accounting policies and the reported amounts of assets and liabilities, income and expenses. Actual results may differ from these estimates.

Estimates and underlying assumptions are reviewed on an ongoing basis. Revisions to accounting estimates are recognised in the period in which the estimate is revised and in any future period affected.

Note 2: Shares in Listed Companies (Australian)

	2022 \$	2021 \$
Ampol Limited	30,807.00	16,926.00
AMP Limited	8,117.50	9,562.50
Australia And New Zealand Banking Group Limited	25,334.50	19,705.00
Aurizon Holdings Limited	25,840.00	0.00
Bapcor Limited	23,104.00	17,850.00
BHP Group Limited	28,875.00	0.00
Commonwealth Bank Of Australia.	28,921.60	15,979.20
Downer EDI Limited	21,210.00	15,652.00
Insurance Australia Group Limited	20,492.00	15,996.00
Lynas Rare Earths Limited	18,333.00	0.00
McMillan Shakespeare Limited	0.00	14,245.00
National Australia Bank Limited	27,390.00	26,220.00
National Australia Bank Limited	19,597.50	0.00
Nufarm Finance (NZ) Limited	19,780.00	19,986.77
Orocobre Limited	0.00	16,175.00
Paradigm Biopharmaceuticals Limited	2,895.00	6,300.00
Pendal Group Limited	20,774.00	23,374.00
PWR Holdings Limited	18,960.00	0.00
RIO Tinto Limited	27,729.00	0.00
Suncorp Group Limited	21,960.00	16,109.50
Westpac Banking Corporation	28,275.00	0.00
Westpac Banking Corporation - Capital Notes 3	19,942.00	0.00
Woodside Energy Group Ltd	39,035.84	0.00

For the year ended 30 June 2022

25,984.20	0.00
0.00	13,326.00
503,357.14	247,406.97
2022 \$	2021 \$
24,339.00	16,625.00
21,614.00	15,840.00
45,953.00	32,465.00
2022 \$	2021 \$
19,080.00	20,490.00
23,784.00	0.00
42,864.00	20,490.00
2022 \$	2021 \$
54,358.70	26,850.76
54,358.70	26,850.76
	0.00 503,357.14 2022 \$ 24,339.00 21,614.00 45,953.00 45,953.00 2022 \$ 19,080.00 23,784.00 42,864.00 222 \$ 54,358.70

Note 6: Guaranteed Benefits

No guarantees have been made in respect of any part of the liability for accrued benefits.

Note 7: Dividends

	2022 \$	2021 \$
Ampol Limited	837.00	138.00
Aurizon Holdings Limited	714.00	0.00
Australia And New Zealand Banking Group Limited	504.00	0.00
BHP Group Limited	6,428.02	0.00
Bapcor Limited	609.00	189.00
Commonwealth Bank Of Australia.	600.00	0.00

For the year ended 30 June 2022

Downer EDI Limited	1,008.00	134.00
Insurance Australia Group Limited	589.00	0.00
McMillan Shakespeare Limited	559.80	332.20
National Australia Bank Limited	1,030.00	0.00
Nufarm Finance (NZ) Limited	925.55	459.34
PWR Holdings Limited	285.00	0.00
Pendal Group Limited	1,104.00	0.00
RIO Tinto Limited	1,789.67	0.00
Suncorp Group Limited	1,156.00	0.00
Wesfarmers Limited	856.00	0.00
Westpac Banking Corporation	1,754.50	0.00
Westpac Banking Corporation - Capital Notes 3	437.48	0.00
Woodside Petroleum Limited	2,059.11	0.00
	23,246.13	1,252.54

Note 8: Trust Distributions

	2022 \$	2021 \$
Russell Investments Australian Select Corporate Bond ETF	186.26	67.49
National Storage REIT	913.40	336.00
Spdr S&p/asx 200 Fund	1,063.70	0.00
Charter Hall Long Wholesale REIT	1,738.50	492.60
	3,901.86	896.09

Note 9: Income Tax Expense

The components of tax expense comprise	2022 \$	2021 \$
Current Tax	1,122.10	8,693.73
Deferred Tax Liability/Asset	(6,193.92)	1,072.50
Income Tax Expense	(5,071.82)	9,766.23

The prima facie tax on benefits accrued before income tax is reconciled to the income tax as follows:

Prima facie tax payable on benefits accrued before income tax at 15%	49,446.97	49,235.27
--	-----------	-----------

For the year ended 30 June 2022

Less:		
Tax effect of:		
Non Taxable Contributions	49,500.00	15,000.00
Non Taxable Transfer In	0.00	24,030.84
Increase in MV of Investments	0.00	1,481.75
Realised Accounting Capital Gains	2,477.63	1,296.97
Accounting Trust Distributions	585.28	134.41
Add: Tax effect of:		
Decrease in MV of Investments	9,720.30	0.00
SMSF Non-Deductible Expenses	0.00	297.00
Franking Credits	1,310.56	42.38
Foreign Credits	0.16	0.14
Net Capital Gains	1,691.40	1,296.90
Taxable Trust Distributions	249.83	48.24
Distributed Foreign Income	4.48	1.50
Rounding	(0.54)	(0.26)
Income Tax on Taxable Income or Loss	9,860.25	8,977.20
Less credits:		
Franking Credits	8,737.08	282.51
Foreign Credits	1.07	0.96
Current Tax or Refund	1,122.10	8,693.73

Popovic Super Fund Statement of Taxable Income

For the year ended 30 June 2022

	2022
	\$
Benefits accrued as a result of operations	329,646.44
Less	
Realised Accounting Capital Gains	16,517.53
Accounting Trust Distributions	3,901.86
Non Taxable Contributions	330,000.00
	350,419.39
Add	
Decrease in MV of investments	64,801.99
Franking Credits	8,737.08
Foreign Credits	1.07
Net Capital Gains	11,276.00
Taxable Trust Distributions	1,665.51
Distributed Foreign income	29.87
	86,511.52
SMSF Annual Return Rounding	(3.57)
Taxable Income or Loss	65,735.00
Income Tax on Taxable Income or Loss	9,860.25
Less	
Franking Credits	8,737.08
Foreign Credits	1.07
CURRENT TAX OR REFUND	1,122.10
Supervisory Levy	259.00
Income Tax Instalments Paid	(4,346.00)
AMOUNT DUE OR REFUNDABLE	(2,964.90)

The directors of the trustee company have determined that the fund is not a reporting entity and that the special purpose financial statements should be prepared in accordance with the accounting policies described in Note 1 to the financial statements.

In the opinion of the directors of the trustee company:

- the financial statements and notes to the financial statements for the year ended 30 June 2022 present fairly, in all material respects, the financial position of the superannuation fund at 30 June 2022 and the results of its operations for the year then ended in accordance with the accounting policies described in Note 1 to the financial statements;
- (ii) the financial statements and notes to the financial statements have been prepared in accordance with the requirements of the trust deed; and
- (iii) the operation of the superannuation fund has been carried out in accordance with its trust deed and in compliance with the requirements of the Superannuation Industry (Supervision) Act 1993 and associated Regulations during the year ended 30 June 2022.

Signed in accordance with a resolution of the directors of the trustee company by:

Helena Popovic Helenapop Pty Ltd Director

Dated this day of

Popovic Super Fund

Compilation Report

We have compiled the accompanying special purpose financial statements of the Popovic Super Fund which comprise the statement of financial position as at 30 June 2022 the operating statement for the year then ended, a summary of significant accounting policies and other explanatory notes. The specific purpose for which the special purpose financial statements have been prepared is set out in Note 1 to the financial statements.

The Responsibility of the Trustee

The Trustee of Popovic Super Fund are solely responsible for the information contained in the special purpose financial statements, the reliability, accuracy and completeness of the information and for the determination that the financial reporting framework used is appropriate to meet their needs and for the purpose that the financial statements were prepared.

Our Responsibility

On the basis of information provided by the Trustee, we have compiled the accompanying special purpose financial statements in accordance with the financial reporting framework as described in Note 1 to the financial statements and APES 315: Compilation of Financial Information.

We have applied our expertise in accounting and financial reporting to compile these financial statements in accordance with the financial reporting framework described in Note 1 to the financial statements. We have complied with the relevant ethical requirements of APES 110: Code of Ethics for Professional Accountants.

Assurance Disclaimer

Since a compilation engagement is not an assurance engagement, we are not required to verify the reliability, accuracy or completeness of the information provided to us by management to compile these financial statements. Accordingly, we do not express an audit opinion or a review conclusion on these financial statements.

The special purpose financial statements were compiled exclusively for the benefit of the directors of the trustee company who are responsible for the reliability, accuracy and completeness of the information used to compile them. We do not accept responsibility for the contents of the special purpose financial statements.

Joseph Hoang

of

ProPlus Super Pty Ltd PO Box 1839 BROADBEACH QLD 4218

Signed:

Dated:

Popovic Super Fund Investment Summary Report

As at 30 June 2022

Investmen	t	Units	Market Price	Market Value	Average Cost	Accounting Cost	Unrealised Gain/(Loss)	Gain/ (Loss)%	Portfolio Weight%
Cash/Bank	Accounts		- /	- /	- /				
	Cash at Bank - DDH Graham		54,358.700000	54,358.70	54,358.70	54,358.70			8.41 %
				54,358.70		54,358.70			8.41 %
Shares in I	Listed Companies (Australia	an)							
AMP.AX	AMP Limited	8,500.00	0.955000	8,117.50	1.43	12,171.29	(4,053.79)	(33.31) %	1.26 %
ALD.AX	Ampol Limited	900.00	34.230000	30,807.00	25.78	23,201.25	7,605.75	32.78 %	4.76 %
AZJ.AX	Aurizon Holdings Limited	6,800.00	3.800000	25,840.00	3.49	23,731.21	2,108.79	8.89 %	4.00 %
ANZ.AX	Australia And New Zealand Banking Group Limited	1,150.00	22.030000	25,334.50	28.73	33,038.95	(7,704.45)	(23.32) %	3.92 %
BAP.AX	Bapcor Limited	3,800.00	6.080000	23,104.00	7.22	27,420.30	(4,316.30)	(15.74) %	3.57 %
BHP.AX	BHP Group Limited	700.00	41.250000	28,875.00	46.36	32,450.61	(3,575.61)	(11.02) %	4.47 %
CBA.AX	Commonwealth Bank Of Australia.	320.00	90.380000	28,921.60	99.59	31,868.46	(2,946.86)	(9.25) %	4.47 %
DOW.AX	Downer EDI Limited	4,200.00	5.050000	21,210.00	5.75	24,163.62	(2,953.62)	(12.22) %	3.28 %
IAG.AX	Insurance Australia Group Limited	4,700.00	4.360000	20,492.00	4.87	22,905.05	(2,413.05)	(10.54) %	3.17 %
LYC.AX	Lynas Rare Earths Limited	2,100.00	8.730000	18,333.00	10.40	21,840.03	(3,507.03)	(16.06) %	2.84 %
NAB.AX	National Australia Bank Limited	1,000.00	27.390000	27,390.00	26.69	26,685.33	704.67	2.64 %	4.24 %
NABPE.AX	National Australia Bank Limited	195.00	100.500000	19,597.50	102.78	20,041.88	(444.38)	(2.22) %	3.03 %
NFNG.AX	Nufarm Finance (NZ) Limited	230.00	86.000000	19,780.00	86.47	19,887.07	(107.07)	(0.54) %	3.06 %
PAR.AX	Paradigm Biopharmaceuticals Limited	3,000.00	0.965000	2,895.00	2.53	7,593.00	(4,698.00)	(61.87) %	0.45 %
PDL.AX	Pendal Group Limited	4,700.00	4.420000	20,774.00	6.11	28,721.07	(7,947.07)	(27.67) %	3.21 %
PWH.AX	PWR Holdings Limited	3,000.00	6.320000	18,960.00	7.59	22,761.37	(3,801.37)	(16.70) %	2.93 %
RIO.AX	RIO Tinto Limited	270.00	102.700000	27,729.00	114.08	30,800.92	(3,071.92)	(9.97) %	4.29 %
SUN.AX	Suncorp Group Limited	2,000.00	10.980000	21,960.00	10.93	21,862.51	97.49	0.45 %	3.40 %
WES.AX	Wesfarmers Limited	620.00	41.910000	25,984.20	56.69	35,146.39	(9,162.19)	(26.07) %	4.02 %
WBC.AX	Westpac Banking Corporation	1,450.00	19.500000	28,275.00	23.44	33,986.26	(5,711.26)	(16.80) %	4.37 %
WBCPE.AX	Westpac Banking Corporation - Capital Notes	200.00	99.710000	19,942.00	103.16	20,631.44	(689.44)	(3.34) %	3.08 %

Popovic Super Fund Investment Summary Report

As at 30 June 2022

Investme	nt	Units	Market Price	Market Value	Average Cost	Accounting Cost	Unrealised Gain/(Loss)	Gain/ (Loss)%	Portfolio Weight%
	3								
WDS.AX	Woodside Energy Group Ltd	1,226.00	31.840000	39,035.84	23.50	28,807.73	10,228.11	35.50 %	6.04 %
				503,357.14		549,715.74	(46,358.60)	(8.43) %	77.85 %
Stapled S	ecurities								
CLW.AX	Charter Hall Long Wholesale REIT	5,700.00	4.270000	24,339.00	4.92	28,048.15	(3,709.15)	(13.22) %	3.76 %
NSR.AX	National Storage REIT	10,100.00	2.140000	21,614.00	2.03	20,453.10	1,160.90	5.68 %	3.34 %
				45,953.00		48,501.25	(2,548.25)	(5.25) %	7.11 %
Units in L	isted Unit Trusts (Australian	i)							
RCB.AX	Russell Investments Australian Select Corporate Bond ETF	1,000.00	19.080000	19,080.00	20.84	20,841.75	(1,761.75)	(8.45) %	2.95 %
STW.AX	Spdr S&p/asx 200 Fund	400.00	59.460000	23,784.00	70.10	28,039.04	(4,255.04)	(15.18) %	3.68 %
				42,864.00		48,880.79	(6,016.79)	(12.31) %	6.63 %
				646,532.84		701,456.48	(54,923.64)	(7.83) %	100.00 %

Popovic Super Fund Investment Income Report

As at 30 June 2022

Investmen	ıt	Total Income	Franked	Unfranked	Interest/ Other	Franking Credits	Foreign Income	A: Foreign Credits * 1	ssessable Income (Excl. Capital Gains) * 2	Other TFN Deductions Credits	Distributed Capital Gains	Non- Assessable Payments
Bank Acco	ounts											
	Cash at Bank - DDH Graham	494.36			494.36	0.00	0.00	0.00	494.36		0.00	0.00
		494.36			494.36	0.00	0.00	0.00	494.36		0.00	0.00
Shares in	Listed Companies (Australia	n)										
ALD.AX	Ampol Limited	837.00	837.00	0.00		358.71			1,195.71	0.00		
AZJ.AX	Aurizon Holdings Limited	714.00	678.30	35.70		290.70			1,004.70	0.00		
ANZ.AX	Australia And New Zealand Banking Group Limited	504.00	504.00	0.00		216.00			720.00	0.00		
BAP.AX	Bapcor Limited	609.00	609.00	0.00		261.00			870.00	0.00		
BHP.AX	BHP Group Limited	6,428.02	6,428.02	0.00		2,754.87			9,182.89	0.00		
CBA.AX	Commonwealth Bank Of Australia.	600.00	600.00	0.00		257.14			857.14	0.00		
DOW.AX	Downer EDI Limited	1,008.00	0.00	1,008.00		0.00			1,008.00	0.00		
IAG.AX	Insurance Australia Group Limited	589.00	0.00	589.00		0.00			589.00	0.00		
MMS.AX	McMillan Shakespeare Limited	559.80	559.80	0.00		239.91			799.71	0.00		
NAB.AX	National Australia Bank Limited	1,030.00	1,030.00	0.00		441.43			1,471.43	0.00		
NABPE.AX	National Australia Bank Limited	333.41			333.41	0.00	0.00	0.00	333.41		0.00	0.00
NFNG.AX	Nufarm Finance (NZ) Limited	925.55	0.00	925.55		0.00			925.55	0.00		
PDL.AX	Pendal Group Limited	1,104.00	110.40	993.60		47.32			1,151.32	0.00		
PWH.AX	PWR Holdings Limited	285.00	285.00	0.00		122.14			407.14	0.00		
RIO.AX	RIO Tinto Limited	1,789.67	1,789.67	0.00		767.00			2,556.67	0.00		
SUN.AX	Suncorp Group Limited	1,156.00	1,156.00	0.00		495.43			1,651.43	0.00		
WES.AX	Wesfarmers Limited	856.00	856.00	0.00		366.86			1,222.86	0.00		
WBC.AX	Westpac Banking Corporation	1,754.50	1,754.50	0.00		751.93			2,506.43	0.00		
WBCPE.AX	Westpac Banking Corporation - Capital Notes 3	437.48	437.48	0.00		187.49			624.97	0.00		
WPL.AX	Woodside Petroleum Limited	2,059.11	2,059.11	0.00		882.47			2,941.58	0.00		
		23,579.54	19,694.28	3,551.85	333.41	8,440.40	0.00	0.00	32,019.94	0.00	0.00	0.00
Stanled Se	ocuritios	-	-	-								

Stapled Securities

Popovic Super Fund Investment Income Report

As at 30 June 2022

Investme	nt	Total Income	Franked	Unfranked	Interest/ Other	Franking Credits	Foreign Income	As Foreign Credits * 1	ssessable Income (Excl. Capital Gains) * 2		Other Deductions	Distributed Capital Gains	Non- Assessable Payments
CLW.AX	Charter Hall Long Wholesale REIT	1,738.50	0.00	0.00	636.32	0.00	0.00	0.00	636.32	0.00	0.00	0.00	1,102.18
NSR.AX	National Storage REIT	913.40			277.04	0.00	15.12	0.80	292.96		0.00	0.00	621.24
		2,651.90	0.00	0.00	913.36	0.00	15.12	0.80	929.28	0.00	0.00	0.00	1,723.42
Units in L	isted Unit Trusts (Australia	n)											
RCB.AX	Russell Investments Australian Select Corporate Bond ETF	186.26			14.36	0.00	0.00	0.00	14.36		0.00	0.00	171.90
STW.AX	Spdr S&p/asx 200 Fund	1,063.70	681.11	35.09	21.59	296.68	14.75	0.27	1,049.49	0.00	0.00	297.96	13.20
		1,249.96	681.11	35.09	35.95	296.68	14.75	0.27	1,063.85	0.00	0.00	297.96	185.10
		27,975.76	20,375.39	3,586.94	1,777.08	8,737.08	29.87	1.07	34,507.43	0.00	0.00	297.96	1,908.52

Assessable Income (Excl. Capital Gains) Net Capital Gain	198.63
Total Assessable Income	34,706.06

*1 Includes foreign credits from foreign capital gains.

* 2 Assessable Income in the SMSF Annual Return will be different as capital gains and losses from disposals of assets have not been included.

For a breakdown of Distributed Capital Gains and Non-Assessable Payments refer to Distributions Reconciliation Report.

Popovic Super Fund Realised Capital Gains Report

For The Period 01 July 2021 - 30 June 2022

Investment		Acc	ounting Treatme	nt					Tax Treatme	ent		
Purchase Contract Date	Disposal Contract Date	Units	Cost	Proceeds	Accounting Profit/(Loss)	Adjusted Cost Base	Reduced Cost Base	Indexed Cost Base	Indexed Gains	Discounted Gains (Gross)	Other Gains	Capita Loss
Shares in List	ted Companies ((Australian)										
AKE.AX - A	Ilkem Limited											
09/03/2021	28/03/2022	2,500.00	10,249.28	26,568.78	16,319.50	10,249.28	10,249.28	0.00	0.00	16,319.50	0.00	0.00
		2,500.00	10,249.28	26,568.78	16,319.50	10,249.28	10,249.28	0.00	0.00	16,319.50	0.00	0.00
CGC.AX - C	Costa Group Hold	lings Limited										
15/11/2021	12/01/2022	7,500.00	23,367.52	22,238.63	(1,128.89)	23,367.52	23,367.52	0.00	0.00	0.00	0.00	(1,128.89)
		7,500.00	23,367.52	22,238.63	(1,128.89)	23,367.52	23,367.52	0.00	0.00	0.00	0.00	(1,128.89)
MMS.AX - I	McMillan Shakes	peare Limited										
26/08/2021	15/11/2021	700.00	9,011.12	9,417.39	406.27	9,011.12	9,011.12	0.00	0.00	0.00	406.27	0.00
09/03/2021	15/11/2021	1,100.00	13,878.10	14,798.76	920.66	13,878.10	13,878.10	0.00	0.00	0.00	920.66	0.00
		1,800.00	22,889.22	24,216.15	1,326.93	22,889.22	22,889.22	0.00	0.00	0.00	1,326.93	0.00
		11,800.00	56,506.02	73,023.56	16,517.54	56,506.02	56,506.02	0.00	0.00	16,319.50	1,326.93	(1,128.89)
Units in Liste	d Unit Trusts (A	ustralian)										
STW.AX - S	Spdr S&p/asx 200) Fund										
		0.00	0.00	0.00	0.00	0.00	0.00	0.00	0.00	297.95	0.00	0.00
		0.00	0.00	0.00	0.00	0.00	0.00	0.00	0.00	297.95	0.00	0.00
		0.00	0.00	0.00	0.00	0.00	0.00	0.00	0.00	297.95	0.00	0.00
		11,800.00	56,506.02	73,023.56	16,517.54	56,506.02	56,506.02	0.00	0.00	16,617.45	1,326.93	(1,128.89)

Popovic Super Fund Members Statement

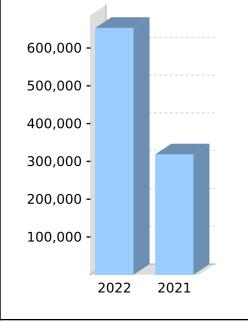
Helena Popovic

20 Jabiru Avenue Burleigh Waters, Queensland, 4220, Australia

Your Details

Your Details		Nominated Beneficiaries: N/A				
Date of Birth :	Provided	Nomination Type:	N/A			
Age:	55	Vested Benefits:	653,187.19			
Tax File Number:	Provided	Total Death Benefit:	653,187.19			
Date Joined Fund:	27/01/2021					
Service Period Start Date:						
Date Left Fund:						
Member Code:	POPHEL00001A					
Account Start Date:	27/01/2021					
Account Phase:	Accumulation Phase					
Account Description:	Accumulation					

Your Balance		Your Detailed Account Summary		
Total Benefits	653,187.19		This Year	Last Year
Preservation Components		Opening balance at 01/07/2021	318,468.93	
Preserved	653,064.10	Increases to Member account during the period		
Unrestricted Non Preserved	123.09	Employer Contributions	90.91	
Restricted Non Preserved		Personal Contributions (Concessional)	27,409.09	50,000.0
Tax Components		Personal Contributions (Non Concessional)	330,000.00	100,000.0
Tax Free	535,064.14	Government Co-Contributions		
Taxable	118,123.05	Other Contributions Proceeds of Insurance Policies		
Investment Earnings Rate	-2.91%	Transfers In		160,205.6
		Net Earnings	(19,115.41)	18,313.0
		Internal Transfer In		



Increases to Member account during the period		
Employer Contributions	90.91	
Personal Contributions (Concessional)	27,409.09	50,000.00
Personal Contributions (Non Concessional)	330,000.00	100,000.00
Government Co-Contributions		
Other Contributions		
Proceeds of Insurance Policies		
Transfers In		160,205.62
Net Earnings	(19,115.41)	18,313.01
Internal Transfer In		
Decreases to Member account during the period		
Pensions Paid		
Contributions Tax	4,125.00	7,500.00
Income Tax	(458.67)	2,549.70
No TFN Excess Contributions Tax		
Excess Contributions Tax		
Refund Excess Contributions		
Division 293 Tax		
Insurance Policy Premiums Paid		
Management Fees		
Member Expenses		
Benefits Paid/Transfers Out		
Superannuation Surcharge Tax		
Internal Transfer Out		
Closing balance at 30/06/2022	653,187.19	318,468.93

Trustee's Disclaimer

This statement has been prepared by the Trustee for the member whose name appears at the top of this statement. Every effort has been made by the Trustee to ensure the accuracy and completeness of this Statement. The Trustee does not accept any liability for any error, omission or misprint. All amounts shown in relation to benefits do not take into account any amounts which may be withheld to satisfy the requirements imposed by the Income Tax Assessment Act 1936.

Signed by all the trustees of the fund

Helena Popovic Director

Self-managed superannuation fund annual return

2022

Who should complete this annual return? To complete this annual return Only self-managed superannuation funds (SMSFs) can complete ■ Print clearly, using a BLACK pen only. this annual return. All other funds must complete the Fund ■ Use BLOCK LETTERS and print one character per box. income tax return 2022 (NAT 71287). 8 M T H 8 T The Self-managed superannuation fund annual return Place |X| in ALL applicable boxes. instructions 2022 (NAT 71606) (the instructions) can assist you to complete this annual return. Postal address for annual returns: The SMSF annual return cannot be used to notify us of a Australian Taxation Office change in fund membership. You must update fund details GPO Box 9845 via ABR.gov.au or complete the Change of details for [insert the name and postcode superannuation entities form (NAT 3036). of your capital city] For example; Australian Taxation Office GPO Box 9845 SYDNEY NSW 2001 Section A: Fund information To assist processing, write the fund's TFN at 1 Tax file number (TFN) the top of pages 3, 5, 7, 9 and 11. The ATO is authorised by law to request your TFN. You are not obliged to quote your TFN but not quoting it could increase O the chance of delay or error in processing your annual return. See the Privacy note in the Declaration. 2 Name of self-managed superannuation fund (SMSF) 3 Australian business number (ABN) (if applicable) **Current postal address** 4 Suburb/town State/territory Postcode

5	Annual return status Is this an amendment to the SMSF's 2022 return?	A No	Yes
	Is this the first required return for a newly registered SMSF?	B No	Yes

6 SMSF auditor Auditor's name		
Title: Mr Mrs Miss Ms Other Family name		
First given name	Other given names	
SMSF Auditor Number Auditor's	phone number	
Postal address		
Suburb/town		State/territory Postcode
Date audit was completed A /	th Year	
Was Part A of the audit report qualified?	B No Yes	
Was Part B of the audit report qualified?	C No Yes	
If Part B of the audit report was qualified, have the reported issues been rectified?	D No Yes	

7 Electronic funds transfer (EFT)

We need your self-managed super fund's financial institution details to pay any super payments and tax refunds owing to you.

A Fund's financial institution account details

This account is used for super contributions and rollovers. Do not provide a tax agent account here. Fund BSB number Fund account number Fund account name

I would like my tax refunds made to this account. Go to C.

B Financial institution account details for tax refunds

This account is used for tax refunds. You can provide a tax agent account here.BSB numberAccount numberAccount nameAccount number

C Electronic service address alias

Provide the electronic service address alias (ESA) issued by your SMSF messaging provider. (For example, SMSFdataESAAlias). See instructions for more information.

8	Status	s of SMSF	Australian superannuation	on fund	A No	Yes	Fund benefit structure B	Code				
			e fund trust deed allow accepta vernment's Super Co-contributi Low Income Super Am	on and	C No	Yes						
9	Was tl No		bund up during the income If yes, provide the date on which the fund was wound up	e year? _{Day}	Month	Year	Have all tax lodgment and payment obligations been met? No	s				
10	Exempt current pension income Did the fund pay retirement phase superannuation income stream benefits to one or more members in the income year?											
	To claim a tax exemption for current pension income, you must pay at least the minimum benefit payment under the law. Record exempt current pension income at Label A.											
	No Go to Section B: Income.											
	Yes Exempt current pension income amount A \$											
	Which method did you use to calculate your exempt current pension income?											
		Segregated assets method B										
	Unsegregated assets method C) Was an actuarial certificate obtained? D Yes											
	Did the fund have any other income that was assessable?											
	E Yes	Go to	Section B: Income.									
	No Choosing 'No' means that you do not have any assessable income, including no-TFN quoted contributions. Go to Section C: Deductions and non-deductible expenses. (Do not complete Section B: Income.)											
			tled to claim any tax offsets, you ion D: Income tax calculation st									

Section B: Income

Do not complete this section if all superannuation interests in the SMSF were supporting superannuation income streams in the retirement phase for the entire year, there was no other income that was assessable, and you have not realised a deferred notional gain. If you are entitled to claim any tax offsets, you can record these at Section D: Income tax calculation statement.



Section C: Deductions and non-deductible expenses

12 Deductions and non-deductible expenses

Under 'Deductions' list all expenses and allowances you are entitled to claim a deduction for. Under 'Non-deductible expenses', list all other expenses or normally allowable deductions that you cannot claim as a deduction (for example, all expenses related to exempt current pension income should be recorded in the 'Non-deductible expenses' column).

	DEDUCTIONS	NON-DEDUCTIBLE EXPI	ENSES
Interest expenses within Australia	A1 \$	A2 \$	
Interest expenses overseas	B1 \$	B2 \$	
Capital works expenditure	D1 \$	D2 \$	
Decline in value of depreciating assets	E1 \$	E2 \$	
Insurance premiums – members	F1 \$	F2 \$	
SMSF auditor fee	H1 \$	H2 \$	
Investment expenses	l1 \$	12 \$	
Management and administration expenses	J1 \$	J2 \$	
Forestry managed investment scheme expense	U1 \$	U2 \$	Code
Other amounts	L1 \$	L2 \$	

Tax losses deducted M1 \$

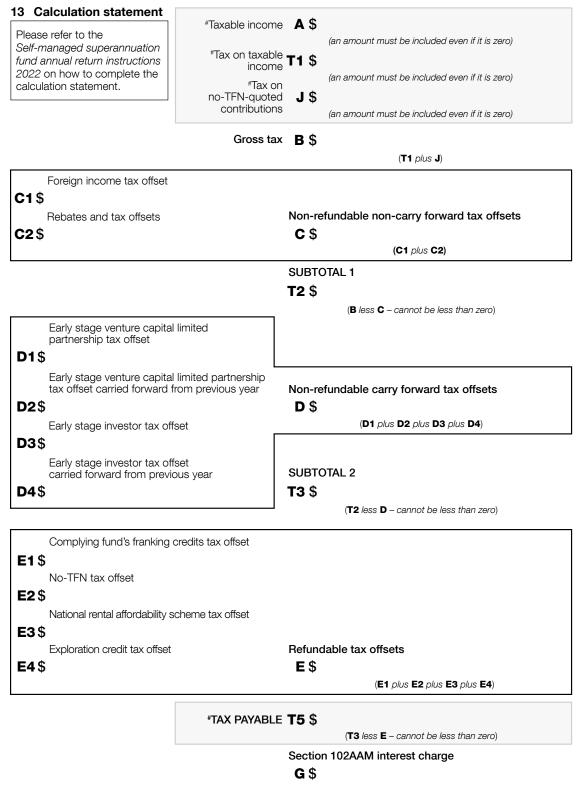
TOTAL DEDUCTIONS	TOTAL NON-DEDUCTIBLE EXPENSES
N \$	Y \$
(Total A1 to M1)	(Total A2 to L2)
#TAXABLE INCOME OR LOSS	Loss TOTAL SMSF EXPENSES
0\$	Z \$
(TOTAL ASSESSABLE INCOME /ess TOTAL DEDUCTIONS)	(N plus Y)

[#]This is a mandatory label.

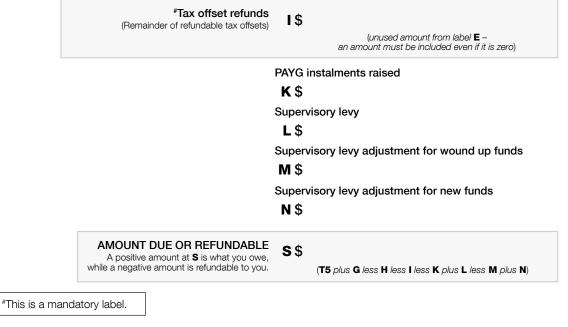
Section D: Income tax calculation statement

[#]Important:

Section B label R3, Section C label O and Section D labels A,T1, J, T5 and I are mandatory. If you leave these labels blank, you will have specified a zero amount.



		(H1 plus H2 plus H3 plus H5 plus H6 plus H8)
-18 \$;	Н\$
	Credit for foreign resident capital gains withholding amounts	Eligible credits
H6 \$	i	
	Credit for interest on no-TFN tax offset	
H5\$	i	
	Credit for TFN amounts withheld from payments from closely held trusts	
Н3\$	i	
	Credit for tax withheld – where ABN or TFN not quoted (non-individual)	
H2\$	i	
	Credit for tax withheld – foreign resident withholding (excluding capital gains)	
H1\$	i	
	Credit for interest on early payments – amount of interest	



Section E: Losses

14 Losses

If total loss is greater than \$100,000, complete and attach a *Losses schedule 2022*.

Tax losses carried forward to later income years **U** \$

Net capital losses carried forward to later income years **V** \$

Section F:	Member information	on		
MEMBER 1				
Fitle: Mr Mrs Family name	Miss Ms Other			
first given name	Other	r given n	ames	
Member's TFN See the Privacy note in [.]	the Declaration.		Day M Date of birth	Aonth Year
Contributions	OPENING ACCOUNT BALANCE	\$		
Refer to instruction	ns for completing these labels.	Н\$	Proceeds from primary residence disposa	I
C \$ CGT small bus D \$ Personal injury E \$ Spouse and ch F \$	al employer ibutions iness retirement exemption iness 15-year exemption amount	H1 I\$ J\$ K\$ L\$ T\$	Non-assessable foreign superannuation ful Transfer from reserve: assessable amount Transfer from reserve: non-assessable am Contributions from non-complying funds and previously non-complying funds Any other contributions (including Super Co-contributions and Low Income Super Amounts)	nount und amount
	TOTAL CONTRIBUTIONS	N \$	(Sum of labels A to M)	1
Other transactions		0\$	Allocated earnings or losses	Loss
S1 \$	phase account balance ase account balance	P \$	Outward rollovers and transfers	
- Non CDBİS S2 \$ Retirement pha	ase account balance	Q \$ R1 \$	Lump Sum payments	Code
- CDBIS S3 \$		R2 \$	Income stream payments	Code
TRIS Count	CLOSING ACCOUNT BALANCE	S \$	(S1 plus S2 plus S3)	
	Accumulation phase value	X1 \$		
	Retirement phase value	X2 \$		
	Outstanding limited recourse borrowing arrangement amount	Y \$		

5	Section H: Assets and liab	oilities		
5a	Australian managed investments	Listed trusts	A \$	5
		Unlisted trusts	в \$	6
		Insurance policy	C \$	5
	Othe	r managed investments	D \$	6
b	Australian direct investments	Cash and term deposits	E \$	8
	Limited recourse borrowing arrangements Australian residential real property	Debt securities	F \$	5
	J1 \$	Loans	G \$	5
	Australian non-residential real property	Listed shares	н \$	6
	J2 \$ Overseas real property	Unlisted shares	1 \$	6
	J3 \$	Limited recourse	JS	8
		orrowing arrangements		y
	J4 \$	Non-residential real property	κ \$	6
	Overseas shares	Residential		
	J5 \$	real property	LS	
	Other	Collectables and personal use assets	M \$	5
	J6 \$			•
	Property count	Other assets	0 1	b
	J7			
ic	Other investments	Crypto-Currency	N \$	5
5d	Overseas direct investments	Overseas shares	Р\$	5
	Overseas non-	residential real property	Q \$	5
	Overseas	residential real property	R\$	6
	Oversea	s managed investments	S \$	6
		Other overseas assets	т \$	5
	TOTAL AUSTRALIAN AND (Sum of labels		U \$	5

(known as in-house assets) at the end of the income year?

15f	Limited recourse borrowing arrangements If the fund had an LRBA were the LRBA borrowings from a licensed financial institution? Did the members or related parties of the fund upp percent quarteriation or other		No		Yes			
	fund use personal guarantees or other security for the LRBA?	D	NO	Ì	res			
16	LIABILITIES	_						
	Borrowings for limited recourse borrowing arrangements							
	V1 \$							
	Permissible temporary borrowings							
	V2 \$							
	Other borrowings							7
	V3 \$			Borrow	vings	V	\$	
	Total member clos total of all CLOSING ACCOUNT BALANCEs fr					w	\$	
			Rese	rve acco	ounts	X	\$	
		_	0	ther liab	ilities	Y	\$	
		-	τοτα	L LIABI	LITIES	z	\$	

Section I: Taxation of financial arrangements

17 Taxation of financial arrangements (TOFA)

- Total TOFA gains H\$
- Total TOFA losses

Section J: Other information

Family trust election status

- If the trust or fund has made, or is making, a family trust election, write the four-digit **income year specified** of the election (for example, for the 2021–22 income year, write **2022**).
 - If revoking or varying a family trust election, print **R** for revoke or print **V** for variation, and complete and attach the *Family trust election, revocation or variation 2022.* **B**

Interposed entity election status

- If the trust or fund has an existing election, write the earliest income year specified. If the trust or fund is making one or more elections this year, write the earliest income year being specified and complete an *Interposed entity election or revocation 2022* for each election.
 - If revoking an interposed entity election, print **R**, and complete and attach the *Interposed entity election or revocation 2022*.

Section K: Declarations



Penalties may be imposed for false or misleading information in addition to penalties relating to any tax shortfalls.

Important

Before making this declaration check to ensure that all income has been disclosed and the annual return, all attached schedules and any additional documents are true and correct in every detail. If you leave labels blank, you will have specified a zero amount or the label was not applicable to you. If you are in doubt about any aspect of the annual return, place all the facts before the ATO.

Privacy

The ATO is authorised by the Taxation Administration Act 1953 to request the provision of tax file numbers (TFNs). We will use the TFN to identify the entity in our records. It is not an offence not to provide the TFN. However if you do not provide the TFN, the processing of this form may be delayed.

Taxation law authorises the ATO to collect information and disclose it to other government agencies. For information about your privacy go to ato.gov.au/privacy

TRUSTEE'S OR DIRECTOR'S DECLARATION:

I declare that, the current trustees and directors have authorised this annual return and it is documented as such in the SMSF's records. I have received a copy of the audit report and are aware of any matters raised therein. The information on this annual return, including any attached schedules and additional documentation is true and correct.

Authorised trustee's, director's or public officer's signature

	Day		Month		Year
Date		/		/	

Day

Month

/

/

Year

Preferred trustee or director contact details:

Title:	Mr	Mrs	Miss	Ms	Other
Family	name				

First given name

Other given names

Phone number Email address

Non-individual trustee name (if applicable)

ABN of	non-individual	trustee
--------	----------------	---------

Time taken to prepare and complete this annual return Hrs

🚺 The Commissioner of Taxation, as Registrar of the Australian Business Register, may use the ABN and business details which you provide on this annual return to maintain the integrity of the register. For further information, refer to the instructions.

TAX AGENT'S DECLARATION:

I declare that the Self-managed superannuation fund annual return 2022 has been prepared in accordance with information provided by the trustees, that the trustees have given me a declaration stating that the information provided to me is true and correct, and that the trustees have authorised me to lodge this annual return. Tax agent's signature

		Date	/	/
Tax agent's contact details				
Title: Mr Mrs Miss Ms Other				
Family name				
First given name	Other given names			
Tax agent's practice				
Tax agent's phone number	Reference number	Tax	agent number	