Bruwen Superannuation Fund

Financial Statements and Reports For the period 30 June 2022

> Initiative Accounting Group 2/10 Lake Kawana Blvd Birtinya QLD 4575

Phone: 07 5437 8888 Fax: 07 5437 8811 Email: info@initiativegroup.com.au

Bruwen Superannuation Fund Reports Table of Contents

Report Name	Page No.
Cover Letter	1
Operating Statement (Profit and Loss) Report	2
Operating Statement (Profit and Loss) Report	3
Statement of Financial Position (Balance Sheet)	5
Statement of Financial Position (Balance Sheet)	6
Notes to the Financial Statements	8
Trustee Declaration Report	13
Compilation Report - SMSF	14
Statement of Taxable Income Report	15
Annual Return - SMSF	16
Annual Return CGT Schedule - SMSF	28
Annual Return Losses Schedule - SMSF	31
Electronic Lodgment Declaration	34
Annual Trustee Minutes/Resolutions	35
Member Statement	38
Member Summary Report	42
Contribution Cap Report	43
Investment Summary Report	45
Investment Allocation	46
Investment Performance	49

Bruwen Superannuation Fund Operating Statement For the period 1 July 2021 to 30 June 2022

	Note	2022 \$	2021 \$
Income			
Investment Income			
Dividends	7A	118,786	64,661
Interest	7B	414	566
Other Income		22	-
	-	119,221	65,227
Expenses	-	<u> </u>	
Member Payments			
Pensions Paid		100,000	40,000
Other Expenses			
Accountancy Fee		3,328	3,324
Audit Insurance		-	320
SMSF Supervisory Levy		259	259
Investment Losses			
Decrease in Market Value	8A	204,025	(474,979)
		307,611	(431,076)
Benefits Accrued as a Result of Operations before Ir	ncome Tax	(188,390)	496,303
Income Tax			
Income Tax Expense		851	415
		851	415
Benefits Accrued as a Result of Operations	-	(189,241)	495,888

Bruwen Superannuation Fund Detailed Operating Statement For the period 1 July 2021 to 30 June 2022

	Note	2022	2021
		\$	\$
Income			
Investment Income			
Dividends	7A		
Shares in Listed Companies			
Australia & New Zealand Banking Group Limited		25,197	10,647
Bank of Queensland Limited		1,130	745
Bendigo Bank Limited		9,834	5,195
BHP Group Limited		15,152	3,084
Coles Group Limited.		1,718	1,704
Commonwealth Bank of Australia		26,191	17,321
Endeavour Group Limited		634	-
Insurance Australia Group Limited		1,051	387
National Australia Bank Limited		12,878	6,084
Suncorp-Metway Limited		4,488	2,276
Wesfarmers Limited		4,787	5,153
Westpac Banking Corporation		11,502	8,460
Woodside Energy Group Ltd		1,169	322
Woolworths Limited		3,056	3,284
Interest	7B		
Cash At Bank			
CBA Business a/c 10045918		1	-
CBA Online Saver a/c 10290737		-	5
RaboDirect Premium a/c 0006128-10		2	2
RaboDirect Savings a/c 0006128-00		411	559
Other Income			
Fee Refund		22	-
		119,221	65,227
		· · · · · ·	,

Bruwen Superannuation Fund Detailed Operating Statement For the period 1 July 2021 to 30 June 2022

Expenses

Member Payments Pensions Paid		
Dr Bruce Goldshaft ABP 100% Tax Free	100,000	40,000
Other Expenses	100,000	40,000
Accountancy Fee	3,328	3,324
Audit Insurance	-	320
SMSF Supervisory Levy	259	259
Investment Losses		
Decrease in Market Value 8A		
Shares in Listed Companies		
Australia & New Zealand Banking Group Limited	76,017	(118,124)
Bank of Queensland Limited	4,387	(5,286)
Bendigo Bank Limited	18,443	(45,198)
BHP Group Limited	7,649	(13,324)
Coles Group Limited.	(1,419)	158
Commonwealth Bank of Australia	46,397	(148,870)
Endeavour Group Limited	(17,229)	-
Insurance Australia Group Limited	4,425	3,374
National Australia Bank Limited	(8,305)	(56,784)
Suncorp-Metway Limited	575	(8,319)
Wesfarmers Limited	29,939	(28,126)
Westpac Banking Corporation	41,987	(52,300)
Woodside Energy Group Ltd	(4,599)	(245)
Woolworths Limited	5,758	(1,935)
	307,611	(431,076)
Benefits Accrued as a Result of Operations before Income Tax	(188,390)	496,303
Income Tax		
Income Tax Expense		
Income Tax Expense	851	415
	851	415
Benefits Accrued as a Result of Operations	(189,241)	495,888

Bruwen Superannuation Fund Statement of Financial Position as at 30 June 2022

	Note	2022 \$	2021 \$
Assets			
Investments			
Shares in Listed Companies	6A	1,521,134	1,723,506
Other Assets			
Cash At Bank		148,494	150,965
Current Tax Assets		34,470	18,867
Total Assets	-	1,704,098	1,893,339
Liabilities			
Total Liabilities		<u> </u>	<u> </u>
Net Assets Available to Pay Benefits	-	1,704,098	1,893,339
Represented by:	-		
Liability for Accrued Benefits	2		
Dr Bruce Goldshaft		1,704,098	1,893,339
Total Liability for Accrued Benefits		1,704,098	1,893,339

Bruwen Superannuation Fund Detailed Statement of Financial Position as at 30 June 2022

	Note	2022	2021
		\$	\$
Assets			
nvestments			
Shares in Listed Companies	6A		
Australia & New Zealand Banking Group Limited		273,635	349,651
Bank of Queensland Limited		11,993	16,380
Bendigo Bank Limited		117,801	136,244
BHP Group Limited		43,106	50,756
Coles Group Limited.		35,104	33,684
Commonwealth Bank of Australia		441,868	488,264
Endeavour Group Limited		17,229	-
Insurance Australia Group Limited		24,115	28,540
National Australia Bank Limited		194,414	186,110
Suncorp-Metway Limited		48,587	49,162
Wesfarmers Limited		82,605	116,486
Westpac Banking Corporation		129,753	171,740
Woodside Energy Group Ltd		19,900	9,706
Woolworths Limited		81,026	86,784
Other Assets	-		
Cash At Bank			
CBA Business a/c 10045918		7,666	7,571
CBA Direct Investment a/c 12639703		82	60
RaboDirect Premium a/c 0006128-10		1,868	1,866
RaboDirect Savings a/c 0006128-00		138,879	141,468
Current Tax Assets	-		
Provision for Income Tax		(851)	(415
Franking Credits			, ,
Shares in Listed Companies			
Australia & New Zealand Banking Group Limited		7,559	3,194
Bank of Queensland Limited		339	223
Bendigo Bank Limited		2,950	1,559
BHP Group Limited		4,546	925
Coles Group Limited.		515	511
Commonwealth Bank of Australia		7,857	5,196
Endeavour Group Limited		190	-,
National Australia Bank Limited		3,863	1,825
Suncorp-Metway Limited		1,346	683
Wesfarmers Limited		1,436	1,546
Westpac Banking Corporation		3,451	2,538
Woodside Energy Group Ltd		351	2,000 97
Woolworths Limited		917	985
Total Assets	-		
וטומו הסשלוש	_	1,704,098	1,893,339

Liabilities

Total Liabilities

-

=

-

The accompanying notes form part of these financial statements. This report should be read in conjunction with the accompanying compilation report.

Bruwen Superannuation Fund Detailed Statement of Financial Position as at 30 June 2022

	Note	2022 \$	2021 \$
Net Assets Available to Pay Benefits	-	1,704,098	1,893,339
Represented by:	=		
Liability for Accrued Benefits	2		
Dr Bruce Goldshaft			
ABP 100% Tax Free		1,615,177	1,799,038
Accumulation		88,921	94,301
Total Liability for Accrued Benefits		1,704,098	1,893,339

Note 1 - Statement of Significant Accounting Policies

The following significant accounting policies have been adopted in the preparation and presentation of the financial statements. They have been consistently applied in the current and previous periods unless otherwise stated to ensure the financial information satisfies the concept of relevance and reliability.

(a) Statement of Compliance

The trustees have prepared the financial statements on the basis that the superannuation fund is a non-reporting entity because the members are able to command the preparation of tailored reports so as to satisfy specifically all of their information needs and there are no other users dependent on the financial statements. The financial statements are therefore special purpose financial statements that have been prepared in accordance with the legislative requirements of the *Superannuation Industry (Supervision) Act 1993* and *Regulations 1994* and the provisions of the Trust Deed. The trustees have determined that the accounting policies adopted are appropriate to meet their needs.

(b) Basis of Preparation

The financial statements have been prepared on a cash basis using historical costs convention unless stated otherwise. For investments and financial liabilities, they are measured at market values.

The financial statements are presented in Australian dollars, which is the functional currency of the fund.

(c) Use of Accounting Estimates and Judgments

The preparation of financial statements requires the trustees to make judgments, estimates and assumptions that affect the application of accounting policies and the reported amounts of assets and liabilities, income and expenses. The estimates and associated assumptions are based on historical experience and various other factors that are believed to be reasonable under the circumstance, the results of which form the basis of making the judgments. Actual results may differ from these estimates.

Estimates and underlying assumptions are reviewed on an ongoing basis. Revisions to accounting estimates are recognised in the period in which the estimate is revised and in any future period affected.

(d) Cash and Cash Equivalents

Cash and cash equivalents include cash on hand, deposits held at call with banks or financial institutions and short-term, highly liquid investments that are readily convertible to cash and are subject to an insignificant risk of change in value.

(e) Foreign Currency

Any foreign currency transactions during the financial year are brought to account using the exchange rate in effect at the date of the transaction. Foreign currency monetary items at reporting date are translated at the exchange rate existing at reporting date. Exchange differences are recognised in the operating statement in the period in which they arise.

(f) Valuation of Assets

Investment

An investment is initially recognised when as a result of past transactions or events, the Fund controls the future economic benefits expected to flow from the asset.

The investment assets are firstly recorded at cost, being the fair value of the consideration given. After initial recognition, they are measured at market value. Gains or losses arising from changes in market value are recognised on the Operating Statement in the periods in which they occur.

Market value as defined in s10 of *SISA 1993*, in relation to an asset, means the amount that a willing buyer of the asset could reasonably be expected to pay to acquire the asset from a willing seller if the following assumptions were made:

- i. that the buyer and the seller dealt with each other at arm's length in relation to the sale;
- ii. that the sale occurred after proper marketing of the asset;
- iii. that the buyer and the seller acted knowledgeably and prudentially in relation to the sale.

As disposal costs are generally immaterial unless otherwise stated, market value approximates fair value.

Market values for various types of investment have been determined as follows:

- i. listed securities, government and other fixed interest securities for which there is a readily available market quotation, the valuation is recorded as the last quoted sale price as at the close of business on reporting date. If the listed securities are foreign, they are also converted to Australian dollars using the exchange rate at the close of business on the reporting date;
- ii. unit trusts and managed funds are stated by reference to the unit redemption price quoted by the fund manager at the end of the reporting period;
- iii. unlisted investments are stated at the Trustees' valuation based on estimated market value at balance date; or where necessary, upon external valuers' expert opinions;
- iv. Investment properties are carried at market value and are held for the purpose of generating long-term rental yields and capital appreciation. The Trustees give consideration to the value of the investment property each financial year and revalue when a significant event occurs or when deemed appropriate. Where an external valuation has been obtained, the valuation is based on objective and supportable data and has been carried out by a property valuation service provider or qualified independent valuer as appropriate.

Financial Liabilities

The Fund initially recognises a financial liability on the date it becomes a party to the contractual provisions of the instrument.

Financial liabilities including credit balances of hedging instruments and derivatives are measured at market values as at the reporting date. Any change in market values of the financial liabilities since the beginning of the reporting period shall be included in the profit or loss for the reporting period. As disposal costs are generally immaterial, unless otherwise stated, market value approximates fair value.

Receivables and Payables

Current assets such as accounts receivable, which are expected to be recovered within twelve months after the reporting period, are carried at nominal amounts which approximate the fair values.

Accounts payable are recognised when the Fund becomes obliged to make future payments resulting from the goods and services received, whether or not billed to the Fund and are carried at nominal amounts which are equivalent to fair values.

(g) Revenue Recognition

Revenue is recognised to the extent that it is probable that the economic benefits will flow to the Fund and the revenue can be reliably measured. Revenue is measured at the fair value of consideration received or receivable. The following recognition criteria relate to the specific items of revenue the Fund receives:

Interest

The interest revenue is recognised by the Fund on a cash receipt basis, unless the Fund chooses the accrual method and the amount can be reliably measured by reference to the principal outstanding and using the effective interest rate of the instrument calculated at the acquisition or origination date.

Dividend Revenue

The entitlement to a dividend is based on the date the shares are quoted ex-dividend; the actual dividend revenue is recognised by the Fund when it is received.

Distribution Revenue

Distributions from unit trusts and managed funds are recognised as at the date the unit value is quoted ex-distributions and if not received at the end of the reporting period, are reflected in the statement of financial position as a receivable at market value.

Rental Income

Rent from investment properties is recognised by the Fund on a cash receipt basis.

Movement in market values

Changes in the market value of investments are determined as the difference between the market value at balance date or consideration received (if sold during the year) and the market value as at the prior year end or cost (if the investment was acquired during the period). All movements are recognised in the Operating Statement.

Contributions and Rollovers In

Contributions and rollovers in are recognised when the control and the benefits from the revenue have been attained and are recorded by the Fund, gross of any taxes, in the period to which they relate.

The financial report was authorised for issue on 25 July 2022 by the trustee of the fund.

Note 2 – Liability for Accrued Benefits

The liability for accrued benefits represents the fund's present obligation to pay benefits to members and beneficiaries and has been calculated as the difference between the carrying amount of the assets and the carrying amount of the other payables and income tax liabilities as at the end of the reporting period. Changes in the Liability for Accrued Benefits are as follows:

	Current
Liability for Accrued Benefits at beginning of period	1,893,339
Benefits Accrued during the period	(89,241)
Benefits Paid during the period	(100,000)
Liability for Accrued Benefits at end of period	1,704,098

Any amount in the Unallocated Contributions account represent amounts that have been received by the fund from either the members of the fund or a third party but have not been allocated to any specific member as at the reporting date. It is the intention of the trustee to allocate any such amounts recorded as unallocated contributions within 28 days following the end of the month to specific fund member, which will increase the liability for members accrued benefits.

Note 3 – Vested Benefits

Vested benefits are benefits which are not conditional upon continued membership of the fund (or any factor other than resignation from the plan) and include benefits which members were entitled to receive had they terminated their fund membership as at the reporting period.

	Current
Vested Benefits at beginning of period	1,893,339
Benefits Accrued during the period	(89,241)
Benefits Paid during the period	(100,000)
Vested Benefits at end of period	1,704,098

Note 4 – Guaranteed Benefits

No guarantees have been made in respect of any part of the liability for accrued benefits.

Note 5 – Funding Arrangements

No fixed funding arrangements were in place for the Fund as at year end.

Note 6A – Shares in Listed Companies

·····	Current
At market value:	
Australia & New Zealand Banking Group Limited	273,635
Bank of Queensland Limited	11,993
Bendigo Bank Limited	117,801
BHP Group Limited	43,106
Coles Group Limited.	35,104
Commonwealth Bank of Australia	441,868
Endeavour Group Limited	17,229
Insurance Australia Group Limited	24,115
National Australia Bank Limited	194,414
Suncorp-Metway Limited	48,586
Wesfarmers Limited	82,605
Westpac Banking Corporation	129,753
Woodside Energy Group Ltd	19,900
Woolworths Limited	81,026
	1,521,134

Note 7A – Dividends

Current

	118,786
Woolworths Limited	3,056
Woodside Energy Group Ltd	1,169
Westpac Banking Corporation	11,502
Wesfarmers Limited	4,787
Suncorp-Metway Limited	4,488
National Australia Bank Limited	12,878
Insurance Australia Group Limited	1,051
Endeavour Group Limited	634
Commonwealth Bank of Australia	26,191
Coles Group Limited.	1,718
BHP Group Limited	15,152
Bendigo Bank Limited	9,834
Bank of Queensland Limited	1,130
Australia & New Zealand Banking Group Limited	25,197

Note 7B – Interest

Current

CBA Business a/c 10045918	1
CBA Online Saver a/c 10290737	0
RaboDirect Premium a/c 0006128-10	2
RaboDirect Savings a/c 0006128-00	411
	414

This report should be read in conjunction with the accompanying compilation report.

Current

Note 8A – Decrease in Market Value

Shares in Listed Companies	
Australia & New Zealand Banking Group Limited	76,017
Bank of Queensland Limited	4,387
Bendigo Bank Limited	18,443
BHP Group Limited	7,649
Coles Group Limited.	(1,419)
Commonwealth Bank of Australia	46,397
Endeavour Group Limited	(17,229)
Insurance Australia Group Limited	4,425
National Australia Bank Limited	(8,305)
Suncorp-Metway Limited	575
Wesfarmers Limited	29,939
Westpac Banking Corporation	41,987
Woodside Energy Group Ltd	(4,599)
Woolworths Limited	5,758
	204,025

This report should be read in conjunction with the accompanying compilation report.

In the opinion of the Trustees of the Bruwen Superannuation Fund.

The Fund is not a reporting entity and this special purpose financial report should be prepared in accordance with the accounting policies described in Note 1 to these financial statements.

- (i) the financial statements and notes to the financial statements for the year ended 30 June 2022 present fairly the financial position of the Fund at 30 June 2022 and the results of its operations for the year then ended in accordance with the accounting policies described in Note 1 to the financial statements; and
- (ii) the financial statements and notes to the financial statements have been prepared in accordance with the requirements of the Trust Deed; and
- (iii) the operation of the Fund has been carried out in accordance with its Trust Deed and in compliance with the requirements of the Superannuation Industry (Supervision) Act 1993 during the year ended 30 June 2022.

Signed in accordance with a resolution of the trustees by:

...... Dated:/......

Richard Goldshaft Trustee

Compilation Report to the Trustees and Members of Bruwen Superannuation Fund

ABN 59 727 049 211 For the period 1 July 2021 to 30 June 2022

On the basis of the information provided by the Trustees of Bruwen Superannuation Fund, we have compiled the accompanying special purpose financial statements of Bruwen Superannuation Fund for the period ended 30 June 2022, which comprise the Statement of Financial Position, Operating Statement, a summary of significant accounting policies and other explanatory notes.

The specific purpose for which the special purpose financial statements have been prepared is to provide information relating to the performance and financial position of Bruwen Superannuation Fund that satisfies the information needs of the trustees and the members.

The Responsibility of Trustees

The Trustees of Bruwen Superannuation Fund are solely responsible for the information contained in the special purpose financial statements and have determined that the basis of accounting adopted and financial reporting framework used are appropriate to meet the needs of the members.

Our Responsibility

On the basis of information provided by the Trustees of Bruwen Superannuation Fund, we have compiled the accompanying special purpose financial statements in accordance with the same financial reporting framework/basis of accounting used above and **APES 315**: *Compilation of Financial Information*.

Our procedures use accounting expertise to collect, classify and summarise the financial information, which the Trustees provided, in compiling the financial statements. Our procedures do not include verification or validation procedures. No audit or review has been performed and accordingly no assurance is expressed.

The special purpose financial statements were compiled exclusively for the benefit of the Trustees and members of the fund and purpose identified above. We do not accept responsibility to any other person for the contents of the special purpose financial statements.

Signature of Accountant

Dated: 25 July 2022

Name of Signatory:	Mrs Kim Jay
Address:	Suite 2 The Edge East 10 Lake Kawana Blvd BIRTINYA, QLD 4575

¹ Refer to AUASB Standards for the issuance of audit opinions and review conclusions

Bruwen Superannuation Fund Statement of Taxable Income For the Period from 1 July 2021 to 30 June 2022

	Tax	
	Retu	
Description	Re	
Income	<u>Sectio</u>	on B
Total Gross Interest	С	413
Total Unfranked Dividend Amount	J	1,050
Total Franked Dividend Amount	К	82,414
Total Dividend Franking Credit	L	35,320
Total Other Income	S	21
Total Exempt Current Pension Income	Y	(113,116)
Total Assessable Income		6,102
Deductions	Sectio	on C
Total Management and Administration Expenses	J	170
Total Other Deductions	L	259
Total Deductions		429
Taxable Income or Loss	(V - N) O	5,673.00
Income Tax Calculation Statement	<u>Section</u>	on D
Gross Tax		
Gross Tax @ 15% for Concessional Income	30 Jun 2022 T1	851
Total Gross Tax		851
Rebates and Offsets	C	0
SUBTOTAL		851
Total Credit: Refundable Franking Credits	E1	35,321
Total Eligible Credits		0
Net Tax Payable		(34,470)
Total Supervisory Levy	L	259
Total Amount Due / (Refundable)		(34,211)

Self-managed superannuation fund annual return

Who should complete this annual return?

Only self-managed superannuation funds (SMSFs) can complete this annual return. All other funds must complete the Fund income tax return 2022 (NAT 71287).

1

The Self-managed superannuation fund annual return instructions 2022 (NAT 71606) (the instructions) can assist you to complete this annual return.

The SMSF annual return cannot be used to notify us of a
change in fund membership. You must update fund details
via ABR.gov.au or complete the Change of details for
superannuation entities form (NAT 3036).

To complete this annual return

- Print clearly, using a BLACK pen only.
- Use BLOCK LETTERS and print one character per box.



Place X in ALL applicable boxes.

Postal address for annual returns: \mathbf{O} Australian Taxation Office **GPO Box 9845** [insert the name and postcode of your capital city]

> For example; Australian Taxation Office **GPO Box 9845** SYDNEY NSW 2001

Section A: Fund information

Tax file number (TFN) 97257914

To assist processing, write the fund's TFN at the top of pages 3, 5, 7 and 9.

The ATO is authorised by law to request your TFN. You are not obliged to quote your TFN but not quoting it could increase the chance of delay or error in processing your annual return. See the Privacy note in the Declaration.

2 Name of self-managed superannuation fund (SMSF)

Bruwen Superannuation Fund

3 Australian business number (ABN) (if applicable) 59727049211

Current postal address 4

Su	ite 2 The Edge East			
10	Lake Kawana Blvd			
Suk	ourb/town		State/territory	Postcode
BII	RTINYA	QLD	4575	
5	Annual return status Is this an amendment to the SMSF's 2022 return?	A No X Yes		

B No

Yes

Is this the first required return for a r	newly registered SMSF?

1000%+' \$' MS

Fund's tax file number (TFN) 97257914

6 SMSF auditor

Auditor's name			
Title:			
Family name			
Boys			
First given name	Other given names		
Anthony			
SMSF Auditor Number Auditor's phone	number		
100014140 04 10712	2708		
Postal address			
702/20 Hindmarsh Square			
Suburb/town		State/territory	Postcode
ADELAIDE		SA	5000
Day Month	Year		
Date audit was completed			
Was Part A of the audit report qualified?	B No 🗙 Yes		
Was Part B of the audit report qualified?	No X Yes		
If Part B of the audit report was qualified, have the reported issues been rectified?	No Yes		

7 Electronic funds transfer (EFT)

We need your self-managed super fund's financial institution details to pay any super payments and tax refunds owing to you.

A Fund's financial institution account details

This account is used for super contributions and rollovers. Do not provide a tax agent account here.

Fund BSB number	064449	Fund account number	10045918
Fund account name			
Bruce Goldshaft & Ri	chard Goldshaft ATF	Bruwen Superannuation Fu	

I would like my tax refunds made to this account. \square Go to C.

B Financial institution account details for tax refunds

This account is used for tax refunds. You can provide a tax agent account here.

BSB number	Account number	
Account name		

C Electronic service address alias

Provide the electronic service address alias (ESA) issued by your SMSF messaging provider. (For example, SMSFdataESAAlias). See instructions for more information.

smsfdataflow

	1000%' \$' MS
	Fund's tax file number (TFN) 97257914
8	Status of SMSF Australian superannuation fund A No Yes Fund benefit structure B A Code
	Does the fund trust deed allow acceptance of the Government's Super Co-contribution and Low Income Super Amounts?
9	Was the fund wound up during the income year? No Yes If yes, provide the date on which the fund was wound up No Yes
10	Exempt current pension income Did the fund pay retirement phase superannuation income stream benefits to one or more members in the income year?
	To claim a tax exemption for current pension income, you must pay at least the minimum benefit payment under the law. Record exempt current pension income at Label A.
	No Go to Section B: Income.
	Yes X Exempt current pension income amount A \$ 113116
	Which method did you use to calculate your exempt current pension income?
	Segregated assets method B
	Unsegregated assets method $C(X)$ Was an actuarial certificate obtained? D Yes X
	Did the fund have any other income that was assessable?
	E Yes X) Go to Section B: Income.
	No Choosing 'No' means that you do not have any assessable income, including no-TFN quoted contributions. Go to Section C: Deductions and non-deductible expenses. (Do not complete Section B: Income.)
	If you are entitled to claim any tax offsets, you can list these at Section D: Income tax calculation statement.

Section B: Income

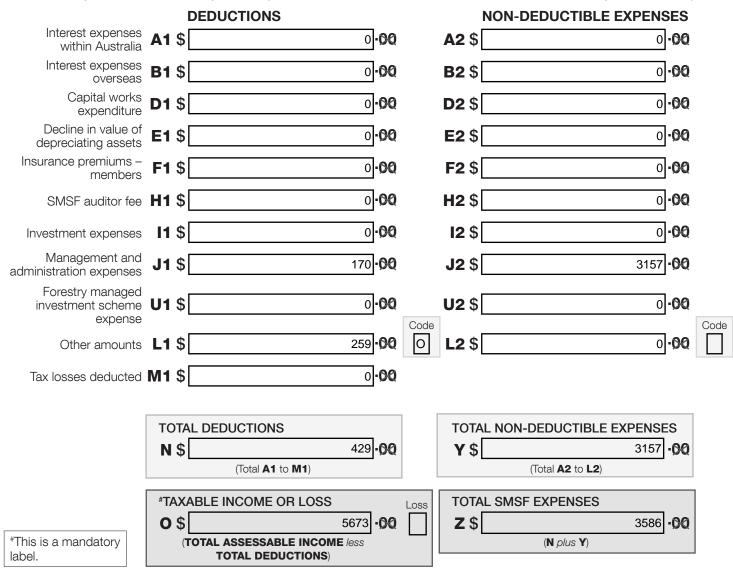
Do not complete this section if all superannuation interests in the SMSF were supporting superannuation income streams in the retirement phase for the entire year, there was no other income that was assessable, and you have not realised a deferred notional gain. If you are entitled to claim any tax offsets, you can record these at Section D: Income tax calculation statement.

11 Income Did you have a capit (CGT) event durin	al gains tax g the year? G	i No 🗙 Yes 🗌	\$10,000 or you 2017 and the de complete and at	al loss or total capital gain is greater than elected to use the transitional CGT relief in eferred notional gain has been realised, tach a <i>Capital gains tax (CGT) schedule 202</i>
	or rollover?	No Yes		
		Net capital gai	n A \$	0 .00
Gross rer	nt and other leasi	ing and hiring incom	e B \$	0.00
		Gross interes	t C \$	413 •00
	Forestry	managed investmen scheme incom		0 0-00
Gross foreign inc	ome 0 •00	Net foreign incom	e D \$	000
Australian franking	credits from a Ne	ew Zealand compan	y E \$	0.00
		Transfers from foreign fund		0 -00 Number
	Gi	ross payments where ABN not quoted		-00
Calculation of assessable Assessable employer co	ontributions	Gross distribution from partnership	[∩] ∎⊈	- 00
R1 \$	0-00	*Unfranked dividend amoun		1050 •00
plus Assessable personal cc R2 \$	ontributions	*Franked dividend amoun	d K \$	82414 •00
plus #*No-TFN-quoted con		*Dividend franking	·	35320 -00
R3 \$ (an amount must be include	0 •00 d even if it is zero)	*Gross trus distribution	t M \$	Code
less Transfer of liability to life company or PS R6 \$		Assessable contribution (R1 plus R plus R3 less R6	e 8 R \$	0.00
Calculation of non-arm's le *Net non-arm's length private co		Other Incom	•	21 -00 O
plus *Net non-arm's length trus	t distributions	*Assessable income due to changed ta status of fund	× T\$	0.00
plus *Net other non-arm's len	igth income	Net non-arm's length income (subject to 45% tax rate (U1 plus U2 plus U3		0 .00
[#] This is a mandatory label.		GROSS INCOMI (Sum of labels A to U		119218 -00
*If an amount is entered at this label,	Exempt cu	rrent pension income	• Y \$	113116 •00
check the instructions to ensure the correct tax treatment has been applied.		SESSABLE ME (W less Y) V \$		6102 -00

Section C: Deductions and non-deductible expenses

12 Deductions and non-deductible expenses

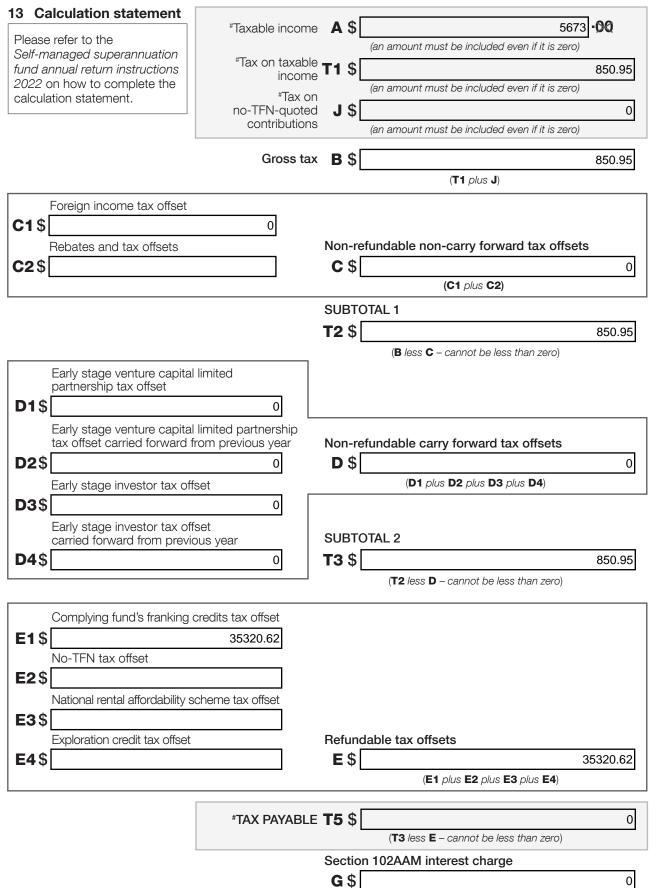
Under 'Deductions' list all expenses and allowances you are entitled to claim a deduction for. Under 'Non-deductible expenses', list all other expenses or normally allowable deductions that you cannot claim as a deduction (for example, all expenses related to exempt current pension income should be recorded in the 'Non-deductible expenses' column).



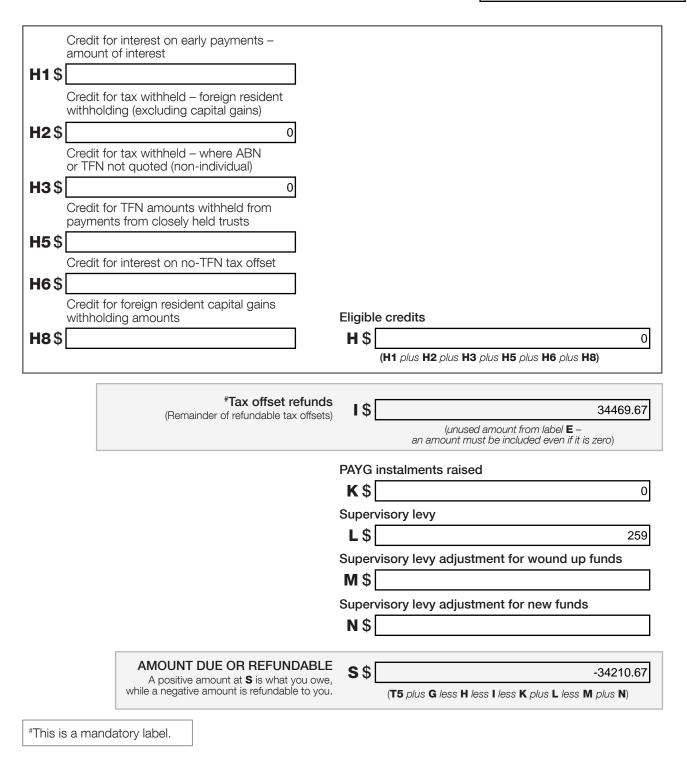
Section D: Income tax calculation statement

#Important:

Section B label R3, Section C label O and Section D labels A,T1, J, T5 and I are mandatory. If you leave these labels blank, you will have specified a zero amount.



1000%+' \$' MS




Section E: Losses

14 Losses

If total loss is greater than \$100,000, complete and attach a *Losses schedule 2022*.

Tax losses carried forward to later income years Net capital losses carried forward to later income years



Section F: Member information

MEMBER 1

Title: DR					
Family name					
Goldshaft					
First given name	Other given r	names			
Bruce					
Member's TFN See the Privacy note in the Declaration. 129738846	3		Date of birth	Day Month 26/10/1941	Year
Contributions OPENING ACCOU	INT BALANCE	\$		1893338.57	
Refer to instructions for completing these labeled	510.	Proceec	ls from primary reside	nce disposal 0	
Employer contributions A \$ ABN of principal employer A1 Personal contributions		I \$	ble foreign superannu		
B \$ CGT small business retirement exemption C \$			from reserve: assess		
CGT small business 15-year exemption am D	ount 0	L \$	from reserve: non-as	0	
Personal injury election E \$ Spouse and child contributions	0	Contribution and prevention T	utions from non-comp viously non-complying	Ilying funds 9 funds 0	
F \$ Other third party contributions G \$		Any othe (includin Low Inc M \$	er contributions g Super Co-contribut ome Super Amounts)	ions and	
TOTAL CONTRIBUTIONS		IVI Q		0	
	(Sum c	of labels A	to M)		Loss
Other transactions Allo	cated earnings or losses Inward	Οψ		89240.75	
Accumulation phase account balance S1 \$ 88921.13	rollovers and transfers Outward	P \$			
Retirement phase account balance – Non CDBIS S2 \$ 1615176.69	rollovers and transfers Lump Sum			0	Code
Retirement phase account balance – CDBIS	payments Income	R1 \$			Code
S3 \$0	stream payments	R2 \$		100000	М
0 TRIS Count CLOSING ACCO	UNT BALANCI	E S \$	(S1 plus S2 plu	1704097.82 /s S3)	
	on phase value				
Outstanding li borrowing arrang	mited recourse gement amount	Y \$			

1000%+' \$' MS

Fund's tax file number (TFN) 97257914

MEMBER	2
--------	---

Title: MR		
Family name		
Goldshaft		
First given name	Other given names	
Richard		
Member's TFN See the Privacy note in the Declaration. 154423216	Day Month Date of birth 26/09/1970	Year
Contributions OPENING ACCOU	JNT BALANCE \$ 0	
Refer to instructions for completing these lab	els. Proceeds from primary residence disposal	
Employer contributions		
A \$ 0		
ABN of principal employer	Assessable foreign superannuation fund amount	
A1		
Personal contributions	Non-assessable foreign superannuation fund amount	
B \$ 0		
CGT small business retirement exemption	Transfer from reserve: assessable amount	
C \$ 0		
CGT small business 15-year exemption amount	Transfer from reserve: non-assessable amount	
D \$ 0		
Personal injury election	Contributions from non-complying funds	
E \$ 0	and previously non-complying funds	
Spouse and child contributions		
F \$ 0	Any other contributions (including Super Co-contributions and	
Other third party contributions	Low Income Super Amounts)	
G \$0	M \$0	
TOTAL CONTRIBUTIONS	\$0	
	(Sum of labels A to M)	Loss
Other transactions Allo	or losses O \$	
Accumulation phase account balance	rollovers and P\$	
S1 \$ 0	transfers	
Retirement phase account balance	Outward rollovers and Q\$ 0	
– Non CDBIS	transfers	Code
S2 \$0	Lump Sum R1 \$	
Retirement phase account balance		Code
	Income stream R2 \$	
S3 \$0	payments	
0 TRIS Count CLOSING ACCO		
	(S1 plus S2 plus S3)	
	ion phase value X1 \$	I
Accumulati		
	ent phase value X2 \$	
Outstanding I borrowing arrang	imited recourse gement amount Y\$	

0.00

0.00

0.00

0.00

Section H: Assets and I	iabilities
-------------------------	------------

15 <i>I</i>	ASSETS				
15a	15a Australian managed investments		Listed trusts	A	\$
			Unlisted trusts	В	\$
			Insurance policy	С	\$
		Other	managed investments	D	\$
15b	Australian direct investments	C	Cash and term deposits	Е	\$
	Limited recourse borrowing arrange Australian residential real property	ments	Debt securities	F	\$
	J1 \$	0 -00	Loans	G	\$
	Australian non-residential real property		Listed shares	Н	\$
		0.00			

15b	Australian direct investments	Cash and term deposits	E	\$	148493	-00
	Limited recourse borrowing arrangements Australian residential real property	Debt securities	F	\$	0	-00
	J1\$ 0.00	Loans	G	i \$[0	-00
	Australian non-residential real property J2 \$ 0.00	Listed shares	н	\$	1521134	-00
	Overseas real property	Unlisted shares	I	\$	0	-00
	J3 \$0.00	Limited recourse	_	ا م ا		90
		orrowing arrangements		\$	0	-00
	J4 \$0.00	Non-residential real property		\$	0	-00
	Overseas shares J5 \$ 0.00	Residential real property		. \$[0	-00
	Other 0.00	Collectables and personal use assets		\$	0	-00
	J6 \$0 • 00	Other assets	0	\$	34470	-00
	J7 0			-		
15c	Other investments	Crypto-Currency	N	\$	0	-00
15d	Overseas direct investments	Overseas shares	P	• \$[0	.00
	Overseas non-	residential real property	Q	\$	0	-00
	Overseas	residential real property	R	: \$	0	-00
	Overseas	managed investments	S	; \$[0	-00
		Other overseas assets				-00
		Other overseas assets	_	φĮ	0	-00
	TOTAL AUSTRALIAN AND (Sum of labels		U	\$	1704097	.00
15e	In-house assets Did the fund have a loan to, lease to or investment in, related parties (known as in-house assets) at the end of the income year?	No 🗙 Yes 🗍	6	\$[-00

					1000%+'	\$' MS
	Fun	nd's tax file number ((TF	N) 97257914	4	
15f	Limited recourse borrowing arrangements If the fund had an LRBA were the LRBA borrowings from a licensed financial institution?	A No Yes				
	Did the members or related parties of the fund use personal guarantees or other security for the LRBA?	B No Yes				
16	LIABILITIES					
	Borrowings for limited recourse borrowing arrangements					
	V1 \$00					
	Permissible temporary borrowings					
	V2 \$					
	Other borrowings					
	V3 \$00	Borrowings	V	\$	0 -00	
	Total member clos total of all CLOSING ACCOUNT BALANCE s fr	sing account balances om Sections F and G)	w	\$	1704097 •00	
		Reserve accounts	Χ	\$	0 -00	
		Other liabilities	Y	\$	0 0:	

Section I: Taxation of financial arrangements

17	Taxation	of financial	arrangements	(TOFA)
----	----------	--------------	--------------	--------

Total TOFA gains	Н\$	-00
Total TOFA losses	Ι\$	-00

Section J: Other information

Family trust election status

If the trust or fund has made, or is making, a family trust election, write the four-digit income yea	
specified of the election (for example, for the 2021–22 income year, write 2022)	. А

If revoking or varying a family trust election, print **R** for revoke or print **V** for variation, and complete and attach the *Family trust election, revocation or variation 2022.*

Interposed entity election status

If the trust or fund has an existing election, write the earliest income year specified.	If the trust
or fund is making one or more elections this year, write the earliest income	year being
specified and complete an Interposed entity election or revocation 2022 for eac	ch election.

If revoking an interposed entity election, print **R**, and complete and attach the *Interposed entity election or revocation 2022*.



D	

Section K: Declarations

Penalties may be imposed for false or misleading information in addition to penalties relating to any tax shortfalls.

Important

Before making this declaration check to ensure that all income has been disclosed and the annual return, all attached schedules and any additional documents are true and correct in every detail. If you leave labels blank, you will have specified a zero amount or the label was not applicable to you. If you are in doubt about any aspect of the annual return, place all the facts before the ATO.

Privacy

The ATO is authorised by the *Taxation Administration Act 1953* to request the provision of tax file numbers (TFNs). We will use the TFN to identify the entity in our records. It is not an offence not to provide the TFN. However if you do not provide the TFN, the processing of this form may be delayed.

Taxation law authorises the ATO to collect information and disclose it to other government agencies. For information about your privacy go to **ato.gov.au/privacy**

TRUSTEE'S OR DIRECTOR'S DECLARATION:

I declare that, the current trustees and directors have authorised this annual return and it is documented as such in the SMSF's records. I have received a copy of the audit report and are aware of any matters raised therein. The information on this annual return, including any attached schedules and additional documentation is true and correct.

Authorised trustee's, director's or public officer's signature

		Date	Day Month Year
Preferred trustee or director contact detail	S:		1 1
Title: DR			
Family name			
Goldshaft			
First given name	Other given names		
Bruce			
Phone number 07 54373446 Email address			
bruwen@westnet.com.au			
Non-individual trustee name (if applicable)			
ABN of non-individual trustee Time taken to prepare	and complete this annual return	Hrs	;
The Commissioner of Taxation, as Registrar of the provide on this annual return to maintain the integ	e Australian Business Register, may us rity of the register. For further informat	se the ABN an ion, refer to th	nd business details which you he instructions.
TAX AGENT'S DECLARATION: I declare that the <i>Self-managed superannuation fund</i> provided by the trustees, that the trustees have giver correct, and that the trustees have authorised me to	n me a declaration stating that the in		
Tax agent's signature		1	
		Date	Day Month Year / /
Tax agent's contact details Title: MRS Family name			
Jay			
First given name	Other given names]
Kim	-		
Tax agent's practice			
Initiative Group			
	Reference number	Tav	x agent number
07 54378888	BRUW0001		8067003

100017303BW

Capital gains tax (CGT) schedule 2022

■ Use in conjunction with company, trust, fund

■ Refer to the *Guide to capital gains tax 2022*


available on our website at **ato.gov.au** for instructions on how to complete this schedule.

income tax return or the self-managed

superannuation fund annual return.

When completing this form

- Print clearly, using a black or dark blue pen only.
- Use BLOCK LETTERS and print one character in each box.



- Do not use correction fluid or covering stickers.
- Sign next to any corrections with your **full signature** (not initials).

Tax file number (TFN) 97257914

We are authorised by law to request your TFN. You do not have to quote your TFN. However, if you don't it could increase the chance of delay or error in processing your form.

Australian business number (ABN) 59727049211

1

Taxpayer's name

Bruwen Superannuation Fund

1 Current year capital gains and capital losses

Shares in companies		Capital gain		Capital loss
listed on an Australian securities exchange	A (0	-00	K \$0.00
Other shares	B	0	-00	L \$ 0.00
Units in unit trusts listed on an Australian securities exchange	C	0	-00	M\$0-00
Other units	D	0	-00	N \$ 0 -00
Real estate situated in Australia	E	0	-00	O \$0
Other real estate	F	0	-00	P \$ 0 -00
Amount of capital gains from a trust (including a managed fund)	G	0	-00	
Collectables	H	0	-00	Q \$ 0 -00
Other CGT assets and any other CGT events	1 \$	0	-00	R \$0
Amount of capital gain previously deferred under transitional CGT relief for superannuation funds	S	0	-00	Add the amounts at labels K to R and write the total in item 2 label A – Total current year capital losses .
Total current year capital gains	J	0	-00	

		100017303BW
	Fund's tax file nu	mber (TFN) 97257914
2	Capital losses	
	Total current year capital losses	A \$0-00
	Total current year capital losses applied	B \$ 0-00
	Total prior year net capital losses applied	C \$ 0.00
	Total capital losses transferred in applied (only for transfers involving a foreign bank branch or permanent establishment of a foreign financial entity)	D \$00
	Total capital losses applied	E \$ 0.00
		Add amounts at B , C and D .
3	Unapplied net capital losses carried forward	
	Net capital losses from collectables carried forward to later income years	A \$ 0-00
	Other net capital losses carried forward to later income years	B \$ 0-90
		Add amounts at A and B and transfer the total to label V – Net capital losses carried forward to later income years on your tax return.
4	CGT discount	
	Total CGT discount applied	A \$ 0.00
5	CGT concessions for small business	
	Small business active asset reduction	A \$00
	Small business retirement exemption	B \$00
	Small business rollover	C \$00
	Total small business concessions applied	D \$00
6	Net capital gain	
-	Net capital gain	A \$ 0-00
	iver capital gain	

1J less **2E** less **4A** less **5D** (cannot be less than zero). Transfer the amount at **A** to label **A** – **Net capital gain** on your tax return.

	100017303BW
	Fund's tax file number (TFN) 97257914
7	Earnout arrangements
	Are you a party to an earnout arrangement? A Yes, as a buyer Yes, as a seller No
	If you are a party to more than one earnout arrangement, copy and attach a separate sheet to this schedule providing the details requested here for each additional earnout arrangement.
	How many years does the earnout arrangement run for?
	What year of that arrangement are you in?
	If you are the seller, what is the total estimated capital proceeds from the earnout arrangement? D \$
	Amount of any capital gain or loss you made under your non-qualifying arrangement in the income year.
	Request for amendment If you received or provided a financial benefit under a look-through earnout right created in an earlier income year and you wish to seek an amendment to that earlier income year, complete the following:
	Income year earnout right created F
	Amended net capital gain or capital losses carried forward G \$
8	Other CGT information required (if applicable)
	Small business 15 year exemption – exempt capital gains A \$
	Capital gains disregarded by a foreign resident B \$
	Capital gains disregarded as a result of a scrip for scrip rollover C\$
	Capital gains disregarded as a result of an inter-company asset rollover D \$
	Capital gains disregarded by a demerging entity E \$



Losses schedule

Companies and trusts that do not join consolidated groups should complete and attach this schedule to their 2022 tax return.

Superannuation funds should complete and attach this schedule to their 2022 tax return.

Print neatly in BLOCK LETTERS with a black or blue ballpoint pen only. Print one letter or number in each box. Do not use correction fluid or tape.

Place χ in all applicable boxes.

Refer to *Losses schedule instructions 2022*, available on our website **ato.gov.au** for instructions on how to complete this schedule.

Tax file number (TFN)

97257914

Name of entity

Bruwen Superannuation Fund

Australian business number

59727049211


Part A - Losses carried forward to the 2022-23 income year - excludes film losses

1 Tax losses carried forward to later income years

Jille years	Year of loss		
	2021–22	В	-00
	2020–21	С	.00
	2019–20	D	-00
	2018–19	E	·00
	2017–18	F	-00
	2016–17 and earlier income years	G	-00
	Total	U	0 0-00

Transfer the amount at **U** to the **Tax losses carried forward to later income years** label on your tax return.

2 Net capital losses carried forward to later income years



-00

Fund's tax file number (TFN) 97257914

Part B – Ownership and business continuity test - company and listed widely held trust only

Year of loss

Complete item 3 of Part B if a loss is being carried forward to later income years and the business continuity test has to be satisfied in relation to that loss.

Do not complete items 1 or 2 of Part B if, in the 2021-22 income year, no loss has been claimed as a deduction, applied against a net capital gain or, in the case of companies, losses have not been transferred in or out.

	ownership test passed	2021–22	Α	Yes No	
	Note : If the entity has deducted, applied, transferred in or transferred out (as applicable) in the 2021–22 income year loss incurred in	2020–21	В	Yes No	
	any of the listed years, print X in the Yes or No box to indicate whether the entity has satisfied the continuity of majority ownership test in	2019–20	С	Yes No	
	respect of that loss.	2018–19	D	Yes No	
		2017–18	Е	Yes No	
		2016–17 and earlier income years	F	Yes No	
2	Amount of losses deducted/applied for business continuity test is satisfied – e		orit	ty ownership test is not passed bu	t the
		Tax losses	G		-00
		Net capital losses	н		-00
3	Losses carried forward for which the lapplied in later years – excludes film losse	s	t be	e satisfied before they can be dedu	licted/
		Tax losses			-00
		Net capital losses	J		-00
4	Do current year loss provisions apply Is the company required to calculate its taxa the year under Subdivision 165-B or its net cap for the year under Subdivision 165-CB of the <i>In</i> <i>1997</i> (ITAA 1997)?	ble income or tax loss for bital gain or net capital loss	K	Yes No	
P	art C – Unrealised losses - co	ompany only			
	Note: These questions relate to the operation of	Subdivision 165-CC of ITAA 1997.			
	Has a changeover time occurred in relation to a after 1.00pm by legal time in the Australian Ca 11 November 1999?		L	Yes No	
	If you printed X in the No box at L, do not complete	ete M , N or O .			
	At the changeover time did the company satisf net asset value test under section 152-15 of IT.		Μ	Yes No	
	If you printed X in the No box at M , has the corr it had an unrealised net loss at the changeover		Ν	Yes No	

If you printed X in the Yes box at N, what was the amount of unrealised net loss calculated under section 165-115E of ITAA 1997?

Whether continuity of majority

1

0

			100017303BP
Fund's tax file num	nber	r (TFN) 97257914	
Part D – Life insurance companies			
Complying superannuation class tax losses carried forward to later income years	Ρ		.00
Complying superannuation net capital losses carried forward to later income years	Q		-00
Part E – Controlled foreign company losses			
Current year CFC losses	Μ		-00
CFC losses deducted	Ν		-00
CFC losses carried forward	0		.00
Part F – Tax losses reconciliation statement			
Part F – Tax losses reconciliation statement			
Balance of tax losses brought forward from the prior income year	Α		-00
ADD Uplift of tax losses of designated infrastructure project entities	В		-00
SUBTRACT Net forgiven amount of debt	C		-00
ADD Tax loss incurred (if any) during current year	D		-00
ADD Tax loss amount from conversion of excess franking offsets	Ε		.00
SUBTRACT Net exempt income	F		.00
SUBTRACT Tax losses forgone	G		-00
SUBTRACT Tax losses deducted	Η		-00
SUBTRACT Tax losses transferred out under Subdivision 170-A (only for transfers involving a foreign bank branch or a PE of a foreign financial entity)	I		.00
Total tax losses carried forward to later income years	J		0 00
Transfer the amount at J to the Tax losses carried for	ward	d to later income year	s label on your tax return.

Electronic lodgment declaration (Form MS)

(for self-managed superannuation funds)

Part A: Taxpayer's declaration

This declaration is to be completed where the tax return is to be lodged via an approved ATO electronic channel. It is the responsibility of the taxpayer to retain this declaration for a period of five years after the declaration is made, penalties may apply for failure to do so.

Privacy

The ATO is authorised by the *Taxation Administration Act 1953* to request the provision of tax file numbers (TFNs). The ATO will use the TFNs to identify each partner or beneficiary or entity in our records. It is not an offence not to provide the TFNs. However, you cannot lodge your tax return electronically if you do not quote your TFN.

Taxation law authorises the ATO to collect information and disclose it to other government agencies, including personal information about the person authorised to sign the declaration. For information about privacy go to ato.gov.au/privacy

The Australian Business Register

The Commissioner of Taxation, as Registrar of the Australian Business Register, may use the ABN and business details which you provide on this tax return to maintain the integrity of the register.

Please refer to the privacy statement on the Australian Business Register (ABR) website (www.abr.gov.au) for further information – it outlines our commitment to safeguarding your details.

Electronic funds transfer – direct debit

Where you have requested an EFT direct debit some of your details will be provided to your financial institution and the Tax Office's sponsor bank to facilitate the payment of your taxation liability from your nominated account.

Tax file number	Fund name	Year of return		
97257914	Bruwen Superannuation Fund	2022		

I authorise my tax agent to electronically transmit this tax return via an approved ATO electronic channel.

Important: Before making this declaration please check to ensure that all income has been disclosed and the tax return is true and correct in every detail. If you are in doubt about any aspect of the tax return, place all the facts before the Tax Office. The tax law provides heavy penalties for false or misleading statements on tax returns.

Declaration

- all of the information I have provided to the agent for the preparation of this document is true and correct
 - I authorise the agent to give this document to the Commissioner of Taxation

Signature of]	
trustee or		
director	Date	

Part B: Electronic funds transfer consent

This declaration is to be completed when an electronic funds transfer (EFT) of a refund is requested and the tax return is being lodged through an approved ATO electronic channel.

This declaration must be signed by the partner, trustee, director or public officer prior to the EFT details being transmitted to the Tax Office. If you elect for an EFT, all details below must be completed. **Important:**

Care should be taken when completing EFT details as the payment of any refund will be made to the account specified.

Agent's reference number	Account name				
23067003	Bruce Goldshaft & Richard Goldshaft ATF Bruwen Superannuation Fu				
I authorise the refund to be dep	sited directly to the specified account.				
Signature of					
trustee or					
director	Date				

Part D: **Tax agent's certificate** (shared facility users only)

Declaration: I declare that:

- I have prepared this tax return in accordance with the information supplied by the trustees;
- I have received a declaration by the trustees that the information provided to me for the preparation of this tax return is true and correct, and;
- I am authorised by the trustees to lodge this tax return, including any applicable schedules.

Signature of tax agent				Date	
Agent's contact name	Age	nt's phone	Agent's refere		Client's reference
MRS Kim Jay	07	54378888	23067003		BRUW0001

MINUTES OF THE MEETING OF THE TRUSTEES OF BRUWEN SUPERANNUATION FUND HELD ON/..... AT 11 PELICAN WATERS BLVD, PELICAN WATERS QLD

	· · · · · · · · · · · · · · · · · · ·							
PRESENT	Bruce Goldshaft							
	Richard Goldshaft							
ALLOCATION OF NET INCOME:	It was resolved that the income of the fund be proportionally allocated to members based on the members' daily weighted average balances. The following amounts of income, and related amounts of tax, are to be credited to / debited from member accounts:							
		Income	Fund Tax	Conts Tax	Direct Tax			
	Dr Bruce Goldshaft Accumulation ABP 100% Tax Free	(4,529) (83,861)	851 0	0 0	0 0			
REPORTING ENTITY CONCEPT:	It was resolved that, in the op entity because it is unlikely th preparation of reports tailored needs.	at users exist	who are una	ble to comma	and the			
	Therefore, the financial stater basis of the fund being a "nor form of Special Purpose Fina	-reporting ent						
REPORTS AND STATEMENTS:	The Financial Reports consis Operating Statement and Not Declaration, Compilation Rep the period ended 30 June 202	es to the Fina ort, Auditor's I	ncial Statem Report and M	ents, Trustee lember State	ment for			
	It was resolved that the finance format and that the statement be signed by the Trustees, sta	by the trustee	•	•				
	 the financial statements a position of the fund as at of operations and its cash 	30 June 2022	, the benefits	accrued as				
	2. the financial statements h requirements of the trust noted in Note 1 to the Fin	deed and Aus	tralian Accou					
	3. the fund has operated sub the requirements of the <i>S</i> <i>(SISA)</i> , during the year er	uperannuatio	n Industry (S					

INCOME TAX RETURN:	The completed Self-Managed Superannuation Fund Annual Return for the financial year ended 30 June 2022 was tabled for consideration at the meeting.
	It was resolved that:
	1. the particulars contained in the 2022 income tax return and the relevant records used to ascertain the taxable income, as shown, derived by the fund from all sources in and out of Australia during the year of income are true and correct and;
	 the fund satisfies the statutory requirements and conditions applicable to be classified as a 'Regulated Superannuation Fund/Complying Superannuation Fund' for the year of income and;
	3. the income tax return be adopted in its present format and that the Return be signed by the Trustees.
<u>REVIEW OF INVESTMENT</u> <u>STRATEGY</u> :	The fund's investment performance for the year ended 30 June 2022 and existing investment strategy have been reviewed by the Trustees, after considering:
	 the risk involved in making, holding and realising, and the likely return from, the fund's investments having regard to its objectives and its expressed cash flow requirements;
	2. the composition of the fund's investments as a whole including the extent to which the investments are diverse or involve the funds being exposed to risks from inadequate diversification;
	 the liquidity of the fund's investments having regard to its expected cash flow requirements;
	4. the ability of the fund to discharge its existing and prospective liabilities;
	whether the fund should hold a contract of insurance that provides insurance cover for members of the fund; and
	6. the effect of the fund's investments on the above requirements and all matters relating to the prudential nature of the investment being continuously monitored, regularly reviewed and to make sure they adhere to fund's investment objectives and relevant legislation.
	It was resolved that the aims and objectives of the investment strategy were being achieved and that the said investment strategy requires no further modification or adoption at this time.
<u>TRUSTEE AND MEMBER</u> <u>STATUS:</u>	Each of the trustee(s) confirmed that they are qualified to act as trustee(s) of the fund and that they are not disqualified persons as defined by Section 120 of the <i>SISA</i> .
	Each of the member(s) confirmed that they are a member of the fund and agreed to be bound by the provisions contained within the Trust Deed of the fund (and any subsequent amendments).

AUDITOR:	It was resolved that
	Umesh Manek of Australian Super Audits Pty Ltd
	act as the auditor of the fund for the next financial year.
TAX AGENT:	It was resolved that
	Mrs Kim Jay of Initiative Group Suite 2 The Edge East 10 Lake Kawana Blvd BIRTINYA, QLD 4575 act as the tax agent of the fund for the next financial year.
<u>CLOSURE:</u>	There being no further business the meeting was closed.

Bruce Goldshaft Trustee Richard Goldshaft Trustee

Dated/...../...../

Dated/...../.....

(ABN: 59 727 049 211)

Consolidated Member Benefit Totals

Period		Member Account Details			
1 July 2021 - 30 June 2022		Residential Address:	11 Pelican Waters Blvd PELICAN WATERS, QLD 4551		
Member	Number: GOLDSB0	Date of Birth:	26 October 1941		
Dr Bruc	Dr Bruce Goldshaft		19 June 1995 19 June 1995 Yes		
		Tax File Number Held:	165		

Note: this report provides a consolidated view of the Member's interests in the SMSF Refer to the Member Benefit Statements produced for each member account for further details

Your Accounts	
Withdrawal Benefit as at 1 Jul 2021	
Accumulation	94,301
ABP 100% Tax Free	1,799,038
Total as at 1 Jul 2021	1,893,339
Withdrawal Benefit as at 30 Jun 2022	
Accumulation	88,921
ABP 100% Tax Free	1,615,177
Total as at 30 Jun 2022	1,704,098

Your Tax Components	
Tax Free	1,685,597
Taxable - Taxed	18,501
Taxable - Untaxed	-
Your Preservation Components	
Preserved	-
Restricted Non Preserved	-
Unrestricted Non Preserved	1,704,098
Your Insurance Benefits	
No insurance details have been recorded	
Your Beneficiaries	

Binding Beneficiary Nomination*

Non-Dependant Child - Lump Sum - Richard Goldshaft 50% Non-Dependant Child - Lump Sum - Grant Goldshaft 50% * Nomination in effect from **20 July 2020 to 20 July 2023**

(ABN: 59 727 049 211)

Member Benefit Statement

Period		Member Account De	tails	
1 July 2021 - 30 June 2022		Residential Address:	11 Pelican Waters Blvd PELICAN WATERS, QLD 4551	
Member	Number: GOLDSB0	Date of Birth:	26 October 1941	
Dr Bruce Goldsha	ft	Date Joined Fund: Eligible Service Date:	19 June 1995 19 June 1995	
Accumulation Account		Tax File Number Held:	Yes	
Accumulation		Account Start Date:	19 June 1995	
Your Account Summary		Your Tax Compone	ents	
Withdrawal Benefit as at 1 Jul 2021	94,301	Tax Free	79.1939 %	70,420
Decreases to your account:		Taxable - Taxed		18,501
Share Of Net Fund Income	4,529	Taxable - Untaxed		-
Tax on Net Fund Income	851	Your Preservation	Components	
<u>Total Decreases</u>	5,379	Preserved		-
Withdrawal Benefit as at 30 Jun 2022	88,921	Restricted Non Preser Unrestricted Non Pres		- 88,921
		Your Insurance Be	enefits	

No insurance details have been recorded

Your Beneficiaries

Binding Beneficiary Nomination*

Non-Dependant Child - Lump Sum - Richard Goldshaft 50% Non-Dependant Child - Lump Sum - Grant Goldshaft 50% * Nomination in effect from **20 July 2020** to **20 July 2023**

(ABN: 59 727 049 211)

Member Benefit Statement

Period		Member Account De	tails	
1 July 2021 - 30 June	2022	Residential Address:	11 Pelican Waters Blvd PELICAN WATERS, QLD 4551	
Member	Number: GOLDSB0	Date of Birth [.]	26 October 1941	
Dr Bruce Goldsha	ft	Date Joined Fund: Eligible Service Date:	19 June 1995 19 June 1995	
Pension Account ABP 100% Tax Fre	e	Tax File Number Held: Account Start Date:	Yes 1 July 2007	
Your Account Summary		Your Tax Compone	ents	
Withdrawal Benefit as at 1 Jul 2021	1,799,038	Tax Free	100.0000 %	1,615,177
Decreases to your account:		Taxable - Taxed		-
Pension Payments	100,000	Taxable - Untaxed		-
Share Of Net Fund Income	83,861	Your Preservation	Components	
Total Decreases	183,861	Preserved		-
Withdrawal Benefit as at 30 Jun 2022	1,615,177	Restricted Non Preser Unrestricted Non Pres		- 1,615,177
		Your Insurance Be	nefits	

No insurance details have been recorded

Your Beneficiaries

Binding Beneficiary Nomination*

Non-Dependant Child - Lump Sum - Richard Goldshaft 50% Non-Dependant Child - Lump Sum - Grant Goldshaft 50% * Nomination in effect from **20 July 2020** to **20 July 2023**

Trustees

The Trustees of the Fund are as follows:

Bruce Goldshaft and Richard Goldshaft

Availability of Other Fund Information

Additional information regarding your membership is available on request. What your Fund can do is governed by the provisions of its Trust Deed, which is available for inspection. If you require further information or clarification of any aspect of your membership of the Fund, please contact your Fund's Administrator or Trustees.

Trustees Disclaimer

This statement has been prepared by the Trustees for the member whose name appears at the top of this statement. While every effort has been made by the Trustees to ensure the accuracy and completeness of this statement, the Trustees do not accept any liability for any errors, omissions or misprints.

Signed on behalf of the Trustees of the Fund

.....

.....

Bruce Goldshaft Trustee

Richard Goldshaft Trustee

Statement Date: 30 June 2022

Members Summary Report - For the period 1/07/2021 to 30/06/2022

•		Opening Balance		Increa	ises				Decreases			Closing Balance
			Contrib	Tran In	Profit	Ins Proc	Тах	Ехр	Ins Prem	Tran Out	Ben Paid	
Dr Bruce Go	ldshaft											
11 Pelican Wa PELICAN WA ⁻	aters Blvd TERS QLD 4551											
Accumulation	Accumulation	94,301	0	0	(4,529)	0	(851)	0	0	0	0	88,921
Pension	ABP 100% Tax Free	1,799,038	0	0	(83,861)	0	0	0	0	0	(100,000)	1,615,177
		1,893,339	0	0	(88,390)	0	(851)	0	0	0	(100,000)	1,704,098
		1,893,339	0	0	(88,390)	0	(851)	0	0	0	(100,000)	1,704,098

Dr Bruce Goldshaft

Date of Birth: Age: Status:	26 Oct 1941 80 (at 30/06/2022) Generally no contributior	ns allowed, some exception	s apply	
Contributior	ns Summary			Non-Concessional
3-year cap in e		e in previous 2 years; memb revious 2 years	per was 65 or older	N/A N/A
Current Year Co	ontributions	Note	Concessional	Non-Concessional
Caps		1	27,500	0
Cumulative Ava	ailable Unused Cap	2	0	0
Contributions m	nade (to this fund)	3	0	0
	nade (to other funds)		0	0
			0 0	0 0
Contributions n	s allocated	4	0 0 0	0 0 0

Notes

1 . Total Superannuation Balance was \$1.7 million or more at 30 June 2021, member not eligible to make Non-Concessional Contributions

2 . Total Superannuation Balance was \$500,000 or more at 30 June 2021, member not eligible to make catch-up concessional contributions

3 . Excludes any unmatched deposits

4 . Any excess concessional contributions are treated as non-concessional

Mr Richard Goldshaft

Date of Birth: Age: Status:	26 Sep 1970 51 (at 30/06/2022) Member may be eligible	for the bring forward r	ule, certain conditions apply	
Contributior	ns Summary			Non-Concessional
3-year cap in e	ributions or the previous 2 years are ffect from previous years essional contributions in p			Unknown Unknown
Current Year Co	ontributions	Note	Concessional	Non-Concessional
Caps		1	27,500	110,000
Cumulative Ava	ailable Unused Cap	2	75,000	0
Contributions m	nade (to this fund)	3	0	0
Contributions m	nade (to other funds)		0	0
Contributions a	is allocated		0	0
Amount above	caps	4	0	0
Available			102,500	110,000

Notes

1 . Non-concessional cap shown does NOT take prior year 'Bring Forward Rule' usage into account

2 . Member may be eligible to make catch-up concessional contributions

3 . Excludes any unmatched deposits

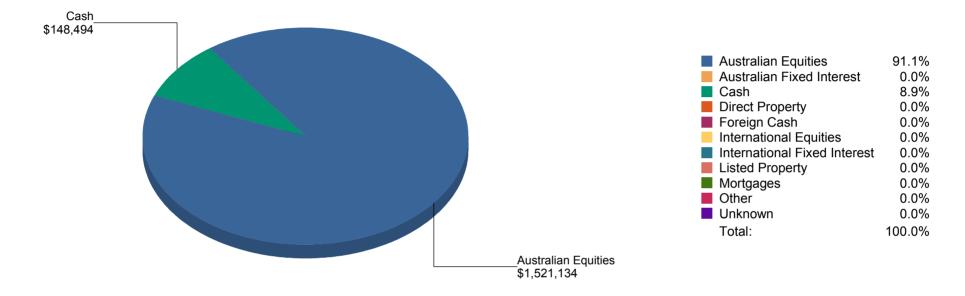
4 . Any excess concessional contributions are treated as non-concessional

Investment Summary as at 30 June 2022

Investment	Units	Average Cost Price	Market Price	Accounting Cost	Market Value	Unrealised Accounting Gain/(Loss)	Accounting Gain/(Loss) (%)	Portfolio Weight (%)
CBA Business a/c 10045918				7,666	7,666			-%
CBA Direct Investment a/c 12639703				82	82			-%
RaboDirect Premium a/c 0006128-10				1,868	1,868			-%
RaboDirect Savings a/c 0006128-00				138,879	138,879			8%
				148,494	148,494			9%
Listed Securities Market								
Australia & New Zealand Banking Group Limited (ASX:ANZ)	12,421	32.0519	22.0300	398,117	273,635	(124,482)	(31)%	16%
Bendigo Bank Limited (ASX:BEN)	12,988	11.0371	9.0700	143,350	117,801	(25,549)	(18)%	7%
BHP Group Limited (ASX:BHP)	1,045	25.9593	41.2500	27,128	43,106	15,979	59%	3%
Bank of Queensland Limited (ASX:BOQ)	1,798	12.9542	6.6700	23,292	11,993	(11,299)	(49)%	1%
Commonwealth Bank of Australia (ASX:CBA)	4,889	77.7512	90.3800	380,126	441,868	61,742	16%	26%
Coles Group Limited. (ASX:COL)	1,971	11.6567	17.8100	22,975	35,104	12,128	53%	2%
Endeavour Group Limited (ASX:EDV)	2,276	0.0000	7.5700	0	17,229	17,229	0%	1%
Insurance Australia Group Limited (ASX:IAG)	5,531	5.6595	4.3600	31,303	24,115	(7,187)	(23)%	1%
National Australia Bank Limited (ASX:NAB)	7,098	32.3332	27.3900	229,501	194,414	(35,087)	(15)%	12%
Suncorp-Metway Limited (ASX:SUN)	4,425	15.0808	10.9800	66,732	48,587	(18,146)	(27)%	3%
Westpac Banking Corporation (ASX:WBC)	6,654	24.9164	19.5000	165,794	129,753	(36,041)	(22)%	8%
Woodside Energy Group Ltd (ASX:WDS)	625	35.6212	31.8400	22,263	19,900	(2,363)	(11)%	1%
Wesfarmers Limited (ASX:WES)	1,971	26.6639	41.9100	52,555	82,605	30,050	57%	5%
Woolworths Limited (ASX:WOW)	2,276	27.6112	35.6000	62,843	81,026	18,182	29%	5%
				1,625,978	1,521,134	(104,843)	(6)%	91%
				1,774,471	1,669,628	(104,843)	(6)%	100%

The accounting cost is the original cost base adjusted by any subsequent capital call/improvement or capital return transactions. In many cases, it is not the same as the adjusted or reduced cost base, or the reset cost base resulting from the CGT relief. To view the tax cost base and unrealised gain/(loss) for tax purposes refer to the Unrealised Capital Gains Report or change the report parameter to tax cost base.

Bruwen Superannuation Fund Investment Allocation as at 30 June 2022



Current Asset Allocation

Investment Allocation as at 30 June 2022

	Australian Equities	Cash	Total (\$)
Australia & New Zealand Banking Group Limited	273,634.63	0.00	273,634.63
(ASX:ANZ)	100.00%	0.00%	100.00%
Bank of Queensland Limited (ASX:BOQ)	11,992.66	0.00	11,992.66
	100.00%	0.00%	100.00%
Bendigo Bank Limited (ASX:BEN)	117,801.16	0.00	117,801.16
	100.00%	0.00%	100.00%
BHP Group Limited (ASX:BHP)	43,106.25	0.00	43,106.25
	100.00%	0.00%	100.00%
CBA Business a/c 10045918	0.00	7,665.86	7,665.86
	0.00%	100.00%	100.00%
CBA Direct Investment a/c 12639703	0.00	81.57	81.57
	0.00%	100.00%	100.00%
Coles Group Limited. (ASX:COL)	35,103.51	0.00	35,103.51
	100.00%	0.00%	100.00%
Commonwealth Bank of Australia (ASX:CBA)	441,867.82	0.00	441,867.82
	100.00%	0.00%	100.00%
Endeavour Group Limited (ASX:EDV)	17,229.32	0.00	17,229.32
	100.00%	0.00%	100.00%
Insurance Australia Group Limited (ASX:IAG)	24,115.16	0.00	24,115.16
	100.00%	0.00%	100.00%
National Australia Bank Limited (ASX:NAB)	194,414.22	0.00	194,414.22
	100.00%	0.00%	100.00%
RaboDirect Premium a/c 0006128-10	0.00	1,867.53	1,867.53
	0.00%	100.00%	100.00%
RaboDirect Savings a/c 0006128-00	0.00	138,878.75	138,878.75
	0.00%	100.00%	100.00%

	Australian Equities	Cash	Total (\$)
Suncorp-Metway Limited (ASX:SUN)	48,586.50	0.00	48,586.50
	100.00%	0.00%	100.00%
Wesfarmers Limited (ASX:WES)	82,604.61	0.00	82,604.61
	100.00%	0.00%	100.00%
Westpac Banking Corporation (ASX:WBC)	129,753.00	0.00	129,753.00
	100.00%	0.00%	100.00%
Woodside Energy Group Ltd (ASX:WDS)	19,900.00	0.00	19,900.00
	100.00%	0.00%	100.00%
Woolworths Limited (ASX:WOW)	81,025.60	0.00	81,025.60
	100.00%	0.00%	100.00%
Total	1,521,134 91%	148,494 9%	1,669,628 100%

NOTE: Investment Totals include Unsettled Amounts.

Bruwen Superannuation Fund Investment Performance

For the period from 1 July 2021 to 30 June 2022

Investment	Opening Value	Acquisitions	Disposals	Closing Value	Change in Value	Income	Total Return Value	Total Return
Bank								
CBA Business a/c 10045918	7,571	200,422	200,328	7,666	0	1	1	0%
RaboDirect Savings a/c 0006128-00	141,468	97,411	100,000	138,879	0	411	411	0%
RaboDirect Premium a/c 0006128-10	1,866	2	0	1,868	0	2	2	0%
CBA Direct Investment a/c 12639703	60	22	0	82	0	0	0	0%
	150,965	297,856	300,328	148,494	0	414	414	0%

Bruwen Superannuation Fund Investment Performance

For the period from 1 July 2021 to 30 June 2022

Investment	Opening Value	Acquisitions	Disposals	Closing Value	Change in Value	Income	Total Return Value	Total Return
Listed Securities Market								
Australia & New Zealand Banking Group Limited (ASX:ANZ)	349,651	0	0	273,635	(76,017)	25,197	(50,820)	(15%)
Bendigo Bank Limited (ASX:BEN)	136,244	0	0	117,801	(18,443)	9,834	(8,609)	(7%)
BHP Group Limited (ASX:BHP)	50,756	0	0	43,106	(7,649)	15,152	7,503	17%
Bank of Queensland Limited (ASX:BOQ)	16,380	0	0	11,993	(4,387)	1,130	(3,257)	(21%)
Commonwealth Bank of Australia (ASX:CBA)	488,264	0	0	441,868	(46,397)	26,191	(20,206)	(4%)
Coles Group Limited. (ASX:COL)	33,684	0	0	35,104	1,419	1,718	3,137	10%
Endeavour Group Limited (ASX:EDV)	0	0	0	17,229	17,229	634	17,863	N/A #
Insurance Australia Group Limited (ASX:IAG)	28,540	0	0	24,115	(4,425)	1,051	(3,374)	(12%)
National Australia Bank Limited (ASX:NAB)	186,110	0	0	194,414	8,305	12,878	21,182	12%
Suncorp-Metway Limited (ASX:SUN)	49,162	0	0	48,587	(575)	4,488	3,913	8%
Westpac Banking Corporation (ASX:WBC)	171,740	0	0	129,753	(41,987)	11,502	(30,485)	(18%)

Bruwen Superannuation Fund Investment Performance

For the period from 1 July 2021 to 30 June 2022

Investment	Opening Value	Acquisitions	Disposals	Closing Value	Change in Value	Income	Total Return Value	Total Return
Listed Securities Market								
Woodside Energy Group Ltd (ASX:WDS)	46	5,595	0	19,900	14,259	1,169	15,428	683%
Wesfarmers Limited (ASX:WES)	116,486	0	3,942	82,605	(29,939)	4,787	(25,153)	(22%)
Woolworths Limited (ASX:WOW)	86,784	0	0	81,026	(5,758)	3,056	(2,702)	(3%)
	1,713,846	5,595	3,942	1,521,134	(194,365)	118,786	(75,579)	(5)%
Fund Total	1,864,811	303,451	304,270	1,669,628	(194,365)	119,200	(75,165)	(4%)

NOTE: Reliable performance figures cannot be derived for holdings that have had large net capital inflows or outflows (i.e.: more than 50% of average capital) during the period. Calculating returns where there are large capital movements, without detailed manual income attribution, would lead to significant under or over stating of investment returns.