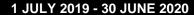
Financial Year Summary

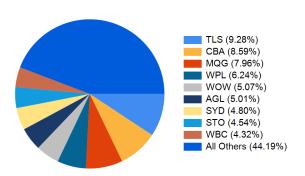




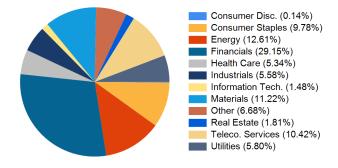
Portfolio Valuation	Account Number	Account Name	Value as at 30 June 2020
Shares	3210354	RENISON SUPER FUND PTY LTD <mj &="" a="" c="" f="" jk="" renison="" s=""></mj>	\$1,342,637.87
CDIA	15725009	RENISON SUPER FUND PTY LTD	\$8,394.37
TOTAL PORTFOLIO VALI	JE		\$1,351,032.24

Allocation as at 30 June 2020

Shares in your portfolio



Sectors in your portfolio



Estimated Interest & Dividends	2019-2020 Financial Year
Est. Franked Dividends	\$47,463.50
Est. Unfranked Dividends	\$12,955.98
Est. Franking Credits	\$20,341.55
Est. Interest Received from Interest Rate Securities	\$0.00
Interest Received from Cash Account(s)	\$87.96
TOTAL INCOME	\$60,507.44

Fees & Charges	2019-2020 Financial Year
Total Brokerage (inc. GST)	\$2,079.00
Total Subscriptions (inc. GST)	\$297.05
Other Fees (inc. GST)	\$0.00
TOTAL FEES & CHARGES	\$2.376.05

Financial Year Summary



1 JULY 2019 - 30 JUNE 2020

This statement only provides information for CDIA accounts that have been designated as the settlement account for your trading account as at 30 June. Please refer to NetBank for interest income from all other CBA accounts.

The Interest shown is net of any non-resident or TFN withholding tax (if applicable). Please refer to Netbank for bank fees paid on your designated CDIA settlement account in the financial year.

Portfolio Valuation

30 JUNE 2020



SHARES - 3210354 - HIN 62580861 RENISON SUPER FUND PTY LTD <MJ & JK RENISON S/F A/C>

Portfolio	Units	Unit Price	Portfolio Value	% of Portfolio
AGL - AGL ENERGY LIMITED. FPO (ORDINARY FULLY PAID)	3,946	\$17.0500	\$67,279.30	4.98%
ALU - ALTIUM LIMITED FPO (ORDINARY FULLY PAID)	432	\$32.4800	\$14,031.36	1.04%
AMC - AMCOR PLC CDI 1:1 (CDI 1:1 FOREIGN EXEMPT NYSE)	650	\$14.4800	\$9,412.00	0.70%
AMP - AMP LIMITED FPO (ORDINARY FULLY PAID)	1,000	\$1.8550	\$1,855.00	0.14%
ANZ - ANZ BANKING GRP LTD FPO (ORDINARY FULLY PAID)	2,440	\$18.6400	\$45,481.60	3.37%
AQR - APN CONV RETAIL REIT STAPLED (FULLY PAID UNITS STAPLED SECURITIES)	12,600	\$3.4000	\$42,840.00	3.17%
AXE - ARCHER MATERIALS FPO (ORDINARY FULLY PAID)	2,500	\$0.6000	\$1,500.00	0.11%
BHP - BHP GROUP LIMITED FPO (ORDINARY FULLY PAID)	1,291	\$35.8200	\$46,243.62	3.42%
BPT - BEACH ENERGY LIMITED FPO (ORDINARY FULLY PAID)	9,000	\$1.5200	\$13,680.00	1.01%
CBA - COMMONWEALTH BANK. FPO (ORDINARY FULLY PAID)	1,661	\$69.4200	\$115,306.62	8.53%
CGC - COSTA GROUP HOLDINGS FPO (ORDINARY FULLY PAID)	2,850	\$2.9000	\$8,265.00	0.61%
COL - COLES GROUP FPO (ORDINARY FULLY PAID)	1,044	\$17.1700	\$17,925.48	1.33%
CSL - CSL LIMITED FPO (ORDINARY FULLY PAID)	122	\$287.0000	\$35,014.00	2.59%
CUV - CLINUVEL PHARMACEUT. FPO (ORDINARY FULLY PAID)	100	\$25.6500	\$2,565.00	0.19%
DEG - DE GREY MINING FPO (ORDINARY FULLY PAID)	2,000	\$0.9050	\$1,810.00	0.13%
DTL - DATA#3 LIMITED FPO (ORDINARY FULLY PAID)	1,275	\$4.5400	\$5,788.50	0.43%
ELD - ELDERS LIMITED FPO (ORDINARY FULLY PAID)	2,025	\$9.4200	\$19,075.50	1.41%
FLT - FLIGHT CENTRE TRAVEL FPO (ORDINARY FULLY PAID)	173	\$11.1200	\$1,923.76	0.14%
MFG - MAGELLAN FIN GRP LTD FPO (ORDINARY FULLY PAID)	200	\$58.0100	\$11,602.00	0.86%
MGR - MIRVAC GROUP STAPLED (FULLY PAID ORDINARY/UNITS STAPLED SECURITIES)	3,150	\$2.1700	\$6,835.50	0.51%
MPL - MEDIBANK PRIVATE LTD FPO (ORDINARY FULLY PAID)	2,029	\$2.9900	\$6,066.71	0.45%
MQG - MACQUARIE GROUP LTD FPO (ORDINARY FULLY PAID)	901	\$118.6000	\$106,858.60	7.91%
NAB - NATIONAL AUST. BANK FPO (ORDINARY FULLY PAID)	2,530	\$18.2200	\$46,096.60	3.41%
NAN - NANOSONICS LIMITED FPO (ORDINARY FULLY PAID)	1,600	\$6.8200	\$10,912.00	0.81%
NDQ - BETASHARESNASDAQ100 ETF UNITS (EXCHANGE TRADED FUND UNITS FULLY PAID)	670	\$24.7300	\$16,569.10	1.23%
NST - NORTHERN STAR FPO (ORDINARY FULLY PAID)	1,170	\$13.3600	\$15,631.20	1.16%
ORG - ORIGIN ENERGY FPO (ORDINARY FULLY PAID)	1,250	\$5.8400	\$7,300.00	0.54%
PNV - POLYNOVO LIMITED FPO (ORDINARY FULLY PAID)	1,300	\$2.5400	\$3,302.00	0.24%
QAN - QANTAS AIRWAYS FPO (ORDINARY FULLY PAID)	2,750	\$3.7800	\$10,395.00	0.77%
RHC - RAMSAY HEALTH CARE FPO (ORDINARY FULLY PAID)	198	\$66.5200	\$13,170.96	0.97%
RIO - RIO TINTO LIMITED FPO (ORDINARY FULLY PAID)	545	\$97.9600	\$53,388.20	3.95%
S32 - SOUTH32 LIMITED FPO (ORDINARY FULLY PAID)	11,116	\$2.0400	\$22,676.64	1.68%
SCP - SCA PROPERTY GROUP STAPLED (FULLY PAID UNITS STAPLED SECURITIES)	7,998	\$2.1800	\$17,435.64	1.29%
SHL - SONIC HEALTHCARE FPO (ORDINARY FULLY PAID)	220	\$30.4300	\$6,694.60	0.50%

Portfolio Valuation

30 JUNE 2020



Portfolio	Units	Unit Price	Portfolio Value	% of Portfolio
SKI - SPARK INFRASTRUCTURE STP FORUS (STAPLED \$0.65 LOAN NOTE AND UNIT US PROHIBITED)	4,888	\$2.1600	\$10,558.08	0.78%
SPT - SPLITIT FPO (ORDINARY FULLY PAID)	2,000	\$1.1800	\$2,360.00	0.17%
STO - SANTOS LTD FPO (ORDINARY FULLY PAID)	11,510	\$5.3000	\$61,003.00	4.52%
SXY - SENEX ENERGY LIMITED FPO (ORDINARY FULLY PAID)	16,000	\$0.2250	\$3,600.00	0.27%
SYD - SYD AIRPORT STAPLED (FULLY PAID ORDINARY/UNITS STAPLED SECURITIES)	11,373	\$5.6700	\$64,484.91	4.77%
TLS - TELSTRA CORPORATION. FPO (ORDINARY FULLY PAID)	39,815	\$3.1300	\$124,620.95	9.22%
TPM - TPG TELECOM LIMITED FPO (ORDINARY FULLY PAID)	1,715	\$8.9300	\$15,314.95	1.13%
TWE - TREASURY WINE ESTATE FPO (ORDINARY FULLY PAID)	1,200	\$10.4800	\$12,576.00	0.93%
VUK - VIRGIN MONEY UK PLC CDI 1:1 (CDI 1:1 FOREIGN EXEMPT LSE)	396	\$1.6550	\$655.38	0.05%
WBC - WESTPAC BANKING CORP FPO (ORDINARY FULLY PAID)	3,234	\$17.9500	\$58,050.30	4.30%
WES - WESFARMERS LIMITED FPO (ORDINARY FULLY PAID)	522	\$44.8300	\$23,401.26	1.73%
WGB - WAM GLOBAL LIMITED FPO (ORDINARY FULLY PAID)	5,000	\$1.8650	\$9,325.00	0.69%
WOW - WOOLWORTHS GROUP LTD FPO (ORDINARY FULLY PAID)	1,825	\$37.2800	\$68,036.00	5.04%
WPL - WOODSIDE PETROLEUM FPO (ORDINARY FULLY PAID)	3,867	\$21.6500	\$83,720.55	6.20%
		Sub Total	\$1,342,637.87	99.38%
Cash Accounts			Portfolio Value	% of Portfolio
CDIA - 06716715725009			\$8,394.37	0.62%
		TOTAL	\$1,351,032.24	100.00%

Portfolio Valuation

30 JUNE 2020



This statement only provides information for CDIA accounts that have been designated as the settlement account for your trading account as at 30 June. Please refer to NetBank for interest income from all other CBA accounts.

The Interest shown is net of any non-resident or TFN withholding tax (if applicable). Please refer to Netbank for bank fees paid on your designated CDIA settlement account in the financial year.

1 JULY 2019 - 30 JUNE 2020



SHARES - 3210354 - HIN 62580861

RENISON SUPER FUND PTY LTD <MJ & JK RENISON S/F A/C>

Total Buys and Sells	2019 - 2020 Financial Year
Total Buys (inc. Brokerage + GST)	\$303,532.82
Total Sells (inc. Brokerage + GST)	\$143,061.80

A2M - THE	A2M - THE A2 MILK COMPANY FPO NZ (ORDINARY FULLY PAID)												
Date	Туре	Quantity	Unit Price	Trade Value	Brokerage+GST	GST	CNote	Total Value					
30-Jan-2020	Sell	-500	\$14.9000	-\$7,450.00	\$33.00	\$3.00	95066083	-\$7,417.00					
				Sub Total	\$33.00	\$3.00		-\$7,417.00					

ALU - ALT	ALU - ALTIUM LIMITED FPO (ORDINARY FULLY PAID)												
Date	Туре	Quantity	Unit Price	Trade Value	Brokerage+GST	GST	CNote	Total Value					
28-May-202	20 Buy	270	\$37.0200	\$9,995.40	\$33.00	\$3.00	100460099	\$10,028.40					
08-Apr-202	0 Buy	162	\$30.8371	\$4,995.61	\$33.00	\$3.00	98018665	\$5,028.61					
				Sub Total	\$66.00	\$6.00		\$15,057.01					

AMC - AMC	OR PLC C	DI 1:1 (CDI 1:1 F	OREIGN EXE	MPT NYSE)				
Date	Туре	Quantity	Unit Price	Trade Value	Brokerage+GST	GST	CNote	Total Value
29-Nov-2019	Buy	650	\$15.3350	\$9,967.75	\$33.00	\$3.00	94027395	\$10,000.75
				Sub Total	\$33.00	\$3.00		\$10,000.75

APT - AFTE	APT - AFTERPAY LIMITED FPO (ORDINARY FULLY PAID)												
Date	Туре	Quantity	Unit Price	Trade Value	Brokerage+GST	GST	CNote	Total Value					
12-Feb-2020	Sell	-300	\$38.6400	-\$11,592.00	\$33.00	\$3.00	95350891	-\$11,559.00					
17-Jan-2020	Buy	300	\$33.3200	\$9,996.00	\$33.00	\$3.00	94809682	\$10,029.00					
				Sub Total	\$66.00	\$6.00		-\$1,530.00					

AQR - APN	CONV R	ETAIL REIT STAPI	LED (FULLY	PAID UNITS STA	APLED SECURITIE	S)		
Date	Туре	Quantity	Unit Price	Trade Value	Brokerage+GST	GST	CNote	Total Value
24-Jun-202	0 Sell	-1,600	\$3.5900	-\$5,744.00	\$33.00	\$3.00	102001742	-\$5,711.00
15-May-202	20 Buy	1,600	\$3.1600	\$5,056.00	\$33.00	\$3.00	99773590	\$5,089.00
16-Apr-202	0 Buy	1,800	\$2.8200	\$5,076.00	\$33.00	\$3.00	98361342	\$5,109.00
13-Dec-201	9 Buy	3,000	\$3.4400	\$10,320.00	\$33.00	\$3.00	94278042	\$10,353.00
				Sub Total	\$132.00	\$12.00		\$14,840.00

ASX - ASX LIMITED FPO (ORDINARY FULLY PAID)											
Date	Туре	Quantity	Unit Price	Trade Value	Brokerage+GST	GST	CNote	Total Value			
04-Dec-20	19 Sell	-225	\$78.3180	-\$17,621.56	\$33.00	\$3.00	94118765	-\$17,588.56			





				Sub Total	\$33.00	\$3.00		-\$17,588.56
		IALS FPO (OR		•				
Date	Туре		Unit Price		Brokerage+GST	GST	CNote	Total Value
29-May-2020) Buy	2,500	\$.6500	\$1,625.00	\$33.00		100534077	\$1,658.00
				Sub Total	\$33.00	\$3.00		\$1,658.00
DO4 DE0		TD FD0 (000)	MARY FILL	(D 4 ID)				
		TD FPO (ORD		•	D. J	207	011.4	T. (.1.)(.1.)
Date	Туре		Unit Price		Brokerage+GST	GST	CNote	Total Value
30-Jan-2020		-1,750	\$4.3000	-\$7,525.04	\$33.00	\$3.00	95066086	-\$7,492.04
14-Jan-2020	Buy	1,750	\$4.5300	\$7,927.50	\$33.00	\$3.00	94718456	\$7,960.50
				Sub Total	\$66.00	\$6.00		\$468.46
DUD DUD	CDOUD LIM	ITED EDO (OD	DINIADY FUL	LV DAID)				
		ITED FPO (OR		•	Brokerene (CCT	CCT	CNete	Total Value
Date	Туре	Quantity	Unit Price		Brokerage+GST	GST	CNote	Total Value
09-Apr-2020	Buy	175	\$31.7100	\$5,549.25	\$33.00	\$3.00	98088030	\$5,582.25
				Sub Total	\$33.00	\$3.00		\$5,582.25
DDT DEAC	NI ENERGY	LIMITED EDO	(ODDINADY)	FILL V DAID)				
		LIMITED FPO		<u> </u>	Dualisana na cont	007	ONITIO	Tatal Value
Date	Туре		Unit Price		Brokerage+GST	GST	CNote	Total Value
09-Apr-2020	<u> </u>	4,000	\$1.4350	\$5,740.00	\$33.00	\$3.00	98088031	\$5,773.00
02-Apr-2020		-4,500	\$1.2850	-\$5,782.50	\$33.00	\$3.00	97728750	-\$5,749.50
31-Mar-2020	<u> </u>	4,500	\$1.1350	\$5,107.50	\$33.00	\$3.00	97602250	\$5,140.50
14-Feb-2020	-	5,000	\$2.0700	\$10,350.00	\$33.00	\$3.00	95416881	\$10,383.00
	y Sell		ΦΩ 74 00	Φ40 ΕΕΟ ΟΟ	Φ00.00	Φ0.00	0.4050507	Φ40 E47 00
18-Dec-2019		-5,000	\$2.7100	-\$13,550.00	\$33.00	\$3.00	94352527	-\$13,517.00
		-5,000	\$2.7100	-\$13,550.00 Sub Total	\$33.00 \$165.00	\$3.00 \$15.00	94352527	-\$13,517.00 \$2,030.00
18-Dec-2019				Sub Total			94352527	
18-Dec-2019	MONWEAL1	TH BANK. FPO	(ORDINARY	Sub Total	\$165.00	\$15.00		\$2,030.00
18-Dec-2019 CBA - COMI Date	MONWEAL1	ΓΗ BANK. FPO Quantity	<mark>(ORDINARY</mark> Unit Price	Sub Total FULLY PAID) Trade Value	\$165.00 Brokerage+GST	\$15.00 GST	CNote	\$2,030.00 Total Value
18-Dec-2019 CBA - COMI Date 12-Jun-2020	MONWEAL1 Type Sell	TH BANK. FPO Quantity -80	(ORDINARY Unit Price \$66.8700	Sub Total FULLY PAID) Trade Value -\$5,349.60	\$165.00 Brokerage+GST \$33.00	\$15.00 GST \$3.00	CNote 101452137	\$2,030.00 Total Value -\$5,316.60
18-Dec-2019 CBA - COMI Date	MONWEAL1 Type Sell	ΓΗ BANK. FPO Quantity	<mark>(ORDINARY</mark> Unit Price	Sub Total FULLY PAID) Trade Value -\$5,349.60 \$4,988.80	\$165.00 Brokerage+GST \$33.00 \$33.00	\$15.00 GST \$3.00 \$3.00	CNote	\$2,030.00 Total Value -\$5,316.60 \$5,021.80
18-Dec-2019 CBA - COMI Date 12-Jun-2020	MONWEAL1 Type Sell	TH BANK. FPO Quantity -80	(ORDINARY Unit Price \$66.8700	Sub Total FULLY PAID) Trade Value -\$5,349.60	\$165.00 Brokerage+GST \$33.00	\$15.00 GST \$3.00	CNote 101452137	\$2,030.00 Total Value -\$5,316.60
18-Dec-2019 CBA - COMI Date 12-Jun-2020 14-Apr-2020	MONWEAL1 Type Sell Buy	FH BANK. FPO Quantity -80	(ORDINARY Unit Price \$66.8700 \$62.3600	Sub Total FULLY PAID) Trade Value -\$5,349.60 \$4,988.80 Sub Total	\$165.00 Brokerage+GST \$33.00 \$33.00	\$15.00 GST \$3.00 \$3.00	CNote 101452137	Total Value -\$5,316.60 \$5,021.80
18-Dec-2019 CBA - COMI Date 12-Jun-2020 14-Apr-2020 CSL - CSL L	MONWEALT Type Sell Buy	C (ORDINARY	(ORDINARY Unit Price \$66.8700 \$62.3600	Sub Total FULLY PAID) Trade Value -\$5,349.60 \$4,988.80 Sub Total	\$165.00 Brokerage+GST \$33.00 \$33.00	\$15.00 GST \$3.00 \$3.00 \$6.00	CNote 101452137 98193353	\$2,030.00 Total Value -\$5,316.60 \$5,021.80 -\$294.80
CBA - COMIDate 12-Jun-2020 14-Apr-2020 CSL - CSL L Date	MONWEAL1 Type Sell Buy LIMITED FPO	C (ORDINARY)	(ORDINARY Unit Price \$66.8700 \$62.3600 FULLY PAID) Unit Price	Sub Total FULLY PAID) Trade Value -\$5,349.60 \$4,988.80 Sub Total Trade Value	\$165.00 Brokerage+GST \$33.00 \$366.00 Brokerage+GST	\$15.00 GST \$3.00 \$6.00	CNote 101452137 98193353 CNote	\$2,030.00 Total Value -\$5,316.60 \$5,021.80 -\$294.80 Total Value
18-Dec-2019 CBA - COMI Date 12-Jun-2020 14-Apr-2020 CSL - CSL L	MONWEAL1 Type Sell Buy LIMITED FPO	C (ORDINARY	(ORDINARY Unit Price \$66.8700 \$62.3600	Sub Total FULLY PAID) Trade Value -\$5,349.60 \$4,988.80 Sub Total	\$165.00 Brokerage+GST \$33.00 \$33.00	\$15.00 GST \$3.00 \$3.00 \$6.00	CNote 101452137 98193353	\$2,030.00 Total Value -\$5,316.60 \$5,021.80 -\$294.80



Date	Туре	Quantity	Unit Price	Trade Value	Brokerage+GST	GST	CNote	Total Value
30-Jun-2020) Sell	-100	\$24.9000	-\$2,490.00	\$33.00	\$3.00	102295491	-\$2,457.00
17-Jun-2020) Buy	200	\$26.5200	\$5,304.00	\$33.00	\$3.00	101674611	\$5,337.00
				Sub Total	\$66.00	\$6.00		\$2,880.00
		TROLEUM FPO	•	•				
Date	Туре		Unit Price		Brokerage+GST	GST	CNote	Total Value
13-Dec-201	9 Sell	-20,000	\$.3150	-\$6,300.00	\$33.00	\$3.00	94278043	-\$6,267.00
				Sub Total	\$33.00	\$3.00		-\$6,267.00
CWY - CLE	ANAWAY W	ASTE LTD FPC	ORDINARY	FULLY PAID)				
Date	Туре	Quantity	Unit Price	Trade Value	Brokerage+GST	GST	CNote	Total Value
13-Sep-201	9 Sell	-5,000	\$2.0450	-\$10,225.00	\$33.00	\$3.00	92543300	-\$10,192.00
				Sub Total	\$33.00	\$3.00		-\$10,192.00
		G FPO (ORDINA		•				
Date	Туре	Quantity	Unit Price		Brokerage+GST	GST	CNote	Total Value
29-Jun-2020) Buy	2,000	\$.8600	\$1,720.00	\$33.00		102228816	\$1,753.00
				Sub Total	\$33.00	\$3.00		\$1,753.00
DTL - DATA	A#3 LIMITED	FPO (ORDINA	RY FULLY PA	AID)				
Date	Туре	Quantity	Unit Price	Trade Value	Brokerage+GST	GST	CNote	Total Value
05-May-202	0 Buy	1,275	\$4.0800	\$5,202.00	\$33.00	\$3.00	99266501	\$5,235.00
				Sub Total	\$33.00	\$3.00		\$5,235.00
		Overtity	Unit Price	•	Brokerene CST	CST	CNote	Total Value
Date 17-Jun-2020	Type	525	\$9.5200	\$4,998.00	Brokerage+GST \$33.00	GST \$2.00	101674612	\$5,031.00
14-Jan-2020	•	1,500	\$6.8300	\$10,245.00	\$33.00	\$3.00	94718457	\$10,278.00
14-Jan-2020	л Биу 	1,500	φ0.0300	Sub Total	\$66.00	\$6.00	947 10437	\$15,309.00
				Sub Total	φου.υυ	φ0.00		φ13,30 3 .00
MFG - MAG	ELLAN FIN	GRP LTD FPO	(ORDINARY	FULLY PAID)				
Date	Туре	Quantity	Unit Price	Trade Value	Brokerage+GST	GST	CNote	Total Value
28-May-202	0 Buy	100	\$60.4200	\$6,042.00	\$33.00	\$3.00	100460100	\$6,075.00
27-May-202	0 Buy	100	\$56.9800	\$5,698.00	\$33.00	\$3.00	100366082	\$5,731.00
03-Feb-202) Sell	-200	\$65.5000	-\$13,100.00	\$33.00	\$3.00	95139953	-\$13,067.00
29-Nov-201	9 Buy	200	\$53.0438	\$10,608.76	\$33.00	\$3.00	94027396	\$10,641.76



MGR - MIRV	AC GRO	JP STAPLED (FU	LLY PAID OF	RDINARY/UNITS	STAPLED SECUR	RITIES)		
Date	Туре	Quantity	Unit Price	Trade Value	Brokerage+GST	GST	CNote	Total Value
02-Jan-2020	Buy	3,150	\$3.2000	\$10,080.00	\$33.00	\$3.00	94509809	\$10,113.00
				Sub Total	\$33.00	\$3.00		\$10,113.00
MOG - MAC	OLIADIE (GROUP LTD FPO	(OPDINARY	EIII I V DAID)				
Date	Type	Quantity	Unit Price	Trade Value	Brokerage+GST	GST	CNote	Total Value
09-Jun-2020		55	\$123.6400	\$6,800.20	\$33.00		101090952	\$6,833.20
15-Apr-2020		50	\$100.6700	\$5,033.50	\$33.00	\$3.00	98284137	\$5,066.50
30-Aug-2019		100	\$123.7962	\$12,379.62	\$33.00	\$3.00	92258448	\$12,412.62
00 / lag 2010	Бау	100	Ψ120.7 302	Sub Total	\$99.00	\$9.00	32200++0	\$24,312.32
				oub rotar	ψ33.00	ψ3.00		Ψ24,012.02
NAB - NATIO	ONAL AU	ST. BANK FPO (ORDINARY F	ULLY PAID)				
Date	Туре	Quantity	Unit Price	Trade Value	Brokerage+GST	GST	CNote	Total Value
09-Jun-2020	Buy	500	\$20.5400	\$10,270.00	\$33.00	\$3.00	101090953	\$10,303.00
				Sub Total	\$33.00	\$3.00		\$10,303.00
NAN - NANC	SONICS	LIMITED FPO (O	RDINARY FU	LLY PAID)				
Date	Туре	Quantity	Unit Price	Trade Value	Brokerage+GST	GST	CNote	Total Value
02-Jan-2020	Buy	1,600	\$6.3687	\$10,189.96	\$33.00	\$3.00	94509810	\$10,222.96
				Sub Total	\$33.00	\$3.00		\$10,222.96
NDO - BETA	SHVDES	NASDAO100 ETE	I I INITS /EYC	HANGE TRADE	D FUND UNITS FU	II I V DAID)		
Date	Туре	Quantity	Unit Price		Brokerage+GST	GST	CNote	Total Value
17-Apr-2020		420	\$23.8200	\$10,004.40		\$3.00	98437983	\$10,037.40
07-Apr-2020		250	\$22.2400	\$5,560.00	\$33.00	\$3.00	97949595	\$5,593.00
σ. , ,p. 2020	20,		Ψ==:= :00	Sub Total	\$66.00	\$6.00	0.0.0000	\$15,630.40
NST - NORT	HERN ST	AR FPO (ORDIN	ARY FULLY I	PAID)				
Date	Туре	Quantity	Unit Price	Trade Value	Brokerage+GST	GST	CNote	Total Value
22-Jun-2020	Buy	750	\$13.5400	\$10,155.00	\$33.00	\$3.00	101878230	\$10,188.00
27-May-2020) Sell	-300	\$13.9900	-\$4,197.00	\$33.00	\$3.00	100366083	-\$4,164.00
01-May-2020) Buy	420	\$11.8400	\$4,972.80	\$33.00	\$3.00	99139929	\$5,005.80
28-Apr-2020	Buy	300	\$13.1500	\$3,945.00	\$33.00	\$3.00	98903140	\$3,978.00
				Sub Total	\$132.00	\$12.00		\$15,007.80
NWSI V - NE	WS COP	P A NONVOTE	CLASS A NO	N-VOTING COM	MMON STOCK-CDI	l 1·1)		
Date	Туре		Unit Price		Brokerage+GST	GST	CNote	Total Value
18-Sep-2019		-156	\$20.7200	-\$3,232.32	\$33.00	\$3.00	92627351	-\$3,199.32
.5 000 2010	JOII	100	Ψ20.1200	ΨΟ,ΖΟΖ.ΟΖ	Ψ00.00	Ψ0.00	02021001	ψ0,100.02



				Sub Total	\$33.00	\$3.00		-\$3,199.32
OSH - OIL S	EARCH Type	LTD FPO 10T (10	TOEA ORDIN		ID) Brokerage+GST	GST	CNote	Total Value
12-Jun-2020		-1,800	\$3.2400	-\$5,832.00	\$33.00		101452138	-\$5,799.00
14-Apr-2020		1,800	\$2.7500	\$4,950.00	\$33.00	\$3.00	98193354	\$4,983.00
р. 2020		.,	¥=:: 333	Sub Total	\$66.00	\$6.00		-\$816.00
PNV - POLY	NOVO	LIMITED FPO (ORD	INARY FULL	Y PAID)				
Date	Туре	Quantity	Unit Price	Trade Value	Brokerage+GST	GST	CNote	Total Value
08-Apr-2020	Buy	1,300	\$1.8600	\$2,418.00	\$33.00	\$3.00	98018666	\$2,451.00
				Sub Total	\$33.00	\$3.00		\$2,451.00
CAN CANT		DWAVE FRO (ORDI	NADVELLL	V DAID)				
		RWAYS FPO (ORDI	Unit Price	,	Brokerage+GST	GST	CNote	Total Value
Date	Type	•		\$5.166.00				
21-Apr-2020 15-Apr-2020	-	1,400	\$3.6900 \$3.6700	\$4,954.50	\$33.00	\$3.00	98605777 98284138	\$5,199.00 \$4,987.50
15-Apr-2020	Биу	1,350	φ3.6700	Sub Total	\$66.00	\$6.00	90204130	\$10,186.50
				Oub Total	ψου.ου	ψ0.00		\$10,100.30
S32 - SOUTI	H32 LIN	IITED FPO (ORDIN	ARY FULLY	PAID)				
Date	Туре	Quantity	Unit Price	Trade Value	Brokerage+GST	GST	CNote	Total Value
12-Dec-2019	Buy	3,500	\$2.8000	\$9,800.00	\$33.00	\$3.00	94253583	\$9,833.00
				Sub Total	\$33.00	\$3.00		\$9,833.00
SEK - SEEK		D FPO (ORDINAR)						
Date	Туре	-	Unit Price		Brokerage+GST	GST	CNote	Total Value
03-Feb-2020		-250	\$21.8300	-\$5,457.50	\$33.00	\$3.00	95139954	-\$5,424.50
30-Jan-2020	Buy	250	\$23.0200	\$5,755.00	\$33.00	\$3.00	95066087	\$5,788.00
				Sub Total	\$66.00	\$6.00		\$363.50
SHI - SONIC	HEAL	THCARE FPO (OR	DINARY FIII	I Y PAIN)				
Date	Туре	•	Unit Price	•	Brokerage+GST	GST	CNote	Total Value
07-Apr-2020		220	\$22.4300	\$4,934.60	\$33.00	\$3.00	97949596	\$4,967.60
7.7.1.2020	Bay	220	ΨΖΕΙ 1000	Sub Total	\$33.00	\$3.00	07010000	\$4,967.60
								•
SOL - SOUL	PATTI	NSON (W.H) FPO (ORDINARY F	ULLY PAID)				
Date	Туре	Quantity	Unit Price	Trade Value	Brokerage+GST	GST	CNote	Total Value
10-Jan-2020	Sell	-313	\$22.0600	-\$6,904.78	\$33.00	\$3.00	94664933	-\$6,871.78
				Sub Total	\$33.00	\$3.00		-\$6,871.78

1 JULY 2019 - 30 JUNE 2020



\$10,793.50

ODT ODLIT	TT EDO	(ODDINADY FULL)	/ DAID)					
SPI - SPLII	II FPO ((ORDINARY FULL)	•					
Date	Туре	Quantity	Unit Price	Trade Value	Brokerage+GST	GST	CNote	Total Value
19-Jun-2020	Buy	2,000	\$1.7350	\$3,470.00	\$33.00	\$3.00	101808767	\$3,503.00
				Sub Total	\$33.00	\$3.00		\$3,503.00
TWE - TREA	ASURY V	WINE ESTATE FPO	(ORDINARY	FULLY PAID)				
Date	Type	Quantity	Unit Price	Trade Value	Brokerage+GST	GST	CNote	Total Value
29-Jan-2020	Buy	700	\$12.5000	\$8,750.00	\$33.00	\$3.00	95032903	\$8,783.00
				Sub Total	\$33.00	\$3.00		\$8,783.00
				Sub Total	\$33.00	\$3.00		\$8,783.00
USD - BETA	SHARE	S US DOLLAR ETF	F UNITS (EXC		• • • • • • • • • • • • • • • • • • • •	,		\$8,783.00
USD - BETA	<mark>SHARE:</mark> Type	<mark>S US DOLLAR ETF</mark> Quantity	UNITS (EXC	CHANGE TRADE	• • • • • • • • • • • • • • • • • • • •	,	CNote	\$8,783.00 Total Value
	Туре		•	CHANGE TRADE	D FUND UNITS FU	ILLY PAID)	CNote 99139930	
Date	Туре	Quantity	Unit Price	CHANGE TRADE Trade Value	<mark>D FUND UNITS FU</mark> Brokerage+GST	ILLY PAID) GST		Total Value
Date	Туре	Quantity	Unit Price	CHANGE TRADE Trade Value -\$11,302.50	D FUND UNITS FU Brokerage+GST \$33.00	GST \$3.00		Total Value -\$11,269.50
Date 01-May-2020	Type) Sell	Quantity	Unit Price \$15.0700	CHANGE TRADE Trade Value -\$11,302.50 Sub Total	D FUND UNITS FU Brokerage+GST \$33.00	GST \$3.00		Total Value -\$11,269.50
Date 01-May-2020	Type) Sell	Quantity -750	Unit Price \$15.0700	CHANGE TRADE Trade Value -\$11,302.50 Sub Total	D FUND UNITS FU Brokerage+GST \$33.00	GST \$3.00		Total Value -\$11,269.50
Date 01-May-2020 WPL - WOO	Type OSIDE F Type	Quantity -750 PETROLEUM FPO	Unit Price \$15.0700	Trade Value -\$11,302.50 Sub Total	D FUND UNITS FU Brokerage+GST \$33.00 \$33.00	(ST \$3.00 \$3.00	99139930	Total Value -\$11,269.50 -\$11,269.50

Sub Total

\$66.00

\$6.00

1 JULY 2019 - 30 JUNE 2020



The transaction summary is only able to display information available to us. Transactions regarding corporate actions or stock transfers are not included and can be found on your statements as issued by the company or the share registry. Transactions for Issuer Sponsored holdings placed outside of this account are not included in this summary. Links to some of the key share registries can be found below:

Computershare (http://www.computershare.com/au/Pages/default.aspx)
Link Market Services (https://investorcentre.linkmarketservices.com.au/Login.aspx/Login)
Security Transfer Registrars (https://www.securitytransfer.com.au/)
Advanced Share Registry Services (http://www.advancedshare.com.au/Home.aspx)

1 JULY 2019 - 30 JUNE 2020



SHARES - 3210354 - HIN 62580861

RENISON SUPER FUND PTY LTD <MJ & JK RENISON S/F A/C>

	JI EK I OND I		~IIIO & OIV IVE					
ESTIMATE	D DIVIDEN	SUMM	IARY					
AGL - AGL EN	NERGY LIMITE	D. FPO (O	RDINARY FUL	LY PAID)				
Ex-div date	Payment Date	Туре	Dividend per share	Units	Est. Unfranked Amount	Est. Franked Amount	Est. Total Dividend	Est. Franking Credit
26-Feb-2020	27-Mar-2020	Interim	\$0.4700	3,946	\$370.92	\$1,483.70	\$1,854.62	\$635.87
21-Aug-2019	20-Sep-2019	Final	\$0.6400	3,946	\$505.09	\$2,020.35	\$2,525.44	\$865.87
				Sub Total	\$876.01	\$3,504.05	\$4,380.06	\$1,501.74
AMC - AMCO	R PLC CDI 1:1	(CDI 1:1 F	OREIGN EXE	MPT NYSE)				
Ex-div date	Payment	Type	Dividend	Units	Est. Unfranked	Est. Franked	Est. Total	Est. Franking
	Date		per share		Amount	Amount	Dividend	Credit
27-May-2020	17-Jun-2020	Interim	\$0.1770	650	\$115.05	\$0.00	\$115.05	\$0.00
03-Mar-2020	24-Mar-2020	Interim	\$0.1710	650	\$111.15	\$0.00	\$111.15	\$0.00
				Sub Total	\$226.20	\$0.00	\$226.20	\$0.00
ΔΝ7 - ΔΝ7 ΒΔ	NKING GRP L	TD FPO ((ORDINARY FU	II I Y PAID)				
Ex-div date	Payment	Туре	Dividend	Units	Est. Unfranked	Est. Franked	Est. Total	Est. Franking
Ex div date	Date	Type	per share	Office	Amount	Amount	Dividend	Credit
11-Nov-2019	18-Dec-2019	Final	\$0.8000	2,440	\$585.60	\$1,366.40	\$1,952.00	\$585.60
13-May-2019	01-Jul-2019	Interim	\$0.8000	2,440	\$0.00	\$1,952.00	\$1,952.00	\$836.57
				Sub Total	\$585.60	\$3,318.40	\$3,904.00	\$1,422.17
AOD - ADN C	ONIV DETAIL D	FIT STAD	I ED /EIII I V B	OAID HIMITS S	TAPLED SECURIT	IEG)		
Ex-div date	Payment	Type	Dividend	Units	Est. Unfranked	Est. Franked	Est. Total	Est. Franking
LX-div date	Date	туре	per share	Office	Amount	Amount	Dividend	Credit
30-Mar-2020	30-Apr-2020	Interim	\$0.0545	10,800	\$588.60	\$0.00	\$588.60	\$0.00
30-Dec-2019	31-Jan-2020	Interim	\$0.0545	10,800	\$588.60	\$0.00	\$588.60	\$0.00
27-Sep-2019	15-Nov-2019	Interim	\$0.0545	7,800	\$425.10	\$0.00	\$425.10	\$0.00
27-Jun-2019	30-Aug-2019	Final	\$0.0523	7,800	\$407.55	\$0.00	\$407.55	\$0.00
				Sub Total	\$2,009.85	\$0.00	\$2,009.85	\$0.00
ASY - ASY I II	MITED FPO (OI	PDINARY	FIII I V PAID)					
Ex-div date	Payment Date	Туре	Dividend per share	Units	Est. Unfranked Amount	Est. Franked Amount	Est. Total Dividend	Est. Franking Credit
05-Sep-2019	25-Sep-2019	Final	\$2.4340	225	\$0.00	\$547.65	\$547.65	\$234.71
				Sub Total	\$0.00	\$547.65	\$547.65	\$234.71
BHP - BHP GI	ROUP LIMITED	FPO (OR	DINARY FULL	Y PAID)				
Ex-div date	Payment Date	Туре	Dividend per share	Units	Est. Unfranked Amount	Est. Franked Amount	Est. Total Dividend	Est. Franking Credit
05-Mar-2020	24-Mar-2020	Interim	\$0.9940	1,116	\$0.00	\$1,109.34	\$1,109.34	\$475.43
05-Sep-2019	25-Sep-2019	Final	\$1.1370	1,116	\$0.00	\$1,268.92	\$1,268.92	\$543.82
				Sub Total	\$0.00	\$2,378.26	\$2,378.26	\$1,019.25



BPI - BEACH	ENERGY LIMI	TED FPO (ORDINARY F	ULLY PAID)				
Ex-div date	Payment Date	Туре	Dividend per share	Units	Est. Unfranked Amount	Est. Franked Amount	Est. Total Dividend	Est. Franking Credit
27-Feb-2020	31-Mar-2020	Interim	\$0.0100	5,000	\$0.00	\$50.00	\$50.00	\$21.43
29-Aug-2019	30-Sep-2019	Final	\$0.0100	5,000	\$0.00	\$50.00	\$50.00	\$21.43
				Sub Total	\$0.00	\$100.00	\$100.00	\$42.86
CBA - COMMO	ONWEALTH BA	ANK. FPO	(ORDINARY F	ULLY PAID)				
Ex-div date	Payment Date	Туре	Dividend per share	Units	Est. Unfranked Amount	Est. Franked Amount	Est. Total Dividend	Est. Franking Credit
19-Feb-2020	31-Mar-2020	Interim	\$2.0000	1,661	\$0.00	\$3,322.00	\$3,322.00	\$1,423.71
14-Aug-2019	26-Sep-2019	Final	\$2.3100	1,661	\$0.00	\$3,836.91	\$3,836.91	\$1,644.39
				Sub Total	\$0.00	\$7,158.91	\$7,158.91	\$3,068.10
CGC - COSTA	GROUP HOLE	OINGS FPO	O (ORDINARY	FULLY PAID	0)			
Ex-div date	Payment	Туре	Dividend	Units	Est. Unfranked	Est. Franked	Est. Total	Est. Franking
	Date		per share		Amount	Amount	Dividend	Credit
12-Mar-2020	08-Apr-2020	Final	\$0.0200	2,850	\$0.00	\$57.00	\$57.00	\$24.43
11-Sep-2019	03-Oct-2019	Interim	\$0.0350	2,850	\$0.00	\$99.75	\$99.75	\$42.75
				Sub Total	\$0.00	\$156.75	\$156.75	\$67.18
COL - COLES	GROUP FPO (ORDINAR	Y FULLY PAIC))				
Ex-div date	Payment Date	Туре	Dividend per share	Units	Est. Unfranked Amount	Est. Franked Amount	Est. Total Dividend	Est. Franking Credit
27-Feb-2020	27-Mar-2020	Interim	\$0.3000	1,044	\$0.00	\$313.20	\$313.20	\$134.23
28-Aug-2019	26-Sep-2019	Final	\$0.3550	1,044	\$0.00	\$370.62	\$370.62	\$158.84
				Sub Total	\$0.00	\$683.82	\$683.82	\$293.07
CSL - CSL LIN	MITED FPO (OR	RDINARY F	FULLY PAID)					
Ex-div date	Payment Date	Туре	Dividend per share	Units	Est. Unfranked Amount	Est. Franked Amount	Est. Total Dividend	Est. Franking Credit
11-Mar-2020	09-Apr-2020	Interim	\$1.4713	105	\$154.48	\$0.00	\$154.48	\$0.00
10-Sep-2019	11-Oct-2019	Final	\$1.4545	105	\$152.73	\$0.00	\$152.73	\$0.00
				Sub Total	\$307.21	\$0.00	\$307.21	\$0.00
CWY - CLEAN	IAWAY WASTE	LTD FPO	(ORDINARY	FULLY PAID)			
Ex-div date	Payment Date	Туре	Dividend per share	Units	Est. Unfranked Amount	Est. Franked Amount	Est. Total Dividend	Est. Franking Credit
09-Sep-2019	03-Oct-2019	Final	\$0.0190	5,000	\$0.00	\$95.00	\$95.00	\$40.71



		· (0.0.0.1)		ID)				
Ex-div date	S LIMITED FPC Payment	•	RY FULLY PA	Units	Est. Unfranked	Est. Franked	Est. Total	Est. Franking
Ex-div date	Date	Туре	per share	Ullits	Amount	Amount	Dividend	Credit
25-May-2020	19-Jun-2020	Interim	\$0.0900	1,500	\$0.00	\$135.00	\$135.00	\$57.86
				Sub Total	\$0.00	\$135.00	\$135.00	\$57.86
	CENTRE TRAV							
Ex-div date	Payment Date	Туре	Dividend per share	Units	Est. Unfranked Amount	Est. Franked Amount	Est. Total Dividend	Est. Franking Credit
12-Sep-2019	11-Oct-2019	Final	\$0.9800	100	\$0.00	\$98.00	\$98.00	\$42.00
				Sub Total	\$0.00	\$98.00	\$98.00	\$42.00
MPL - MEDIBA	ANK PRIVATE	LTD FPO	(ORDINARY F	ULLY PAID)				
Ex-div date	Payment Date	Type	Dividend per share	Units	Est. Unfranked Amount	Est. Franked Amount	Est. Total Dividend	Est. Franking Credit
03-Mar-2020	26-Mar-2020	Interim	\$0.0570	2,029	\$0.00	\$115.65	\$115.65	\$49.57
04-Sep-2019	26-Sep-2019	Final	\$0.0990	2,029	\$0.00	\$200.87	\$200.87	\$86.09
				Sub Total	\$0.00	\$316.52	\$316.52	\$135.66
MQG - MACQI	UARIE GROUP	LTD FPO	(ORDINARY I	FULLY PAID)				
Ex-div date	Payment Date	Type	Dividend per share	Units	Est. Unfranked Amount	Est. Franked Amount	Est. Total Dividend	Est. Franking Credit
11-Nov-2019	18-Dec-2019	Interim	\$2.5000	796	\$1,194.00	\$796.00	\$1,990.00	\$341.14
13-May-2019	03-Jul-2019	Final	\$3.6000	571	\$1,130.58	\$925.02	\$2,055.60	\$396.44
				Sub Total	\$2,324.58	\$1,721.02	\$4,045.60	\$737.58
NAD NATION	NAL AUST. BA	NIK EDO (DDINABY EU	I I V DAID)				
Ex-div date			Dividend		Est. Unfranked	Est. Franked	Est. Total	Ect Franking
Ex-div date	Payment Date	Туре	per share	Units	Amount	Amount	Dividend	Est. Franking Credit
14-Nov-2019	12-Dec-2019	Final	\$0.8300	1,587	\$0.00	\$1,317.21	\$1,317.21	\$564.52
14-May-2019	03-Jul-2019	Interim	\$0.8300	1,587	\$0.00	\$1,317.21	\$1,317.21	\$564.52
				Sub Total	\$0.00	\$2,634.42	\$2,634.42	\$1,129.04
			•		OMMON STOCK-C			
Ex-div date	Payment Date	Type	Dividend per share	Units	Est. Unfranked Amount	Est. Franked Amount	Est. Total Dividend	Est. Franking Credit
10-Sep-2019	16-Oct-2019	Final	\$0.1038	156	\$16.19	\$0.00	\$16.19	\$0.00
				Sub Total	\$16.19	\$0.00	\$16.19	\$0.00
OPG OPICIA	I ENERGY FPO		DV EIII I V BA	ID)				
		`	Dividend		Est. Unfranked	Est. Franked	Est Total	Est Frankins
Ex-div date	Payment Date	Туре	per share	Units	Amount	Amount	Est. Total Dividend	Est. Franking Credit
02-Mar-2020	27-Mar-2020	Interim	\$0.1500	1,250	\$0.00	\$187.50	\$187.50	\$80.36
02-Sep-2019	27-Sep-2019	Final	\$0.1500	1,250	\$0.00	\$187.50	\$187.50	\$80.36
				Sub Total	\$0.00	\$375.00	\$375.00	\$160.72



1 JULY 20	019 - 30 JUNE	2020						
RHC - RAMSA	Y HEALTH CA	RE FPO (ORDINARY FU	JLLY PAID)				
Ex-div date	Payment Date	Туре	Dividend per share	Units	Est. Unfranked Amount	Est. Franked Amount	Est. Total Dividend	Est. Franking Credi
05-Mar-2020	27-Mar-2020	Interim	\$0.6250	150	\$0.00	\$93.75	\$93.75	\$40.18
05-Sep-2019	30-Sep-2019	Final	\$0.9150	150	\$0.00	\$137.25	\$137.25	\$58.82
				Sub Total	\$0.00	\$231.00	\$231.00	\$99.00
RHL - RURAL	.CO FPO [RHL]							
Ex-div date	Payment Date	Туре	Dividend per share	Units	Est. Unfranked Amount	Est. Franked Amount	Est. Total Dividend	Est. Frankinç Credi
16-Sep-2019	30-Sep-2019	Interim	\$0.8400	1,000	\$0.00	\$840.00	\$840.00	\$360.00
				Sub Total	\$0.00	\$840.00	\$840.00	\$360.00
RIO - RIO TIN	TO LIMITED FF	O (ORDIN	IARY FULLY F	PAID)				
Ex-div date	Payment Date	Type	Dividend per share	Units	Est. Unfranked Amount	Est. Franked Amount	Est. Total Dividend	Est. Franking Credi
05-Mar-2020	16-Apr-2020	Final	\$3.4974	545	\$0.00	\$1,906.08	\$1,906.08	\$816.89
08-Aug-2019	19-Sep-2019	Interim	\$3.0758	545	\$0.00	\$1,676.31	\$1,676.31	\$718.42
				Sub Total	\$0.00	\$3,582.39	\$3,582.39	\$1,535.31
S32 - SOUTH	32 LIMITED FP	O (ORDINA	ARY FULLY P	AID)				
Ex-div date	Payment Date	Туре	Dividend per share	Units	Est. Unfranked Amount	Est. Franked Amount	Est. Total Dividend	Est. Franking Credit
05-Mar-2020	02-Apr-2020	Interim	\$0.0335	11,116	\$0.00	\$372.09	\$372.09	\$159.47
12-Sep-2019	10-Oct-2019	Final	\$0.0411	7,616	\$0.00	\$312.64	\$312.64	\$133.99
				Sub Total	\$0.00	\$684.73	\$684.73	\$293.46
SCP - SCA PF	ROPERTY GRO	UP STAPI	LED (FULLY P	AID UNITS S	TAPLED SECURIT	TES)		
Ex-div date	Payment Date	Туре	Dividend per share	Units	Est. Unfranked Amount	Est. Franked Amount	Est. Total Dividend	Est. Franking Credit
30-Dec-2019	29-Jan-2020	Interim	\$0.0750	7,998	\$599.85	\$0.00	\$599.85	\$0.00
27-Jun-2019	30-Aug-2019	Final	\$0.0745	7,998	\$595.85	\$0.00	\$595.85	\$0.00
				Sub Total	\$1,195.70	\$0.00	\$1,195.70	\$0.00
SKI - SPARK	INFRASTRUCT	URE STP	FORUS (STAI	PLED \$0.65 L	OAN NOTE AND U	JNIT US PROHIBI	TED)	
Ex-div date	Payment Date	Туре	Dividend per share	Units	Est. Unfranked Amount	Est. Franked Amount	Est. Total Dividend	Est. Franking Credit
03-Mar-2020	13-Mar-2020	Final	\$0.0750	4,888	\$366.60	\$0.00	\$366.60	\$0.00
03-Sep-2019	13-Sep-2019	Interim	\$0.0750	4,888	\$366.60	\$0.00	\$366.60	\$0.00
				Sub Total	\$733.20	\$0.00	\$733.20	\$0.00
SOL - SOUL F	PATTINSON (W	.H) FPO (0	ORDINARY FU	ILLY PAID)				
Ex-div date	Payment Date	Туре	Dividend per share	Units	Est. Unfranked Amount	Est. Franked Amount	Est. Total Dividend	Est. Franking Credit
15-Nov-2019	09-Dec-2019	Final	\$0.3400	313	\$0.00	\$106.42	\$106.42	\$45.61
				Sub Total	\$0.00	\$106.42	\$106.42	\$45.61



STO - SANTO	S LTD FPO (OF	RDINARY	FULLY PAID)					
Ex-div date	Payment Date	Туре	Dividend per share	Units	Est. Unfranked Amount	Est. Franked Amount	Est. Total Dividend	Est. Franking Credit
25-Feb-2020	26-Mar-2020	Final	\$0.0757	11,510	\$0.00	\$871.17	\$871.17	\$373.36
27-Aug-2019	26-Sep-2019	Interim	\$0.0888	11,510	\$0.00	\$1,021.63	\$1,021.63	\$437.84
				Sub Total	\$0.00	\$1,892.80	\$1,892.80	\$811.20
SYD - SYD All	RPORT STAPL	ED (FULL	Y PAID ORDIN	IARY/UNITS	STAPLED SECURI	ITIES)		
Ex-div date	Payment Date	Туре	Dividend per share	Units	Est. Unfranked Amount	Est. Franked Amount	Est. Total Dividend	Est. Franking Credi
30-Dec-2019	14-Feb-2020	Final	\$0.1950	11,373	\$2,217.74	\$0.00	\$2,217.74	\$0.00
27-Jun-2019	15-Aug-2019	Interim	\$0.1950	11,373	\$2,217.74	\$0.00	\$2,217.74	\$0.00
				Sub Total	\$4,435.48	\$0.00	\$4,435.48	\$0.00
TI Q _ TEI QTD	A CORPORAT	ION EDO	(ODDINADV E					
Ex-div date	Payment Payment	Type	Dividend	Units	Est. Unfranked	Est. Franked	Est. Total	Est. Franking
Ex-uiv date	Date	туре	per share	Units	Amount	Amount	Dividend	Credi
26-Feb-2020	27-Mar-2020	Interim	\$0.0800	39,815	\$0.00	\$3,185.20	\$3,185.20	\$1,365.09
28-Aug-2019	26-Sep-2019	Final	\$0.0800	39,815	\$0.00	\$3,185.20	\$3,185.20	\$1,365.09
				Sub Total	\$0.00	\$6,370.40	\$6,370.40	\$2,730.18
TOM TOO TO	LECOM LIMITE	-D -FDO /C	DDINADY EU	LLV DAID)				
		•		•	Est Hafarata I	Est Establish	Est Estab	F (F - 1)
Ex-div date	Payment Date	Туре	Dividend per share	Units	Est. Unfranked Amount	Est. Franked Amount	Est. Total Dividend	Est. Franking Credit
09-Apr-2020	19-May-2020	Interim	\$0.0300	1,715	\$0.00	\$51.45	\$51.45	\$22.05
14-Oct-2019	19-Nov-2019	Final	\$0.0200	1,715	\$0.00	\$34.30	\$34.30	\$14.70
				Sub Total	\$0.00	\$85.75	\$85.75	\$36.75
TWE - TREAS	URY WINE EST	TATE FPO	(ORDINARY I	FULLY PAID)				
Ex-div date	Payment Date	Туре	Dividend per share	Units	Est. Unfranked Amount	Est. Franked Amount	Est. Total Dividend	Est. Franking Credit
04-Mar-2020	03-Apr-2020	Interim	\$0.2000	1,200	\$0.00	\$240.00	\$240.00	\$102.86
04-Sep-2019	04-Oct-2019	Final	\$0.2000	500	\$0.00	\$100.00	\$100.00	\$42.86
				Sub Total	\$0.00	\$340.00	\$340.00	\$145.72
USD - BFTAS	HARES US DO	LLAR FTF	UNITS (FXC)	IANGE TRAI	DED FUND UNITS I	FULLY PAID)		
Ex-div date	Payment Date	Туре	Dividend per share	Units	Est. Unfranked Amount	Est. Franked Amount	Est. Total Dividend	Est. Franking Credi
01-Jul-2019	16-Jul-2019	Final	\$0.3280	750	\$245.96	\$0.00	\$245.96	\$0.00





WBC - WESTI	PAC BANKING	CORP FP	O (ORDINARY	FULLY PAIL	O)			
Ex-div date	Payment Date	Туре	Dividend per share	Units	Est. Unfranked Amount	Est. Franked Amount	Est. Total Dividend	Est. Franki Cre
12-Nov-2019	20-Dec-2019	Final	\$0.8000	3,234	\$0.00	\$2,587.20	\$2,587.20	\$1,108
				Sub Total	\$0.00	\$2,587.20	\$2,587.20	\$1,108
WES - WESFA	ARMERS LIMIT	ED FPO (0	ORDINARY FU	LLY PAID)				
Ex-div date	Payment Date	Туре	Dividend per share	Units	Est. Unfranked Amount	Est. Franked Amount	Est. Total Dividend	Est. Franki Cre
24-Feb-2020	31-Mar-2020	Interim	\$0.7500	522	\$0.00	\$391.50	\$391.50	\$167
30-Aug-2019	09-Oct-2019	Final	\$0.7800	522	\$0.00	\$407.16	\$407.16	\$174
				Sub Total	\$0.00	\$798.66	\$798.66	\$342
NGB - WAM (GLOBAL LIMIT	ED FPO (C	ORDINARY FU	LLY PAID)				
Ex-div date	Payment Date	Туре	Dividend per share	Units	Est. Unfranked Amount	Est. Franked Amount	Est. Total Dividend	Est. Franki Cre
15-Apr-2020	28-Apr-2020	Interim	\$0.0300	5,000	\$0.00	\$150.00	\$150.00	\$64
11-Oct-2019	25-Oct-2019	Final	\$0.0200	5,000	\$0.00	\$100.00	\$100.00	\$42
				Sub Total	\$0.00	\$250.00	\$250.00	\$107
WOW - WOOL	WORTHS GRO	OUP LTD F	PO (ORDINAI	RY FULLY PA	AID)			
WOW - WOOL Ex-div date	WORTHS GRO Payment Date	OUP LTD F	FPO (ORDINAI Dividend per share	RY FULLY P <i>E</i> Units	AID) Est. Unfranked Amount	Est. Franked Amount	Est. Total Dividend	Est. Franki Cre
Ex-div date	Payment		Dividend		Est. Unfranked			Cre
Ex-div date 04-Mar-2020	Payment Date	Туре	Dividend per share	Units	Est. Unfranked Amount	Amount	Dividend	Cre \$359
Ex-div date 04-Mar-2020	Payment Date 09-Apr-2020	Type Interim	Dividend per share \$0.4600	Units 1,825	Est. Unfranked Amount \$0.00	Amount \$839.50	Dividend \$839.50	\$359 \$445
Ex-div date 04-Mar-2020 03-Sep-2019	Payment Date 09-Apr-2020 30-Sep-2019	Type Interim Final	Dividend per share \$0.4600 \$0.5700	1,825 1,825 Sub Total	Est. Unfranked Amount \$0.00	Amount \$839.50 \$1,040.25	\$839.50 \$1,040.25	
Ex-div date 04-Mar-2020 03-Sep-2019	Payment Date 09-Apr-2020	Type Interim Final	Dividend per share \$0.4600 \$0.5700	1,825 1,825 Sub Total	Est. Unfranked Amount \$0.00	Amount \$839.50 \$1,040.25	\$839.50 \$1,040.25	\$359 \$445 \$805 Est. Franki
Ex-div date 04-Mar-2020 03-Sep-2019 WPL - WOOD Ex-div date	Payment Date 09-Apr-2020 30-Sep-2019 SIDE PETROLE Payment	Type Interim Final	Dividend per share \$0.4600 \$0.5700	Units 1,825 1,825 Sub Total ULLY PAID)	Est. Unfranked Amount \$0.00 \$0.00 \$0.00	\$839.50 \$1,040.25 \$1,879.75 Est. Franked	Dividend \$839.50 \$1,040.25 \$1,879.75	\$359 \$445 \$805 Est. Franki
Ex-div date 04-Mar-2020 03-Sep-2019 WPL - WOOD Ex-div date 24-Feb-2020	Payment Date 09-Apr-2020 30-Sep-2019 SIDE PETROLE Payment Date	Type Interim Final EUM FPO	Dividend per share \$0.4600 \$0.5700 (ORDINARY F Dividend per share	Units 1,825 1,825 Sub Total ULLY PAID) Units	### Est. Unfranked Amount \$0.00 \$0.00 \$0.00 #####################	\$839.50 \$1,040.25 \$1,879.75 Est. Franked Amount	Dividend \$839.50 \$1,040.25 \$1,879.75 Est. Total Dividend	\$359 \$445
Ex-div date 04-Mar-2020 03-Sep-2019 WPL - WOOD Ex-div date 24-Feb-2020	Payment Date 09-Apr-2020 30-Sep-2019 SIDE PETROLE Payment Date 20-Mar-2020	Type Interim Final EUM FPO Type Final	Dividend per share \$0.4600 \$0.5700 \$0.5700 \$0.5700 \$0.8313	Units 1,825 1,825 Sub Total ULLY PAID) Units 3,367	### St. Unfranked Amount \$0.00 \$0.00 \$0.00 #####################	\$839.50 \$1,040.25 \$1,879.75 Est. Franked Amount \$2,799.05	\$839.50 \$1,040.25 \$1,879.75 Est. Total Dividend \$2,799.05	\$359 \$445 \$805 Est. Frank Cre \$1,199 \$768
Ex-div date 04-Mar-2020 03-Sep-2019 WPL - WOOD Ex-div date 24-Feb-2020	Payment Date 09-Apr-2020 30-Sep-2019 SIDE PETROLE Payment Date 20-Mar-2020	Type Interim Final EUM FPO Type Final	Dividend per share \$0.4600 \$0.5700 \$0.5700 \$0.5700 \$0.8313	Units 1,825 1,825 Sub Total ULLY PAID) Units 3,367 3,367	Est. Unfranked Amount \$0.00 \$0.00 \$0.00 Est. Unfranked Amount \$0.00 \$0.00	\$839.50 \$1,040.25 \$1,879.75 Est. Franked Amount \$2,799.05 \$1,792.55	Dividend \$839.50 \$1,040.25 \$1,879.75 Est. Total Dividend \$2,799.05 \$1,792.55	\$359 \$445 \$805 Est. Frank Cre \$1,199 \$768 \$1,967
Ex-div date 04-Mar-2020 03-Sep-2019 WPL - WOOD Ex-div date 24-Feb-2020 26-Aug-2019	Payment Date 09-Apr-2020 30-Sep-2019 SIDE PETROLE Payment Date 20-Mar-2020 20-Sep-2019	Type Interim Final EUM FPO Type Final Interim	Dividend per share \$0.4600 \$0.5700 (ORDINARY F Dividend per share \$0.8313 \$0.5324	Units 1,825 1,825 Sub Total ULLY PAID) Units 3,367 3,367 Sub Total	### Est. Unfranked Amount	### Amount \$839.50 \$1,040.25 \$1,879.75 ###################################	Dividend \$839.50 \$1,040.25 \$1,879.75 Est. Total Dividend \$2,799.05 \$1,792.55 \$4,591.60	\$359 \$445 \$805 Est. Frank Cre \$1,199 \$768 \$1,967
Ex-div date 04-Mar-2020 03-Sep-2019 WPL - WOOD Ex-div date 24-Feb-2020 26-Aug-2019	Payment Date 09-Apr-2020 30-Sep-2019 SIDE PETROLE Payment Date 20-Mar-2020 20-Sep-2019	Type Interim Final EUM FPO Type Final Interim	Dividend per share \$0.4600 \$0.5700 (ORDINARY F Dividend per share \$0.8313 \$0.5324	Units 1,825 1,825 Sub Total ULLY PAID) Units 3,367 3,367 Sub Total	### Est. Unfranked Amount	### Amount \$839.50 \$1,040.25 \$1,879.75 ###################################	Dividend \$839.50 \$1,040.25 \$1,879.75 Est. Total Dividend \$2,799.05 \$1,792.55 \$4,591.60	\$359 \$445 \$805 Est. Frank Cre \$1,199 \$768 \$1,967
Ex-div date 04-Mar-2020 03-Sep-2019 WPL - WOOD Ex-div date 24-Feb-2020 26-Aug-2019	Payment Date 09-Apr-2020 30-Sep-2019 SIDE PETROLE Payment Date 20-Mar-2020 20-Sep-2019	Type Interim Final EUM FPO Type Final Interim	Dividend per share \$0.4600 \$0.5700 (ORDINARY F Dividend per share \$0.8313 \$0.5324	Units 1,825 1,825 Sub Total ULLY PAID) Units 3,367 3,367 Sub Total	### Est. Unfranked Amount	### Amount \$839.50 \$1,040.25 \$1,879.75 ###################################	Dividend \$839.50 \$1,040.25 \$1,879.75 Est. Total Dividend \$2,799.05 \$1,792.55 \$4,591.60	\$359 \$445 \$805 Est. Frank Cre \$1,199
Ex-div date 04-Mar-2020 03-Sep-2019 WPL - WOOD Ex-div date 24-Feb-2020 26-Aug-2019 ESTIMATE No data availab	Payment Date 09-Apr-2020 30-Sep-2019 SIDE PETROLE Payment Date 20-Mar-2020 20-Sep-2019	Type Interim Final EUM FPO Type Final Interim	Dividend per share \$0.4600 \$0.5700 (ORDINARY F Dividend per share \$0.8313 \$0.5324	Units 1,825 1,825 Sub Total ULLY PAID) Units 3,367 3,367 Sub Total TOTAL	### Est. Unfranked Amount	### Amount \$839.50 \$1,040.25 \$1,879.75 ###################################	Dividend \$839.50 \$1,040.25 \$1,879.75 Est. Total Dividend \$2,799.05 \$1,792.55 \$4,591.60	\$359 \$445 \$805 Est. Frank Cre \$1,199 \$768 \$1,967 \$20,341.
Ex-div date 04-Mar-2020 03-Sep-2019 WPL - WOOD Ex-div date 24-Feb-2020 26-Aug-2019 ESTIMATE No data availab	Payment Date 09-Apr-2020 30-Sep-2019 SIDE PETROLE Payment Date 20-Mar-2020 20-Sep-2019 D INTERES ble	Type Interim Final EUM FPO Type Final Interim	Dividend per share \$0.4600 \$0.5700 (ORDINARY F Dividend per share \$0.8313 \$0.5324	Units 1,825 1,825 Sub Total ULLY PAID) Units 3,367 3,367 Sub Total TOTAL	### Est. Unfranked Amount	### Amount \$839.50 \$1,040.25 \$1,879.75 ###################################	Dividend \$839.50 \$1,040.25 \$1,879.75 Est. Total Dividend \$2,799.05 \$1,792.55 \$4,591.60	\$359 \$445 \$805 Est. Franki Cre \$1,199 \$768 \$1,967 \$20,341.

1 JULY 2019 - 30 JUNE 2020



This statement only provides information for CDIA accounts that have been designated as the settlement account for your trading account as at 30 June. Please refer to NetBank for interest income from all other CBA accounts.

The Interest shown is net of any non-resident or TFN withholding tax (if applicable). Please refer to Netbank for bank fees paid on your designated CDIA settlement account in the financial year.

(1) This is an estimate prepared by CommSec based upon units that you hold in accordance with our records. Your actual entitlement will be determined by whether or not a company's share registry shows you as owning shares at the relevant record dates. Amounts that may have been withheld for failing to provide your tax file number to your share registries are not disclosed on this report.

Dividends are estimated by CommSec based on the total registered Units held on the Record Date of the dividend. The following fields are estimated in accordance with the calculations outlined below:

- (a) Units = Total registered units of security held on the Record Date of the dividend
- (b) Est. Unfranked Amount = Units X Dividend per security X Unfranked % (c) Est. Franked Amount = Units X Dividend per security X Franked %
- (d) Est. Franking Credit = (Est. Franked Amount X company tax rate)/(100 company tax rate)
- (e) Est. Total Dividend = Units x Dividend per security

(2) If you have total franking credit amounts greater than \$5,000, in order to be eligible to claim the benefit of the franking credit, you must have held the security for at least 45 consecutive days, not including date of purchase and date of sale. Where the 45 day holding requirement has not been satisfied, the holding period rule (also known as the 45 day rule) may apply to deny the franking credits attached to the dividend received in respect of the particular security. If you have bought shares in the special 2 day trading period that is available after a company's shares go 'ex-dividend' then you may not be entitled to franking credits on these shares. If that situation applies to you please speak to your tax adviser.

Please refer to your dividend statement provided by the Share Registry for any foreign tax credits you may be entitled to and breakdown of any trust distribution you may have received.

For details of the components of your ASX listed trust distributions you will need to refer to the Annual Tax Statement issued by the trust manager.

This statement is issued by Commonwealth Securities Limited ABN 60 067 254 399 AFSL 238814 ("CommSec"), a participant of the ASX Group and Chi-X Australia. CommSec is a wholly owned but non-guaranteed subsidiary of Commonwealth Bank of Australia Group ("CBA"). Information contained in this statement is believed to be accurate at the time the statement is generated. CBA and its subsidiaries do not accept any liability for any errors or ormissions contained in this statement, or any responsibility for any action taken in reliance on this statement is a summary document only and it is not intended to replace any document which contains information that may be required for taxation purposes. You should therefore retain your CHESS statements, dividend statements, confirmation contract notes and bank account statements for your records in this regard. If there are any errors in this statement, please contact us on 13 15 19. The total brokerage outlined does not include any rebates you may have received over the financial year. Please refer to your transaction statement records for any rebates you may have received for the report period. This report only includes dividends paid for holdings held with CommSec. Any dividends paid (based on the ex-clividend date) prior to holdings being transferred to CommSec are not included in this report. This report may not include information on some accounts if you have switched products during the financial year. CommSec is not a registered tax practitioner and the information provided in this report does not constitute tax advice. The above information whilst based upon your holdings only takes into account those of your circumstances of which we are aware. It is recommended that you provide the report to your tax adviser or accountant in order that your particular circumstances can be properly addressed.

Address Commonwealth Securities Locked Bag 22, Australia Square NSW 1215 | Enquiries 13 15 19 | www.commsec.com.au

1 JULY 2019 - 30 JUNE 2020



GLOSSARY

Ex-dividend date

Units The number of registered securities that you own.

Unit Price The Portfolio Valuation 'Unit Price' is calculated using a 'Reference' Price provided by the ASX which takes into account an adjustment to determine value at Close of

Market if the Security does not trade in the Closing Single Price Auction on the Valuation Date.

Brokerage The fee or charge that is paid by you when transacting a buy or sell.

Holder Identification Number (HIN) When you are CHESS sponsored with a Broker you will be issued a unique number, called a HIN. Multiple holdings can be registered under the single HIN. A HIN starts

with the letter X and usually followed by 10 numbers, e.g. X0001234567.

Dividend A dividend is a payment made to shareholders from the company. This payment is a portion of the company's profits. ASX listed companies typically pay dividends twice a year, usually as an 'interim' dividend and a 'final dividend'. From time to time, a company may also pay a 'special' dividend.

The ex-dividend date occurs two business days before the company's Record Date. To be entitled to a dividend a shareholder must have purchased the shares before

Interim dividend A dividend paid during a year representing a return based on the previous six months' financial performance and the outlook for the future.

Final dividend A dividend paid during a year representing a return based on the previous twelve months' financial performance.

Special dividend A dividend paid by the company outside typical recurring (interim and final) dividend cycle.

Record date The record date is the date the share registries use in determining who is entitled to a dividend or entitlement associated with a security. Those who held the security in

the company and were on the register on the record date are eligible for the entitlement.

Payment date The date on which a declared dividend is scheduled to be paid.

Unfranked dividend Dividends which do not carry a franking credit.

Franked dividend Franked dividends are paid to security holders out of profits on which the company has already paid tax.

Franking /Imputation Credit A franking credit is your share of tax paid by a company on the profits from which your dividend are paid. They are also known as Imputation Credits.

Total subscription Total subscription can include, but are not limited to: CommSecIRESS fees, Morningstar research subscription fees and CommSec share trade alerts.

Other fees Other fees can include, but are not limited to: Off market transfer fees, conditional trading fees, rejection fees, early and late settlement fees, fail fees, SRN query,

rebooking fees, cheque payment fee or cheque dishonour fees and the printing and posting of contract notes.

Corporate action (CA)

Any action initiated by the company or corporation, for the purpose of giving an entitlement to shareholders.