SCHUCH FAMILY SUPERANNUATION FUND Reports Index

Statement of Financial Position

Operating Statement

Notes to the Financial Statements

Trustees Declaration

Compilation Report

Members Statement

Trustee Minute / Resolution

Statement of Taxable Income

Investment Summary

Investment Income

Realised Capital Gains

SMSF Annual Return

Capital Gains Schedule

Losses Schedule

General Ledger - Audit View

Trial Balance

SCHUCH FAMILY SUPERANNUATION FUND Statement of Financial Position

	Note	2021	2020
Assets		\$	\$
Investments			
Managed Investments (Australian)	2	950,197.66	779,414.12
Units in Listed Unit Trusts (Australian)	3	2,095.98	2,551.50
Total Investments	-	952,293.64	781,965.62
Other Assets			
Distributions Receivable		30,694.68	34,545.20
Cash at Bank		81,908.03	93,688.25
GST Refundable		991.38	297.73
Income Tax Refundable		863.78	0.00
Total Other Assets	-	114,457.87	128,531.18
Total Assets	-	1,066,751.51	910,496.80
Less:			
Liabilities			
Income Tax Payable		0.00	1,049.67
PAYG Payable		1,642.00	1,380.00
Sundry Creditors		0.00	54.00
Deferred Tax Liability		13,730.72	3,572.01
Total Liabilities	-	15,372.72	6,055.68
Net assets available to pay benefits	-	1,051,378.79	904,441.12
Represented by:			
Liability for accrued benefits allocated to members' accounts	5, 6		
Schuch, Adam - Accumulation		717,342.35	623,563.56
Schuch, Karen - Accumulation		334,036.44	280,877.56
Total Liability for accrued benefits allocated to members' accounts	-	1,051,378.79	904,441.12

SCHUCH FAMILY SUPERANNUATION FUND Operating Statement

For the year ended 30 June 2021

	Note	2021	2020
		\$	\$
Income			
Investment Income			
Trust Distributions	8	43,902.15	42,042.89
Interest Received		76.53	381.15
Investment Gains			
Changes in Market Values	9	95,817.03	(10,466.19)
Contribution Income			
Employer Contributions		50,000.00	36,013.56
Personal Concessional		0.00	13,330.34
Total Income	-	189,795.71	81,301.75
Expenses			
Accountancy Fees		2,475.00	5,022.50
Administration Costs		275.00	275.00
ATO Supervisory Levy		259.00	259.00
Auditor's Remuneration		495.00	495.00
ASIC Fees		137.00	54.00
Bank Charges		0.00	20.00
Investment Expenses		13,538.78	9,920.22
	-	17,179.78	16,045.72
Member Payments			
Life Insurance Premiums		9,815.33	10,819.50
Total Expenses	-	26,995.11	26,865.22
Benefits accrued as a result of operations before income tax	-	162,800.60	54,436.53
Income Tax Expense	10	15,862.93	4,859.07
Benefits accrued as a result of operations	-	146,937.67	49,577.46

The accompanying notes form part of these financial statements.

Notes to the Financial Statements

For the year ended 30 June 2021

Note 1: Summary of Significant Accounting Policies

The trustees have prepared the financial statements on the basis that the superannuation fund is a non-reporting entity because there are no users dependent on general purpose financial statements. The financial statements are therefore special purpose financial statements that have been prepared in order to meet the requirements of the Superannuation Industry (Supervision) Act 1993 and accompanying Regulations, the trust deed of the fund and the needs of members.

The financial statements have also been prepared on a cash basis and are based on historical costs, except for investments, which have been measured at market values.

The following significant accounting policies, which are consistent with the policies applied in the previous period unless otherwise stated, have been adopted in the preparation of the financial statements.

The financial statements were authorised for issue by the Director(s).

a. Measurement of Investments

The fund initially recognises:

- (i) an investment when it controls the future economic benefits expected to flow from the asset. For financial assets, the trade date is considered to be the date on which control of the future economic benefits attributable to the asset passes to the fund; and
- (ii) a financial liability on the date it becomes a party to the contractual provisions of the instrument.

Investments of the fund have been measured at their market values, which refers to the amount that a willing buyer could reasonably be expected to pay to acquire the asset from a willing seller if the following assumptions were made:

- that the buyer and the seller deal with each other at arm's length in relation to the sale;
- that the sale occurred after proper marketing of the asset; and
- that the buyer and the seller acted knowledgeably and prudentially in relation to the sale.

Market values have been determined as follows:

- (i) shares and other securities listed on the Australian Securities Exchange by reference to the relevant market quotations at the end of the reporting period;
- (ii) units in managed funds by reference to the unit redemption price at the end of the reporting period;
- (iii) fixed-interest securities by reference to the redemption price at the end of the reporting period;
- (iv) unlisted investments are stated at trustees' assessment based on estimated market value at balance date or where necessary, an external valuer's opinion; and
- (v) investment properties at the trustees' assessment of the market value or where necessary a qualified independent valuer's opinion at the end of reporting period.

Financial liabilities, such as trade creditors and other payables, are measured at the gross value of the outstanding balance at the end of the reporting period. The trustees have determined that the gross values of the fund's financial liabilities are equivalent to their market values. Any remeasurement changes in the gross values of non-current financial liabilities (including liabilities for members' accrued benefits) are recognised in the operating statement in the periods in which they occur.

b. Cash and Cash Equivalents

Cash and cash equivalents include cash on hand and at call, deposits with banks and short-term, highly liquid investments that are readily convertible to cash and subject to an insignificant risk of change in value.

c. Revenue

Revenue is recognised at the fair value of the consideration received or receivable.

Interest revenue

Interest revenue is recognised in respect of fixed-interest securities, and cash and cash equivalent balances. Interest revenue is recognised upon receipt.

SCHUCH FAMILY SUPERANNUATION FUND

Notes to the Financial Statements

For the year ended 30 June 2021

Dividend revenue

Dividend revenue is recognised when the dividend has been paid or, in the case of dividend reinvestment schemes, when the dividend is credited to the benefit of the fund.

Rental revenue

Rental revenue arising from operating leases on investment properties is recognised upon receipt.

Distribution revenue

Distributions from unit trusts and managed funds are recognised as at the date the unit value is quoted ex-distribution and if not received at the end of the reporting period, are reflected in the statement of financial position as a receivable at market value.

Remeasurement changes in market values

Remeasurement changes in the market values of assets are recognised as income and are determined as the difference between the market value at year-end or consideration received (if sold during the year) and the market value as at the prior year-end or cost (if the investment was acquired during the period).

d. Liability for Accrued Benefits

The liability for accrued benefits represents the fund's present obligation to pay benefits to members and beneficiaries and has been calculated as the difference between the carrying amount of the assets and the carrying amount of the other payables and income tax liabilities as at the end of the reporting period.

e. Income Tax

The income tax expense (income) for the year comprises current income tax expense (income) and deferred tax expense (income).

Current tax expense charged to profit or loss is the tax payable on taxable income. Current tax liabilities (assets) are therefore measured at the amounts expected to be paid to (recovered from) the relevant taxation authority.

Deferred income tax expense reflects movements in deferred tax liability balances during the year as well as unused tax losses.

Except for business combinations, no deferred income tax is recognised from the initial recognition of an asset or liability where there is no effect on accounting or taxable profit or loss.

Deferred tax assets and liabilities are calculated at the tax rates that are expected to apply to the period when the asset is realised or the liability is settled and their measurement also reflects the manner in which the trustees expect to recover or settle the carrying amount of the related asset or liability.

Deferred tax assets relating to temporary differences and unused tax losses are recognised only to the extent that it is probable that future taxable profit will be available against which the benefits of the deferred tax asset can be utilised.

Current tax assets and liabilities are offset where a legally enforceable right of set-off exists and it is intended that net settlement or simultaneous realisation and settlement of the respective asset and liability will occur. Deferred tax assets and liabilities are offset where: (a) a legally enforceable right of set-off exists; and (b) the deferred tax assets and liabilities relate to income taxes levied by the same taxation authority on either the same taxable entity or different taxable entities, where it is intended that net settlement or simultaneous realisation and settlement of the respective asset and liability will occur in future periods in which significant amounts of deferred tax assets or liabilities are expected to be recovered or settled.

f. Goods and Services Tax (GST)

Revenues, expenses and assets are recognised net of the amount of GST, except where the amount of GST incurred is not recoverable from the Australian Taxation Office (ATO).

The net amount of GST recoverable from, or payable to, the ATO is included with other receivables or other payables in the statement of financial position.

Notes to the Financial Statements

For the year ended 30 June 2021

g. Critical Accounting Estimates and Judgements

The preparation of financial statements requires the trustees to make judgements, estimates and assumptions that affect the application of accounting policies and the reported amounts of assets and liabilities, income and expenses. Actual results may differ from these estimates.

Estimates and underlying assumptions are reviewed on an ongoing basis. Revisions to accounting estimates are recognised in the period in which the estimate is revised and in any future period affected.

Note 2: Managed Investments (Australian)

Note 2: Managed Investments (Australian)	2021 \$	2020 \$
APN AREIT Fund	51,736.44	24,357.83
Hyperion Small Growth Companies Fund	64,301.42	56,662.76
Bentham Global Income Fund	20,030.53	19,202.44
Pimco Aust Bond Fund - Wholesale	32,466.58	33,413.42
Pimco Global Bond Fund - Wholesale	33,847.10	34,572.59
SGH Ice	0.00	34,147.90
Fidelity Global Emerging Markets Fund (managed Fund)	29,442.70	0.00
The Montgomery Fund	0.00	32,133.56
Fidelity Aust Equities Fund	70,020.95	58,556.65
Franklin Global Growth Fund-Cl W	115,062.39	71,282.24
Franklin Templeton Multisec Bnd Fd W	25,097.40	25,146.10
Greencape Wsale Broadcap Fund	100,154.66	47,111.07
Ardea Real Outcome Fund	19,387.67	0.00
Investors Mutual Australian Share Fund	54,867.73	50,246.01
IFP Global Franchise	61,401.24	60,031.51
Arrowstreet Global Equity Fund	33,274.18	47,726.57
Magellan Global Fund	60,789.96	59,342.36
Magellan Infrastructure Fd	40,117.84	39,720.91
Platinum International Fund	52,320.58	44,732.11
Pendal MicroCap Opportunities Fund	36,576.61	0.00
Resolution Cap Glbl Prop Sec Fund	49,301.68	41,028.09
	950,197.66	779,414.12

SCHUCH FAMILY SUPERANNUATION FUND

Notes to the Financial Statements

For the year ended 30 June 2021

Note 3: Units in Listed Unit Trusts (Australian)		
	2021	2020
	\$	\$
Sydney Airport - Units Fully Paid Stapled Securities Us Prohibited	2,095.98	2,551.50
	2,095.98	2,551.50
Note 5: Liability for Accrued Benefits		
	2021 \$	2020 \$
Liability for accrued benefits at beginning of year	904,441.12	854,863.66
Benefits accrued as a result of operations	146,937.67	49,577.46
Current year member movements	0.00	0.00
Liability for accrued benefits at end of year	1,051,378.79	904,441.12

Note 6: Vested Benefits

Vested benefits are benefits which are not conditional upon continued membership of the fund (or any factor other than resignation from the plan) and include benefits which members were entitled to receive had they terminated their fund membership as at the end of the reporting period.

	2021 \$	2020 \$
Vested Benefits	1,051,378.79	904,441.12

Note 7: Guaranteed Benefits

No guarantees have been made in respect of any part of the liability for accrued benefits.

SCHUCH FAMILY SUPERANNUATION FUND

Notes to the Financial Statements

For the year ended 30 June 2021

e 8: Trust Distributions	2021 \$	2020 \$
Platinum International Fund	1,555.10	2,045.75
Resolution Cap Glbl Prop Sec Fund	835.50	847.84
Pimco Aust Bond Fund - Wholesale	494.49	958.13
Hyperion Small Growth Companies Fund	5,197.54	6,630.79
Investors Mutual Australian Share Fund	2,957.97	3,145.50
Fidelity Aust Equities Fund	3,040.96	3,996.73
Pimco Global Bond Fund - Wholesale	928.36	1,183.34
Magellan Infrastructure Fd	1,680.75	1,612.52
Greencape Wsale Broadcap Fund	6,374.02	488.67
Bentham Global Income Fund	1,197.29	618.57
Magellan Global Fund	2,257.34	2,374.96
Sydney Airport - Units Fully Paid Stapled Securities Us Prohibited Ardea Real Outcome Fund	0.00	175.50
	835.04	0.00
APN AREIT Fund	2,507.37	1,923.50
Arrowstreet Global Equity Fund	6,179.30	4,603.90
Fidelity Global Emerging Markets Fund (managed Fund)	46.33	0.00
Pendal MicroCap Opportunities Fund	4,296.56	0.00
IFP Global Franchise	3,518.23	6,389.84
Franklin Global Growth Fund-Cl W	0.00	4,295.63
SGH Ice	0.00	309.53
The Montgomery Fund	0.00	417.15
Franklin Templeton Multisec Bnd Fd W	0.00	25.04
	43,902.15	42,042.89

Note 9: Changes in Market ValuesUnrealised Movements in Ma	rket Value 2021 \$	2020 \$
Managed Investments (Australian) APN AREIT Fund	7,378.61	(9,191.27)
Ardea Real Outcome Fund	(612.33)	0.00
Arrowstreet Global Equity Fund	2,536.44	1,290.83
Bentham Global Income Fund	828.09	(797.56)
Fidelity Aust Equities Fund	11,464.30	(4,921.55)
Fidelity Global Emerging Markets Fund (managed	4,442.70	0.00

Notes to the Financial Statements

For the year ended 30 June 2021

Fund)		
Franklin Global Growth Fund-Cl W	18,780.15	13,351.57
Franklin Templeton Multisec Bnd Fd W	(48.70)	(3,614.72)
Greencape Wsale Broadcap Fund	13,043.59	280.39
Hyperion Small Growth Companies Fund	7,638.66	6,833.55
IFP Global Franchise	1,369.73	3,573.00
Investors Mutual Australian Share Fund	4,621.72	(7,916.95)
Magellan Global Fund	1,447.60	4,881.11
Magellan Infrastructure Fd	396.93	(4,542.99)
Pendal MicroCap Opportunities Fund	6,576.61	0.00
Pimco Aust Bond Fund - Wholesale	(946.84)	672.58
Pimco Global Bond Fund - Wholesale	(725.49)	942.46
Platinum International Fund	7,588.47	(2,149.24)
Resolution Cap Glbl Prop Sec Fund	8,273.59	(8,971.91)
SGH Ice	1,852.10	(490.26)
The Montgomery Fund	3,866.44	(2,015.31)
UBS Clarion Global Property Secs Fund	0.00	(7,393.57)
	99,772.37	(20,179.84)
Units in Listed Unit Trusts (Australian) Sydney Airport - Units Fully Paid Stapled Securities Us Prohibited	(127.28)	(1,066.50)
	(127.28)	(1,066.50)
Fotal Unrealised Movement	99,645.09	(21,246.34)
Realised Movements in Market Value	2021	2020
••• ••• •• •• •• •	\$	\$
Managed Investments (Australian) Arrowstreet Global Equity Fund	(1,988.83)	0.00
Pimco Global Bond Fund - Wholesale	0.00	(0.01)
SGH Ice	954.17	0.00
The Montgomery Fund	(2,547.88)	0.00
UBS Clarion Global Property Secs Fund	0.00	10,780.16
	(3,582.54)	10,780.15

Notes to the Financial Statements

For the year ended 30 June 2021

Units in Listed Unit Trusts (Australian) Sydney Airport - Units Fully Paid Stapled Securities Us Prohibited	(245.52)	0.00
	(245.52)	0.00
Total Realised Movement	(3,828.06)	10,780.15
Total Market Movement	95,817.03	(10,466.19)
Note 10: Income Tax Expense	2021	2020
Note 10: Income Tax Expense The components of tax expense comprise	2021 \$	2020 \$
The components of tax expense comprise	\$	\$

The prima facie tax on benefits accrued before income tax is reconciled to the income tax as follows:

Prima facie tax payable on benefits accrued before income tax at 15%	24,420.09	8,165.48
Less: Tax effect of:		
Increase in MV of Investments	14,946.76	0.00
Realised Accounting Capital Gains	(574.21)	1,617.02
Accounting Trust Distributions	6,585.32	6,306.43
Other Non Taxable Income	17.20	0.00
Add: Tax effect of:		
Decrease in MV of Investments	0.00	3,186.95
Franking Credits	301.84	333.96
Foreign Credits	86.89	95.92
Net Capital Gains	2,836.50	3,945.90
Taxable Trust Distributions	796.83	872.17
Distributed Foreign Income	828.84	775.05
Rounding	(0.17)	(0.33)

SCHUCH FAMILY SUPERANNUATION FUND

Notes to the Financial Statements

For the year ended 30 June 2021

Income Tax on Taxable Income or Loss	8,295.75	9,451.65
Less credits:		
Franking Credits	2,012.24	2,226.41
Foreign Credits	579.29	655.57
Current Tax or Refund	5,704.22	6,569.67

SCHUCH FAMILY SUPERANNUATION FUND Castlestride Pty Ltd ACN: 136963767 Trustees Declaration

The directors of the trustee company have determined that the fund is not a reporting entity and that the special purpose financial statements should be prepared in accordance with the accounting policies described in Note 1 to the financial statements.

In the opinion of the directors of the trustee company:

- the financial statements and notes to the financial statements for the year ended 30 June 2021 present fairly, in all material respects, the financial position of the superannuation fund at 30 June 2021 and the results of its operations for the year then ended in accordance with the accounting policies described in Note 1 to the financial statements;
- (ii) the financial statements and notes to the financial statements have been prepared in accordance with the requirements of the trust deed; and
- (iii) the operation of the superannuation fund has been carried out in accordance with its trust deed and in compliance with the requirements of the Superannuation Industry (Supervision) Act 1993 and associated Regulations during the year ended 30 June 2021.

Signed in accordance with a resolution of the directors of the trustee company by:

Adam Schuch Castlestride Pty Ltd Director

Karen Schuch Castlestride Pty Ltd Director

.....

Dated this2021

Compilation Report

We have compiled the accompanying special purpose financial statements of the SCHUCH FAMILY SUPERANNUATION FUND which comprise the statement of financial position as at 30/06/2021 the operating statement for the year then ended, a summary of significant accounting policies and other explanatory notes. The specific purpose for which the special purpose financial statements have been prepared is set out in Note 1 to the financial statements.

The Responsibility of the Trustee

The Trustee of SCHUCH FAMILY SUPERANNUATION FUND are solely responsible for the information contained in the special purpose financial statements, the reliability, accuracy and completeness of the information and for the determination that the financial reporting framework used is appropriate to meet their needs and for the purpose that the financial statements were prepared.

Our Responsibility

On the basis of information provided by the Trustee, we have compiled the accompanying special purpose financial statements in accordance with the financial reporting framework as described in Note 1 to the financial statements and APES 315: Compilation of Financial Information.

We have applied our expertise in accounting and financial reporting to compile these financial statements in accordance with the financial reporting framework described in Note 1 to the financial statements. We have complied with the relevant ethical requirements of APES 110: Code of Ethics for Professional Accountants.

Assurance Disclaimer

Since a compilation engagement is not an assurance engagement, we are not required to verify the reliability, accuracy or completeness of the information provided to us by management to compile these financial statements. Accordingly, we do not express an audit opinion or a review conclusion on these financial statements.

The special purpose financial statements were compiled exclusively for the benefit of the directors of the trustee company who are responsible for the reliability, accuracy and completeness of the information used to compile them. We do not accept responsibility for the contents of the special purpose financial statements.

Michelle Gargar

of

Superannuation Professionals Pty Ltd Suite 2A, Ground Floor Suite 2A, Ground Floor, 140 Bundall Road, Bundall, Queensland 4217

Signed:

Dated: 01/12/2021

SCHUCH FAMILY SUPERANNUATION FUND Members Statement

Adam Schuch

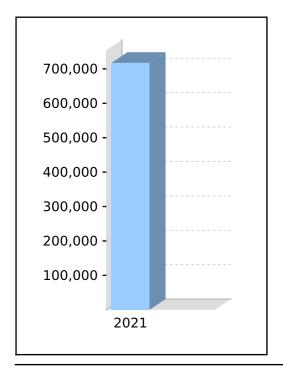
67 Rapallo Ave Isle Of Capri, Queensland, 4217, Australia

Your Details

Date of Birth :	Provided
Age:	53
Tax File Number:	Provided
Date Joined Fund:	01/07/2009
Service Period Start Date:	09/03/1998
Date Left Fund:	
Member Code:	SCHADA00001A
Account Start Date	01/07/2009
Account Phase:	Accumulation Phase
Account Description:	Accumulation

.35
6.25
63.90

Your Balance		Your Detailed Account Summary	
Total Benefits	717,342.35		This Year
Preservation Components		Opening balance at 01/07/2020	623,563.56
Preserved	717,342.35	Increases to Member account during the period	<u>od</u>
Unrestricted Non Preserved		Employer Contributions	25,000.00
Restricted Non Preserved		Personal Contributions (Concessional)	
Tax Components		Personal Contributions (Non Concessional)	
Tax Free	52,015.67	Government Co-Contributions Other Contributions	
Taxable	665,326.68	Proceeds of Insurance Policies	
		Transfers In	



Opening balance at 01/07/2020	623,563.56									
Increases to Member account during the period										
Employer Contributions	25,000.00									
Personal Contributions (Concessional)										
Personal Contributions (Non Concessional)										
Government Co-Contributions										
Other Contributions Proceeds of Insurance Policies										
Transfers In										
	86 005 00									
Net Earnings Internal Transfer In	86,005.00									
Decreases to Member account during the period										
Pensions Paid										
Contributions Tax	3,749.99									
Income Tax	7,664.12									
No TFN Excess Contributions Tax										
Excess Contributions Tax										
Refund Excess Contributions										
Division 293 Tax										
Insurance Policy Premiums Paid	5,812.10									
Management Fees										
Member Expenses										
Benefits Paid/Transfers Out										
Superannuation Surcharge Tax										
Internal Transfer Out										
Closing balance at 30/06/2021	717,342.35									

SCHUCH FAMILY SUPERANNUATION FUND Members Statement

Karen Schuch

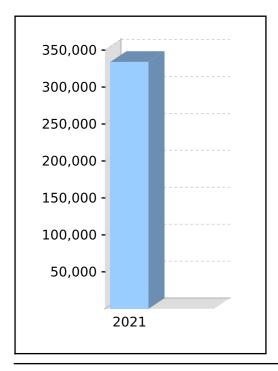
67 Rapallo Ave Isle Of Capri, Queensland, 4217, Australia

Your Details

Date of Birth :	Provided
Age:	59
Tax File Number:	Provided
Date Joined Fund:	01/07/2009
Service Period Start Date:	01/07/1992
Date Left Fund:	
Member Code:	SCHKAR00001A
Account Start Date	01/07/2009
Account Phase:	Accumulation Phase
Account Description:	Accumulation

Nominated Beneficiaries	N/A
Vested Benefits	334,036.44
Total Death Benefit	1,297,265.34
Current Salary	0.00
Previous Salary	0.00
Disability Benefit	551,250.00

Your Balance		Your Detailed Account Summary	
Total Benefits	334,036.44		This Year
Preservation Components		Opening balance at 01/07/2020	280,877.56
Preserved	334,036.44	Increases to Member account during the period	<u>od</u>
Unrestricted Non Preserved		Employer Contributions	25,000.00
Restricted Non Preserved		Personal Contributions (Concessional)	
Tax Components		Personal Contributions (Non Concessional)	
Tax Free	12,947.95	Government Co-Contributions Other Contributions	
Taxable	321,088.49	Proceeds of Insurance Policies	
		Transfora In	



Opening balance at 01/07/2020	This Year 280,877.56									
Increases to Member account during the p	period									
Employer Contributions	25,000.00									
Personal Contributions (Concessional)										
Personal Contributions (Non Concessiona	1)									
Government Co-Contributions Other Contributions										
Proceeds of Insurance Policies										
Transfers In										
Net Earnings	39,202.46									
Internal Transfer In										
Decreases to Member account during the Pensions Paid	period									
Contributions Tax	3.750.00									
Income Tax	3,290.35									
No TFN Excess Contributions Tax										
Excess Contributions Tax										
Refund Excess Contributions										
Division 293 Tax										
Insurance Policy Premiums Paid	4,003.23									
Management Fees										
Member Expenses										
Benefits Paid/Transfers Out										
Superannuation Surcharge Tax										
Internal Transfer Out										
Closing balance at 30/06/2021	334,036.44									

Memorandum of Resolutions of the Director(s) of Castlestride Pty Ltd ACN: 136963767

ATF SCHUCH FAMILY SUPERANNUATION FUND

FINANCIAL STATEMENTS OF SUPERANNUATION FUND:	It was resolved that the financial statements would be prepared as special purpose financial statements as, in the opinion of the trustee(s), the superannuation fund is a non-reporting entity and therefore is not required to comply with all Australian Accounting Standards.
	The Chair tabled the financial statements and notes to the financial statements of the superannuation fund in respect of the year ended 30 June 2021 and it was resolved that such statements be and are hereby adopted as tabled.
ANNUAL RETURN:	Being satisfied that the fund had complied with the requirements of the Superannuation Industry (Supervision) Act 1993 (SISA) and Regulations during the year ended 30 June 2021, it was resolved that the annual return be approved, signed and lodged with the Australian Taxation Office.
INVESTMENT STRATEGY:	The allocation of the fund's assets and the fund's investment performance over the financial year were reviewed and found to be within the acceptable ranges outlined in the investment strategy. After considering the risk, rate of return and liquidity of the investments and the ability of the fund to discharge its existing liabilities, it was resolved that the investment strategy continues to reflect the purposes and circumstances of the fund and its members. Accordingly, no changes in the investment strategy were required.
INSURANCE COVER:	The trustee(s) reviewed the current life and total and permanent disability insurance coverage on offer to the members and resolved that the current insurance arrangements were appropriate for the fund.
ALLOCATION OF INCOME:	It was resolved that the income of the fund would be allocated to the members based on their average daily balance (an alternative allocation basis may be percentage of opening balance).
INVESTMENT ACQUISITIONS:	It was resolved to ratify the investment acquisitions throughout the financial year ended 30 June 2021.
INVESTMENT DISPOSALS:	It was resolved to ratify the investment disposals throughout the financial year ended 30 June 2021.
AUDITORS:	It was resolved that
	Tony Boys
	of
	GPO Box 3376, Rundle Mall, South Australia 5000
	act as auditors of the Fund for the next financial year.
TAX AGENTS:	It was resolved that
	Superannuation Professionals Pty Ltd
	act as tax agents of the Fund for the next financial year.
PAYMENT OF BENEFITS:	The trustee has ensured that any payment of benefits made from the Fund, meets the requirements of the Fund's deed and does not breach the superannuation laws in relation to:
	1. making payments to members; and,
	 breaching the Fund or the member investment strategy. The trustee has reviewed the payment of the benefit and received advice that

Memorandum of Resolutions of the Director(s) of

Castlestride Pty Ltd ACN: 136963767

ATF SCHUCH FAMILY SUPERANNUATION FUND

the transfer is in accordance with the Deed and the superannuation laws. As such the trustee has resolved to allow the payment of the benefits on behalf of the member.

CLOSURE:

Signed as a true record -

.....

Adam Schuch

01 December 2021

.....

Karen Schuch

01 December 2021

SCHUCH FAMILY SUPERANNUATION FUND Statement of Taxable Income

For the year ended 30 June 2021

	2021
	\$
Benefits accrued as a result of operations	162,800.60
Less	
Other Non Taxable Income	114.64
Increase in MV of investments	99,645.09
Realised Accounting Capital Gains	(3,828.06)
Accounting Trust Distributions	43,902.15
	139,833.82
Add	
Franking Credits	2,012.24
Foreign Credits	579.29
Net Capital Gains	18,910.00
Taxable Trust Distributions	5,312.21
Distributed Foreign income	5,525.58
	32,339.32
SMSF Annual Return Rounding	(1.10)
Taxable Income or Loss	55,305.00
Income Tax on Taxable Income or Loss	8,295.75
Less	
Franking Credits	2,012.24
Foreign Credits	579.29
CURRENT TAX OR REFUND	5,704.22
Supervisory Levy	259.00
Income Tax Instalments Paid	(6,568.00)
AMOUNT DUE OR REFUNDABLE	(604.78)

SCHUCH FAMILY SUPERANNUATION FUND Investment Summary Report

Investment	Units	Market Price	Market Value	Average Cost	Accounting Cost	Unrealised Gain/(Loss)	Gain/ (Loss)%	Portfolio Weight%
Cash/Bank Accounts								
Cash at Bank		81,908.030000	81,908.03	81,908.03	81,908.03			7.92 %
			81,908.03		81,908.03		0.00 %	7.92 %
Managed Investments (Australian)								
APN0008AU APN AREIT Fund	33,700.13	1.535200	51,736.44	1.38	46,425.02	5,311.42	11.44 %	5.00 %
HOW0098AU Ardea Real Outcome Fund	20,479.21	0.946700	19,387.67	0.98	20,000.00	(612.33)	(3.06) %	1.87 %
MAQ0464AU Arrowstreet Global Equity Fund	28,566.43	1.164800	33,274.18	1.11	31,840.90	1,433.28	4.50 %	3.22 %
CSA0038AU Bentham Global Income Fund	19,080.33	1.049800	20,030.53	1.05	20,000.00	30.53	0.15 %	1.94 %
FID0008AU Fidelity Aust Equities Fund	1,793.96	39.031500	70,020.95	27.87	50,000.00	20,020.95	40.04 %	6.77 %
FEMX.AX Fidelity Global Emerging Markets Fund (managed Fund)	1,245.54	23.638500	29,442.70	20.07	25,000.00	4,442.70	17.77 %	2.85 %
FRT0009AU Franklin Global Growth Fund-Cl W	47,516.99	2.421500	115,062.39	1.54	73,312.98	41,749.41	56.95 %	11.13 %
FRT0011AU Franklin Templeton Multisec Bnd Fd W	27,056.27	0.927600	25,097.40	1.11	30,000.00	(4,902.60)	(16.34) %	2.43 %
HOW0034AU Greencape Wsale Broadcap Fund	55,939.82	1.790400	100,154.66	1.52	85,000.00	15,154.66	17.83 %	9.68 %
BNT0101AU Hyperion Small Growth Companies Fund	11,844.72	5.428700	64,301.42	4.23	50,054.11	14,247.31	28.46 %	6.22 %
MAQ0404AU IFP Global Franchise	25,178.89	2.438600	61,401.24	1.99	50,000.00	11,401.24	22.80 %	5.94 %
IML0002AU Investors Mutual Australian Share Fund	18,643.47	2.943000	54,867.73	2.99	55,718.97	(851.24)	(1.53) %	5.31 %
MGE0001AU Magellan Global Fund	22,618.68	2.687600	60,789.96	1.77	40,000.00	20,789.96	51.97 %	5.88 %
MGE0002AU Magellan Infrastructure Fd	31,010.16	1.293700	40,117.84	1.29	40,000.00	117.84	0.29 %	3.88 %
RFA0061AU Pendal MicroCap Opportunities Fund	8,906.57	4.106700	36,576.61	3.37	30,000.00	6,576.61	21.92 %	3.54 %
ETL0015AU Pimco Aust Bond Fund - Wholesale	32,649.42	0.994400	32,466.58	1.01	33,000.65	(534.07)	(1.62) %	3.14 %
ETL0018AU Pimco Global Bond Fund - Wholesale	33,901.34	0.998400	33,847.10	1.00	33,738.74	108.36	0.32 %	3.27 %
PLA0002AU Platinum International Fund	24,275.31	2.155300	52,320.58	1.60	38,916.69	13,403.89	34.44 %	5.06 %

SCHUCH FAMILY SUPERANNUATION FUND Investment Summary Report

Investmen	nt	Units	Market Price	Market Value	Average Cost	Accounting Cost	Unrealised Gain/(Loss)	Gain/ (Loss)%	Portfolio Weight%
WHT0015A	U Resolution Cap Glbl Prop Sec Fund	26,551.96	1.856800	49,301.68	1.88	50,000.00	(698.32)	(1.40) %	4.77 %
				950,197.66		803,008.06	147,189.60	18.33 %	91.88 %
Units in Li	isted Unit Trusts (Australiar	n)							
SYD.AX	Sydney Airport - Units Fully Paid Stapled Securities Us Prohibited	362.00	5.790000	2,095.98	3.73	1,350.27	745.71	55.23 %	0.20 %
				2,095.98		1,350.27	745.71	55.23 %	0.20 %
				1,034,201.67		886,266.36	147,935.31	16.69 %	100.00 %

SCHUCH FAMILY SUPERANNUATION FUND Investment Income Report

Investment	Total Income	Franked	Unfranked	Interest/ Other	Franking Credits	Foreign Income	A Foreign Credits * 1	ssessable Income (Excl. Capital Gains) * 2		Other Deductions	Distributed Capital Gains	Non- Assessable Payments
Bank Accounts												
Cash at Bank	76.53			76.53	0.00	0.00	0.00	76.53			0.00	0.00
	76.53			76.53	0.00	0.00	0.00	76.53			0.00	0.00
Managed Investments (Australian)												
APN0008AU APN AREIT Fund	2,507.37	0.00	0.00	332.07	0.00	9.43	1.66	343.16	0.00	0.00	2,253.25	(87.38)
HOW0098AUArdea Real Outcome Fund	835.04			505.28	0.00	3.09	0.00	508.37		0.00	0.00	326.67
MAQ0464AU Arrowstreet Global Equity Fund	6,179.30			85.77	0.00	684.05	97.53	867.35		0.00	5,409.48	0.00
CSA0038AU Bentham Global Income Fund	1,197.29			142.02	0.00	1,043.34	0.00	1,185.36		0.00	0.00	11.93
FID0008AU Fidelity Aust Equities Fund	3,040.96	914.04	134.75	15.44	590.01	1.54	0.09	1,655.87	0.00	0.00	1,975.18	0.01
FEMX.AX Fidelity Global Emerging Markets Fund (managed Fund)	46.33	0.00	0.00	0.00	0.00	46.33	44.98	91.31	0.00	0.00	0.00	0.00
HOW0034AUGreencape Wsale Broadcap Fund	6,374.02	809.61	150.98	173.80	596.80	84.81	19.89	1,835.89		0.00	5,113.87	40.95
BNT0101AU Hyperion Small Growth Companies Fund	5,197.54				115.91	0.00	0.00	115.91		114.64	5,197.55	114.63
MAQ0404AU IFP Global Franchise	3,518.23			3.18	0.00	839.61	160.94	1,003.73		0.00	2,675.44	0.00
IML0002AU Investors Mutual Australian Share Fund	2,957.97	454.18	161.78	13.95	459.68	83.40	5.93	1,178.92		0.00	2,191.12	53.54
MGE0001AU Magellan Global Fund	2,257.34	0.00	0.00	0.00	0.00	0.00	0.00	0.00	0.00	0.00	1,060.58	1,196.76
MGE0002AU Magellan Infrastructure Fd	1,680.75	4.96	6.56	1,294.01	10.40	973.66	119.52	2,409.11	0.00	0.00	25.14	(623.58)
RFA0061AU Pendal MicroCap Opportunities Fund	4,296.56				236.31	0.00	0.00	236.31		0.00	4,271.21	25.35
ETL0015AU Pimco Aust Bond Fund - Wholesale	494.49			45.22	0.00	45.46	0.00	90.68		0.00	0.00	403.81
ETL0018AU Pimco Global Bond Fund - Wholesale	928.36			12.13	0.00	916.23	0.00	928.36		0.00	0.00	0.00
PLA0002AU Platinum International Fund	1,555.10	0.00	0.00	0.00	3.13	0.00	0.00	3.13	0.00	0.00	1,555.10	0.00
WHT0015AU Resolution Cap Glbl Prop Sec Fund	835.50	0.87		32.61	0.00	794.63	128.75	956.86		0.00	0.00	7.39
	43,902.15	2,183.66	454.07	2,655.48	2,012.24	5,525.58	579.29	13,410.32	0.00	114.64	31,727.92	1,470.08

SCHUCH FAMILY SUPERANNUATION FUND Investment Income Report

As at 30 June 2021

Investme	ent	Total Income	Franked	Unfranked	Interest/ Other	Franking Credits	Foreign Income	As Foreign Credits * 1	ssessable Income (Excl. Capital Gains) * 2	Othe TFN Deduction Credits	Comital	Non- Assessable Payments
SYD.AX	Listed Unit Trusts (Australian) Sydney Airport - Units Fully Paid Stapled Securities Us Prohibited	0.00			19.00	0.00	0.00	0.00	19.00	0.0	0 0.00	(19.00)
		0.00 43,978.68	2,183.66	454.07	19.00 2,751.01	0.00 2,012.24	0.00 5,525.58	0.00 579.29	19.00 13,505.85	0.0 0.00 114.6		(19.00) 1,451.08

Total Assessable Income	36,452.63	
Net Capital Gain	22,946.78	
Assessable Income (Excl. Capital Gains)	13,505.85	

* 1 Includes foreign credits from foreign capital gains.

* 2 Assessable Income in the SMSF Annual Return will be different as capital gains and losses from disposals of assets have not been included.

For a breakdown of Distributed Capital Gains and Non-Assessable Payments refer to Distributions Reconciliation Report.

SCHUCH FAMILY SUPERANNUATION FUND Realised Capital Gains Report

For The Period 01 July 2020 - 30 June 2021

nvestment		Acc	ounting Treatme	nt				Tax Treatment				
Purchase Contract Date	Disposal Contract Date	Units	Cost	Proceeds	Accounting Profit/(Loss)	Adjusted Cost Base	Reduced Cost Base	Indexed Cost Base	Indexed Gains	Discounted Gains (Gross)	Other Gains	
lanaged Inve	estments (Austra	alian)										
APN AREI	T Fund											
		0.00	0.00	0.00	0.00	0.00	0.00	0.00	0.00	2,184.64	68.61	0.00
		0.00	0.00	0.00	0.00	0.00	0.00	0.00	0.00	2,184.64	68.61	0.00
Arrowstree	et Global Equity F	und										
		0.00	0.00	0.00	0.00	0.00	0.00	0.00	0.00	1,679.72	3,729.76	0.00
		0.00	0.00	0.00	0.00	0.00	0.00	0.00	0.00	1,679.72	3,729.76	0.00
ETL0062A	U - SGH Ice											
08/04/2016	30/09/2020	17,572.12	36,000.00	36,954.17	954.17	35,850.97	35,850.97	0.00	0.00	1,103.20	0.00	0.00
		17,572.12	36,000.00	36,954.17	954.17	35,850.97	35,850.97	0.00	0.00	1,103.20	0.00	Capital Loss 0.00 0.00 0.00 0.00 (2,534.25) (2,534.25) (2,534.25) 0.00 0.00 0.00 0.00
FHT0030A	U - The Montgon	nery Fund										
08/04/2016	29/09/2020	24,784.85	36,000.00	33,452.12	(2,547.88)	35,989.01	35,986.37	0.00	0.00	0.00	0.00	(2,534.25)
		24,784.85	36,000.00	33,452.12	(2,547.88)	35,989.01	35,986.37	0.00	0.00	0.00	0.00	(2,534.25)
Fidelity Au	st Equities Fund											
		0.00	0.00	0.00	0.00	0.00	0.00	0.00	0.00	1,975.18	0.00	0.00
		0.00	0.00	0.00	0.00	0.00	0.00	0.00	0.00	1,975.18	0.00	0.00
Greencape	e Wsale Broadca	p Fund										
		0.00	0.00	0.00	0.00	0.00	0.00	0.00	0.00	3,759.58	1,354.29	0.00
		0.00	0.00	0.00	0.00	0.00	0.00	0.00	0.00	3,759.58	1,354.29	0.00
Hyperion S Fund	Small Growth Cor	npanies										

SCHUCH FAMILY SUPERANNUATION FUND Realised Capital Gains Report

For The Period 01 July 2020 - 30 June 2021

Investment		Acc	ounting Treatme	nt		Tax Treatment							
Purchase Contract Date	Disposal Contract Date	Units	Cost	Proceeds	Accounting Profit/(Loss)	Adjusted Cost Base	Reduced Cost Base	Indexed Cost Base	Indexed Gains	Discounted Gains (Gross)	Other Gains	Capita Loss	
Managed Inve	estments (Austra	alian)											
		0.00	0.00	0.00	0.00	0.00	0.00	0.00	0.00	5,197.55	0.00	0.00	
		0.00	0.00	0.00	0.00	0.00	0.00	0.00	0.00	5,197.55	0.00	0.00	
IFP Global	I Franchise												
		0.00	0.00	0.00	0.00	0.00	0.00	0.00	0.00	2,675.44	0.00	0.00	
		0.00	0.00	0.00	0.00	0.00	0.00	0.00	0.00	2,675.44	0.00	0.00	
Investors N Fund	Mutual Australian	Share											
		0.00	0.00	0.00	0.00	0.00	0.00	0.00	0.00	2,191.12	0.00	0.00	
		0.00	0.00	0.00	0.00	0.00	0.00	0.00	0.00	2,191.12	0.00	0.00	
MAQ0464 Equity Fun	AU - Arrowstreet	Global											
04/05/2015	30/09/2020	14,318.44	16,988.83	15,000.00	(1,988.83)	16,988.83	16,988.83	0.00	0.00	0.00	0.00	(1,988.83)	
		14,318.44	16,988.83	15,000.00	(1,988.83)	16,988.83	16,988.83	0.00	0.00	0.00	0.00	(1,988.83)	
Magellan (Global Fund												
		0.00	0.00	0.00	0.00	0.00	0.00	0.00	0.00	1,060.58	0.00	0.00	
		0.00	0.00	0.00	0.00	0.00	0.00	0.00	0.00	1,060.58	0.00	0.00	
Magellan I	nfrastructure Fd												
		0.00	0.00	0.00	0.00	0.00	0.00	0.00	0.00	25.14	0.00	0.00	
		0.00	0.00	0.00	0.00	0.00	0.00	0.00	0.00	25.14	0.00	0.00	
Pendal Mic	croCap Opportuni	ities Fund											
		0.00	0.00	0.00	0.00	0.00	0.00	0.00	0.00	4,045.64	225.57	0.00	

SCHUCH FAMILY SUPERANNUATION FUND Realised Capital Gains Report

For The Period 01 July 2020 - 30 June 2021

Investment		Acc	ounting Treatme	nt					Tax Treatme	ent		
Purchase Contract Date	Disposal Contract Date	Units	Cost	Proceeds	Accounting Profit/(Loss)	Adjusted Cost Base	Reduced Cost Base	Indexed Cost Base	Indexed Gains	Discounted Gains (Gross)	Other Gains	Capital Loss
Managed Invo	estments (Austra	lian)										
		0.00	0.00	0.00	0.00	0.00	0.00	0.00	0.00	4,045.64	225.57	0.00
Platinum li	nternational Fund											
		0.00	0.00	0.00	0.00	0.00	0.00	0.00	0.00	1,558.23	0.00	0.00
		0.00	0.00	0.00	0.00	0.00	0.00	0.00	0.00	1,558.23	0.00	0.00
		56,675.41	88,988.83	85,406.29	(3,582.54)	88,828.81	88,826.17	0.00	0.00	27,456.02	5,378.23	(4,523.08)
Units in Liste	ed Unit Trusts (Au	stralian)										
	Sydney Airport - U led Securities Us F											
20/12/2013	15/09/2020	88.00	328.24	82.72	(245.52)	331.84	331.84	0.00	0.00	0.00	0.00	(249.12)
		88.00	328.24	82.72	(245.52)	331.84	331.84	0.00	0.00	0.00	0.00	(249.12)
		88.00	328.24	82.72	(245.52)	331.84	331.84	0.00	0.00	0.00	0.00	(249.12)
		56,763.41	89,317.07	85,489.01	(3,828.06)	89,160.65	89,158.01	0.00	0.00	27,456.02	5,378.23	(4,772.20)

Self-managed superannuation 2021 fund annual return

Who should complete this annual return?

Only self-managed superannuation funds (SMSFs) can complete this annual return. All other funds must complete the Fund income tax return 2021 (NAT 71287).

The Self-managed superannuation fund annual return instructions 2021 (NAT 71606) (the instructions) can assist you to complete this annual return.

The SMSF annual return cannot be used to notify us of a change in fund membership. You must update fund details via ABR.gov.au or complete the Change of details for superannuation entities form (NAT 3036).

To complete this annual return

- Print clearly, using a BLACK pen only.
- Use BLOCK LETTERS and print one character per box.



Place $|\mathcal{X}|$ in ALL applicable boxes.

Postal address for annual returns:

Australian Taxation Office GPO Box 9845 [insert the name and postcode of your capital city]

For example;

Australian Taxation Office GPO Box 9845 SYDNEY NSW 2001

Section A: Fund information

Tax file number (TFN) 1

To assist processing, write the fund's TFN at the top of pages 3, 5, 7 and 9.

The ATO is authorised by law to request your TFN. You are not obliged to quote your TFN but not quoting it could increase the chance of delay or error in processing your annual return. See the Privacy note in the Declaration.

Name of self-managed superannuation fund (SMSF) 2

Australian business number (ABN) (if applicable) 3

Current postal address 4

Sub	urb/town			State/territory	Postcode
5	Annual return status Is this an amendment to the SMSF's 2021 return?	A No	Yes		
	Is this the first required return for a newly registered SMSF?	B No	Yes		

6 SMSF auditor Auditor's name Title: Mr Mrs Miss Ms Other				
Family name				
First given name	Other	r given names		
SMSF Auditor Number Auditor's phone	numb	er		
Postal address				
Suburb/town			State/territory	Postcode
Date audit was completed A / /	Ye	Par		
Was Part A of the audit report qualified?	No	Yes		
Was Part B of the audit report qualified?	No	Yes		
If Part B of the audit report was qualified, have the reported issues been rectified?	No	Yes		

7 Electronic funds transfer (EFT)

We need your self-managed super fund's financial institution details to pay any super payments and tax refunds owing to you.

A Fund's financial institution account details

This account is used for super contributions and rollovers. Do not provide a tax agent account here.Fund BSB numberFund account numberFund account name

I would like my tax refunds made to this account. Go to C.

B Financial institution account details for tax refunds

This account is used for tax refunds. You can provide a tax agent account here.BSB numberAccount numberAccount nameAccount number

C Electronic service address alias

Provide the electronic service address alias (ESA) issued by your SMSF messaging provider. (For example, SMSFdataESAAlias). See instructions for more information.

	of SMSF	Australian	superannuatio	n fund	AN	0	Yes	Fund benefit structure B	Code
		ernment's Super	Co-contributio	on and	CN	o	Yes		
Was the	e fund wo	und up during	the income	e year	?				
No	Yes	f yes, provide the o vhich the fund was	date on s wound up	Day /	Month	/	Year	and navment	Yes
Exempt	t current p	pension incom	ne						
Did the fu	und pay reti	rement phase su	perannuation i	income	strean	n ben	efits to on	e or more members in the income year	?
					you n	nust p	bay at leas	t the minimum benefit payment under th	ne law.
No	Go to Sect	tion B: Income.							
Yes	Exempt cu	irrent pension inc	ome amount	A \$					
	Which met	hod did you use	to calculate yo	our exer	npt cu	irrent	pension ir	ncome?	
		Segregated as	ssets method	в					
		Unsegregated as	ssets method	С	Was	an ac	tuarial cer	rtificate obtained? D Yes	
Did the fu	und have ar	ny other income t	hat was asses	sable?					
E Yes	Go to S	Section B: Incom	e.						
No	Choos	ina 'No' means th	hat you do not	t have a	nv ass	essal	ble income		0
	No Did the fu To Rev No Yes Did the fu E Yes	the Gov Was the fund wo No Yes Exempt current p Did the fund pay reti To claim a tax Record exempt No Go to Sect Yes Exempt cu Which met Did the fund have ar E Yes Go to S	the Government's Super Low Incol Was the fund wound up during No Yes If yes, provide the o which the fund was Exempt current pension incorr Did the fund pay retirement phase su To claim a tax exemption for cu Record exempt current pension No Go to Section B: Income. Yes Exempt current pension inco Which method did you use Segregated as Unsegregated as Did the fund have any other income t E Yes Go to Section B: Income	 the Government's Super Co-contribution Low Income Super Ama Was the fund wound up during the income No Yes If yes, provide the date on which the fund was wound up Exempt current pension income Did the fund pay retirement phase superannuation in Record exempt current pension income at La No Go to Section B: Income. Yes Exempt current pension income amount Which method did you use to calculate you Segregated assets method Did the fund have any other income that was asses E Yes Go to Section B: Income. 	No Yes If yes, provide the date on which the fund was wound up / Exempt current pension income Did the fund pay retirement phase superannuation income To claim a tax exemption for current pension income, Record exempt current pension income at Label A. No Go to Section B: Income. Yes Exempt current pension income amount A \$ Which method did you use to calculate your exer Segregated assets method B Unsegregated assets method C Did the fund have any other income that was assessable? E Yes Go to Section B: Income.	 the Government's Super Co-contribution and Low Income Super Amounts? Was the fund wound up during the income year? No Yes) If yes, provide the date on which the fund was wound up / Exempt current pension income Did the fund pay retirement phase superannuation income stream To claim a tax exemption for current pension income, you n Record exempt current pension income at Label A. No) Go to Section B: Income. Yes) Exempt current pension income amount A \$ Which method did you use to calculate your exempt curses geregated assets method B Unsegregated assets method C) Was Did the fund have any other income that was assessable? E Yes) Go to Section B: Income. 	 the Government's Super Co-contribution and Low Income Super Amounts? Was the fund wound up during the income year? No Yes) If yes, provide the date on which the fund was wound up / / / / Exempt current pension income Did the fund pay retirement phase superannuation income stream ben To claim a tax exemption for current pension income, you must precord exempt current pension income at Label A. No) Go to Section B: Income. Yes) Exempt current pension income amount A \$ Which method did you use to calculate your exempt current Segregated assets method B Unsegregated assets method C) Was an ac Did the fund have any other income that was assessable? E Yes) Go to Section B: Income. 	 the Government's Super Co-contribution and Low Income Super Amounts? Was the fund wound up during the income year? No Yes If yes, provide the date on which the fund was wound up / Month / Year Exempt current pension income Did the fund pay retirement phase superannuation income stream benefits to on To claim a tax exemption for current pension income, you must pay at leas Record exempt current pension income at Label A. No Go to Section B: Income. Yes Exempt current pension income amount A \$ Unsegregated assets method B Unsegregated assets method C Was an actuarial certification of the fund have any other income that was assessable? F Yes Go to Section B: Income. 	the Government's Super Co-contribution and Low Income Super Amounts? Was the fund wound up during the income year? No Yes I fryes, provide the date on which the fund was wound up / / / Year Have all tax lodgment and payment obligations been met? No Exempt current pension income Did the fund pay retirement phase superannuation income stream benefits to one or more members in the income year? To claim a tax exemption for current pension income, you must pay at least the minimum benefit payment under the Record exempt current pension income at Label A. No Go to Section B: Income. Yes Exempt current pension income amount A \$ Which method did you use to calculate your exempt current pension income? Segregated assets method B Unsegregated assets method C Was an actuarial certificate obtained? D Yes Did the fund have any other income that was assessable?

these at Section D: Income tax calculation statement.

Section B: Income Do not complete this section if all superannuation interests in the SMSF were supporting superannuation income streams in the retirement phase for the entire year, there was no other income that was assessable, and you have not realised a deferred notional gain. If you are entitled to claim any tax offsets, you can record these at Section D: Income tax calculation statement. If the total capital loss or total capital gain is greater than 11 Income \$10,000 or you elected to use the transitional CGT relief in Did you have a capital gains tax G No Yes 2017 and the deferred notional gain has been realised, (CGT) event during the year? complete and attach a Capital gains tax (CGT) schedule 2021. Code Have you applied an M No Yes exemption or rollover? Net capital gain **A**\$ Gross rent and other leasing and hiring income **B**\$ **C** \$ Gross interest Forestry managed investment **X**\$ scheme income Gross foreign income Loss **D1**\$ Net foreign income D\$ E \$ Australian franking credits from a New Zealand company Number Transfers from **F**\$ foreign funds Gross payments where **H** \$ ABN not quoted Loss Calculation of assessable contributions Gross distribution Assessable employer contributions 1\$ from partnerships **R1**\$ Unfranked dividend J \$ amount plus Assessable personal contributions *Franked dividend **R2**\$ **K** \$ amount plus **No-TFN-quoted contributions *Dividend franking L \$ credit **R3** \$ Code *Gross trust (an amount must be included even if it is zero) **M**\$ distributions less Transfer of liability to life insurance company or PST Assessable contributions **R6**\$ **R** \$ (R1 plus R2 plus R3 less R6) Calculation of non-arm's length income Code *Net non-arm's length private company dividends *Other income **S** \$ U1 \$ *Assessable income plus *Net non-arm's length trust distributions due to changed tax Т\$ status of fund U2 \$ Net non-arm's plus *Net other non-arm's length income (subject to 45% tax rate) (U1 plus U2 plus U3) **U**\$ **U3** \$ Loss *This is a mandatory **GROSS INCOME W** \$ label. (Sum of labels A to U) *If an amount is **Y**\$ Exempt current pension income entered at this label. check the instructions Loss TOTAL ASSESSABLE to ensure the correct V \$ INCOME (W less Y) tax treatment has

been applied.

OFFICIAL: Sensitive (when completed)

Code

Section C: Deductions and non-deductible expenses

12 Deductions and non-deductible expenses

Under 'Deductions' list all expenses and allowances you are entitled to claim a deduction for. Under 'Non-deductible expenses', list all other expenses or normally allowable deductions that you cannot claim as a deduction (for example, all expenses related to exempt current pension income should be recorded in the 'Non-deductible expenses' column).

	DEDUCTIONS	NON-DEDUCTIBLE EXPENSE	S
Interest expenses within Australia	A1 \$	A2 \$	
Interest expenses overseas	B1 \$	B2 \$	
Capital works expenditure		D2 \$	
Decline in value of depreciating assets	E1 \$	E2 \$	
Insurance premiums – members	F1 \$	F2 \$	
SMSF auditor fee	H1 \$	H2 \$	
Investment expenses	l1 \$	12 \$	
Management and administration expenses	J1 \$	J2 \$	
Forestry managed investment scheme expense	U1 \$	U2 \$	
Other amounts	L1 \$	L2 \$	

Tax losses deducted M1 \$

TOTAL DEDUCTIONS	TOTAL NON-DEDUCTIBLE EXPENSES
N \$	Y \$
(Total A1 to M1)	(Total A2 to L2)
*TAXABLE INCOME OR LOSS	Loss TOTAL SMSF EXPENSES
O \$	Z \$
(TOTAL ASSESSABLE INCOME less TOTAL DEDUCTIONS)	(N plus Y)

[#]This is a mandatory label.

Section D: Income tax calculation statement

#Important:

Section B label **R3**, Section C label **O** and Section D labels **A**,**T1**, **J**, **T5** and **I** are mandatory. If you leave these labels blank, you will have specified a zero amount.



G\$

	Credit for interest on early payments -	
	amount of interest	
H1\$	i de la construcción de la constru	
	Credit for tax withheld – foreign resident withholding (excluding capital gains)	
H2\$		
	Credit for tax withheld – where ABN or TFN not quoted (non-individual)	
H3 \$		
	Credit for TFN amounts withheld from payments from closely held trusts	
H5 \$	i de la construcción de la constru	
	Credit for interest on no-TFN tax offset	
H6 \$		
	Credit for foreign resident capital gains withholding amounts	Eligible credits
H8 \$		Н\$
		(H1 plus H2 plus H3 plus H5 plus H6 plus H8)
	*Tax offset refunds (Remainder of refundable tax offsets)	1\$
		(unused amount from label E – an amount must be included even if it is zero)
		PAYG instalments raised
		К\$
		Supervisory levy
		L \$
		Supervisory levy adjustment for wound up funds

М\$

Supervisory levy adjustment for new funds

N \$

AMOUNT DUE OR REFUNDABLE A positive amount at **S** is what you owe, while a negative amount is refundable to you. (T5 *plus* G

(T5 plus G less H less I less K plus L less M plus N)

*This is a mandatory label.

Section E: Losses

14 Losses

If total loss is greater than \$100,000, complete and attach a Losses schedule 2021. Tax losses carried forward to later income years **U** \$

Net capital losses carried forward to later income years

Section F: Member information

MEMBER 1

Title: Mr Mrs Miss Ms Other Family name

First given name

Other given names

Member's TFN

See the Privacy note in the Declaration.

Date of birth



(S1 plus S2 plus S3)

Accumulation phase value X1 \$

Retirement phase value X2 \$

Income stream **R2** \$

payments

Outstanding limited recourse borrowing arrangement amount

CLOSING ACCOUNT BALANCE **S**\$

OFFICIAL: Sensitive (when completed)

- CDBIS

TRIS Count

S3\$

MEMBER 2

Title: Mr Mrs Miss Ms Other Family name

First given name

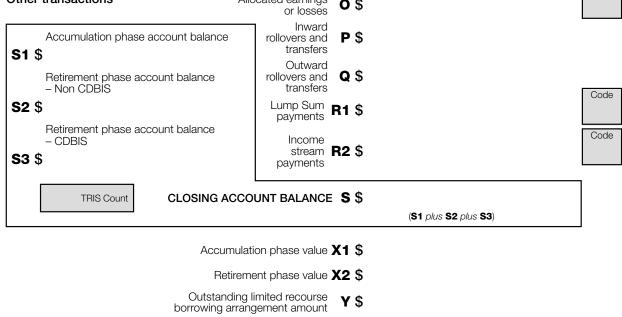
Other given names

Member's TFN

See the Privacy note in the Declaration.

Date of birth

OPENING ACCOUNT B	ALANCE \$			
Refer to instructions for completing these labels.	Proceeds from primary residence disposal			
	H \$			
mployer contributions	Receipt date Day Month Year			
A \$	H1 / /			
BN of principal employer	Assessable foreign superannuation fund amount			
N1	I \$			
Personal contributions	Non-assessable foreign superannuation fund amount			
3 \$	J \$			
CGT small business retirement exemption	Transfer from reserve: assessable amount			
	К \$			
CGT small business 15-year exemption amount	Transfer from reserve: non-assessable amount			
D \$	L \$			
Personal injury election	Contributions from non-complying funds			
E \$	and previously non-complying funds			
Spouse and child contributions	Т\$			
\$	Any other contributions (including Super Co-contributions and			
Other third party contributions	Low Income Super Amounts)			
G \$	M \$			
TOTAL CONTRIBUTIONS N \$				
(St	um of labels A to M)			
her transactions Allocated	d earnings O \$			



OFFICIAL: Sensitive (when completed)

Sectio 15 Asse	n H: Assets and liabiliti e ts	es				
	ralian managed investments	Listed trusts	A	\$		
		Unlisted trusts		\$		
		Insurance policy	С	\$		
	Othe	r managed investments	D	\$		
5b Aust	ralian direct investments	Cash and term deposits	Ε	\$		
	hited recourse borrowing arrangements stralian residential real property	Debt securities	F	\$		
	I \$	Loans	G	\$		
	stralian non-residential real property	Listed shares	н	\$		
	2 \$ erseas real property	Unlisted shares	I	\$		
J3		Limited recourse		<u>۴</u>		
		orrowing arrangements	J	Φ		
J4		Non-residential real property	κ	\$		
	erseas shares	Residential	L	\$		
J5		real property				
Oth	5 \$	Collectables and personal use assets	Μ	\$		
	perty count	Other assets	0	\$		
J7						
5c Othe	er investments	Crypto-Currency	N	\$		
5d Over	rseas direct investments	Overseas shares	Ρ	\$		
	Overseas non-	residential real property	Q	\$		
	Overseas	residential real property	R	\$		
	Overseas managed investm		S	\$		
		Other overseas assets	т	\$		
	TOTAL AUSTRALIAN AND	OVERSEAS ASSETS	U	\$		

15e In-house assets

Did the fund have a loan to, lease to or investment in, related parties (known as in-house assets) at the end of the income year?

Yes 🕨 \$

15f	Limited recourse borrowing arrangements If the fund had an LRBA were the LRBA borrowings from a licensed financial institution?	A No Yes			
	Did the members or related parties of the fund use personal guarantees or other security for the LRBA?	B No Yes			
16	LIABILITIES	_			
	Borrowings for limited recourse borrowing arrangements				
	V1 \$				
	Permissible temporary borrowings				
	V2 \$				
	Other borrowings				-
	V3 \$	Borrowings	V	\$	
	Total member closi (total of all CLOSING ACCOUNT BALANCEs fro	ing account balances om Sections F and G)	W	\$	
		Reserve accounts	Х	\$	
		Other liabilities	Y	\$	
		TOTAL LIABILITIE	s Z	\$	

Section I: Taxation of financial arrangements

17 Taxation of financial arrangements (TOFA)

Total TOFA gains H \$

Total TOFA losses

Section J: Other information

Family trust election status

A	If the trust or fund has made, or is making, a family trust election, write the four-digit income year specified of the election (for example, for the 2020–21 income year, write 2021).
В	If revoking or varying a family trust election, print R for revoke or print V for variation, and complete and attach the <i>Family trust election, revocation or variation 2021.</i>
	Interposed entity election status
С	If the trust or fund has an existing election, write the earliest income year specified. If the trust or fund is making one or more elections this year, write the earliest income year being specified and complete an <i>Interposed entity election or revocation 2021</i> for each election.
D	If revoking an interposed entity election, print R , and complete and attach the <i>Interposed entity election or revocation 2021</i> .

Section K: Declarations

Penalties may be imposed for false or misleading information in addition to penalties relating to any tax shortfalls.

Important

Before making this declaration check to ensure that all income has been disclosed and the annual return, all attached schedules and any additional documents are true and correct in every detail. If you leave labels blank, you will have specified a zero amount or the label was not applicable to you. If you are in doubt about any aspect of the annual return, place all the facts before the ATO.

Privacy

The ATO is authorised by the *Taxation Administration Act 1953* to request the provision of tax file numbers (TFNs). We will use the TFN to identify the entity in our records. It is not an offence not to provide the TFN. However if you do not provide the TFN, the processing of this form may be delayed.

Taxation law authorises the ATO to collect information and disclose it to other government agencies. For information about your privacy go to **ato.gov.au/privacy**

TRUSTEE'S OR DIRECTOR'S DECLARATION:

I declare that, the current trustees and directors have authorised this annual return and it is documented as such in the SMSF's records. I have received a copy of the audit report and are aware of any matters raised therein. The information on this annual return, including any attached schedules and additional documentation is true and correct.

Authorised trustee's, director's or public officer's signature

	Day		Month		Year
Date		/		/	

Preferred trustee or director contact details:

Title:	Mr	Mrs	Miss	Ms	Other
Family I	name				

First given name

Other given names

Phone number Email address

Non-individual trustee name (if applicable)

ABN of non-individual trustee

Time taken to prepare and complete this annual return

Hrs

Day

Month

Year

The Commissioner of Taxation, as Registrar of the Australian Business Register, may use the ABN and business details which you provide on this annual return to maintain the integrity of the register. For further information, refer to the instructions.

TAX AGENT'S DECLARATION:

I declare that the *Self-managed superannuation fund annual return 2021* has been prepared in accordance with information provided by the trustees, that the trustees have given me a declaration stating that the information provided to me is true and correct, and that the trustees have authorised me to lodge this annual return.

Tax agent's signature

		Date	/	/
Tax agent's contact details				
Title: Mr Mrs Miss Ms Other Family name				
First given name	Other given names			
Tax agent's practice				
Tax agent's phone number	Reference number	Tax	agent numbe	r

Capital gains tax (CGT) schedule



Print clearly, using a black or dark blue pen only.



- Do not use correction fluid or covering stickers.
- Sign next to any corrections with your full signature (not initials).
- Use in conjunction with company, trust, fund income tax return or the self-managed superannuation fund annual return.
- Refer to the Guide to capital gains tax 202F available on our website at ato.gov.au for instructions on how to complete this schedule.

Tax file number (TFN)

We are authorised by law to request your TFN. You do not have to quote your TFN. However, if you don't it could increase the chance of delay or error in processing your form.

Australian business number (ABN)

Taxpayer's name

1 Current year capital gains and capital losses

Shares in companies listed on an Australian securities exchange	A \$	Capital gain	К\$	Capital loss
Other shares	В\$		L \$	
Units in unit trusts listed on an Australian securities exchange	C \$		M\$	
Other units	D \$		N \$	
Real estate situated in Australia	Е\$		O \$	
Other real estate	F \$		P \$	
Amount of capital gains from a trust (including a managed fund)	G \$			
Collectables	Н\$		Q \$	
Other CGT assets and any other CGT events			R \$	
Amount of capital gain previously deferred under transitional CGT relief for superannuation funds	S \$: labels K to R and write bel A – Total current year
Total current year capital gains	J \$			

202%

2	Capital losses	
	Total current year capital losses	A \$
	Total current year capital losses applied	В\$
	Total prior year net capital losses applied	C \$
	Total capital losses transferred in applied (only for transfers involving a foreign bank branch or permanent establishment of a foreign financial entity)	D \$
	Total capital losses applied	E \$
		Add amounts at B , C and D .
3	Unapplied net capital losses carried forward	
	Net capital losses from collectables carried forward to later income years	A \$
	Other net capital losses carried forward to later income years	в\$
		Add amounts at A and B and transfer the total to label V – Net capital losses carried forward to later income years on your tax return.
4	CGT discount	
	Total CGT discount applied	A \$
5	CGT concessions for small business	
-	Small business active asset reduction	A \$
	Small business retirement exemption	В\$
	Small business rollover	C \$
	Total small business concessions applied	D \$
6	Net capital gain	
	Net capital gain	A \$
		1.1 less 2E less 44 less 5D (cannot be less than

1J less 2E less 4A less 5D (cannot be less than zero). Transfer the amount at A to label A – Net capital gain on your tax return.

Are you a party to an earnout arrangement? A Yes, as a buyer Yes, as a seller No (Pint []] in the appropriate box.) If you are a party to more than one earnout arrangement, copy and attach a separate sheet to this schedule providing the details requested here for each additional earnout arrangement. No If you are a party to more than one earnout arrangement, copy and attach a separate sheet to this schedule providing the details requested here for each additional earnout arrangement run for? B What year of that arrangement are you in? C If you are the seller, what is the total estimated capital proceeds p \$ D \$ Amount of any capital gain or loss you made under E \$ /	7	Earnout arrangements		
details requested here for each additional earnout arrangement. How many years does the earnout arrangement run for? B What year of that arrangement are you in? C If you are the seller, what is the total estimated capital proceeds from the earnout arrangement? D \$ Amount of any capital gain or loss you made under your non-qualifying arrangement in the income year. Request for amendment If you received or provided a financial benefit under a look-through earnout right created in an earlier income year and you wish to seek an amendment to that earlier income year, complete the following: Income year earnout right created F Amended net capital gain or capital losses carried forward G \$ Mended net capital gain or capital losses carried forward G \$ Mended net capital gain or capital losses carried forward G \$ Capital gains disregarded by a foreign resident B \$ Capital gains disregarded as a result of an inter-company asset rollover D \$			Yes, as a seller	No
What year of that arrangement are you in? C If you are the seller, what is the total estimated capital proceeds from the earnout arrangement? D\$ Amount of any capital gain or loss you made under your non-qualifying arrangement in the income year. E \$ () Request for amendment If you received or provided a financial benefit under a look-through earnout right created in an earlier income year and you wish to seek an amendment to that earlier income year, complete the following: Income year earnout right created F Amended net capital gain or capital losses carried forward G\$ () Method (If applicable) Small business 15 year exemption – exempt capital gains Capital gains disregarded by a foreign resident B\$ Capital gains disregarded as a result of an inter-company asset rollover C\$			d attach a separate sheet to this schedule provic	ling the
If you are the seller, what is the total estimated capital proceeds from the earnout arrangement? D \$ Amount of any capital gain or loss you made under your non-qualifying arrangement in the income year. E \$ // ^{Loss} Pequest for amendment If you received or provided a financial benefit under a look-through earnout right created in an earlier income year and you wish to seek an amendment to that earlier income year, complete the following: Income year earnout right created F Amended net capital gain or capital losses carried forward G \$ // 8 Other CGT information required (if applicable) Small business 15 year exemption – exempt capital gains A \$ Capital gains disregarded by a foreign resident B \$ Capital gains disregarded as a result of a scrip for scrip rollover C \$ Capital gains disregarded as a result of an inter-company asset rollover D \$		How many years does the earnout arrangement run for?	В	
from the earnout arrangement? D \$ Amount of any capital gain or loss you made under your non-qualifying arrangement in the income year. E \$ Amount of any capital gain or loss you made under your non-qualifying arrangement in the income year. E \$ Amount of amount of any capital benefit under a look-through earnout right created in an earlier income year and you wish to seek an amendment to that earlier income year, complete the following: Income year earnout right created F Amended net capital gain or capital losses carried forward G \$ Amount of a gains disregarded (if applicable) Small business 15 year exemption – exempt capital gains A \$ Capital gains disregarded by a foreign resident B \$ Capital gains disregarded as a result of a scrip for scrip rollover C \$ Capital gains disregarded as a result of an inter-company asset rollover D \$		What year of that arrangement are you in?	C	
Amount of any capital gain or loss you made under estimation of the series of the seri		If you are the seller, what is the total estimated capital proceeds from the earnout arrangement?	D \$	
If you received or provided a financial benefit under a look-through earnout right created in an earlier income year and you wish to seek an amendment to that earlier income year, complete the following: Income year earnout right created F Amended net capital gain or capital losses carried forward G \$ 8 Other CGT information required (if applicable) Small business 15 year exemption – exempt capital gains A \$ Capital gains disregarded by a foreign resident B \$ Capital gains disregarded as a result of a scrip for scrip rollover C \$ Capital gains disregarded as a result of an inter-company asset rollover D \$		Amount of any capital gain or loss you made under your non-qualifying arrangement in the income year.	E \$	LOSS
Amended net capital gain or capital losses carried forward G \$ 8 Other CGT information required (if applicable) Small business 15 year exemption – exempt capital gains A \$ Capital gains disregarded by a foreign resident B \$ Capital gains disregarded as a result of a scrip for scrip rollover C \$ Capital gains disregarded as a result of an inter-company asset rollover D \$		If you received or provided a financial benefit under a look-through earr		′ou wish
Amended net capital gain or capital losses carried forward G \$ / 8 Other CGT information required (if applicable) Small business 15 year exemption – exempt capital gains A \$ / Capital gains disregarded by a foreign resident B \$ Capital gains disregarded as a result of a scrip for scrip rollover C \$ Capital gains disregarded as a result of an inter-company asset rollover D \$		Income year earnout right created	F	
Small business 15 year exemption – exempt capital gains A \$ / Capital gains disregarded by a foreign resident B \$ Capital gains disregarded as a result of a scrip for scrip rollover C \$ Capital gains disregarded as a result of an inter-company asset rollover D \$		Amended net capital gain or capital losses carried forward	G \$	LOSS
Capital gains disregarded by a foreign resident B \$ Capital gains disregarded as a result of a scrip for scrip rollover C \$ Capital gains disregarded as a result of an inter-company asset rollover D \$	8	Other CGT information required (if applicable)		CODE
Capital gains disregarded as a result of a scrip for scrip rollover C \$ Capital gains disregarded as a result of an inter-company asset rollover D \$		Small business 15 year exemption - exempt capital gains	A \$	/
Capital gains disregarded as a result of an inter-company asset rollover D \$		Capital gains disregarded by a foreign resident	В\$	
		Capital gains disregarded as a result of a scrip for scrip rollover	C \$	
Capital gains disregarded by a demerging entity E \$		Capital gains disregarded as a result of an inter-company asset rollover	D \$	
		Capital gains disregarded by a demerging entity	E \$	

Taxpayer's declaration

If the schedule is not lodged with the income tax return you are required to sign and date the schedule.

Important

Before making this declaration check to ensure that all the information required has been provided on this form and any attachments to this form, and that the information provided is true and correct in every detail. If you are in doubt about any aspect of the tax return, place all the facts before the ATO. The income tax law imposes heavy penalties for false or misleading statements.

Privacy

Taxation law authorises the ATO to collect information and disclose it to other government agencies. This includes personal information of the person authorised to sign the declaration. For information about your privacy go to ato.gov.au/privacy

I declare that the information on this form is true and correct.			
Signature			
	Date		
	Day	Month	Year
		/ /	
Contact name			
Daytime contact number (include area code)			

Losses schedule



Companies and trusts that do not join consolidated groups should complete and attach this schedule to their 202F tax return. Superannuation funds should complete and attach this schedule to their 202F tax return. Print neatly in BLOCK LETTERS with a black or blue ballpoint pen only. Print one letter or number in each box. Do not use correction fluid or tape. Place \overline{X} in all applicable boxes.

Refer to *Losses schedule instructions 202F*, available on our website **ato.gov.au** for instructions on how to complete this schedule.

1 Tax losses carried forward to later income years

Tax file number (TFN)

Name of entity

Australian business number

Part A - Losses carried forward to the 202%-2& income year - excludes film losses

Year of loss	
20 G€ –2F	В
201J–G€	С
201Ì –1J	D
201Ï –1Ì	Е
201Î –1Ï	F
201Í –1Î and earlier income years	G
Total	U

Transfer the amount at U to the Tax losses carried forward to later income years label on your tax return.

2	Net capital losses carried forward to later income years		
		Year of loss	
		2020–21	Η
		2019–20	I
		201Ì –19	J
		201ï –1Ì	Κ
		201Î –1Ï	L
	earlie	201Í –1Î and r income years	Μ
		Total	V
	Transfer the amount at V to the Net canital I	Decos carried fr	

Transfer the amount at V to the Net capital losses carried forward to later income years label on your tax return.

OFFICIAL: Sensitive (when completed)

Part B – Ownership and business continuity test - company and listed widely held trust only

Complete item **3** of **Part B** if a loss is being carried forward to later income years and the business continuity test has to be satis ied in relation to that loss.

Do not complete items **1** or **2** of **Part B** if, in the 2020–21 income year, no loss has been claimed as a deduction, applied against a net capital gain or, in the case of companies, losses have not been transferred in or out.

Whether continuity of majority	Year of loss			
ownership test passed	2020–21	Α	Yes	No
Note: If the entity has deducted, applied, transferred in or transferred out (as applicable) in the 2020–21 income year a loss incurred in	2019–20	В	Yes	No
any of the listed years, print X in the Yes or No box to indicate whether the entity has satisfied	2018–19	С	Yes	No
he continuity of majority ownership test in espect of that loss.	2017–18	D	Yes	No
	2016–17	Е	Yes	No
	2015–16 and earlier income years	F	Yes	No

2 Amount of losses deducted/applied for which the continuity of majority ownership test is not passed but the business continuity test is satisfied - excludes film losses

Tax losses	G
Net capital losses	н

3 Losses carried forward for which the business continuity test must be satisfied before they can be deducted/ applied in later years - excludes film losses

	Tax losses	I		
	Net capital losses	J		
4	Do current year loss provisions apply? Is the company required to calculate its taxable income or tax loss for the year under Subdivision 165-B or its net capital gain or net capital loss for the year under Subdivision 165-CB of the <i>Income Tax Assessment Act</i> <i>1997</i> (ITAA 1997)?	K	Yes	No

Part C - Unrealised losses - company only

Note: These questions relate to the operation of Subdivision 165-CC of ITAA 1997.			
Has a changeover time occurred in relation to the company after 1.00pm by legal time in the Australian Capital Territory on 11 November 1999?	L	Yes	No
If you printed X in the No box at L , do not complete M , N or O .			
At the changeover time did the company satisfy the maximum net asset value test under section 152-15 of ITAA 1997?	М	Yes	No
If you printed X in the No box at M , has the company determined it had an unrealised net loss at the changeover time?	N	Yes	No
If you printed X in the Yes box at N , what was the amount of unrealised net loss calculated under section 165-115E of ITAA 1997?	ο		

Part D – Life insurance companies

Complying superannuation class tax losses carried forward to later income years	Ρ
Complying superannuation net capital losses carried forward to later income years	Q

Part E – Controlled foreign company losses

- Current year CFC losses
 - CFC losses deducted N
- CFC losses carried forward **O**

Part F – Tax losses reconciliation statement

 Balance of tax losses brought forward from the prior income year
 A

 ADD Uplift of tax losses of designated infrastructure project entities
 B

 SUBTRACT Net forgiven amount of debt
 C

 ADD Tax loss incurred (if any) during current year
 D

 ADD Tax loss amount from conversion of excess franking offsets
 E

 SUBTRACT Net exempt income
 F

 SUBTRACT Tax losses forgone
 G

 SUBTRACT Tax losses deducted
 H

 Conly for transfers involving a foreign bank branch or a PE of a foreign financial entity
 I

 Total tax losses carried forward to later income years
 J

Transfer the amount at J to the Tax losses carried forward to later income years label on your tax return.

If the schedule is not lodged with the income tax return you are required to sign and date the schedule.

Important

Before making this declaration check to ensure that all the information required has been provided on this form and any attachments to this form, and that the information provided is true and correct in every detail. If you are in doubt about any aspect of the tax return, place all the facts before the ATO. The income tax law imposes heavy penalties for false or misleading statements.

Privacy

Taxation law authorises the ATO to collect information and disclose it to other government agencies. This includes personal information of the person authorised to sign the declaration. For information about your privacy go to **ato.gov.au/privacy**

Taxpayer's declaration

I declare that the information on this form is true and correct.

Signature

	Day	Month		Year
Date	/	1	/	

Contact person

Daytime contact number (include area code)

Transaction Date	Transaction Source	Processed Date	Last Modified By	Transaction Type	Description	Units	Amount \$	Balance
istributions Re	<u>eceived (23800)</u>							
APN AREIT F	und (APN0008AU)							
10/08/2020	Bank Data Service	04/11/2021	michelle@pamilyaacco untants.com.au	Bank Statement	APNFM LTD CLRACC AREIT01814 Distrib 50		(132.65)	(132.65)
10/09/2020	Bank Data Service	04/11/2021	michelle@pamilyaacco untants.com.au	Bank Statement	APNFM LTD CLRACC AREIT01814 Distrib 50		(132.65)	(265.30)
12/10/2020	Bank Data Service	04/11/2021	michelle@pamilyaacco untants.com.au	Bank Statement	APNFM LTD CLRACC AREIT01814 Distrib 50		(132.65)	(397.95)
10/11/2020	Bank Data Service	04/11/2021	michelle@pamilyaacco untants.com.au	Bank Statement	APNFM LTD CLRACC AREIT01814 Distrib 50		(234.38)	(632.33)
10/12/2020	Bank Data Service	04/11/2021	michelle@pamilyaacco untants.com.au	Bank Statement	APNFM LTD CLRACC AREIT01814 Distrib 50		(234.38)	(866.71)
11/01/2021	Bank Data Service	04/11/2021	michelle@pamilyaacco untants.com.au	Bank Statement	APNFM LTD CLRACC AREIT01814 Distrib 50		(234.38)	(1,101.09)
10/02/2021	Bank Data Service	04/11/2021	michelle@pamilyaacco untants.com.au	Bank Statement	APNFM LTD CLRACC AREIT01814 Distrib 50		(234.38)	(1,335.47)
10/03/2021	Bank Data Service	04/11/2021	michelle@pamilyaacco untants.com.au	Bank Statement	APNFM LTD CLRACC AREIT01814 Distrib 50		(234.38)	(1,569.85)
12/04/2021	Bank Data Service	04/11/2021	michelle@pamilyaacco untants.com.au	Bank Statement	APNFM LTD CLRACC AREIT01814 Distrib 50		(234.38)	(1,804.23)
10/05/2021	Bank Data Service	04/11/2021	michelle@pamilyaacco untants.com.au	Bank Statement	APNFM LTD CLRACC AREIT01814 Distrib 50		(234.38)	(2,038.61)
10/06/2021	Bank Data Service	04/11/2021	michelle@pamilyaacco untants.com.au	Bank Statement	APNFM LTD CLRACC AREIT01814 Distrib 50		(234.38)	(2,272.99)
30/06/2021	michelle@pamilyaacco untants.com.au	04/11/2021	michelle@pamilyaacco untants.com.au	General Journal	APN AREIT Fund Distribution Receivable		(234.38)	(2,507.37)
30/06/2021	michelle@pamilyaacco untants.com.au	04/11/2021		General Journal	APN0008AU - APN AREIT Fund - Generate Tax Data - 30/06/2021		0.00	(2,507.37)
							(2,507.37)	(2,507.37)
Hyperion Sma	Il Growth Companies Fun	<u>d (BNT0101Al</u>	T)					
07/10/2020	Bank Data Service	09/11/2021	michelle@pamilyaacco untants.com.au	Bank Statement	RBC IST Distr aubqB26G00000976 DVND 56 [System Matched Income Data]		(55.49)	(55.49)
08/04/2021	Bank Data Service	09/11/2021	michelle@pamilyaacco untants.com.au	Bank Statement	RBC IST Distr aubqB26G00000A08 DVND 56		(1.99)	(57.48)
30/06/2021	michelle@pamilyaacco untants.com.au	09/11/2021	michelle@pamilyaacco untants.com.au	General Journal	Hyperion Small Growth Companies Fund Distribution Receivable		(5,140.06)	(5,197.54)
30/06/2021	michelle@pamilyaacco untants.com.au	09/11/2021		General Journal	BNT0101AU - Hyperion Small Growth Companies Fund - Custom Tax Data - 30/06/2021		0.00	(5,197.54)

Transaction Date	Transaction Source	Processed Date	Last Modified By	Transaction Type	Description	Units Amount \$	Balance \$
						(5,197.54)	(5,197.54)
Bentham Glob	oal Income Fund (CSA003	<u>8AU10)</u>					
07/08/2020	Bank Data Service	04/11/2021	michelle@pamilyaacco untants.com.au	Bank Statement	FPSL DISTRIBUTIO FPL DI 400299351 50	(55.60)	(55.60)
04/09/2020	Bank Data Service	04/11/2021	michelle@pamilyaaccc untants.com.au	Bank Statement	FPSL DISTRIBUTIO FPL DI 400299351 50	(56.29)	(111.89)
08/10/2020	Bank Data Service	04/11/2021	michelle@pamilyaaccc untants.com.au	Bank Statement	FPSL DISTRIBUTIO FPL DI 400299351 50	(56.86)	(168.75)
06/11/2020	Bank Data Service	04/11/2021	michelle@pamilyaaccc untants.com.au	Bank Statement	FPSL DISTRIBUTIO FPL DI 400299351 50	(56.95)	(225.70)
07/12/2020	Bank Data Service	04/11/2021	michelle@pamilyaaccc untants.com.au	Bank Statement	FPSL DISTRIBUTIO FPL DI 400299351 50	(57.28)	(282.98)
11/01/2021	Bank Data Service	04/11/2021	michelle@pamilyaaccc untants.com.au	Bank Statement	FPSL DISTRIBUTIO FPL DI 400299351 50	(58.44)	(341.42)
05/02/2021	Bank Data Service	04/11/2021	michelle@pamilyaaccc untants.com.au	Bank Statement	FPSL DISTRIBUTIO FPL DI 400299351 50	(58.99)	(400.41)
05/03/2021	Bank Data Service	04/11/2021	michelle@pamilyaaccc untants.com.au	Bank Statement	FPSL DISTRIBUTIO FPL DI 400299351 50	(59.38)	(459.79)
12/04/2021	Bank Data Service	04/11/2021	michelle@pamilyaacco untants.com.au	Bank Statement	FPSL DISTRIBUTIO FPL DI 400299351 50	(172.41)	(632.20)
11/05/2021	Bank Data Service	04/11/2021	michelle@pamilyaaccc untants.com.au	Bank Statement	FPSL DISTRIBUTIO FPL DI 400299351 50	(175.11)	(807.31)
07/06/2021	Bank Data Service	04/11/2021	michelle@pamilyaacco untants.com.au	Bank Statement	FPSL DISTRIBUTIO FPL DI 400299351 50	(173.41)	(980.72)
30/06/2021	michelle@pamilyaacco untants.com.au	04/11/2021	michelle@pamilyaaccc untants.com.au	General Journal	Bentham Global Income Fund Distribution Receivable	(216.57)	(1,197.29)
30/06/2021	michelle@pamilyaacco untants.com.au	04/11/2021		General Journal	CSA0038AU10 - Bentham Global Income Fund - Custom Tax Data - 30/06/2021	0.00	(1,197.29)
						(1,197.29)	(1,197.29)
Pimco Aust B	ond Fund - Wholesale (ET	<u>L0015AU)</u>					
05/10/2020	Bank Data Service	09/11/2021	michelle@pamilyaaccc untants.com.au	Bank Statement	PIMCO Funds 300136025 DVND 56	(262.79)	(262.79)
06/01/2021	Bank Data Service	09/11/2021	michelle@pamilyaaccc untants.com.au	Bank Statement	PIMCO Funds 300136025 DVND 56	(215.36)	(478.15)
30/06/2021	michelle@pamilyaacco untants.com.au	09/11/2021	michelle@pamilyaaccc untants.com.au	General Journal	PIMCO Australian Bond Fund Distribution Receivable	(16.34)	(494.49)
30/06/2021	michelle@pamilyaacco untants.com.au	09/11/2021		General Journal	ETL0015AU - Pimco Aust Bond Fund - Wholesale - Custom Tax Data - 30/06/2021	0.00	(494.49)
						(494.49)	(494.49)

Transaction Date	Transaction Source	Processed Date	Last Modified By	Transaction Type	Description	Units	Amount \$	Balance \$
Pimco Global	Bond Fund - Wholesale (I	<u>ETL0018AU)</u>						
05/10/2020	Bank Data Service	09/11/2021	michelle@pamilyaacco untants.com.au	Bank Statement	PIMCO Funds 300136025 DVND 56		(354.86)	(354.86)
06/01/2021	Bank Data Service	09/11/2021	michelle@pamilyaacco untants.com.au	Bank Statement	PIMCO Funds 300136025 DVND 56		(512.69)	(867.55)
07/04/2021	Bank Data Service	09/11/2021	michelle@pamilyaacco untants.com.au	Bank Statement	PIMCO Funds 300136025 DVND 56		(17.18)	(884.73)
30/06/2021	michelle@pamilyaacco untants.com.au	09/11/2021	michelle@pamilyaacco untants.com.au	General Journal	PIMCO Global Bond Fund Distribution Receivable		(43.63)	(928.36)
30/06/2021	michelle@pamilyaacco untants.com.au	09/11/2021		General Journal	ETL0018AU - Pimco Global Bond Fund - Wholesale - Custom Tax Data - 30/06/2021		0.00	(928.36)
							(928.36)	(928.36)
Fidelity Globa	I Emerging Markets Fund	(managed Fur	<u>id) (FEMX.AX)</u>					
30/06/2021	michelle@pamilyaacco untants.com.au	09/11/2021	michelle@pamilyaacco untants.com.au	General Journal	Fidelity Global Emerging Markets Fund Distribution Receivable		(46.33)	(46.33)
30/06/2021	michelle@pamilyaacco untants.com.au	09/11/2021		General Journal	FEMX.AX - Fidelity Global Emerging Markets Fund (managed Fund) - Generate Tax Data - 30/06/2021		0.00	(46.33)
							(46.33)	(46.33)
Fidelity Aust E	Equities Fund (FID0008AU	1)						
13/11/2020	Bank Data Service	04/11/2021	michelle@pamilyaacco untants.com.au	Bank Statement	FIL RESPONSIBLE FIL0003573864 50 [System Matched Income Data]		(457.34)	(457.34)
12/04/2021	Bank Data Service	04/11/2021	michelle@pamilyaacco untants.com.au	Bank Statement	FIL RESPONSIBLE FIL0003690114 50		(91.34)	(548.68)
30/06/2021	michelle@pamilyaacco untants.com.au	04/11/2021	michelle@pamilyaacco untants.com.au	General Journal	Fidelity Australian Equities Fund Distribution Receivable		(2,492.28)	(3,040.96)
30/06/2021	michelle@pamilyaacco untants.com.au	04/11/2021		General Journal	FID0008AU - Fidelity Aust Equities Fund - Generate Tax Data - 30/06/2021		0.00	(3,040.96)
							(3,040.96)	(3,040.96)
Greencape W	sale Broadcap Fund (HO)	<u> W0034AU)</u>						
12/10/2020	Bank Data Service	09/11/2021	michelle@pamilyaacco untants.com.au	Bank Statement	FPL DISTRIBUTION FPL DI 400200110 50		(112.74)	(112.74)
26/11/2020	Bank Data Service	09/11/2021	michelle@pamilyaacco untants.com.au	Bank Statement	FPL DISTRIBUTION FPL DI 400200110 50		(3,261.42)	(3,374.16)
13/01/2021	Bank Data Service	09/11/2021	michelle@pamilyaacco untants.com.au	Bank Statement	FPL DISTRIBUTION FPL DI 400200110 50		(185.49)	(3,559.65)
13/04/2021	Bank Data Service	09/11/2021	michelle@pamilyaac	Bank Statement	FPL DISTRIBUTION FPL DI 400200110 50		(366.51)	(3,926.16)

Transaction Date	Transaction Source	Processed Date	Last Modified By	Transaction Type	Description	Units	Amount \$	Balance \$
			countants.com.au					
30/06/2021	michelle@pamilyaacco untants.com.au	09/11/2021	michelle@pamilyaacco untants.com.au	General Journal	Greencape Broadcap Fund Distribution Receivable		(2,447.86)	(6,374.02)
30/06/2021	michelle@pamilyaacco untants.com.au	09/11/2021		General Journal	HOW0034AU - Greencape Wsale Broadcap Fund - Custom Tax Data - 30/06/2021		0.00	(6,374.02)
							(6,374.02)	(6,374.02)
Ardea Real O	utcome Fund (HOW0098/	<u>\U6)</u>						
23/10/2020	Bank Data Service	04/11/2021	michelle@pamilyaacco untants.com.au	Bank Statement	FPL DISTRIBUTION FPL DI 400319357 50		(522.41)	(522.41)
11/01/2021	Bank Data Service	04/11/2021	michelle@pamilyaacco untants.com.au		FPL DISTRIBUTION FPL DI 400319357 50		(157.16)	(679.57)
12/04/2021	Bank Data Service	04/11/2021	michelle@pamilyaacco untants.com.au	Bank Statement	FPL DISTRIBUTION FPL DI 400319357 50		(155.47)	(835.04)
30/06/2021	michelle@pamilyaacco untants.com.au	04/11/2021		General Journal	HOW0098AU6 - Ardea Real Outcome Fund - Custom Tax Data - 30/06/2021		0.00	(835.04)
							(835.04)	(835.04)
Investors Mut	ual Australian Share Fund	(IML0002AU)						
07/01/2021	Bank Data Service	09/11/2021	michelle@pamilyaacco untants.com.au	Bank Statement	INVESTORS MUTUAL Distribution IML00 50		(559.30)	(559.30)
30/06/2021	michelle@pamilyaacco untants.com.au	09/11/2021	michelle@pamilyaacco untants.com.au	General Journal	Investors mutual dist rec		(2,398.67)	(2,957.97)
30/06/2021	michelle@pamilyaacco untants.com.au	09/11/2021		General Journal	IML0002AU - Investors Mutual Australian Share Fund - Custom Tax Data - 30/06/2021		0.00	(2,957.97)
							(2,957.97)	(2,957.97)
IFP Global Fra	anchise (MAQ0404AU)							
30/06/2021	michelle@pamilyaacco untants.com.au	09/11/2021	michelle@pamilyaacco untants.com.au	General Journal	IFP Global Franchise Fund Distribution Receivable		(3,518.23)	(3,518.23)
30/06/2021	michelle@pamilyaacco untants.com.au	09/11/2021		General Journal	MAQ0404AU - IFP Global Franchise - Custom Tax Data - 30/06/2021		0.00	(3,518.23)
							(3,518.23)	(3,518.23)
Arrowstreet G	lobal Equity Fund (MAQ04	464AU)						
12/01/2021	Bank Data Service	04/11/2021	michelle@pamilyaacco untants.com.au	Bank Statement	MIML 1 85219 14077 50		(78.22)	(78.22)
30/06/2021	michelle@pamilyaacco untants.com.au	04/11/2021	michelle@pamilyaacco untants.com.au	General Journal	Arrowstreet Global Equity Fund Distribution Receivable		(6,101.08)	(6,179.30)
30/06/2021	michelle@pamilyaacco untants.com.au	04/11/2021		General Journal	MAQ0464AU - Arrowstreet Global Equity Fund - Custom Tax Data - 30/06/2021		0.00	(6,179.30)

Transaction Date	Transaction Source	Processed Date	Last Modified By	Transaction Type	Description	Units	Amount \$	Balance \$
							(6,179.30)	(6,179.30)
Magellan Glob	<u>bal Fund (MGE0001AU)</u>							
19/11/2020	Bank Data Service	09/11/2021	michelle@pamilyaacco untants.com.au	Bank Statement	MAGELLAN MAGELLAN0002113360 50 [System Matched Income Data]		(1,103.79)	(1,103.79)
30/06/2021	michelle@pamilyaacco untants.com.au	09/11/2021	michelle@pamilyaacco untants.com.au	General Journal	Magellan Global Fund Distribution Receivable		(1,153.55)	(2,257.34)
30/06/2021	michelle@pamilyaacco untants.com.au	09/11/2021		General Journal	MGE0001AU - Magellan Global Fund - Generate Tax Data - 30/06/2021		0.00	(2,257.34)
							(2,257.34)	(2,257.34)
Magellan Infra	astructure Fd (MGE0002A	<u>U)</u>						
15/01/2021	Bank Data Service	09/11/2021	michelle@pamilyaacco untants.com.au	Bank Statement	MAGELLAN MAGELLAN0002173602 50 [System Matched Income Data]		(840.37)	(840.37)
30/06/2021	michelle@pamilyaacco untants.com.au	09/11/2021	michelle@pamilyaacco untants.com.au	General Journal	Magellan Infrastructure Fund Distribution Receivable		(840.38)	(1,680.75)
30/06/2021	michelle@pamilyaacco untants.com.au	09/11/2021		General Journal	MGE0002AU - Magellan Infrastructure Fd - Generate Tax Data - 30/06/2021		0.00	(1,680.75)
							(1,680.75)	(1,680.75)
Platinum Inter	rnational Fund (PLA0002A	<u>.U1)</u>						
30/06/2021	michelle@pamilyaacco untants.com.au	09/11/2021	michelle@pamilyaacco untants.com.au	General Journal	Platinum International Fund Distribution Receivable		(1,555.10)	(1,555.10)
30/06/2021	michelle@pamilyaacco untants.com.au	09/11/2021		General Journal	PLA0002AU1 - Platinum International Fund - Generate Tax Data - 30/06/2021		0.00	(1,555.10)
							(1,555.10)	(1,555.10)
Pendal Micro	Cap Opportunities Fund (F	<u>RFA0061AU1)</u>						
30/06/2021	michelle@pamilyaacco untants.com.au	09/11/2021	michelle@pamilyaacco untants.com.au	General Journal	Pendal MicroCap Opportunities Fund Distribution Receivable		(4,296.56)	(4,296.56)
30/06/2021	michelle@pamilyaacco untants.com.au	09/11/2021		General Journal	RFA0061AU1 - Pendal MicroCap Opportunities Fund - Custom Tax Data - 30/06/2021		0.00	(4,296.56)
							(4,296.56)	(4,296.56)
Sydney Airpor	rt - Units Fully Paid Staple	d Securities Us	Prohibited (SYD.AX)					
30/06/2021	michelle@pamilyaacco untants.com.au	30/11/2021		General Journal	SYD.AX - Sydney Airport - Units Fully Paid Stapled Securities Us Prohibited - Generate Tax		0.00	0.00
					Data - 30/06/2021		0.00	0.00

For The Period 01 July 2020 - 30 June 2021

Transaction Date	Transaction Source	Processed Date	Last Modified By	Transaction Type	Description	Units	Amount \$	Balance \$
Resolution Ca	ap Glbl Prop Sec Fund (W	HT0015AU18)						
15/01/2021	Bank Data Service	09/11/2021	michelle@pamilyaacco untants.com.au	Bank Statement	RBC IST Distr aubqB26G000009D7 DVND 56		(471.60)	(471.60)
16/04/2021	Bank Data Service	09/11/2021	michelle@pamilyaacco untants.com.au	Bank Statement	RBC IST Distr aubqB26G00000A62 DVND 56		(170.24)	(641.84)
30/06/2021	michelle@pamilyaacco untants.com.au	09/11/2021	michelle@pamilyaacco untants.com.au	General Journal	Resolution Capital Global Property Securities Fund Distribution Receivable		(193.66)	(835.50)
30/06/2021	michelle@pamilyaacco untants.com.au	09/11/2021		General Journal	WHT0015AU18 - Resolution Cap Glbl Prop Sec Fund - Custom Tax Data - 30/06/2021		0.00	(835.50)
							(835.50)	(835.50)
Contributions (2	<u>24200)</u>							
(Contributions	Schuch, Adam - Accumic Schuch, Adam - Accumic	ulation (SCHAD	<u>A00001A)</u>					
21/07/2020	Bank Data Service	03/11/2021	kim@pamilyaaccounta nts.com.au	Bank Statement	CIVILCOSTIPT SUPER CONTRIBUTION 50		(2,033.34)	(2,033.34)
21/08/2020	Bank Data Service	03/11/2021	kim@pamilyaaccounta nts.com.au	Bank Statement	CIVILCOSTIPT SUPER CONTRIBUTION 50		(2,033.34)	(4,066.68)
21/09/2020	Bank Data Service	03/11/2021	kim@pamilyaaccounta nts.com.au	Bank Statement	CIVILCOSTIPT SUPER CONTRIBUTION 50		(2,033.34)	(6,100.02)
21/10/2020	Bank Data Service	03/11/2021	kim@pamilyaaccounta nts.com.au	Bank Statement	CIVILCOSTIPT SUPER CONTRIBUTION 50		(2,033.34)	(8,133.36)
23/11/2020	Bank Data Service	03/11/2021	kim@pamilyaaccounta nts.com.au	Bank Statement	CIVILCOSTIPT SUPER CONTRIBUTION 50		(2,033.34)	(10,166.70)
21/12/2020	Bank Data Service	03/11/2021	kim@pamilyaaccounta nts.com.au	Bank Statement	CIVILCOSTIPT SUPER CONTRIBUTION 50		(2,033.34)	(12,200.04)
21/01/2021	Bank Data Service	03/11/2021	kim@pamilyaaccounta nts.com.au	Bank Statement	CIVILCOSTIPT SUPER CONTRIBUTION 50		(2,033.34)	(14,233.38)
22/02/2021	Bank Data Service	03/11/2021	kim@pamilyaaccounta nts.com.au	Bank Statement	CIVILCOSTIPT SUPER CONTRIBUTION 50		(2,500.00)	(16,733.38)
22/03/2021	Bank Data Service	03/11/2021	kim@pamilyaaccounta nts.com.au	Bank Statement	CIVILCOSTIPT SUPER CONTRIBUTION 50		(2,500.00)	(19,233.38)
21/04/2021	Bank Data Service	03/11/2021	kim@pamilyaaccounta nts.com.au	Bank Statement	CIVILCOSTIPT SUPER CONTRIBUTION 50		(2,500.00)	(21,733.38)
21/05/2021	Bank Data Service	03/11/2021	kim@pamilyaaccounta nts.com.au	Bank Statement	CIVILCOSTIPT SUPER CONTRIBUTION 50		(2,500.00)	(24,233.38)
21/06/2021	Bank Data Service	01/12/2021	michelle@pamilyaacco untants.com.au	Bank Statement	CIVILCOSTIPT SUPER CONTRIBUTION 50		(766.62)	(25,000.00)
			undillo.com.au				(25,000.00)	(25,000.00)

(Contributions) Schuch, Karen - Accumulation (SCHKAR00001A)

Transaction Date	Transaction Source	Processed Date	Last Modified By	Transaction Type	Description	Units Amo	unt Balance \$\$\$
21/07/2020	Bank Data Service	03/11/2021	kim@pamilyaaccounta nts.com.au	Bank Statement	CIVILCOSTIPT SUPER CONTRIBUTION 50	(2,03	3.33) (2,033.33)
21/08/2020	Bank Data Service	03/11/2021	kim@pamilyaaccounta nts.com.au	Bank Statement	CIVILCOSTIPT SUPER CONTRIBUTION 50	(2,03	3.33) (4,066.66)
21/09/2020	Bank Data Service	03/11/2021	kim@pamilyaaccounta nts.com.au	Bank Statement	CIVILCOSTIPT SUPER CONTRIBUTION 50	(2,03	3.33) (6,099.99)
21/10/2020	Bank Data Service	03/11/2021	kim@pamilyaaccounta nts.com.au	Bank Statement	CIVILCOSTIPT SUPER CONTRIBUTION 50	(2,03	3.33) (8,133.32)
23/11/2020	Bank Data Service	03/11/2021	kim@pamilyaaccounta nts.com.au	Bank Statement	CIVILCOSTIPT SUPER CONTRIBUTION 50	(2,03	3.33) (10,166.65)
21/12/2020	Bank Data Service	03/11/2021	kim@pamilyaaccounta nts.com.au	Bank Statement	CIVILCOSTIPT SUPER CONTRIBUTION 50	(2,03	3.33) (12,199.98)
21/01/2021	Bank Data Service	03/11/2021	kim@pamilyaaccounta nts.com.au	Bank Statement	CIVILCOSTIPT SUPER CONTRIBUTION 50	(2,03	3.33) (14,233.31)
22/02/2021	Bank Data Service	03/11/2021	kim@pamilyaaccounta nts.com.au	Bank Statement	CIVILCOSTIPT SUPER CONTRIBUTION 50	(2,50	0.00) (16,733.31)
22/03/2021	Bank Data Service	03/11/2021	kim@pamilyaaccounta nts.com.au	Bank Statement	CIVILCOSTIPT SUPER CONTRIBUTION 50	(2,50	0.00) (19,233.31)
21/04/2021	Bank Data Service	03/11/2021	kim@pamilyaaccounta nts.com.au	Bank Statement	CIVILCOSTIPT SUPER CONTRIBUTION 50	(2,50	0.00) (21,733.31)
21/05/2021	Bank Data Service	03/11/2021	kim@pamilyaaccounta nts.com.au	Bank Statement	CIVILCOSTIPT SUPER CONTRIBUTION 50	(2,50	0.00) (24,233.31)
21/06/2021	Bank Data Service	01/12/2021	michelle@pamilyaacco untants.com.au	Bank Statement	CIVILCOSTIPT SUPER CONTRIBUTION 50	(76	6.69) (25,000.00)
						(25,00	0.00) (25,000.00)
-	ket Values of Investme						
	arket Values of Investme						
31/08/2020	SYSTEM	30/08/2020		System Journal	Revaluation - 26/08/2020 @ \$1.823200 (Exit) - 24,275.310000 Units on hand (PLA0002AU)	47	3.36 473.36
31/08/2020	SYSTEM	30/08/2020		System Journal	Revaluation - 27/08/2020 @ \$1.589900 (Exit) - 26,551.962200 Units on hand (WHT0015AU)	(1,18	6.87) (713.51)
31/08/2020	SYSTEM	30/08/2020		System Journal	Revaluation - 27/08/2020 @ \$2.127600 (Exit) - 17,572.118900 Units on hand (ETL0062AU)	(3,23	3.54) (3,952.05)
31/08/2020	SYSTEM	30/08/2020		System Journal	Revaluation - 27/08/2020 @ \$0.923300 (Exit) - 27,056.270000 Units on hand (FRT0011AU)	16	5.05 (3,787.00)

Transaction Date	Transaction Source	Processed Date	Last Modified By	Transaction Type	Description	Units	Amount \$	Balance \$
31/08/2020	SYSTEM	30/08/2020		System Journal	Revaluation - 27/08/2020 @ \$1.293900 (Exit) - 19,072.770000 Units on hand (APN0008AU)		(320.43)	(4,107.43)
31/08/2020	SYSTEM	30/08/2020		System Journal	Revaluation - 28/08/2020 @ \$5.510000 (System Price) - 450.000000 Units on hand (SYD.AX)		72.00	(4,035.43)
31/08/2020	SYSTEM	30/08/2020		System Journal	Revaluation - 27/08/2020 @ \$1.009700 (Exit) - 33,901.343500 Units on hand (ETL0018AU)		342.40	(3,693.03)
31/08/2020	SYSTEM	30/08/2020		System Journal	Revaluation - 27/08/2020 @ \$4.812300 (Exit) - 11,844.717900 Units on hand (BNT0101AU)		(337.58)	(4,030.61)
31/08/2020	SYSTEM	30/08/2020		System Journal	Revaluation - 26/08/2020 @ \$1.024000 (Exit) - 19,080.328200 Units on hand (CSA0038AU)		(335.82)	(4,366.43)
31/08/2020	SYSTEM	30/08/2020		System Journal	Revaluation - 27/08/2020 @ \$1.600300 (Exit) - 31,170.486000 Units on hand (HOW0034AU)		(2,771.06)	(7,137.49)
31/08/2020	SYSTEM	30/08/2020		System Journal	Revaluation - 27/08/2020 @ \$1.012600 (Exit) - 32,649.419600 Units on hand (ETL0015AU)		352.62	(6,784.87)
31/08/2020	SYSTEM	30/08/2020		System Journal	Revaluation - 27/08/2020 @ \$2.008200 (Exit) - 35,823.820000 Units on hand (FRT0009AU)		(659.16)	(7,444.03)
31/08/2020	SYSTEM	30/08/2020		System Journal	Revaluation - 27/08/2020 @ \$2.186300 (Exit) - 25,178.890000 Units on hand (MAQ0404AU)		4,982.90	(2,461.13)
31/08/2020	SYSTEM	30/08/2020		System Journal	Revaluation - 26/08/2020 @ \$2.663700 (Exit) - 22,618.677400 Units on hand (MGE0001AU)		(907.01)	(3,368.14)
31/08/2020	SYSTEM	30/08/2020		System Journal	Revaluation - 27/08/2020 @ \$1.354000 (Exit) - 24,784.853700 Units on hand (FHT0030AU)		(1,425.13)	(4,793.27)
31/08/2020	SYSTEM	30/08/2020		System Journal	Revaluation - 27/08/2020 @ \$1.065400 (Exit) - 42,884.870000 Units on hand (MAQ0464AU)		2,037.03	(2,756.24)
31/08/2020	SYSTEM	30/08/2020		System Journal	Revaluation - 27/08/2020 @ \$2.602800 (Exit) - 18,643.468700 Units on hand (IML0002AU)		1,720.79	(1,035.45)
31/08/2020	SYSTEM	30/08/2020		System Journal	Revaluation - 26/08/2020 @ \$1.247900 (Exit) - 31,010.155800 Units on hand (MGE0002AU)		1,023.34	(12.11)

Transaction Date	Transaction Source	Processed Date	Last Modified By	Transaction Type	Description	Units	Amount \$	Balance \$
31/08/2020	SYSTEM	30/08/2020		System Journal	Revaluation - 27/08/2020 @ \$32.954200 (Exit) - 1,793.960000 Units on hand (FID0008AU)		(561.87)	(573.98)
15/09/2020	Bank Data Service	09/11/2021	michelle@pamilyaacco untants.com.au	Bank Statement	SYD PREMIUM PYMT AUP20/00838741 50 (Auto reprocessed due to distribution entered / deleted on 30/06/2021) (SYD.AX)		245.52	(328.46)
15/09/2020	SYSTEM	09/11/2021		System Journal	Unrealised Gain writeback as at 15/09/2020 (SYD.AX)		156.64	(171.82)
30/09/2020	SYSTEM	29/09/2020		System Journal	Revaluation - 28/09/2020 @ \$1.804800 (Exit) - 24,275.310000 Units on hand (PLA0002AU)		446.67	274.85
30/09/2020	SYSTEM	29/09/2020		System Journal	Revaluation - 28/09/2020 @ \$1.560500 (Exit) - 26,551.962200 Units on hand (WHT0015AU)		780.62	1,055.47
30/09/2020	SYSTEM	29/09/2020		System Journal	Revaluation - 28/09/2020 @ \$2.111000 (Exit) - 17,572.118900 Units on hand (ETL0062AU)		291.70	1,347.17
30/09/2020	SYSTEM	29/09/2020		System Journal	Revaluation - 28/09/2020 @ \$0.922300 (Exit) - 27,056.270000 Units on hand (FRT0011AU)		27.05	1,374.22
30/09/2020	SYSTEM	29/09/2020		System Journal	Revaluation - 25/09/2020 @ \$1.333600 (Exit) - 19,072.770000 Units on hand (APN0008AU)		(757.19)	617.03
30/09/2020	SYSTEM	29/09/2020		System Journal	Revaluation - 29/09/2020 @ \$5.970000 (System Price) - 450.000000 Units on hand (SYD.AX)		(207.00)	410.03
30/09/2020	SYSTEM	29/09/2020		System Journal	Revaluation - 28/09/2020 @ \$1.015800 (Exit) - 33,901.343500 Units on hand (ETL0018AU)		(206.79)	203.24
30/09/2020	SYSTEM	29/09/2020		System Journal	Revaluation - 28/09/2020 @ \$4.643800 (Exit) - 11,844.717900 Units on hand (BNT0101AU)		1,995.84	2,199.08
30/09/2020	SYSTEM	29/09/2020		System Journal	Revaluation - 25/09/2020 @ \$1.025900 (Exit) - 19,080.328200 Units on hand (CSA0038AU)		(36.25)	2,162.83
30/09/2020	SYSTEM	29/09/2020		System Journal	Revaluation - 28/09/2020 @ \$1.560400 (Exit) - 31,170.486000 Units on hand (HOW0034AU)		1,243.70	3,406.53
30/09/2020	SYSTEM	29/09/2020		System Journal	Revaluation - 28/09/2020 @ \$1.020300 (Exit) - 32,649.419600 Units on hand (ETL0015AU)		(251.40)	3,155.13
30/09/2020	SYSTEM	29/09/2020		System Journal	Revaluation - 28/09/2020 @ \$2.024400		(580.34)	2,574.79

Transaction Date	Transaction Source	Processed Date	Last Modified By	Transaction Type	Description	Units	Amount \$	Balance \$
					(Exit) - 35,823.820000 Units on hand (FRT0009AU)			
30/09/2020	SYSTEM	29/09/2020		System Journal	Revaluation - 28/09/2020 @ \$2.193600 (Exit) - 25,178.890000 Units on hand (MAQ0404AU)		(183.80)	2,390.99
30/09/2020	SYSTEM	29/09/2020		System Journal	Revaluation - 25/09/2020 @ \$2.609300 (Exit) - 22,618.677400 Units on hand (MGE0001AU)		1,230.46	3,621.45
30/09/2020	SYSTEM	29/09/2020		System Journal	Revaluation - 25/09/2020 @ \$1.341900 (Exit) - 24,784.853700 Units on hand (FHT0030AU)		299.89	3,921.34
30/09/2020	SYSTEM	29/09/2020		System Journal	Revaluation - 28/09/2020 @ \$1.064200 (Exit) - 42,884.870000 Units on hand (MAQ0464AU)		51.46	3,972.80
30/09/2020	SYSTEM	29/09/2020		System Journal	Revaluation - 28/09/2020 @ \$2.569600 (Exit) - 18,643.468700 Units on hand (IML0002AU)		618.96	4,591.76
30/09/2020	SYSTEM	29/09/2020		System Journal	Revaluation - 25/09/2020 @ \$1.246400 (Exit) - 31,010.155800 Units on hand (MGE0002AU)		46.51	4,638.27
30/09/2020	SYSTEM	29/09/2020		System Journal	Revaluation - 28/09/2020 @ \$31.790800 (Exit) - 1,793.960000 Units on hand (FID0008AU)		2,087.10	6,725.37
02/10/2020	Bank Data Service	03/11/2021	kim@pamilyaaccounta nts.com.au	Bank Statement	MIML 1 85219 13884 50 (Auto reprocessed due to distribution entered / deleted on 30/06/2021) (MAQ0464AU)		1,988.83	8,714.20
02/10/2020	SYSTEM	03/11/2021		System Journal	Unrealised Gain writeback as at 02/10/2020 (MAQ0464AU)		(1,065.63)	7,648.57
06/10/2020	Bank Data Service	03/11/2021	kim@pamilyaaccounta nts.com.au	Bank Statement	SGH SGH0002063736 50 (ETL0062AU)		(954.17)	6,694.40
06/10/2020	SYSTEM	03/11/2021	no.comad	System Journal	Unrealised Gain writeback as at 06/10/2020 (ETL0062AU)		1,094.74	7,789.14
07/10/2020	Bank Data Service	03/11/2021	kim@pamilyaaccounta nts.com.au	Bank Statement	Fundhost 2026119 4230 50 (FHT0030AU)		2,547.88	10,337.02
07/10/2020	SYSTEM	03/11/2021		System Journal	Unrealised Gain writeback as at 07/10/2020 (FHT0030AU)		(2,741.20)	7,595.82
30/06/2021	Michelle Gargar	30/11/2021		System Journal	Revaluation - 30/06/2021 @ \$2.155300 (Custom) - 24,275.310000 Units on hand (PLA0002AU)		(8,508.50)	(912.68)
30/06/2021	Michelle Gargar	30/11/2021		System Journal	Revaluation - 30/06/2021 @ \$1.856800 (Custom) - 26,551.962200 Units on hand (WHT0015AU)		(7,867.34)	(8,780.02)

Transaction Date	Transaction Source	Processed Date	Last Modified By	Transaction Type	Description	Units	Amount \$	Balance \$
30/06/2021	Michelle Gargar	30/11/2021		System Journal	Revaluation - 30/06/2021 @ \$4.106700 (Exit) - 8,906.570000 Units on hand (RFA0061AU)		(6,576.61)	(15,356.63)
30/06/2021	Michelle Gargar	30/11/2021		System Journal	Revaluation - 30/06/2021 @ \$0.927600 (Custom) - 27,056.270000 Units on hand (FRT0011AU)		(143.40)	(15,500.03)
30/06/2021	Michelle Gargar	30/11/2021		System Journal	Revaluation - 30/06/2021 @ \$1.535200 (Custom) - 33,700.130000 Units on hand (APN0008AU)		(6,300.99)	(21,801.02)
30/06/2021	Michelle Gargar	30/11/2021		System Journal	Revaluation - 30/06/2021 @ \$5.790000 (System Price) - 362.000000 Units on hand (SYD.AX)		105.64	(21,695.38)
30/06/2021	Michelle Gargar	30/11/2021		System Journal	Revaluation - 30/06/2021 @ \$0.998400 (Custom) - 33,901.343500 Units on hand (ETL0018AU)		589.88	(21,105.50)
30/06/2021	Michelle Gargar	30/11/2021		System Journal	Revaluation - 30/06/2021 @ \$0.946700 (Custom) - 20,479.213600 Units on hand (HOW0098AU)		612.33	(20,493.17)
30/06/2021	Michelle Gargar	30/11/2021		System Journal	Revaluation - 30/06/2021 @ \$23.638500 (Custom) - 1,245.540000 Units on hand (FEMX.AX)		(4,442.70)	(24,935.87)
30/06/2021	Michelle Gargar	30/11/2021		System Journal	Revaluation - 30/06/2021 @ \$5.428700 (Custom) - 11,844.717900 Units on hand (BNT0101AU)		(9,296.92)	(34,232.79)
30/06/2021	Michelle Gargar	30/11/2021		System Journal	Revaluation - 30/06/2021 @ \$1.049800 (Custom) - 19,080.328200 Units on hand (CSA0038AU)		(456.02)	(34,688.81)
30/06/2021	Michelle Gargar	30/11/2021		System Journal	Revaluation - 30/06/2021 @ \$1.790400 (Custom) - 55,939.821600 Units on hand (HOW0034AU)		(11,516.23)	(46,205.04)
30/06/2021	Michelle Gargar	30/11/2021		System Journal	Revaluation - 30/06/2021 @ \$0.994400 (Custom) - 32,649.419600 Units on hand (ETL0015AU)		845.62	(45,359.42)
30/06/2021	Michelle Gargar	30/11/2021		System Journal	Revaluation - 30/06/2021 @ \$2.421500 (Custom) - 47,516.990000 Units on hand (FRT0009AU)		(17,540.65)	(62,900.07)
30/06/2021	Michelle Gargar	30/11/2021		System Journal	Revaluation - 30/06/2021 @ \$2.438600 (Custom) - 25,178.890000 Units on hand (MAQ0404AU)		(6,168.83)	(69,068.90)
30/06/2021	Michelle Gargar	30/11/2021		System Journal	Revaluation - 30/06/2021 @ \$2.687600 (Custom) - 22,618.677400 Units on hand (MGE0001AU)		(1,771.05)	(70,839.95)

For The Period 01 July 2020 - 30 June 2021

Transaction Date	Transaction Source	Processed Date	Last Modified By	Transaction Type	Description	Units	Amount \$	Balance \$
30/06/2021	Michelle Gargar	30/11/2021		System Journal	Revaluation - 30/06/2021 @ \$1.164800 (Custom) - 28,566.430000 Units on hand (MAQ0464AU)		(3,559.30)	(74,399.25)
30/06/2021	Michelle Gargar	30/11/2021		System Journal	Revaluation - 30/06/2021 @ \$2.943000 (Custom) - 18,643.468700 Units on hand (IML0002AU)		(6,961.47)	(81,360.72)
30/06/2021	Michelle Gargar	30/11/2021		System Journal	Revaluation - 30/06/2021 @ \$1.293700 (Custom) - 31,010.155800 Units on hand (MGE0002AU)		(1,466.78)	(82,827.50)
30/06/2021	Michelle Gargar	30/11/2021		System Journal	Revaluation - 30/06/2021 @ \$39.031500 (Custom) - 1,793.960000 Units on hand (FID0008AU)		(12,989.53)	(95,817.03)
							(95,817.03)	(95,817.03)
Interest Receive	ed (25000)							
Cash at Bank	<u>(MBL961826864)</u>							
31/07/2020	Bank Data Service	03/11/2021	kim@pamilyaaccounta nts.com.au	Bank Statement	MACQUARIE CMA INTEREST PAID INTR 73		(4.94)	(4.94)
31/08/2020	Bank Data Service	03/11/2021	kim@pamilyaaccounta nts.com.au	Bank Statement	MACQUARIE CMA INTEREST PAID INTR 73		(5.49)	(10.43)
30/09/2020	Bank Data Service	03/11/2021	kim@pamilyaaccounta nts.com.au	Bank Statement	MACQUARIE CMA INTEREST PAID INTR 73		(5.27)	(15.70)
31/12/2020	Bank Data Service	03/11/2021	kim@pamilyaaccounta nts.com.au	Bank Statement	MACQUARIE CMA INTEREST PAID INTR 73		(14.62)	(30.32)
29/01/2021	Bank Data Service	03/11/2021	kim@pamilyaaccounta nts.com.au	Bank Statement	MACQUARIE CMA INTEREST PAID INTR 73		(7.71)	(38.03)
26/02/2021	Bank Data Service	03/11/2021	kim@pamilyaaccounta nts.com.au	Bank Statement	MACQUARIE CMA INTEREST PAID INTR 73		(6.49)	(44.52)
31/03/2021	Bank Data Service	03/11/2021	kim@pamilyaaccounta nts.com.au	Bank Statement	MACQUARIE CMA INTEREST PAID INTR 73		(7.67)	(52.19)
30/04/2021	Bank Data Service	03/11/2021	kim@pamilyaaccounta nts.com.au	Bank Statement	MACQUARIE CMA INTEREST PAID INTR 73		(7.78)	(59.97)
31/05/2021	Bank Data Service	03/11/2021	kim@pamilyaaccounta nts.com.au	Bank Statement	MACQUARIE CMA INTEREST PAID INTR 73		(8.40)	(68.37)
30/06/2021	Bank Data Service	03/11/2021	kim@pamilyaaccounta nts.com.au	Bank Statement	MACQUARIE CMA INTEREST PAID INTR 73		(8.16)	(76.53)
			no.com.au				(76.53)	(76.53)

Accountancy Fees (30100)

Accountancy Fees (30100)

Transaction Date	Transaction Source	Processed Date	Last Modified By	Transaction Type	Description	Units	Amount \$	Balance \$
14/09/2020	Bank Data Service	01/12/2021	michelle@pamilyaacco	Bank Statement	SPINV#2748 TAX & ACC DT		2,475.00	2,475.00
			untants.com.au				2,475.00	2,475.00
dministration	<u>Costs (30200)</u>							
Administration	<u>n Costs (30200)</u>							
14/09/2020	Bank Data Service	01/12/2021	michelle@pamilyaacco untants.com.au	Bank Statement	SPINV#2748 TAX & ACC DT		275.00	275.00
							275.00	275.00
-	<u>ry Levy (30400)</u>							
	<u>sory Levy (30400)</u>							
10/06/2021	Bank Data Service	03/11/2021	kim@pamilyaaccounta nts.com.au	Bank Statement	BPAY TO TAX OFFICE PAYMENTS BP		259.00	259.00
							259.00	259.00
uditor's Remu	<u>neration (30700)</u>							
Auditor's Rem	nuneration (30700)							
14/09/2020	Bank Data Service	01/12/2021	michelle@pamilyaacco untants.com.au	Bank Statement	SPINV#2748 TAX & ACC DT		495.00	495.00
							495.00	495.00
SIC Fees (308	<u>00)</u>							
ASIC Fees (3	<u>0800)</u>							
21/08/2020	Bank Data Service	03/11/2021	kim@pamilyaaccounta nts.com.au	Bank Statement	BPAY TO ASIC BP		82.00	82.00
24/05/2021	Bank Data Service	03/11/2021	kim@pamilyaaccounta nts.com.au	Bank Statement	TRANSACT FUNDS TFR TO ASIC TD		55.00	137.00
							137.00	137.00
nvestment Exp	<u>enses (37500)</u>							
Investment Ex	<u>kpenses (00028)</u>							
15/07/2020	Bank Data Service	03/11/2021	kim@pamilyaaccounta nts.com.au	Bank Statement	JUNE 2020 IMS FEE DT		2,928.12	2,928.12
15/10/2020	Bank Data Service	03/11/2021	kim@pamilyaaccounta nts.com.au	Bank Statement	30 SEPTEMBER 2020 IMS FEE DT		3,009.08	5,937.20
29/10/2020	Bank Data Service	01/12/2021	michelle@pamilyaac	Bank Statement	IP PLACEMENT FEEINV#10033 DT		1,375.36	7,312.56

Transaction Date	Transaction Source	Processed Date	Last Modified By	Transaction Type	Description	Units	Amount \$	Balance \$
			countants.com.au					
15/01/2021	Bank Data Service	03/11/2021	kim@pamilyaaccounta nts.com.au	Bank Statement	DECEMBER 2020 IMS FEE DT		2,980.57	10,293.13
15/04/2021	Bank Data Service	03/11/2021	kim@pamilyaaccounta nts.com.au	Bank Statement	MARCH 2021 IMS FEE DT		3,245.65 13,538.78	13,538.78 13,538.78
fe Insurance F	<u> Premiums (39000)</u>						13,330.70	13,550.70
	e Premiums) Schuch, Ad	am - Accumulat	ion (SCHADA00001A)					
28/07/2020	Bank Data Service	07/08/2020		Bank Statement	ZURICH LIFE 8123057 39 13		394.59	394.59
28/08/2020	Bank Data Service	04/11/2021	michelle@pamilyaacco untants.com.au	Bank Statement	ZURICH LIFE 8123057 39 13		497.65	892.24
28/09/2020	Bank Data Service	04/11/2021	michelle@pamilyaacco untants.com.au	Bank Statement	ZURICH LIFE 8123057 39 13		497.65	1,389.89
09/10/2020	Bank Data Service	30/11/2021	michelle@pamilyaacco untants.com.au	Bank Statement	DEPOSIT 95 - the client thinks this is an insurance refund on an old policy		(56.64)	1,333.25
28/10/2020	Bank Data Service	04/11/2021	michelle@pamilyaacco untants.com.au	Bank Statement	ZURICH LIFE 8123057 39 13		497.65	1,830.90
30/11/2020	Bank Data Service	04/11/2021	michelle@pamilyaacco untants.com.au	Bank Statement	ZURICH LIFE 8123057 39 13		497.65	2,328.55
29/12/2020	Bank Data Service	04/11/2021	michelle@pamilyaacco untants.com.au	Bank Statement	ZURICH LIFE 8123057 39 13		497.65	2,826.20
28/01/2021	Bank Data Service	04/11/2021	michelle@pamilyaacco untants.com.au	Bank Statement	ZURICH LIFE 8123057 39 13		497.65	3,323.85
01/03/2021	Bank Data Service	04/11/2021	michelle@pamilyaacco untants.com.au	Bank Statement	ZURICH LIFE 8123057 39 13		497.65	3,821.50
29/03/2021	Bank Data Service	04/11/2021	michelle@pamilyaacco untants.com.au	Bank Statement	ZURICH LIFE 8123057 39 13		497.65	4,319.15
28/04/2021	Bank Data Service	04/11/2021	michelle@pamilyaacco untants.com.au	Bank Statement	ZURICH LIFE 8123057 39 13		497.65	4,816.80
28/05/2021	Bank Data Service	04/11/2021	michelle@pamilyaacco untants.com.au	Bank Statement	ZURICH LIFE 8123057 39 13		497.65	5,314.45
28/06/2021	Bank Data Service	04/11/2021	michelle@pamilyaacco untants.com.au	Bank Statement	ZURICH LIFE 8123057 39 13		497.65	5,812.10
							5,812.10	5,812.10
(Life Insurance	e Premiums) Schuch, Ka	ren - Accumulat						
17/08/2020	Bank Data Service	04/11/2021	michelle@pamilyaacco untants.com.au	Bank Statement	TAL Life Limited 1808502-A8253615 13		4,003.23	4,003.23

	•							
Transaction Date	Transaction Source	Processed Date	Last Modified By	Transaction Type	Description	Units	Amount \$	Balance \$
							4,003.23	4,003.23
Income Tax Exp	<u>pense (48500)</u>							
Income Tax E	<u>xpense (48500)</u>							
30/06/2021	Michelle Gargar	01/12/2021		System Journal	Create Entries - Franking Credits Adjustment - 30/06/2021		(2,012.24)	(2,012.24)
30/06/2021	Michelle Gargar	01/12/2021		System Journal	Create Entries - Foreign Credits Adjustment - 30/06/2021		(579.29)	(2,591.53)
30/06/2021	Michelle Gargar	01/12/2021		System Journal	Create Entries - PDIT Entry - 30/06/2021		10,158.71	7,567.18
30/06/2021	Michelle Gargar	01/12/2021		System Journal	Create Entries - Income Tax Expense - 30/06/2021		8,295.75	15,862.93
							15,862.93	15,862.93
Profit/Loss Allo	cation Account (49000)	!						
Profit/Loss All	ocation Account (49000)							
21/07/2020	SYSTEM	03/11/2021		System Journal	System Member Journals		1,728.34	1,728.34
21/07/2020	SYSTEM	03/11/2021		System Journal	System Member Journals		1,728.33	3,456.67
28/07/2020	SYSTEM	11/08/2020		System Journal	System Member Journals		(335.40)	3,121.27
17/08/2020	SYSTEM	04/11/2021		System Journal	System Member Journals		(3,402.75)	(281.48)
21/08/2020	SYSTEM	03/11/2021		System Journal	System Member Journals		1,728.34	1,446.86
21/08/2020	SYSTEM	03/11/2021		System Journal	System Member Journals		1,728.33	3,175.19
28/08/2020	SYSTEM	04/11/2021		System Journal	System Member Journals		(423.00)	2,752.19
21/09/2020	SYSTEM	03/11/2021		System Journal	System Member Journals		1,728.34	4,480.53
21/09/2020	SYSTEM	03/11/2021		System Journal	System Member Journals		1,728.33	6,208.86
28/09/2020	SYSTEM	04/11/2021		System Journal	System Member Journals		(423.00)	5,785.86
09/10/2020	SYSTEM	30/11/2021		System Journal	System Member Journals		48.14	5,834.00
21/10/2020	SYSTEM	03/11/2021		System Journal	System Member Journals		1,728.34	7,562.34
21/10/2020	SYSTEM	03/11/2021		System Journal	System Member Journals		1,728.33	9,290.67
28/10/2020	SYSTEM	04/11/2021		System Journal	System Member Journals		(423.00)	8,867.67
23/11/2020	SYSTEM	03/11/2021		System Journal	System Member Journals		1,728.34	10,596.01
23/11/2020	SYSTEM	03/11/2021		System Journal	System Member Journals		1,728.33	12,324.34
30/11/2020	SYSTEM	04/11/2021		System Journal	System Member Journals		(423.00)	11,901.34

For The Period 01 July 2020 - 30 June 2021

Transaction Date	Transaction Source	Processed Date	Last Modified By	Transaction Type	Description	Units	Amount \$	Balance \$
21/12/2020	SYSTEM	03/11/2021		System Journal	System Member Journals		1,728.34	13,629.68
21/12/2020	SYSTEM	03/11/2021		System Journal	System Member Journals		1,728.33	15,358.01
29/12/2020	SYSTEM	04/11/2021		System Journal	System Member Journals		(423.00)	14,935.01
21/01/2021	SYSTEM	03/11/2021		System Journal	System Member Journals		1,728.34	16,663.35
21/01/2021	SYSTEM	03/11/2021		System Journal	System Member Journals		1,728.33	18,391.68
28/01/2021	SYSTEM	04/11/2021		System Journal	System Member Journals		(423.00)	17,968.68
22/02/2021	SYSTEM	03/11/2021		System Journal	System Member Journals		2,125.00	20,093.68
22/02/2021	SYSTEM	03/11/2021		System Journal	System Member Journals		2,125.00	22,218.68
01/03/2021	SYSTEM	04/11/2021		System Journal	System Member Journals		(423.00)	21,795.68
22/03/2021	SYSTEM	03/11/2021		System Journal	System Member Journals		2,125.00	23,920.68
22/03/2021	SYSTEM	03/11/2021		System Journal	System Member Journals		2,125.00	26,045.68
29/03/2021	SYSTEM	04/11/2021		System Journal	System Member Journals		(423.00)	25,622.68
21/04/2021	SYSTEM	03/11/2021		System Journal	System Member Journals		2,125.00	27,747.68
21/04/2021	SYSTEM	03/11/2021		System Journal	System Member Journals		2,125.00	29,872.68
28/04/2021	SYSTEM	04/11/2021		System Journal	System Member Journals		(423.00)	29,449.68
21/05/2021	SYSTEM	03/11/2021		System Journal	System Member Journals		2,125.00	31,574.68
21/05/2021	SYSTEM	03/11/2021		System Journal	System Member Journals		2,125.00	33,699.68
28/05/2021	SYSTEM	04/11/2021		System Journal	System Member Journals		(423.00)	33,276.68
21/06/2021	SYSTEM	01/12/2021		System Journal	System Member Journals		651.63	33,928.31
21/06/2021	SYSTEM	01/12/2021		System Journal	System Member Journals		651.69	34,580.00
28/06/2021	SYSTEM	04/11/2021		System Journal	System Member Journals		(423.00)	34,157.00
30/06/2021	Michelle Gargar	01/12/2021		System Journal	Create Entries - Profit/Loss Allocation - 30/06/2021		86,005.00	120,162.00
30/06/2021	Michelle Gargar	01/12/2021		System Journal	Create Entries - Profit/Loss Allocation - 30/06/2021		39,202.46	159,364.46
30/06/2021	Michelle Gargar	01/12/2021		System Journal	Create Entries - Income Tax Expense Allocation - 30/06/2021		(8,535.96)	150,828.50
30/06/2021	Michelle Gargar	01/12/2021		System Journal	Create Entries - Income Tax Expense Allocation - 30/06/2021		(3,890.83)	146,937.67
							146,937.67	146,937.67

Opening Balance (50010)

Balance	Amount \$	Units	Description	Transaction Type	Last Modified By	Processed Date	Transaction Source	Transaction Date
					HADA00001A)	cumulation (SCH	ance) Schuch, Adam - Ac	(Opening Bala
(595,720.48)			Opening Balance				Opening Balance	01/07/2020
(623,563.56)	(27,843.08)		Close Period Journal	System Journal		01/11/2021	99625	01/07/2020
(623,563.56)	(27,843.08)							
					<u> HKAR00001A)</u>	cumulation (SCH	ance) Schuch, Karen - Ac	(Opening Bala
(259,143.18)			Opening Balance				Opening Balance	01/07/2020
(280,877.56)	(21,734.38)		Close Period Journal	System Journal		01/11/2021	99625	01/07/2020
(280,877.56)	(21,734.38)							
							5 <u>2420)</u>	ontributions (5
					<u>A00001A)</u>	ulation (SCHAD) Schuch, Adam - Accum	(Contributions)
(25,000.00)			Opening Balance				Opening Balance	01/07/2020
0.00	25,000.00		Close Period Journal	System Journal		01/11/2021	99625	01/07/2020
(2,033.34)	(2,033.34)		System Member Journals	System Journal		03/11/2021	SYSTEM	21/07/2020
(4,066.68)	(2,033.34)		System Member Journals	System Journal		03/11/2021	SYSTEM	21/08/2020
(6,100.02)	(2,033.34)		System Member Journals	System Journal		03/11/2021	SYSTEM	21/09/2020
(8,133.36)	(2,033.34)		System Member Journals	System Journal		03/11/2021	SYSTEM	21/10/2020
(10,166.70)	(2,033.34)		System Member Journals	System Journal		03/11/2021	SYSTEM	23/11/2020
(12,200.04)	(2,033.34)		System Member Journals	System Journal		03/11/2021	SYSTEM	21/12/2020
(14,233.38)	(2,033.34)		System Member Journals	System Journal		03/11/2021	SYSTEM	21/01/2021
(16,733.38)	(2,500.00)		System Member Journals	System Journal		03/11/2021	SYSTEM	22/02/2021
(19,233.38)	(2,500.00)		System Member Journals	System Journal		03/11/2021	SYSTEM	22/03/2021
(21,733.38)	(2,500.00)		System Member Journals	System Journal		03/11/2021	SYSTEM	21/04/2021
(24,233.38)	(2,500.00)		System Member Journals	System Journal		03/11/2021	SYSTEM	21/05/2021
(25,000.00)	(766.62)		System Member Journals	System Journal		01/12/2021	SYSTEM	21/06/2021
(25,000.00)	0.00							
					<u>R00001A)</u>	ulation (SCHKA) Schuch, Karen - Accum	(Contributions)
(24,343.90)			Opening Balance				Opening Balance	01/07/2020
0.00	24,343.90		Close Period Journal	System Journal		01/11/2021	99625	01/07/2020

Transaction Date	Transaction Source	Processed Date	Last Modified By	Transaction Type	Description	Units	Amount \$	Balance \$
21/07/2020	SYSTEM	03/11/2021		System Journal	System Member Journals		(2,033.33)	(2,033.33)
21/08/2020	SYSTEM	03/11/2021		System Journal	System Member Journals		(2,033.33)	(4,066.66)
21/09/2020	SYSTEM	03/11/2021		System Journal	System Member Journals		(2,033.33)	(6,099.99)
21/10/2020	SYSTEM	03/11/2021		System Journal	System Member Journals		(2,033.33)	(8,133.32)
23/11/2020	SYSTEM	03/11/2021		System Journal	System Member Journals		(2,033.33)	(10,166.65)
21/12/2020	SYSTEM	03/11/2021		System Journal	System Member Journals		(2,033.33)	(12,199.98)
21/01/2021	SYSTEM	03/11/2021		System Journal	System Member Journals		(2,033.33)	(14,233.31)
22/02/2021	SYSTEM	03/11/2021		System Journal	System Member Journals		(2,500.00)	(16,733.31)
22/03/2021	SYSTEM	03/11/2021		System Journal	System Member Journals		(2,500.00)	(19,233.31)
21/04/2021	SYSTEM	03/11/2021		System Journal	System Member Journals		(2,500.00)	(21,733.31)
21/05/2021	SYSTEM	03/11/2021		System Journal	System Member Journals		(2,500.00)	(24,233.31)
21/06/2021	SYSTEM	01/12/2021		System Journal	System Member Journals		(766.69)	(25,000.00)
							(656.10)	(25,000.00)
Share of Profit/((Share of Prof	(Loss) (53100) fit/(Loss)) Schuch, Adam	- Accumulation	(SCHADA00001A)					
01/07/2020	Opening Balance				Opening Balance			(13,084.46)
01/07/2020	99625	01/11/2021		System Journal	Close Period Journal		13,084.46	0.00
30/06/2021	Michelle Gargar	01/12/2021		System Journal	Create Entries - Profit/Loss Allocation - 30/06/2021		(86,005.00)	(86,005.00)
							(72,920.54)	(86,005.00)
(Share of Prof	fit/(Loss)) Schuch, Karen	- Accumulation	(SCHKAR00001A)					
01/07/2020	Opening Balance				Opening Balance			(5,709.65)
01/07/2020	99625	01/11/2021		System Journal	Close Period Journal		5,709.65	0.00
30/06/2021	Michelle Gargar	01/12/2021		System Journal	Create Entries - Profit/Loss Allocation - 30/06/2021		(39,202.46)	(39,202.46)
							(33,492.81)	(39,202.46)
Income Tax (53	<u>330)</u>							
(Income Tax)	Schuch, Adam - Accumu	lation (SCHADA	<u>\00001A)</u>					
01/07/2020	Opening Balance				Opening Balance			461.72

Transaction Date	Transaction Source	Processed Date	Last Modified By	Transaction Type	Description	Units	Amount \$	Balance \$
01/07/2020	99625	01/11/2021		System Journal	Close Period Journal		(461.72)	0.00
28/07/2020	SYSTEM	11/08/2020		System Journal	System Member Journals		(59.19)	(59.19)
28/08/2020	SYSTEM	04/11/2021		System Journal	System Member Journals		(74.65)	(133.84)
28/09/2020	SYSTEM	04/11/2021		System Journal	System Member Journals		(74.65)	(208.49)
09/10/2020	SYSTEM	30/11/2021		System Journal	System Member Journals		8.50	(199.99)
28/10/2020	SYSTEM	04/11/2021		System Journal	System Member Journals		(74.65)	(274.64)
30/11/2020	SYSTEM	04/11/2021		System Journal	System Member Journals		(74.65)	(349.29)
29/12/2020	SYSTEM	04/11/2021		System Journal	System Member Journals		(74.65)	(423.94)
28/01/2021	SYSTEM	04/11/2021		System Journal	System Member Journals		(74.65)	(498.59)
01/03/2021	SYSTEM	04/11/2021		System Journal	System Member Journals		(74.65)	(573.24)
29/03/2021	SYSTEM	04/11/2021		System Journal	System Member Journals		(74.65)	(647.89)
28/04/2021	SYSTEM	04/11/2021		System Journal	System Member Journals		(74.65)	(722.54)
28/05/2021	SYSTEM	04/11/2021		System Journal	System Member Journals		(74.65)	(797.19)
28/06/2021	SYSTEM	04/11/2021		System Journal	System Member Journals		(74.65)	(871.84)
30/06/2021	Michelle Gargar	01/12/2021		System Journal	Create Entries - Income Tax Expense Allocation - 30/06/2021		8,535.96	7,664.12
							7,202.40	7,664.12
<u>(Income Tax)</u>	Schuch, Karen - Accumu	ulation (SCHKAR	<u>R00001A)</u>					
01/07/2020	Opening Balance				Opening Balance			(122.31)
01/07/2020	99625	01/11/2021		System Journal	Close Period Journal		122.31	0.00
17/08/2020	SYSTEM	04/11/2021		System Journal	System Member Journals		(600.48)	(600.48)
30/06/2021	Michelle Gargar	01/12/2021		System Journal	Create Entries - Income Tax Expense Allocation - 30/06/2021		3,890.83	3,290.35
							3,412.66	3,290.35
Contributions 1	<u>ax (53800)</u>							
(Contributions	s Tax) Schuch, Adam - Ad	ccumulation (SC	HADA00001A)					
01/07/2020	Opening Balance				Opening Balance			3,750.01
01/07/2020	99625	01/11/2021		System Journal	Close Period Journal		(3,750.01)	0.00
21/07/2020	SYSTEM	03/11/2021		System Journal	System Member Journals		305.00	305.00
21/08/2020	SYSTEM	03/11/2021		System Journal	System Member Journals		305.00	610.00

For The Period 01 July 2020 - 30 June 2021

Transaction Date	Transaction Source	Processed Date	Last Modified By	Transaction Type	Description	Units Amount \$	Balance \$
21/09/2020	SYSTEM	03/11/2021		System Journal	System Member Journals	305.00	915.00
21/10/2020	SYSTEM	03/11/2021		System Journal	System Member Journals	305.00	1,220.00
23/11/2020	SYSTEM	03/11/2021		System Journal	System Member Journals	305.00	1,525.00
21/12/2020	SYSTEM	03/11/2021		System Journal	System Member Journals	305.00	1,830.00
21/01/2021	SYSTEM	03/11/2021		System Journal	System Member Journals	305.00	2,135.00
22/02/2021	SYSTEM	03/11/2021		System Journal	System Member Journals	375.00	2,510.00
22/03/2021	SYSTEM	03/11/2021		System Journal	System Member Journals	375.00	2,885.00
21/04/2021	SYSTEM	03/11/2021		System Journal	System Member Journals	375.00	3,260.00
21/05/2021	SYSTEM	03/11/2021		System Journal	System Member Journals	375.00	3,635.00
21/06/2021	SYSTEM	01/12/2021		System Journal	System Member Journals	114.99	3,749.99
						(0.02)	3,749.99
(Contributions	<u> Tax) Schuch, Karen - A</u>	ccumulation (SC	HKAR00001A)				
01/07/2020	Opening Balance				Opening Balance		3,651.63
01/07/2020	99625	01/11/2021		System Journal	Close Period Journal	(3,651.63)	0.00
21/07/2020	SYSTEM	03/11/2021		System Journal	System Member Journals	305.00	305.00
21/08/2020	SYSTEM	03/11/2021		System Journal	System Member Journals	305.00	610.00
21/09/2020	SYSTEM	03/11/2021		System Journal	System Member Journals	305.00	915.00
21/10/2020	SYSTEM	03/11/2021		System Journal	System Member Journals	305.00	1,220.00
23/11/2020	SYSTEM	03/11/2021		System Journal	System Member Journals	305.00	1,525.00
21/12/2020	SYSTEM	03/11/2021		System Journal	System Member Journals	305.00	1,830.00
21/01/2021	SYSTEM	03/11/2021		System Journal	System Member Journals	305.00	2,135.00
22/02/2021	SYSTEM	03/11/2021		System Journal	System Member Journals	375.00	2,510.00
22/03/2021	SYSTEM	03/11/2021		System Journal	System Member Journals	375.00	2,885.00
21/04/2021	SYSTEM	03/11/2021		System Journal	System Member Journals	375.00	3,260.00
21/05/2021	SYSTEM	03/11/2021		System Journal	System Member Journals	375.00	3,635.00
21/06/2021	SYSTEM	01/12/2021		System Journal	System Member Journals	115.00	3,750.00
						98.37	3,750.00

Life Insurance Premiums (53920)

(Life Insurance Premiums) Schuch, Adam - Accumulation (SCHADA00001A)

Transaction Date	Transaction Source	Processed Date	Last Modified By	Transaction Type	Description	Units	Amount \$	Balance \$
01/07/2020	Opening Balance				Opening Balance			6,029.65
01/07/2020	99625	01/11/2021		System Journal	Close Period Journal		(6,029.65)	0.00
28/07/2020	SYSTEM	11/08/2020		System Journal	System Member Journals		394.59	394.59
28/08/2020	SYSTEM	04/11/2021		System Journal	System Member Journals		497.65	892.24
28/09/2020	SYSTEM	04/11/2021		System Journal	System Member Journals		497.65	1,389.89
09/10/2020	SYSTEM	30/11/2021		System Journal	System Member Journals		(56.64)	1,333.25
28/10/2020	SYSTEM	04/11/2021		System Journal	System Member Journals		497.65	1,830.90
30/11/2020	SYSTEM	04/11/2021		System Journal	System Member Journals		497.65	2,328.55
29/12/2020	SYSTEM	04/11/2021		System Journal	System Member Journals		497.65	2,826.20
28/01/2021	SYSTEM	04/11/2021		System Journal	System Member Journals		497.65	3,323.85
01/03/2021	SYSTEM	04/11/2021		System Journal	System Member Journals		497.65	3,821.50
29/03/2021	SYSTEM	04/11/2021		System Journal	System Member Journals		497.65	4,319.15
28/04/2021	SYSTEM	04/11/2021		System Journal	System Member Journals		497.65	4,816.80
28/05/2021	SYSTEM	04/11/2021		System Journal	System Member Journals		497.65	5,314.45
28/06/2021	SYSTEM	04/11/2021		System Journal	System Member Journals		497.65	5,812.10
							(217.55)	5,812.10
(Life Insurance	<u>e Premiums) Schuch, Ka</u>	ren - Accumulat	tion (SCHKAR00001A)					
01/07/2020	Opening Balance				Opening Balance			4,789.85
01/07/2020	99625	01/11/2021		System Journal	Close Period Journal		(4,789.85)	0.00
17/08/2020	SYSTEM	04/11/2021		System Journal	System Member Journals		4,003.23	4,003.23
							(786.62)	4,003.23
ank Accounts	<u>(60400)</u>							
Cash at Bank	(MBL961826864)							
01/07/2020	Opening Balance				Opening Balance			93,688.25
07/07/2020	Bank Data Service	03/11/2021	kim@pamilyaaccounta nts.com.au	Bank Statement	FRANKLIN TEMPLET FT0003473626 50		4,295.63	97,983.88
09/07/2020	Bank Data Service	01/12/2021	michelle@pamilyaacco untants.com.au	Bank Statement	BPAY TO ASIC BP		(54.00)	97,929.88
09/07/2020	Bank Data Service	03/11/2021	kim@pamilyaaccounta nts.com.au	Bank Statement	MIML 1 85219 13693 50		4,405.17	102,335.05

Transaction Date	Transaction Source	Processed Date	Last Modified By	Transaction Type	Description	Units	Amount \$	Balance \$
09/07/2020	Bank Data Service	03/11/2021	kim@pamilyaaccounta nts.com.au	Bank Statement	MIML 1 85219 13695 50		6,389.84	108,724.89
09/07/2020	Bank Data Service	03/11/2021	kim@pamilyaaccounta nts.com.au	Bank Statement	TheMontgomeryFun 2026119 3935 50		21.24	108,746.13
10/07/2020	Bank Data Service	03/11/2021	kim@pamilyaaccounta nts.com.au	Bank Statement	PIMCO Funds 300136025 DVND 56		682.39	109,428.52
10/07/2020	Bank Data Service	03/11/2021	kim@pamilyaaccounta nts.com.au	Bank Statement	PIMCO Funds 300136025 DVND 56		917.65	110,346.17
10/07/2020	Bank Data Service	03/11/2021	kim@pamilyaaccounta nts.com.au	Bank Statement	RBC IST Distr aubqB26G00000886 DVND 56		379.05	110,725.22
10/07/2020	Bank Data Service	03/11/2021	kim@pamilyaaccounta nts.com.au	Bank Statement	RBC IST Distr aubqB26G000008C3 DVND 56		2,390.89	113,116.11
10/07/2020	Bank Data Service	03/11/2021	kim@pamilyaaccounta nts.com.au	Bank Statement	APNFM LTD CLRACC AREIT01814 Distrib 50		132.65	113,248.76
14/07/2020	Bank Data Service	03/11/2021	kim@pamilyaaccounta nts.com.au	Bank Statement	PLATINUM INVEST PIF 66760CPAMdis20 50		2,045.75	115,294.51
14/07/2020	Bank Data Service	03/11/2021	kim@pamilyaaccounta nts.com.au	Bank Statement	MAGELLAN MAGELLAN0000985429 50 [System Matched Income Data]		2,374.96	117,669.47
14/07/2020	Bank Data Service	03/11/2021	kim@pamilyaaccounta nts.com.au	Bank Statement	MAGELLAN MAGELLAN0000991660 50 [System Matched Income Data]		930.30	118,599.77
14/07/2020	Bank Data Service	03/11/2021	kim@pamilyaaccounta nts.com.au	Bank Statement	SGH SGH0000999258 50		82.69	118,682.46
14/07/2020	Bank Data Service	03/11/2021	kim@pamilyaaccounta nts.com.au	Bank Statement	FPSL DISTRIBUTIO FPL DI 400299351 50		140.73	118,823.19
15/07/2020	Bank Data Service	03/11/2021	kim@pamilyaaccounta nts.com.au	Bank Statement	JUNE 2020 IMS FEE DT		(3,142.37)	115,680.82
15/07/2020	Bank Data Service	03/11/2021	kim@pamilyaaccounta nts.com.au	Bank Statement	RBC IST Distr aubqB26G00000925 DVND 56		6,477.68	122,158.50
16/07/2020	Bank Data Service	03/11/2021	kim@pamilyaaccounta nts.com.au	Bank Statement	FIL RESPONSIBLE FIL0003480303 50 [System Matched Income Data]		2,878.58	125,037.08
21/07/2020	Bank Data Service	03/11/2021	kim@pamilyaaccounta nts.com.au	Bank Statement	CIVILCOSTIPT SUPER CONTRIBUTION 50		4,066.67	129,103.75
28/07/2020	Bank Data Service	07/08/2020	increaning	Bank Statement	ZURICH LIFE 8123057 39 13		(394.59)	128,709.16
31/07/2020	Bank Data Service	03/11/2021	kim@pamilyaaccounta nts.com.au	Bank Statement	MACQUARIE CMA INTEREST PAID INTR 73		4.94	128,714.10
07/08/2020	Bank Data Service	04/11/2021	michelle@pamilyaacco untants.com.au	Bank Statement	FPSL DISTRIBUTIO FPL DI 400299351 50		55.60	128,769.70
10/08/2020	Bank Data Service	04/11/2021	michelle@pamilyaacco untants.com.au	Bank Statement	APNFM LTD CLRACC AREIT01814 Distrib 50		132.65	128,902.35
17/08/2020	Bank Data Service	04/11/2021	michelle@pamilyaacco untants.com.au	Bank Statement	TAL Life Limited 1808502-A8253615 13		(4,003.23)	124,899.12

Transaction Date	Transaction Source	Processed Date	Last Modified By	Transaction Type	Description	Units	Amount \$	Balance \$
21/08/2020	Bank Data Service	03/11/2021	kim@pamilyaaccounta nts.com.au	Bank Statement	BPAY TO ASIC BP		(82.00)	124,817.12
21/08/2020	Bank Data Service	03/11/2021	kim@pamilyaaccounta nts.com.au	Bank Statement	CIVILCOSTIPT SUPER CONTRIBUTION 50		4,066.67	128,883.79
28/08/2020	Bank Data Service	04/11/2021	michelle@pamilyaacco untants.com.au	Bank Statement	ZURICH LIFE 8123057 39 13		(497.65)	128,386.14
31/08/2020	Bank Data Service	03/11/2021	kim@pamilyaaccounta nts.com.au	Bank Statement	MACQUARIE CMA INTEREST PAID INTR 73		5.49	128,391.63
04/09/2020	Bank Data Service	04/11/2021	michelle@pamilyaacco untants.com.au	Bank Statement	FPSL DISTRIBUTIO FPL DI 400299351 50		56.29	128,447.92
10/09/2020	Bank Data Service	04/11/2021	michelle@pamilyaacco untants.com.au	Bank Statement	APNFM LTD CLRACC AREIT01814 Distrib 50		132.65	128,580.57
14/09/2020	Bank Data Service	01/12/2021	michelle@pamilyaacco untants.com.au	Bank Statement	SPINV#2748 TAX & ACC DT		(3,245.00)	125,335.57
15/09/2020	Bank Data Service	09/11/2021	michelle@pamilyaacco untants.com.au	Bank Statement	SYD PREMIUM PYMT AUP20/00838741 50 (Auto reprocessed due to distribution entered / deleted on 30/06/2021)		82.72	125,418.29
18/09/2020	Bank Data Service	01/12/2021	michelle@pamilyaacco untants.com.au	Bank Statement	BPAY TO TAX OFFICE PAYMENTS BP		(1,083.00)	124,335.29
21/09/2020	Bank Data Service	03/11/2021	kim@pamilyaaccounta nts.com.au	Bank Statement	CIVILCOSTIPT SUPER CONTRIBUTION 50		4,066.67	128,401.96
28/09/2020	Bank Data Service	04/11/2021	michelle@pamilyaacco untants.com.au	Bank Statement	ZURICH LIFE 8123057 39 13		(497.65)	127,904.31
30/09/2020	Bank Data Service	03/11/2021	kim@pamilyaaccounta nts.com.au	Bank Statement	MACQUARIE CMA INTEREST PAID INTR 73		5.27	127,909.58
02/10/2020	Bank Data Service	03/11/2021	kim@pamilyaaccounta nts.com.au	Bank Statement	MIML 1 85219 13884 50 (Auto reprocessed due to distribution entered / deleted on 30/06/2021)		15,000.00	142,909.58
05/10/2020	Bank Data Service	09/11/2021	michelle@pamilyaacco untants.com.au	Bank Statement	PIMCO Funds 300136025 DVND 56		262.79	143,172.37
05/10/2020	Bank Data Service	09/11/2021	michelle@pamilyaacco untants.com.au	Bank Statement	PIMCO Funds 300136025 DVND 56		354.86	143,527.23
06/10/2020	Bank Data Service	03/11/2021	kim@pamilyaaccounta nts.com.au	Bank Statement	SGH SGH0002063736 50		36,954.17	180,481.40
07/10/2020	Bank Data Service	09/11/2021	michelle@pamilyaacco untants.com.au	Bank Statement	RBC IST Distr aubqB26G00000976 DVND 56 [System Matched Income Data]		55.49	180,536.89
07/10/2020	Bank Data Service	03/11/2021	kim@pamilyaaccounta nts.com.au	Bank Statement	Fundhost 2026119 4230 50		33,452.12	213,989.01
08/10/2020	Bank Data Service	04/11/2021	michelle@pamilyaacco untants.com.au	Bank Statement	FPSL DISTRIBUTIO FPL DI 400299351 50		56.86	214,045.87
09/10/2020	Bank Data Service	30/11/2021	michelle@pamilyaac	Bank Statement	DEPOSIT 95 - the client thinks this is an		56.64	214,102.51

Transaction Date	Transaction Source	Processed Date	Last Modified By	Transaction Type	Description	Units	Amount \$	Balance \$
			countants.com.au		insurance refund on an old policy			
12/10/2020	Bank Data Service	03/11/2021	kim@pamilyaaccounta nts.com.au	Bank Statement	FIDELITY GLOBAL EMERGING MARKETS DD		(25,000.00)	189,102.51
12/10/2020	Bank Data Service	03/11/2021	kim@pamilyaaccounta nts.com.au	Bank Statement	FRANKLIN GLOBAL GROWTH FUND -W CLASS DD		(25,000.00)	164,102.51
12/10/2020	Bank Data Service	03/11/2021	kim@pamilyaaccounta nts.com.au	Bank Statement	FPL WHOLESALE AP FPL DD 400200110 13		(40,000.00)	124,102.51
12/10/2020	Bank Data Service	03/11/2021	kim@pamilyaaccounta nts.com.au	Bank Statement	FPL WHOLESALE AP FPL DD 400319357 13		(20,000.00)	104,102.51
12/10/2020	Bank Data Service	09/11/2021	michelle@pamilyaacco untants.com.au	Bank Statement	FPL DISTRIBUTION FPL DI 400200110 50		112.74	104,215.25
12/10/2020	Bank Data Service	03/11/2021	kim@pamilyaaccounta nts.com.au	Bank Statement	APN Funds Manage AREIT01814 DD 13		(20,000.00)	84,215.25
12/10/2020	Bank Data Service	04/11/2021	michelle@pamilyaacco untants.com.au	Bank Statement	APNFM LTD CLRACC AREIT01814 Distrib 50		132.65	84,347.90
15/10/2020	Bank Data Service	03/11/2021	kim@pamilyaaccounta nts.com.au	Bank Statement	30 SEPTEMBER 2020 IMS FEE DT		(3,229.26)	81,118.64
21/10/2020	Bank Data Service	03/11/2021	kim@pamilyaaccounta nts.com.au	Bank Statement	CIVILCOSTIPT SUPER CONTRIBUTION 50		4,066.67	85,185.31
22/10/2020	Bank Data Service	03/11/2021	kim@pamilyaaccounta nts.com.au	Bank Statement	BT SWT C13882241 13		(30,000.00)	55,185.31
23/10/2020	Bank Data Service	04/11/2021	michelle@pamilyaacco untants.com.au	Bank Statement	FPL DISTRIBUTION FPL DI 400319357 50		522.41	55,707.72
28/10/2020	Bank Data Service	04/11/2021	michelle@pamilyaacco untants.com.au	Bank Statement	ZURICH LIFE 8123057 39 13		(497.65)	55,210.07
29/10/2020	Bank Data Service	01/12/2021	michelle@pamilyaacco untants.com.au	Bank Statement	IP PLACEMENT FEEINV#10033 DT		(1,476.00)	53,734.07
06/11/2020	Bank Data Service	04/11/2021	michelle@pamilyaacco untants.com.au	Bank Statement	FPSL DISTRIBUTIO FPL DI 400299351 50		56.95	53,791.02
10/11/2020	Bank Data Service	04/11/2021	michelle@pamilyaacco untants.com.au	Bank Statement	APNFM LTD CLRACC AREIT01814 Distrib 50		234.38	54,025.40
13/11/2020	Bank Data Service	04/11/2021	michelle@pamilyaacco untants.com.au	Bank Statement	FIL RESPONSIBLE FIL0003573864 50 [System Matched Income Data]		457.34	54,482.74
19/11/2020	Bank Data Service	09/11/2021	michelle@pamilyaacco untants.com.au	Bank Statement	MAGELLAN MAGELLAN0002113360 50 [System Matched Income Data]		1,103.79	55,586.53
23/11/2020	Bank Data Service	03/11/2021	kim@pamilyaaccounta nts.com.au	Bank Statement	CIVILCOSTIPT SUPER CONTRIBUTION 50		4,066.67	59,653.20
26/11/2020	Bank Data Service	09/11/2021	michelle@pamilyaacco untants.com.au	Bank Statement	FPL DISTRIBUTION FPL DI 400200110 50		3,261.42	62,914.62
30/11/2020	Bank Data Service	04/11/2021	michelle@pamilyaacco untants.com.au	Bank Statement	ZURICH LIFE 8123057 39 13		(497.65)	62,416.97

Transaction Date	Transaction Source	Processed Date	Last Modified By	Transaction Type	Description	Units	Amount \$	Balance \$
07/12/2020	Bank Data Service	04/11/2021	michelle@pamilyaacco untants.com.au	Bank Statement	FPSL DISTRIBUTIO FPL DI 400299351 50		57.28	62,474.25
10/12/2020	Bank Data Service	04/11/2021	michelle@pamilyaacco untants.com.au	Bank Statement	APNFM LTD CLRACC AREIT01814 Distrib 50		234.38	62,708.63
21/12/2020	Bank Data Service	03/11/2021	kim@pamilyaaccounta nts.com.au	Bank Statement	CIVILCOSTIPT SUPER CONTRIBUTION 50		4,066.67	66,775.30
29/12/2020	Bank Data Service	04/11/2021	michelle@pamilyaacco untants.com.au	Bank Statement	ZURICH LIFE 8123057 39 13		(497.65)	66,277.65
31/12/2020	Bank Data Service	03/11/2021	kim@pamilyaaccounta nts.com.au	Bank Statement	MACQUARIE CMA INTEREST PAID INTR 73		14.62	66,292.27
06/01/2021	Bank Data Service	09/11/2021	michelle@pamilyaacco untants.com.au	Bank Statement	PIMCO Funds 300136025 DVND 56		215.36	66,507.63
06/01/2021	Bank Data Service	09/11/2021	michelle@pamilyaacco untants.com.au	Bank Statement	PIMCO Funds 300136025 DVND 56		512.69	67,020.32
07/01/2021	Bank Data Service	09/11/2021	michelle@pamilyaacco untants.com.au	Bank Statement	INVESTORS MUTUAL Distribution IML00 50		559.30	67,579.62
11/01/2021	Bank Data Service	04/11/2021	michelle@pamilyaacco untants.com.au	Bank Statement	APNFM LTD CLRACC AREIT01814 Distrib 50		234.38	67,814.00
11/01/2021	Bank Data Service	04/11/2021	michelle@pamilyaacco untants.com.au	Bank Statement	FPL DISTRIBUTION FPL DI 400319357 50		157.16	67,971.16
11/01/2021	Bank Data Service	04/11/2021	michelle@pamilyaacco untants.com.au	Bank Statement	FPSL DISTRIBUTIO FPL DI 400299351 50		58.44	68,029.60
12/01/2021	Bank Data Service	04/11/2021	michelle@pamilyaacco untants.com.au	Bank Statement	MIML 1 85219 14077 50		78.22	68,107.82
13/01/2021	Bank Data Service	09/11/2021	michelle@pamilyaacco untants.com.au	Bank Statement	FPL DISTRIBUTION FPL DI 400200110 50		185.49	68,293.31
15/01/2021	Bank Data Service	03/11/2021	kim@pamilyaaccounta nts.com.au	Bank Statement	DECEMBER 2020 IMS FEE DT		(3,198.66)	65,094.65
15/01/2021	Bank Data Service	09/11/2021	michelle@pamilyaacco untants.com.au	Bank Statement	MAGELLAN MAGELLAN0002173602 50 [System Matched Income Data]		840.37	65,935.02
15/01/2021	Bank Data Service	09/11/2021	michelle@pamilyaacco untants.com.au	Bank Statement	RBC IST Distr aubqB26G000009D7 DVND 56		471.60	66,406.62
21/01/2021	Bank Data Service	03/11/2021	kim@pamilyaaccounta nts.com.au	Bank Statement	BPAY TO TAX OFFICE PAYMENTS BP		(1,314.00)	65,092.62
21/01/2021	Bank Data Service	03/11/2021	kim@pamilyaaccounta nts.com.au	Bank Statement	CIVILCOSTIPT SUPER CONTRIBUTION 50		4,066.67	69,159.29
28/01/2021	Bank Data Service	04/11/2021	michelle@pamilyaacco untants.com.au	Bank Statement	ZURICH LIFE 8123057 39 13		(497.65)	68,661.64
29/01/2021	Bank Data Service	03/11/2021	kim@pamilyaaccounta nts.com.au	Bank Statement	MACQUARIE CMA INTEREST PAID INTR 73		7.71	68,669.35
05/02/2021	Bank Data Service	04/11/2021		Bank Statement	FPSL DISTRIBUTIO FPL DI 400299351 50		58.99	68,728.34

Transaction Date	Transaction Source	Processed Date	Last Modified By	Transaction Type	Description	Units	Amount \$	Balance \$
			countants.com.au					
10/02/2021	Bank Data Service	04/11/2021	michelle@pamilyaacco untants.com.au	Bank Statement	APNFM LTD CLRACC AREIT01814 Distrib 50		234.38	68,962.72
22/02/2021	Bank Data Service	03/11/2021	kim@pamilyaaccounta nts.com.au	Bank Statement	CIVILCOSTIPT SUPER CONTRIBUTION 50		5,000.00	73,962.72
26/02/2021	Bank Data Service	03/11/2021	kim@pamilyaaccounta nts.com.au	Bank Statement	MACQUARIE CMA INTEREST PAID INTR 73		6.49	73,969.21
01/03/2021	Bank Data Service	04/11/2021	michelle@pamilyaacco untants.com.au	Bank Statement	ZURICH LIFE 8123057 39 13		(497.65)	73,471.56
05/03/2021	Bank Data Service	04/11/2021	michelle@pamilyaacco untants.com.au	Bank Statement	FPSL DISTRIBUTIO FPL DI 400299351 50		59.38	73,530.94
10/03/2021	Bank Data Service	04/11/2021	michelle@pamilyaacco untants.com.au	Bank Statement	APNFM LTD CLRACC AREIT01814 Distrib 50		234.38	73,765.32
22/03/2021	Bank Data Service	03/11/2021	kim@pamilyaaccounta nts.com.au	Bank Statement	CIVILCOSTIPT SUPER CONTRIBUTION 50		5,000.00	78,765.32
29/03/2021	Bank Data Service	04/11/2021	michelle@pamilyaacco untants.com.au	Bank Statement	ZURICH LIFE 8123057 39 13		(497.65)	78,267.67
31/03/2021	Bank Data Service	03/11/2021	kim@pamilyaaccounta nts.com.au	Bank Statement	MACQUARIE CMA INTEREST PAID INTR 73		7.67	78,275.34
07/04/2021	Bank Data Service	09/11/2021	michelle@pamilyaacco untants.com.au	Bank Statement	PIMCO Funds 300136025 DVND 56		17.18	78,292.52
08/04/2021	Bank Data Service	09/11/2021	michelle@pamilyaacco untants.com.au	Bank Statement	RBC IST Distr aubqB26G00000A08 DVND 56		1.99	78,294.51
12/04/2021	Bank Data Service	04/11/2021	michelle@pamilyaacco untants.com.au	Bank Statement	FIL RESPONSIBLE FIL0003690114 50		91.34	78,385.85
12/04/2021	Bank Data Service	04/11/2021	michelle@pamilyaacco untants.com.au	Bank Statement	FPL DISTRIBUTION FPL DI 400319357 50		155.47	78,541.32
12/04/2021	Bank Data Service	04/11/2021	michelle@pamilyaacco untants.com.au	Bank Statement	APNFM LTD CLRACC AREIT01814 Distrib 50		234.38	78,775.70
12/04/2021	Bank Data Service	04/11/2021	michelle@pamilyaacco untants.com.au	Bank Statement	FPSL DISTRIBUTIO FPL DI 400299351 50		172.41	78,948.11
13/04/2021	Bank Data Service	09/11/2021	michelle@pamilyaacco untants.com.au	Bank Statement	FPL DISTRIBUTION FPL DI 400200110 50		366.51	79,314.62
15/04/2021	Bank Data Service	03/11/2021	kim@pamilyaaccounta nts.com.au	Bank Statement	MARCH 2021 IMS FEE DT		(3,483.14)	75,831.48
16/04/2021	Bank Data Service	09/11/2021	michelle@pamilyaacco untants.com.au	Bank Statement	RBC IST Distr aubqB26G00000A62 DVND 56		170.24	76,001.72
21/04/2021	Bank Data Service	03/11/2021	kim@pamilyaaccounta nts.com.au	Bank Statement	CIVILCOSTIPT SUPER CONTRIBUTION 50		5,000.00	81,001.72
28/04/2021	Bank Data Service	04/11/2021	michelle@pamilyaacco untants.com.au	Bank Statement	ZURICH LIFE 8123057 39 13		(497.65)	80,504.07

Transaction Date	Transaction Source	Processed Date	Last Modified By	Transaction Type	Description	Units	Amount \$	Balance \$
30/04/2021	Bank Data Service	03/11/2021	kim@pamilyaaccounta nts.com.au	Bank Statement	MACQUARIE CMA INTEREST PAID INTR 73		7.78	80,511.85
10/05/2021	Bank Data Service	04/11/2021	michelle@pamilyaacco untants.com.au	Bank Statement	APNFM LTD CLRACC AREIT01814 Distrib 50		234.38	80,746.23
11/05/2021	Bank Data Service	04/11/2021	michelle@pamilyaacco untants.com.au	Bank Statement	FPSL DISTRIBUTIO FPL DI 400299351 50		175.11	80,921.34
21/05/2021	Bank Data Service	03/11/2021	kim@pamilyaaccounta nts.com.au	Bank Statement	CIVILCOSTIPT SUPER CONTRIBUTION 50		5,000.00	85,921.34
24/05/2021	Bank Data Service	03/11/2021	kim@pamilyaaccounta nts.com.au	Bank Statement	BPAY TO TAX OFFICE PAYMENTS BP		(1,642.00)	84,279.34
24/05/2021	Bank Data Service	03/11/2021	kim@pamilyaaccounta nts.com.au	Bank Statement	TRANSACT FUNDS TFR TO ASIC TD		(55.00)	84,224.34
28/05/2021	Bank Data Service	04/11/2021	michelle@pamilyaacco untants.com.au	Bank Statement	ZURICH LIFE 8123057 39 13		(497.65)	83,726.69
31/05/2021	Bank Data Service	03/11/2021	kim@pamilyaaccounta nts.com.au	Bank Statement	MACQUARIE CMA INTEREST PAID INTR 73		8.40	83,735.09
07/06/2021	Bank Data Service	04/11/2021	michelle@pamilyaacco untants.com.au	Bank Statement	FPSL DISTRIBUTIO FPL DI 400299351 50		173.41	83,908.50
10/06/2021	Bank Data Service	03/11/2021	kim@pamilyaaccounta nts.com.au	Bank Statement	BPAY TO TAX OFFICE PAYMENTS BP		(1,308.67)	82,599.83
10/06/2021	Bank Data Service	03/11/2021	kim@pamilyaaccounta nts.com.au	Bank Statement	BPAY TO TAX OFFICE PAYMENTS BP		(1,970.00)	80,629.83
10/06/2021	Bank Data Service	04/11/2021	michelle@pamilyaacco untants.com.au	Bank Statement	APNFM LTD CLRACC AREIT01814 Distrib 50		234.38	80,864.21
21/06/2021	Bank Data Service	01/12/2021	michelle@pamilyaacco untants.com.au	Bank Statement	CIVILCOSTIPT SUPER CONTRIBUTION 50		1,533.31	82,397.52
28/06/2021	Bank Data Service	04/11/2021	michelle@pamilyaacco untants.com.au	Bank Statement	ZURICH LIFE 8123057 39 13		(497.65)	81,899.87
30/06/2021	Bank Data Service	03/11/2021	kim@pamilyaaccounta nts.com.au	Bank Statement	MACQUARIE CMA INTEREST PAID INTR 73		8.16	81,908.03
						(*	11,780.22)	81,908.03
Distributions Re	<u>eceivable (61800)</u>							
<u>APN AREIT F</u>	<u>und (APN0008AU)</u>							
01/07/2020	Opening Balance				Opening Balance			132.65
10/07/2020	Bank Data Service	03/11/2021	kim@pamilyaaccounta nts.com.au	Bank Statement	APNFM LTD CLRACC AREIT01814 Distrib 50		(132.65)	0.00
30/06/2021	michelle@pamilyaacco untants.com.au	04/11/2021	michelle@pamilyaacco untants.com.au	General Journal	APN AREIT Fund Distribution Receivable		234.38	234.38
							101.73	234.38

Transaction Date	Transaction Source	Processed Date	Last Modified By	Transaction Type	Description	Units	Amount \$	Balance \$
Hyperion Sma	all Growth Companies Fur	nd (BNT0101Al	(r					
01/07/2020	Opening Balance				Opening Balance			6,477.68
15/07/2020	Bank Data Service	03/11/2021	kim@pamilyaaccounta nts.com.au	Bank Statement	RBC IST Distr aubqB26G00000925 DVND 56		(6,477.68)	0.00
30/06/2021	michelle@pamilyaacco untants.com.au	09/11/2021	michelle@pamilyaacco untants.com.au	General Journal	Hyperion Small Growth Companies Fund Distribution Receivable		5,140.06	5,140.06
							(1,337.62)	5,140.06
Bentham Glob	bal Income Fund (CSA003	<u>38AU10)</u>						
01/07/2020	Opening Balance				Opening Balance			140.73
14/07/2020	Bank Data Service	03/11/2021	kim@pamilyaaccounta nts.com.au	Bank Statement	FPSL DISTRIBUTIO FPL DI 400299351 50		(140.73)	0.00
30/06/2021	michelle@pamilyaacco untants.com.au	04/11/2021	michelle@pamilyaacco untants.com.au	General Journal	Bentham Global Income Fund Distribution Receivable		216.57	216.57
							75.84	216.57
Pimco Aust Be	ond Fund - Wholesale (E1	<u>FL0015AU)</u>						
01/07/2020	Opening Balance				Opening Balance			682.39
10/07/2020	Bank Data Service	03/11/2021	kim@pamilyaaccounta nts.com.au	Bank Statement	PIMCO Funds 300136025 DVND 56		(682.39)	0.00
30/06/2021	michelle@pamilyaacco untants.com.au	09/11/2021	michelle@pamilyaacco untants.com.au	General Journal	PIMCO Australian Bond Fund Distribution Receivable		16.34	16.34
							(666.05)	16.34
Pimco Global	Bond Fund - Wholesale (I	<u>ETL0018AU)</u>						
01/07/2020	Opening Balance				Opening Balance			917.65
10/07/2020	Bank Data Service	03/11/2021	kim@pamilyaaccounta nts.com.au	Bank Statement	PIMCO Funds 300136025 DVND 56		(917.65)	0.00
30/06/2021	michelle@pamilyaacco untants.com.au	09/11/2021	michelle@pamilyaacco untants.com.au	General Journal	PIMCO Global Bond Fund Distribution Receivable		43.63	43.63
							(874.02)	43.63
<u>SGH Ice (ETL</u>	<u>.0062AU)</u>							
01/07/2020	Opening Balance				Opening Balance			82.69
14/07/2020	Bank Data Service	03/11/2021	kim@pamilyaaccounta nts.com.au	Bank Statement	SGH SGH0000999258 50		(82.69)	0.00
			na.com.au				(82.69)	0.00

Transaction Date	Transaction Source	Processed Date	Last Modified By	Transaction Type	Description	Units A	mount \$	Balance \$
Fidelity Globa	I Emerging Markets Fund	(managed Fun	d) (FEMX.AX)					
30/06/2021	michelle@pamilyaacco untants.com.au	09/11/2021	michelle@pamilyaacco untants.com.au	General Journal	Fidelity Global Emerging Markets Fund Distribution Receivable		46.33	46.33
	untants.com.au		untants.com.au				46.33	46.33
The Montgom	nery Fund (FHT0030AU)							
01/07/2020	Opening Balance				Opening Balance			21.24
09/07/2020	Bank Data Service	03/11/2021	kim@pamilyaaccounta nts.com.au	Bank Statement	TheMontgomeryFun 2026119 3935 50		(21.24)	0.00
			holoomlaa				(21.24)	0.00
Fidelity Aust E	Equities Fund (FID0008AL	<u>(L</u>						
01/07/2020	Opening Balance				Opening Balance			2,878.58
16/07/2020	Bank Data Service	03/11/2021	kim@pamilyaaccounta nts.com.au	Bank Statement	FIL RESPONSIBLE FIL0003480303 50 [System Matched Income Data]	(2,	,878.58)	0.00
30/06/2021	michelle@pamilyaacco	04/11/2021	michelle@pamilyaacco	General Journal	Fidelity Australian Equities Fund Distribution	2	2,492.28	2,492.28
	untants.com.au		untants.com.au		Receivable	((386.30)	2,492.28
Franklin Glob	al Growth Fund-CI W (FR	<u>T0009AU)</u>						
01/07/2020	Opening Balance				Opening Balance			4,295.63
07/07/2020	Bank Data Service	03/11/2021	kim@pamilyaaccounta nts.com.au	Bank Statement	FRANKLIN TEMPLET FT0003473626 50	(4,	,295.63)	0.00
			no.oom.aa			(4,	,295.63)	0.00
Greencape W	/sale Broadcap Fund (HO	<u>W0034AU)</u>						
30/06/2021	michelle@pamilyaacco	09/11/2021	michelle@pamilyaacco	General Journal	Greencape Broadcap Fund Distribution Receivable	2	2,447.86	2,447.86
	untants.com.au		untants.com.au		Receivable	2	2,447.86	2,447.86
Investors Mut	ual Australian Share Fund	<u>d (IML0002AU)</u>						
01/07/2020	Opening Balance				Opening Balance			2,390.89
10/07/2020	Bank Data Service	03/11/2021	kim@pamilyaaccounta nts.com.au	Bank Statement	RBC IST Distr aubqB26G000008C3 DVND 56	(2,	,390.89)	0.00
30/06/2021	michelle@pamilyaacco	09/11/2021	michelle@pamilyaacco	General Journal	Investors mutual dist rec	2	2,398.67	2,398.67
	untants.com.au		untants.com.au				7.78	2,398.67
								2,000.07

Transaction Date	Transaction Source	Processed Date	Last Modified By	Transaction Type	Description	Units	Amount \$	Balance \$
IFP Global Fra	anchise (MAQ0404AU)							
01/07/2020	Opening Balance				Opening Balance			6,389.84
09/07/2020	Bank Data Service	03/11/2021	kim@pamilyaaccounta nts.com.au	Bank Statement	MIML 1 85219 13695 50		(6,389.84)	0.00
30/06/2021	michelle@pamilyaacco untants.com.au	09/11/2021	michelle@pamilyaacco untants.com.au	General Journal	IFP Global Franchise Fund Distribution Receivable		3,518.23	3,518.23
Arrowstreet G	lobal Equity Fund (MAQ0	<u>464AU)</u>					(2,871.61)	3,518.23
01/07/2020	Opening Balance				Opening Balance			4,405.17
09/07/2020	Bank Data Service	03/11/2021	kim@pamilyaaccounta nts.com.au	Bank Statement	MIML 1 85219 13693 50		(4,405.17)	0.00
30/06/2021	michelle@pamilyaacco untants.com.au	04/11/2021	michelle@pamilyaacco untants.com.au	General Journal	Arrowstreet Global Equity Fund Distribution Receivable		6,101.08	6,101.08
							1,695.91	6,101.08
Magellan Glob	<u>bal Fund (MGE0001AU)</u>							
01/07/2020	Opening Balance				Opening Balance			2,374.96
14/07/2020	Bank Data Service	03/11/2021	kim@pamilyaaccounta nts.com.au	Bank Statement	MAGELLAN MAGELLAN0000985429 50 [System Matched Income Data]		(2,374.96)	0.00
30/06/2021	michelle@pamilyaacco untants.com.au	09/11/2021	michelle@pamilyaacco untants.com.au	General Journal	Magellan Global Fund Distribution Receivable		1,153.55	1,153.55
							(1,221.41)	1,153.55
Magellan Infra	astructure Fd (MGE0002A	<u>U)</u>						
01/07/2020	Opening Balance				Opening Balance			930.30
14/07/2020	Bank Data Service	03/11/2021	kim@pamilyaaccounta nts.com.au	Bank Statement	MAGELLAN MAGELLAN0000991660 50 [System Matched Income Data]		(930.30)	0.00
30/06/2021	michelle@pamilyaacco untants.com.au	09/11/2021	michelle@pamilyaacco untants.com.au	General Journal	Magellan Infrastructure Fund Distribution Receivable		840.38	840.38
							(89.92)	840.38
Platinum Inter	mational Fund (PLA0002A	. <u>U1)</u>						
01/07/2020	Opening Balance				Opening Balance			2,045.75
14/07/2020	Bank Data Service	03/11/2021	kim@pamilyaaccounta nts.com.au	Bank Statement	PLATINUM INVEST PIF 66760CPAMdis20 50		(2,045.75)	0.00
30/06/2021	michelle@pamilyaacco untants.com.au	09/11/2021	michelle@pamilyaacco untants.com.au	General Journal	Platinum International Fund Distribution Receivable		1,555.10	1,555.10

Transaction Date	Transaction Source	Processed Date	Last Modified By	Transaction Type	Description	Units	Amount \$	Balance \$
							(490.65)	1,555.10
Pendal MicroC	Cap Opportunities Fund (I	<u>RFA0061AU1)</u>						
30/06/2021	michelle@pamilyaacco untants.com.au	09/11/2021	michelle@pamilyaacco untants.com.au	General Journal	Pendal MicroCap Opportunities Fund Distribution Receivable		4,296.56	4,296.56
							4,296.56	4,296.56
Resolution Car	p Glbl Prop Sec Fund (W	<u>'HT0015AU18)</u>						
01/07/2020	Opening Balance				Opening Balance			379.05
10/07/2020	Bank Data Service	03/11/2021	kim@pamilyaaccounta nts.com.au	Bank Statement	RBC IST Distr aubqB26G00000886 DVND 56		(379.05)	0.00
30/06/2021	michelle@pamilyaacco untants.com.au	09/11/2021	michelle@pamilyaacco untants.com.au	General Journal	Resolution Capital Global Property Securities Fund Distribution Receivable		193.66	193.66
							(185.39)	193.66
naged Investi	ments (Australian) (747	<u>00)</u>						
<u>APN AREIT Fι</u>	und (APN0008AU)							
01/07/2020	Opening Balance				Opening Balance	19,072.77		24,357.83
31/08/2020	SYSTEM	30/08/2020		System Journal	Revaluation - 27/08/2020 @ \$1.293900 (Exit) - 19,072.770000 Units on hand		320.43	24,678.26
30/09/2020	SYSTEM	29/09/2020		System Journal	Revaluation - 25/09/2020 @ \$1.333600 (Exit) - 19,072.770000 Units on hand		757.19	25,435.45
12/10/2020	Bank Data Service	03/11/2021	kim@pamilyaaccounta nts.com.au	Bank Statement	APN Funds Manage AREIT01814 DD 13	14,627.36	20,000.00	45,435.45
30/06/2021	Michelle Gargar	30/11/2021		System Journal	Revaluation - 30/06/2021 @ \$1.535200 (Custom) - 33,700.130000 Units on hand		6,300.99	51,736.44
						33,700.13	27,378.61	51,736.44
Hyperion Smal	Il Growth Companies Fur	<u>nd (BNT0101AL</u>	<u>(I</u>					
01/07/2020	Opening Balance				Opening Balance	11,844.72		56,662.76
31/08/2020	SYSTEM	30/08/2020		System Journal	Revaluation - 27/08/2020 @ \$4.812300 (Exit) - 11,844.717900 Units on hand		337.58	57,000.34
30/09/2020	SYSTEM	29/09/2020		System Journal	Revaluation - 28/09/2020 @ \$4.643800 (Exit) - 11,844.717900 Units on hand		(1,995.84)	55,004.50
30/06/2021	Michelle Gargar	30/11/2021		System Journal	Revaluation - 30/06/2021 @ \$5.428700 (Custom) - 11,844.717900 Units on hand		9,296.92	64,301.42
						11,844.72	7,638.66	64,301.42

Transaction Date	Transaction Source	Processed Date	Last Modified By	Transaction Type	Description	Units	Amount \$	Balance \$
01/07/2020	Opening Balance				Opening Balance	19,080.33		19,202.44
31/08/2020	SYSTEM	30/08/2020		System Journal	Revaluation - 26/08/2020 @ \$1.024000 (Exit) - 19,080.328200 Units on hand		335.82	19,538.26
30/09/2020	SYSTEM	29/09/2020		System Journal	Revaluation - 25/09/2020 @ \$1.025900 (Exit) - 19,080.328200 Units on hand		36.25	19,574.51
30/06/2021	Michelle Gargar	30/11/2021		System Journal	Revaluation - 30/06/2021 @ \$1.049800 (Custom) - 19,080.328200 Units on hand		456.02	20,030.53
						19,080.33	828.09	20,030.53
Pimco Aust Be	ond Fund - Wholesale (E	TL0015AU)						
01/07/2020	Opening Balance				Opening Balance	32,649.42		33,413.42
31/08/2020	SYSTEM	30/08/2020		System Journal	Revaluation - 27/08/2020 @ \$1.012600 (Exit) - 32,649.419600 Units on hand		(352.62)	33,060.80
30/09/2020	SYSTEM	29/09/2020		System Journal	Revaluation - 28/09/2020 @ \$1.020300 (Exit) - 32,649.419600 Units on hand		251.40	33,312.20
30/06/2021	Michelle Gargar	30/11/2021		System Journal	Revaluation - 30/06/2021 @ \$0.994400 (Custom) - 32,649.419600 Units on hand		(845.62)	32,466.58
						32,649.42	(946.84)	32,466.58
Pimco Global	Bond Fund - Wholesale	<u>(ETL0018AU)</u>						
01/07/2020	Opening Balance				Opening Balance	33,901.34		34,572.59
31/08/2020	SYSTEM	30/08/2020		System Journal	Revaluation - 27/08/2020 @ \$1.009700 (Exit) - 33,901.343500 Units on hand		(342.40)	34,230.19
30/09/2020	SYSTEM	29/09/2020		System Journal	Revaluation - 28/09/2020 @ \$1.015800 (Exit) - 33,901.343500 Units on hand		206.79	34,436.98
30/06/2021	Michelle Gargar	30/11/2021		System Journal	Revaluation - 30/06/2021 @ \$0.998400 (Custom) - 33,901.343500 Units on hand		(589.88)	33,847.10
						33,901.34	(725.49)	33,847.10
<u>SGH Ice (ETL</u>	<u>_0062AU)</u>							
01/07/2020	Opening Balance				Opening Balance	17,572.12		34,147.90
31/08/2020	SYSTEM	30/08/2020		System Journal	Revaluation - 27/08/2020 @ \$2.127600 (Exit) - 17,572.118900 Units on hand		3,238.54	37,386.44
30/09/2020	SYSTEM	29/09/2020		System Journal	Revaluation - 28/09/2020 @ \$2.111000 (Exit) - 17,572.118900 Units on hand		(291.70)	37,094.74
06/10/2020	Bank Data Service	03/11/2021	kim@pamilyaaccounta nts.com.au	Bank Statement	SGH SGH0002063736 50	(17,572.12)	(36,000.00)	1,094.74
06/10/2020	SYSTEM	03/11/2021		System Journal	Unrealised Gain writeback as at 06/10/2020		(1,094.74)	0.00
						0.00	(34,147.90)	0.00

Transaction Date	Transaction Source	Processed Date	Last Modified By	Transaction Type	Description	Units	Amount \$	Balance \$
Fidelity Global	I Emerging Markets Fund	I (managed Fun	<u>d) (FEMX.AX)</u>					
12/10/2020	Bank Data Service	03/11/2021	kim@pamilyaaccounta nts.com.au	Bank Statement	FIDELITY GLOBAL EMERGING MARKETS DD	1,245.54	25,000.00	25,000.00
30/06/2021	Michelle Gargar	30/11/2021	noioiniaa	System Journal	Revaluation - 30/06/2021 @ \$23.638500 (Custom) - 1,245.540000 Units on hand		4,442.70	29,442.70
						1,245.54	29,442.70	29,442.70
The Montgome	ery Fund (FHT0030AU)							
01/07/2020	Opening Balance				Opening Balance	24,784.85		32,133.56
31/08/2020	SYSTEM	30/08/2020		System Journal	Revaluation - 27/08/2020 @ \$1.354000 (Exit) - 24,784.853700 Units on hand		1,425.13	33,558.69
30/09/2020	SYSTEM	29/09/2020		System Journal	Revaluation - 25/09/2020 @ \$1.341900 (Exit) - 24,784.853700 Units on hand		(299.89)	33,258.80
07/10/2020	Bank Data Service	03/11/2021	kim@pamilyaaccounta nts.com.au	Bank Statement	Fundhost 2026119 4230 50	(24,784.85)	(36,000.00)	(2,741.20)
07/10/2020	SYSTEM	03/11/2021		System Journal	Unrealised Gain writeback as at 07/10/2020		2,741.20	0.00
						0.00	(32,133.56)	0.00
Fidelity Aust E	Equities Fund (FID0008AL	<u>U)</u>						
01/07/2020	Opening Balance				Opening Balance	1,793.96		58,556.65
31/08/2020	SYSTEM	30/08/2020		System Journal	Revaluation - 27/08/2020 @ \$32.954200 (Exit) - 1,793.960000 Units on hand		561.87	59,118.52
30/09/2020	SYSTEM	29/09/2020		System Journal	Revaluation - 28/09/2020 @ \$31.790800 (Exit) - 1,793.960000 Units on hand		(2,087.10)	57,031.42
30/06/2021	Michelle Gargar	30/11/2021		System Journal	Revaluation - 30/06/2021 @ \$39.031500 (Custom) - 1,793.960000 Units on hand		12,989.53	70,020.95
						1,793.96	11,464.30	70,020.95
Franklin Globa	al Growth Fund-CI W (FR	<u>T0009AU)</u>						
01/07/2020	Opening Balance				Opening Balance	35,823.82		71,282.24
31/08/2020	SYSTEM	30/08/2020		System Journal	Revaluation - 27/08/2020 @ \$2.008200 (Exit) - 35,823.820000 Units on hand		659.16	71,941.40
30/09/2020	SYSTEM	29/09/2020		System Journal	Revaluation - 28/09/2020 @ \$2.024400 (Exit) - 35,823.820000 Units on hand		580.34	72,521.74
12/10/2020	Bank Data Service	03/11/2021	kim@pamilyaaccounta nts.com.au	Bank Statement	FRANKLIN GLOBAL GROWTH FUND -W CLASS DD	11,693.17	25,000.00	97,521.74
30/06/2021	Michelle Gargar	30/11/2021		System Journal	Revaluation - 30/06/2021 @ \$2.421500 (Custom) - 47,516.990000 Units on hand		17,540.65	115,062.39

Transaction Date	Transaction Source	Processed Date	Last Modified By	Transaction Type	Description	Units	Amount \$	Balance \$
						47,516.99	43,780.15	115,062.39
Franklin Temp	bleton Multisec Bnd Fd W	(FRT0011AU)						
01/07/2020	Opening Balance				Opening Balance	27,056.27		25,146.10
31/08/2020	SYSTEM	30/08/2020		System Journal	Revaluation - 27/08/2020 @ \$0.923300 (Exit) - 27,056.270000 Units on hand		(165.05)	24,981.05
30/09/2020	SYSTEM	29/09/2020		System Journal	Revaluation - 28/09/2020 @ \$0.922300 (Exit) - 27,056.270000 Units on hand		(27.05)	24,954.00
30/06/2021	Michelle Gargar	30/11/2021		System Journal	Revaluation - 30/06/2021 @ \$0.927600 (Custom) - 27,056.270000 Units on hand		143.40	25,097.40
						27,056.27	(48.70)	25,097.40
Greencape Wa	sale Broadcap Fund (HO	<u>W0034AU)</u>						
01/07/2020	Opening Balance				Opening Balance	31,170.49		47,111.07
31/08/2020	SYSTEM	30/08/2020		System Journal	Revaluation - 27/08/2020 @ \$1.600300 (Exit) - 31,170.486000 Units on hand		2,771.06	49,882.13
30/09/2020	SYSTEM	29/09/2020		System Journal	Revaluation - 28/09/2020 @ \$1.560400 (Exit) - 31,170.486000 Units on hand		(1,243.70)	48,638.43
12/10/2020	Bank Data Service	03/11/2021	kim@pamilyaaccounta nts.com.au	Bank Statement	FPL WHOLESALE AP FPL DD 400200110 13	24,769.34	40,000.00	88,638.43
30/06/2021	Michelle Gargar	30/11/2021		System Journal	Revaluation - 30/06/2021 @ \$1.790400 (Custom) - 55,939.821600 Units on hand		11,516.23	100,154.66
						55,939.82	53,043.59	100,154.66
<u>Ardea Real Ou</u>	utcome Fund (HOW0098	<u>AU6)</u>						
12/10/2020	Bank Data Service	03/11/2021	kim@pamilyaaccounta nts.com.au	Bank Statement	FPL WHOLESALE AP FPL DD 400319357 13	20,479.21	20,000.00	20,000.00
30/06/2021	Michelle Gargar	30/11/2021		System Journal	Revaluation - 30/06/2021 @ \$0.946700 (Custom) - 20,479.213600 Units on hand		(612.33)	19,387.67
						20,479.21	19,387.67	19,387.67
Investors Mutu	ual Australian Share Fund	<u>d (IML0002AU)</u>						
01/07/2020	Opening Balance				Opening Balance	18,643.47		50,246.01
31/08/2020	SYSTEM	30/08/2020		System Journal	Revaluation - 27/08/2020 @ \$2.602800 (Exit) - 18,643.468700 Units on hand		(1,720.79)	48,525.22
30/09/2020	SYSTEM	29/09/2020		System Journal	Revaluation - 28/09/2020 @ \$2.569600 (Exit) - 18,643.468700 Units on hand		(618.96)	47,906.26
30/06/2021	Michelle Gargar	30/11/2021		System Journal	Revaluation - 30/06/2021 @ \$2.943000 (Custom) - 18,643.468700 Units on hand		6,961.47	54,867.73

Transaction Date	Transaction Source	Processed Date	Last Modified By	Transaction Type	Description	Units	Amount \$	Balance \$
						18,643.47	4,621.72	54,867.73
IFP Global Fra	anchise (MAQ0404AU)							
01/07/2020	Opening Balance				Opening Balance	25,178.89		60,031.51
31/08/2020	SYSTEM	30/08/2020		System Journal	Revaluation - 27/08/2020 @ \$2.186300 (Exit) - 25,178.890000 Units on hand		(4,982.90)	55,048.61
30/09/2020	SYSTEM	29/09/2020		System Journal	Revaluation - 28/09/2020 @ \$2.193600 (Exit) - 25,178.890000 Units on hand		183.80	55,232.41
30/06/2021	Michelle Gargar	30/11/2021		System Journal	Revaluation - 30/06/2021 @ \$2.438600 (Custom) - 25,178.890000 Units on hand		6,168.83	61,401.24
						25,178.89	1,369.73	61,401.24
Arrowstreet G	ilobal Equity Fund (MAQ	<u>0464AU)</u>						
01/07/2020	Opening Balance				Opening Balance	42,884.87		47,726.57
31/08/2020	SYSTEM	30/08/2020		System Journal	Revaluation - 27/08/2020 @ \$1.065400 (Exit) - 42,884.870000 Units on hand		(2,037.03)	45,689.54
30/09/2020	SYSTEM	29/09/2020		System Journal	Revaluation - 28/09/2020 @ \$1.064200 (Exit) - 42,884.870000 Units on hand		(51.46)	45,638.08
02/10/2020	Bank Data Service	03/11/2021	kim@pamilyaaccounta nts.com.au	Bank Statement	MIML 1 85219 13884 50 (Auto reprocessed due to distribution entered / deleted on 30/06/2021)	(14,318.44)	(16,988.83)	28,649.25
02/10/2020	SYSTEM	03/11/2021		System Journal	Unrealised Gain writeback as at 02/10/2020		1,065.63	29,714.88
30/06/2021	Michelle Gargar	30/11/2021		System Journal	Revaluation - 30/06/2021 @ \$1.164800 (Custom) - 28,566.430000 Units on hand		3,559.30	33,274.18
						28,566.43	(14,452.39)	33,274.18
Magellan Glol	bal Fund (MGE0001AU)							
01/07/2020	Opening Balance				Opening Balance	22,618.68		59,342.36
31/08/2020	SYSTEM	30/08/2020		System Journal	Revaluation - 26/08/2020 @ \$2.663700 (Exit) - 22,618.677400 Units on hand		907.01	60,249.37
30/09/2020	SYSTEM	29/09/2020		System Journal	Revaluation - 25/09/2020 @ \$2.609300 (Exit) - 22,618.677400 Units on hand		(1,230.46)	59,018.91
30/06/2021	Michelle Gargar	30/11/2021		System Journal	Revaluation - 30/06/2021 @ \$2.687600 (Custom) - 22,618.677400 Units on hand		1,771.05	60,789.96
						22,618.68	1,447.60	60,789.96
-	astructure Fd (MGE0002/	<u>4U)</u>						
01/07/2020	Opening Balance				Opening Balance	31,010.16		39,720.91
31/08/2020	SYSTEM	30/08/2020		System Journal	Revaluation - 26/08/2020 @ \$1.247900		(1,023.34)	38,697.57

Transaction Date	Transaction Source	Processed Date	Last Modified By	Transaction Type	Description	Units	Amount \$	Balance \$
					(Exit) - 31,010.155800 Units on hand			
30/09/2020	SYSTEM	29/09/2020		System Journal	Revaluation - 25/09/2020 @ \$1.246400 (Exit) - 31,010.155800 Units on hand		(46.51)	38,651.06
30/06/2021	Michelle Gargar	30/11/2021		System Journal	Revaluation - 30/06/2021 @ \$1.293700 (Custom) - 31,010.155800 Units on hand		1,466.78	40,117.84
						31,010.16	396.93	40,117.84
Platinum Inter	national Fund (PLA0002	<u>AU1)</u>						
01/07/2020	Opening Balance				Opening Balance	24,275.31		44,732.11
31/08/2020	SYSTEM	30/08/2020		System Journal	Revaluation - 26/08/2020 @ \$1.823200 (Exit) - 24,275.310000 Units on hand		(473.36)	44,258.75
30/09/2020	SYSTEM	29/09/2020		System Journal	Revaluation - 28/09/2020 @ \$1.804800 (Exit) - 24,275.310000 Units on hand		(446.67)	43,812.08
30/06/2021	Michelle Gargar	30/11/2021		System Journal	Revaluation - 30/06/2021 @ \$2.155300 (Custom) - 24,275.310000 Units on hand		8,508.50	52,320.58
						24,275.31	7,588.47	52,320.58
Pendal Micro	Cap Opportunities Fund (<u>RFA0061AU1)</u>						
22/10/2020	Bank Data Service	03/11/2021	kim@pamilyaaccounta nts.com.au	Bank Statement	BT SWT C13882241 13	8,906.57	30,000.00	30,000.00
30/06/2021	Michelle Gargar	30/11/2021		System Journal	Revaluation - 30/06/2021 @ \$4.106700 (Exit) - 8,906.570000 Units on hand		6,576.61	36,576.61
						8,906.57	36,576.61	36,576.61
Resolution Ca	ap Glbl Prop Sec Fund (V	<u>/HT0015AU18)</u>						
01/07/2020	Opening Balance				Opening Balance	26,551.96		41,028.09
31/08/2020	SYSTEM	30/08/2020		System Journal	Revaluation - 27/08/2020 @ \$1.589900 (Exit) - 26,551.962200 Units on hand		1,186.87	42,214.96
30/09/2020	SYSTEM	29/09/2020		System Journal	Revaluation - 28/09/2020 @ \$1.560500 (Exit) - 26,551.962200 Units on hand		(780.62)	41,434.34
30/06/2021	Michelle Gargar	30/11/2021		System Journal	Revaluation - 30/06/2021 @ \$1.856800 (Custom) - 26,551.962200 Units on hand		7,867.34	49,301.68
						26,551.96	8,273.59	49,301.68
nits in Listed I	<u>Unit Trusts (Australian)</u>	<u>(78200)</u>						
Sydney Airpor	rt - Units Fully Paid Staple	ed Securities Us	s Prohibited (SYD.AX)					
01/07/2020	Opening Balance				Opening Balance	450.00		2,551.50
31/08/2020	SYSTEM	30/08/2020		System Journal	Revaluation - 28/08/2020 @ \$5.510000 (System Price) - 450.000000 Units on hand		(72.00)	2,479.50

Transaction Date	Transaction Source	Processed Date	Last Modified By	Transaction Type	Description	Units	Amount \$	Balance \$
15/09/2020	Bank Data Service	09/11/2021	michelle@pamilyaacco untants.com.au	Bank Statement	SYD PREMIUM PYMT AUP20/00838741 50 (Auto reprocessed due to distribution entered / deleted on 30/06/2021)	(88.00)	(328.24)	2,151.26
15/09/2020	SYSTEM	09/11/2021		System Journal	Unrealised Gain writeback as at 15/09/2020		(156.64)	1,994.62
30/09/2020	SYSTEM	29/09/2020		System Journal	Revaluation - 29/09/2020 @ \$5.970000 (System Price) - 450.000000 Units on hand		207.00	2,201.62
30/06/2021	Michelle Gargar	30/11/2021		System Journal	Revaluation - 30/06/2021 @ \$5.790000 (System Price) - 362.000000 Units on hand		(105.64)	2,095.98
						362.00	(455.52)	2,095.98
GST Payable/Re	<u>efundable (84000)</u>							
GST Payable/	(Refundable (84000)							
01/07/2020	Opening Balance				Opening Balance			297.73
15/07/2020	Bank Data Service	03/11/2021	kim@pamilyaaccounta nts.com.au	Bank Statement	JUNE 2020 IMS FEE DT		214.25	511.98
18/09/2020	Bank Data Service	01/12/2021	michelle@pamilyaacco untants.com.au	Bank Statement	BPAY TO TAX OFFICE PAYMENTS BP		(297.00)	214.98
15/10/2020	Bank Data Service	03/11/2021	kim@pamilyaaccounta nts.com.au	Bank Statement	30 SEPTEMBER 2020 IMS FEE DT		220.18	435.16
29/10/2020	Bank Data Service	01/12/2021	michelle@pamilyaacco untants.com.au	Bank Statement	IP PLACEMENT FEEINV#10033 DT		100.64	535.80
15/01/2021	Bank Data Service	03/11/2021	kim@pamilyaaccounta nts.com.au		DECEMBER 2020 IMS FEE DT		218.09	753.89
15/04/2021	Bank Data Service	03/11/2021	kim@pamilyaaccounta nts.com.au	Bank Statement	MARCH 2021 IMS FEE DT		237.49 693.65	991.38 991.38
Income Tax Pay	able/Refundable (8500	<u>0)</u>					093.00	991.30
Income Tax P	ayable/Refundable (8500	<u>(00</u>						
01/07/2020	Opening Balance				Opening Balance			(1,049.67)
21/01/2021	Bank Data Service	03/11/2021	kim@pamilyaaccounta nts.com.au	Bank Statement	BPAY TO TAX OFFICE PAYMENTS BP		1,314.00	264.33
24/05/2021	Bank Data Service	03/11/2021	kim@pamilyaaccounta nts.com.au	Bank Statement	BPAY TO TAX OFFICE PAYMENTS BP		1,642.00	1,906.33
10/06/2021	Bank Data Service	03/11/2021	kim@pamilyaaccounta nts.com.au	Bank Statement	BPAY TO TAX OFFICE PAYMENTS BP		1,049.67	2,956.00
10/06/2021	Bank Data Service	03/11/2021	kim@pamilyaaccounta nts.com.au	Bank Statement	BPAY TO TAX OFFICE PAYMENTS BP		1,970.00	4,926.00

Transaction Date	Transaction Source	Processed Date	Last Modified By	Transaction Type	Description	Units	Amount \$	Balance \$
30/06/2021	michelle@pamilyaacco untants.com.au	01/12/2021		General Journal	bring in PAYG for Jun 21 as payable		1,642.00	6,568.00
30/06/2021	Michelle Gargar	01/12/2021		System Journal	Create Entries - Franking Credits Adjustment - 30/06/2021		2,012.24	8,580.24
30/06/2021	Michelle Gargar	01/12/2021		System Journal	Create Entries - Foreign Credits Adjustment - 30/06/2021		579.29	9,159.53
30/06/2021	Michelle Gargar	01/12/2021		System Journal	Create Entries - Income Tax Expense - 30/06/2021		(8,295.75)	863.78
							1,913.45	863.78
PAYG Payable	<u>(86000)</u>							
PAYG Payab	<u>le (86000)</u>							
01/07/2020	Opening Balance				Opening Balance			(1,380.00)
18/09/2020	Bank Data Service	01/12/2021	michelle@pamilyaacco untants.com.au	Bank Statement	BPAY TO TAX OFFICE PAYMENTS BP		1,380.00	0.00
30/06/2021	michelle@pamilyaacco untants.com.au	01/12/2021		General Journal	bring in PAYG for Jun 21 as payable		(1,642.00)	(1,642.00)
	unanto.oom.aa						(262.00)	(1,642.00)
Sundry Credito	<u>rs (88000)</u>							
Sundry Credit	<u>tors (88000)</u>							
01/07/2020	Opening Balance				Opening Balance			(54.00)
09/07/2020	Bank Data Service	01/12/2021	michelle@pamilyaacco	Bank Statement	BPAY TO ASIC BP		54.00	0.00
			untants.com.au				54.00	0.00
Deferred Tax Li	ability/Asset (89000)							
Deferred Tax	Liability/Asset (89000)							
01/07/2020	Opening Balance				Opening Balance			(3,572.01)
30/06/2021	Michelle Gargar	01/12/2021		System Journal	Create Entries - PDIT Entry - 30/06/2021		(10,158.71)	(13,730.72)
							(10,158.71)	(13,730.72)

SCHUCH FAMILY SUPERANNUATION FUND

ast Year	Code	Account Name	Units	Debits \$	Credits \$
	23800	Distributions Received		Ψ	Ψ
(1,923.50)	23800/APN0008AU	APN AREIT Fund			2,507.37
(6,630.79)	23800/BNT0101AU	Hyperion Small Growth Companies Fund			5,197.54
(618.57)	23800/CSA0038AU10	Bentham Global Income Fund			1,197.29
(958.13)	23800/ETL0015AU	Pimco Aust Bond Fund - Wholesale			494.49
(1,183.34)	23800/ETL0018AU	Pimco Global Bond Fund - Wholesale			928.36
(309.53)	23800/ETL0062AU	SGH Ice			
	23800/FEMX.AX	Fidelity Global Emerging Markets Fund (managed Fund)			46.33
(417.15)	23800/FHT0030AU	The Montgomery Fund			
(3,996.73)	23800/FID0008AU	Fidelity Aust Equities Fund			3,040.96
(4,295.63)	23800/FRT0009AU	Franklin Global Growth Fund-Cl W			
(25.04)	23800/FRT0011AU	Franklin Templeton Multisec Bnd Fd W			
(488.67)	23800/HOW0034AU	Greencape Wsale Broadcap Fund			6,374.02
	23800/HOW0098AU6	Ardea Real Outcome Fund			835.04
(3,145.50)	23800/IML0002AU	Investors Mutual Australian Share Fund			2,957.97
(6,389.84)	23800/MAQ0404AU	IFP Global Franchise			3,518.23
(4,603.90)	23800/MAQ0464AU	Arrowstreet Global Equity Fund			6,179.30
(2,374.96)	23800/MGE0001AU	Magellan Global Fund			2,257.34
(1,612.52)	23800/MGE0002AU	Magellan Infrastructure Fd			1,680.75
(2,045.75)	23800/PLA0002AU1	Platinum International Fund			1,555.10
	23800/RFA0061AU1	Pendal MicroCap Opportunities Fund			4,296.56
(175.50)	23800/SYD.AX	Sydney Airport - Units Fully Paid Stapled Securities Us Prohibited			0.00
(847.84)	23800/WHT0015AU18	Resolution Cap Glbl Prop Sec Fund			835.50
	24200	Contributions			
(25,000.00)	24200/SCHADA00001 A	(Contributions) Schuch, Adam - Accumulation			25,000.00
(24,343.90)	24200/SCHKAR00001 A	(Contributions) Schuch, Karen - Accumulation			25,000.00
10,466.19	24700	Changes in Market Values of Investments			95,817.03
	25000	Interest Received			

SCHUCH FAMILY SUPERANNUATION FUND

_ast Year	Code	Account Name	Units Debits	Credits
(381.15)	25000/MBL961826864	Cash at Bank	\$	\$ 76.53
5,022.50	30100	Accountancy Fees	2,475.00	
275.00	30200	Administration Costs	275.00	
259.00	30400	ATO Supervisory Levy	259.00	
495.00	30700	Auditor's Remuneration	495.00	
54.00	30800	ASIC Fees	137.00	
20.00	31500	Bank Charges		
	37500	Investment Expenses		
9,920.22	37500/00028	Investment Expenses	13,538.78	
	39000	Life Insurance Premiums		
6,029.65	39000/SCHADA00001 A	(Life Insurance Premiums) Schuch, Adam - Accumulation	5,812.10	
4,789.85	39000/SCHKAR00001 A	(Life Insurance Premiums) Schuch, Karen - Accumulation	4,003.23	
4,859.07	48500	Income Tax Expense	15,862.93	
49,577.46	49000	Profit/Loss Allocation Account	146,937.67	
	50010	Opening Balance		
(595,720.48)	50010/SCHADA00001 A	(Opening Balance) Schuch, Adam - Accumulation		623,563.56
(259,143.18)	50010/SCHKAR00001 A	(Opening Balance) Schuch, Karen - Accumulation		280,877.56
	52420	Contributions		
(25,000.00)	52420/SCHADA00001 A	(Contributions) Schuch, Adam - Accumulation		25,000.00
(24,343.90)	52420/SCHKAR00001 A	(Contributions) Schuch, Karen - Accumulation		25,000.00
	53100	Share of Profit/(Loss)		
(13,084.46)	53100/SCHADA00001 A	(Share of Profit/(Loss)) Schuch, Adam - Accumulation		86,005.00
(5,709.65)	53100/SCHKAR00001 A	(Share of Profit/(Loss)) Schuch, Karen - Accumulation		39,202.46
	53330	Income Tax		
461.72	53330/SCHADA00001 A	(Income Tax) Schuch, Adam - Accumulation	7,664.12	
(122.31)	53330/SCHKAR00001 A	(Income Tax) Schuch, Karen - Accumulation	3,290.35	
	53800	Contributions Tax		
3,750.01	53800/SCHADA00001 A	(Contributions Tax) Schuch, Adam - Accumulation	3,749.99	

SCHUCH FAMILY SUPERANNUATION FUND Trial Balance

Last Year	Code	Account Name	Units	Debits	Credits
3,651.63	53800/SCHKAR00001 A	(Contributions Tax) Schuch, Karen - Accumulation		\$ 3,750.00	\$
	53920	Life Insurance Premiums			
6,029.65	53920/SCHADA00001 A	(Life Insurance Premiums) Schuch, Adam - Accumulation		5,812.10	
4,789.85	53920/SCHKAR00001 A	(Life Insurance Premiums) Schuch, Karen - Accumulation		4,003.23	
	60400	Bank Accounts			
93,688.25	60400/MBL961826864	Cash at Bank		81,908.03	
	61800	Distributions Receivable			
132.65	61800/APN0008AU	APN AREIT Fund		234.38	
6,477.68	61800/BNT0101AU	Hyperion Small Growth Companies Fund		5,140.06	
140.73	61800/CSA0038AU10	Bentham Global Income Fund		216.57	
682.39	61800/ETL0015AU	Pimco Aust Bond Fund - Wholesale		16.34	
917.65	61800/ETL0018AU	Pimco Global Bond Fund - Wholesale		43.63	
82.69	61800/ETL0062AU	SGH Ice			0.00
	61800/FEMX.AX	Fidelity Global Emerging Markets Fund (managed Fund)		46.33	
21.24	61800/FHT0030AU	The Montgomery Fund			0.00
2,878.58	61800/FID0008AU	Fidelity Aust Equities Fund		2,492.28	
4,295.63	61800/FRT0009AU	Franklin Global Growth Fund-Cl W			0.00
0.00	61800/HOW0034AU	Greencape Wsale Broadcap Fund		2,447.86	
2,390.89	61800/IML0002AU	Investors Mutual Australian Share Fund		2,398.67	
6,389.84	61800/MAQ0404AU	IFP Global Franchise		3,518.23	
4,405.17	61800/MAQ0464AU	Arrowstreet Global Equity Fund		6,101.08	
2,374.96	61800/MGE0001AU	Magellan Global Fund		1,153.55	
930.30	61800/MGE0002AU	Magellan Infrastructure Fd		840.38	
2,045.75	61800/PLA0002AU1	Platinum International Fund		1,555.10	
	61800/RFA0061AU1	Pendal MicroCap Opportunities Fund		4,296.56	
379.05	61800/WHT0015AU18	Resolution Cap Glbl Prop Sec Fund		193.66	
	74700	Managed Investments (Australian)			
24,357.83	74700/APN0008AU	APN AREIT Fund	33,700.1300	51,736.44	

SCHUCH FAMILY SUPERANNUATION FUND

Last Year	Code	Account Name	Units	Debits	Credits
			44 044 7470	\$	\$
56,662.76	74700/BNT0101AU	Hyperion Small Growth Companies Fund	11,844.7179	64,301.42	
19,202.44	74700/CSA0038AU10	Bentham Global Income Fund	19,080.3282	20,030.53	
33,413.42	74700/ETL0015AU	Pimco Aust Bond Fund - Wholesale	32,649.4196	32,466.58	
34,572.59	74700/ETL0018AU	Pimco Global Bond Fund - Wholesale	33,901.3435	33,847.10	
34,147.90	74700/ETL0062AU	SGH Ice	0.0000		0.00
	74700/FEMX.AX	Fidelity Global Emerging Markets Fund (managed Fund)	1,245.5400	29,442.70	
32,133.56	74700/FHT0030AU	The Montgomery Fund	0.0000		0.00
58,556.65	74700/FID0008AU	Fidelity Aust Equities Fund	1,793.9600	70,020.95	
71,282.24	74700/FRT0009AU	Franklin Global Growth Fund-Cl W	47,516.9900	115,062.39	
25,146.10	74700/FRT0011AU	Franklin Templeton Multisec Bnd Fd W	27,056.2700	25,097.40	
47,111.07	74700/HOW0034AU	Greencape Wsale Broadcap Fund	55,939.8216	100,154.66	
	74700/HOW0098AU6	Ardea Real Outcome Fund	20,479.2136	19,387.67	
50,246.01	74700/IML0002AU	Investors Mutual Australian Share Fund	18,643.4687	54,867.73	
60,031.51	74700/MAQ0404AU	IFP Global Franchise	25,178.8900	61,401.24	
47,726.57	74700/MAQ0464AU	Arrowstreet Global Equity Fund	28,566.4300	33,274.18	
59,342.36	74700/MGE0001AU	Magellan Global Fund	22,618.6774	60,789.96	
39,720.91	74700/MGE0002AU	Magellan Infrastructure Fd	31,010.1558	40,117.84	
44,732.11	74700/PLA0002AU1	Platinum International Fund	24,275.3100	52,320.58	
	74700/RFA0061AU1	Pendal MicroCap Opportunities Fund	8,906.5700	36,576.61	
41,028.09	74700/WHT0015AU18	Resolution Cap Glbl Prop Sec Fund	26,551.9622	49,301.68	
	78200	Units in Listed Unit Trusts (Australian)			
2,551.50	78200/SYD.AX	Sydney Airport - Units Fully Paid Stapled Securities Us Prohibited	362.0000	2,095.98	
297.73	84000	GST Payable/Refundable		991.38	
(1,049.67)	85000	Income Tax Payable/Refundable		863.78	
(1,380.00)	86000	PAYG Payable			1,642.00
(54.00)	88000	Sundry Creditors			0.00
(3,572.01)	89000	Deferred Tax Liability/Asset			13,730.72

1,284,817.01 1,284,817.01

Current Year Profit/(Loss): 162,800.60