# **WORK PAPER INDEX**

Client: Raphael Charles Maguire Super Fund Period: 30<sup>th</sup> June 2020

**C - CLIENT INFORMATION** 

**N - NOTES ON JOB** 

**F - FINANCIAL REPORT** 

T - TAX RETURN

**W - WORKING PAPER** 

**S - SOURCE DOCUMENTS** 

**P - PRIOR YEAR** 

# **C - CLIENT INFORMATION**

# **N - NOTES ON JOB**

#### Subdivision of Land

- 1. We have divided both the lots into sub lots as per the m2 calculation given as on 01/07/2019 with the value that was outstanding as on 30/06/2019 (as there were development costs in the year 2018-19 after the purchase of lots).
- 2. Then, we have recorded all the costs to each lot in the same manner as per m2 calculation.
- 3. This way while recording the sale of SS Lot 3, the costs incurred for that property during sale settlement have only been recorded in that respective lot and not the total cost base.
- 4. Lastly, we have entered the valuation of each lot as on 30/06/2020.

**F - FINANCIAL REPORT** 

Financial statements and reports for the year ended 30 June 2020

**Raphael Charles Maguire Super Fund** 

Prepared for: Elizabeth Tysoe and Raphael Maguire



**Operating Statement** 

Statement of Financial Position

Notes to the Financial Statements

**Trustees Declaration** 

Statement of Taxable Income

**Members Statement** 

**Investment Summary** 

Market Movement

CGT Register

Investment Income

**Realised Capital Gains** 

**Unrealised Capital Gains** 

Trustee Minute / Resolution

**Trial Balance** 

#### Raphael Charles Maguire Super Fund Operating Statement

For the year ended 30 June 2020

| M |       | NORA<br>WEALTH<br>ACCOUNTANTS |
|---|-------|-------------------------------|
|   | V - V | ACCOUNTRATS                   |

| Income   |   | \$        | \$     |
|--|---|-----------|--------|
| Income   |   |           |        |
|  |   |           |        |
| Investment Income  |   |           |        |
| Interest Received  |   | 441       | 3,020  |
| Investment Gains   |   |           |        |
| Changes in Market Values                                     | 5 | 955,602   | 0      |
| Contribution Income  |   |           |        |
| Transfers In   |   | 90,983    | 2,425  |
| Personal Non Concessional                                    |   | 0         | 88     |
| Other Income   |   |           |        |
| Foreign Exchange Profits/ Losses                             |   | 0         | 60,099 |
| ATO Interest   |   | 0         | 1      |
| Total Income   | _ | 1,047,026 | 65,633 |
| Expenses   |   |           |        |
| Accountancy Fees   |   | 1,705     | 1,650  |
| Administration Costs   |   | 164       | 164    |
| ATO Supervisory Levy   |   | 259       | 259    |
| Auditor's Remuneration                                       |   | 330       | 330    |
|  |   | 2,458     | 2,403  |
| Member Payments  |   |           |        |
| Pensions Paid  |   | 80,000    | 60,094 |
| Total Expenses   | _ | 82,458    | 62,497 |
| Benefits accrued as a result of operations before income tax | _ | 964,568   | 3,135  |
| Income Tax Expense   |   | 12,888    | 0      |
| Benefits accrued as a result of operations                   | _ | 951,680   | 3,135  |

The accompanying notes form part of these financial statements.

Refer to compilation report

#### Raphael Charles Maguire Super Fund Statement of Financial Position

As at 30 June 2020

|   | Note | 2020      | 2019      |
|---|------|-----------|-----------|
|   |      | \$        | \$        |
| Assets  |      |           |           |
| Investments   |      |           |           |
| Real Estate Properties (Australian - Residential)                   | 2    | 2,520,000 | 1,659,877 |
| Shares in Listed Companies (Australian)                             | 3    | 14,139    | 0         |
| Total Investments   | -    | 2,534,139 | 1,659,877 |
| Other Assets  |      |           |           |
| ANZ ETrade A/c 76063  |      | 2         | 2         |
| Westpac DIY Super Working A/c 499544                                |      | 584       | 54        |
| Westpac eSaver A/c 506214   |      | 337,051   | 244,549   |
| Total Other Assets  | -    | 337,637   | 244,605   |
| Total Assets  | -    | 2,871,776 | 1,904,482 |
| Less:   |      |           |           |
| Liabilities   |      |           |           |
| GST Payable   |      | 2,887     | 161       |
| Income Tax Payable  |      | 12,888    | 0         |
| Total Liabilities   | -    | 15,775    | 161       |
| Net assets available to pay benefits                                | -    | 2,856,001 | 1,904,321 |
| Represented by:   |      |           |           |
| Liability for accrued benefits allocated to members' accounts       |      |           |           |
| Maguire, Raphael - Accumulation                                     |      | 1,267,942 | 777,612   |
| Maguire, Raphael - Pension (Account Based Pension)                  |      | 1,588,059 | 1,126,709 |
| Total Liability for accrued benefits allocated to members' accounts | =    | 2,856,001 | 1,904,321 |
|   |      |           |           |

The accompanying notes form part of these financial statements.

Refer to compilation report





#### Note 1: Summary of Significant Accounting Policies

The trustees have prepared the financial statements on the basis that the Superannuation Fund is a non-reporting entity because there are no users dependent on general purpose financial statements. The financial statements are therefore special purpose financial statements that have been prepared in order to meet the requirements of the Superannuation Industry (Supervision) Act 1993 and associated Regulations, the trust deed of the Fund and the needs of members.

1 WEALTH

The financial statements have been prepared on a cash basis and are based on historical costs, except for investments which have been measured at market value.

The following significant accounting policies, which are consistent with the policies applied in the previous period unless otherwise stated, have been adopted in the preparation of the financial statements.

The financial statements were authorised for issue by the Trustee(s).

#### a. Measurement of Investments

The Fund initially recognises:

- an investment when it controls the future economic benefits expected to flow from the asset. For financial assets, the trade date is considered to be the date on which control of the future economic benefits attributable to the asset passes to the Fund; and
- (ii) a financial liability on the date it becomes a party to the contractual provisions of the instrument.

Investments of the Fund have been measured at market value, which refers to the amount that a willing buyer could reasonably be expected to pay to acquire an asset from a willing seller if the following assumptions were made:

- that the buyer and the seller deal with each other at arm's length in relation to the sale;
- that the sale occurred after proper marketing of the asset; and
- that the buyer and the seller acted knowledgeably and prudentially in relation to the sale.

Market value has been determined as follows:

- (i) shares and other securities listed on the Australian Securities Exchange by reference to the relevant market quotations at the end of the reporting period;
- (ii) units in managed funds by reference to the unit redemption price at the end of the reporting period;
- (iii) fixed-interest securities by reference to the redemption price at the end of the reporting period;
- (iv) unlisted investments are stated at trustees' assessment based on estimated market value at balance date or where necessary, an external valuer's opinion; and
- (v) investment properties at the trustees' assessment of the market value or where necessary a qualified independent valuer's opinion at the end of reporting period.

Financial liabilities, such as trade creditors and other payables, are measured at the gross value of the outstanding balance at the end of the reporting period. The trustees have determined that the gross values of the Fund's financial liabilities is equivalent to their market values. Any remeasurement changes in the gross values of non-current financial liabilities (including liabilities for members' accrued benefits) are recognised in the operating statement in the periods in which they occur.

#### b. Cash and Cash Equivalents

Cash and cash equivalents include cash on hand and at call, deposits with banks and short-term, highly liquid investments that are readily convertible to cash and subject to an insignificant risk of change in value.

#### c. Revenue

Revenue is recognised to the extent that it is probable that the economic benefits will flow to the Fund and the revenue can be reliably measured. Revenue is recognised at the fair value of the consideration received or receivable.

#### Raphael Charles Maguire Super Fund Notes to the Financial Statements

For the year ended 30 June 2020

#### WEALTH ACCOUNTANTS

#### Interest revenue

Interest revenue is recognised in respect of fixed-interest securities, and cash and cash equivalent balances. Interest revenue is recognised upon receipt.

#### **Dividend revenue**

Dividend revenue is recognised when the dividend has been paid or, in the case of dividend reinvestment schemes, when the dividend is credited to the benefit of the fund.

#### **Rental revenue**

Rental revenue arising from operating leases on investment properties is recognised upon receipt.

#### **Distribution revenue**

Distributions from unit trusts and managed funds are recognised as at the date the unit value is quoted ex-distribution and if not received at the end of the reporting period, are reflected in the statement of financial position as a receivable at market value.

#### Remeasurement changes in market values

Remeasurement changes in the market values of assets are recognised as income and determined as the difference between the market value at year-end or consideration received (if sold during the year) and the market value as at the prior year-end or cost (if acquired during the period).

#### Contributions

Contributions and transfers in are recognised when the control and the benefits from the revenue have been attained and are recorded by the Fund, gross of any taxes, in the period to which they relate.

#### d. Liability for Accrued Benefits

The liability for accrued benefits represents the Fund's present obligation to pay benefits to members and beneficiaries, and has been calculated as the difference between the carrying amount of the assets and the carrying amount of the other payables and income tax liabilities as at the end of the reporting period.

#### e. Goods and Services Tax (GST)

Revenues, expenses and assets are recognised net of the amount of GST, except where the amount of GST incurred is not recoverable from the Australian Taxation Office (ATO).

The net amount of GST recoverable from, or payable to, the ATO is included with other receivables or other payables in the statement of financial position.

#### f. Critical Accounting Estimates and Judgements

The preparation of financial statements requires the trustees to make judgements, estimates and assumptions that affect the application of accounting policies and the reported amounts of assets and liabilities, income and expenses. Actual results may differ from these estimates.

Estimates and underlying assumptions are reviewed on an ongoing basis. Revisions to accounting estimates are recognised in the period in which the estimate is revised and in any future period affected.

# Note 2: Real Estate Properties (Australian - Residential)20202019\$\$\$BS Lot 1, Roleystone40,8810BS Lot 10, Roleystone40,8810

#### Raphael Charles Maguire Super Fund Notes to the Financial Statements

For the year ended 30 June 2020



| For the year ended 30 June 2020 |         |           |
|---------------------------------|---------|-----------|
| BS Lot 11, Roleystone           | 40,881  | 0         |
| BS Lot 12, Roleystone           | 40,881  | 0         |
| BS Lot 13, Roleystone           | 44,165  | 0         |
| BS Lot 14, Roleystone           | 44,165  | 0         |
| BS Lot 15, Roleystone           | 44,550  | 0         |
| BS Lot 16, Roleystone           | 41,999  | 0         |
| BS Lot 17, Roleystone           | 44,550  | 0         |
| BS Lot 2, Roleystone            | 40,881  | 0         |
| BS Lot 3, Roleystone            | 40,881  | 0         |
| BS Lot 4, Roleystone            | 40,881  | 0         |
| BS Lot 5, Roleystone            | 40,881  | 0         |
| BS Lot 6, Roleystone            | 40,881  | 0         |
| BS Lot 7, Roleystone            | 40,881  | 0         |
| BS Lot 8, Roleystone            | 40,881  | 0         |
| BS Lot 9, Roleystone            | 40,881  | 0         |
| Lot 3268                        | 0       | 155,875   |
| Lot 1352                        | 0       | 1,504,002 |
| SS Lot 1, Roleystone            | 160,000 | 0         |
| SS Lot 10, Roleystone           | 37,962  | 0         |
| SS Lot 11, Roleystone           | 37,962  | 0         |
| SS Lot 12, Roleystone           | 37,962  | 0         |
| SS Lot 13, Roleystone           | 37,962  | 0         |
| SS Lot 14, Roleystone           | 37,962  | 0         |
| SS Lot 15, Roleystone           | 37,962  | 0         |
| SS Lot 16, Roleystone           | 37,962  | 0         |
| SS Lot 17, Roleystone           | 46,313  | 0         |
| SS Lot 18, Roleystone           | 39,860  | 0         |
| SS Lot 19, Roleystone           | 42,011  | 0         |
| SS Lot 2, Roleystone            | 150,000 | 0         |
| SS Lot 20, Roleystone           | 42,011  | 0         |
| SS Lot 21, Roleystone           | 38,848  | 0         |
| SS Lot 22, Roleystone           | 38,848  | 0         |
| SS Lot 23, Roleystone           | 38,848  | 0         |
|                                 |         |           |

# Raphael Charles Maguire Super Fund Notes to the Financial Statements For the year ended 30 June 2020

| MM | WORA<br>WEALTH<br>ACCOUNTANTS |
|----|-------------------------------|
|----|-------------------------------|

| Inrealised Movements in Market Value           | 2020<br>\$ | 2019<br>\$ |
|--|------------|------------|
| Note 5: Changes in Market Values               |            |            |
|  | 337,637    | 244,605    |
|  |            |            |
| Westpac eSaver A/c 506214                      | 337,051    | 244,549    |
| Westpac DIY Super Working A/c 499544           | 584        | 54         |
| ANZ ETrade A/c 76063                           | 2          | 2          |
| anks   | 2020<br>\$ | 2019<br>\$ |
| ote 4: Banks and Term Deposits                 |            |            |
|  | 14,139     | C          |
| National Australia Bank Limited                | 14,139     | C          |
| National Australia Dank Limited                | \$         | \$         |
| ote 3: Shares in Listed Companies (Australian) | 2020       | 2019       |
|  | 2,520,003  | 1,659,877  |
| SS Lot 9, Roleystone                           | 32,647     | C          |
| SS Lot 8, Roleystone                           | 150,000    | С          |
| SS Lot 7, Roleystone                           | 150,000    | C          |
| SS Lot 6, Roleystone                           | 150,000    | C          |
| SS Lot 5, Roleystone                           | 150,000    | С          |
| SS Lot 4, Roleystone                           | 150,000    | С          |
| SS Lot 27, Roleystone                          | 43,530     | С          |
| SS Lot 26, Roleystone                          | 43,530     | С          |
| SS Lot 25, Roleystone                          | 41,252     | C          |
| SS Lot 24, Roleystone                          | 36,570     | C          |

|   | \$     | \$ |
|---|--------|----|
| Real Estate Properties (Australian - Residential)<br>BS Lot 1, Roleystone | 20,468 | 0  |
| BS Lot 10, Roleystone   | 20,468 | 0  |
| BS Lot 11, Roleystone   | 20,468 | 0  |
| BS Lot 12, Roleystone   | 20,468 | 0  |

#### Raphael Charles Maguire Super Fund Notes to the Financial Statements

For the year ended 30 June 2020



| BS Lot 13, Roleystone | 22,112   | 0 |
|-----------------------|----------|---|
| BS Lot 14, Roleystone | 22,112   | 0 |
| BS Lot 15, Roleystone | 22,305   | 0 |
| BS Lot 16, Roleystone | 21,028   | 0 |
| BS Lot 17, Roleystone | 22,305   | 0 |
| BS Lot 2, Roleystone  | 20,468   | 0 |
| BS Lot 3, Roleystone  | 20,468   | 0 |
| BS Lot 4, Roleystone  | 20,468   | 0 |
| BS Lot 5, Roleystone  | 20,468   | 0 |
| BS Lot 6, Roleystone  | 20,468   | 0 |
| BS Lot 7, Roleystone  | 20,468   | 0 |
| BS Lot 8, Roleystone  | 20,468   | 0 |
| BS Lot 9, Roleystone  | 20,468   | 0 |
| SS Lot 1, Roleystone  | 96,143   | 0 |
| SS Lot 10, Roleystone | (14,380) | 0 |
| SS Lot 11, Roleystone | (14,380) | 0 |
| SS Lot 12, Roleystone | (14,380) | 0 |
| SS Lot 13, Roleystone | (14,380) | 0 |
| SS Lot 14, Roleystone | (14,380) | 0 |
| SS Lot 15, Roleystone | (14,380) | 0 |
| SS Lot 16, Roleystone | (14,380) | 0 |
| SS Lot 17, Roleystone | (17,543) | 0 |
| SS Lot 18, Roleystone | (15,099) | 0 |
| SS Lot 19, Roleystone | (15,914) | 0 |
| SS Lot 2, Roleystone  | 97,658   | 0 |
| SS Lot 20, Roleystone | (15,914) | 0 |
| SS Lot 21, Roleystone | (14,715) | 0 |
| SS Lot 22, Roleystone | (14,715) | 0 |
| SS Lot 23, Roleystone | (14,715) | 0 |
| SS Lot 24, Roleystone | (13,852) | 0 |
| SS Lot 25, Roleystone | (15,626) | 0 |
| SS Lot 26, Roleystone | (16,489) | 0 |
| SS Lot 27, Roleystone | (16,489) | 0 |
|                       |          |   |

#### Raphael Charles Maguire Super Fund Notes to the Financial Statements

For the year ended 30 June 2020

**Changes in Market Values** 



(0)

| SS Lot 3, Roleystone  | (1,612)          | 0      |
|---|------------------|--------|
| SS Lot 4, Roleystone  | 97,658           | 0      |
| SS Lot 5, Roleystone  | 97,658           | 0      |
| SS Lot 6, Roleystone  | 97,658           | 0      |
| SS Lot 7, Roleystone  | 97,658           | 0      |
| SS Lot 8, Roleystone  | 97,658           | 0      |
| SS Lot 9, Roleystone  | (12,367)         | 0      |
|   | 751,859          | 0      |
| Shares in Listed Companies (Australian)<br>National Australia Bank Limited                    | 1,024            | 0      |
|   | 1,024            | 0      |
| Total Unrealised Movement   | 752,883          | (0)    |
| Realised Movements in Market Value  | 2020             | 2019   |
| Deal Fatata Decembra ( Assaultan - Dealdautici)   | \$               | \$     |
| Real Estate Properties (Australian - Residential)<br>SS Lot 3, Roleystone                     | 205,346          | 0      |
|   | 205,346          | 0      |
| Shares in Listed Companies (Australian)<br>Australia And New Zealand Banking Group<br>Limited | (31)             | 0      |
| Linitod   |                  |        |
| Commonwealth Bank Of Australia.   | 181              | 0      |
|   | 181<br>(541)     | 0<br>0 |
| Commonwealth Bank Of Australia.   |                  |        |
| Commonwealth Bank Of Australia.<br>Westpac Banking Corporation                                | (541)            | 0      |
| Commonwealth Bank Of Australia.<br>Westpac Banking Corporation                                | (541)<br>(2,235) | 0      |

Refer to compilation report

955,603

#### **Trustees Declaration**

The trustees have determined that the fund is not a reporting entity and that the special purpose financial statements should be prepared in accordance with the accounting policies described in Note 1 to the financial statements.

The trustees declare that:

- the financial statements and notes to the financial statements for the year ended 30 June 2020 present fairly, in all material respects, the financial position of the superannuation fund at 30 June 2020 and the results of its operations for the year ended on that date in accordance with the accounting policies described in Note 1 to the financial statements;
- (ii) the financial statements and notes to the financial statements have been prepared in accordance with the requirements of the trust deed; and
- (iii) the operation of the superannuation fund has been carried out in accordance with its trust deed and in compliance with the requirements of the Superannuation Industry (Supervision) Act 1993 and associated Regulations during the year ended 30 June 2020.

Specifically, the trustees declare that:

- in accordance with s120 of the Superannuation Industry (Supervision) Act 1993, no individual trustee has been or is a disqualified person;
- the fund has satisfactory title to all assets, all assets are unencumbered and free from charge as prescribed by s50 of the Superannuation Industry (Supervision) Act 1993 and reg13.14 of the Superannuation Industry (Supervision) Act 1994; and
- to the knowledge of the trustees, there have been no events or transactions subsequent to the balance date which could have a material impact on the fund. Where such events have occurred, the effect of such events has been accounted and noted in the fund's financial statements.

Signed in accordance with a resolution of the trustees by:

Elizabeth Tysoe

Trustee

Raphael Maguire

Trustee

Dated this ..... day of .....

#### Raphael Charles Maguire Super Fund Statement of Taxable Income

For the year ended 30 June 2020

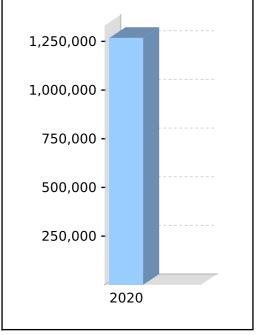


|  | 2020         |
|--|--------------|
|  | \$           |
| Benefits accrued as a result of operations | 964,568.00   |
| Less                                       |              |
| Non Taxable Transfer In                    | 90,983.00    |
| Increase in MV of investments              | 752,883.00   |
| Exempt current pension income              | 114,398.00   |
| Realised Accounting Capital Gains          | 202,719.00   |
|  | 1,160,983.00 |
| Add  |              |
| SMSF non deductible expenses               | 1,247.00     |
| Pension Payments                           | 80,000.00    |
| Net Capital Gains                          | 201,086.00   |
|  | 282,333.00   |
| SMSF Annual Return Rounding                | 2.00         |
| Taxable Income or Loss                     | 85,920.00    |
| Income Tax on Taxable Income or Loss       | 12,888.00    |
|  |              |
| CURRENT TAX OR REFUND                      | 12,888.00    |
| Supervisory Levy                           | 259.00       |
| AMOUNT DUE OR REFUNDABLE                   | 13,147.00    |

#### Raphael Charles Maguire 6 Dinghy Place OCEAN REEF, Western Australia, 6027, Australia

| Your Details               |                    | Nominated Beneficiaries | N/A       |
|----------------------------|--------------------|-------------------------|-----------|
| Date of Birth :            | Provided           | Vested Benefits         | 1,267,942 |
| Age:                       | 69                 | Total Death Benefit     | 1,267,942 |
| Tax File Number:           | Provided           |                         |           |
| Date Joined Fund:          | 05/06/2007         |                         |           |
| Service Period Start Date: | 05/06/2007         |                         |           |
| Date Left Fund:            |                    |                         |           |
| Member Code:               | MAGRAP00001A       |                         |           |
| Account Start Date         | 05/06/2007         |                         |           |
| Account Phase:             | Accumulation Phase |                         |           |
| Account Description:       | Accumulation       |                         |           |
|                            |                    |                         |           |

| Your Balance                                 |                    | Your Detailed Account Summary   |
|--|--------------------|---|
| Total Benefits Preservation Components       | 1,267,942          | Opening balance at 01/07/2019 777,6   |
| Preserved                                    | 90,983             | Increases to Member account during the period   |
| Unrestricted Non Preserved                   | 1,176,959          | Employer Contributions  |
| Restricted Non Preserved                     |                    | Personal Contributions (Concessional)   |
| <u>Tax Components</u><br>Tax Free<br>Taxable | 420,064<br>847,878 | Personal Contributions (Non Concessional)<br>Government Co-Contributions<br>Other Contributions |
| Investment Earnings Rate                     | 48%                | Proceeds of Insurance Policies<br>Transfers In 90,9<br>Net Earnings 412,2                       |
|  |                    | Internal Transfer In  |



| Your Detailed Account Summary                 |           |
|---|-----------|
|   | This Year |
| Opening balance at 01/07/2019                 | 777,612   |
| Increases to Member account during the period |           |
| Employer Contributions                        |           |
| Personal Contributions (Concessional)         |           |
| Personal Contributions (Non Concessional)     |           |
| Government Co-Contributions                   |           |
| Other Contributions                           |           |
| Proceeds of Insurance Policies                |           |
| Transfers In                                  | 90,983    |
| Net Earnings                                  | 412,235   |
| Internal Transfer In                          |           |
| Decreases to Member account during the period |           |
| Pensions Paid                                 |           |
| Contributions Tax                             |           |
| Income Tax                                    | 12,888    |
| No TFN Excess Contributions Tax               |           |
| Excess Contributions Tax                      |           |
| Refund Excess Contributions                   |           |
| Division 293 Tax                              |           |
| Insurance Policy Premiums Paid                |           |
| Management Fees                               |           |
| Member Expenses                               |           |
| Benefits Paid/Transfers Out                   |           |
| Superannuation Surcharge Tax                  |           |
| Internal Transfer Out                         |           |
| Closing balance at 30/06/2020                 | 1,267,942 |

#### Raphael Charles Maguire 6 Dinghy Place OCEAN REEF, Western Australia, 6027, Australia

| Your Details               |                       | Nominated Beneficiaries | N/A       |
|----------------------------|-----------------------|-------------------------|-----------|
| Date of Birth :            | Provided              | Vested Benefits         | 1,588,059 |
| Age:                       | 69                    | Total Death Benefit     | 1,588,059 |
| Tax File Number:           | Provided              |                         |           |
| Date Joined Fund:          | 05/06/2007            |                         |           |
| Service Period Start Date: | 05/06/2007            |                         |           |
| Date Left Fund:            |                       |                         |           |
| Member Code:               | MAGRAP00003P          |                         |           |
| Account Start Date         | 01/07/2012            |                         |           |
| Account Phase:             | Retirement Phase      |                         |           |
| Account Description:       | Account Based Pension |                         |           |
|                            |                       |                         |           |

| Your Balance                              |           | Your Detailed Account Summary                      |           |  |
|---|-----------|--|-----------|--|
| Total Benefits                            | 1,588,059 |  | This Year |  |
| Preservation Components                   |           | Opening balance at 01/07/2019                      | 1,126,709 |  |
| Preserved                                 |           | Increases to Member account during the p           | eriod     |  |
| Unrestricted Non Preserved                | 1,588,059 | Employer Contributions                             |           |  |
| Restricted Non Preserved                  |           | Personal Contributions (Concessional)              |           |  |
| Toy Componente                            |           | Personal Contributions (Non Concessional           | l)        |  |
| <u>Tax Components</u><br>Tax Free (5.64%) | 89,567    | Government Co-Contributions<br>Other Contributions |           |  |
| Taxable                                   | 1,498,493 | Proceeds of Insurance Policies                     |           |  |
| Investment Earnings Rate                  | 50%       | Transfers In                                       |           |  |
| r   |           | Net Earnings                                       | 541,350   |  |
|   |           | Internal Transfer In                               |           |  |
|   |           | Decreases to Member account during the             | period    |  |
| 1,500,000 -                               |           | Pensions Paid                                      | 80,000    |  |
|   |           | Contributions Tax                                  |           |  |
| 1,250,000 -                               |           | Income Tax   |           |  |
|   |           | No TFN Excess Contributions Tax                    |           |  |
| 1,000,000 -                               |           | Excess Contributions Tax                           |           |  |
|   |           | Refund Excess Contributions                        |           |  |
| 750,000 -                                 |           | Division 293 Tax                                   |           |  |

Insurance Policy Premiums Paid

Benefits Paid/Transfers Out

Superannuation Surcharge Tax

30/06/2020

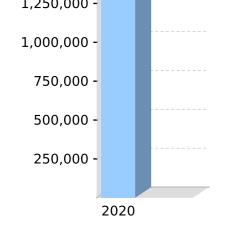
1,588,059

Management Fees

Member Expenses

Internal Transfer Out

Closing balance at



#### Raphael Charles Maguire Super Fund Investment Summary Report

As at 30 June 2020

|            | nt                                      | Units       | Market Price   | Market Value | Average Cost | Accounting Cost | Unrealised<br>Gain/(Loss) | Gain/<br>(Loss)% | Portfolio<br>Weight% |
|------------|---|-------------|----------------|--------------|--------------|-----------------|---------------------------|------------------|----------------------|
| Cash/Ban   | k Accounts                              |             |                |              |              |                 |                           |                  |                      |
|            | ANZ ETrade A/c 76063                    |             | 2.020000       | 2.02         | 2.02         | 2.02            |                           |                  | 0.00 %               |
|            | Westpac DIY Super Working<br>A/c 499544 |             | 583.770000     | 583.77       | 583.77       | 583.77          |                           |                  | 0.02 %               |
|            | Westpac eSaver A/c 506214               |             | 337,051.430000 | 337,051.43   | 337,051.43   | 337,051.43      |                           |                  | 11.74 %              |
|            |   |             |                | 337,637.22   |              | 337,637.22      |                           | 0.00 %           | 11.76 %              |
| Real Estat | e Properties ( Australian - Re          | esidential) |                |              |              |                 |                           |                  |                      |
| BS1        | BS Lot 1, Roleystone                    | 1.00        | 40,880.910000  | 40,880.91    | 20,413.23    | 20,413.23       | 20,467.68                 | 100.27 %         | 1.42 %               |
| BS10       | BS Lot 10, Roleystone                   | 1.00        | 40,880.910000  | 40,880.91    | 20,413.23    | 20,413.23       | 20,467.68                 | 100.27 %         | 1.42 %               |
| BS11       | BS Lot 11, Roleystone                   | 1.00        | 40,880.910000  | 40,880.91    | 20,413.23    | 20,413.23       | 20,467.68                 | 100.27 %         | 1.42 %               |
| BS12       | BS Lot 12, Roleystone                   | 1.00        | 40,880.910000  | 40,880.91    | 20,413.23    | 20,413.23       | 20,467.68                 | 100.27 %         | 1.42 %               |
| BS13       | BS Lot 13, Roleystone                   | 1.00        | 44,165.350000  | 44,165.35    | 22,053.26    | 22,053.26       | 22,112.09                 | 100.27 %         | 1.54 %               |
| BS14       | BS Lot 14, Roleystone                   | 1.00        | 44,165.350000  | 44,165.35    | 22,053.26    | 22,053.26       | 22,112.09                 | 100.27 %         | 1.54 %               |
| BS15       | BS Lot 15, Roleystone                   | 1.00        | 44,549.700000  | 44,549.70    | 22,245.16    | 22,245.16       | 22,304.54                 | 100.27 %         | 1.55 %               |
| BS16       | BS Lot 16, Roleystone                   | 1.00        | 41,999.020000  | 41,999.02    | 20,971.51    | 20,971.51       | 21,027.51                 | 100.27 %         | 1.46 %               |
| BS17       | BS Lot 17, Roleystone                   | 1.00        | 44,549.700000  | 44,549.70    | 22,245.14    | 22,245.14       | 22,304.56                 | 100.27 %         | 1.55 %               |
| BS2        | BS Lot 2, Roleystone                    | 1.00        | 40,880.910000  | 40,880.91    | 20,413.23    | 20,413.23       | 20,467.68                 | 100.27 %         | 1.42 %               |
| BS3        | BS Lot 3, Roleystone                    | 1.00        | 40,880.910000  | 40,880.91    | 20,413.23    | 20,413.23       | 20,467.68                 | 100.27 %         | 1.42 %               |
| BS4        | BS Lot 4, Roleystone                    | 1.00        | 40,880.910000  | 40,880.91    | 20,413.23    | 20,413.23       | 20,467.68                 | 100.27 %         | 1.42 %               |
| BS5        | BS Lot 5, Roleystone                    | 1.00        | 40,880.910000  | 40,880.91    | 20,413.23    | 20,413.23       | 20,467.68                 | 100.27 %         | 1.42 %               |
| BS6        | BS Lot 6, Roleystone                    | 1.00        | 40,880.910000  | 40,880.91    | 20,413.23    | 20,413.23       | 20,467.68                 | 100.27 %         | 1.42 %               |
| BS7        | BS Lot 7, Roleystone                    | 1.00        | 40,880.910000  | 40,880.91    | 20,413.23    | 20,413.23       | 20,467.68                 | 100.27 %         | 1.42 %               |
| BS8        | BS Lot 8, Roleystone                    | 1.00        | 40,880.910000  | 40,880.91    | 20,413.23    | 20,413.23       | 20,467.68                 | 100.27 %         | 1.42 %               |
| BS9        | BS Lot 9, Roleystone                    | 1.00        | 40,880.910000  | 40,880.91    | 20,413.23    | 20,413.23       | 20,467.68                 | 100.27 %         | 1.42 %               |
| SS1        | SS Lot 1, Roleystone                    | 1.00        | 160,000.000000 | 160,000.00   | 63,856.73    | 63,856.73       | 96,143.27                 | 150.56 %         | 5.57 %               |
| SS10       | SS Lot 10, Roleystone                   | 1.00        | 37,961.870000  | 37,961.87    | 52,341.59    | 52,341.59       | (14,379.72)               | (27.47) %        | 1.32 %               |
| SS11       | SS Lot 11, Roleystone                   | 1.00        | 37,961.870000  | 37,961.87    | 52,341.59    | 52,341.59       | (14,379.72)               | (27.47) %        | 1.32 %               |
| SS12       | SS Lot 12, Roleystone                   | 1.00        | 37,961.870000  | 37,961.87    | 52,341.59    | 52,341.59       | (14,379.72)               | (27.47) %        | 1.32 %               |

NORA WEALTH ACCOUNTANTS

#### Raphael Charles Maguire Super Fund Investment Summary Report

| Investme  | ent                             | Units  | Market Price   | Market Value | Average Cost | Accounting Cost | Unrealised<br>Gain/(Loss) | Gain/<br>(Loss)% | Portfolio<br>Weight% |
|-----------|---------------------------------|--------|----------------|--------------|--------------|-----------------|---------------------------|------------------|----------------------|
| SS13      | SS Lot 13, Roleystone           | 1.00   | 37,961.870000  | 37,961.87    | 52,341.60    | 52,341.60       | (14,379.73)               | (27.47) %        | 1.32 %               |
| SS14      | SS Lot 14, Roleystone           | 1.00   | 37,961.870000  | 37,961.87    | 52,341.60    | 52,341.60       | (14,379.73)               | (27.47) %        | 1.32 %               |
| SS15      | SS Lot 15, Roleystone           | 1.00   | 37,961.870000  | 37,961.87    | 52,341.60    | 52,341.60       | (14,379.73)               | (27.47) %        | 1.32 %               |
| SS16      | SS Lot 16, Roleystone           | 1.00   | 37,961.870000  | 37,961.87    | 52,341.60    | 52,341.60       | (14,379.73)               | (27.47) %        | 1.32 %               |
| SS17      | SS Lot 17, Roleystone           | 1.00   | 46,313.480000  | 46,313.48    | 63,856.73    | 63,856.73       | (17,543.25)               | (27.47) %        | 1.61 %               |
| SS18      | SS Lot 18, Roleystone           | 1.00   | 39,859.960000  | 39,859.96    | 54,958.69    | 54,958.69       | (15,098.73)               | (27.47) %        | 1.39 %               |
| SS19      | SS Lot 19, Roleystone           | 1.00   | 42,011.140000  | 42,011.14    | 57,924.71    | 57,924.71       | (15,913.57)               | (27.47) %        | 1.46 %               |
| SS2       | SS Lot 2, Roleystone            | 1.00   | 150,000.000000 | 150,000.00   | 52,341.61    | 52,341.61       | 97,658.39                 | 186.58 %         | 5.22 %               |
| SS20      | SS Lot 20, Roleystone           | 1.00   | 42,011.140000  | 42,011.14    | 57,924.71    | 57,924.71       | (15,913.57)               | (27.47) %        | 1.46 %               |
| SS21      | SS Lot 21, Roleystone           | 1.00   | 38,847.650000  | 38,847.65    | 53,562.91    | 53,562.91       | (14,715.26)               | (27.47) %        | 1.35 %               |
| SS22      | SS Lot 22, Roleystone           | 1.00   | 38,847.650000  | 38,847.65    | 53,562.91    | 53,562.91       | (14,715.26)               | (27.47) %        | 1.35 %               |
| SS23      | SS Lot 23, Roleystone           | 1.00   | 38,847.650000  | 38,847.65    | 53,562.91    | 53,562.91       | (14,715.26)               | (27.47) %        | 1.35 %               |
| SS24      | SS Lot 24, Roleystone           | 1.00   | 36,569.930000  | 36,569.93    | 50,422.42    | 50,422.42       | (13,852.49)               | (27.47) %        | 1.27 %               |
| SS25      | SS Lot 25, Roleystone           | 1.00   | 41,251.900000  | 41,251.90    | 56,877.88    | 56,877.88       | (15,625.98)               | (27.47) %        | 1.44 %               |
| SS26      | SS Lot 26, Roleystone           | 1.00   | 43,529.610000  | 43,529.61    | 60,018.35    | 60,018.35       | (16,488.74)               | (27.47) %        | 1.52 %               |
| SS27      | SS Lot 27, Roleystone           | 1.00   | 43,529.610000  | 43,529.61    | 60,018.36    | 60,018.36       | (16,488.75)               | (27.47) %        | 1.52 %               |
| SS4       | SS Lot 4, Roleystone            | 1.00   | 150,000.000000 | 150,000.00   | 52,341.61    | 52,341.61       | 97,658.39                 | 186.58 %         | 5.22 %               |
| SS5       | SS Lot 5, Roleystone            | 1.00   | 150,000.000000 | 150,000.00   | 52,341.61    | 52,341.61       | 97,658.39                 | 186.58 %         | 5.22 %               |
| SS6       | SS Lot 6, Roleystone            | 1.00   | 150,000.000000 | 150,000.00   | 52,341.61    | 52,341.61       | 97,658.39                 | 186.58 %         | 5.22 %               |
| SS7       | SS Lot 7, Roleystone            | 1.00   | 150,000.000000 | 150,000.00   | 52,341.61    | 52,341.61       | 97,658.39                 | 186.58 %         | 5.22 %               |
| SS8       | SS Lot 8, Roleystone            | 1.00   | 150,000.000000 | 150,000.00   | 52,341.61    | 52,341.61       | 97,658.39                 | 186.58 %         | 5.22 %               |
| SS9       | SS Lot 9, Roleystone            | 1.00   | 32,647.210000  | 32,647.21    | 45,013.77    | 45,013.77       | (12,366.56)               | (27.47) %        | 1.14 %               |
|           |                                 |        |                | 2,520,000.06 |              | 1,766,529.00    | 753,471.06                | 42.65 %          | 87.75 %              |
| Shares ir | n Listed Companies (Australiar  | ו)     |                |              |              |                 |                           |                  |                      |
| NAB.AX    | National Australia Bank Limited | 776.00 | 18.220000      | 14,138.72    | 16.90        | 13,114.86       | 1,023.86                  | 7.81 %           | 0.49 %               |
|           |                                 |        |                | 14,138.72    |              | 13,114.86       | 1,023.86                  | 7.81 %           | 0.49 %               |
|           |                                 |        |                | 2,871,776.00 |              | 2,117,281.08    | 754,494.92                | 35.64 %          | 100.00 %             |



As at 30 June 2020

|              |                   |                               |          |                                | Unrealised         |              | Realised  |               |                         | Total                       |  |
|--------------|-------------------|-------------------------------|----------|--------------------------------|--------------------|--------------|-----------|---------------|-------------------------|-----------------------------|--|
| Investment   | Date              | Description                   | Units    | Accounting<br>Cost<br>Movement | Market<br>Movement | Depreciation | Balance   | Consideration | Accounting<br>Cost Base | Accounting<br>Profit/(loss) |  |
| ANZ.AX - Aus | stralia And New   | Zealand Banking Group Limited |          |                                |                    |              |           |               |                         |                             |  |
|              | 17/03/2020        | Purchase                      | 600.00   | 10,734.59                      | 0.00               | 0.00         | 10,734.59 | 0.00          | 0.00                    | 0.00                        |  |
|              | 17/03/2020        | Disposal                      | (600.00) | (10,734.59)                    | 0.00               | 0.00         | 0.00      | 10,703.41     | 10,734.59               | (31.18)                     |  |
|              | 30/06/2020        |                               | 0.00     | 0.00                           | 0.00               | 0.00         | 0.00      | 10,703.41     | 10,734.59               | (31.18)                     |  |
| BS1 - BS Lot | 1, Roleystone     |                               |          |                                |                    |              |           |               |                         |                             |  |
|              | 01/07/2019        | Purchase                      | 1.00     | 18,628.84                      | 0.00               | 0.00         | 18,628.84 | 0.00          | 0.00                    | 0.00                        |  |
|              | 30/10/2019        | Instalment                    | 0.00     | 426.47                         | 0.00               | 0.00         | 19,055.31 | 0.00          | 0.00                    | 0.00                        |  |
|              | 14/01/2020        | Instalment                    | 0.00     | 12.45                          | 0.00               | 0.00         | 19,067.76 | 0.00          | 0.00                    | 0.00                        |  |
|              | 20/01/2020        | Instalment                    | 0.00     | 1,245.12                       | 0.00               | 0.00         | 20,312.88 | 0.00          | 0.00                    | 0.00                        |  |
|              | 20/01/2020        | Instalment                    | 0.00     | 46.70                          | 0.00               | 0.00         | 20,359.58 | 0.00          | 0.00                    | 0.00                        |  |
|              | 24/02/2020        | Instalment                    | 0.00     | 1.65                           | 0.00               | 0.00         | 20,361.23 | 0.00          | 0.00                    | 0.00                        |  |
|              | 13/05/2020        | Instalment                    | 0.00     | 52.00                          | 0.00               | 0.00         | 20,413.23 | 0.00          | 0.00                    | 0.00                        |  |
|              | 30/06/2020        | Revaluation                   | 0.00     | 0.00                           | 20,467.68          | 0.00         | 40,880.91 | 0.00          | 0.00                    | 0.00                        |  |
|              | 30/06/2020        |                               | 1.00     | 20,413.23                      | 20,467.68          | 0.00         | 40,880.91 | 0.00          | 0.00                    | 0.00                        |  |
| BS10 - BS Lo | ot 10, Roleystone | 9                             |          |                                |                    |              |           |               |                         |                             |  |
|              | 01/07/2019        | Purchase                      | 1.00     | 18,628.84                      | 0.00               | 0.00         | 18,628.84 | 0.00          | 0.00                    | 0.00                        |  |
|              | 30/10/2019        | Instalment                    | 0.00     | 426.47                         | 0.00               | 0.00         | 19,055.31 | 0.00          | 0.00                    | 0.00                        |  |
|              | 14/01/2020        | Instalment                    | 0.00     | 12.45                          | 0.00               | 0.00         | 19,067.76 | 0.00          | 0.00                    | 0.00                        |  |
|              | 20/01/2020        | Instalment                    | 0.00     | 1,245.12                       | 0.00               | 0.00         | 20,312.88 | 0.00          | 0.00                    | 0.00                        |  |
|              | 20/01/2020        | Instalment                    | 0.00     | 46.70                          | 0.00               | 0.00         | 20,359.58 | 0.00          | 0.00                    | 0.00                        |  |
|              | 24/02/2020        | Instalment                    | 0.00     | 1.65                           | 0.00               | 0.00         | 20,361.23 | 0.00          | 0.00                    | 0.00                        |  |
|              | 13/05/2020        | Instalment                    | 0.00     | 52.00                          | 0.00               | 0.00         | 20,413.23 | 0.00          | 0.00                    | 0.00                        |  |
|              | 30/06/2020        | Revaluation                   | 0.00     | 0.00                           | 20,467.69          | 0.00         | 40,880.92 | 0.00          | 0.00                    | 0.00                        |  |
|              | 30/06/2020        | Revaluation                   | 0.00     | 0.00                           | (0.01)             | 0.00         | 40,880.91 | 0.00          | 0.00                    | 0.00                        |  |
|              | 30/06/2020        |                               | 1.00     | 20,413.23                      | 20,467.68          | 0.00         | 40,880.91 | 0.00          | 0.00                    | 0.00                        |  |
| BS11 - BS Lo | ot 11, Roleystone | 9                             |          |                                |                    |              |           |               |                         |                             |  |
|              | 01/07/2019        | Purchase                      | 1.00     | 18,628.84                      | 0.00               | 0.00         | 18,628.84 | 0.00          | 0.00                    | 0.00                        |  |
|              | 30/10/2019        | Instalment                    | 0.00     | 426.47                         | 0.00               | 0.00         | 19,055.31 | 0.00          | 0.00                    | 0.00                        |  |
|              | 14/01/2020        | Instalment                    | 0.00     | 12.45                          | 0.00               | 0.00         | 19,067.76 | 0.00          | 0.00                    | 0.00                        |  |
|              | 20/01/2020        | Instalment                    | 0.00     | 1,245.12                       | 0.00               | 0.00         | 20,312.88 | 0.00          | 0.00                    | 0.00                        |  |
|              | 20/01/2020        | Instalment                    | 0.00     | 46.70                          | 0.00               | 0.00         | 20,359.58 | 0.00          | 0.00                    | 0.00                        |  |
|              | 24/02/2020        | Instalment                    | 0.00     | 1.65                           | 0.00               | 0.00         | 20,361.23 | 0.00          | 0.00                    | 0.00                        |  |
|              | 13/05/2020        | Instalment                    | 0.00     | 52.00                          | 0.00               | 0.00         | 20,413.23 | 0.00          | 0.00                    | 0.00                        |  |
|              | 30/06/2020        | Revaluation                   | 0.00     | 0.00                           | 20,467.69          | 0.00         | 40,880.92 | 0.00          | 0.00                    | 0.00                        |  |

|               |                  |             |       |                                | Unrealised         |              | Realised  |               |                         | Total                       |  |
|---------------|------------------|-------------|-------|--------------------------------|--------------------|--------------|-----------|---------------|-------------------------|-----------------------------|--|
| Investment    | Date             | Description | Units | Accounting<br>Cost<br>Movement | Market<br>Movement | Depreciation | Balance   | Consideration | Accounting<br>Cost Base | Accounting<br>Profit/(loss) |  |
|               | 30/06/2020       | Revaluation | 0.00  | 0.00                           | (0.01)             | 0.00         | 40,880.91 | 0.00          | 0.00                    | 0.00                        |  |
|               | 30/06/2020       |             | 1.00  | 20,413.23                      | 20,467.68          | 0.00         | 40,880.91 | 0.00          | 0.00                    | 0.00                        |  |
| BS12 - BS Lot | t 12, Roleystone |             |       |                                |                    |              |           |               |                         |                             |  |
|               | 01/07/2019       | Purchase    | 1.00  | 18,628.84                      | 0.00               | 0.00         | 18,628.84 | 0.00          | 0.00                    | 0.00                        |  |
|               | 30/10/2019       | Instalment  | 0.00  | 426.47                         | 0.00               | 0.00         | 19,055.31 | 0.00          | 0.00                    | 0.00                        |  |
|               | 14/01/2020       | Instalment  | 0.00  | 12.45                          | 0.00               | 0.00         | 19,067.76 | 0.00          | 0.00                    | 0.00                        |  |
|               | 20/01/2020       | Instalment  | 0.00  | 1,245.12                       | 0.00               | 0.00         | 20,312.88 | 0.00          | 0.00                    | 0.00                        |  |
|               | 20/01/2020       | Instalment  | 0.00  | 46.70                          | 0.00               | 0.00         | 20,359.58 | 0.00          | 0.00                    | 0.00                        |  |
|               | 24/02/2020       | Instalment  | 0.00  | 1.65                           | 0.00               | 0.00         | 20,361.23 | 0.00          | 0.00                    | 0.00                        |  |
|               | 13/05/2020       | Instalment  | 0.00  | 52.00                          | 0.00               | 0.00         | 20,413.23 | 0.00          | 0.00                    | 0.00                        |  |
|               | 30/06/2020       | Revaluation | 0.00  | 0.00                           | 20,467.69          | 0.00         | 40,880.92 | 0.00          | 0.00                    | 0.00                        |  |
|               | 30/06/2020       | Revaluation | 0.00  | 0.00                           | (0.01)             | 0.00         | 40,880.91 | 0.00          | 0.00                    | 0.00                        |  |
|               | 30/06/2020       |             | 1.00  | 20,413.23                      | 20,467.68          | 0.00         | 40,880.91 | 0.00          | 0.00                    | 0.00                        |  |
| BS13 - BS Lot | t 13, Roleystone | •           |       |                                |                    |              |           |               |                         |                             |  |
|               | 01/07/2019       | Purchase    | 1.00  | 20,125.51                      | 0.00               | 0.00         | 20,125.51 | 0.00          | 0.00                    | 0.00                        |  |
|               | 30/10/2019       | Instalment  | 0.00  | 460.74                         | 0.00               | 0.00         | 20,586.25 | 0.00          | 0.00                    | 0.00                        |  |
|               | 14/01/2020       | Instalment  | 0.00  | 13.45                          | 0.00               | 0.00         | 20,599.70 | 0.00          | 0.00                    | 0.00                        |  |
|               | 20/01/2020       | Instalment  | 0.00  | 1,345.15                       | 0.00               | 0.00         | 21,944.85 | 0.00          | 0.00                    | 0.00                        |  |
|               | 20/01/2020       | Instalment  | 0.00  | 50.45                          | 0.00               | 0.00         | 21,995.30 | 0.00          | 0.00                    | 0.00                        |  |
|               | 24/02/2020       | Instalment  | 0.00  | 1.78                           | 0.00               | 0.00         | 21,997.08 | 0.00          | 0.00                    | 0.00                        |  |
|               | 13/05/2020       | Instalment  | 0.00  | 56.18                          | 0.00               | 0.00         | 22,053.26 | 0.00          | 0.00                    | 0.00                        |  |
|               | 30/06/2020       | Revaluation | 0.00  | 0.00                           | 22,112.09          | 0.00         | 44,165.35 | 0.00          | 0.00                    | 0.00                        |  |
|               | 30/06/2020       |             | 1.00  | 22,053.26                      | 22,112.09          | 0.00         | 44,165.35 | 0.00          | 0.00                    | 0.00                        |  |
| BS14 - BS Lot | t 14, Roleystone |             |       |                                |                    |              |           |               |                         |                             |  |
|               | 01/07/2019       | Purchase    | 1.00  | 20,125.51                      | 0.00               | 0.00         | 20,125.51 | 0.00          | 0.00                    | 0.00                        |  |
|               | 30/10/2019       | Instalment  | 0.00  | 460.74                         | 0.00               | 0.00         | 20,586.25 | 0.00          | 0.00                    | 0.00                        |  |
|               | 14/01/2020       | Instalment  | 0.00  | 13.45                          | 0.00               | 0.00         | 20,599.70 | 0.00          | 0.00                    | 0.00                        |  |
|               | 20/01/2020       | Instalment  | 0.00  | 1,345.14                       | 0.00               | 0.00         | 21,944.84 | 0.00          | 0.00                    | 0.00                        |  |
|               | 20/01/2020       | Instalment  | 0.00  | 50.45                          | 0.00               | 0.00         | 21,995.29 | 0.00          | 0.00                    | 0.00                        |  |
|               | 24/02/2020       | Instalment  | 0.00  | 1.79                           | 0.00               | 0.00         | 21,997.08 | 0.00          | 0.00                    | 0.00                        |  |
|               | 13/05/2020       | Instalment  | 0.00  | 56.18                          | 0.00               | 0.00         | 22,053.26 | 0.00          | 0.00                    | 0.00                        |  |
|               | 30/06/2020       | Revaluation | 0.00  | 0.00                           | 22,112.10          | 0.00         | 44,165.36 | 0.00          | 0.00                    | 0.00                        |  |
|               | 30/06/2020       | Revaluation | 0.00  | 0.00                           | (0.01)             | 0.00         | 44,165.35 | 0.00          | 0.00                    | 0.00                        |  |



|               |                  |             |       |                                | Unrealised         |              |           |               | Realised                |                             | Total |  |
|---------------|------------------|-------------|-------|--------------------------------|--------------------|--------------|-----------|---------------|-------------------------|-----------------------------|-------|--|
| Investment    | Date             | Description | Units | Accounting<br>Cost<br>Movement | Market<br>Movement | Depreciation | Balance   | Consideration | Accounting<br>Cost Base | Accounting<br>Profit/(loss) |       |  |
|               | 30/06/2020       |             | 1.00  | 22,053.26                      | 22,112.09          | 0.00         | 44,165.35 | 0.00          | 0.00                    | 0.00                        |       |  |
| BS15 - BS Lot | t 15, Roleystone |             |       |                                |                    |              |           |               |                         |                             |       |  |
|               | 01/07/2019       | Purchase    | 1.00  | 20,300.65                      | 0.00               | 0.00         | 20,300.65 | 0.00          | 0.00                    | 0.00                        |       |  |
|               | 30/10/2019       | Instalment  | 0.00  | 464.75                         | 0.00               | 0.00         | 20,765.40 | 0.00          | 0.00                    | 0.00                        |       |  |
|               | 14/01/2020       | Instalment  | 0.00  | 13.57                          | 0.00               | 0.00         | 20,778.97 | 0.00          | 0.00                    | 0.00                        |       |  |
|               | 20/01/2020       | Instalment  | 0.00  | 1,356.85                       | 0.00               | 0.00         | 22,135.82 | 0.00          | 0.00                    | 0.00                        |       |  |
|               | 20/01/2020       | Instalment  | 0.00  | 50.89                          | 0.00               | 0.00         | 22,186.71 | 0.00          | 0.00                    | 0.00                        |       |  |
|               | 24/02/2020       | Instalment  | 0.00  | 1.80                           | 0.00               | 0.00         | 22,188.51 | 0.00          | 0.00                    | 0.00                        |       |  |
|               | 13/05/2020       | Instalment  | 0.00  | 56.65                          | 0.00               | 0.00         | 22,245.16 | 0.00          | 0.00                    | 0.00                        |       |  |
|               | 30/06/2020       | Revaluation | 0.00  | 0.00                           | 22,304.55          | 0.00         | 44,549.71 | 0.00          | 0.00                    | 0.00                        |       |  |
|               | 30/06/2020       | Revaluation | 0.00  | 0.00                           | (0.01)             | 0.00         | 44,549.70 | 0.00          | 0.00                    | 0.00                        |       |  |
|               | 30/06/2020       |             | 1.00  | 22,245.16                      | 22,304.54          | 0.00         | 44,549.70 | 0.00          | 0.00                    | 0.00                        |       |  |
| BS16 - BS Lot | t 16, Roleystone |             |       |                                |                    |              |           |               |                         |                             |       |  |
|               | 01/07/2019       | Purchase    | 1.00  | 19,138.34                      | 0.00               | 0.00         | 19,138.34 | 0.00          | 0.00                    | 0.00                        |       |  |
|               | 30/10/2019       | Instalment  | 0.00  | 438.14                         | 0.00               | 0.00         | 19,576.48 | 0.00          | 0.00                    | 0.00                        |       |  |
|               | 14/01/2020       | Instalment  | 0.00  | 12.79                          | 0.00               | 0.00         | 19,589.27 | 0.00          | 0.00                    | 0.00                        |       |  |
|               | 20/01/2020       | Instalment  | 0.00  | 1,279.15                       | 0.00               | 0.00         | 20,868.42 | 0.00          | 0.00                    | 0.00                        |       |  |
|               | 20/01/2020       | Instalment  | 0.00  | 47.98                          | 0.00               | 0.00         | 20,916.40 | 0.00          | 0.00                    | 0.00                        |       |  |
|               | 24/02/2020       | Instalment  | 0.00  | 1.70                           | 0.00               | 0.00         | 20,918.10 | 0.00          | 0.00                    | 0.00                        |       |  |
|               | 13/05/2020       | Instalment  | 0.00  | 53.41                          | 0.00               | 0.00         | 20,971.51 | 0.00          | 0.00                    | 0.00                        |       |  |
|               | 30/06/2020       | Revaluation | 0.00  | 0.00                           | 21,027.52          | 0.00         | 41,999.03 | 0.00          | 0.00                    | 0.00                        |       |  |
|               | 30/06/2020       | Revaluation | 0.00  | 0.00                           | (0.01)             | 0.00         | 41,999.02 | 0.00          | 0.00                    | 0.00                        |       |  |
|               | 30/06/2020       |             | 1.00  | 20,971.51                      | 21,027.51          | 0.00         | 41,999.02 | 0.00          | 0.00                    | 0.00                        |       |  |
| 3S17 - BS Lot | t 17, Roleystone |             |       |                                |                    |              |           |               |                         |                             |       |  |
|               | 01/07/2019       | Purchase    | 1.00  | 20,300.66                      | 0.00               | 0.00         | 20,300.66 | 0.00          | 0.00                    | 0.00                        |       |  |
|               | 30/10/2019       | Instalment  | 0.00  | 464.73                         | 0.00               | 0.00         | 20,765.39 | 0.00          | 0.00                    | 0.00                        |       |  |
|               | 14/01/2020       | Instalment  | 0.00  | 13.57                          | 0.00               | 0.00         | 20,778.96 | 0.00          | 0.00                    | 0.00                        |       |  |
|               | 20/01/2020       | Instalment  | 0.00  | 1,356.84                       | 0.00               | 0.00         | 22,135.80 | 0.00          | 0.00                    | 0.00                        |       |  |
|               | 20/01/2020       | Instalment  | 0.00  | 50.89                          | 0.00               | 0.00         | 22,186.69 | 0.00          | 0.00                    | 0.00                        |       |  |
|               | 24/02/2020       | Instalment  | 0.00  | 1.80                           | 0.00               | 0.00         | 22,188.49 | 0.00          | 0.00                    | 0.00                        |       |  |
|               | 13/05/2020       | Instalment  | 0.00  | 56.65                          | 0.00               | 0.00         | 22,245.14 | 0.00          | 0.00                    | 0.00                        |       |  |
|               | 30/06/2020       | Revaluation | 0.00  | 0.00                           | 22,304.40          | 0.00         | 44,549.54 | 0.00          | 0.00                    | 0.00                        |       |  |
|               | 30/06/2020       | Revaluation | 0.00  | 0.00                           | 0.16               | 0.00         | 44,549.70 | 0.00          | 0.00                    | 0.00                        |       |  |



As at 30 June 2020

|              |               | Description |       |                                | Unrealised         |              |           |               |                         | Total                       |  |
|--------------|---------------|-------------|-------|--------------------------------|--------------------|--------------|-----------|---------------|-------------------------|-----------------------------|--|
| Investment   | Date          |             | Units | Accounting<br>Cost<br>Movement | Market<br>Movement | Depreciation | Balance   | Consideration | Accounting<br>Cost Base | Accounting<br>Profit/(loss) |  |
|              | 30/06/2020    |             | 1.00  | 22,245.14                      | 22,304.56          | 0.00         | 44,549.70 | 0.00          | 0.00                    | 0.00                        |  |
| BS2 - BS Lot | 2, Roleystone |             |       |                                |                    |              |           |               |                         |                             |  |
|              | 01/07/2019    | Purchase    | 1.00  | 18,628.84                      | 0.00               | 0.00         | 18,628.84 | 0.00          | 0.00                    | 0.00                        |  |
|              | 30/10/2019    | Instalment  | 0.00  | 426.47                         | 0.00               | 0.00         | 19,055.31 | 0.00          | 0.00                    | 0.00                        |  |
|              | 14/01/2020    | Instalment  | 0.00  | 12.45                          | 0.00               | 0.00         | 19,067.76 | 0.00          | 0.00                    | 0.00                        |  |
|              | 20/01/2020    | Instalment  | 0.00  | 1,245.12                       | 0.00               | 0.00         | 20,312.88 | 0.00          | 0.00                    | 0.00                        |  |
|              | 20/01/2020    | Instalment  | 0.00  | 46.70                          | 0.00               | 0.00         | 20,359.58 | 0.00          | 0.00                    | 0.00                        |  |
|              | 24/02/2020    | Instalment  | 0.00  | 1.65                           | 0.00               | 0.00         | 20,361.23 | 0.00          | 0.00                    | 0.00                        |  |
|              | 13/05/2020    | Instalment  | 0.00  | 52.00                          | 0.00               | 0.00         | 20,413.23 | 0.00          | 0.00                    | 0.00                        |  |
|              | 30/06/2020    | Revaluation | 0.00  | 0.00                           | 20,467.68          | 0.00         | 40,880.91 | 0.00          | 0.00                    | 0.00                        |  |
|              | 30/06/2020    |             | 1.00  | 20,413.23                      | 20,467.68          | 0.00         | 40,880.91 | 0.00          | 0.00                    | 0.00                        |  |
| BS3 - BS Lot | 3, Roleystone |             |       |                                |                    |              |           |               |                         |                             |  |
|              | 01/07/2019    | Purchase    | 1.00  | 18,628.84                      | 0.00               | 0.00         | 18,628.84 | 0.00          | 0.00                    | 0.00                        |  |
|              | 30/10/2019    | Instalment  | 0.00  | 426.47                         | 0.00               | 0.00         | 19,055.31 | 0.00          | 0.00                    | 0.00                        |  |
|              | 14/01/2020    | Instalment  | 0.00  | 12.45                          | 0.00               | 0.00         | 19,067.76 | 0.00          | 0.00                    | 0.00                        |  |
|              | 20/01/2020    | Instalment  | 0.00  | 1,245.12                       | 0.00               | 0.00         | 20,312.88 | 0.00          | 0.00                    | 0.00                        |  |
|              | 20/01/2020    | Instalment  | 0.00  | 46.70                          | 0.00               | 0.00         | 20,359.58 | 0.00          | 0.00                    | 0.00                        |  |
|              | 24/02/2020    | Instalment  | 0.00  | 1.65                           | 0.00               | 0.00         | 20,361.23 | 0.00          | 0.00                    | 0.00                        |  |
|              | 13/05/2020    | Instalment  | 0.00  | 52.00                          | 0.00               | 0.00         | 20,413.23 | 0.00          | 0.00                    | 0.00                        |  |
|              | 30/06/2020    | Revaluation | 0.00  | 0.00                           | 20,467.68          | 0.00         | 40,880.91 | 0.00          | 0.00                    | 0.00                        |  |
|              | 30/06/2020    |             | 1.00  | 20,413.23                      | 20,467.68          | 0.00         | 40,880.91 | 0.00          | 0.00                    | 0.00                        |  |
| BS4 - BS Lot | 4, Roleystone |             |       |                                |                    |              |           |               |                         |                             |  |
|              | 01/07/2019    | Purchase    | 1.00  | 18,628.84                      | 0.00               | 0.00         | 18,628.84 | 0.00          | 0.00                    | 0.00                        |  |
|              | 30/10/2019    | Instalment  | 0.00  | 426.47                         | 0.00               | 0.00         | 19,055.31 | 0.00          | 0.00                    | 0.00                        |  |
|              | 14/01/2020    | Instalment  | 0.00  | 12.45                          | 0.00               | 0.00         | 19,067.76 | 0.00          | 0.00                    | 0.00                        |  |
|              | 20/01/2020    | Instalment  | 0.00  | 1,245.12                       | 0.00               | 0.00         | 20,312.88 | 0.00          | 0.00                    | 0.00                        |  |
|              | 20/01/2020    | Instalment  | 0.00  | 46.70                          | 0.00               | 0.00         | 20,359.58 | 0.00          | 0.00                    | 0.00                        |  |
|              | 24/02/2020    | Instalment  | 0.00  | 1.65                           | 0.00               | 0.00         | 20,361.23 | 0.00          | 0.00                    | 0.00                        |  |
|              | 13/05/2020    | Instalment  | 0.00  | 52.00                          | 0.00               | 0.00         | 20,413.23 | 0.00          | 0.00                    | 0.00                        |  |
|              | 30/06/2020    | Revaluation | 0.00  | 0.00                           | 20,467.68          | 0.00         | 40,880.91 | 0.00          | 0.00                    | 0.00                        |  |
|              | 30/06/2020    |             | 1.00  | 20,413.23                      | 20,467.68          | 0.00         | 40,880.91 | 0.00          | 0.00                    | 0.00                        |  |

MORA WEALTH ACCOUNTERATE

As at 30 June 2020

|              |               | _           |       |                                | Unrealised         |              |           | Realised      |                         |                             | Total |  |
|--------------|---------------|-------------|-------|--------------------------------|--------------------|--------------|-----------|---------------|-------------------------|-----------------------------|-------|--|
| Investment   | Date          | Description | Units | Accounting<br>Cost<br>Movement | Market<br>Movement | Depreciation | Balance   | Consideration | Accounting<br>Cost Base | Accounting<br>Profit/(loss) |       |  |
| BS5 - BS Lot | 5, Roleystone |             |       |                                |                    |              |           |               |                         |                             |       |  |
|              | 01/07/2019    | Purchase    | 1.00  | 18,628.84                      | 0.00               | 0.00         | 18,628.84 | 0.00          | 0.00                    | 0.00                        |       |  |
|              | 30/10/2019    | Instalment  | 0.00  | 426.47                         | 0.00               | 0.00         | 19,055.31 | 0.00          | 0.00                    | 0.00                        |       |  |
|              | 14/01/2020    | Instalment  | 0.00  | 12.45                          | 0.00               | 0.00         | 19,067.76 | 0.00          | 0.00                    | 0.00                        |       |  |
|              | 20/01/2020    | Instalment  | 0.00  | 1,245.12                       | 0.00               | 0.00         | 20,312.88 | 0.00          | 0.00                    | 0.00                        |       |  |
|              | 20/01/2020    | Instalment  | 0.00  | 46.70                          | 0.00               | 0.00         | 20,359.58 | 0.00          | 0.00                    | 0.00                        |       |  |
|              | 24/02/2020    | Instalment  | 0.00  | 1.65                           | 0.00               | 0.00         | 20,361.23 | 0.00          | 0.00                    | 0.00                        |       |  |
|              | 13/05/2020    | Instalment  | 0.00  | 52.00                          | 0.00               | 0.00         | 20,413.23 | 0.00          | 0.00                    | 0.00                        |       |  |
|              | 30/06/2020    | Revaluation | 0.00  | 0.00                           | 20,467.68          | 0.00         | 40,880.91 | 0.00          | 0.00                    | 0.00                        |       |  |
|              | 30/06/2020    |             | 1.00  | 20,413.23                      | 20,467.68          | 0.00         | 40,880.91 | 0.00          | 0.00                    | 0.00                        |       |  |
| BS6 - BS Lot | 6, Roleystone |             |       |                                |                    |              |           |               |                         |                             |       |  |
|              | 01/07/2019    | Purchase    | 1.00  | 18,628.84                      | 0.00               | 0.00         | 18,628.84 | 0.00          | 0.00                    | 0.00                        |       |  |
|              | 30/10/2019    | Instalment  | 0.00  | 426.47                         | 0.00               | 0.00         | 19,055.31 | 0.00          | 0.00                    | 0.00                        |       |  |
|              | 14/01/2020    | Instalment  | 0.00  | 12.45                          | 0.00               | 0.00         | 19,067.76 | 0.00          | 0.00                    | 0.00                        |       |  |
|              | 20/01/2020    | Instalment  | 0.00  | 1,245.12                       | 0.00               | 0.00         | 20,312.88 | 0.00          | 0.00                    | 0.00                        |       |  |
|              | 20/01/2020    | Instalment  | 0.00  | 46.70                          | 0.00               | 0.00         | 20,359.58 | 0.00          | 0.00                    | 0.00                        |       |  |
|              | 24/02/2020    | Instalment  | 0.00  | 1.65                           | 0.00               | 0.00         | 20,361.23 | 0.00          | 0.00                    | 0.00                        |       |  |
|              | 13/05/2020    | Instalment  | 0.00  | 52.00                          | 0.00               | 0.00         | 20,413.23 | 0.00          | 0.00                    | 0.00                        |       |  |
|              | 30/06/2020    | Revaluation | 0.00  | 0.00                           | 20,467.68          | 0.00         | 40,880.91 | 0.00          | 0.00                    | 0.00                        |       |  |
|              | 30/06/2020    |             | 1.00  | 20,413.23                      | 20,467.68          | 0.00         | 40,880.91 | 0.00          | 0.00                    | 0.00                        |       |  |
| BS7 - BS Lot | 7, Roleystone |             |       |                                |                    |              |           |               |                         |                             |       |  |
|              | 01/07/2019    | Purchase    | 1.00  | 18,628.84                      | 0.00               | 0.00         | 18,628.84 | 0.00          | 0.00                    | 0.00                        |       |  |
|              | 30/10/2019    | Instalment  | 0.00  | 426.47                         | 0.00               | 0.00         | 19,055.31 | 0.00          | 0.00                    | 0.00                        |       |  |
|              | 14/01/2020    | Instalment  | 0.00  | 12.45                          | 0.00               | 0.00         | 19,067.76 | 0.00          | 0.00                    | 0.00                        |       |  |
|              | 20/01/2020    | Instalment  | 0.00  | 1,245.12                       | 0.00               | 0.00         | 20,312.88 | 0.00          | 0.00                    | 0.00                        |       |  |
|              | 20/01/2020    | Instalment  | 0.00  | 46.70                          | 0.00               | 0.00         | 20,359.58 | 0.00          | 0.00                    | 0.00                        |       |  |
|              | 24/02/2020    | Instalment  | 0.00  | 1.65                           | 0.00               | 0.00         | 20,361.23 | 0.00          | 0.00                    | 0.00                        |       |  |
|              | 13/05/2020    | Instalment  | 0.00  | 52.00                          | 0.00               | 0.00         | 20,413.23 | 0.00          | 0.00                    | 0.00                        |       |  |
|              | 30/06/2020    | Revaluation | 0.00  | 0.00                           | 20,467.68          | 0.00         | 40,880.91 | 0.00          | 0.00                    | 0.00                        |       |  |
|              | 30/06/2020    |             | 1.00  | 20,413.23                      | 20,467.68          | 0.00         | 40,880.91 | 0.00          | 0.00                    | 0.00                        |       |  |
| BS8 - BS Lot | 8, Roleystone |             |       |                                |                    |              |           |               |                         |                             |       |  |
|              | 01/07/2019    | Purchase    | 1.00  | 18,628.84                      | 0.00               | 0.00         | 18,628.84 | 0.00          | 0.00                    | 0.00                        |       |  |
|              | 30/10/2019    | Instalment  | 0.00  | 426.47                         | 0.00               | 0.00         | 19,055.31 | 0.00          | 0.00                    | 0.00                        |       |  |
|              | 14/01/2020    | Instalment  | 0.00  | 12.45                          | 0.00               | 0.00         | 19,067.76 | 0.00          | 0.00                    | 0.00                        |       |  |

MURA WEALTH ACCOUNTLANTS

As at 30 June 2020

|               |               |                  |          |                                | Unrealised         |              | Realised     |               |                         |                             |  |
|---------------|---------------|------------------|----------|--------------------------------|--------------------|--------------|--------------|---------------|-------------------------|-----------------------------|--|
| Investment    | Date          | Description      | Units    | Accounting<br>Cost<br>Movement | Market<br>Movement | Depreciation | Balance      | Consideration | Accounting<br>Cost Base | Accounting<br>Profit/(loss) |  |
|               | 20/01/2020    | Instalment       | 0.00     | 1,245.12                       | 0.00               | 0.00         | 20,312.88    | 0.00          | 0.00                    | 0.00                        |  |
|               | 20/01/2020    | Instalment       | 0.00     | 46.70                          | 0.00               | 0.00         | 20,359.58    | 0.00          | 0.00                    | 0.00                        |  |
|               | 24/02/2020    | Instalment       | 0.00     | 1.65                           | 0.00               | 0.00         | 20,361.23    | 0.00          | 0.00                    | 0.00                        |  |
|               | 13/05/2020    | Instalment       | 0.00     | 52.00                          | 0.00               | 0.00         | 20,413.23    | 0.00          | 0.00                    | 0.00                        |  |
|               | 30/06/2020    | Revaluation      | 0.00     | 0.00                           | 20,467.69          | 0.00         | 40,880.92    | 0.00          | 0.00                    | 0.00                        |  |
|               | 30/06/2020    | Revaluation      | 0.00     | 0.00                           | (0.01)             | 0.00         | 40,880.91    | 0.00          | 0.00                    | 0.00                        |  |
|               | 30/06/2020    |                  | 1.00     | 20,413.23                      | 20,467.68          | 0.00         | 40,880.91    | 0.00          | 0.00                    | 0.00                        |  |
| S9 - BS Lot 9 | 9, Roleystone |                  |          |                                |                    |              |              |               |                         |                             |  |
|               | 01/07/2019    | Purchase         | 1.00     | 18,628.84                      | 0.00               | 0.00         | 18,628.84    | 0.00          | 0.00                    | 0.00                        |  |
|               | 30/10/2019    | Instalment       | 0.00     | 426.47                         | 0.00               | 0.00         | 19,055.31    | 0.00          | 0.00                    | 0.00                        |  |
|               | 14/01/2020    | Instalment       | 0.00     | 12.45                          | 0.00               | 0.00         | 19,067.76    | 0.00          | 0.00                    | 0.00                        |  |
|               | 20/01/2020    | Instalment       | 0.00     | 1,245.12                       | 0.00               | 0.00         | 20,312.88    | 0.00          | 0.00                    | 0.00                        |  |
|               | 20/01/2020    | Instalment       | 0.00     | 46.70                          | 0.00               | 0.00         | 20,359.58    | 0.00          | 0.00                    | 0.00                        |  |
|               | 24/02/2020    | Instalment       | 0.00     | 1.65                           | 0.00               | 0.00         | 20,361.23    | 0.00          | 0.00                    | 0.00                        |  |
|               | 13/05/2020    | Instalment       | 0.00     | 52.00                          | 0.00               | 0.00         | 20,413.23    | 0.00          | 0.00                    | 0.00                        |  |
|               | 30/06/2020    | Revaluation      | 0.00     | 0.00                           | 20,467.69          | 0.00         | 40,880.92    | 0.00          | 0.00                    | 0.00                        |  |
|               | 30/06/2020    | Revaluation      | 0.00     | 0.00                           | (0.01)             | 0.00         | 40,880.91    | 0.00          | 0.00                    | 0.00                        |  |
|               | 30/06/2020    |                  | 1.00     | 20,413.23                      | 20,467.68          | 0.00         | 40,880.91    | 0.00          | 0.00                    | 0.00                        |  |
| BA.AX - Com   | nmonwealth Ba | nk Of Australia. |          |                                |                    |              |              |               |                         |                             |  |
|               | 17/03/2020    | Purchase         | 200.00   | 12,598.59                      | 0.00               | 0.00         | 12,598.59    | 0.00          | 0.00                    | 0.00                        |  |
|               | 17/03/2020    | Disposal         | (200.00) | (12,598.59)                    | 0.00               | 0.00         | 0.00         | 12,779.41     | 12,598.59               | 180.82                      |  |
|               | 30/06/2020    |                  | 0.00     | 0.00                           | 0.00               | 0.00         | 0.00         | 12,779.41     | 12,598.59               | 180.82                      |  |
| and1 - Lot 32 | 68            |                  |          |                                |                    |              |              |               |                         |                             |  |
|               | 01/07/2019    | Opening Balance  | 1.00     | 0.00                           | 0.00               | 0.00         | 155,875.00   | 0.00          | 0.00                    | 0.00                        |  |
|               | 01/07/2019    | Disposal         | (1.00)   | (155,874.84)                   | 0.00               | 0.00         | 0.16         | 155,875.00    | 155,874.84              | 0.16                        |  |
|               | 01/07/2019    | Writeback        | 0.00     | 0.00                           | (0.16)             | 0.00         | 0.00         | 0.00          | 0.00                    | 0.00                        |  |
|               | 30/06/2020    |                  | 0.00     | (155,874.84)                   | (0.16)             | 0.00         | 0.00         | 155,875.00    | 155,874.84              | 0.16                        |  |
| and2 - Lot 13 | 52            |                  |          |                                |                    |              |              |               |                         |                             |  |
|               | 01/07/2019    | Opening Balance  | 1.00     | 0.00                           | 0.00               | 0.00         | 1,504,002.00 | 0.00          | 0.00                    | 0.00                        |  |
|               | 01/07/2019    | Disposal         | (1.00)   | (1,504,002.38)                 | 0.00               | 0.00         | (0.38)       | 1,504,002.00  | 1,504,002.38            | (0.38)                      |  |
|               | 01/07/2019    | Writeback        | 0.00     | 0.00                           | 0.38               | 0.00         | 0.00         | 0.00          | 0.00                    | 0.00                        |  |
|               | 30/06/2020    |                  | 0.00     | (1,504,002.3                   | 0.38               | 0.00         | 0.00         | 1,504,002.00  | 1,504,002.38            | (0.38)                      |  |

MURA WEALTH ACCOUNTLANTS

As at 30 June 2020

|               |                   |                     |        |                                | Unrealised         |              | Total      |               |                         |                             |  |
|---------------|-------------------|---------------------|--------|--------------------------------|--------------------|--------------|------------|---------------|-------------------------|-----------------------------|--|
| Investment    | Date              | Description         | Units  | Accounting<br>Cost<br>Movement | Market<br>Movement | Depreciation | Balance    | Consideration | Accounting<br>Cost Base | Accounting<br>Profit/(loss) |  |
| NAB.AX - Nat  | ional Australia I | Bank Limited        |        |                                |                    |              |            |               |                         |                             |  |
|               | 17/03/2020        | Purchase            | 600.00 | 10,624.46                      | 0.00               | 0.00         | 10,624.46  | 0.00          | 0.00                    | 0.00                        |  |
|               | 09/06/2020        | Share Purchase Plan | 176.00 | 2,490.40                       | 0.00               | 0.00         | 13,114.86  | 0.00          | 0.00                    | 0.00                        |  |
|               | 30/06/2020        | Revaluation         | 0.00   | 0.00                           | 1,023.86           | 0.00         | 14,138.72  | 0.00          | 0.00                    | 0.00                        |  |
|               | 30/06/2020        |                     | 776.00 | 13,114.86                      | 1,023.86           | 0.00         | 14,138.72  | 0.00          | 0.00                    | 0.00                        |  |
| SS1 - SS Lot  | 1, Roleystone     |                     |        |                                |                    |              |            |               |                         |                             |  |
|               | 01/07/2019        | Purchase            | 1.00   | 58,274.82                      | 0.00               | 0.00         | 58,274.82  | 0.00          | 0.00                    | 0.00                        |  |
|               | 30/10/2019        | Instalment          | 0.00   | 1,334.10                       | 0.00               | 0.00         | 59,608.92  | 0.00          | 0.00                    | 0.00                        |  |
|               | 14/01/2020        | Instalment          | 0.00   | 38.94                          | 0.00               | 0.00         | 59,647.86  | 0.00          | 0.00                    | 0.00                        |  |
|               | 20/01/2020        | Instalment          | 0.00   | 3,894.97                       | 0.00               | 0.00         | 63,542.83  | 0.00          | 0.00                    | 0.00                        |  |
|               | 20/01/2020        | Instalment          | 0.00   | 146.09                         | 0.00               | 0.00         | 63,688.92  | 0.00          | 0.00                    | 0.00                        |  |
|               | 24/02/2020        | Instalment          | 0.00   | 5.15                           | 0.00               | 0.00         | 63,694.07  | 0.00          | 0.00                    | 0.00                        |  |
|               | 13/05/2020        | Instalment          | 0.00   | 162.66                         | 0.00               | 0.00         | 63,856.73  | 0.00          | 0.00                    | 0.00                        |  |
|               | 30/06/2020        | Revaluation         | 0.00   | 0.00                           | 96,143.27          | 0.00         | 160,000.00 | 0.00          | 0.00                    | 0.00                        |  |
|               | 30/06/2020        |                     | 1.00   | 63,856.73                      | 96,143.27          | 0.00         | 160,000.00 | 0.00          | 0.00                    | 0.00                        |  |
| SS10 - SS Lot | t 10, Roleystone  | 8                   |        |                                |                    |              |            |               |                         |                             |  |
|               | 01/07/2019        | Purchase            | 1.00   | 47,766.24                      | 0.00               | 0.00         | 47,766.24  | 0.00          | 0.00                    | 0.00                        |  |
|               | 30/10/2019        | Instalment          | 0.00   | 1,093.53                       | 0.00               | 0.00         | 48,859.77  | 0.00          | 0.00                    | 0.00                        |  |
|               | 14/01/2020        | Instalment          | 0.00   | 31.92                          | 0.00               | 0.00         | 48,891.69  | 0.00          | 0.00                    | 0.00                        |  |
|               | 20/01/2020        | Instalment          | 0.00   | 3,192.60                       | 0.00               | 0.00         | 52,084.29  | 0.00          | 0.00                    | 0.00                        |  |
|               | 20/01/2020        | Instalment          | 0.00   | 119.75                         | 0.00               | 0.00         | 52,204.04  | 0.00          | 0.00                    | 0.00                        |  |
|               | 24/02/2020        | Instalment          | 0.00   | 4.22                           | 0.00               | 0.00         | 52,208.26  | 0.00          | 0.00                    | 0.00                        |  |
|               | 13/05/2020        | Instalment          | 0.00   | 133.33                         | 0.00               | 0.00         | 52,341.59  | 0.00          | 0.00                    | 0.00                        |  |
|               | 30/06/2020        | Revaluation         | 0.00   | 0.00                           | (14,379.73)        | 0.00         | 37,961.86  | 0.00          | 0.00                    | 0.00                        |  |
|               | 30/06/2020        | Revaluation         | 0.00   | 0.00                           | 0.01               | 0.00         | 37,961.87  | 0.00          | 0.00                    | 0.00                        |  |
|               | 30/06/2020        |                     | 1.00   | 52,341.59                      | (14,379.72)        | 0.00         | 37,961.87  | 0.00          | 0.00                    | 0.00                        |  |
| SS11 - SS Lot | t 11, Roleystone  | 8                   |        | ,                              | <b>,</b>           |              | ,          |               |                         |                             |  |
|               | 01/07/2019        | Purchase            | 1.00   | 47,766.24                      | 0.00               | 0.00         | 47,766.24  | 0.00          | 0.00                    | 0.00                        |  |
|               | 30/10/2019        | Instalment          | 0.00   | 1,093.53                       | 0.00               | 0.00         | 48,859.77  | 0.00          | 0.00                    | 0.00                        |  |
|               | 14/01/2020        | Instalment          | 0.00   | 31.92                          | 0.00               | 0.00         | 48,891.69  | 0.00          | 0.00                    | 0.00                        |  |
|               | 20/01/2020        | Instalment          | 0.00   | 3,192.60                       | 0.00               | 0.00         | 52,084.29  | 0.00          | 0.00                    | 0.00                        |  |
|               | 20/01/2020        | Instalment          | 0.00   | 119.75                         | 0.00               | 0.00         | 52,204.04  | 0.00          | 0.00                    | 0.00                        |  |
|               | 24/02/2020        | Instalment          | 0.00   | 4.22                           | 0.00               | 0.00         | 52,208.26  | 0.00          | 0.00                    | 0.00                        |  |
|               | 13/05/2020        | Instalment          | 0.00   | 133.33                         | 0.00               | 0.00         | 52,341.59  | 0.00          | 0.00                    | 0.00                        |  |

MUCAA WEALTH ACCOUNTLANTS

As at 30 June 2020

|                           |                  |             | Unrealised |                                |                    |              |           |               | Total                   |                             |  |
|---------------------------|------------------|-------------|------------|--------------------------------|--------------------|--------------|-----------|---------------|-------------------------|-----------------------------|--|
| Investment                | Date             | Description | Units      | Accounting<br>Cost<br>Movement | Market<br>Movement | Depreciation | Balance   | Consideration | Accounting<br>Cost Base | Accounting<br>Profit/(loss) |  |
|                           | 30/06/2020       | Revaluation | 0.00       | 0.00                           | (14,379.73)        | 0.00         | 37,961.86 | 0.00          | 0.00                    | 0.00                        |  |
|                           | 30/06/2020       | Revaluation | 0.00       | 0.00                           | 0.01               | 0.00         | 37,961.87 | 0.00          | 0.00                    | 0.00                        |  |
|                           | 30/06/2020       |             | 1.00       | 52,341.59                      | (14,379.72)        | 0.00         | 37,961.87 | 0.00          | 0.00                    | 0.00                        |  |
| SS12 - SS Lo <sup>r</sup> | t 12, Roleystone |             |            | ·                              |                    |              | ·         |               |                         |                             |  |
|                           | 01/07/2019       | Purchase    | 1.00       | 47,766.24                      | 0.00               | 0.00         | 47,766.24 | 0.00          | 0.00                    | 0.00                        |  |
|                           | 30/10/2019       | Instalment  | 0.00       | 1,093.53                       | 0.00               | 0.00         | 48,859.77 | 0.00          | 0.00                    | 0.00                        |  |
|                           | 14/01/2020       | Instalment  | 0.00       | 31.92                          | 0.00               | 0.00         | 48,891.69 | 0.00          | 0.00                    | 0.00                        |  |
|                           | 20/01/2020       | Instalment  | 0.00       | 3,192.60                       | 0.00               | 0.00         | 52,084.29 | 0.00          | 0.00                    | 0.00                        |  |
|                           | 20/01/2020       | Instalment  | 0.00       | 119.75                         | 0.00               | 0.00         | 52,204.04 | 0.00          | 0.00                    | 0.00                        |  |
|                           | 24/02/2020       | Instalment  | 0.00       | 4.22                           | 0.00               | 0.00         | 52,208.26 | 0.00          | 0.00                    | 0.00                        |  |
|                           | 13/05/2020       | Instalment  | 0.00       | 133.33                         | 0.00               | 0.00         | 52,341.59 | 0.00          | 0.00                    | 0.00                        |  |
|                           | 30/06/2020       | Revaluation | 0.00       | 0.00                           | (14,379.73)        | 0.00         | 37,961.86 | 0.00          | 0.00                    | 0.00                        |  |
|                           | 30/06/2020       | Revaluation | 0.00       | 0.00                           | 0.01               | 0.00         | 37,961.87 | 0.00          | 0.00                    | 0.00                        |  |
|                           | 30/06/2020       |             | 1.00       | 52,341.59                      | (14,379.72)        | 0.00         | 37,961.87 | 0.00          | 0.00                    | 0.00                        |  |
| SS13 - SS Lor             | t 13, Roleystone |             |            |                                |                    |              |           |               |                         |                             |  |
|                           | 01/07/2019       | Purchase    | 1.00       | 47,766.24                      | 0.00               | 0.00         | 47,766.24 | 0.00          | 0.00                    | 0.00                        |  |
|                           | 30/10/2019       | Instalment  | 0.00       | 1,093.53                       | 0.00               | 0.00         | 48,859.77 | 0.00          | 0.00                    | 0.00                        |  |
|                           | 14/01/2020       | Instalment  | 0.00       | 31.92                          | 0.00               | 0.00         | 48,891.69 | 0.00          | 0.00                    | 0.00                        |  |
|                           | 20/01/2020       | Instalment  | 0.00       | 3,192.60                       | 0.00               | 0.00         | 52,084.29 | 0.00          | 0.00                    | 0.00                        |  |
|                           | 20/01/2020       | Instalment  | 0.00       | 119.75                         | 0.00               | 0.00         | 52,204.04 | 0.00          | 0.00                    | 0.00                        |  |
|                           | 24/02/2020       | Instalment  | 0.00       | 4.22                           | 0.00               | 0.00         | 52,208.26 | 0.00          | 0.00                    | 0.00                        |  |
|                           | 13/05/2020       | Instalment  | 0.00       | 133.34                         | 0.00               | 0.00         | 52,341.60 | 0.00          | 0.00                    | 0.00                        |  |
|                           | 30/06/2020       | Revaluation | 0.00       | 0.00                           | (14,379.73)        | 0.00         | 37,961.87 | 0.00          | 0.00                    | 0.00                        |  |
|                           | 30/06/2020       |             | 1.00       | 52,341.60                      | (14,379.73)        | 0.00         | 37,961.87 | 0.00          | 0.00                    | 0.00                        |  |
| SS14 - SS Lor             | t 14, Roleystone |             |            |                                |                    |              |           |               |                         |                             |  |
|                           | 01/07/2019       | Purchase    | 1.00       | 47,766.24                      | 0.00               | 0.00         | 47,766.24 | 0.00          | 0.00                    | 0.00                        |  |
|                           | 30/10/2019       | Instalment  | 0.00       | 1,093.53                       | 0.00               | 0.00         | 48,859.77 | 0.00          | 0.00                    | 0.00                        |  |
|                           | 14/01/2020       | Instalment  | 0.00       | 31.92                          | 0.00               | 0.00         | 48,891.69 | 0.00          | 0.00                    | 0.00                        |  |
|                           | 20/01/2020       | Instalment  | 0.00       | 3,192.60                       | 0.00               | 0.00         | 52,084.29 | 0.00          | 0.00                    | 0.00                        |  |
|                           | 20/01/2020       | Instalment  | 0.00       | 119.75                         | 0.00               | 0.00         | 52,204.04 | 0.00          | 0.00                    | 0.00                        |  |
|                           | 24/02/2020       | Instalment  | 0.00       | 4.22                           | 0.00               | 0.00         | 52,208.26 | 0.00          | 0.00                    | 0.00                        |  |
|                           | 13/05/2020       | Instalment  | 0.00       | 133.34                         | 0.00               | 0.00         | 52,341.60 | 0.00          | 0.00                    | 0.00                        |  |
|                           | 30/06/2020       | Revaluation | 0.00       | 0.00                           | (14,379.73)        | 0.00         | 37,961.87 | 0.00          | 0.00                    | 0.00                        |  |
|                           | 30/06/2020       |             | 1.00       | 52,341.60                      | (14,379.73)        | 0.00         | 37,961.87 | 0.00          | 0.00                    | 0.00                        |  |

MICAL NEALTH ACCOUNTLANTS

|              |                   |             |       |                                | Unrealised         |              |           |               | Realised                |                             | Total |
|--------------|-------------------|-------------|-------|--------------------------------|--------------------|--------------|-----------|---------------|-------------------------|-----------------------------|-------|
| Investment   | Date              | Description | Units | Accounting<br>Cost<br>Movement | Market<br>Movement | Depreciation | Balance   | Consideration | Accounting<br>Cost Base | Accounting<br>Profit/(loss) |       |
| SS15 - SS Lo | ot 15, Roleystone | 9           |       |                                |                    |              |           |               |                         |                             |       |
|              | 01/07/2019        | Purchase    | 1.00  | 47,766.24                      | 0.00               | 0.00         | 47,766.24 | 0.00          | 0.00                    | 0.00                        |       |
|              | 30/10/2019        | Instalment  | 0.00  | 1,093.53                       | 0.00               | 0.00         | 48,859.77 | 0.00          | 0.00                    | 0.00                        |       |
|              | 14/01/2020        | Instalment  | 0.00  | 31.92                          | 0.00               | 0.00         | 48,891.69 | 0.00          | 0.00                    | 0.00                        |       |
|              | 20/01/2020        | Instalment  | 0.00  | 3,192.60                       | 0.00               | 0.00         | 52,084.29 | 0.00          | 0.00                    | 0.00                        |       |
|              | 20/01/2020        | Instalment  | 0.00  | 119.75                         | 0.00               | 0.00         | 52,204.04 | 0.00          | 0.00                    | 0.00                        |       |
|              | 24/02/2020        | Instalment  | 0.00  | 4.22                           | 0.00               | 0.00         | 52,208.26 | 0.00          | 0.00                    | 0.00                        |       |
|              | 13/05/2020        | Instalment  | 0.00  | 133.34                         | 0.00               | 0.00         | 52,341.60 | 0.00          | 0.00                    | 0.00                        |       |
|              | 30/06/2020        | Revaluation | 0.00  | 0.00                           | (14,379.73)        | 0.00         | 37,961.87 | 0.00          | 0.00                    | 0.00                        |       |
|              | 30/06/2020        |             | 1.00  | 52,341.60                      | (14,379.73)        | 0.00         | 37,961.87 | 0.00          | 0.00                    | 0.00                        |       |
| SS16 - SS Lo | ot 16, Roleystone | 9           |       |                                |                    |              |           |               |                         |                             |       |
|              | 01/07/2019        | Purchase    | 1.00  | 47,766.24                      | 0.00               | 0.00         | 47,766.24 | 0.00          | 0.00                    | 0.00                        |       |
|              | 30/10/2019        | Instalment  | 0.00  | 1,093.53                       | 0.00               | 0.00         | 48,859.77 | 0.00          | 0.00                    | 0.00                        |       |
|              | 14/01/2020        | Instalment  | 0.00  | 31.92                          | 0.00               | 0.00         | 48,891.69 | 0.00          | 0.00                    | 0.00                        |       |
|              | 20/01/2020        | Instalment  | 0.00  | 3,192.60                       | 0.00               | 0.00         | 52,084.29 | 0.00          | 0.00                    | 0.00                        |       |
|              | 20/01/2020        | Instalment  | 0.00  | 119.75                         | 0.00               | 0.00         | 52,204.04 | 0.00          | 0.00                    | 0.00                        |       |
|              | 24/02/2020        | Instalment  | 0.00  | 4.22                           | 0.00               | 0.00         | 52,208.26 | 0.00          | 0.00                    | 0.00                        |       |
|              | 13/05/2020        | Instalment  | 0.00  | 133.34                         | 0.00               | 0.00         | 52,341.60 | 0.00          | 0.00                    | 0.00                        |       |
|              | 30/06/2020        | Revaluation | 0.00  | 0.00                           | (14,379.73)        | 0.00         | 37,961.87 | 0.00          | 0.00                    | 0.00                        |       |
|              | 30/06/2020        |             | 1.00  | 52,341.60                      | (14,379.73)        | 0.00         | 37,961.87 | 0.00          | 0.00                    | 0.00                        |       |
| SS17 - SS Lo | ot 17, Roleystone | 9           |       |                                |                    |              |           |               |                         |                             |       |
|              | 01/07/2019        | Purchase    | 1.00  | 58,274.82                      | 0.00               | 0.00         | 58,274.82 | 0.00          | 0.00                    | 0.00                        |       |
|              | 30/10/2019        | Instalment  | 0.00  | 1,334.10                       | 0.00               | 0.00         | 59,608.92 | 0.00          | 0.00                    | 0.00                        |       |
|              | 14/01/2020        | Instalment  | 0.00  | 38.94                          | 0.00               | 0.00         | 59,647.86 | 0.00          | 0.00                    | 0.00                        |       |
|              | 20/01/2020        | Instalment  | 0.00  | 3,894.97                       | 0.00               | 0.00         | 63,542.83 | 0.00          | 0.00                    | 0.00                        |       |
|              | 20/01/2020        | Instalment  | 0.00  | 146.09                         | 0.00               | 0.00         | 63,688.92 | 0.00          | 0.00                    | 0.00                        |       |
|              | 24/02/2020        | Instalment  | 0.00  | 5.15                           | 0.00               | 0.00         | 63,694.07 | 0.00          | 0.00                    | 0.00                        |       |
|              | 13/05/2020        | Instalment  | 0.00  | 162.66                         | 0.00               | 0.00         | 63,856.73 | 0.00          | 0.00                    | 0.00                        |       |
|              | 30/06/2020        | Revaluation | 0.00  | 0.00                           | (17,543.25)        | 0.00         | 46,313.48 | 0.00          | 0.00                    | 0.00                        |       |
|              | 30/06/2020        |             | 1.00  | 63,856.73                      | (17,543.25)        | 0.00         | 46,313.48 | 0.00          | 0.00                    | 0.00                        |       |
| SS18 - SS Lo | ot 18, Roleystone | 9           |       |                                |                    |              |           |               |                         |                             |       |
|              | 01/07/2019        | Purchase    | 1.00  | 50,154.56                      | 0.00               | 0.00         | 50,154.56 | 0.00          | 0.00                    | 0.00                        |       |
|              | 30/10/2019        | Instalment  | 0.00  | 1,148.20                       | 0.00               | 0.00         | 51,302.76 | 0.00          | 0.00                    | 0.00                        |       |
|              | 14/01/2020        | Instalment  | 0.00  | 33.52                          | 0.00               | 0.00         | 51,336.28 | 0.00          | 0.00                    | 0.00                        |       |
|              |                   |             |       |                                |                    |              |           |               |                         |                             |       |



|                |                  |             |       |                                | Unrealised         |              |            | Realised      |                         | Total                       |  |
|----------------|------------------|-------------|-------|--------------------------------|--------------------|--------------|------------|---------------|-------------------------|-----------------------------|--|
| Investment     | Date             | Description | Units | Accounting<br>Cost<br>Movement | Market<br>Movement | Depreciation | Balance    | Consideration | Accounting<br>Cost Base | Accounting<br>Profit/(loss) |  |
|                | 20/01/2020       | Instalment  | 0.00  | 3,352.24                       | 0.00               | 0.00         | 54,688.52  | 0.00          | 0.00                    | 0.00                        |  |
|                | 20/01/2020       | Instalment  | 0.00  | 125.74                         | 0.00               | 0.00         | 54,814.26  | 0.00          | 0.00                    | 0.00                        |  |
|                | 24/02/2020       | Instalment  | 0.00  | 4.43                           | 0.00               | 0.00         | 54,818.69  | 0.00          | 0.00                    | 0.00                        |  |
|                | 13/05/2020       | Instalment  | 0.00  | 140.00                         | 0.00               | 0.00         | 54,958.69  | 0.00          | 0.00                    | 0.00                        |  |
|                | 30/06/2020       | Revaluation | 0.00  | 0.00                           | (15,098.73)        | 0.00         | 39,859.96  | 0.00          | 0.00                    | 0.00                        |  |
|                | 30/06/2020       |             | 1.00  | 54,958.69                      | (15,098.73)        | 0.00         | 39,859.96  | 0.00          | 0.00                    | 0.00                        |  |
| SS19 - SS Lot  | t 19, Roleystone | 9           |       |                                |                    |              |            |               |                         |                             |  |
|                | 01/07/2019       | Purchase    | 1.00  | 52,861.31                      | 0.00               | 0.00         | 52,861.31  | 0.00          | 0.00                    | 0.00                        |  |
|                | 30/10/2019       | Instalment  | 0.00  | 1,210.17                       | 0.00               | 0.00         | 54,071.48  | 0.00          | 0.00                    | 0.00                        |  |
|                | 14/01/2020       | Instalment  | 0.00  | 35.33                          | 0.00               | 0.00         | 54,106.81  | 0.00          | 0.00                    | 0.00                        |  |
|                | 20/01/2020       | Instalment  | 0.00  | 3,533.15                       | 0.00               | 0.00         | 57,639.96  | 0.00          | 0.00                    | 0.00                        |  |
|                | 20/01/2020       | Instalment  | 0.00  | 132.52                         | 0.00               | 0.00         | 57,772.48  | 0.00          | 0.00                    | 0.00                        |  |
|                | 24/02/2020       | Instalment  | 0.00  | 4.68                           | 0.00               | 0.00         | 57,777.16  | 0.00          | 0.00                    | 0.00                        |  |
|                | 13/05/2020       | Instalment  | 0.00  | 147.55                         | 0.00               | 0.00         | 57,924.71  | 0.00          | 0.00                    | 0.00                        |  |
|                | 30/06/2020       | Revaluation | 0.00  | 0.00                           | (15,913.57)        | 0.00         | 42,011.14  | 0.00          | 0.00                    | 0.00                        |  |
|                | 30/06/2020       |             | 1.00  | 57,924.71                      | (15,913.57)        | 0.00         | 42,011.14  | 0.00          | 0.00                    | 0.00                        |  |
| SS2 - SS Lot 2 | 2, Roleystone    |             |       |                                |                    |              |            |               |                         |                             |  |
|                | 01/07/2019       | Purchase    | 1.00  | 47,766.24                      | 0.00               | 0.00         | 47,766.24  | 0.00          | 0.00                    | 0.00                        |  |
|                | 30/10/2019       | Instalment  | 0.00  | 1,093.53                       | 0.00               | 0.00         | 48,859.77  | 0.00          | 0.00                    | 0.00                        |  |
|                | 14/01/2020       | Instalment  | 0.00  | 31.92                          | 0.00               | 0.00         | 48,891.69  | 0.00          | 0.00                    | 0.00                        |  |
|                | 20/01/2020       | Instalment  | 0.00  | 3,192.60                       | 0.00               | 0.00         | 52,084.29  | 0.00          | 0.00                    | 0.00                        |  |
|                | 20/01/2020       | Instalment  | 0.00  | 119.76                         | 0.00               | 0.00         | 52,204.05  | 0.00          | 0.00                    | 0.00                        |  |
|                | 24/02/2020       | Instalment  | 0.00  | 4.22                           | 0.00               | 0.00         | 52,208.27  | 0.00          | 0.00                    | 0.00                        |  |
|                | 13/05/2020       | Instalment  | 0.00  | 133.34                         | 0.00               | 0.00         | 52,341.61  | 0.00          | 0.00                    | 0.00                        |  |
|                | 30/06/2020       | Revaluation | 0.00  | 0.00                           | 97,658.39          | 0.00         | 150,000.00 | 0.00          | 0.00                    | 0.00                        |  |
|                | 30/06/2020       |             | 1.00  | 52,341.61                      | 97,658.39          | 0.00         | 150,000.00 | 0.00          | 0.00                    | 0.00                        |  |
| SS20 - SS Lot  | t 20, Roleystone | 9           |       |                                |                    |              |            |               |                         |                             |  |
|                | 01/07/2019       | Purchase    | 1.00  | 52,861.31                      | 0.00               | 0.00         | 52,861.31  | 0.00          | 0.00                    | 0.00                        |  |
|                | 30/10/2019       | Instalment  | 0.00  | 1,210.17                       | 0.00               | 0.00         | 54,071.48  | 0.00          | 0.00                    | 0.00                        |  |
|                | 14/01/2020       | Instalment  | 0.00  | 35.33                          | 0.00               | 0.00         | 54,106.81  | 0.00          | 0.00                    | 0.00                        |  |
|                | 20/01/2020       | Instalment  | 0.00  | 3,533.15                       | 0.00               | 0.00         | 57,639.96  | 0.00          | 0.00                    | 0.00                        |  |
|                | 20/01/2020       | Instalment  | 0.00  | 132.52                         | 0.00               | 0.00         | 57,772.48  | 0.00          | 0.00                    | 0.00                        |  |
|                | 24/02/2020       | Instalment  | 0.00  | 4.68                           | 0.00               | 0.00         | 57,777.16  | 0.00          | 0.00                    | 0.00                        |  |
|                | 13/05/2020       | Instalment  | 0.00  | 147.55                         | 0.00               | 0.00         | 57,924.71  | 0.00          | 0.00                    | 0.00                        |  |



As at 30 June 2020

|               |                  |             |       |                                | Unrealised         |              |           |               | Realised                |                             | Total |
|---------------|------------------|-------------|-------|--------------------------------|--------------------|--------------|-----------|---------------|-------------------------|-----------------------------|-------|
| Investment    | Date             | Description | Units | Accounting<br>Cost<br>Movement | Market<br>Movement | Depreciation | Balance   | Consideration | Accounting<br>Cost Base | Accounting<br>Profit/(loss) |       |
|               | 30/06/2020       | Revaluation | 0.00  | 0.00                           | (15,913.57)        | 0.00         | 42,011.14 | 0.00          | 0.00                    | 0.00                        |       |
|               | 30/06/2020       |             | 1.00  | 57,924.71                      | (15,913.57)        | 0.00         | 42,011.14 | 0.00          | 0.00                    | 0.00                        |       |
| SS21 - SS Lot | t 21, Roleystone |             |       |                                |                    |              |           |               |                         |                             |       |
|               | 01/07/2019       | Purchase    | 1.00  | 48,880.79                      | 0.00               | 0.00         | 48,880.79 | 0.00          | 0.00                    | 0.00                        |       |
|               | 30/10/2019       | Instalment  | 0.00  | 1,119.04                       | 0.00               | 0.00         | 49,999.83 | 0.00          | 0.00                    | 0.00                        |       |
|               | 14/01/2020       | Instalment  | 0.00  | 32.67                          | 0.00               | 0.00         | 50,032.50 | 0.00          | 0.00                    | 0.00                        |       |
|               | 20/01/2020       | Instalment  | 0.00  | 3,267.10                       | 0.00               | 0.00         | 53,299.60 | 0.00          | 0.00                    | 0.00                        |       |
|               | 20/01/2020       | Instalment  | 0.00  | 122.54                         | 0.00               | 0.00         | 53,422.14 | 0.00          | 0.00                    | 0.00                        |       |
|               | 24/02/2020       | Instalment  | 0.00  | 4.32                           | 0.00               | 0.00         | 53,426.46 | 0.00          | 0.00                    | 0.00                        |       |
|               | 13/05/2020       | Instalment  | 0.00  | 136.45                         | 0.00               | 0.00         | 53,562.91 | 0.00          | 0.00                    | 0.00                        |       |
|               | 30/06/2020       | Revaluation | 0.00  | 0.00                           | (14,715.26)        | 0.00         | 38,847.65 | 0.00          | 0.00                    | 0.00                        |       |
|               | 30/06/2020       |             | 1.00  | 53,562.91                      | (14,715.26)        | 0.00         | 38,847.65 | 0.00          | 0.00                    | 0.00                        |       |
| SS22 - SS Lot | t 22, Roleystone |             |       |                                |                    |              |           |               |                         |                             |       |
|               | 01/07/2019       | Purchase    | 1.00  | 48,880.79                      | 0.00               | 0.00         | 48,880.79 | 0.00          | 0.00                    | 0.00                        |       |
|               | 30/10/2019       | Instalment  | 0.00  | 1,119.04                       | 0.00               | 0.00         | 49,999.83 | 0.00          | 0.00                    | 0.00                        |       |
|               | 14/01/2020       | Instalment  | 0.00  | 32.67                          | 0.00               | 0.00         | 50,032.50 | 0.00          | 0.00                    | 0.00                        |       |
|               | 20/01/2020       | Instalment  | 0.00  | 3,267.10                       | 0.00               | 0.00         | 53,299.60 | 0.00          | 0.00                    | 0.00                        |       |
|               | 20/01/2020       | Instalment  | 0.00  | 122.54                         | 0.00               | 0.00         | 53,422.14 | 0.00          | 0.00                    | 0.00                        |       |
|               | 24/02/2020       | Instalment  | 0.00  | 4.32                           | 0.00               | 0.00         | 53,426.46 | 0.00          | 0.00                    | 0.00                        |       |
|               | 13/05/2020       | Instalment  | 0.00  | 136.45                         | 0.00               | 0.00         | 53,562.91 | 0.00          | 0.00                    | 0.00                        |       |
|               | 30/06/2020       | Revaluation | 0.00  | 0.00                           | (14,715.26)        | 0.00         | 38,847.65 | 0.00          | 0.00                    | 0.00                        |       |
|               | 30/06/2020       |             | 1.00  | 53,562.91                      | (14,715.26)        | 0.00         | 38,847.65 | 0.00          | 0.00                    | 0.00                        |       |
| SS23 - SS Lot | t 23, Roleystone | •           |       |                                |                    |              |           |               |                         |                             |       |
|               | 01/07/2019       | Purchase    | 1.00  | 48,880.79                      | 0.00               | 0.00         | 48,880.79 | 0.00          | 0.00                    | 0.00                        |       |
|               | 30/10/2019       | Instalment  | 0.00  | 1,119.04                       | 0.00               | 0.00         | 49,999.83 | 0.00          | 0.00                    | 0.00                        |       |
|               | 14/01/2020       | Instalment  | 0.00  | 32.67                          | 0.00               | 0.00         | 50,032.50 | 0.00          | 0.00                    | 0.00                        |       |
|               | 20/01/2020       | Instalment  | 0.00  | 3,267.10                       | 0.00               | 0.00         | 53,299.60 | 0.00          | 0.00                    | 0.00                        |       |
|               | 20/01/2020       | Instalment  | 0.00  | 122.54                         | 0.00               | 0.00         | 53,422.14 | 0.00          | 0.00                    | 0.00                        |       |
|               | 24/02/2020       | Instalment  | 0.00  | 4.32                           | 0.00               | 0.00         | 53,426.46 | 0.00          | 0.00                    | 0.00                        |       |
|               | 13/05/2020       | Instalment  | 0.00  | 136.45                         | 0.00               | 0.00         | 53,562.91 | 0.00          | 0.00                    | 0.00                        |       |
|               | 30/06/2020       | Revaluation | 0.00  | 0.00                           | (14,715.26)        | 0.00         | 38,847.65 | 0.00          | 0.00                    | 0.00                        |       |
|               | 30/06/2020       |             | 1.00  | 53,562.91                      | (14,715.26)        | 0.00         | 38,847.65 | 0.00          | 0.00                    | 0.00                        |       |

MORA WEALTH ACCOUNTERATE

|              |                   |             |       |                                | Unrealised         |              |           |               | Realised                |                             | Total |
|--------------|-------------------|-------------|-------|--------------------------------|--------------------|--------------|-----------|---------------|-------------------------|-----------------------------|-------|
| Investment   | Date              | Description | Units | Accounting<br>Cost<br>Movement | Market<br>Movement | Depreciation | Balance   | Consideration | Accounting<br>Cost Base | Accounting<br>Profit/(loss) |       |
| SS24 - SS Lo | ot 24, Roleystone | 3           |       |                                |                    |              |           |               |                         |                             |       |
|              | 01/07/2019        | Purchase    | 1.00  | 46,014.82                      | 0.00               | 0.00         | 46,014.82 | 0.00          | 0.00                    | 0.00                        |       |
|              | 30/10/2019        | Instalment  | 0.00  | 1,053.43                       | 0.00               | 0.00         | 47,068.25 | 0.00          | 0.00                    | 0.00                        |       |
|              | 14/01/2020        | Instalment  | 0.00  | 30.75                          | 0.00               | 0.00         | 47,099.00 | 0.00          | 0.00                    | 0.00                        |       |
|              | 20/01/2020        | Instalment  | 0.00  | 3,075.54                       | 0.00               | 0.00         | 50,174.54 | 0.00          | 0.00                    | 0.00                        |       |
|              | 20/01/2020        | Instalment  | 0.00  | 115.36                         | 0.00               | 0.00         | 50,289.90 | 0.00          | 0.00                    | 0.00                        |       |
|              | 24/02/2020        | Instalment  | 0.00  | 4.07                           | 0.00               | 0.00         | 50,293.97 | 0.00          | 0.00                    | 0.00                        |       |
|              | 13/05/2020        | Instalment  | 0.00  | 128.45                         | 0.00               | 0.00         | 50,422.42 | 0.00          | 0.00                    | 0.00                        |       |
|              | 30/06/2020        | Revaluation | 0.00  | 0.00                           | (13,852.49)        | 0.00         | 36,569.93 | 0.00          | 0.00                    | 0.00                        |       |
|              | 30/06/2020        |             | 1.00  | 50,422.42                      | (13,852.49)        | 0.00         | 36,569.93 | 0.00          | 0.00                    | 0.00                        |       |
| SS25 - SS Lo | ot 25, Roleystone | 9           |       |                                |                    |              |           |               |                         |                             |       |
|              | 01/07/2019        | Purchase    | 1.00  | 51,905.99                      | 0.00               | 0.00         | 51,905.99 | 0.00          | 0.00                    | 0.00                        |       |
|              | 30/10/2019        | Instalment  | 0.00  | 1,188.30                       | 0.00               | 0.00         | 53,094.29 | 0.00          | 0.00                    | 0.00                        |       |
|              | 14/01/2020        | Instalment  | 0.00  | 34.69                          | 0.00               | 0.00         | 53,128.98 | 0.00          | 0.00                    | 0.00                        |       |
|              | 20/01/2020        | Instalment  | 0.00  | 3,469.29                       | 0.00               | 0.00         | 56,598.27 | 0.00          | 0.00                    | 0.00                        |       |
|              | 20/01/2020        | Instalment  | 0.00  | 130.13                         | 0.00               | 0.00         | 56,728.40 | 0.00          | 0.00                    | 0.00                        |       |
|              | 24/02/2020        | Instalment  | 0.00  | 4.59                           | 0.00               | 0.00         | 56,732.99 | 0.00          | 0.00                    | 0.00                        |       |
|              | 13/05/2020        | Instalment  | 0.00  | 144.89                         | 0.00               | 0.00         | 56,877.88 | 0.00          | 0.00                    | 0.00                        |       |
|              | 30/06/2020        | Revaluation | 0.00  | 0.00                           | (15,625.98)        | 0.00         | 41,251.90 | 0.00          | 0.00                    | 0.00                        |       |
|              | 30/06/2020        |             | 1.00  | 56,877.88                      | (15,625.98)        | 0.00         | 41,251.90 | 0.00          | 0.00                    | 0.00                        |       |
| SS26 - SS Lo | ot 26, Roleystone | •           |       |                                |                    |              |           |               |                         |                             |       |
|              | 01/07/2019        | Purchase    | 1.00  | 54,771.96                      | 0.00               | 0.00         | 54,771.96 | 0.00          | 0.00                    | 0.00                        |       |
|              | 30/10/2019        | Instalment  | 0.00  | 1,253.91                       | 0.00               | 0.00         | 56,025.87 | 0.00          | 0.00                    | 0.00                        |       |
|              | 14/01/2020        | Instalment  | 0.00  | 36.60                          | 0.00               | 0.00         | 56,062.47 | 0.00          | 0.00                    | 0.00                        |       |
|              | 20/01/2020        | Instalment  | 0.00  | 3,660.85                       | 0.00               | 0.00         | 59,723.32 | 0.00          | 0.00                    | 0.00                        |       |
|              | 20/01/2020        | Instalment  | 0.00  | 137.31                         | 0.00               | 0.00         | 59,860.63 | 0.00          | 0.00                    | 0.00                        |       |
|              | 24/02/2020        | Instalment  | 0.00  | 4.84                           | 0.00               | 0.00         | 59,865.47 | 0.00          | 0.00                    | 0.00                        |       |
|              | 13/05/2020        | Instalment  | 0.00  | 152.88                         | 0.00               | 0.00         | 60,018.35 | 0.00          | 0.00                    | 0.00                        |       |
|              | 30/06/2020        | Revaluation | 0.00  | 0.00                           | (16,488.74)        | 0.00         | 43,529.61 | 0.00          | 0.00                    | 0.00                        |       |
|              | 30/06/2020        |             | 1.00  | 60,018.35                      | (16,488.74)        | 0.00         | 43,529.61 | 0.00          | 0.00                    | 0.00                        |       |
| SS27 - SS Lo | ot 27, Roleystone | )           |       |                                |                    |              |           |               |                         |                             |       |
|              | 01/07/2019        | Purchase    | 1.00  | 54,771.96                      | 0.00               | 0.00         | 54,771.96 | 0.00          | 0.00                    | 0.00                        |       |
|              | 30/10/2019        | Instalment  | 0.00  | 1,253.91                       | 0.00               | 0.00         | 56,025.87 | 0.00          | 0.00                    | 0.00                        |       |
|              | 14/01/2020        | Instalment  | 0.00  | 36.60                          | 0.00               | 0.00         | 56,062.47 | 0.00          | 0.00                    | 0.00                        |       |



As at 30 June 2020

|              |               |             |        |                                | Unrealised         |              |            | Realised      |                         | Total                       |  |
|--------------|---------------|-------------|--------|--------------------------------|--------------------|--------------|------------|---------------|-------------------------|-----------------------------|--|
| Investment   | Date          | Description | Units  | Accounting<br>Cost<br>Movement | Market<br>Movement | Depreciation | Balance    | Consideration | Accounting<br>Cost Base | Accounting<br>Profit/(loss) |  |
|              | 20/01/2020    | Instalment  | 0.00   | 3,660.85                       | 0.00               | 0.00         | 59,723.32  | 0.00          | 0.00                    | 0.00                        |  |
|              | 20/01/2020    | Instalment  | 0.00   | 137.31                         | 0.00               | 0.00         | 59,860.63  | 0.00          | 0.00                    | 0.00                        |  |
|              | 24/02/2020    | Instalment  | 0.00   | 4.84                           | 0.00               | 0.00         | 59,865.47  | 0.00          | 0.00                    | 0.00                        |  |
|              | 13/05/2020    | Instalment  | 0.00   | 152.89                         | 0.00               | 0.00         | 60,018.36  | 0.00          | 0.00                    | 0.00                        |  |
|              | 30/06/2020    | Revaluation | 0.00   | 0.00                           | (16,488.75)        | 0.00         | 43,529.61  | 0.00          | 0.00                    | 0.00                        |  |
|              | 30/06/2020    |             | 1.00   | 60,018.36                      | (16,488.75)        | 0.00         | 43,529.61  | 0.00          | 0.00                    | 0.00                        |  |
| SS3 - SS Lot | 3, Roleystone |             |        |                                |                    |              |            |               |                         |                             |  |
|              | 01/07/2019    | Purchase    | 1.00   | 47,766.24                      | 0.00               | 0.00         | 47,766.24  | 0.00          | 0.00                    | 0.00                        |  |
|              | 30/10/2019    | Instalment  | 0.00   | 1,093.53                       | 0.00               | 0.00         | 48,859.77  | 0.00          | 0.00                    | 0.00                        |  |
|              | 14/01/2020    | Instalment  | 0.00   | 31.92                          | 0.00               | 0.00         | 48,891.69  | 0.00          | 0.00                    | 0.00                        |  |
|              | 20/01/2020    | Instalment  | 0.00   | 3,192.60                       | 0.00               | 0.00         | 52,084.29  | 0.00          | 0.00                    | 0.00                        |  |
|              | 20/01/2020    | Instalment  | 0.00   | 119.76                         | 0.00               | 0.00         | 52,204.05  | 0.00          | 0.00                    | 0.00                        |  |
|              | 24/02/2020    | Instalment  | 0.00   | 4.22                           | 0.00               | 0.00         | 52,208.27  | 0.00          | 0.00                    | 0.00                        |  |
|              | 14/04/2020    | Disposal    | (1.00) | (52,208.27)                    | 0.00               | 0.00         | 0.00       | 257,553.96    | 52,208.27               | 205,345.69                  |  |
|              | 14/04/2020    | Instalment  | 0.00   | 1,611.88                       | 0.00               | 0.00         | 1,611.88   | 0.00          | 0.00                    | 0.00                        |  |
|              | 30/06/2020    | Revaluation | 0.00   | 0.00                           | (1,611.88)         | 0.00         | 0.00       | 0.00          | 0.00                    | 0.00                        |  |
|              | 30/06/2020    |             | 0.00   | 1,611.88                       | (1,611.88)         | 0.00         | 0.00       | 257,553.96    | 52,208.27               | 205,345.69                  |  |
| SS4 - SS Lot | 4, Roleystone |             |        |                                |                    |              |            |               |                         |                             |  |
|              | 01/07/2019    | Purchase    | 1.00   | 47,766.24                      | 0.00               | 0.00         | 47,766.24  | 0.00          | 0.00                    | 0.00                        |  |
|              | 30/10/2019    | Instalment  | 0.00   | 1,093.53                       | 0.00               | 0.00         | 48,859.77  | 0.00          | 0.00                    | 0.00                        |  |
|              | 14/01/2020    | Instalment  | 0.00   | 31.92                          | 0.00               | 0.00         | 48,891.69  | 0.00          | 0.00                    | 0.00                        |  |
|              | 20/01/2020    | Instalment  | 0.00   | 3,192.60                       | 0.00               | 0.00         | 52,084.29  | 0.00          | 0.00                    | 0.00                        |  |
|              | 20/01/2020    | Instalment  | 0.00   | 119.76                         | 0.00               | 0.00         | 52,204.05  | 0.00          | 0.00                    | 0.00                        |  |
|              | 24/02/2020    | Instalment  | 0.00   | 4.22                           | 0.00               | 0.00         | 52,208.27  | 0.00          | 0.00                    | 0.00                        |  |
|              | 13/05/2020    | Instalment  | 0.00   | 133.34                         | 0.00               | 0.00         | 52,341.61  | 0.00          | 0.00                    | 0.00                        |  |
|              | 30/06/2020    | Revaluation | 0.00   | 0.00                           | 97,658.39          | 0.00         | 150,000.00 | 0.00          | 0.00                    | 0.00                        |  |
|              | 30/06/2020    |             | 1.00   | 52,341.61                      | 97,658.39          | 0.00         | 150,000.00 | 0.00          | 0.00                    | 0.00                        |  |
| SS5 - SS Lot | 5, Roleystone |             |        |                                |                    |              |            |               |                         |                             |  |
|              | 01/07/2019    | Purchase    | 1.00   | 47,766.24                      | 0.00               | 0.00         | 47,766.24  | 0.00          | 0.00                    | 0.00                        |  |
|              | 30/10/2019    | Instalment  | 0.00   | 1,093.53                       | 0.00               | 0.00         | 48,859.77  | 0.00          | 0.00                    | 0.00                        |  |
|              | 14/01/2020    | Instalment  | 0.00   | 31.92                          | 0.00               | 0.00         | 48,891.69  | 0.00          | 0.00                    | 0.00                        |  |
|              | 20/01/2020    | Instalment  | 0.00   | 3,192.60                       | 0.00               | 0.00         | 52,084.29  | 0.00          | 0.00                    | 0.00                        |  |
|              | 20/01/2020    | Instalment  | 0.00   | 119.76                         | 0.00               | 0.00         | 52,204.05  | 0.00          | 0.00                    | 0.00                        |  |
|              | 24/02/2020    | Instalment  | 0.00   | 4.22                           | 0.00               | 0.00         | 52,208.27  | 0.00          | 0.00                    | 0.00                        |  |

MUDA WEALTH ACCOUNTLANTS

|              |               |             |       |                                | Unrealised         |              |            |               | Realised                |                             | Total |
|--------------|---------------|-------------|-------|--------------------------------|--------------------|--------------|------------|---------------|-------------------------|-----------------------------|-------|
| Investment   | Date          | Description | Units | Accounting<br>Cost<br>Movement | Market<br>Movement | Depreciation | Balance    | Consideration | Accounting<br>Cost Base | Accounting<br>Profit/(loss) |       |
|              | 13/05/2020    | Instalment  | 0.00  | 133.34                         | 0.00               | 0.00         | 52,341.61  | 0.00          | 0.00                    | 0.00                        |       |
|              | 30/06/2020    | Revaluation | 0.00  | 0.00                           | 97,658.39          | 0.00         | 150,000.00 | 0.00          | 0.00                    | 0.00                        |       |
|              | 30/06/2020    |             | 1.00  | 52,341.61                      | 97,658.39          | 0.00         | 150,000.00 | 0.00          | 0.00                    | 0.00                        |       |
| SS6 - SS Lot | 6, Roleystone |             |       |                                |                    |              |            |               |                         |                             |       |
|              | 01/07/2019    | Purchase    | 1.00  | 47,766.24                      | 0.00               | 0.00         | 47,766.24  | 0.00          | 0.00                    | 0.00                        |       |
|              | 30/10/2019    | Instalment  | 0.00  | 1,093.53                       | 0.00               | 0.00         | 48,859.77  | 0.00          | 0.00                    | 0.00                        |       |
|              | 14/01/2020    | Instalment  | 0.00  | 31.92                          | 0.00               | 0.00         | 48,891.69  | 0.00          | 0.00                    | 0.00                        |       |
|              | 20/01/2020    | Instalment  | 0.00  | 3,192.60                       | 0.00               | 0.00         | 52,084.29  | 0.00          | 0.00                    | 0.00                        |       |
|              | 20/01/2020    | Instalment  | 0.00  | 119.76                         | 0.00               | 0.00         | 52,204.05  | 0.00          | 0.00                    | 0.00                        |       |
|              | 24/02/2020    | Instalment  | 0.00  | 4.22                           | 0.00               | 0.00         | 52,208.27  | 0.00          | 0.00                    | 0.00                        |       |
|              | 13/05/2020    | Instalment  | 0.00  | 133.34                         | 0.00               | 0.00         | 52,341.61  | 0.00          | 0.00                    | 0.00                        |       |
|              | 30/06/2020    | Revaluation | 0.00  | 0.00                           | 97,658.39          | 0.00         | 150,000.00 | 0.00          | 0.00                    | 0.00                        |       |
|              | 30/06/2020    |             | 1.00  | 52,341.61                      | 97,658.39          | 0.00         | 150,000.00 | 0.00          | 0.00                    | 0.00                        |       |
| SS7 - SS Lot | 7, Roleystone |             |       |                                |                    |              |            |               |                         |                             |       |
|              | 01/07/2019    | Purchase    | 1.00  | 47,766.24                      | 0.00               | 0.00         | 47,766.24  | 0.00          | 0.00                    | 0.00                        |       |
|              | 30/10/2019    | Instalment  | 0.00  | 1,093.53                       | 0.00               | 0.00         | 48,859.77  | 0.00          | 0.00                    | 0.00                        |       |
|              | 14/01/2020    | Instalment  | 0.00  | 31.92                          | 0.00               | 0.00         | 48,891.69  | 0.00          | 0.00                    | 0.00                        |       |
|              | 20/01/2020    | Instalment  | 0.00  | 3,192.60                       | 0.00               | 0.00         | 52,084.29  | 0.00          | 0.00                    | 0.00                        |       |
|              | 20/01/2020    | Instalment  | 0.00  | 119.76                         | 0.00               | 0.00         | 52,204.05  | 0.00          | 0.00                    | 0.00                        |       |
|              | 24/02/2020    | Instalment  | 0.00  | 4.22                           | 0.00               | 0.00         | 52,208.27  | 0.00          | 0.00                    | 0.00                        |       |
|              | 13/05/2020    | Instalment  | 0.00  | 133.34                         | 0.00               | 0.00         | 52,341.61  | 0.00          | 0.00                    | 0.00                        |       |
|              | 30/06/2020    | Revaluation | 0.00  | 0.00                           | 97,658.39          | 0.00         | 150,000.00 | 0.00          | 0.00                    | 0.00                        |       |
|              | 30/06/2020    |             | 1.00  | 52,341.61                      | 97,658.39          | 0.00         | 150,000.00 | 0.00          | 0.00                    | 0.00                        |       |
| SS8 - SS Lot | 8, Roleystone |             |       |                                |                    |              |            |               |                         |                             |       |
|              | 01/07/2019    | Purchase    | 1.00  | 47,766.24                      | 0.00               | 0.00         | 47,766.24  | 0.00          | 0.00                    | 0.00                        |       |
|              | 30/10/2019    | Instalment  | 0.00  | 1,093.53                       | 0.00               | 0.00         | 48,859.77  | 0.00          | 0.00                    | 0.00                        |       |
|              | 14/01/2020    | Instalment  | 0.00  | 31.92                          | 0.00               | 0.00         | 48,891.69  | 0.00          | 0.00                    | 0.00                        |       |
|              | 20/01/2020    | Instalment  | 0.00  | 3,192.60                       | 0.00               | 0.00         | 52,084.29  | 0.00          | 0.00                    | 0.00                        |       |
|              | 20/01/2020    | Instalment  | 0.00  | 119.76                         | 0.00               | 0.00         | 52,204.05  | 0.00          | 0.00                    | 0.00                        |       |
|              | 24/02/2020    | Instalment  | 0.00  | 4.22                           | 0.00               | 0.00         | 52,208.27  | 0.00          | 0.00                    | 0.00                        |       |
|              | 13/05/2020    | Instalment  | 0.00  | 133.34                         | 0.00               | 0.00         | 52,341.61  | 0.00          | 0.00                    | 0.00                        |       |
|              | 30/06/2020    | Revaluation | 0.00  | 0.00                           | 97,658.39          | 0.00         | 150,000.00 | 0.00          | 0.00                    | 0.00                        |       |
|              | 30/06/2020    |             | 1.00  | 52,341.61                      | 97,658.39          | 0.00         | 150,000.00 | 0.00          | 0.00                    | 0.00                        |       |
|              |               |             |       |                                |                    |              |            |               |                         |                             |       |



|               |                 |                 |            |                                | Unrealised         |              |           | Realised      |                         | Total                       |         |
|---------------|-----------------|-----------------|------------|--------------------------------|--------------------|--------------|-----------|---------------|-------------------------|-----------------------------|---------|
| Investment    | Date            | Description     | Units      | Accounting<br>Cost<br>Movement | Market<br>Movement | Depreciation | Balance   | Consideration | Accounting<br>Cost Base | Accounting<br>Profit/(loss) |         |
| S9 - SS Lot 9 | ), Roleystone   |                 |            |                                |                    |              |           |               |                         |                             |         |
|               | 01/07/2019      | Purchase        | 1.00       | 41,078.97                      | 0.00               | 0.00         | 41,078.97 | 0.00          | 0.00                    | 0.00                        |         |
|               | 30/10/2019      | Instalment      | 0.00       | 940.43                         | 0.00               | 0.00         | 42,019.40 | 0.00          | 0.00                    | 0.00                        |         |
|               | 14/01/2020      | Instalment      | 0.00       | 27.45                          | 0.00               | 0.00         | 42,046.85 | 0.00          | 0.00                    | 0.00                        |         |
|               | 20/01/2020      | Instalment      | 0.00       | 2,745.64                       | 0.00               | 0.00         | 44,792.49 | 0.00          | 0.00                    | 0.00                        |         |
|               | 20/01/2020      | Instalment      | 0.00       | 102.98                         | 0.00               | 0.00         | 44,895.47 | 0.00          | 0.00                    | 0.00                        |         |
|               | 24/02/2020      | Instalment      | 0.00       | 3.64                           | 0.00               | 0.00         | 44,899.11 | 0.00          | 0.00                    | 0.00                        |         |
|               | 13/05/2020      | Instalment      | 0.00       | 114.66                         | 0.00               | 0.00         | 45,013.77 | 0.00          | 0.00                    | 0.00                        |         |
|               | 30/06/2020      | Revaluation     | 0.00       | 0.00                           | (12,366.56)        | 0.00         | 32,647.21 | 0.00          | 0.00                    | 0.00                        |         |
|               | 30/06/2020      |                 | 1.00       | 45,013.77                      | (12,366.56)        | 0.00         | 32,647.21 | 0.00          | 0.00                    | 0.00                        |         |
| BC.AX - Wes   | stpac Banking   | Corporation     |            |                                |                    |              |           |               |                         |                             |         |
|               | 17/03/2020      | Purchase        | 600.00     | 10,689.59                      | 0.00               | 0.00         | 10,689.59 | 0.00          | 0.00                    | 0.00                        |         |
|               | 17/03/2020      | Purchase        | 600.00     | 10,290.59                      | 0.00               | 0.00         | 20,980.18 | 0.00          | 0.00                    | 0.00                        |         |
|               | 17/03/2020      | Disposal        | (1,200.00) | (20,980.18)                    | 0.00               | 0.00         | 0.00      | 20,439.03     | 20,980.18               | (541.15)                    |         |
|               | 30/06/2020      |                 | 0.00       | 0.00                           | 0.00               | 0.00         | 0.00      | 20,439.03     | 20,980.18               | (541.15)                    |         |
| PL.AX - Woo   | odside Petroleu | m Ltd           |            |                                |                    |              |           |               |                         |                             |         |
|               | 01/07/2019      | Opening Balance | 0.00       | 0.00                           | 0.00               | 0.00         | 0.00      | 0.00          | 0.00                    | 0.00                        |         |
|               | 11/03/2020      | Purchase        | 3,000.00   | 65,587.72                      | 0.00               | 0.00         | 65,587.72 | 0.00          | 0.00                    | 0.00                        |         |
|               | 11/03/2020      | Disposal        | (2,000.00) | (43,725.15)                    | 0.00               | 0.00         | 21,862.57 | 43,635.23     | 43,725.15               | (89.92)                     |         |
|               | 17/03/2020      | Disposal        | (500.00)   | (10,931.29)                    | 0.00               | 0.00         | 10,931.28 | 9,630.91      | 10,931.29               | (1,300.38)                  |         |
|               | 07/04/2020      | Disposal        | (500.00)   | (10,931.29)                    | 0.00               | 0.00         | (0.01)    | 10,086.41     | 10,931.29               | (844.88)                    |         |
|               | 30/06/2020      | Revaluation     | 0.00       | 0.00                           | 0.01               | 0.00         | 0.00      | 0.00          | 0.00                    | 0.00                        |         |
|               | 30/06/2020      |                 | 0.00       | (0.01)                         | 0.01               | 0.00         | 0.00      | 63,352.55     | 65,587.73               | (2,235.18)                  |         |
| otal Market M | Novement        |                 |            |                                | 752,883.27         |              |           |               |                         | 202,718.78                  | 955,602 |



| Investment | t Transaction<br>Date       | Contract<br>Date | CGT<br>Transaction<br>Type | Units | Cost Base | Cost Base Adj<br>Tax Def | Cost Base Adj<br>Tax Free | Reduced Cost<br>Base | Adjusted Cost<br>Base | Net Other<br>Capital Gain | Net Indexed<br>Gain | Gross<br>Discounted<br>Gain | CGT Loss |
|------------|-----------------------------|------------------|----------------------------|-------|-----------|--------------------------|---------------------------|----------------------|-----------------------|---------------------------|---------------------|-----------------------------|----------|
| Real Esta  | te Propertie                | s ( Australi     | an - Residential)          |       |           |                          |                           |                      |                       |                           |                     |                             |          |
| BS Lot     | 1, Roleystone               |                  |                            |       |           |                          |                           |                      |                       |                           |                     |                             |          |
|            | 01/07/2019                  | 01/07/2019       | Purchase                   | 1.00  | 18,628.84 |                          |                           |                      |                       |                           |                     |                             |          |
|            | 30/10/2019                  | 01/07/2019       | Instalment                 |       | 426.47    |                          |                           |                      |                       |                           |                     |                             |          |
|            | 14/01/2020                  | 01/07/2019       | Instalment                 |       | 12.45     |                          |                           |                      |                       |                           |                     |                             |          |
|            | 20/01/2020                  | 01/07/2019       | Instalment                 |       | 1,245.12  |                          |                           |                      |                       |                           |                     |                             |          |
|            | 20/01/2020                  | 01/07/2019       | Instalment                 |       | 46.70     |                          |                           |                      |                       |                           |                     |                             |          |
|            | 24/02/2020                  | 01/07/2019       | Instalment                 |       | 1.65      |                          |                           |                      |                       |                           |                     |                             |          |
|            | 13/05/2020                  | 01/07/2019       | Instalment                 |       | 52.00     |                          |                           |                      |                       |                           |                     |                             |          |
| BS Lot     | 10, Roleyston<br>01/07/2019 |                  | Purchase                   | 1.00  | 18,628.84 |                          |                           |                      |                       |                           |                     |                             |          |
|            | 30/10/2019                  | 01/07/2019       | Instalment                 |       | 426.47    |                          |                           |                      |                       |                           |                     |                             |          |
|            | 14/01/2020                  | 01/07/2019       | Instalment                 |       | 12.45     |                          |                           |                      |                       |                           |                     |                             |          |



| Investment | t Transaction<br>Date       | Contract<br>Date | CGT<br>Transaction<br>Type | Units | Cost Base | Cost Base Adj<br>Tax Def | Reduced Cost<br>Base | Adjusted Cost<br>Base | Net Other<br>Capital Gain | Net Indexed<br>Gain | Gross<br>Discounted<br>Gain | CGT Loss |
|------------|-----------------------------|------------------|----------------------------|-------|-----------|--------------------------|----------------------|-----------------------|---------------------------|---------------------|-----------------------------|----------|
| Real Esta  | te Propertie                | es ( Australi    | an - Residential)          |       |           |                          |                      |                       |                           |                     |                             |          |
|            | 20/01/2020                  | 01/07/2019       | Instalment                 |       | 1,245.12  |                          |                      |                       |                           |                     |                             |          |
|            | 20/01/2020                  | 01/07/2019       | Instalment                 |       | 46.70     |                          |                      |                       |                           |                     |                             |          |
|            | 24/02/2020                  | 01/07/2019       | Instalment                 |       | 1.65      |                          |                      |                       |                           |                     |                             |          |
|            | 13/05/2020                  | 01/07/2019       | Instalment                 |       | 52.00     |                          |                      |                       |                           |                     |                             |          |
| BS Lot     | 11, Roleyston<br>01/07/2019 |                  | Purchase                   | 1.00  | 18,628.84 |                          |                      |                       |                           |                     |                             |          |
|            | 30/10/2019                  | 01/07/2019       | Instalment                 |       | 426.47    |                          |                      |                       |                           |                     |                             |          |
|            | 14/01/2020                  | 01/07/2019       | Instalment                 |       | 12.45     |                          |                      |                       |                           |                     |                             |          |
|            | 20/01/2020                  | 01/07/2019       | Instalment                 |       | 1,245.12  |                          |                      |                       |                           |                     |                             |          |
|            | 20/01/2020                  | 01/07/2019       | Instalment                 |       | 46.70     |                          |                      |                       |                           |                     |                             |          |
|            | 24/02/2020                  | 01/07/2019       | Instalment                 |       | 1.65      |                          |                      |                       |                           |                     |                             |          |



| Investment | t Transaction<br>Date | Contract<br>Date | CGT<br>Transaction<br>Type | Units | Cost Base | Cost Base Adj<br>Tax Def | Cost Base Adj<br>Tax Free | Reduced Cost<br>Base | Adjusted Cost<br>Base | Net Other<br>Capital Gain | Net Indexed<br>Gain | Gross<br>Discounted<br>Gain | CGT Loss |
|------------|-----------------------|------------------|----------------------------|-------|-----------|--------------------------|---------------------------|----------------------|-----------------------|---------------------------|---------------------|-----------------------------|----------|
| Real Esta  | te Propertie          | s ( Australi     | an - Residential)          |       |           |                          |                           |                      |                       |                           |                     |                             |          |
|            | 13/05/2020            | 01/07/2019       | Instalment                 |       | 52.00     |                          |                           |                      |                       |                           |                     |                             |          |
| BS Lot     | 12, Roleyston         | e                |                            |       |           |                          |                           |                      |                       |                           |                     |                             |          |
|            | 01/07/2019            |                  | Purchase                   | 1.00  | 18,628.84 |                          |                           |                      |                       |                           |                     |                             |          |
|            | 30/10/2019            | 01/07/2019       | Instalment                 |       | 426.47    |                          |                           |                      |                       |                           |                     |                             |          |
|            | 14/01/2020            | 01/07/2019       | Instalment                 |       | 12.45     |                          |                           |                      |                       |                           |                     |                             |          |
|            | 20/01/2020            | 01/07/2019       | Instalment                 |       | 46.70     |                          |                           |                      |                       |                           |                     |                             |          |
|            | 20/01/2020            | 01/07/2019       | Instalment                 |       | 1,245.12  |                          |                           |                      |                       |                           |                     |                             |          |
|            | 24/02/2020            | 01/07/2019       | Instalment                 |       | 1.65      |                          |                           |                      |                       |                           |                     |                             |          |
|            | 13/05/2020            | 01/07/2019       | Instalment                 |       | 52.00     |                          |                           |                      |                       |                           |                     |                             |          |
| BS Lot     | 13, Roleyston         | e                |                            |       |           |                          |                           |                      |                       |                           |                     |                             |          |
|            | 01/07/2019            | 01/07/2019       | Purchase                   | 1.00  | 20,125.51 |                          |                           |                      |                       |                           |                     |                             |          |
|            | 30/10/2019            | 01/07/2019       | Instalment                 |       | 460.74    |                          |                           |                      |                       |                           |                     |                             |          |



| Investment | Transaction<br>Date         | Contract<br>Date | CGT<br>Transaction<br>Type | Units | Cost Base | Cost Base Adj<br>Tax Def | Cost Base Adj<br>Tax Free | Reduced Cos<br>Bas | t Adjusted Cost<br>e Base | Net Other<br>Capital Gain | Net Indexed<br>Gain | Gross<br>Discounted<br>Gain | CGT Loss |
|------------|-----------------------------|------------------|----------------------------|-------|-----------|--------------------------|---------------------------|--------------------|---------------------------|---------------------------|---------------------|-----------------------------|----------|
| Real Estat | te Propertie                | s ( Australi     | an - Residential)          |       |           |                          |                           |                    |                           |                           |                     |                             |          |
|            | 14/01/2020                  | 01/07/2019       | Instalment                 |       | 13.45     |                          |                           |                    |                           |                           |                     |                             |          |
|            | 20/01/2020                  | 01/07/2019       | Instalment                 |       | 50.45     |                          |                           |                    |                           |                           |                     |                             |          |
|            | 20/01/2020                  | 01/07/2019       | Instalment                 |       | 1,345.15  |                          |                           |                    |                           |                           |                     |                             |          |
|            | 24/02/2020                  | 01/07/2019       | Instalment                 |       | 1.78      |                          |                           |                    |                           |                           |                     |                             |          |
|            | 13/05/2020                  | 01/07/2019       | Instalment                 |       | 56.18     |                          |                           |                    |                           |                           |                     |                             |          |
|            | 14, Roleyston<br>01/07/2019 |                  | Purchase                   | 1.00  | 20,125.51 |                          |                           |                    |                           |                           |                     |                             |          |
|            | 01/07/2019                  | 01/07/2019       | Fulchase                   | 1.00  | 20,125.51 |                          |                           |                    |                           |                           |                     |                             |          |
|            | 30/10/2019                  | 01/07/2019       | Instalment                 |       | 460.74    |                          |                           |                    |                           |                           |                     |                             |          |
|            | 14/01/2020                  | 01/07/2019       | Instalment                 |       | 13.45     |                          |                           |                    |                           |                           |                     |                             |          |
|            | 20/01/2020                  | 01/07/2019       | Instalment                 |       | 50.45     |                          |                           |                    |                           |                           |                     |                             |          |
|            | 20/01/2020                  | 01/07/2019       | Instalment                 |       | 1,345.14  |                          |                           |                    |                           |                           |                     |                             |          |



| Investment | Transaction<br>Date | Contract<br>Date | CGT<br>Transaction<br>Type | Units | Cost Base | Cost Base Adj<br>Tax Def | Cost Base Adj<br>Tax Free | Reduced Cos<br>Base | t Adjusted Cost<br>Base | Net Other<br>Capital Gain | Net Indexed<br>Gain | Gross<br>Discounted<br>Gain | CGT Loss |
|------------|---------------------|------------------|----------------------------|-------|-----------|--------------------------|---------------------------|---------------------|-------------------------|---------------------------|---------------------|-----------------------------|----------|
| Real Estat | e Propertie         | s ( Australia    | an - Residential)          |       |           |                          |                           |                     |                         |                           |                     |                             |          |
|            | 24/02/2020          | 01/07/2019       | Instalment                 |       | 1.79      |                          |                           |                     |                         |                           |                     |                             |          |
|            | 13/05/2020          | 01/07/2019       | Instalment                 |       | 56.18     |                          |                           |                     |                         |                           |                     |                             |          |
| BS Lot     | 15, Roleyston       | e                |                            |       |           |                          |                           |                     |                         |                           |                     |                             |          |
|            | 01/07/2019          | 01/07/2019       | Purchase                   | 1.00  | 20,300.65 |                          |                           |                     |                         |                           |                     |                             |          |
|            | 30/10/2019          | 01/07/2019       | Instalment                 |       | 464.75    |                          |                           |                     |                         |                           |                     |                             |          |
|            | 14/01/2020          | 01/07/2019       | Instalment                 |       | 13.57     |                          |                           |                     |                         |                           |                     |                             |          |
|            | 20/01/2020          | 01/07/2019       | Instalment                 |       | 50.89     |                          |                           |                     |                         |                           |                     |                             |          |
|            | 20/01/2020          | 01/07/2019       | Instalment                 |       | 1,356.85  |                          |                           |                     |                         |                           |                     |                             |          |
|            | 24/02/2020          | 01/07/2019       | Instalment                 |       | 1.80      |                          |                           |                     |                         |                           |                     |                             |          |
|            | 13/05/2020          |                  | Instalment                 |       | 56.65     |                          |                           |                     |                         |                           |                     |                             |          |
| BS Lot     | 16, Roleyston       |                  |                            |       |           |                          |                           |                     |                         |                           |                     |                             |          |
|            | 01/07/2019          | 01/07/2019       | Purchase                   | 1.00  | 19,138.34 |                          |                           |                     |                         |                           |                     |                             |          |



| Investment | Transaction<br>Date | Contract<br>Date | CGT<br>Transaction<br>Type | Units | Cost Base | Cost Base Adj<br>Tax Def | Cost Base Adj<br>Tax Free | Reduced Cost<br>Base | Adjusted Cost<br>Base | Net Other<br>Capital Gain | Net Indexed<br>Gain | Gross<br>Discounted<br>Gain | CGT Loss |
|------------|---------------------|------------------|----------------------------|-------|-----------|--------------------------|---------------------------|----------------------|-----------------------|---------------------------|---------------------|-----------------------------|----------|
| Real Estat | te Propertie        | s ( Australi     | an - Residential)          |       |           |                          |                           |                      |                       |                           |                     |                             |          |
|            | 30/10/2019          | 01/07/2019       | Instalment                 |       | 438.14    |                          |                           |                      |                       |                           |                     |                             |          |
|            | 14/01/2020          | 01/07/2019       | Instalment                 |       | 12.79     |                          |                           |                      |                       |                           |                     |                             |          |
|            | 20/01/2020          | 01/07/2019       | Instalment                 |       | 1,279.15  |                          |                           |                      |                       |                           |                     |                             |          |
|            | 20/01/2020          | 01/07/2019       | Instalment                 |       | 47.98     |                          |                           |                      |                       |                           |                     |                             |          |
|            | 24/02/2020          | 01/07/2019       | Instalment                 |       | 1.70      |                          |                           |                      |                       |                           |                     |                             |          |
|            | 13/05/2020          | 01/07/2019       | Instalment                 |       | 53.41     |                          |                           |                      |                       |                           |                     |                             |          |
| BS Lot     | 17, Roleyston       | e                |                            |       |           |                          |                           |                      |                       |                           |                     |                             |          |
|            | 01/07/2019          | 01/07/2019       | Purchase                   | 1.00  | 20,300.66 |                          |                           |                      |                       |                           |                     |                             |          |
|            | 30/10/2019          | 01/07/2019       | Instalment                 |       | 464.73    |                          |                           |                      |                       |                           |                     |                             |          |
|            | 14/01/2020          | 01/07/2019       | Instalment                 |       | 13.57     |                          |                           |                      |                       |                           |                     |                             |          |
|            | 20/01/2020          | 01/07/2019       | Instalment                 |       | 1,356.84  |                          |                           |                      |                       |                           |                     |                             |          |



| Investment | Transactior<br>Date         | Contract<br>Date | CGT<br>Transaction<br>Type | Units | Cost Base | Cost Base Adj<br>Tax Def |  | Adjusted Cost<br>Base | Net Other<br>Capital Gain | Net Indexed<br>Gain | Gross<br>Discounted<br>Gain | CGT Loss |
|------------|-----------------------------|------------------|----------------------------|-------|-----------|--------------------------|--|-----------------------|---------------------------|---------------------|-----------------------------|----------|
| Real Estat | te Propertie                | es ( Australi    | an - Residential)          |       |           |                          |  |                       |                           |                     |                             |          |
|            | 20/01/2020                  | 01/07/2019       | Instalment                 |       | 50.89     |                          |  |                       |                           |                     |                             |          |
|            | 24/02/2020                  | 01/07/2019       | Instalment                 |       | 1.80      |                          |  |                       |                           |                     |                             |          |
|            | 13/05/2020                  | 01/07/2019       | Instalment                 |       | 56.65     |                          |  |                       |                           |                     |                             |          |
|            | 2, Roleystone<br>01/07/2019 | 01/07/2019       | Purchase                   | 1.00  | 18,628.84 |                          |  |                       |                           |                     |                             |          |
|            | 30/10/2019                  | 01/07/2019       | Instalment                 |       | 426.47    |                          |  |                       |                           |                     |                             |          |
|            | 14/01/2020                  | 01/07/2019       | Instalment                 |       | 12.45     |                          |  |                       |                           |                     |                             |          |
|            | 20/01/2020                  | 01/07/2019       | Instalment                 |       | 1,245.12  |                          |  |                       |                           |                     |                             |          |
|            | 20/01/2020                  | 01/07/2019       | Instalment                 |       | 46.70     |                          |  |                       |                           |                     |                             |          |
|            | 24/02/2020                  | 01/07/2019       | Instalment                 |       | 1.65      |                          |  |                       |                           |                     |                             |          |
|            | 13/05/2020                  | 01/07/2019       | Instalment                 |       | 52.00     |                          |  |                       |                           |                     |                             |          |



| Investment | t Transaction<br>Date       | Contract<br>Date | CGT<br>Transaction<br>Type | Units | Cost Base | Cost Base Adj<br>Tax Def | Cost Base Adj<br>Tax Free | Adjusted Cost<br>Base | Net Other<br>Capital Gain | Net Indexed<br>Gain | Gross<br>Discounted<br>Gain | CGT Loss |
|------------|-----------------------------|------------------|----------------------------|-------|-----------|--------------------------|---------------------------|-----------------------|---------------------------|---------------------|-----------------------------|----------|
| Real Esta  | te Propertie                | s ( Australi     | an - Residential)          |       |           |                          |                           |                       |                           |                     |                             |          |
| BS Lot     | 3, Roleystone               |                  |                            |       |           |                          |                           |                       |                           |                     |                             |          |
|            | 01/07/2019                  | 01/07/2019       | Purchase                   | 1.00  | 18,628.84 |                          |                           |                       |                           |                     |                             |          |
|            | 30/10/2019                  | 01/07/2019       | Instalment                 |       | 426.47    |                          |                           |                       |                           |                     |                             |          |
|            | 14/01/2020                  | 01/07/2019       | Instalment                 |       | 12.45     |                          |                           |                       |                           |                     |                             |          |
|            | 20/01/2020                  | 01/07/2019       | Instalment                 |       | 46.70     |                          |                           |                       |                           |                     |                             |          |
|            | 20/01/2020                  | 01/07/2019       | Instalment                 |       | 1,245.12  |                          |                           |                       |                           |                     |                             |          |
|            | 24/02/2020                  | 01/07/2019       | Instalment                 |       | 1.65      |                          |                           |                       |                           |                     |                             |          |
|            | 13/05/2020                  | 01/07/2019       | Instalment                 |       | 52.00     |                          |                           |                       |                           |                     |                             |          |
| BS Lot     | 4, Roleystone<br>01/07/2019 |                  | Purchase                   | 1.00  | 18,628.84 |                          |                           |                       |                           |                     |                             |          |
|            | 30/10/2019                  | 01/07/2019       | Instalment                 |       | 426.47    |                          |                           |                       |                           |                     |                             |          |
|            | 14/01/2020                  | 01/07/2019       | Instalment                 |       | 12.45     |                          |                           |                       |                           |                     |                             |          |



| Investment | t Transaction<br>Date       | Contract<br>Date | CGT<br>Transaction<br>Type | Units | Cost Base | Cost Base Adj<br>Tax Def | Reduced Cost<br>Base | Adjusted Cost<br>Base | Net Other<br>Capital Gain | Net Indexed<br>Gain | Gross<br>Discounted<br>Gain | CGT Loss |
|------------|-----------------------------|------------------|----------------------------|-------|-----------|--------------------------|----------------------|-----------------------|---------------------------|---------------------|-----------------------------|----------|
| Real Esta  | te Propertie                | es ( Australi    | an - Residential)          |       |           |                          |                      |                       |                           |                     |                             |          |
|            | 20/01/2020                  | 01/07/2019       | Instalment                 |       | 1,245.12  |                          |                      |                       |                           |                     |                             |          |
|            | 20/01/2020                  | 01/07/2019       | Instalment                 |       | 46.70     |                          |                      |                       |                           |                     |                             |          |
|            | 24/02/2020                  | 01/07/2019       | Instalment                 |       | 1.65      |                          |                      |                       |                           |                     |                             |          |
|            | 13/05/2020                  | 01/07/2019       | Instalment                 |       | 52.00     |                          |                      |                       |                           |                     |                             |          |
| BS Lot     | 5, Roleystone<br>01/07/2019 |                  | Purchase                   | 1.00  | 18,628.84 |                          |                      |                       |                           |                     |                             |          |
|            | 30/10/2019                  | 01/07/2019       | Instalment                 |       | 426.47    |                          |                      |                       |                           |                     |                             |          |
|            | 14/01/2020                  | 01/07/2019       | Instalment                 |       | 12.45     |                          |                      |                       |                           |                     |                             |          |
|            | 20/01/2020                  | 01/07/2019       | Instalment                 |       | 1,245.12  |                          |                      |                       |                           |                     |                             |          |
|            | 20/01/2020                  | 01/07/2019       | Instalment                 |       | 46.70     |                          |                      |                       |                           |                     |                             |          |
|            | 24/02/2020                  | 01/07/2019       | Instalment                 |       | 1.65      |                          |                      |                       |                           |                     |                             |          |



| Investment | Transaction<br>Date | Contract<br>Date | CGT<br>Transaction<br>Type | Units | Cost Base | Cost Base Adj<br>Tax Def | Reduced Cost<br>Base | Adjusted Cost<br>Base | Net Other<br>Capital Gain | Net Indexed<br>Gain | Gross<br>Discounted<br>Gain | CGT Loss |
|------------|---------------------|------------------|----------------------------|-------|-----------|--------------------------|----------------------|-----------------------|---------------------------|---------------------|-----------------------------|----------|
| Real Estat | te Propertie        | s ( Australi     | an - Residential)          |       |           |                          |                      |                       |                           |                     |                             |          |
|            | 13/05/2020          | 01/07/2019       | Instalment                 |       | 52.00     |                          |                      |                       |                           |                     |                             |          |
| BS Lot     | 6, Roleystone       |                  |                            |       |           |                          |                      |                       |                           |                     |                             |          |
|            | 01/07/2019          |                  | Purchase                   | 1.00  | 18,628.84 |                          |                      |                       |                           |                     |                             |          |
|            | 30/10/2019          | 01/07/2019       | Instalment                 |       | 426.47    |                          |                      |                       |                           |                     |                             |          |
|            | 14/01/2020          | 01/07/2019       | Instalment                 |       | 12.45     |                          |                      |                       |                           |                     |                             |          |
|            | 20/01/2020          | 01/07/2019       | Instalment                 |       | 46.70     |                          |                      |                       |                           |                     |                             |          |
|            | 20/01/2020          | 01/07/2019       | Instalment                 |       | 1,245.12  |                          |                      |                       |                           |                     |                             |          |
|            | 24/02/2020          | 01/07/2019       | Instalment                 |       | 1.65      |                          |                      |                       |                           |                     |                             |          |
|            | 13/05/2020          | 01/07/2019       | Instalment                 |       | 52.00     |                          |                      |                       |                           |                     |                             |          |
| BS Lot     | 7, Roleystone       |                  |                            |       |           |                          |                      |                       |                           |                     |                             |          |
|            | 01/07/2019          | 01/07/2019       | Purchase                   | 1.00  | 18,628.84 |                          |                      |                       |                           |                     |                             |          |
|            | 30/10/2019          | 01/07/2019       | Instalment                 |       | 426.47    |                          |                      |                       |                           |                     |                             |          |



| Investment | Transaction<br>Date         | Contract<br>Date | CGT<br>Transaction<br>Type | Units | Cost Base | Cost Base Adj<br>Tax Def | Cost Base Adj<br>Tax Free | Reduced Cos<br>Base | t Adjusted Cost<br>Base | Net Other<br>Capital Gain | Net Indexed<br>Gain | Gross<br>Discounted<br>Gain | CGT Loss |
|------------|-----------------------------|------------------|----------------------------|-------|-----------|--------------------------|---------------------------|---------------------|-------------------------|---------------------------|---------------------|-----------------------------|----------|
| Real Estat | e Propertie                 | s ( Australi     | an - Residential)          |       |           |                          |                           |                     |                         |                           |                     |                             |          |
|            | 14/01/2020                  | 01/07/2019       | Instalment                 |       | 12.45     |                          |                           |                     |                         |                           |                     |                             |          |
|            | 20/01/2020                  | 01/07/2019       | Instalment                 |       | 1,245.12  |                          |                           |                     |                         |                           |                     |                             |          |
|            | 20/01/2020                  | 01/07/2019       | Instalment                 |       | 46.70     |                          |                           |                     |                         |                           |                     |                             |          |
|            | 24/02/2020                  | 01/07/2019       | Instalment                 |       | 1.65      |                          |                           |                     |                         |                           |                     |                             |          |
|            | 13/05/2020                  | 01/07/2019       | Instalment                 |       | 52.00     |                          |                           |                     |                         |                           |                     |                             |          |
| BS Lot 8   | 8, Roleystone<br>01/07/2019 |                  | Purchase                   | 1.00  | 18,628.84 |                          |                           |                     |                         |                           |                     |                             |          |
|            | 30/10/2019                  | 01/07/2019       | Instalment                 |       | 426.47    |                          |                           |                     |                         |                           |                     |                             |          |
|            | 14/01/2020                  | 01/07/2019       | Instalment                 |       | 12.45     |                          |                           |                     |                         |                           |                     |                             |          |
|            | 20/01/2020                  | 01/07/2019       | Instalment                 |       | 1,245.12  |                          |                           |                     |                         |                           |                     |                             |          |
|            | 20/01/2020                  | 01/07/2019       | Instalment                 |       | 46.70     |                          |                           |                     |                         |                           |                     |                             |          |



| Investment | t Transaction<br>Date | Contract<br>Date | CGT<br>Transaction<br>Type | Units  | Cost Base | Cost Base Adj<br>Tax Def | Cost Base Adj<br>Tax Free |              | Adjusted Cost<br>Base | Net Other<br>Capital Gain | Net Indexed<br>Gain | Gross<br>Discounted<br>Gain | CGT Loss |
|------------|-----------------------|------------------|----------------------------|--------|-----------|--------------------------|---------------------------|--------------|-----------------------|---------------------------|---------------------|-----------------------------|----------|
| Real Esta  | te Propertie          | es ( Australi    | an - Residential)          |        |           |                          |                           |              |                       |                           |                     |                             |          |
|            | 24/02/2020            | 01/07/2019       | Instalment                 |        | 1.65      |                          |                           |              |                       |                           |                     |                             |          |
|            | 13/05/2020            | 01/07/2019       | Instalment                 |        | 52.00     |                          |                           |              |                       |                           |                     |                             |          |
| BS Lot     | 9, Roleystone         | •                |                            |        |           |                          |                           |              |                       |                           |                     |                             |          |
|            | -                     | 01/07/2019       | Purchase                   | 1.00   | 18,628.84 |                          |                           |              |                       |                           |                     |                             |          |
|            | 30/10/2019            | 01/07/2019       | Instalment                 |        | 426.47    |                          |                           |              |                       |                           |                     |                             |          |
|            | 14/01/2020            | 01/07/2019       | Instalment                 |        | 12.45     |                          |                           |              |                       |                           |                     |                             |          |
|            | 20/01/2020            | 01/07/2019       | Instalment                 |        | 46.70     |                          |                           |              |                       |                           |                     |                             |          |
|            | 20/01/2020            | 01/07/2019       | Instalment                 |        | 1,245.12  |                          |                           |              |                       |                           |                     |                             |          |
|            | 24/02/2020            | 01/07/2019       | Instalment                 |        | 1.65      |                          |                           |              |                       |                           |                     |                             |          |
|            |                       | 01/07/2019       | Instalment                 |        | 52.00     |                          |                           |              |                       |                           |                     |                             |          |
| Lot 135    |                       | 01/07/2010       | Disposel                   | (1.00) |           | 0.00                     |                           | 1 504 002 29 | 1 504 002 29          |                           |                     |                             | (0.20)   |
|            | 01/07/2019            | 01/07/2019       | Disposal                   | (1.00) |           | 0.00                     |                           | 1,504,002.38 | 1,504,002.38          |                           |                     |                             | (0.38    |



| Investment | Transactior<br>Date | Contract<br>Date | CGT<br>Transaction<br>Type | Units  | Cost Base | Cost Base Adj<br>Tax Def | Cost Base Adj<br>Tax Free | Reduced Cost<br>Base | Adjusted Cost<br>Base | Net Other<br>Capital Gain | Net Indexed<br>Gain | Gross<br>Discounted<br>Gain | CGT Loss |
|------------|---------------------|------------------|----------------------------|--------|-----------|--------------------------|---------------------------|----------------------|-----------------------|---------------------------|---------------------|-----------------------------|----------|
| Real Esta  | te Propertie        | s ( Australi     | an - Residential)          |        |           |                          |                           |                      |                       |                           |                     |                             |          |
| Lot 326    | 8                   |                  |                            |        |           |                          |                           |                      |                       |                           |                     |                             |          |
|            | 01/07/2019          | 01/07/2019       | Disposal                   | (1.00) |           | 0.00                     |                           | 155,874.84           | 155,874.84            |                           |                     | 0.16                        |          |
| SS Lot     | 1, Roleystone       | 1                |                            |        |           |                          |                           |                      |                       |                           |                     |                             |          |
|            | 01/07/2019          | 01/07/2019       | Purchase                   | 1.00   | 58,274.82 |                          |                           |                      |                       |                           |                     |                             |          |
|            | 00/40/0040          | 0.1/07/00.10     |                            |        |           |                          |                           |                      |                       |                           |                     |                             |          |
|            | 30/10/2019          | 01/07/2019       | Instalment                 |        | 1,334.10  |                          |                           |                      |                       |                           |                     |                             |          |
|            | 14/01/2020          | 01/07/2019       | Instalment                 |        | 38.94     |                          |                           |                      |                       |                           |                     |                             |          |
|            | 14/01/2020          | 01/01/2010       | motament                   |        | 00.04     |                          |                           |                      |                       |                           |                     |                             |          |
|            | 20/01/2020          | 01/07/2019       | Instalment                 |        | 146.09    |                          |                           |                      |                       |                           |                     |                             |          |
|            |                     |                  |                            |        |           |                          |                           |                      |                       |                           |                     |                             |          |
|            | 20/01/2020          | 01/07/2019       | Instalment                 |        | 3,894.97  |                          |                           |                      |                       |                           |                     |                             |          |
|            |                     |                  |                            |        |           |                          |                           |                      |                       |                           |                     |                             |          |
|            | 24/02/2020          | 01/07/2019       | Instalment                 |        | 5.15      |                          |                           |                      |                       |                           |                     |                             |          |
|            |                     |                  |                            |        |           |                          |                           |                      |                       |                           |                     |                             |          |
|            | 13/05/2020          | 01/07/2019       | Instalment                 |        | 162.66    |                          |                           |                      |                       |                           |                     |                             |          |
| SS Lot     | 10, Roleyston       | e                |                            |        |           |                          |                           |                      |                       |                           |                     |                             |          |
|            | 01/07/2019          | 01/07/2019       | Purchase                   | 1.00   | 47,766.24 |                          |                           |                      |                       |                           |                     |                             |          |
|            |                     |                  |                            |        |           |                          |                           |                      |                       |                           |                     |                             |          |
|            | 30/10/2019          | 01/07/2019       | Instalment                 |        | 1,093.53  |                          |                           |                      |                       |                           |                     |                             |          |



| Investment | Transaction<br>Date         | Contract<br>Date | CGT<br>Transaction<br>Type | Units | Cost Base | Cost Base Adj<br>Tax Def | Cost Base Adj<br>Tax Free | Reduced Cost<br>Base | t Adjusted Cost<br>Base | Net Other<br>Capital Gain | Net Indexed<br>Gain | Gross<br>Discounted<br>Gain | CGT Loss |
|------------|-----------------------------|------------------|----------------------------|-------|-----------|--------------------------|---------------------------|----------------------|-------------------------|---------------------------|---------------------|-----------------------------|----------|
| Real Estat | e Propertie                 | s ( Australi     | an - Residential)          |       |           |                          |                           |                      |                         |                           |                     |                             |          |
|            | 14/01/2020                  | 01/07/2019       | Instalment                 |       | 31.92     |                          |                           |                      |                         |                           |                     |                             |          |
|            | 20/01/2020                  | 01/07/2019       | Instalment                 |       | 3,192.60  |                          |                           |                      |                         |                           |                     |                             |          |
|            | 20/01/2020                  | 01/07/2019       | Instalment                 |       | 119.75    |                          |                           |                      |                         |                           |                     |                             |          |
|            | 24/02/2020                  | 01/07/2019       | Instalment                 |       | 4.22      |                          |                           |                      |                         |                           |                     |                             |          |
|            | 13/05/2020                  | 01/07/2019       | Instalment                 |       | 133.33    |                          |                           |                      |                         |                           |                     |                             |          |
|            | 11, Roleyston<br>01/07/2019 |                  | Purchase                   | 1.00  | 47,766.24 |                          |                           |                      |                         |                           |                     |                             |          |
|            | 01/07/2019                  | 01/07/2019       | Fulchase                   | 1.00  | 47,700.24 |                          |                           |                      |                         |                           |                     |                             |          |
|            | 30/10/2019                  | 01/07/2019       | Instalment                 |       | 1,093.53  |                          |                           |                      |                         |                           |                     |                             |          |
|            | 14/01/2020                  | 01/07/2019       | Instalment                 |       | 31.92     |                          |                           |                      |                         |                           |                     |                             |          |
|            | 20/01/2020                  | 01/07/2019       | Instalment                 |       | 3,192.60  |                          |                           |                      |                         |                           |                     |                             |          |
|            | 20/01/2020                  | 01/07/2019       | Instalment                 |       | 119.75    |                          |                           |                      |                         |                           |                     |                             |          |



| Investment | Transaction<br>Date | Contract<br>Date | CGT<br>Transaction<br>Type | Units | Cost Base | Cost Base Adj<br>Tax Def | Cost Base Adj<br>Tax Free | Reduced Cos<br>Bas | t Adjusted Cost<br>e Base | Net Other<br>Capital Gain | Net Indexed<br>Gain | Gross<br>Discounted<br>Gain | CGT Loss |
|------------|---------------------|------------------|----------------------------|-------|-----------|--------------------------|---------------------------|--------------------|---------------------------|---------------------------|---------------------|-----------------------------|----------|
| Real Estat | e Propertie         | s ( Australia    | an - Residential)          |       |           |                          |                           |                    |                           |                           |                     |                             |          |
|            | 24/02/2020          | 01/07/2019       | Instalment                 |       | 4.22      |                          |                           |                    |                           |                           |                     |                             |          |
|            | 13/05/2020          | 01/07/2019       | Instalment                 |       | 133.33    |                          |                           |                    |                           |                           |                     |                             |          |
| SS Lot     | 12, Roleyston       | e                |                            |       |           |                          |                           |                    |                           |                           |                     |                             |          |
|            | 01/07/2019          | 01/07/2019       | Purchase                   | 1.00  | 47,766.24 |                          |                           |                    |                           |                           |                     |                             |          |
|            | 30/10/2019          | 01/07/2019       | Instalment                 |       | 1,093.53  |                          |                           |                    |                           |                           |                     |                             |          |
|            | 14/01/2020          | 01/07/2019       | Instalment                 |       | 31.92     |                          |                           |                    |                           |                           |                     |                             |          |
|            | 20/01/2020          | 01/07/2019       | Instalment                 |       | 119.75    |                          |                           |                    |                           |                           |                     |                             |          |
|            | 20/01/2020          | 01/07/2019       | Instalment                 |       | 3,192.60  |                          |                           |                    |                           |                           |                     |                             |          |
|            | 24/02/2020          | 01/07/2019       | Instalment                 |       | 4.22      |                          |                           |                    |                           |                           |                     |                             |          |
|            |                     | 01/07/2019       | Instalment                 |       | 133.33    |                          |                           |                    |                           |                           |                     |                             |          |
| SS Lot ?   | 13, Roleyston       | е                |                            |       |           |                          |                           |                    |                           |                           |                     |                             |          |
|            | 01/07/2019          | 01/07/2019       | Purchase                   | 1.00  | 47,766.24 |                          |                           |                    |                           |                           |                     |                             |          |



As at 30 June 2020

| Investment | Transaction<br>Date | Contract<br>Date | CGT<br>Transaction<br>Type | Units | Cost Base | Cost Base Adj<br>Tax Def | Cost Base Adj<br>Tax Free | Reduced Cost<br>Base | Adjusted Cost<br>Base | Net Other<br>Capital Gain | Net Indexed<br>Gain | Gross<br>Discounted<br>Gain | CGT Loss |
|------------|---------------------|------------------|----------------------------|-------|-----------|--------------------------|---------------------------|----------------------|-----------------------|---------------------------|---------------------|-----------------------------|----------|
| Real Esta  | te Propertie        | s ( Australi     | an - Residential)          |       |           |                          |                           |                      |                       |                           |                     |                             |          |
|            | 30/10/2019          | 01/07/2019       | Instalment                 |       | 1,093.53  |                          |                           |                      |                       |                           |                     |                             |          |
|            | 14/01/2020          | 01/07/2019       | Instalment                 |       | 31.92     |                          |                           |                      |                       |                           |                     |                             |          |
|            | 20/01/2020          | 01/07/2019       | Instalment                 |       | 119.75    |                          |                           |                      |                       |                           |                     |                             |          |
|            | 20/01/2020          | 01/07/2019       | Instalment                 |       | 3,192.60  |                          |                           |                      |                       |                           |                     |                             |          |
|            | 24/02/2020          | 01/07/2019       | Instalment                 |       | 4.22      |                          |                           |                      |                       |                           |                     |                             |          |
|            | 13/05/2020          | 01/07/2019       | Instalment                 |       | 133.34    |                          |                           |                      |                       |                           |                     |                             |          |
| SS Lot     | 14, Roleyston       | e                |                            |       |           |                          |                           |                      |                       |                           |                     |                             |          |
|            | 01/07/2019          | 01/07/2019       | Purchase                   | 1.00  | 47,766.24 |                          |                           |                      |                       |                           |                     |                             |          |
|            | 30/10/2019          | 01/07/2019       | Instalment                 |       | 1,093.53  |                          |                           |                      |                       |                           |                     |                             |          |
|            | 14/01/2020          | 01/07/2019       | Instalment                 |       | 31.92     |                          |                           |                      |                       |                           |                     |                             |          |
|            | 20/01/2020          | 01/07/2019       | Instalment                 |       | 119.75    |                          |                           |                      |                       |                           |                     |                             |          |

MILL NODA WEALTH ACCOUNTANTS

| Investment | Transaction<br>Date | n Contract<br>Date | CGT<br>Transaction<br>Type | Units | Cost Base | Cost Base Adj<br>Tax Def | lj Reduced<br>e l | Cost<br>Base | Adjusted Cost<br>Base | Net Other<br>Capital Gain | Net Indexed<br>Gain | Gross<br>Discounted<br>Gain | CGT Loss |
|------------|---------------------|--------------------|----------------------------|-------|-----------|--------------------------|-------------------|--------------|-----------------------|---------------------------|---------------------|-----------------------------|----------|
| Real Estat | te Propertie        | es ( Australi      | an - Residential)          |       |           |                          |                   |              |                       |                           |                     |                             |          |
|            | 20/01/2020          | 01/07/2019         | Instalment                 |       | 3,192.60  |                          |                   |              |                       |                           |                     |                             |          |
|            | 24/02/2020          | 01/07/2019         | Instalment                 |       | 4.22      |                          |                   |              |                       |                           |                     |                             |          |
|            | 13/05/2020          | 01/07/2019         | Instalment                 |       | 133.34    |                          |                   |              |                       |                           |                     |                             |          |
| SS Lot     | 15, Roleyston       | e                  |                            |       |           |                          |                   |              |                       |                           |                     |                             |          |
|            | 01/07/2019          | 01/07/2019         | Purchase                   | 1.00  | 47,766.24 |                          |                   |              |                       |                           |                     |                             |          |
|            | 30/10/2019          | 01/07/2019         | Instalment                 |       | 1,093.53  |                          |                   |              |                       |                           |                     |                             |          |
|            | 14/01/2020          | 01/07/2019         | Instalment                 |       | 31.92     |                          |                   |              |                       |                           |                     |                             |          |
|            | 20/01/2020          | 01/07/2019         | Instalment                 |       | 3,192.60  |                          |                   |              |                       |                           |                     |                             |          |
|            | 20/01/2020          | 01/07/2019         | Instalment                 |       | 119.75    |                          |                   |              |                       |                           |                     |                             |          |
|            | 24/02/2020          | 01/07/2019         | Instalment                 |       | 4.22      |                          |                   |              |                       |                           |                     |                             |          |
|            | 13/05/2020          | 01/07/2019         | Instalment                 |       | 133.34    |                          |                   |              |                       |                           |                     |                             |          |



| Investment | Transaction<br>Date         | Contract<br>Date | CGT<br>Transaction<br>Type | Units | Cost Base | Cost Base Adj<br>Tax Def | Cost Base Adj<br>Tax Free | Reduced Cost<br>Base | Adjusted Cost<br>Base | Net Other<br>Capital Gain | Net Indexed<br>Gain | Gross<br>Discounted<br>Gain | CGT Loss |
|------------|-----------------------------|------------------|----------------------------|-------|-----------|--------------------------|---------------------------|----------------------|-----------------------|---------------------------|---------------------|-----------------------------|----------|
| Real Esta  | te Propertie                | s ( Australi     | an - Residential)          |       |           |                          |                           |                      |                       |                           |                     |                             |          |
| SS Lot     | 16, Roleyston               | e                |                            |       |           |                          |                           |                      |                       |                           |                     |                             |          |
|            | 01/07/2019                  | 01/07/2019       | Purchase                   | 1.00  | 47,766.24 |                          |                           |                      |                       |                           |                     |                             |          |
|            | 30/10/2019                  | 01/07/2019       | Instalment                 |       | 1,093.53  |                          |                           |                      |                       |                           |                     |                             |          |
|            | 14/01/2020                  | 01/07/2019       | Instalment                 |       | 31.92     |                          |                           |                      |                       |                           |                     |                             |          |
|            | 20/01/2020                  | 01/07/2019       | Instalment                 |       | 119.75    |                          |                           |                      |                       |                           |                     |                             |          |
|            | 20/01/2020                  | 01/07/2019       | Instalment                 |       | 3,192.60  |                          |                           |                      |                       |                           |                     |                             |          |
|            | 24/02/2020                  | 01/07/2019       | Instalment                 |       | 4.22      |                          |                           |                      |                       |                           |                     |                             |          |
|            | 13/05/2020                  | 01/07/2019       | Instalment                 |       | 133.34    |                          |                           |                      |                       |                           |                     |                             |          |
|            | 17, Roleyston<br>01/07/2019 |                  | Purchase                   | 1.00  | 58,274.82 |                          |                           |                      |                       |                           |                     |                             |          |
|            | 30/10/2019                  | 01/07/2019       | Instalment                 |       | 1,334.10  |                          |                           |                      |                       |                           |                     |                             |          |
|            | 14/01/2020                  | 01/07/2019       | Instalment                 |       | 38.94     |                          |                           |                      |                       |                           |                     |                             |          |



| Investment  | Transaction<br>Date        | Contract<br>Date | CGT<br>Transaction<br>Type | Units | Cost Base | Cost Base Adj<br>Tax Def | Cost Base Adj<br>Tax Free | Reduced Cost<br>Base | Adjusted Cost<br>Base | Net Other<br>Capital Gain | Net Indexed<br>Gain | Gross<br>Discounted<br>Gain | CGT Loss |
|-------------|----------------------------|------------------|----------------------------|-------|-----------|--------------------------|---------------------------|----------------------|-----------------------|---------------------------|---------------------|-----------------------------|----------|
| Real Estate | e Propertie                | s ( Australi     | an - Residential)          |       |           |                          |                           |                      |                       |                           |                     |                             |          |
|             | 20/01/2020                 | 01/07/2019       | Instalment                 |       | 146.09    |                          |                           |                      |                       |                           |                     |                             |          |
|             | 20/01/2020                 | 01/07/2019       | Instalment                 |       | 3,894.97  |                          |                           |                      |                       |                           |                     |                             |          |
|             | 24/02/2020                 | 01/07/2019       | Instalment                 |       | 5.15      |                          |                           |                      |                       |                           |                     |                             |          |
|             | 13/05/2020                 | 01/07/2019       | Instalment                 |       | 162.66    |                          |                           |                      |                       |                           |                     |                             |          |
|             | 8, Roleyston<br>01/07/2019 | e<br>01/07/2019  | Purchase                   | 1.00  | 50,154.56 |                          |                           |                      |                       |                           |                     |                             |          |
|             | 30/10/2019                 | 01/07/2019       | Instalment                 |       | 1,148.20  |                          |                           |                      |                       |                           |                     |                             |          |
|             | 14/01/2020                 | 01/07/2019       | Instalment                 |       | 33.52     |                          |                           |                      |                       |                           |                     |                             |          |
|             | 20/01/2020                 | 01/07/2019       | Instalment                 |       | 125.74    |                          |                           |                      |                       |                           |                     |                             |          |
|             | 20/01/2020                 | 01/07/2019       | Instalment                 |       | 3,352.24  |                          |                           |                      |                       |                           |                     |                             |          |
|             | 24/02/2020                 | 01/07/2019       | Instalment                 |       | 4.43      |                          |                           |                      |                       |                           |                     |                             |          |



| Investment | Transaction<br>Date | Contract<br>Date | CGT<br>Transaction<br>Type | Units | Cost Base | Cost Base Adj<br>Tax Def | Reduced Cost<br>Base | Adjusted Cost<br>Base | Net Other<br>Capital Gain | Net Indexed<br>Gain | Gross<br>Discounted<br>Gain | CGT Loss |
|------------|---------------------|------------------|----------------------------|-------|-----------|--------------------------|----------------------|-----------------------|---------------------------|---------------------|-----------------------------|----------|
| Real Esta  | te Propertie        | s ( Australi     | an - Residential)          |       |           |                          |                      |                       |                           |                     |                             |          |
|            | 13/05/2020          | 01/07/2019       | Instalment                 |       | 140.00    |                          |                      |                       |                           |                     |                             |          |
| SS Lot     | 19, Roleyston       | e                |                            |       |           |                          |                      |                       |                           |                     |                             |          |
|            | 01/07/2019          |                  | Purchase                   | 1.00  | 52,861.31 |                          |                      |                       |                           |                     |                             |          |
|            | 30/10/2019          | 01/07/2019       | Instalment                 |       | 1,210.17  |                          |                      |                       |                           |                     |                             |          |
|            | 14/01/2020          | 01/07/2019       | Instalment                 |       | 35.33     |                          |                      |                       |                           |                     |                             |          |
|            | 20/01/2020          | 01/07/2019       | Instalment                 |       | 3,533.15  |                          |                      |                       |                           |                     |                             |          |
|            | 20/01/2020          | 01/07/2019       | Instalment                 |       | 132.52    |                          |                      |                       |                           |                     |                             |          |
|            | 24/02/2020          | 01/07/2019       | Instalment                 |       | 4.68      |                          |                      |                       |                           |                     |                             |          |
|            | 13/05/2020          | 01/07/2019       | Instalment                 |       | 147.55    |                          |                      |                       |                           |                     |                             |          |
| SS Lot     | 2, Roleystone       |                  |                            |       |           |                          |                      |                       |                           |                     |                             |          |
|            | 01/07/2019          | 01/07/2019       | Purchase                   | 1.00  | 47,766.24 |                          |                      |                       |                           |                     |                             |          |
|            | 30/10/2019          | 01/07/2019       | Instalment                 |       | 1,093.53  |                          |                      |                       |                           |                     |                             |          |



| Investment | Transaction<br>Date         | Contract<br>Date | CGT<br>Transaction<br>Type | Units | Cost Base | Cost Base Adj<br>Tax Def |  | t Adjusted Cost<br>Base | Net Other<br>Capital Gain | Net Indexed<br>Gain | Gross<br>Discounted<br>Gain | CGT Loss |
|------------|-----------------------------|------------------|----------------------------|-------|-----------|--------------------------|--|-------------------------|---------------------------|---------------------|-----------------------------|----------|
| Real Estat | te Propertie                | es ( Australia   | an - Residential)          |       |           |                          |  |                         |                           |                     |                             |          |
|            | 14/01/2020                  | 01/07/2019       | Instalment                 |       | 31.92     |                          |  |                         |                           |                     |                             |          |
|            | 20/01/2020                  | 01/07/2019       | Instalment                 |       | 3,192.60  |                          |  |                         |                           |                     |                             |          |
|            | 20/01/2020                  | 01/07/2019       | Instalment                 |       | 119.76    |                          |  |                         |                           |                     |                             |          |
|            | 24/02/2020                  | 01/07/2019       | Instalment                 |       | 4.22      |                          |  |                         |                           |                     |                             |          |
|            | 13/05/2020                  | 01/07/2019       | Instalment                 |       | 133.34    |                          |  |                         |                           |                     |                             |          |
| SS Lot 2   | 20, Roleyston<br>01/07/2019 | e<br>01/07/2019  | Purchase                   | 1.00  | 52,861.31 |                          |  |                         |                           |                     |                             |          |
|            | 30/10/2019                  | 01/07/2019       | Instalment                 |       | 1,210.17  |                          |  |                         |                           |                     |                             |          |
|            | 14/01/2020                  | 01/07/2019       | Instalment                 |       | 35.33     |                          |  |                         |                           |                     |                             |          |
|            | 20/01/2020                  | 01/07/2019       | Instalment                 |       | 3,533.15  |                          |  |                         |                           |                     |                             |          |
|            | 20/01/2020                  | 01/07/2019       | Instalment                 |       | 132.52    |                          |  |                         |                           |                     |                             |          |



| Investment | Transaction<br>Date | Contract<br>Date | CGT<br>Transaction<br>Type | Units | Cost Base | Cost Base Adj<br>Tax Def | Cost Base Adj<br>Tax Free | Reduced Cost<br>Base | Adjusted Cost<br>Base | Net Other<br>Capital Gain | Net Indexed<br>Gain | Gross<br>Discounted<br>Gain | CGT Los |
|------------|---------------------|------------------|----------------------------|-------|-----------|--------------------------|---------------------------|----------------------|-----------------------|---------------------------|---------------------|-----------------------------|---------|
| Real Estat | te Propertie        | s ( Australia    | an - Residential)          |       |           |                          |                           |                      |                       |                           |                     |                             |         |
|            | 24/02/2020          | 01/07/2019       | Instalment                 |       | 4.68      |                          |                           |                      |                       |                           |                     |                             |         |
|            | 13/05/2020          | 01/07/2019       | Instalment                 |       | 147.55    |                          |                           |                      |                       |                           |                     |                             |         |
| SS Lot     | 21, Roleyston       | e                |                            |       |           |                          |                           |                      |                       |                           |                     |                             |         |
|            | 01/07/2019          |                  | Purchase                   | 1.00  | 48,880.79 |                          |                           |                      |                       |                           |                     |                             |         |
|            | 30/10/2019          | 01/07/2019       | Instalment                 |       | 1,119.04  |                          |                           |                      |                       |                           |                     |                             |         |
|            | 14/01/2020          | 01/07/2019       | Instalment                 |       | 32.67     |                          |                           |                      |                       |                           |                     |                             |         |
|            | 20/01/2020          | 01/07/2019       | Instalment                 |       | 122.54    |                          |                           |                      |                       |                           |                     |                             |         |
|            | 20/01/2020          | 01/07/2019       | Instalment                 |       | 3,267.10  |                          |                           |                      |                       |                           |                     |                             |         |
|            | 24/02/2020          | 01/07/2019       | Instalment                 |       | 4.32      |                          |                           |                      |                       |                           |                     |                             |         |
|            | 13/05/2020          |                  | Instalment                 |       | 136.45    |                          |                           |                      |                       |                           |                     |                             |         |
| SS Lot     | 22, Roleyston       | e                |                            |       |           |                          |                           |                      |                       |                           |                     |                             |         |
|            | 01/07/2019          | 01/07/2019       | Purchase                   | 1.00  | 48,880.79 |                          |                           |                      |                       |                           |                     |                             |         |



| Investment | t Transaction<br>Date | Contract<br>Date | CGT<br>Transaction<br>Type | Units | Cost Base | Cost Base Adj<br>Tax Def | Cost Base Adj<br>Tax Free | Adjusted Cost<br>Base | Net Other<br>Capital Gain | Net Indexed<br>Gain | Gross<br>Discounted<br>Gain | CGT Loss |
|------------|-----------------------|------------------|----------------------------|-------|-----------|--------------------------|---------------------------|-----------------------|---------------------------|---------------------|-----------------------------|----------|
| Real Esta  | te Propertie          | s ( Australi     | an - Residential)          |       |           |                          |                           |                       |                           |                     |                             |          |
|            | 30/10/2019            | 01/07/2019       | Instalment                 |       | 1,119.04  |                          |                           |                       |                           |                     |                             |          |
|            | 14/01/2020            | 01/07/2019       | Instalment                 |       | 32.67     |                          |                           |                       |                           |                     |                             |          |
|            | 20/01/2020            | 01/07/2019       | Instalment                 |       | 122.54    |                          |                           |                       |                           |                     |                             |          |
|            | 20/01/2020            | 01/07/2019       | Instalment                 |       | 3,267.10  |                          |                           |                       |                           |                     |                             |          |
|            | 24/02/2020            | 01/07/2019       | Instalment                 |       | 4.32      |                          |                           |                       |                           |                     |                             |          |
|            | 13/05/2020            | 01/07/2019       | Instalment                 |       | 136.45    |                          |                           |                       |                           |                     |                             |          |
| SS Lot     | 23, Roleyston         | e                |                            |       |           |                          |                           |                       |                           |                     |                             |          |
|            | 01/07/2019            | 01/07/2019       | Purchase                   | 1.00  | 48,880.79 |                          |                           |                       |                           |                     |                             |          |
|            | 30/10/2019            | 01/07/2019       | Instalment                 |       | 1,119.04  |                          |                           |                       |                           |                     |                             |          |
|            | 14/01/2020            | 01/07/2019       | Instalment                 |       | 32.67     |                          |                           |                       |                           |                     |                             |          |
|            | 20/01/2020            | 01/07/2019       | Instalment                 |       | 3,267.10  |                          |                           |                       |                           |                     |                             |          |



| Investment | Transaction<br>Date | Contract<br>Date | CGT<br>Transaction<br>Type | Units | Cost Base | Cost Base Adj<br>Tax Def |  | Adjusted Cost<br>Base | Net Other<br>Capital Gain | Net Indexed<br>Gain | Gross<br>Discounted<br>Gain | CGT Loss |
|------------|---------------------|------------------|----------------------------|-------|-----------|--------------------------|--|-----------------------|---------------------------|---------------------|-----------------------------|----------|
| Real Estat | te Propertie        | es ( Australi    | an - Residential)          |       |           |                          |  |                       |                           |                     |                             |          |
|            | 20/01/2020          | 01/07/2019       | Instalment                 |       | 122.54    |                          |  |                       |                           |                     |                             |          |
|            | 24/02/2020          | 01/07/2019       | Instalment                 |       | 4.32      |                          |  |                       |                           |                     |                             |          |
|            | 13/05/2020          | 01/07/2019       | Instalment                 |       | 136.45    |                          |  |                       |                           |                     |                             |          |
| SS Lot :   | 24, Roleyston       | е                |                            |       |           |                          |  |                       |                           |                     |                             |          |
|            | 01/07/2019          | 01/07/2019       | Purchase                   | 1.00  | 46,014.82 |                          |  |                       |                           |                     |                             |          |
|            | 30/10/2019          | 01/07/2019       | Instalment                 |       | 1,053.43  |                          |  |                       |                           |                     |                             |          |
|            | 14/01/2020          | 01/07/2019       | Instalment                 |       | 30.75     |                          |  |                       |                           |                     |                             |          |
|            | 20/01/2020          | 01/07/2019       | Instalment                 |       | 115.36    |                          |  |                       |                           |                     |                             |          |
|            | 20/01/2020          | 01/07/2019       | Instalment                 |       | 3,075.54  |                          |  |                       |                           |                     |                             |          |
|            | 24/02/2020          | 01/07/2019       | Instalment                 |       | 4.07      |                          |  |                       |                           |                     |                             |          |
|            | 13/05/2020          | 01/07/2019       | Instalment                 |       | 128.45    |                          |  |                       |                           |                     |                             |          |



| Investment | Transaction<br>Date         | Contract<br>Date | CGT<br>Transaction<br>Type | Units | Cost Base | Cost Base Adj<br>Tax Def | Cost Base Adj<br>Tax Free | Reduced Cost<br>Base | Adjusted Cost<br>Base | Net Other<br>Capital Gain | Net Indexed<br>Gain | Gross<br>Discounted<br>Gain | CGT Loss |
|------------|-----------------------------|------------------|----------------------------|-------|-----------|--------------------------|---------------------------|----------------------|-----------------------|---------------------------|---------------------|-----------------------------|----------|
| Real Esta  | te Propertie                | s ( Australi     | an - Residential)          |       |           |                          |                           |                      |                       |                           |                     |                             |          |
| SS Lot     | 25, Roleyston               | e                |                            |       |           |                          |                           |                      |                       |                           |                     |                             |          |
|            | 01/07/2019                  | 01/07/2019       | Purchase                   | 1.00  | 51,905.99 |                          |                           |                      |                       |                           |                     |                             |          |
|            | 30/10/2019                  | 01/07/2019       | Instalment                 |       | 1,188.30  |                          |                           |                      |                       |                           |                     |                             |          |
|            | 14/01/2020                  | 01/07/2019       | Instalment                 |       | 34.69     |                          |                           |                      |                       |                           |                     |                             |          |
|            | 20/01/2020                  | 01/07/2019       | Instalment                 |       | 130.13    |                          |                           |                      |                       |                           |                     |                             |          |
|            | 20/01/2020                  | 01/07/2019       | Instalment                 |       | 3,469.29  |                          |                           |                      |                       |                           |                     |                             |          |
|            | 24/02/2020                  | 01/07/2019       | Instalment                 |       | 4.59      |                          |                           |                      |                       |                           |                     |                             |          |
|            | 13/05/2020                  | 01/07/2019       | Instalment                 |       | 144.89    |                          |                           |                      |                       |                           |                     |                             |          |
| SS Lot     | 26, Roleyston<br>01/07/2019 |                  | Purchase                   | 1.00  | 54,771.96 |                          |                           |                      |                       |                           |                     |                             |          |
|            |                             |                  | <del>-</del>               |       | . ,       |                          |                           |                      |                       |                           |                     |                             |          |
|            | 30/10/2019                  | 01/07/2019       | Instalment                 |       | 1,253.91  |                          |                           |                      |                       |                           |                     |                             |          |
|            | 14/01/2020                  | 01/07/2019       | Instalment                 |       | 36.60     |                          |                           |                      |                       |                           |                     |                             |          |



| Investment | Transaction<br>Date         | Contract<br>Date | CGT<br>Transaction<br>Type | Units | Cost Base | Cost Base Adj<br>Tax Def | Reduced Cost<br>Base | Adjusted Cost<br>Base | Net Other<br>Capital Gain | Net Indexed<br>Gain | Gross<br>Discounted<br>Gain | CGT Loss |
|------------|-----------------------------|------------------|----------------------------|-------|-----------|--------------------------|----------------------|-----------------------|---------------------------|---------------------|-----------------------------|----------|
| Real Estat | te Propertie                | s ( Australi     | an - Residential)          |       |           |                          |                      |                       |                           |                     |                             |          |
|            | 20/01/2020                  | 01/07/2019       | Instalment                 |       | 3,660.85  |                          |                      |                       |                           |                     |                             |          |
|            | 20/01/2020                  | 01/07/2019       | Instalment                 |       | 137.31    |                          |                      |                       |                           |                     |                             |          |
|            | 24/02/2020                  | 01/07/2019       | Instalment                 |       | 4.84      |                          |                      |                       |                           |                     |                             |          |
|            | 13/05/2020                  | 01/07/2019       | Instalment                 |       | 152.88    |                          |                      |                       |                           |                     |                             |          |
| SS Lot     | 27, Roleyston<br>01/07/2019 |                  | Purchase                   | 1.00  | 54,771.96 |                          |                      |                       |                           |                     |                             |          |
|            | 30/10/2019                  |                  |                            |       | 1,253.91  |                          |                      |                       |                           |                     |                             |          |
|            | 14/01/2020                  | 01/07/2019       | Instalment                 |       | 36.60     |                          |                      |                       |                           |                     |                             |          |
|            | 20/01/2020                  | 01/07/2019       | Instalment                 |       | 3,660.85  |                          |                      |                       |                           |                     |                             |          |
|            | 20/01/2020                  | 01/07/2019       | Instalment                 |       | 137.31    |                          |                      |                       |                           |                     |                             |          |
|            | 24/02/2020                  | 01/07/2019       | Instalment                 |       | 4.84      |                          |                      |                       |                           |                     |                             |          |



| Investment | t Transaction<br>Date | Contract<br>Date | CGT<br>Transaction<br>Type | Units  | Cost Base | Cost Base Adj<br>Tax Def | Cost Base Adj<br>Tax Free | Reduced Cost<br>Base | Adjusted Cost<br>Base | Net Other<br>Capital Gain | Net Indexed<br>Gain | Gross<br>Discounted<br>Gain | CGT Los |
|------------|-----------------------|------------------|----------------------------|--------|-----------|--------------------------|---------------------------|----------------------|-----------------------|---------------------------|---------------------|-----------------------------|---------|
| Real Estat | te Propertie          | s ( Australi     | an - Residential)          |        |           |                          |                           |                      |                       |                           |                     |                             |         |
|            | 13/05/2020            | 01/07/2019       | Instalment                 |        | 152.89    |                          |                           |                      |                       |                           |                     |                             |         |
| SS Lot     | 3, Roleystone         |                  |                            |        |           |                          |                           |                      |                       |                           |                     |                             |         |
|            | 01/07/2019            |                  | Purchase                   | 1.00   | 47,766.24 |                          |                           |                      |                       |                           |                     |                             |         |
|            | 30/10/2019            | 01/07/2019       | Instalment                 |        | 1,093.53  |                          |                           |                      |                       |                           |                     |                             |         |
|            | 14/01/2020            | 01/07/2019       | Instalment                 |        | 31.92     |                          |                           |                      |                       |                           |                     |                             |         |
|            | 20/01/2020            | 01/07/2019       | Instalment                 |        | 3,192.60  |                          |                           |                      |                       |                           |                     |                             |         |
|            | 20/01/2020            | 01/07/2019       | Instalment                 |        | 119.76    |                          |                           |                      |                       |                           |                     |                             |         |
|            | 24/02/2020            | 01/07/2019       | Instalment                 |        | 4.22      |                          |                           |                      |                       |                           |                     |                             |         |
|            | 14/04/2020            | 01/07/2019       | Instalment                 |        | 1,611.88  |                          |                           |                      |                       |                           |                     |                             |         |
|            | 14/04/2020            | 14/04/2020       | Disposal                   | (1.00) |           | 0.00                     |                           | 52,208.27            | 52,208.27             | 205,345.69                |                     |                             |         |
| SS Lot     | 4, Roleystone         |                  |                            |        |           |                          |                           |                      |                       |                           |                     |                             |         |
|            | 01/07/2019            | 01/07/2019       | Purchase                   | 1.00   | 47,766.24 |                          |                           |                      |                       |                           |                     |                             |         |



| Investment | t Transaction<br>Date | Contract<br>Date | CGT<br>Transaction<br>Type | Units | Cost Base | Cost Base Adj<br>Tax Def | Cost Base Adj<br>Tax Free | Adjusted Cost<br>Base | Net Other<br>Capital Gain | Net Indexed<br>Gain | Gross<br>Discounted<br>Gain | CGT Loss |
|------------|-----------------------|------------------|----------------------------|-------|-----------|--------------------------|---------------------------|-----------------------|---------------------------|---------------------|-----------------------------|----------|
| Real Esta  | te Propertie          | s ( Australi     | an - Residential)          |       |           |                          |                           |                       |                           |                     |                             |          |
|            | 30/10/2019            | 01/07/2019       | Instalment                 |       | 1,093.53  |                          |                           |                       |                           |                     |                             |          |
|            | 14/01/2020            | 01/07/2019       | Instalment                 |       | 31.92     |                          |                           |                       |                           |                     |                             |          |
|            | 20/01/2020            | 01/07/2019       | Instalment                 |       | 3,192.60  |                          |                           |                       |                           |                     |                             |          |
|            | 20/01/2020            | 01/07/2019       | Instalment                 |       | 119.76    |                          |                           |                       |                           |                     |                             |          |
|            | 24/02/2020            | 01/07/2019       | Instalment                 |       | 4.22      |                          |                           |                       |                           |                     |                             |          |
|            | 13/05/2020            | 01/07/2019       | Instalment                 |       | 133.34    |                          |                           |                       |                           |                     |                             |          |
| SS Lot     | 5, Roleystone         |                  |                            |       |           |                          |                           |                       |                           |                     |                             |          |
|            | 01/07/2019            | 01/07/2019       | Purchase                   | 1.00  | 47,766.24 |                          |                           |                       |                           |                     |                             |          |
|            | 30/10/2019            | 01/07/2019       | Instalment                 |       | 1,093.53  |                          |                           |                       |                           |                     |                             |          |
|            | 14/01/2020            | 01/07/2019       | Instalment                 |       | 31.92     |                          |                           |                       |                           |                     |                             |          |
|            | 20/01/2020            | 01/07/2019       | Instalment                 |       | 3,192.60  |                          |                           |                       |                           |                     |                             |          |



| Investment | Transaction<br>Date         | n Contract<br>Date | CGT<br>Transaction<br>Type | Units | Cost Base | Cost Base Adj<br>Tax Def |  | Adjusted Cost<br>Base | Net Other<br>Capital Gain | Net Indexed<br>Gain | Gross<br>Discounted<br>Gain | CGT Loss |
|------------|-----------------------------|--------------------|----------------------------|-------|-----------|--------------------------|--|-----------------------|---------------------------|---------------------|-----------------------------|----------|
| Real Estat | e Propertie                 | es ( Australi      | an - Residential)          |       |           |                          |  |                       |                           |                     |                             |          |
|            | 20/01/2020                  | 01/07/2019         | Instalment                 |       | 119.76    |                          |  |                       |                           |                     |                             |          |
|            | 24/02/2020                  | 01/07/2019         | Instalment                 |       | 4.22      |                          |  |                       |                           |                     |                             |          |
|            | 13/05/2020                  | 01/07/2019         | Instalment                 |       | 133.34    |                          |  |                       |                           |                     |                             |          |
|            | 6, Roleystone<br>01/07/2019 | 01/07/2019         | Purchase                   | 1.00  | 47,766.24 |                          |  |                       |                           |                     |                             |          |
|            | 30/10/2019                  | 01/07/2019         | Instalment                 |       | 1,093.53  |                          |  |                       |                           |                     |                             |          |
|            | 14/01/2020                  | 01/07/2019         | Instalment                 |       | 31.92     |                          |  |                       |                           |                     |                             |          |
|            | 20/01/2020                  | 01/07/2019         | Instalment                 |       | 119.76    |                          |  |                       |                           |                     |                             |          |
|            | 20/01/2020                  | 01/07/2019         | Instalment                 |       | 3,192.60  |                          |  |                       |                           |                     |                             |          |
|            | 24/02/2020                  | 01/07/2019         | Instalment                 |       | 4.22      |                          |  |                       |                           |                     |                             |          |
|            | 13/05/2020                  | 01/07/2019         | Instalment                 |       | 133.34    |                          |  |                       |                           |                     |                             |          |



| Investment | t Transaction<br>Date       | Contract<br>Date | CGT<br>Transaction<br>Type | Units | Cost Base | Cost Base Adj<br>Tax Def | Cost Base Adj<br>Tax Free | Reduced Cost<br>Base | Adjusted Cost<br>Base | Net Other<br>Capital Gain | Net Indexed<br>Gain | Gross<br>Discounted<br>Gain | CGT Loss |
|------------|-----------------------------|------------------|----------------------------|-------|-----------|--------------------------|---------------------------|----------------------|-----------------------|---------------------------|---------------------|-----------------------------|----------|
| Real Esta  | te Propertie                | s ( Australi     | an - Residential)          |       |           |                          |                           |                      |                       |                           |                     |                             |          |
| SS Lot     | 7, Roleystone               |                  |                            |       |           |                          |                           |                      |                       |                           |                     |                             |          |
|            | 01/07/2019                  | 01/07/2019       | Purchase                   | 1.00  | 47,766.24 |                          |                           |                      |                       |                           |                     |                             |          |
|            | 30/10/2019                  | 01/07/2019       | Instalment                 |       | 1,093.53  |                          |                           |                      |                       |                           |                     |                             |          |
|            | 14/01/2020                  | 01/07/2019       | Instalment                 |       | 31.92     |                          |                           |                      |                       |                           |                     |                             |          |
|            | 20/01/2020                  | 01/07/2019       | Instalment                 |       | 3,192.60  |                          |                           |                      |                       |                           |                     |                             |          |
|            | 20/01/2020                  | 01/07/2019       | Instalment                 |       | 119.76    |                          |                           |                      |                       |                           |                     |                             |          |
|            | 24/02/2020                  | 01/07/2019       | Instalment                 |       | 4.22      |                          |                           |                      |                       |                           |                     |                             |          |
|            | 13/05/2020                  |                  | Instalment                 |       | 133.34    |                          |                           |                      |                       |                           |                     |                             |          |
| SS Lot     | 8, Roleystone<br>01/07/2019 |                  | Purchase                   | 1.00  | 47,766.24 |                          |                           |                      |                       |                           |                     |                             |          |
|            | 30/10/2019                  | 01/07/2019       | Instalment                 |       | 1,093.53  |                          |                           |                      |                       |                           |                     |                             |          |
|            | 14/01/2020                  | 01/07/2019       | Instalment                 |       | 31.92     |                          |                           |                      |                       |                           |                     |                             |          |



| Investment | Transaction<br>Date         | Contract<br>Date | CGT<br>Transaction<br>Type | Units | Cost Base | Cost Base Adj<br>Tax Def | Cost Base Adj<br>Tax Free | Reduced Cos<br>Bas | t Adjusted Cost<br>e Base | Net Indexed<br>Gain | Gross<br>Discounted<br>Gain | CGT Loss |
|------------|-----------------------------|------------------|----------------------------|-------|-----------|--------------------------|---------------------------|--------------------|---------------------------|---------------------|-----------------------------|----------|
| Real Estat | te Propertie                | s ( Australi     | an - Residential)          |       |           |                          |                           |                    |                           |                     |                             |          |
|            | 20/01/2020                  | 01/07/2019       | Instalment                 |       | 119.76    |                          |                           |                    |                           |                     |                             |          |
|            | 20/01/2020                  | 01/07/2019       | Instalment                 |       | 3,192.60  |                          |                           |                    |                           |                     |                             |          |
|            | 24/02/2020                  | 01/07/2019       | Instalment                 |       | 4.22      |                          |                           |                    |                           |                     |                             |          |
|            | 13/05/2020                  | 01/07/2019       | Instalment                 |       | 133.34    |                          |                           |                    |                           |                     |                             |          |
|            | 9, Roleystone<br>01/07/2019 |                  | Purchase                   | 1.00  | 41,078.97 |                          |                           |                    |                           |                     |                             |          |
|            | 30/10/2019                  | 01/07/2019       | Instalment                 |       | 940.43    |                          |                           |                    |                           |                     |                             |          |
|            | 14/01/2020                  | 01/07/2019       | Instalment                 |       | 27.45     |                          |                           |                    |                           |                     |                             |          |
|            | 20/01/2020                  | 01/07/2019       | Instalment                 |       | 102.98    |                          |                           |                    |                           |                     |                             |          |
|            | 20/01/2020                  | 01/07/2019       | Instalment                 |       | 2,745.64  |                          |                           |                    |                           |                     |                             |          |
|            | 24/02/2020                  | 01/07/2019       | Instalment                 |       | 3.64      |                          |                           |                    |                           |                     |                             |          |



As at 30 June 2020

| Investment | Transaction<br>Date | Contract<br>Date | CGT<br>Transaction<br>Type | Units    | Cost Base | Cost Base Adj<br>Tax Def | Cost Base Adj<br>Tax Free | Reduced Cost<br>Base | Adjusted Cost<br>Base | Net Other<br>Capital Gain | Net Indexed<br>Gain | Gross<br>Discounted<br>Gain | CGT Loss |
|------------|---------------------|------------------|----------------------------|----------|-----------|--------------------------|---------------------------|----------------------|-----------------------|---------------------------|---------------------|-----------------------------|----------|
| Real Esta  | te Propertie        | es ( Australi    | an - Residential)          |          |           |                          |                           |                      |                       |                           |                     |                             |          |
|            | 13/05/2020          | 01/07/2019       | Instalment                 |          | 114.66    |                          |                           |                      |                       |                           |                     |                             |          |
| Shares in  | Listed Com          | npanies (Au      | stralian)                  |          |           |                          |                           |                      |                       |                           |                     |                             |          |
| Australi   | a And New Ze        | ealand Bankir    | ng Group Limited           |          |           |                          |                           |                      |                       |                           |                     |                             |          |
|            | 17/03/2020          | 16/03/2020       | Disposal                   | (600.00) |           | 0.00                     |                           | 10,734.59            | 10,734.59             |                           |                     |                             | (31.18)  |
|            | 17/03/2020          | 13/03/2020       | Purchase                   | 600.00   | 10,734.59 |                          |                           |                      |                       |                           |                     |                             |          |
| Commo      | onwealth Bank       | of Australia.    |                            |          |           |                          |                           |                      |                       |                           |                     |                             |          |
|            | 17/03/2020          | 13/03/2020       | Purchase                   | 200.00   | 12,598.59 |                          |                           |                      |                       |                           |                     |                             |          |
|            | 17/03/2020          | 16/03/2020       | Disposal                   | (200.00) |           | 0.00                     |                           | 12,598.59            | 12,598.59             | 180.82                    |                     |                             |          |
| Nationa    | l Australia Ba      | nk Limited       |                            |          |           |                          |                           |                      |                       |                           |                     |                             |          |
|            | 17/03/2020          | 13/03/2020       | Purchase                   | 600.00   | 10,624.46 |                          |                           |                      |                       |                           |                     |                             |          |
|            | 02/06/2020          | 02/06/2020       | SharePurchas               | 176.00   | 2,490.40  |                          |                           |                      |                       |                           |                     |                             |          |
| Westpa     | ic Banking Co       | rporation        |                            |          |           |                          |                           |                      |                       |                           |                     |                             |          |
|            | 17/03/2020          | 16/03/2020       | Disposal                   | (600.00) |           | 0.00                     |                           | 10,290.59            | 10,290.59             |                           |                     |                             | (71.08)  |
|            | 17/03/2020          | 16/03/2020       | Disposal                   | (600.00) |           | 0.00                     |                           | 10,689.59            | 10,689.59             |                           |                     |                             | (470.08) |
|            | 17/03/2020          | 13/03/2020       | Purchase                   | 600.00   | 10,290.59 |                          |                           |                      |                       |                           |                     |                             |          |

WEAATH ACCOUNTANTS

| Investment | Transaction<br>Date | Contract<br>Date | CGT<br>Transaction<br>Type | Units      | Cost Base | Cost Base Adj<br>Tax Def |           | Adjusted Cost<br>Base | Net Other<br>Capital Gain | Net Indexed<br>Gain | Gross<br>Discounted<br>Gain | CGT Loss   |
|------------|---------------------|------------------|----------------------------|------------|-----------|--------------------------|-----------|-----------------------|---------------------------|---------------------|-----------------------------|------------|
| Shares in  | Listed Com          | ipanies (Au      | stralian)                  |            |           |                          |           |                       |                           |                     |                             |            |
|            | 17/03/2020          | 13/03/2020       | Purchase                   | 600.00     | 10,689.59 |                          |           |                       |                           |                     |                             |            |
| Woodsid    | de Petroleum        | Ltd              |                            |            |           |                          |           |                       |                           |                     |                             |            |
|            | 11/03/2020          | 11/03/2020       | Disposal                   | (2,000.00) |           | 0.00                     | 43,725.15 | 43,725.15             |                           |                     |                             | (89.92)    |
|            | 11/03/2020          | 09/03/2020       | Purchase                   | 3,000.00   | 65,587.72 |                          |           |                       |                           |                     |                             |            |
|            | 17/03/2020          | 16/03/2020       | Disposal                   | (500.00)   |           | 0.00                     | 10,931.29 | 10,931.29             |                           |                     |                             | (1,300.38) |
|            | 07/04/2020          | 03/04/2020       | Disposal                   | (500.00)   |           | 0.00                     | 10,931.29 | 10,931.29             |                           |                     |                             | (844.88)   |



### Raphael Charles Maguire Super Fund Investment Income Report

As at 30 June 2020

| Investment                          | Total<br>Income | Franked | Unfranked | Interest/<br>Other | Franking<br>Credits | Foreign<br>Income | A<br>Foreign<br>Credits * 1 | ssessable Income<br>(Excl. Capital<br>Gains) * 2 | Other<br>TFN Deductions<br>Credits | Distributed<br>Capital<br>Gains | Non-<br>Assessable<br>Payments |
|-------------------------------------|-----------------|---------|-----------|--------------------|---------------------|-------------------|-----------------------------|--|------------------------------------|---------------------------------|--------------------------------|
| Bank Accounts                       |                 |         |           |                    |                     |                   |                             |  |                                    |                                 |                                |
| Westpac DIY Super Working<br>499544 | A/c 2.06        |         |           | 2.06               | 0.00                | 0.00              | 0.00                        | 2.06   |                                    | 0.00                            | 0.00                           |
| Westpac eSaver A/c 506214           | 439.10          |         |           | 439.10             | 0.00                | 0.00              | 0.00                        | 439.10   |                                    | 0.00                            | 0.00                           |
|                                     | 441.16          |         |           | 441.16             | 0.00                | 0.00              | 0.00                        | 441.16   |                                    | 0.00                            | 0.00                           |
|                                     | 441.16          |         |           | 441.16             | 0.00                | 0.00              | 0.00                        | 441.16   |                                    | 0.00                            | 0.00                           |

| Total Assessable Income                 | 441.16 |  |
|---|--------|--|
| Net Capital Gain                        | 0.00   |  |
| Assessable Income (Excl. Capital Gains) | 441.16 |  |

\* 1 Includes foreign credits from foreign capital gains.

\*2 Assessable Income in the SMSF Annual Return will be different as capital gains and losses from disposals of assets have not been included.

For a breakdown of Distributed Capital Gains and Non-Assessable Payments refer to Distributions Reconciliation Report.



### Raphael Charles Maguire Super Fund Realised Capital Gains Report

For The Period 01 July 2019 - 30 June 2020

| Investment                |                                   | Ac             | counting Treatme       | ent                          |                             |                       |                      |                      | Tax Treatme      | ent                         |                |                 |
|---------------------------|-----------------------------------|----------------|------------------------|------------------------------|-----------------------------|-----------------------|----------------------|----------------------|------------------|-----------------------------|----------------|-----------------|
| Purchase<br>Contract Date | Disposal<br>Contract Date         | Units          | Cost                   | Proceeds                     | Accounting<br>Profit/(Loss) | Adjusted<br>Cost Base | Reduced<br>Cost Base | Indexed<br>Cost Base | Indexed<br>Gains | Discounted<br>Gains (Gross) | Other<br>Gains | Capital<br>Loss |
| Real Estate P             | roperties ( Aust                  | ralian - Resi  | dential)               |                              |                             |                       |                      |                      |                  |                             |                |                 |
| Land1 - Lo                | ot 3268                           |                |                        |                              |                             |                       |                      |                      |                  |                             |                |                 |
| 30/06/2017                | 01/07/2019                        | 1.00           | 155,874.84             | 155,875.00                   | 0.16                        | 155,874.84            | 155,874.84           | 0.00                 | 0.00             | 0.16                        | 0.00           | 0.00            |
| Subdivio<br>Land2 - Lo    | ded both                          | 1.00<br>the lo | 155,874.84<br>ots into | 155,875.00<br><b>various</b> | 0.16<br>lots                | 155,874.84            | 155,874.84           | 0.00                 | 0.00             | 0.16                        | 0.00           | 0.00            |
| 04/12/2017                | 01/07/2019                        | 1.00           | 1,504,002.38           | 1,504,002.00                 | (0.38)                      | 1,504,002.38          | 1,504,002.38         | 0.00                 | 0.00             | 0.00                        | 0.00           | (0.38)          |
|                           |                                   | 1.00           | 1,504,002.38           | 1,504,002.00                 | (0.38)                      | 1,504,002.38          | 1,504,002.38         | 0.00                 | 0.00             | 0.00                        | 0.00           | (0.38)          |
| SS3 - SS L                | _ot 3, Roleystone                 |                |                        |                              |                             |                       |                      |                      |                  |                             |                |                 |
| 01/07/2019                | 14/04/2020                        | 1.00           | 52,208.27              | 257,553.96                   | 205,345.69                  | 52,208.27             | 52,208.27            | 0.00                 | 0.00             | 0.00                        | 205,345.69     | 0.00            |
|                           |                                   | 1.00           | 52,208.27              | 257,553.96                   | 205,345.69                  | 52,208.27             | 52,208.27            | 0.00                 | 0.00             | 0.00                        | 205,345.69     | 0.00            |
| Charao in Lioi            | ted Companies                     | 3.00           | 1,712,085.49           | 1,917,430.96                 | 205,345.47                  | 1,712,085.49          | 1,712,085.49         | 0.00                 | 0.00             | 0.16                        | 205,345.69     | (0.38)          |
|                           | ted Companies (                   |                |                        |                              |                             |                       |                      |                      |                  |                             |                |                 |
|                           | Australia And Nev<br>roup Limited | w Zealand      |                        |                              |                             |                       |                      |                      |                  |                             |                |                 |
| 13/03/2020                | 16/03/2020                        | 600.00         | 10,734.59              | 10,703.41                    | (31.18)                     | 10,734.59             | 10,734.59            | 0.00                 | 0.00             | 0.00                        | 0.00           | (31.18)         |
|                           |                                   | 600.00         | 10,734.59              | 10,703.41                    | (31.18)                     | 10,734.59             | 10,734.59            | 0.00                 | 0.00             | 0.00                        | 0.00           | (31.18)         |
| CBA.AX - (<br>Australia.  | Commonwealth E                    | Bank Of        |                        |                              |                             |                       |                      |                      |                  |                             |                |                 |
| 13/03/2020                | 16/03/2020                        | 200.00         | 12,598.59              | 12,779.41                    | 180.82                      | 12,598.59             | 12,598.59            | 0.00                 | 0.00             | 0.00                        | 180.82         | 0.00            |
|                           |                                   | 200.00         | 12,598.59              | 12,779.41                    | 180.82                      | 12,598.59             | 12,598.59            | 0.00                 | 0.00             | 0.00                        | 180.82         | 0.00            |
| WBC.AX -<br>Corporatio    | Westpac Banking<br>n              | g              |                        |                              |                             |                       |                      |                      |                  |                             |                |                 |
| 13/03/2020                | 16/03/2020                        | 600.00         | 10,689.59              | 10,219.52                    | (470.08)                    | 10,689.59             | 10,689.59            | 0.00                 | 0.00             | 0.00                        | 0.00           | (470.08)        |
|                           |                                   |                |                        |                              |                             |                       |                      |                      |                  |                             |                |                 |



### Raphael Charles Maguire Super Fund Realised Capital Gains Report

For The Period 01 July 2019 - 30 June 2020

| Investment                | Accounting Treatment      |              |              |              |                             | Tax Treatment         |                      |                      |                  |                             |                |                 |
|---------------------------|---------------------------|--------------|--------------|--------------|-----------------------------|-----------------------|----------------------|----------------------|------------------|-----------------------------|----------------|-----------------|
| Purchase<br>Contract Date | Disposal<br>Contract Date | Units        | Cost         | Proceeds     | Accounting<br>Profit/(Loss) | Adjusted<br>Cost Base | Reduced<br>Cost Base | Indexed<br>Cost Base | Indexed<br>Gains | Discounted<br>Gains (Gross) | Other<br>Gains | Capital<br>Loss |
| Shares in List            | ed Companies              | (Australian) |              |              |                             |                       |                      |                      |                  |                             |                |                 |
| 13/03/2020                | 16/03/2020                | 600.00       | 10,290.59    | 10,219.52    | (71.08)                     | 10,290.59             | 10,290.59            | 0.00                 | 0.00             | 0.00                        | 0.00           | (71.08)         |
|                           |                           | 1,200.00     | 20,980.18    | 20,439.04    | (541.16)                    | 20,980.18             | 20,980.18            | 0.00                 | 0.00             | 0.00                        | 0.00           | (541.16)        |
| WPL.AX -                  | Woodside Petro            | eum Ltd      |              |              |                             |                       |                      |                      |                  |                             |                |                 |
| 09/03/2020                | 11/03/2020                | 2,000.00     | 43,725.15    | 43,635.23    | (89.92)                     | 43,725.15             | 43,725.15            | 0.00                 | 0.00             | 0.00                        | 0.00           | (89.92)         |
| 09/03/2020                | 16/03/2020                | 500.00       | 10,931.29    | 9,630.91     | (1,300.38)                  | 10,931.29             | 10,931.29            | 0.00                 | 0.00             | 0.00                        | 0.00           | (1,300.38)      |
| 09/03/2020                | 03/04/2020                | 500.00       | 10,931.29    | 10,086.41    | (844.88)                    | 10,931.29             | 10,931.29            | 0.00                 | 0.00             | 0.00                        | 0.00           | (844.88)        |
|                           |                           | 3,000.00     | 65,587.73    | 63,352.55    | (2,235.18)                  | 65,587.73             | 65,587.73            | 0.00                 | 0.00             | 0.00                        | 0.00           | (2,235.18)      |
|                           |                           | 5,000.00     | 109,901.09   | 107,274.41   | (2,626.70)                  | 109,901.09            | 109,901.09           | 0.00                 | 0.00             | 0.00                        | 180.82         | (2,807.52)      |
|                           |                           | 5,003.00     | 1,821,986.58 | 2,024,705.37 | 202,718.77                  | 1,821,986.58          | 1,821,986.58         | 0.00                 | 0.00             | 0.16                        | 205,526.51     | (2,807.90)      |

```
WEALTH MEALTH ACCOUNTANTS
```

# Raphael Charles Maguire Super Fund Unrealised Capital Gains Report

| Investment                             | Units       | Cost      | Tax Deferred<br>/Depreciation | CGT Cost Base | Market Value | Projected Profit<br>/(Loss) | Taxable Profit<br>Indexation | Taxable Profit<br>Discounted | Taxable Profit<br>Notional |
|--|-------------|-----------|-------------------------------|---------------|--------------|-----------------------------|------------------------------|------------------------------|----------------------------|
| Real Estate Properties (Australian - R | esidential) |           |                               |               |              |                             |                              |                              |                            |
| BS1 - BS Lot 1, Roleystone             | 1.00        | 20,413.23 | 0.00                          | 20,413.23     | 40,880.9100  | 20,467.68                   | 0.00                         | 0.00                         | 0.00                       |
| BS10 - BS Lot 10, Roleystone           | 1.00        | 20,413.23 | 0.00                          | 20,413.23     | 40,880.9100  | 20,467.68                   | 0.00                         | 0.00                         | 0.00                       |
| BS11 - BS Lot 11, Roleystone           | 1.00        | 20,413.23 | 0.00                          | 20,413.23     | 40,880.9100  | 20,467.68                   | 0.00                         | 0.00                         | 0.00                       |
| BS12 - BS Lot 12, Roleystone           | 1.00        | 20,413.23 | 0.00                          | 20,413.23     | 40,880.9100  | 20,467.68                   | 0.00                         | 0.00                         | 0.00                       |
| BS13 - BS Lot 13, Roleystone           | 1.00        | 22,053.26 | 0.00                          | 22,053.26     | 44,165.3500  | 22,112.09                   | 0.00                         | 0.00                         | 0.00                       |
| BS14 - BS Lot 14, Roleystone           | 1.00        | 22,053.26 | 0.00                          | 22,053.26     | 44,165.3500  | 22,112.09                   | 0.00                         | 0.00                         | 0.00                       |
| BS15 - BS Lot 15, Roleystone           | 1.00        | 22,245.16 | 0.00                          | 22,245.16     | 44,549.7000  | 22,304.54                   | 0.00                         | 0.00                         | 0.00                       |
| BS16 - BS Lot 16, Roleystone           | 1.00        | 20,971.51 | 0.00                          | 20,971.51     | 41,999.0200  | 21,027.51                   | 0.00                         | 0.00                         | 0.00                       |
| BS17 - BS Lot 17, Roleystone           | 1.00        | 22,245.14 | 0.00                          | 22,245.14     | 44,549.7000  | 22,304.56                   | 0.00                         | 0.00                         | 0.00                       |
| BS2 - BS Lot 2, Roleystone             | 1.00        | 20,413.23 | 0.00                          | 20,413.23     | 40,880.9100  | 20,467.68                   | 0.00                         | 0.00                         | 0.00                       |
| BS3 - BS Lot 3, Roleystone             | 1.00        | 20,413.23 | 0.00                          | 20,413.23     | 40,880.9100  | 20,467.68                   | 0.00                         | 0.00                         | 0.00                       |
| BS4 - BS Lot 4, Roleystone             | 1.00        | 20,413.23 | 0.00                          | 20,413.23     | 40,880.9100  | 20,467.68                   | 0.00                         | 0.00                         | 0.00                       |
| BS5 - BS Lot 5, Roleystone             | 1.00        | 20,413.23 | 0.00                          | 20,413.23     | 40,880.9100  | 20,467.68                   | 0.00                         | 0.00                         | 0.00                       |
| BS6 - BS Lot 6, Roleystone             | 1.00        | 20,413.23 | 0.00                          | 20,413.23     | 40,880.9100  | 20,467.68                   | 0.00                         | 0.00                         | 0.00                       |
| BS7 - BS Lot 7, Roleystone             | 1.00        | 20,413.23 | 0.00                          | 20,413.23     | 40,880.9100  | 20,467.68                   | 0.00                         | 0.00                         | 0.00                       |
| BS8 - BS Lot 8, Roleystone             | 1.00        | 20,413.23 | 0.00                          | 20,413.23     | 40,880.9100  | 20,467.68                   | 0.00                         | 0.00                         | 0.00                       |
| BS9 - BS Lot 9, Roleystone             | 1.00        | 20,413.23 | 0.00                          | 20,413.23     | 40,880.9100  | 20,467.68                   | 0.00                         | 0.00                         | 0.00                       |
| SS1 - SS Lot 1, Roleystone             | 1.00        | 63,856.73 | 0.00                          | 63,856.73     | 160,000.0000 | 96,143.27                   | 0.00                         | 0.00                         | 0.00                       |
| SS10 - SS Lot 10, Roleystone           | 1.00        | 52,341.59 | 0.00                          | 52,341.59     | 37,961.8700  | (14,379.72)                 | 0.00                         | 0.00                         | 0.00                       |
| SS11 - SS Lot 11, Roleystone           | 1.00        | 52,341.59 | 0.00                          | 52,341.59     | 37,961.8700  | (14,379.72)                 | 0.00                         | 0.00                         | 0.00                       |
| SS12 - SS Lot 12, Roleystone           | 1.00        | 52,341.59 | 0.00                          | 52,341.59     | 37,961.8700  | (14,379.72)                 | 0.00                         | 0.00                         | 0.00                       |
| SS13 - SS Lot 13, Roleystone           | 1.00        | 52,341.60 | 0.00                          | 52,341.60     | 37,961.8700  | (14,379.73)                 | 0.00                         | 0.00                         | 0.00                       |
| SS14 - SS Lot 14, Roleystone           | 1.00        | 52,341.60 | 0.00                          | 52,341.60     | 37,961.8700  | (14,379.73)                 | 0.00                         | 0.00                         | 0.00                       |



# Raphael Charles Maguire Super Fund Unrealised Capital Gains Report

| Investment                               | Units      | Cost         | Tax Deferred<br>/Depreciation | CGT Cost Base | Market Value   | Projected Profit<br>/(Loss) | Taxable Profit<br>Indexation | Taxable Profit<br>Discounted | Taxable Profit<br>Notional |
|--|------------|--------------|-------------------------------|---------------|----------------|-----------------------------|------------------------------|------------------------------|----------------------------|
| Real Estate Properties ( Australian - Re | sidential) |              |                               |               |                |                             |                              |                              |                            |
| SS15 - SS Lot 15, Roleystone             | 1.00       | 52,341.60    | 0.00                          | 52,341.60     | 37,961.8700    | (14,379.73)                 | 0.00                         | 0.00                         | 0.00                       |
| SS16 - SS Lot 16, Roleystone             | 1.00       | 52,341.60    | 0.00                          | 52,341.60     | 37,961.8700    | (14,379.73)                 | 0.00                         | 0.00                         | 0.00                       |
| SS17 - SS Lot 17, Roleystone             | 1.00       | 63,856.73    | 0.00                          | 63,856.73     | 46,313.4800    | (17,543.25)                 | 0.00                         | 0.00                         | 0.00                       |
| SS18 - SS Lot 18, Roleystone             | 1.00       | 54,958.69    | 0.00                          | 54,958.69     | 39,859.9600    | (15,098.73)                 | 0.00                         | 0.00                         | 0.00                       |
| SS19 - SS Lot 19, Roleystone             | 1.00       | 57,924.71    | 0.00                          | 57,924.71     | 42,011.1400    | (15,913.57)                 | 0.00                         | 0.00                         | 0.00                       |
| SS2 - SS Lot 2, Roleystone               | 1.00       | 52,341.61    | 0.00                          | 52,341.61     | 150,000.0000   | 97,658.39                   | 0.00                         | 0.00                         | 0.00                       |
| SS20 - SS Lot 20, Roleystone             | 1.00       | 57,924.71    | 0.00                          | 57,924.71     | 42,011.1400    | (15,913.57)                 | 0.00                         | 0.00                         | 0.00                       |
| SS21 - SS Lot 21, Roleystone             | 1.00       | 53,562.91    | 0.00                          | 53,562.91     | 38,847.6500    | (14,715.26)                 | 0.00                         | 0.00                         | 0.00                       |
| SS22 - SS Lot 22, Roleystone             | 1.00       | 53,562.91    | 0.00                          | 53,562.91     | 38,847.6500    | (14,715.26)                 | 0.00                         | 0.00                         | 0.00                       |
| SS23 - SS Lot 23, Roleystone             | 1.00       | 53,562.91    | 0.00                          | 53,562.91     | 38,847.6500    | (14,715.26)                 | 0.00                         | 0.00                         | 0.00                       |
| SS24 - SS Lot 24, Roleystone             | 1.00       | 50,422.42    | 0.00                          | 50,422.42     | 36,569.9300    | (13,852.49)                 | 0.00                         | 0.00                         | 0.00                       |
| SS25 - SS Lot 25, Roleystone             | 1.00       | 56,877.88    | 0.00                          | 56,877.88     | 41,251.9000    | (15,625.98)                 | 0.00                         | 0.00                         | 0.00                       |
| SS26 - SS Lot 26, Roleystone             | 1.00       | 60,018.35    | 0.00                          | 60,018.35     | 43,529.6100    | (16,488.74)                 | 0.00                         | 0.00                         | 0.00                       |
| SS27 - SS Lot 27, Roleystone             | 1.00       | 60,018.36    | 0.00                          | 60,018.36     | 43,529.6100    | (16,488.75)                 | 0.00                         | 0.00                         | 0.00                       |
| SS4 - SS Lot 4, Roleystone               | 1.00       | 52,341.61    | 0.00                          | 52,341.61     | 150,000.0000   | 97,658.39                   | 0.00                         | 0.00                         | 0.00                       |
| SS5 - SS Lot 5, Roleystone               | 1.00       | 52,341.61    | 0.00                          | 52,341.61     | 150,000.0000   | 97,658.39                   | 0.00                         | 0.00                         | 0.00                       |
| SS6 - SS Lot 6, Roleystone               | 1.00       | 52,341.61    | 0.00                          | 52,341.61     | 150,000.0000   | 97,658.39                   | 0.00                         | 0.00                         | 0.00                       |
| SS7 - SS Lot 7, Roleystone               | 1.00       | 52,341.61    | 0.00                          | 52,341.61     | 150,000.0000   | 97,658.39                   | 0.00                         | 0.00                         | 0.00                       |
| SS8 - SS Lot 8, Roleystone               | 1.00       | 52,341.61    | 0.00                          | 52,341.61     | 150,000.0000   | 97,658.39                   | 0.00                         | 0.00                         | 0.00                       |
| SS9 - SS Lot 9, Roleystone               | 1.00       | 45,013.77    | 0.00                          | 45,013.77     | 32,647.2100    | (12,366.56)                 | 0.00                         | 0.00                         | 0.00                       |
|  |            | 1,766,529.00 | 0.00                          | 1,766,529.00  | 2,520,000.0600 | 753,471.06                  | 0.00                         | 0.00                         | 0.00                       |
| Shares in Listed Companies (Australian   | •          |              |                               |               |                |                             |                              |                              |                            |
| NAB.AX - National Australia Bank         | 776.00     | 13,114.86    | 0.00                          | 13,114.86     | 14,138.7200    | 1,023.86                    | 0.00                         | 0.00                         | 0.00                       |



# Raphael Charles Maguire Super Fund Unrealised Capital Gains Report

| Investment                              | Units | Cost         | Tax Deferred<br>/Depreciation | CGT Cost Base | Market Value   | Projected Profit<br>/(Loss) | Taxable Profit<br>Indexation | Taxable Profit<br>Discounted | Taxable Profit<br>Notional |
|---|-------|--------------|-------------------------------|---------------|----------------|-----------------------------|------------------------------|------------------------------|----------------------------|
| Shares in Listed Companies (Australian) |       |              |                               |               |                |                             |                              |                              |                            |
| Limited                                 |       |              |                               |               |                |                             |                              |                              |                            |
|   |       | 13,114.86    | 0.00                          | 13,114.86     | 14,138.7200    | 1,023.86                    | 0.00                         | 0.00                         | 0.00                       |
|   |       | 1,779,643.86 | 0.00                          | 1,779,643.86  | 2,534,138.7800 | 754,494.92                  | 0.00                         | 0.00                         | 0.00                       |



# Memorandum of Resolutions of

# Elizabeth Tysoe and Raphael Maguire

ATF Raphael Charles Maguire Super Fund

| FINANCIAL STATEMENTS OF<br>SUPERANNUATION FUND: | It was resolved that the financial statements would be prepared as special<br>purpose financial statements as, in the opinion of the trustee(s), the<br>Superannuation Fund is a non-reporting entity and therefore is not required to<br>comply with all Australian Accounting Standards.  |
|---|---|
|   | It was further resolved that the financial statements and notes to the financial statements of the Superannuation Fund in respect of the year ended 30 June 2020 thereon be adopted.  |
| TRUSTEE'S DECLARATION:                          | It was resolved that the trustee's declaration of the Superannuation Fund be signed.  |
| ANNUAL RETURN:                                  | Being satisfied that the Fund had complied with the requirements of the Superannuation Industry (Supervision) Act 1993 (SISA) and Regulations during the year ended 30 June 2020, it was resolved that the annual return be approved, signed and lodged with the Australian Taxation Office.  |
| TRUST DEED:                                     | It was resolved that the advice received from the Fund's legal adviser confirming that the fund's trust deed is consistent with all relevant superannuation and trust law.  |
| INVESTMENT STRATEGY:                            | The allocation of the Fund's assets and the Fund's investment performance over<br>the financial year were reviewed and found to be within the acceptable ranges<br>outlined in the investment strategy. After considering the risk, rate of return,<br>diversification and liquidity of the investments and the ability of the Fund to<br>discharge its existing liabilities, it was resolved that the investment strategy<br>continues to reflect the purposes and circumstances of the Fund and its<br>members. Accordingly, no changes in the investment strategy were required. |
| INVESTMENT – PERSONAL USE:                      | It was confirmed that no investments or assets were used by the member(s) for personal purposes.  |
| INSURANCE COVER:                                | The trustee(s) reviewed the current life and total and permanent disability insurance coverage on offer to the members and resolved that the current insurance arrangements were appropriate for the Fund.  |
| ALLOCATION OF INCOME:                           | It was resolved that the income of the Fund would be allocated to the members based on their average daily balance (an alternative allocation basis may be percentage of opening balance).  |
| INVESTMENT ACQUISITIONS:                        | It was resolved to ratify the investment acquisitions throughout the financial year ended 30 June 2020.   |
| INVESTMENT DISPOSALS:                           | It was resolved to ratify the investment disposals throughout the financial year ended 30 June 2020.  |
| AUDITORS:                                       | It was resolved that  |
|   | Super Audits Pty Ltd  |
|   | of  |
|   | PO Box 3376, RUNDLE MALL, South Australia 5000  |
|   | act as auditors of the Fund for the next financial year.  |

# Memorandum of Resolutions of

# Elizabeth Tysoe and Raphael Maguire

ATF Raphael Charles Maguire Super Fund

| TAX AGENTS:              | It was resolved that  |
|--------------------------|---|
|                          | Alex Mora   |
|                          | act as tax agents of the Fund for the next financial year.  |
| TRUSTEE STATUS:          | Each of the trustee(s) confirmed that they are qualified to act as trustee(s) of the Fund and that they are not disqualified persons as defined by s 120 of the SISA.   |
| CONTRIBUTIONS RECEIVED:  | It was resolved that the contributions during the year be allocated to members<br>on the basis of the schedule provided by the principal Fund employer.   |
| ACCEPTANCE OF ROLLOVERS: | The trustee has ensured that any rollover made to the Fund, meets the requirements of the Fund's deed and does not breach the superannuation laws in relation to:   |
|                          | 1. making rollover between Funds; and,  |
|                          | 2. breaching the Fund or the member investment strategy.  |
|                          | The trustee has reviewed the rollover and received advice that the rollover is in accordance with the Trust Deed and the rules of the Fund and the superannuation laws. As such the trustee has resolved to accept the rollover on behalf of the member.      |
| PAYMENT OF BENEFITS:     | The trustee has ensured that any payment of benefits made from the Fund, meets the requirements of the Fund's deed and does not breach the superannuation laws in relation to:  |
|                          | <ol> <li>making payments to members; and,</li> <li>breaching the Fund or the member investment strategy.</li> </ol>   |
|                          | The trustee has reviewed the payment of the benefit and received advice that<br>the transfer is in accordance with the Deed and the superannuation laws. As<br>such the trustee has resolved to allow the payment of the benefits on behalf of<br>the member. |
| CLOSURE:                 | Signed as a true record –   |
|                          |   |
|                          |   |
|                          | Elizabeth Tysoe   |
|                          | / /   |
|                          |   |
|                          |   |
|                          | Raphael Maguire   |
|                          | / /   |



| Last Year      | Code                   | Account Name  | Units | Debits<br>¢ | Credits<br>¢ |
|----------------|------------------------|---|-------|-------------|--------------|
|                | 24200                  | Contributions   |       | \$          | \$           |
| (88.25)        | 24200/MAGRAP00001<br>A | (Contributions) Maguire, Raphael -<br>Accumulation                      |       |             |              |
| 0.21           | 24700                  | Changes in Market Values of<br>Investments                              |       |             | 955,602.05   |
| (60,098.67)    | 24950                  | Foreign Exchange Profits/ Losses  |       |             |              |
|                | 25000                  | Interest Received   |       |             |              |
| (0.04)         | 25000/HBA022601439     | HSBC Flexi Saver A/c 601439   |       |             |              |
| (415.06)       | 25000/Termdeposit      | Term Deposit Account 2567   |       |             |              |
| (36.37)        | 25000/WBC499544        | Westpac DIY Super Working A/c<br>499544                                 |       |             | 2.06         |
| (2,568.65)     | 25000/WBC506214        | Westpac eSaver A/c 506214   |       |             | 439.10       |
| (0.96)         | 25100                  | ATO Interest  |       |             |              |
|                | 28500                  | Transfers In  |       |             |              |
| (2,424.97)     | 28500/MAGRAP00001<br>A | (Transfers In) Maguire, Raphael -<br>Accumulation                       |       |             | 90,983.10    |
| 1,650.00       | 30100                  | Accountancy Fees  |       | 1,705.00    |              |
| 164.00         | 30200                  | Administration Costs  |       | 164.00      |              |
| 259.00         | 30400                  | ATO Supervisory Levy  |       | 259.00      |              |
| 330.00         | 30700                  | Auditor's Remuneration  |       | 330.00      |              |
| 0.20           | 31500                  | Bank Charges  |       |             |              |
|                | 41600                  | Pensions Paid   |       |             |              |
| 60,094.36      | 41600/MAGRAP00003<br>P | (Pensions Paid) Maguire, Raphael -<br>Pension (Account Based Pension)   |       | 80,000.00   |              |
|                | 48500                  | Income Tax Expense  |       | 12,888.00   |              |
| 3,135.20       | 49000                  | Profit/Loss Allocation Account  |       | 951,680.31  |              |
|                | 50010                  | Opening Balance   |       |             |              |
| (750,994.60)   | 50010/MAGRAP00001<br>A | (Opening Balance) Maguire, Raphael -<br>Accumulation                    |       |             | 777,612.21   |
| (1,150,191.34) | 50010/MAGRAP00003<br>P | (Opening Balance) Maguire, Raphael -<br>Pension (Account Based Pension) |       |             | 1,126,708.93 |
|                | 52420                  | Contributions   |       |             |              |
| (88.25)        | 52420/MAGRAP00001<br>A | (Contributions) Maguire, Raphael -<br>Accumulation                      |       |             | 0.00         |
|                | 52850                  | Transfers In  |       |             |              |
| (2,424.97)     | 52850/MAGRAP00001<br>A | (Transfers In) Maguire, Raphael -<br>Accumulation                       |       |             | 90,983.10    |
|                |                        |   |       |             |              |



| Last Year   | Code                   | Account Name  | Units  | Debits     | Credits    |
|-------------|------------------------|---|--------|------------|------------|
|             |                        |   |        | \$         | \$         |
|             | 53100                  | Share of Profit/(Loss)  |        |            |            |
| (24,104.39) | 53100/MAGRAP00001<br>A | (Share of Profit/(Loss)) Maguire,<br>Raphael - Accumulation                       |        |            | 412,234.89 |
| (36,611.95) | 53100/MAGRAP00003<br>P | (Share of Profit/(Loss)) Maguire,<br>Raphael - Pension (Account Based<br>Pension) |        |            | 541,350.32 |
|             | 53330                  | Income Tax  |        |            |            |
| 0.00        | 53330/MAGRAP00001<br>A | (Income Tax) Maguire, Raphael -<br>Accumulation                                   |        | 12,888.00  |            |
|             | 54160                  | Pensions Paid   |        |            |            |
| 60,094.36   | 54160/MAGRAP00003<br>P | (Pensions Paid) Maguire, Raphael -<br>Pension (Account Based Pension)             |        | 80,000.00  |            |
|             | 60400                  | Bank Accounts   |        |            |            |
| 2.02        | 60400/ANZ484476063     | ANZ ETrade A/c 76063  |        | 2.02       |            |
| 54.19       | 60400/WBC499544        | Westpac DIY Super Working A/c<br>499544   |        | 583.77     |            |
| 244,548.57  | 60400/WBC506214        | Westpac eSaver A/c 506214   |        | 337,051.43 |            |
|             | 77200                  | Real Estate Properties ( Australian -<br>Residential)                             |        |            |            |
|             | 77200/BS1              | BS Lot 1, Roleystone  | 1.0000 | 40,880.91  |            |
|             | 77200/BS10             | BS Lot 10, Roleystone   | 1.0000 | 40,880.91  |            |
|             | 77200/BS11             | BS Lot 11, Roleystone   | 1.0000 | 40,880.91  |            |
|             | 77200/BS12             | BS Lot 12, Roleystone   | 1.0000 | 40,880.91  |            |
|             | 77200/BS13             | BS Lot 13, Roleystone   | 1.0000 | 44,165.35  |            |
|             | 77200/BS14             | BS Lot 14, Roleystone   | 1.0000 | 44,165.35  |            |
|             | 77200/BS15             | BS Lot 15, Roleystone   | 1.0000 | 44,549.70  |            |
|             | 77200/BS16             | BS Lot 16, Roleystone   | 1.0000 | 41,999.02  |            |
|             | 77200/BS17             | BS Lot 17, Roleystone   | 1.0000 | 44,549.70  |            |
|             | 77200/BS2              | BS Lot 2, Roleystone  | 1.0000 | 40,880.91  |            |
|             | 77200/BS3              | BS Lot 3, Roleystone  | 1.0000 | 40,880.91  |            |
|             | 77200/BS4              | BS Lot 4, Roleystone  | 1.0000 | 40,880.91  |            |
|             | 77200/BS5              | BS Lot 5, Roleystone  | 1.0000 | 40,880.91  |            |
|             | 77200/BS6              | BS Lot 6, Roleystone  | 1.0000 | 40,880.91  |            |
|             | 77200/BS7              | BS Lot 7, Roleystone  | 1.0000 | 40,880.91  |            |
|             | 77200/BS8              | BS Lot 8, Roleystone  | 1.0000 | 40,880.91  |            |
|             |                        |   |        |            |            |



| .ast Year    | Code        | Account Name                            | Units  | Debits     | Credits |
|--------------|-------------|---|--------|------------|---------|
|              |             |   |        | \$         | \$      |
|              | 77200/BS9   | BS Lot 9, Roleystone                    | 1.0000 | 40,880.91  |         |
| 155,875.00   | 77200/Land1 | Lot 3268                                | 0.0000 |            | 0.00    |
| 1,504,002.00 | 77200/Land2 | Lot 1352                                | 0.0000 |            | 0.00    |
|              | 77200/SS1   | SS Lot 1, Roleystone                    | 1.0000 | 160,000.00 |         |
|              | 77200/SS10  | SS Lot 10, Roleystone                   | 1.0000 | 37,961.87  |         |
|              | 77200/SS11  | SS Lot 11, Roleystone                   | 1.0000 | 37,961.87  |         |
|              | 77200/SS12  | SS Lot 12, Roleystone                   | 1.0000 | 37,961.87  |         |
|              | 77200/SS13  | SS Lot 13, Roleystone                   | 1.0000 | 37,961.87  |         |
|              | 77200/SS14  | SS Lot 14, Roleystone                   | 1.0000 | 37,961.87  |         |
|              | 77200/SS15  | SS Lot 15, Roleystone                   | 1.0000 | 37,961.87  |         |
|              | 77200/SS16  | SS Lot 16, Roleystone                   | 1.0000 | 37,961.87  |         |
|              | 77200/SS17  | SS Lot 17, Roleystone                   | 1.0000 | 46,313.48  |         |
|              | 77200/SS18  | SS Lot 18, Roleystone                   | 1.0000 | 39,859.96  |         |
|              | 77200/SS19  | SS Lot 19, Roleystone                   | 1.0000 | 42,011.14  |         |
|              | 77200/SS2   | SS Lot 2, Roleystone                    | 1.0000 | 150,000.00 |         |
|              | 77200/SS20  | SS Lot 20, Roleystone                   | 1.0000 | 42,011.14  |         |
|              | 77200/SS21  | SS Lot 21, Roleystone                   | 1.0000 | 38,847.65  |         |
|              | 77200/SS22  | SS Lot 22, Roleystone                   | 1.0000 | 38,847.65  |         |
|              | 77200/SS23  | SS Lot 23, Roleystone                   | 1.0000 | 38,847.65  |         |
|              | 77200/SS24  | SS Lot 24, Roleystone                   | 1.0000 | 36,569.93  |         |
|              | 77200/SS25  | SS Lot 25, Roleystone                   | 1.0000 | 41,251.90  |         |
|              | 77200/SS26  | SS Lot 26, Roleystone                   | 1.0000 | 43,529.61  |         |
|              | 77200/SS27  | SS Lot 27, Roleystone                   | 1.0000 | 43,529.61  |         |
|              | 77200/SS4   | SS Lot 4, Roleystone                    | 1.0000 | 150,000.00 |         |
|              | 77200/SS5   | SS Lot 5, Roleystone                    | 1.0000 | 150,000.00 |         |
|              | 77200/SS6   | SS Lot 6, Roleystone                    | 1.0000 | 150,000.00 |         |
|              | 77200/SS7   | SS Lot 7, Roleystone                    | 1.0000 | 150,000.00 |         |
|              | 77200/SS8   | SS Lot 8, Roleystone                    | 1.0000 | 150,000.00 |         |
|              | 77200/SS9   | SS Lot 9, Roleystone                    | 1.0000 | 32,647.21  |         |
|              | 77600       | Shares in Listed Companies (Australian) |        |            |         |

As at 30 June 2020

| M |  | NORA<br>WEALTH<br>ACCOUNTENTS |
|---|--|-------------------------------|
|---|--|-------------------------------|

| Last Year | Code         | Account Name                    | Units    | Debits       | Credits      |
|-----------|--------------|---------------------------------|----------|--------------|--------------|
|           |              |                                 |          | \$           | \$           |
|           | 77600/NAB.AX | National Australia Bank Limited | 776.0000 | 14,138.72    |              |
| (160.64)  | 84000        | GST Payable/Refundable          |          |              | 2,886.55     |
| 0.00      | 85000        | Income Tax Payable/Refundable   |          |              | 12,888.00    |
|           |              |                                 |          | 4,011,690.31 | 4,011,690.31 |

Current Year Profit/(Loss): 964,568.31

# **T - TAX RETURN**

#### SMSF TAX RETURN (DRAFT)

SMSF Tax Return

1 Jul 2019—30 Jun 2020

**TFN Recorded** 

## PART A ELECTRONIC LODGMENT DECLARATION (FORM P, T, F, SMSF OR EX)

This declaration is to be completed where the tax return is to be lodged via the Tax Office's electronic lodgment service (ELS). It is the responsibility of the taxpayer to retain this declaration for a period of five years after the declaration is made, penalties may apply for failure to do so.

#### Privacy

The ATO is authorised by the *Taxation Administration Act 1953* to request the provision of tax file numbers (TFNs). The ATO will use the TFNs to identify each partner or beneficiary or entity in our records. It is not an offence not to provide the TFNs. However, you cannot lodge your tax return electronically if you do not quote your TFN.

Taxation law authorises the ATO to collect information and to disclose it to other government agencies. For information about your privacy go to ato.gov.au/privacy

#### The Australian Business Register

The Commissioner of Taxation, as Registrar of the Australian Business Register, may use the ABN and business details which you provide on this tax return to maintain the integrity of the register.

Please refer to the privacy statement on the Australian Business Register (ABR) website (www.abr.gov.au) for further information – it outlines our commitment to safeguarding your details.

### Electronic Funds Transfer – Direct Debit

Where you have requested an EFT direct debit some of your details will be provided to your financial institution and the Tax Office's sponsor bank to facilitate the payment of your taxation liability from your nominated account.

| Tax File Number | Name of partnership, trust, fund or entity | Year |
|-----------------|--|------|
| TFN Recorded    | Raphael Charles Maguire Super Fund         | 2020 |

I authorise my tax agent to electronically transmit this tax return via the electronic lodgment service.

#### Important

Before making this declaration please check to ensure that all income has been disclosed and the tax return is true and correct in every detail. If you are in doubt about any aspect of the tax return, place all the facts before the Tax Office. The tax law provides heavy penalties for false or misleading statements on tax returns.

#### Declaration - I declare that:

- the information provided to my registered tax agent for the preparation of this tax return, including any applicable schedules is true and correct, and
- the agent is authorised to lodge this tax return.

| Signature of partner, trustee or director | Date |
|---|------|
|   |      |
|   |      |

## PART B ELECTRONIC FUNDS TRANSFER CONSENT

This declaration is to be completed when an electronic funds transfer EFT of a refund is requested and the tax return is being lodged through the electronic lodgment service ELS.

This declaration must be signed by the taxpayer prior to the EFT details being transmitted to the Tax Office. If you elect for an EFT, all details below must be completed.

#### Important

Care should be taken when completing EFT details as the payment of any refund, including any family tax benefit, will be made to the account specified.

| Agent Ref No. | Account Name                       |
|---------------|------------------------------------|
| 24742602      | Raphael Charles Maguire Super Fund |

I authorise the refund to be deposited directly to the account specified.

| Signature | Date |
|-----------|------|
|           |      |
|           |      |

## PART D TAX AGENTS CERTIFICATE (SHARED FACILITIES USERS ONLY)

| Client Ref | Agent Ref No. | Contact Name                    | Contact No. |
|------------|---------------|---------------------------------|-------------|
| MAGUR040   | 24742602      | Mora Wealth Accountants Pty Ltd | 0893091233  |

#### Declaration - I declare that:

- I have prepared this tax return and/or family tax benefit tax claim in accordance with the information supplied by the taxpayer
- I have received a declaration made by the taxpayer that the information provided to me for the preparation of this document is true and correct, and
- I am authorised by the taxpayer to lodge this tax return and any applicable schedules that are attached.

| Agent's Signature | Date |
|-------------------|------|
|                   |      |
|                   |      |

# Section A: Fund information

| Period start                                      |  |                        | 01/07                         | /2019   |
|---|--|------------------------|-------------------------------|---------|
| Period end  |  |                        | 30/06                         | /2020   |
| 1 TAX FILE NUMBER                                 |  |                        | TFN Reco                      | orded   |
| 2 NAME OF SELF-MA<br>(SMSF)                       | NAGED SUPERANNUATION FUN                 | ID                     | Raphael Charles Maguire Super | Fund    |
| 3 AUSTRALIAN BUSI                                 | NESS NUMBER                              |                        | 83 531 39                     | 8 683   |
| 4 CURRENT POSTAL                                  | ADDRESS                                  |                        |                               |         |
| Address   | Town/City                                | State                  | Postcode                      |         |
| PO Box 1389                                       | Wangara DC                               | WA                     | 6947                          |         |
| 5 ANNUAL RETURN                                   | STATUS                                   |                        |                               |         |
| ls this the first required                        | return for a newly registered SM         | SF?                    |                               | No      |
| 6 SMSF AUDITOR                                    |  |                        |                               |         |
| Title   |  |                        |                               | Mr      |
| First name  |  |                        | An                            | thony   |
| Other name  |  |                        | W                             | 'illiam |
| Family name                                       |  |                        |                               | Boys    |
| SMSF auditor number                               |  |                        | 10001                         | 4140    |
| Contact number                                    |  |                        | 61-41071                      | 2708    |
| Auditor Address                                   | Town/City                                | State                  | Postcode                      |         |
| PO Box 3376                                       | RUNDLE MALL                              | SA                     | 5000                          |         |
| Was part A of the audit                           | report qualified?                        |                        | В                             | No      |
| Was part B of the audit                           | report qualified?                        |                        | С                             | No      |
| 7 ELECTRONIC FUND                                 | OS TRANSFER (EFT)                        |                        |                               |         |
| A. Fund's financial insti                         | tution account details                   |                        |                               |         |
| BSB number  |  |                        | 03                            | 36231   |
| Account number                                    |  |                        | 49                            | 99544   |
| Account name                                      |  |                        | Raphael Charles Maguire Super | Fund    |
| l would like my tax refur                         | nds made to this account                 |                        |                               | Yes     |
| 8 STATUS OF SMSF                                  |  |                        |                               |         |
| Australian superannuati                           | ion fund?                                |                        | А                             | Yes     |
| Fund benefit structure                            |  |                        | В                             | A       |
| Does the fund trust dee<br>Income Super Contribut | d allow acceptance of the Goverr<br>ion? | nment's Super Co-contr | ibution and Low               | Yes     |

## 10 EXEMPT CURRENT PENSION INCOME

| Did the fund pay retirement phase superannuation income stream benefits to one or more members in the income year? |   | Yes          |
|--|---|--------------|
| Exempt current pension income amount   | А | \$114,398.00 |
| Which method did you use to calculate your exempt current pension income?  | В | Unsegregated |
| Was an actuarial certificate obtained?   | D | Yes          |
| Did the fund have any other income that was assessable?  | Đ | Yes          |

Choosing 'No' means that you do not have any assessable income, including no-TFN quoted contributions. Go to Section C: Deductions and non-deductible expenses. (**Do not complete Section B: Income.**) If you are entitled to claim any tax offsets, you can list these at Section D: Income tax calculation statement.

# Section B: Income

| 11 INCOME  |                        |    |              |
|--|------------------------|----|--------------|
| Prior year losses brought forward                    |                        |    |              |
| Did you have a CGT event during the year?            |                        | G  | Yes          |
| Have you applied an exemption or rollover?           |                        | М  | No           |
| Net capital gain                                     |                        | Α  | \$201,086.00 |
| Losses carried forward                               |                        |    |              |
| Gross interest income                                |                        | С  | \$441.00     |
| Tax file number amounts withheld from gross interest |                        |    | \$0.00       |
| Transfers from foreign funds income                  | Number 0               | F  |              |
| Assessable contributions                             | (R1 + R2 + R3 less R6) | R  | \$0.00       |
| No-TFN-quoted contributions                          |                        | R3 | \$0.00       |
| Gross income   |                        | W  | \$201,527.00 |
| Exempt current pension income                        |                        | Y  | \$114,398.00 |
| Total assessable income                              |                        | V  | \$87,129.00  |

# Section C: Deductions and non-deductible expenses

12 **DEDUCTIONS** 

|  |                              | Deductions           |    | Non-Deductible<br>Expenses |
|--|------------------------------|----------------------|----|----------------------------|
| SMSF auditor fee                       | \$330*43.234%                | <b>H1</b> \$142.00   | H2 | \$187.00                   |
| Management and administration expenses |                              | \$1,067.00           | J2 | \$1,060.00                 |
| Totals                                 |                              | N \$1,209.00         | Y  | \$1,247.00                 |
| Total SMSF expenses                    | /                            | (N + Y)              | Z  | \$2,456.00                 |
| Taxable income or loss                 | (TOTAL ASSESSABLE INCOME les | ss TOTAL DEDUCTIONS) | 0  | \$85,920.00                |

## (\$1,705+\$164)\*43.234%+\$259

# Section D: Income tax calculation statement

| 13 CALCULATION STATEMENT  |                                |   |             |
|---|--------------------------------|---|-------------|
| Taxable income  | Α                              |   | \$85,920.00 |
| Tax on taxable income   | T1                             |   | \$12,888.00 |
| Tax on no-TFN-quoted contributions  | J                              |   | \$0.00      |
| Gross tax   | В                              |   | \$12,888.00 |
| Subtotal (B less C  | – cannot be less than zero) T2 |   | \$12,888.00 |
| Non-refundable carry forward tax offsets  | (D1 + D2 + D3 + D4)            |   | \$0.00      |
| Early stage venture capital limited partnership tax offset                      | D1                             |   | \$0.00      |
| Early stage venture capital limited partnership tax offset carried forward fror | m previous year D2             | ) | \$0.00      |
| Early stage investor tax offset   | Da                             | • | \$0.00      |
| Early stage investor tax offset carried forward from previous year              | D4                             | ) | \$0.00      |
| Subtotal (T2 less D   | – cannot be less than zero)    |   | \$12,888.00 |
| REFUNDABLE TAX OFFSETS  | (E1 + E2 + E3 + E4)            |   | \$0.00      |
| Complying fund's franking credits tax offset                                    | E1                             |   | \$0.00      |
| Exploration credit tax offset   | E4                             |   | \$0.00      |
| Tax Payable   | Τ5                             |   | \$12,888.00 |
| Eligible credits (H   | H1 + H2 + H3 + H5 + H6 + H8)   |   | \$0.00      |
| Credit for tax withheld – where ABN or TFN not quoted (non-individual)          | H                              | • | \$0.00      |
| Credit for TFN amounts withheld from payments from closely held trusts          | H                              | ) | \$0.00      |
| Credit for amounts withheld from foreign resident capital gains withholding     | H                              | • | \$0.00      |
| Tax offset refunds (Remainder of refundable tax offsets)                        | I                              |   | \$0.00      |
| Supervisory levy  | L                              |   | \$259.00    |
| Supervisory levy adjustment for wound up funds                                  | М                              |   | \$0.00      |
| Supervisory levy adjustment for new funds                                       | Ν                              |   | \$0.00      |
| Amount payable  | S                              |   | \$13,147.00 |

# Section H: Assets and liabilities

| 15 ASSETS                            |   |                |
|--------------------------------------|---|----------------|
| 15b Australian direct investments    |   |                |
| Cash and term deposits               | E | \$337,637.00   |
| Listed shares                        | H | \$14,138.00    |
| Residential real property            | D | \$2,520,000.00 |
| 15d Overseas direct investments      |   |                |
| Total Australian and overseas assets | U | \$2,871,775.00 |

| 16 | LIABILITIES |
|----|-------------|
|----|-------------|

| Total member closing account balances | W | \$2,856,001.00 |
|---------------------------------------|---|----------------|
| Other liabilities                     | Y | \$15,774.00    |
| Total liabilities                     | Z | \$2,871,775.00 |

# Section K : Declarations

## PREFERRED TRUSTEE OR DIRECTOR CONTACT DETAILS

| Title                       | Ms                                 |
|-----------------------------|------------------------------------|
| First name                  | Raphael                            |
| Other name                  | Charles                            |
| Family name                 | Maguire                            |
| Contact number              | 04 03012296                        |
| Email address               | maguire679@gmail.c<br>om           |
| TAX AGENT'S CONTACT DETAILS |                                    |
| Practice name               | Mora Wealth<br>Accountants Pty Ltd |
| First name                  | Alex                               |
| Family name                 | Mora                               |
| Contact number              | 08 93091233                        |

# Member 1 — Maguire, Raphael Charles (TFN Recorded)

| Account status  | Open           |
|---|----------------|
| Tax File Number   | TFN Recorded   |
| INDIVIDUAL NAME   |                |
| Title   | Mr             |
| Given name  | Raphael        |
| Other given names   | Charles        |
| Family name   | Maguire        |
| Suffix  |                |
| Date of birth   | 27 Oct 1950    |
| Date of death   |                |
| CONTRIBUTIONS   |                |
| Opening account balance   | \$1,904,321.14 |
| Employer contributions  | Α              |
| Principal Employer ABN  | A1             |
| Personal contributions  | В              |
| CGT small business retirement exemption   | С              |
| CGT small business 15 year exemption  | D              |
| Personal injury election  | E              |
| Spouse and child contributions  | E              |
| Other third party contributions   | G              |
| Proceeds from primary residence disposal  | H              |
| Receipt date  | H1             |
| Assessable foreign superannuation fund amount   |                |
| Non-assessable foreign superannuation fund amount   |                |
| Transfer from reserve: assessable amount  | К              |
| Transfer from reserve: non-assessable amount  | D              |
| Contributions from non-complying funds and previously non-complying funds                     |                |
| Any other contributions (including Super Co-contributions and Low Income Super Contributions) | М              |
| Total Contributions   | Ν              |

#### OTHER TRANSACTIONS

| R1<br>R2   | \$80,000.00 M                        |
|------------|--------------------------------------|
| R1         |                                      |
|            |                                      |
| Y          |                                      |
| X2         |                                      |
| X1         |                                      |
| 53         |                                      |
| <b>S</b> 2 | \$1,588,059.25                       |
| <b>S1</b>  | \$1,267,942.20                       |
|            |                                      |
| Q          |                                      |
| P          | \$90,983.10                          |
| 0          | \$940,697.21                         |
|            | P<br>Q<br>51<br>52<br>53<br>X1<br>X2 |

| 1 CURRENT YEAR CAPITAL GAINS AND CAPITAL LOSSES   | Capital gains        | Capital losses      |
|---|----------------------|---------------------|
| Shares in companies listed on an Australian securities exchange   | \$180.00             | K \$2,807.00        |
| Other shares B  |                      |                     |
| Units in unit trusts listed on an Australian securities exchange  |                      | Μ                   |
| Other units D   |                      | Ν                   |
| Real estate situated in Australia   | \$205,345.00         | 0                   |
| Other real estate   | •                    | Р                   |
| Amount of capital gains from a trust (including a managed fund)   | Ð                    |                     |
| Collectables  |                      | Q                   |
| Other CGT assets and any other CGT events   |                      | R                   |
| Amount of capital gain previously deferred under transitional CGT relief for superannuation funds   | \$0.00               |                     |
| Total current year  | \$205,525.00         | A \$2,807.00        |
| 2 CAPITAL LOSSES  |                      |                     |
| Total current year capital losses applied   |                      | B \$2,807.00        |
| Total prior year net capital losses applied   |                      | <b>C</b> \$1,632.00 |
| Total capital losses transferred in applied (only for transfers involving a foreign bank branch or permanent establishment of a foreign financial entity) |                      | D                   |
| Total capital losses applied  |                      | <b>E</b> \$4,439.00 |
| 3 UNAPPLIED NET CAPITAL LOSSES CARRIED FORWARD  |                      |                     |
| Net capital losses from collectables carried forward to later income years  |                      | A                   |
| Other net capital losses carried forward to later income years  |                      | В                   |
| 4 CGT DISCOUNT  |                      |                     |
| Total CGT discount applied  |                      | Α                   |
| 5 CGT CONCESSIONS FOR SMALL BUSINESS  |                      |                     |
| Small business active asset reduction   |                      | Α                   |
| Small business retirement exemption   |                      | В                   |
| Small business rollover   |                      | С                   |
| Total small business concessions applied  |                      | <b>D</b> \$0.00     |
| 6 NET CAPITAL GAIN  |                      | A \$201,086.00      |
| 1J less 2E less 4A less 5D (cannot be less than zero). Amount will appear at label A, Net capital gai   | n on your tax return |                     |
| 7 EARNOUT ARRANGEMENTS  |                      |                     |
| Income year earnout right created   |                      | F (                 |
| Amended net capital gain or capital losses carried forward  |                      | G \$0.00            |

Ξ

Α

В

С

D

E

| 8 OTHER CG        | T INFORMATION REQUIRED (IF APPLICABLE)             |
|-------------------|--|
| Small business 1  | 15 year exemption – exempt capital gains           |
| Capital gains dis | regarded by a foreign resident                     |
| Capital gains dis | regarded as a result of a scrip for scrip rollover |

Capital gains disregarded as a result of an inter-company asset rollover

Capital gains disregarded by a demerging entity

\$1,067.00

\$1,060.00

|            | Amoun  |   |
|------------|--|---|
|            | \$114,398.00                                     |   |
|            | \$114,398.00                                     |   |
|            |  |   |
|            |  |   |
| Tax Wit    | Tax Withheld Intere                              |   |
|            | \$0.00 \$441                                     |   |
|            | \$0.00   | \$441.00  |
|            |  |   |
|            |  |   |
| Deductible | Non c  | deductible  |
| \$142.00   |  | \$187.00  |
| \$142.00   |  | \$187.00  |
|            |  |   |
| Deductible | Non c  | deductible  |
| \$1,067.00 |  | \$1,060.00  |
|            | Deductible<br>\$142.00<br>\$142.00<br>Deductible | Image: Second |

Total

| SMSF TAX RETURN (DRAFT)   | Raphael Charles Maguire Super Fu |
|---|----------------------------------|
| 13 CALCULATION STATEMENT  |                                  |
| D1 Early stage venture capital limited partnership tax offset               |                                  |
| Description   | Amount                           |
| Imported from SF360   | \$0.00                           |
| Total   | \$0.00                           |
| D2 Early stage venture capital limited partnership tax offset carried forwa | ard from previous year           |
| Description   | Amount                           |
| Imported from SF360   | \$0.00                           |
| Total   | \$0.00                           |
| D3 Early stage investor tax offset  |                                  |
| Description   | Amount                           |
| Imported from SF360   | \$0.00                           |
| Total   | \$0.00                           |
| D4 Early stage investor tax offset carried forward from previous year       |                                  |
| <br>Description   | Amount                           |
| Imported from SF360   | \$0.00                           |
| Total   | \$0.00                           |
| H5 Credit for TFN amounts withheld from payments from closely held true     | sts                              |
| Description   | Amount                           |
| Imported from SF360   | \$0.00                           |
| Total   | \$0.00                           |
| H8 Credit for amounts withheld from foreign resident capital gains withho   | olding                           |
| <br>Description   | Amount                           |
| Imported from SF360   | \$0.00                           |
| Total   | \$0.00                           |
| 15 ASSETS   |                                  |
| 15b AUSTRALIAN DIRECT INVESTMENTS   |                                  |
| E Cash and term deposits  |                                  |
| Description   | Amount                           |
| Imported from SF360   | \$337,637.00                     |
| Total   | \$337,637.00                     |
| H Listed shares   |                                  |
| <br>Description   | Amount                           |
| Imported from SF360   | \$14,138.00                      |
| Total   | \$14,138.00                      |

\$15,774.00

| L Residential real property |                |
|-----------------------------|----------------|
| Description                 | Amount         |
| Imported from SF360         | \$2,520,000.00 |
| Total                       | \$2,520,000.00 |
| 16 LIABILITIES              |                |
|                             |                |
| Y Other liabilities         |                |
| Description                 | Amount         |

Total



28 April 2021

Reference number: 123117541

The Trustees Raphael Charles Maguire Super Fund c/o Mora Wealth Accountants PO Box 1389 WANGARA WA 6947

Dear Trustees,

## SECTION 295.390 ACTUARY'S CERTIFICATE OF EXEMPT INCOME

This certificate has been prepared for the Trustees of Raphael Charles Maguire Super Fund to certify the exempt income proportion in accordance with section 295.390 of the Income Tax Assessment Act ("ITAA") 1997 for the 2019/20 income year.

I hereby certify that the proportion of the applicable income of Raphael Charles Maguire Super Fund ("the Fund") for the year ending 30 June 2020 that should be exempt from income tax is: **56.766%** 

This exempt income proportion does not apply to income earned on segregated current pension assets and segregated non-current assets.

Further details of my calculation and the information on which it is based are contained in the appendices and covering email. These form part of my report and should be read in their entirety.

- Appendix A: Information used to calculate the exempt income proportion
- Appendix B: Fund liabilities
- Appendix C: Exempt current pension income result and adequacy opinion
- Appendix D: Apportioning expenses

I confirm that this actuarial certificate has been prepared in accordance with Professional Standard 406 issued by the Institute of Actuaries of Australia and other relevant professional standards and guidance notes.

Yours sincerely,

McBinie

Doug McBirnie, B.Sc. (Hons), FIAA

This certificate has been prepared by Accurium Pty Limited, ABN 13 009 492 219 (Accurium). It is not intended to be legal advice and should not be relied upon as such. Before acting on any of the information contained in this certificate we recommend that you obtain appropriate professional advice. Accurium has prepared the certificate based on the data provided by you (or on your behalf). Whilst all care is taken in the preparation of this certificate no warranty is given and Accurium accepts no responsibility for errors or omissions beyond our reasonable control. For further information about the terms of our services, please refer to the terms and conditions at www.accurium.com.au

## Fund data and financials

This certificate has been prepared at the request of, and based on data supplied by, Mora Wealth Accountants on behalf of the Trustees for the 2019/20 income year. A summary of the data supplied to us for the purpose of calculating the exempt income proportion is provided below:

| Name of fund: | Raphael Charles Maguire Super Fund |
|---------------|------------------------------------|
| Fund ABN:     | 83531398683                        |
| Trustees:     | Raphael Maguire<br>Elizabeth Tysoe |

| Member name   | Raphael Maguire |
|---|-----------------|
| Date of birth   | 27 Oct 1950     |
| Value of retirement phase income streams as at 1 Jul 2019   | \$1,126,709     |
| Value of retirement phase income streams at 1 Jul 2019 excluding liabilities in respect to segregated current pension assets. | \$1,126,709     |

The aggregate operating statement information is:

| Assets available at 1 July 2019                 | \$1,904,321 |
|---|-------------|
| Plus  |             |
| Transfers in from other funds                   | \$90,983    |
| Less  |             |
| Pension payments and lump sump withdrawals      | \$80,000    |
| Equals  |             |
| Balance before income and expenses              | \$1,915,304 |
| Preliminary net income                          | \$938,030   |
| Gross assets available at year end (before tax) | \$2,853,334 |

We understand that the financial information provided to us when applying for this certificate may be unaudited. Should the financial information provided to us change, as a result of audit or otherwise, this may affect the results of our calculations and we recommend you apply for an amended certificate. In addition to relying on the data provided to us, we have made the following assumption when completing this actuarial certificate:

• the transfers in received by the fund during the financial year contained no untaxed element

The information provided to us indicated that this Fund had disregarded small fund assets, as defined in section 295.387 of the ITAA 1997. The Fund therefore had no segregated current pension assets or segregated noncurrent assets and could not use the segregated method to claim exempt current pension income during the income year.

## Minimum pension standards

Based on the information provided, the Fund contains only accumulation and account-based type income stream benefits (commonly referred to as pensions). These include allocated pensions, market linked pensions, and account-based income streams (including transition to retirement pensions). The Fund contains no other types of income stream benefits such as defined benefits in growth or pension phase.

The Superannuation Industry Supervision (SIS) Regulations for account-based income streams include a requirement for a minimum amount to be paid to the member over the year depending on the member's age, opening account balance date of commencement. Where the minimum pension standards are not met the earnings on the assets supporting that income stream may not be eligible for an exemption from income tax, and the exempt income proportion shown in this certificate may not be correct. It was confirmed upon submission of the data for this report that all assets shown as supporting retirement phase superannuation income streams are eligible for an exemption from income tax by virtue of having met the minimum pension standards for the Income year. We have not checked that this is the case and recommend that the Fund's auditor satisfies him or herself that the relevant standards have been met.

## Segregated current pension assets

Section 295.385 of the ITAA 1997 defines segregated current pension assets as those assets that are set aside to solely support retirement phase income streams. Assessable income (excluding non-arm's length income and assessable contributions) earned on these assets is exempt from income tax.

Guidance from the Australian Tax Office states that where a fund's only superannuation liabilities are in respect of account-based retirement phase income streams at a particular point in time, the fund's assets are deemed to be segregated current pension assets. The eligible income earned during a period where a fund is 100% in retirement phase is therefore exempt from tax under the segregated method.

An exception to the above is where a fund has disregarded small fund assets and is therefore unable to use the segregated method. Disregarded small fund assets are defined under section 295.387 of ITAA 1997 and apply where an SMSF or small-APRA fund have a retirement phase income stream in an income year and at the previous 30 June:

- A member of the fund had a total superannuation balance (including accounts outside that fund) of over \$1.6 million, and
- That member was the recipient of a retirement phase income stream in any fund.

We understand that this Fund did have disregarded small fund assets in the 2020 income year and therefore had no segregated current pension assets

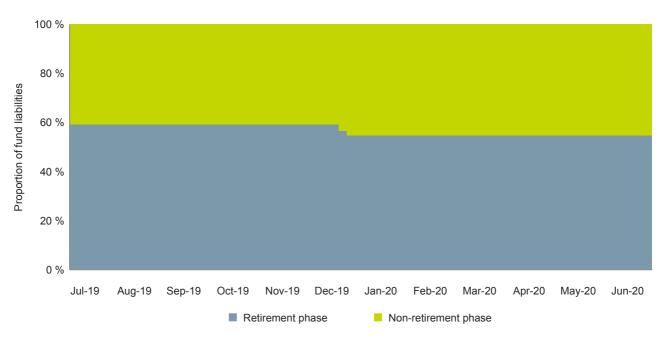
Based on the information provided, our calculations assume that the Fund had no segregated current pension assets.

## Segregated non-current assets

Segregated non-current assets as defined in section 295.395 of ITAA 1997 are those assets set aside solely to support non-retirement phase superannuation liabilities such as accumulation interests. A separate actuary's certificate is required in order to segregate such assets. We understand that the Fund had no segregated non-current assets during the income year.

## Illustration of liabilities

The following chart illustrates the Fund's liabilities during the income year:



The green non-retirement phase liabilities represent accumulation interests, reserves and non-retirement phase transition to retirement income streams in the Fund over the income year. The grey unsegregated retirement phase liabilities represent retirement phase income streams that were not segregated current pension assets.

The liabilities shown in grey and green are those that are used to calculate the exempt income proportion. These liabilities are known as 'unsegregated' and eligible income earned on assets supporting these liabilities will claim ECPI based on the exempt income proportion in this actuarial certificate.

## Exempt income proportion

Superannuation funds claiming exempt current pension income ("ECPI") under section 295.390 of the ITAA 1997, known as the proportionate or unsegregated method, are required to obtain an actuary's certificate prior to lodgement of the fund's income tax return. The proportion of the applicable income, excluding income earned on segregated current pension assets and segregated non-current assets, for the year ending 30 June 2020 that should be exempt from income tax is calculated as follows:

| Average value of current pension liabilities | _ | \$1,084,960 | _ | 56.766% |
|--|---|-------------|---|---------|
| Average value of superannuation liabilities  | - | \$1,911,296 | - | 50.700% |

Within the requirements of legislation and the Fund's Trust Deed and Rules, the Trustees may have discretion about how income and expenses are allocated at the member level. We have not checked the terms of the Fund's Trust Deed and Rules. The daily weighted average calculation of the exempt income proportion provides a fair and reasonable method of apportioning these items between the member accounts at year end for income earned on assets that are not segregated assets and is provided below:

| Member Name                  | Raphael Maguire | Fund    |
|------------------------------|-----------------|---------|
| Exempt income proportion     | 56.766%         | 56.766% |
| Non-exempt income proportion | 43.234%         | 43.234% |

The above proportions are unlikely to be appropriate for allocating income earned on segregated assets.

# Calculating the fund's exempt current pension income for the purpose of your tax return

The exempt income proportion is applied to net ordinary assessable income including net capital gains, but excluding assessable contributions, non-arm's length income and income including capital gains or losses derived from any segregated assets. The Trustee would calculate ECPI as follows:

Total ECPI = Eligible income \* Exempt income proportion + Income on segregated current pension assets

Unutilised capital losses (except capital losses on segregated current pension assets) can be carried forward until they can be offset against assessable capital gains.

## Adequacy opinion and methodology

By definition, the liabilities of an account-based member interest or reserve at a particular time, in the absence of any unusual terms or guarantees, are equal to the value of the assets backing it. Therefore no specific assumption has been made (or is needed) regarding rates of return on the Fund's assets; pension increases; or the liability calculation discount rate. As such, I am satisfied that the amount of the assets at the end of the year, if accumulated together with the Fund's future earnings and contributions, will provide the amount required to discharge in full the liabilities as they fall due. No recommendation is needed with regard to future contributions.

The average values used in the exempt income proportion are determined using a daily weighted average calculation which takes into account relevant information such as the opening balances of each member account, any reserves, and the size and timing of any member transactions during the income year. Unless otherwise stated, all member transactions including pension commencements and commutations are assumed to occur immediately at the start of each day. More information on the methodology used can be found at <a href="https://www.accurium.com.au/-/media/Accurium/Membership/methodology-guide">https://www.accurium.com.au/-/media/Accurium/Membership/methodology-guide</a>

## Methods for apportioning expenses

A superannuation fund can generally deduct expenses to the extent they were incurred in producing assessable income. Where an expense can be attributed to solely producing assessable income then it can be deducted from assessable income it its entirety. Where it is solely attributable to non-assessable income it is entirely non-deductible. However, expenses that cannot be attributed to solely producing exempt income or solely producing assessable income need to be apportioned to determine how much can be deducted.

A fair and reasonable approach must be used to determine what proportion of such an expense can be deducted. A common industry approach has used the tax exempt proportion provided in the fund's actuarial certificate to determine an appropriate deductibility proportion as follows:

Expense deductibility proportion = 1 – actuarial exempt income proportion

This generally represents the proportion of fund's total income that is assessable during an income year. It is therefore a fair and reasonable approach to apportioning an expense that relates to the whole fund for that income year.

However, superannuation liabilities supported by segregated current pension assets are excluded from the actuarial exempt income proportion calculation. This includes assets which were deemed to be segregated at a particular time due to the fund only having retirement phase superannuation liabilities at that time.

Where a fund does have segregated current pension assets, the approach above is likely to underestimate the extent to which an expense was incurred in producing exempt income, and therefore overstate the amount that can be reasonably deducted.

For those funds wishing to use the actuarial exempt income proportion as the basis for the deductibility of expenses we have determined below a deductibility proportion that takes into account all fund liabilities over the income year. This may be different to (1 – actuarial exempt income proportion) where the fund has segregated current pension assets and may be a fair and reasonable deductible proportion for expenses which must be apportioned and relate to the whole income year.

## Expense deductibility proportion

The following deductible proportion has been determined based on all fund liabilities, including any segregated current pension assets identified in Appendix B, using the same methodology as the exempt income proportion described in Appendix C.

| Expense deductibility proportion: | 43.234% |
|-----------------------------------|---------|
|                                   |         |

This is not intended to be tax advice and you should determine whether this deductible proportion is appropriate for this fund and for each relevant fund expense prior to use.

# **W - WORKING PAPER**

# Raphael Charles Maguire Super Fund General Ledger

As at 30 June 2020

| Transaction<br>Date | Description                          | Units | Debit | Credit | Balance \$ |
|---------------------|--------------------------------------|-------|-------|--------|------------|
| nterest Receive     | ed (25000)                           |       |       |        |            |
| Westpac DIY         | Super Working A/c 499544 (WBC499544) |       |       |        |            |
| 30/09/2019          | Interest Paid                        |       |       | 0.01   | 0.01 CR    |
| 31/10/2019          | Interest Paid                        |       |       | 0.01   | 0.02 CR    |
| 31/12/2019          | Interest Paid                        |       |       | 0.68   | 0.70 CR    |
| 31/01/2020          | Interest Paid                        |       |       | 0.13   | 0.83 CR    |
| 28/02/2020          | Interest Paid                        |       |       | 0.06   | 0.89 CR    |
| 31/03/2020          | Interest Paid                        |       |       | 1.06   | 1.95 CR    |
| 30/04/2020          | Interest Paid                        |       |       | 0.10   | 2.05 CR    |
| 30/06/2020          | Interest Paid                        |       |       | 0.01   | 2.06 CR    |
|                     |                                      |       |       | 2.06   | 2.06 CR    |
| Westpac eSav        | <u>ver A/c 506214 (WBC506214)</u>    |       |       |        |            |
| 31/07/2019          | Interest Paid - Introductory         |       |       | 34.37  | 34.37 CR   |
| 31/07/2019          | Interest Paid                        |       |       | 76.37  | 110.74 CR  |
| 30/08/2019          | Interest Paid                        |       |       | 50.27  | 161.01 CR  |
| 30/09/2019          | Interest Paid                        |       |       | 51.95  | 212.96 CR  |
| 31/10/2019          | Interest Paid                        |       |       | 46.73  | 259.69 CR  |
| 29/11/2019          | Interest Paid                        |       |       | 17.62  | 277.31 CR  |
| 31/12/2019          | Interest Paid                        |       |       | 17.04  | 294.35 CR  |
| 31/01/2020          | Interest Paid                        |       |       | 16.36  | 310.71 CR  |
| 28/02/2020          | Interest Paid                        |       |       | 14.31  | 325.02 CR  |
| 31/03/2020          | Interest Paid                        |       |       | 6.19   | 331.21 CR  |
| 30/04/2020          | Interest Paid                        |       |       | 25.65  | 356.86 CR  |
| 29/05/2020          | Interest Paid                        |       |       | 39.32  | 396.18 CR  |
| 30/06/2020          | Interest Paid                        |       |       | 42.92  | 439.10 CR  |
|                     |                                      |       |       | 439.10 | 439.10 CR  |

## (Transfers In) Maguire, Raphael - Accumulation (MAGRAP00001A)

| 18/12/2019 | Deposit Private Bank Sydney NSW | 90,983.10 | 90,983.10 CR |
|------------|---------------------------------|-----------|--------------|
|            |                                 | 90,983.10 | 90,983.10 CR |

| Total Debits:  | 0.00      |
|----------------|-----------|
| Total Credits: | 91,424.26 |



### **Rollover In Details**

| Member Rollin Details SHOWING MORE |                           |
|------------------------------------|---------------------------|
| Member<br>MAGRAP00001A 🗸           | Service Period Start Date |
| Rollover Components                |                           |
| Tax-Free Component                 | 0.00                      |
| Taxable Component                  |                           |
| Element Taxed in the Fund          | 90,983.10                 |
| Element Untaxed in the Fund        | 0.00                      |
| Total                              | 90,983.10                 |

| - | Preservation Amounts              |           |
|---|-----------------------------------|-----------|
|   | Preserved Amount                  | 90,983.10 |
|   | Restricted Non-Preserved Amount   | 0.00      |
|   | Unrestricted Non-Preserved Amount | 0.00      |
|   | Total                             | 90,983.10 |

# Raphael Charles Maguire Super Fund General Ledger

| Transaction<br>Date | Description   | Units | Debit    | Credit | Balance \$  |
|---------------------|---|-------|----------|--------|-------------|
| Accountancy F       | <u>ees (30100)</u>  |       |          |        |             |
| Accountancy         | Fees (30100)  |       |          |        |             |
| 13/01/2020          | Withdrawal-Osko Payment 1208981<br>Wealth Safe Accounting Inv-2949 - Mora<br>Wealth |       | 1,705.00 |        | 1,705.00 DR |
|                     |   |       | 1,705.00 |        | 1,705.00 DR |
| Administration      | Costs (30200)   |       |          |        |             |
| Administration      | n Costs (30200)   |       |          |        |             |
| 13/01/2020          | Withdrawal-Osko Payment 1208981<br>Wealth Safe Accounting Inv-2949 - Mora<br>Wealth |       | 164.00   |        | 164.00 DR   |
|                     |   |       | 164.00   |        | 164.00 DR   |
| ATO Superviso       | <u>ry Levy (30400)</u>  |       |          |        |             |
| ATO Supervis        | sory Levy (30400)   |       |          |        |             |
| 03/03/2020          | Withdrawal Online 0451301 Bpay Tax<br>Office Fy20-7114654234659                     |       | 259.00   |        | 259.00 DR   |
|                     |   |       | 259.00   |        | 259.00 DR   |
| Auditor's Remu      | ineration (30700)   |       |          |        |             |
| Auditor's Rem       | nuneration (30700)  |       |          |        |             |
| 13/01/2020          | Withdrawal-Osko Payment 1208981<br>Wealth Safe Accounting Inv-2949 - Mora<br>Wealth |       | 330.00   |        | 330.00 DR   |
|                     |   |       | 330.00   |        | 330.00 DR   |

| Total Debits:  | 2,458.00 |
|----------------|----------|
| Total Credits: | 0.00     |



| <u>Square Meter C</u> |            |                |                            |                            |                          |                     |             |                     | 13/01/2020         |
|-----------------------|------------|----------------|----------------------------|----------------------------|--------------------------|---------------------|-------------|---------------------|--------------------|
|                       |            |                |                            |                            |                          |                     |             |                     | &                  |
|                       |            |                |                            |                            | 30/10/2019               | 04/11/2             | 2019 & 20/0 | 01/2020             | 14/01/2020         |
|                       |            |                | \$ value for               |                            |                          |                     |             | Total               |                    |
|                       |            | % of 701       | Margin                     | Value as at                |                          | Including           | CCT         | excluding           |                    |
|                       | m2         | & 702          | Scheme                     | 01/07/2019                 | ¢1 224 40                | GST                 | GST         | GST                 | ¢20.04             |
| SS Lot 1              | 366        | 3.51%          | \$40,374.10                | \$58,274.82                | \$1,334.10               |                     | -           |                     | \$38.94            |
| SS Lot 2              | 300        | 2.88%          | \$33,093.53                | \$47,766.24                | \$1,093.53               |                     |             |                     | \$31.92            |
| SS Lot 3              | 300        | 2.88%          | \$33,093.53                | \$47,766.24                | \$1,093.53               |                     |             |                     | \$31.92            |
| SS Lot 4              | 300        | 2.88%<br>2.88% | \$33,093.53                | \$47,766.24<br>\$47,766.24 | \$1,093.53               |                     |             |                     | \$31.92<br>\$31.92 |
| SS Lot 5              | 300<br>300 | 2.88%          | \$33,093.53<br>\$33,093.53 | \$47,766.24                | \$1,093.53<br>\$1,093.53 |                     | -           |                     | \$31.92            |
| SS Lot 6              |            |                |                            |                            |                          |                     |             |                     |                    |
| SS Lot 7              | 300        | 2.88%          | \$33,093.53<br>\$33,093.53 | \$47,766.24<br>\$47,766.24 | \$1,093.53<br>\$1,093.53 |                     |             |                     | \$31.92<br>\$31.92 |
| SS Lot 8              | 300        | 2.88%          | \$33,093.53                | \$47,700.24                | \$1,093.53               | \$3,511.80          | \$319.20    | \$3,192.00          | \$31.92            |
|                       |            |                |                            |                            |                          |                     |             |                     |                    |
| SS Lot 9              | 258        | 2.47%          | \$28,460.43                | \$41,078.97                | \$940.43                 | \$3,020.20          | \$274.56    | \$2,745.64          | \$27.45            |
| SS Lot 10             | 300        | 2.88%          | \$33,093.53                | \$47,766.24                | \$1,093.53               | \$3,511.86          | \$319.26    | \$3,192.60          | \$31.92            |
| SS Lot 11             | 300        | 2.88%          | \$33,093.53                | \$47,766.24                | \$1,093.53               | \$3,511.86          | \$319.26    | \$3,192.60          | \$31.92            |
| SS Lot 12             | 300        | 2.88%          | \$33,093.53                | \$47,766.24                | \$1,093.53               | \$3,511.86          | \$319.26    | \$3,192.60          | \$31.92            |
| SS Lot 13             | 300        | 2.88%          | \$33,093.53                | \$47,766.24                | \$1,093.53               | \$3,511.86          | \$319.26    | \$3,192.60          | \$31.92            |
| SS Lot 14             | 300        | 2.88%          | \$33,093.53                | \$47,766.24                | \$1,093.53               | \$3 <i>,</i> 511.86 | \$319.26    | \$3,192.60          | \$31.92            |
| SS Lot 15             | 300        | 2.88%          | \$33,093.53                | \$47,766.24                | \$1,093.53               | \$3 <i>,</i> 511.86 | \$319.26    | \$3,192.60          | \$31.92            |
| SS Lot 16             | 300        | 2.88%          | \$33,093.53                | \$47,766.24                | \$1,093.53               | \$3 <i>,</i> 511.86 | \$319.26    | \$3,192.60          | \$31.92            |
| SS Lot 17             | 366        | 3.51%          | \$40,374.10                | \$58,274.82                | \$1,334.10               | \$4,284.47          | \$389.50    | \$3 <i>,</i> 894.97 | \$38.94            |
| SS Lot 18             | 315        | 3.02%          | \$34,748.20                | \$50,154.56                | \$1,148.20               | \$3 <i>,</i> 687.46 | \$335.22    | \$3,352.23          | \$33.52            |
| SS Lot 19             | 332        | 3.18%          | \$36,623.50                | \$52 <i>,</i> 861.31       | \$1,210.17               | \$3,886.46          | \$353.31    | \$3,533.15          | \$35.33            |
| SS Lot 20             | 332        | 3.18%          | \$36,623.50                | \$52,861.31                | \$1,210.17               | \$3 <i>,</i> 886.46 | \$353.31    | \$3,533.15          | \$35.33            |
| SS Lot 21             | 307        | 2.94%          | \$33,865.71                | \$48,880.79                | \$1,119.04               | \$3 <i>,</i> 593.81 | \$326.71    | \$3,267.10          | \$32.67            |
| SS Lot 22             | 307        | 2.94%          | \$33 <i>,</i> 865.71       | \$48,880.79                | \$1,119.04               | \$3,593.81          | \$326.71    | \$3,267.10          | \$32.67            |
| SS Lot 23             | 307        | 2.94%          | \$33 <i>,</i> 865.71       | \$48,880.79                | \$1,119.04               | \$3,593.81          | \$326.71    | \$3,267.10          | \$32.67            |
| SS Lot 24             | 289        | 2.77%          | \$31,880.10                | \$46,014.82                | \$1,053.43               | \$3,383.09          | \$307.55    | \$3,075.54          | \$30.75            |

Square Meter Calculations Across whole site

| SS Lot 25<br>SS Lot 26<br>SS Lot 27 | 326<br>344<br>344 | 3.13%<br>3.30%<br>3.30% | \$35,961.63<br>\$37,947.24<br>\$37,947.24 | \$51,905.99<br>\$54,771.96<br>\$54,771.96 | \$1,188.30<br>\$1,253.91<br>\$1,253.91 | \$3,816.22<br>\$4,026.94<br>\$4,026.94 | \$346.93<br>\$366.09<br>\$366.09 | \$3,469.29<br>\$3,660.85<br>\$3,660.85 | \$34.69<br>\$36.60<br>\$36.60 |
|-------------------------------------|-------------------|-------------------------|---|---|--|--|----------------------------------|--|-------------------------------|
| Lot 701 Total                       | 5927              |                         | \$925,846.52                              |   |  |  |                                  |  |                               |
|                                     |                   |                         |   |   |  |  |                                  |  |                               |
| BS Lot 1                            | 117               | 1.12%                   | \$12,906.47                               | \$18,628.84                               | \$426.47                               | \$1,369.63                             | \$124.51                         | \$1,245.11                             | \$12.45                       |
| BS Lot 2                            | 117               | 1.12%                   | \$12,906.47                               | \$18,628.84                               | \$426.47                               | \$1,369.63                             | \$124.51                         | \$1,245.11                             | \$12.45                       |
| BS Lot 3                            | 117               | 1.12%                   | \$12,906.47                               | \$18,628.84                               | \$426.47                               | \$1,369.63                             | \$124.51                         | \$1,245.11                             | \$12.45                       |
| BS Lot 4                            | 117               | 1.12%                   | \$12,906.47                               | \$18,628.84                               | \$426.47                               | \$1,369.63                             | \$124.51                         | \$1,245.11                             | \$12.45                       |
| BS Lot 5                            | 117               | 1.12%                   | \$12,906.47                               | \$18,628.84                               | \$426.47                               | \$1,369.63                             | \$124.51                         | \$1,245.11                             | \$12.45                       |
| BS Lot 6                            | 117               | 1.12%                   | \$12,906.47                               | \$18,628.84                               | \$426.47                               | \$1,369.63                             | \$124.51                         | \$1,245.11                             | \$12.45                       |
| BS Lot 7                            | 117               | 1.12%                   | \$12,906.47                               | \$18,628.84                               | \$426.47                               | \$1,369.63                             | \$124.51                         | \$1,245.11                             | \$12.45                       |
| BS Lot 8                            | 117               | 1.12%                   | \$12,906.47                               | \$18,628.84                               | \$426.47                               | \$1,369.63                             | \$124.51                         | \$1,245.11                             | \$12.45                       |
| BS Lot 9                            | 117               | 1.12%                   | \$12,906.47                               | \$18,628.84                               | \$426.47                               | \$1,369.63                             | \$124.51                         | \$1,245.11                             | \$12.45                       |
| BS Lot 10                           | 117               | 1.12%                   | \$12,906.47                               | \$18,628.84                               | \$426.47                               | \$1,369.63                             | \$124.51                         | \$1,245.11                             | \$12.45                       |
| BS Lot 11                           | 117               | 1.12%                   | \$12,906.47                               | \$18,628.84                               | \$426.47                               | \$1,369.63                             | \$124.51                         | \$1,245.11                             | \$12.45                       |
| BS Lot 12                           | 117               | 1.12%                   | \$12,906.47                               | \$18,628.84                               | \$426.47                               | \$1,369.63                             | \$124.51                         | \$1,245.11                             | \$12.45                       |
| BS Lot 13                           | 126.4             | 1.21%                   | \$13,943.41                               | \$20,125.51                               | \$460.74                               | \$1,479.66                             | \$134.51                         | \$1,345.15                             | \$13.45                       |
| BS Lot 14                           | 126.4             | 1.21%                   | \$13,943.41                               | \$20,125.51                               | \$460.74                               | \$1,479.66                             | \$134.51                         | \$1 <i>,</i> 345.15                    | \$13.45                       |
| BS Lot 15                           | 127.5             | 1.22%                   | \$14,064.75                               | \$20,300.65                               | \$464.75                               | \$1,492.54                             | \$135.69                         | \$1 <i>,</i> 356.86                    | \$13.57                       |
| BS Lot 16                           | 120.2             | 1.15%                   | \$13,259.47                               | \$19,138.34                               | \$438.14                               | \$1,407.09                             | \$127.92                         | \$1,279.17                             | \$12.79                       |
| BS Lot 17                           | 127.5             | 1.22%                   | \$14,064.75                               | \$20,300.66                               | \$464.73                               | \$1,492.54                             | \$135.69                         | \$1,356.86                             | \$13.57                       |
| Lot 702 Total                       | 2032              |                         | \$224,153.48                              |   |  |  |                                  |  |                               |

Total

10425

\$1,150,000.00 **\$1,659,877.00 \$38,000.00** \$122,037.21 \$11,094.29 **\$110,942.92** 

\$1,109.27

| Square weter C |     | ons Across | whole site |             |                  |             |            |              |         | ı         |
|----------------|-----|------------|------------|-------------|------------------|-------------|------------|--------------|---------|-----------|
|                |     |            |            |             |                  |             |            |              |         |           |
|                |     |            | 20/01/2020 | 24          | <b>1/02/20</b> 2 | 20          | 13/05/2020 |              |         |           |
|                |     |            |            |             |                  |             |            | Costs after  |         |           |
|                |     |            |            |             |                  | Total       |            | the sale of  |         | Total     |
|                |     | % of 701   |            | Including   |                  | excluding   | % of 701   | property     |         | excluding |
|                | m2  | & 702      |            | GST         | GST              | GST         | & 702      | includig GST | GST     | GST       |
| SS Lot 1       | 366 | 3.51%      | \$146.09   | \$5.64      | \$0.49           | \$5.15      | 3.61%      | \$178.93     | \$16.27 | \$162.67  |
| SS Lot 2       | 300 | 2.88%      | \$119.75   | \$4.62      | \$0.40           | \$4.22      | 2.96%      | \$146.67     | \$13.33 | \$133.33  |
| SS Lot 3       | 300 | 2.88%      | \$119.75   | \$4.62      | \$0.40           | \$4.22      |            |              |         |           |
| SS Lot 4       | 300 | 2.88%      | \$119.75   | \$4.62      | \$0.40           | \$4.22      | 2.96%      | \$146.67     | \$13.33 | \$133.33  |
| SS Lot 5       | 300 | 2.88%      | \$119.75   | \$4.62      | \$0.40           | \$4.22      | 2.96%      | \$146.67     | \$13.33 | \$133.33  |
| SS Lot 6       | 300 | 2.88%      | \$119.75   | \$4.62      | \$0.40           | \$4.22      | 2.96%      | \$146.67     | \$13.33 | \$133.33  |
| SS Lot 7       | 300 | 2.88%      | \$119.75   | \$4.62      | \$0.40           | \$4.22      | 2.96%      | \$146.67     | \$13.33 | \$133.33  |
| SS Lot 8       | 300 | 2.88%      | \$119.75   | \$4.62      | \$0.40           | \$4.22      | 2.96%      | \$146.67     | \$13.33 | \$133.33  |
|                |     |            |            |             |                  |             |            |              |         |           |
| SS Lot 9       | 258 | 2.47%      | \$102.98   | \$3.98      | \$0.34           | \$3.63      | 2.55%      | \$126.13     | \$11.47 | \$114.67  |
| SS Lot 10      | 300 | 2.88%      | \$119.75   | ,<br>\$4.62 | ,<br>\$0.40      | ,<br>\$4.22 |            | \$146.67     | \$13.33 | \$133.33  |
| SS Lot 11      | 300 | 2.88%      | \$119.75   | \$4.62      | -                | \$4.22      |            | \$146.67     | \$13.33 | \$133.33  |
| SS Lot 12      | 300 | 2.88%      | \$119.75   | \$4.62      | \$0.40           | \$4.22      | 2.96%      | \$146.67     | \$13.33 | \$133.33  |
| SS Lot 13      | 300 | 2.88%      | \$119.75   | \$4.62      | \$0.40           | \$4.22      | 2.96%      | \$146.67     | \$13.33 | \$133.33  |
| SS Lot 14      | 300 | 2.88%      | \$119.75   | \$4.62      | \$0.40           | \$4.22      | 2.96%      | \$146.67     | \$13.33 | \$133.33  |
| SS Lot 15      | 300 | 2.88%      | \$119.75   | \$4.62      | \$0.40           | \$4.22      | 2.96%      | \$146.67     | \$13.33 | \$133.33  |
| SS Lot 16      | 300 | 2.88%      | \$119.75   | \$4.62      | \$0.40           | \$4.22      | 2.96%      | \$146.67     | \$13.33 | \$133.33  |
| SS Lot 17      | 366 | 3.51%      | \$146.09   | \$5.64      | \$0.49           | \$5.15      | 3.61%      | \$178.93     | \$16.27 | \$162.67  |
| SS Lot 18      | 315 | 3.02%      | \$125.74   | \$4.85      | \$0.42           | \$4.44      | 3.11%      | \$154.00     | \$14.00 | \$140.00  |
| SS Lot 19      | 332 | 3.18%      | \$132.52   | \$5.12      | \$0.44           | \$4.67      | 3.28%      | \$162.31     | \$14.76 | \$147.56  |
| SS Lot 20      | 332 | 3.18%      | \$132.52   | \$5.12      | \$0.44           | \$4.67      | 3.28%      | \$162.31     | \$14.76 | \$147.56  |
| SS Lot 21      | 307 | 2.94%      | \$122.54   | \$4.73      | \$0.41           | \$4.32      | 3.03%      | \$150.09     | \$13.64 | \$136.44  |
| SS Lot 22      | 307 | 2.94%      | \$122.54   | \$4.73      | \$0.41           | \$4.32      | 3.03%      | \$150.09     | \$13.64 | \$136.44  |
| SS Lot 23      | 307 | 2.94%      | \$122.54   | \$4.73      | \$0.41           | \$4.32      | 3.03%      | \$150.09     | \$13.64 | \$136.44  |
| SS Lot 24      | 289 | 2.77%      | \$115.36   | \$4.45      | \$0.38           | \$4.07      | 2.85%      | \$141.29     | \$12.84 | \$128.44  |

#### Square Meter Calculations Across whole site

| SS Lot 25<br>SS Lot 26<br>SS Lot 27 | 326<br>344<br>344 | 3.13%<br>3.30%<br>3.30% | \$130.13<br>\$137.31<br>\$137.31 | \$5.02<br>\$5.30<br>\$5.30 | \$0.43<br>\$0.46<br>\$0.46 | \$4.59<br>\$4.84<br>\$4.84 | 3.22%<br>3.40%<br>3.40% | \$159.38<br>\$168.18<br>\$168.18 | \$14.49<br>\$15.29<br>\$15.29 | \$144.89<br>\$152.89<br>\$152.89 |
|-------------------------------------|-------------------|-------------------------|----------------------------------|----------------------------|----------------------------|----------------------------|-------------------------|----------------------------------|-------------------------------|----------------------------------|
| Lot 701 Total                       | 5927              |                         |                                  |                            |                            |                            |                         |                                  |                               |                                  |
|                                     |                   |                         |                                  |                            |                            |                            |                         |                                  |                               |                                  |
| BS Lot 1                            | 117               | 1.12%                   | \$46.70                          | \$1.80                     | \$0.16                     | \$1.65                     | 1.16%                   | \$57.20                          | \$5.20                        | \$52.00                          |
| BS Lot 2                            | 117               | 1.12%                   | \$46.70                          | \$1.80                     | \$0.16                     | \$1.65                     | 1.16%                   | \$57.20                          | \$5.20                        | \$52.00                          |
| BS Lot 3                            | 117               | 1.12%                   | \$46.70                          | \$1.80                     | \$0.16                     | \$1.65                     | 1.16%                   | \$57.20                          | \$5.20                        | \$52.00                          |
| BS Lot 4                            | 117               | 1.12%                   | \$46.70                          | \$1.80                     | \$0.16                     | \$1.65                     | 1.16%                   | \$57.20                          | \$5.20                        | \$52.00                          |
| BS Lot 5                            | 117               | 1.12%                   | \$46.70                          | \$1.80                     | \$0.16                     | \$1.65                     | 1.16%                   | \$57.20                          | \$5.20                        | \$52.00                          |
| BS Lot 6                            | 117               | 1.12%                   | \$46.70                          | \$1.80                     | \$0.16                     | \$1.65                     | 1.16%                   | \$57.20                          | \$5.20                        | \$52.00                          |
| BS Lot 7                            | 117               | 1.12%                   | \$46.70                          | \$1.80                     | \$0.16                     | \$1.65                     | 1.16%                   | \$57.20                          | \$5.20                        | \$52.00                          |
| BS Lot 8                            | 117               | 1.12%                   | \$46.70                          | \$1.80                     | \$0.16                     | \$1.65                     | 1.16%                   | \$57.20                          | \$5.20                        | \$52.00                          |
| BS Lot 9                            | 117               | 1.12%                   | \$46.70                          | \$1.80                     | \$0.16                     | \$1.65                     | 1.16%                   | \$57.20                          | \$5.20                        | \$52.00                          |
| BS Lot 10                           | 117               | 1.12%                   | \$46.70                          | \$1.80                     | \$0.16                     | \$1.65                     | 1.16%                   | \$57.20                          | \$5.20                        | \$52.00                          |
| BS Lot 11                           | 117               | 1.12%                   | \$46.70                          | \$1.80                     | \$0.16                     | \$1.65                     | 1.16%                   | \$57.20                          | \$5.20                        | \$52.00                          |
| BS Lot 12                           | 117               | 1.12%                   | \$46.70                          | \$1.80                     | \$0.16                     | \$1.65                     | 1.16%                   | \$57.20                          | \$5.20                        | \$52.00                          |
| BS Lot 13                           | 126.4             | 1.21%                   | \$50.45                          | \$1.95                     | \$0.17                     | \$1.78                     | 1.25%                   | \$61.80                          | \$5.62                        | \$56.18                          |
| BS Lot 14                           | 126.4             | 1.21%                   | \$50.45                          | \$1.95                     | \$0.17                     | \$1.78                     | 1.25%                   | \$61.80                          | \$5.62                        | <b>\$56.18</b>                   |
| BS Lot 15                           | 127.5             | 1.22%                   | \$50.89                          | \$1.96                     | \$0.17                     | \$1.80                     | 1.26%                   | \$62.33                          | \$5.67                        | \$56.67                          |
| BS Lot 16                           | 120.2             | 1.15%                   | \$47.98                          | \$1.85                     | \$0.16                     | \$1.69                     | 1.19%                   | \$58.76                          | \$5.34                        | \$53.42                          |
| BS Lot 17                           | 127.5             | 1.22%                   | \$50.89                          | \$1.96                     | \$0.17                     | \$1.80                     | 1.26%                   | \$62.33                          | \$5.67                        | \$56.67                          |
| Lot 702 Total                       | 2032              |                         |                                  |                            |                            |                            |                         |                                  |                               |                                  |

Total

Ş

10425

**\$4,161.30** \$160.63 \$13.85 **\$146.78** 10125.00

\$4,950.00 \$450.00 **\$4,500.00** 

The invoice does not state that the price is related to Lot 3 and also is dated as on 14/05/2020 i.e. after the sale of Lot 3. Hence, we have dissected the same to be the advertisement cost of all other lots.

## Raphael Charles Maguire Super Fund General Ledger

As at 30 June 2020

| Transaction<br>Date | Description  | Units | Debit     | Credit    | Balance \$   |
|---------------------|--|-------|-----------|-----------|--------------|
| ST Payable/Re       | fundable (84000)   |       |           |           |              |
| GST Payable/        | Refundable (84000)   |       |           |           |              |
| 01/07/2019          | Opening Balance  |       |           |           | 160.64 CF    |
| 06/09/2019          | Deposit Mount Lawley WA  |       |           | 196.00    | 356.64 CF    |
| 13/01/2020          | Withdrawal-Osko Payment 1208981<br>Wealth Safe Accounting Inv-2949 - Mora<br>Wealth  |       | 12.00     |           | 344.64 CF    |
| 20/01/2020          | Withdrawal Online 1908748 Tfr Westpac<br>Cho Inv0031 Part 2 [Withdrawal Online<br>1630521 Tfr Westpac Cho Inv0031 -<br>Pp3]      |       | 11,094.29 |           | 10,749.65 DF |
| 10/02/2020          | Deposit Ato Ato007000011688486   |       |           | 10,115.00 | 634.65 DR    |
| 24/02/2020          | Withdrawal-Osko Payment 1055472 My<br>House Property Settlements Trust As per<br>statement 8433 Robin Glades<br>Subdivision Fees |       | 13.85     |           | 648.50 DR    |
| 11/03/2020          | Payment By Authority To Westpac<br>Securiti B Wpl 31282178-00 [WPL Sale]   |       | 4.91      |           | 653.41 DR    |
| 11/03/2020          | Payment By Authority To Westpac<br>Securiti B Wpl 31282178-00 [WPL Sale]   |       | 3.28      |           | 656.69 DR    |
| 17/03/2020          | Security Purchase  |       | 6.80      |           | 663.49 DR    |
| 17/03/2020          | Payment By Authority To Westpac<br>Securiti B WBC 31383252-00 [Security<br>Purchase]   |       | 5.62      |           | 669.11 DR    |
| 07/04/2020          | Deposit Westpac Securiti S Wpl<br>31710543-00  |       | 1.36      |           | 670.47 DR    |
| 14/04/2020          | Electronic Property Settlement<br>Lot3Robinrdroleyst<br>Pexa204165394D07F01  |       | 19,600.00 |           | 20,270.47 DR |
| 14/04/2020          | Electronic Property Settlement<br>Lot3Robinrdroleyst<br>Pexa204165394D07F01  |       |           | 22,385.02 | 2,114.55 CR  |
| 13/05/2020          | Withdrawal-Osko Payment 1195303<br>Peard & Associates Sales Trust Acco<br>Robin Glades Marketing Charges Listing<br>Ref 11364    |       | 450.00    |           | 1,664.55 CR  |
| 21/05/2020          | Deposit Ato Ato003000012287259   |       |           | 1,222.00  | 2,886.55 CR  |
|                     |  |       | 31,192.11 | 33,918.02 | 2,886.55 CR  |

Total Debits: 31,192.11

Total Credits: 33,918.02



### Raphael Charles Maguire Super Fund Exempt Current Pension Income Reconciliation

For The Period 01 July 2019 - 30 June 2020

|  | Date       | Account Code    | Account Description                  | Taxable Amount | Actuary/Pool % | Exempt Amoun |
|--|------------|-----------------|--------------------------------------|----------------|----------------|--------------|
| Label A                                |            |                 |                                      |                |                |              |
| Final calculations 01 July 2019 - 30 J | une 2020   |                 | Net Capital Gains                    | 201,086.24     | 56.77 %        | 114,148.4    |
| Segment - 01 July 2019 to 30 June 20   | )20        |                 |                                      |                |                |              |
| Label C                                |            |                 |                                      |                |                |              |
|  | 31/07/2019 | 25000/WBC506214 | Westpac eSaver A/c 506214            | 76.37          |                |              |
|  | 31/07/2019 | 25000/WBC506214 | Westpac eSaver A/c 506214            | 34.37          |                |              |
|  | 30/08/2019 | 25000/WBC506214 | Westpac eSaver A/c 506214            | 50.27          |                |              |
|  | 30/09/2019 | 25000/WBC506214 | Westpac eSaver A/c 506214            | 51.95          |                |              |
|  | 30/09/2019 | 25000/WBC499544 | Westpac DIY Super Working A/c 499544 | 0.01           |                |              |
|  | 31/10/2019 | 25000/WBC506214 | Westpac eSaver A/c 506214            | 46.73          |                |              |
|  | 31/10/2019 | 25000/WBC499544 | Westpac DIY Super Working A/c 499544 | 0.01           |                |              |
|  | 29/11/2019 | 25000/WBC506214 | Westpac eSaver A/c 506214            | 17.62          |                |              |
|  | 31/12/2019 | 25000/WBC499544 | Westpac DIY Super Working A/c 499544 | 0.68           |                |              |
|  | 31/12/2019 | 25000/WBC506214 | Westpac eSaver A/c 506214            | 17.04          |                |              |
|  | 31/01/2020 | 25000/WBC506214 | Westpac eSaver A/c 506214            | 16.36          |                |              |
|  | 31/01/2020 | 25000/WBC499544 | Westpac DIY Super Working A/c 499544 | 0.13           |                |              |
|  | 28/02/2020 | 25000/WBC499544 | Westpac DIY Super Working A/c 499544 | 0.06           |                |              |
|  | 28/02/2020 | 25000/WBC506214 | Westpac eSaver A/c 506214            | 14.31          |                |              |
|  | 31/03/2020 | 25000/WBC506214 | Westpac eSaver A/c 506214            | 6.19           |                |              |
|  | 31/03/2020 | 25000/WBC499544 | Westpac DIY Super Working A/c 499544 | 1.06           |                |              |
|  | 30/04/2020 | 25000/WBC499544 | Westpac DIY Super Working A/c 499544 | 0.10           |                |              |
|  | 30/04/2020 | 25000/WBC506214 | Westpac eSaver A/c 506214            | 25.65          |                |              |
|  | 29/05/2020 | 25000/WBC506214 | Westpac eSaver A/c 506214            | 39.32          |                |              |



### Raphael Charles Maguire Super Fund Exempt Current Pension Income Reconciliation

For The Period 01 July 2019 - 30 June 2020

|         | Date       | Account Code    | Account Description Taxable Amount Actuary/Pool % |                     | Exempt Amount         |            |
|---------|------------|-----------------|---|---------------------|-----------------------|------------|
| Label C |            |                 |   |                     |                       |            |
|         | 30/06/2020 | 25000/WBC499544 | Westpac DIY Super Working A/c 499544              | 0.01                |                       |            |
|         | 30/06/2020 | 25000/WBC506214 | Westpac eSaver A/c 506214                         | 42.92               |                       |            |
|         |            |                 | Total   | 441.16              | 56.766 %              | 250.43     |
|         |            |                 |   | Total Segment ECPI* |                       | 250.43     |
|         |            |                 |   | SMSF A              | nnual Return Rounding | 0.91       |
|         |            |                 |   |                     | Total ECPI            | 114,398.00 |
|         |            |                 |   |                     |                       |            |

\* Total Segment ECPI does not include ECPI amounts from Label A. The total ECPI from Label A is shown separately at the start of the report.



**S - SOURCE DOCUMENTS** 

Raphael Charles Maguire Superfund

6 Dinghy Place, Ocean Reef,

Western Australia 6027, Australia

Mr. Davis Vaivods HL Transfer Out Team, Hargreaves Lansdown,

One college Square, South Anchor Road, Bristol BS1 5HL

Tel 0117 980 9926

Perth, 5<sup>th</sup> November 2019

#### Your Letter Reference TO/2320727 dated 09 Oct 2019HL Transfer

Dear Mr. Vaivods

I refer to your below listed letter and to our telephone conversation last week.

Please note that I am an Australian Citizen and an Australian Tax Resident at 6 Dinghy Place, Ocean Reef, Wetsern Australia 6027, Australia. <u>Accordingly, no tax to be deducted</u>.

The Raphael Charles Maguire Superfund Account is a Closed Fund with only myself as beneficiary. The bank account is held in the names of Raphael C. Maguire and Elizabeth M Tysoe as trustees for the Raphael Charles Maguire Superfund.

As requested, please find attached herewith:

- 1. A certified copy of my Australian Driving Licenece showing my home address
- 2. A certified copy of a Water Corporation utility bill dated 27/09/2019 and invoiced to me at my home address
- 3. An original of an electricity bill dated 31/10/2019 and invoiced to me at my home address
- 4. A completed Vantage SIPP QROPS Transfer Out Form (new provider).

Kindly transfer the entire balance of my HL SIPP Income Drawdown account which stands currently at £47,745.27 to the Raphael Charles Maguire Superfund Account with Westpac Bank, Account Number 034-703 029446.

Account of Raphael Charles Maguire Superfund with Westpac Bank.

<u>Westpac Branch Joondalup,</u> Corner Grand Boulevard & Boas Avenue, Joondalup, WA 6027, Australia

BSB 034-703, Account 047097

Westpac SWIFT code, which is: WPACAU2S

Kind regards

**Raphael Maguire** 

#### 

Dear Mr Maguire

We are sorry to hear that you wish to transfer your HL SIPP Income Drawdown to another provider in the form of cash. I would like to take this opportunity to thank you for your business and I hope we can be of service again in the future.

We will require our HL QROPS SIPP Transfer Out form to be completed by your new provider before we can proceed. We have sent copy of this to the postal address in Australia separately including the relevant section of the form to complete. As the scheme is set up in your name I have attached the form to this email.

We continually improve our service year on year based on the feedback we receive from clients. As part of these ongoing improvements I am pleased to announce we are removing the Transfer Out and Account Closure fees. I am therefore pleased to confirm no fee will be levied for this transaction.

However, please be advised that because you permanent residential address is registered as France with Hargreaves Lansdown and you wish to transfer to a QROPS platform outside the EEA i.e. Raphael Charles Maguire Superfund, Australia - your transfer will then be subject to 25% overseas tax charge. The 25% overseas tax charge is applicable when QROPS platform is outside the EEA and the Pension holder does not live in the same country as the QROPS.

Please confirm that you wish to proceed with the transfer or alternatively please contact us and we will cancel the transfer if possible. Please note that it will not be possible to cancel any sale instructions that have already taken place if you have instructed a transfer as cash.

Thank you again for investing with Hargreaves Lansdown. If you have any queries please call our Helpdesk on +44117 980 9916 and we will be delighted to help.

Yours Sincerely

Davis Vaivods HL Transfer Out Team

#### **Attachment:**

- SIPP Transfer Out Form QROPS (new provider) 05.17.pdf
- <u>My accounts & dealing</u>
- Portfolio overview
- Stock & fund search Go

•

# HL SIPP Income Drawdown

| Total value                    | £47,745.27 |
|--------------------------------|------------|
| Stock value                    | £0.00      |
| Total cash                     | £47,745.27 |
| Balance                        | £47,745.27 |
| Amount available to invest     | £47,745.27 |
| Suggested minimum cash balance | £0.00      |

- Our services
- Funds

•

- Shares
- News
- Pensions
- Guides & tools
- My account
- Search

Client number: 2320727 | Last log in: 28/02/2019 11:17

- Home
- <u>My accounts & dealing</u>
- View Message
  - Go to:

|            |       |  | - |  |
|------------|-------|--|---|--|
|            | _     |  |   |  |
| Advanced s | earch |  |   |  |
|            |       |  |   |  |

In this section

- Inbox (1)
- Drafts
- Sent Items
- Deleted Items
- Send a message

ack to inboxReply Print Save to my computer Delete

Older messages

# Reference: TO/2320727 - 09 Oct 2019HL Transfer

Dear Mr Maguire

We are sorry to hear that you wish to transfer your HL SIPP Income Drawdown to another provider in the form of cash. I would like to take this opportunity to thank you for your business and I hope we can be of service again in the future.

We will require our HL QROPS SIPP Transfer Out form to be completed by your new provider before we can proceed. We have sent copy of this to the postal address in Australia separately including the relevant section of the form to complete. As the scheme is set up in your name I have attached the form to this email.

We continually improve our service year on year based on the feedback we receive from clients. As part of these ongoing improvements I am pleased to announce we are removing the Transfer Out and Account Closure fees. I am therefore pleased to confirm no fee will be levied for this transaction.

However, please be advised that because you permanent residential address is registered as France with Hargreaves Lansdown and you wish to transfer to a QROPS platform outside the EEA i.e. Raphael Charles Maguire Superfund, Australia - your transfer will then be subject to 25% overseas tax charge. The 25% overseas tax charge is applicable when QROPS platform is outside the EEA and the Pension holder does not live in the same country as the QROPS.

Please confirm that you wish to proceed with the transfer or alternatively please contact us and we will cancel the transfer if possible. Please note that it will not be possible to cancel any sale instructions that have already taken place if you have instructed a transfer as cash.

Thank you again for investing with Hargreaves Lansdown. If you have any queries please call our Helpdesk on +44117 980 9916 and we will be delighted to help.

Yours Sincerely

Davis Vaivods HL Transfer Out Team

### Attachment:

- SIPP Transfer Out Form QROPS (new provider) 05.17.pdf
- Home
- My accounts & dealing
- Portfolio overview
- Stock & fund search

Go to:

SIPP Income Draw dow n

-

# HL SIPP Income Drawdown

| Total value                    | £47,745.27 |
|--------------------------------|------------|
| Stock value                    | £0.00      |
| Total cash                     | £47,745.27 |
| Balance                        | £47,745.27 |
| Amount available to invest     | £47,745.27 |
| Suggested minimum cash balance | £0.00      |

- <u>STOCKS</u>
- <u>CASH</u>
- INCOME
- PENDING
- ORDERS
- <u>ACCOUNT</u>
   <u>ADMINISTRATION</u>

 TRANSACTION HISTORY
 DEAL NOW
 DRAWDOWN INFORMATION

To search for an investment, either enter part of the stock name you are looking for in the stock search or browse by fund manager or sector. If you have any problems locating a specific investment, please call our Online Support team on **0117 980 9953**.

For funds, if you would like more details about the way yields or prices are calculated download our <u>Guide</u> to Fund Prices, Savings and Yields.

| Client nur | nber: <b>2320727  </b> Last log i | n: 06/12/2019 03:32 |
|------------|-----------------------------------|---------------------|
| Home       | My accounts & dealing             | Portfolio overview  |

Go to: Portfolio overview

v

Advanced search

## My portfolio

#### Add/Remove columns | Reorder columns

Search investments

| Vantage account | Stock<br>value | Cash<br>value | Total<br>value | Available  | Action          |
|-----------------|----------------|---------------|----------------|------------|-----------------|
| SIPP            | £0.00          | £0.00         | £0.00          | £0.00      |                 |
| Total           | £0.00          | £0.00         | £0.00          | £0.00      |                 |
|                 |                | Print         | page PDF v     | ersion Dow | nload Table key |

Our website offers information about investing and saving, but not personal advice. If you're not sure which investments are right for you, please request advice, for example from our financial advisers. If you decide to invest, read our important investment notes first and remember that investments can go up and down in value, so you could get back less than you put in.

#### **Statement of my Accounts**

05 Dec 2019

#### Dear Mr. Vaivods

Thank you for effecting the transfer of funds. I am not sure if it would be you or someone else at Hargreaves Lansdown who can send me a statement. The accountants require a statement showing the receipt of the original source of funds from Equitable Life and all subsequent transactions including the transfer of the funds out to the Raphael Charles Maguire Superfund. Kind regards Raphael Maguire

Our website offers information about investing and saving, but not personal advice. If you're not sure which investments are right for you, please request advice, for example from our <u>financial advisers</u>. If you decide to invest, read our <u>important investment notes</u> first and remember that investments can go up and down in value, so you could get back less than you put in.



### HL Transfer

1 message

**Davis Vaivods** <Davis.Vaivods@hl.co.uk> To: "R. Maguire" <maguire679@gmail.com> 26 November 2019 at 23:41

Hello Raphael,

Please see below the email body text of the email previously sent.

\*\*\*

Thank you for providing the bank details for the verification purposes, these have been recorded and therefore your transfer will be proceeding to the completion stage soon.

Before we can proceed to completion stage, we require you to authorise HMRC to provide Hargreaves Lansdown with confirmation of your QROPS as it is not listed on the HMRC website (because you have opted for this not to be).

HMRC have confirmed that you can authorise Hargreaves Lansdown by sending an email to regulations.qrops@hmrc.gov.uk and please mark this FAO: Nick.

I spoke to Nick and he informed that you will need to provide your schemes number: 911959 and copy of the original letter acknowledgement, please see attached scanned copy. Unfortunately, HMRC could not accept this request directly from Hargreaves Lansdown.

In your email please advise HMRC to confirm Hargreaves Lansdown with current status of Raphael Charles Maguire Superfund QROPS. Nick also confirmed that once this is authorised he will be happy to contact Hargreaves Lansdown directly therefore please copy my email address in your message – davis.vaivods@hl.co.uk

\*\*\*

I trust this to be clear, however if you have further questions please do not hesitate to query on telephone +44 (0) 117 980 9926 or by responding to this email.

Regards,

**Davis Vaivods** 

HL Transfer Out Team

#### 

This email is intended solely for the recipient and is confidential and not for third party unauthorised distribution. If an addressing or transmission error has misdirected this email, please notify the author by replying to this email or notifying the system manager (online.security@hl.co.uk). If you are not the intended recipient you must not disclose, distribute, copy, print or rely on this email.

Any opinions expressed in this document are those of the author and do not necessarily reflect the opinions of Hargreaves Lansdown. In addition, staff are not authorised to enter into any contract through email and therefore nothing contained herein should be construed as such. Hargreaves Lansdown makes no warranty as to the accuracy or completeness of any information contained within this email. In particular, Hargreaves Lansdown does not accept responsibility for any changes made to this email after it was sent.

Hargreaves Lansdown Asset Management Limited (Company Registration No 1896481), Hargreaves Lansdown Fund Managers Limited (No 2707155) and Hargreaves Lansdown Advisory Services Limited (No 3509545) are authorised and regulated by the Financial Conduct Authority and registered in England and Wales. The registered office for all companies is One College Square South, Anchor Road, Bristol, BS1 5HL. Telephone: 0117 988 9880

|            | - 5 |
|------------|-----|
| The second |     |
|            | E   |
|            |     |

scan\_6davivai\_2019-11-20-10-33-44.pdf 596K



# TAX INVOICE

Raphael Charles Maguire Super Fund

Invoice Date 8 Jan 2020 Invoice Number Mora Wealth Accountants PO Box 1095 BENTLEY DC WA 6983

Reference MAGUR040

INV-2949

**ABN** 26 167 776 025

| Description  | Quantity | Unit Price                  | GST      | Amount AUD |
|--|----------|-----------------------------|----------|------------|
| RAPHAEL CHARLES MAGUIRE SUPER FUND<br>In relation to taxation for year ended 30 June 2019<br>including, taking instructions for preparation of<br>income tax return; preparation of Operating<br>Statement and Statement of Financial Position;<br>revaluing all investments as at 30 June 2019,<br>allocation of earnings, contributions and tax<br>expense to the members, presenting information<br>in correct form for inclusion in taxation return,<br>preparing and lodging income tax return,<br>checking assessments and forwarding on to you.<br>Preparing Trustee minutes and representations. | 1.00     | 1,550.00                    | 10%      | 1,550.00   |
| TO PROFESSIONAL SERVICES:  | 1.00     | 300.00                      | 10%      | 300.00     |
| In relation to the audit of the superannuation fund for the year ended 30 June 2019.   |          |                             |          |            |
| In relation to preparing Actuarial certificate for your super fund   | 1.00     | 160.00                      | 10%      | 160.00     |
|  |          |                             | Subtotal | 2,010.00   |
|  |          | TOTAL G                     | 3ST 10%  | 201.00     |
|  |          |                             | TAL AUD  | 2,211.00   |
| Accountancy Fees-<br>Audit-\$300+\$30=\$3  |          | 155=\$1,705                 | <b>ن</b> |            |
| Due Date: 15 Jan 2020 Administration Co<br>Direct Transfers can be made online to<br>Bank: Westpac Bank<br>BSB: 036-022<br>Account Number: 243-032<br>GST Claime   |          | \$4(75% of)<br>)*10/100=\$1 |          |            |

# PAYMENT ADVICE

. \_ \_ \_ \_ \_ \_ \_ \_ \_ \_

To: Mora Wealth Accountants PO Box 1095 BENTLEY DC WA 6983

| Customer<br>Invoice Number | Raphael Charles Maguire<br>Super Fund<br>INV-2949 |
|----------------------------|---|
| Amount Due                 | 2,211.00  |
| Due Date                   | 15 Jan 2020                                       |
| Amount<br>Enclosed         |   |

Enter the amount you are paying above



Payment ID

### **Transfer Summary**

| Deposit receipt number | 2331386                                      |
|------------------------|--|
| Status                 | Paid   |
|                        |  |
| Payer                  |  |
| From account           | Westpac SMSF Transactions A/C 036-231 xx9544 |
| Description            | Pension Payment                              |
|                        |  |
| Payee                  |  |
| To account             | R. C. Maguire Cash Invt A/C 032116 xx9070    |
| Description            | Pension Payment                              |
|                        |  |
| Payment details        |  |
| Amount                 | \$80000.00                                   |
| Scheduled payment date | 22 Dec 2019                                  |

f547bd88-ed2d-4d7b-92fa-e412cd9bc562

Copyright © 2019 Westpac Banking Corporation ABN 33 007 457 141 & AFSL & Australian credit license 233714

# ₽2

# Accounts

| Accounts  | Stock Holdings  | Open Orders | Order History    | Profit & Loss  | Confirmations      | Statements                      |        |                              |                                    |          |           |
|---|---|-------------|------------------|--|--------------------|---------------------------------|--------|------------------------------|------------------------------------|----------|-----------|
| Find by account number or name   Search   Transfer Funds   CSV v   Download |   |             |                  |  |                    |                                 |        |                              |                                    |          |           |
| Account   | Name  |             |                  |  |                    | Bank<br>Balance                 |        | Trades<br>today              | Open<br>buys                       | Holdings | Available |
| 1060123   | Mr Raphael Charle<br>Cash Account: 347<br>HIN: 0026555965 | 5           | Elizabeth Mary M | Maguire <magui< td=""><td>re Family A/C&gt;</td><td><u>\$0.89</u></td><td>\$0.00</td><td>\$0.00</td><td>\$0.00</td><td>\$0.00</td><td>\$0.89</td></magui<> | re Family A/C>     | <u>\$0.89</u>                   | \$0.00 | \$0.00                       | \$0.00                             | \$0.00   | \$0.89    |
| 1194281   | Mr Raphael Charle<br>Cash Account: 484<br>HIN: 0049514743 | 5           | Elizabeth Mary N | laguire <mark><raphae< mark=""></raphae<></mark>   | el C Maguire S/F A | / <mark>/&gt;&gt;</mark> \$2.02 | \$0.00 | \$0.00                       | \$0.00                             | \$0.00   | \$2.02    |
|   | TOTALS  |             |                  |  |                    | \$2.91                          | \$0.00 | <b>\$0.00</b><br>0<br>trades | <b>\$0.00</b><br>0<br>open<br>buys | \$0.00   | \$2.91    |

#### Glossary

| Bank balance       | Cleared funds in bank account.  |
|--------------------|---|
| Unsettled          | Unsettled trades, recent deposits and withdrawals.  |
| Trades today       | The value and number of trades completed today.   |
| Open buys          | Total of all BUY orders on the market or waiting to be sent to the market, and the number of buy orders open on the market.           |
| Holdings           | The value of the stock held by the account at current market prices.  |
| Available to trade | Funds available to purchase additional securities. This does not account for any conditional buy orders that may be currently active. |



Statement Period 28 June 2019 - 31 July 2019

#### Westpac DIY Super Working Account

Account Name MR RAPHAEL CHARLES MAGUIRE & MRS ELIZABETH MARY TYSOE AS TRUSTEE FOR THE RAPHAEL CHARLES MAGUIRE SUPER FUND

| Customer ID<br>9185 5493<br>8292 1525 | MAGUIRE, RAPHAEL<br>CHARLES<br>TYSOE, ELIZABETH MARY |
|---------------------------------------|--|
| <sup>вѕв</sup><br>036-231             | Account Number<br>499 544                            |
| Opening Balance                       | e + \$54.19  |
| Total Credits                         | + \$0.00   |
| Total Debits                          | - \$0.00   |
| Closing Balance                       | + \$54.19  |

#### INTEREST RATES (PER ANNUM) ON CREDIT BALANCES

| Effective Date | \$0<br>to \$9999 | Over \$9999<br>to \$49999 | Over \$49999<br>to \$99999 | Over \$99999<br>to \$499999 |
|----------------|------------------|---------------------------|----------------------------|-----------------------------|
| 26 Sep 2018    | 0.25 %           | 0.25 %                    | 0.25 %                     | 0.25 %                      |
| 19 Jul 2019    | 0.10 %           | 0.10 %                    | 0.10 %                     | 0.10 %                      |
| Effective Date | Over<br>\$499999 |                           |                            |                             |
| 26 Sep 2018    | 0.25 %           |                           |                            |                             |
| 19 Jul 2019    | 0.10 %           |                           |                            |                             |

#### TRANSACTIONS

| Please check all entries on this statement and promptly inform Westpac of any possible error or unauthorised transaction |                           |       |        |         |  |  |
|--|---------------------------|-------|--------|---------|--|--|
| DATE   | TRANSACTION DESCRIPTION   | DEBIT | CREDIT | BALANCE |  |  |
| 28/06/19   | STATEMENT OPENING BALANCE |       |        | 54.19   |  |  |
| 31/07/19   | CLOSING BALANCE           |       |        | 54.19   |  |  |

### **CONVENIENCE AT YOUR FINGERTIPS**

Use Online, Mobile or Tablet Banking to pay bills, transfer funds, check your account balances and much more



#### TRANSACTION FEE SUMMARY

To reconcile your Transaction Fee Summary you may need to refer to transactions listed on your previous statement(s).

Fee(s) charged to account 036-231 49-9544 Transaction fee(s) period 01 JUN 2019 to 30 JUN 2019



#### ANNUAL INFORMATION FOR THE PERIOD 1 JULY 2018 TO 30 JUNE 2019

For account: 6231/499544 Total interest credited

\$36.37

These details are provided for your records and taxation purposes

#### **MORE INFORMATION**

Further information in relation to your account, including details of product benefits and applicable fees and charges, is available on request. That information is also contained in the Product Disclosure Statement (PDS) or other disclosure document for your account. For a copy of that document, or if you have any other enquiries, you can call Telephone Banking on 132 032 from Australia or +61 2 9293 9270 from overseas.

The above Closing Balance amount may not be the same as the balance payable to you on closure of your account (the 'termination value'). Details of the termination value can be obtained by calling Telephone Banking on the numbers quoted above. Further information on how to close accounts, including calculation of the termination value, is contained in the Product Disclosure Statement (PDS) booklet or other disclosure document for your account.

We have an internal process for handling and resolving any problem you may have with, or complaints relating to, your account or this product. Information about this process can be found in the Product Disclosure Statement (PDS) or other disclosure document for your account, or you can contact us on 1300 130 467.

#### Westpac Live



Find out about Online Banking at westpac.com.au/westpaclive

**Telephone Banking** 

Call us on 132 032

+61 2 9293 9270 if overseas

Local Branch



Find branches and ATMs at westpac.com.au/locateus

#### THANK YOU FOR BANKING WITH WESTPAC



Statement Period 31 July 2019 - 30 August 2019

#### Westpac DIY Super Working Account

Account Name MR RAPHAEL CHARLES MAGUIRE & MRS ELIZABETH MARY TYSOE AS TRUSTEE FOR THE RAPHAEL CHARLES MAGUIRE SUPER FUND

| Customer ID<br>9185 5493<br>8292 1525 | MAGUIRE, RAPHAEL<br>CHARLES<br>TYSOE, ELIZABETH MARY |
|---------------------------------------|--|
| <sup>вѕв</sup><br>036-231             | Account Number 499 544                               |
| Opening Balance                       | e + \$54.19  |
| Total Credits                         | + \$0.00   |
| Total Debits                          | - \$0.00   |
| Closing Balance                       | + \$54.19  |

#### **INTEREST RATES (PER ANNUM) ON CREDIT BALANCES**

| Effective Date | \$0<br>to \$9999 | Over \$9999<br>to \$49999 | Over \$49999<br>to \$99999 | Over \$99999<br>to \$499999 |
|----------------|------------------|---------------------------|----------------------------|-----------------------------|
| 19 Jul 2019    | 0.10 %           | 0.10 %                    | 0.10 %                     | 0.10 %                      |
| Effective Date | Over<br>\$499999 |                           |                            |                             |
| 19 Jul 2019    | 0.10 %           |                           |                            |                             |

#### TRANSACTIONS

Please check all entries on this statement and promptly inform Westpac of any possible error or unauthorised transactionDATETRANSACTION DESCRIPTIONDEBITCREDITBALANCE31/07/19STATEMENT OPENING BALANCE54.1930/08/19CLOSING BALANCE54.19

#### **CONVENIENCE AT YOUR FINGERTIPS**

Use Online, Mobile or Tablet Banking to pay bills, transfer funds, check your account balances and much more



#### TRANSACTION FEE SUMMARY

To reconcile your Transaction Fee Summary you may need to refer to transactions listed on your previous statement(s).

Fee(s) charged to account 036-231 49-9544 Transaction fee(s) period 01 JUL 2019 to 31 JUL 2019



#### **MORE INFORMATION**

Further information in relation to your account, including details of product benefits and applicable fees and charges, is available on request. That information is also contained in the Product Disclosure Statement (PDS) or other disclosure document for your account. For a copy of that document, or if you have any other enquiries, you can call Telephone Banking on 132 032 from Australia or +61 2 9293 9270 from overseas.

The above Closing Balance amount may not be the same as the balance payable to you on closure of your account (the 'termination value'). Details of the termination value can be obtained by calling Telephone Banking on the numbers quoted above. Further information on how to close accounts, including calculation of the termination value, is contained in the Product Disclosure Statement (PDS) booklet or other disclosure document for your account.

We have an internal process for handling and resolving any problem you may have with, or complaints relating to, your account or this product. Information about this process can be found in the Product Disclosure Statement (PDS) or other disclosure document for your account, or you can contact us on 1300 130 467.

#### Westpac Live

**Telephone Banking** 

Local Branch



Find out about Online Banking at westpac.com.au/westpaclive



Call us on 132 032 +61 2 9293 9270 if overseas



Find branches and ATMs at westpac.com.au/locateus

#### THANK YOU FOR BANKING WITH WESTPAC



Statement Period 30 August 2019 - 30 September 2019

#### Westpac DIY Super Working Account

Account Name MR RAPHAEL CHARLES MAGUIRE & MRS ELIZABETH MARY TYSOE AS TRUSTEE FOR THE RAPHAEL CHARLES MAGUIRE SUPER FUND

| Customer ID<br>9185 5493<br>8292 1525 | MAGUIRE, RAPHAEL<br>CHARLES<br>TYSOE, ELIZABETH MARY |
|---------------------------------------|--|
| <sup>вѕв</sup><br>036-231             | Account Number<br>499 544                            |
| Opening Balance                       | e + \$54.19  |
| Total Credits                         | + \$196.01   |
| Total Debits                          | - \$0.00   |
| Closing Balance                       | + \$250.20   |

#### INTEREST RATES (PER ANNUM) ON CREDIT BALANCES

| Effective Date | \$0<br>to \$9999 | Over \$9999<br>to \$49999 | Over \$49999<br>to \$99999 | Over \$99999<br>to \$499999 |
|----------------|------------------|---------------------------|----------------------------|-----------------------------|
| 19 Jul 2019    | 0.10 %           | 0.10 %                    | 0.10 %                     | 0.10 %                      |
| Effective Date | Over<br>\$499999 |                           |                            |                             |
| 19 Jul 2019    | 0.10 %           |                           |                            |                             |

#### TRANSACTIONS

Please check all entries on this statement and promptly inform Westpac of any possible error or unauthorised transaction

| DATE     | TRANSACTION DESCRIPTION   | DEBIT | CREDIT | BALANCE |
|----------|---------------------------|-------|--------|---------|
| 30/08/19 | STATEMENT OPENING BALANCE |       |        | 54.19   |
| 06/09/19 | Deposit Mount Lawley WA   |       | 196.00 | 250.19  |
| 30/09/19 | Interest Paid             |       | 0.01   | 250.20  |
| 30/09/19 | CLOSING BALANCE           |       |        | 250.20  |

#### **CONVENIENCE AT YOUR FINGERTIPS**

Use Online, Mobile or Tablet Banking to pay bills, transfer funds, check your account balances and much more



#### TRANSACTION FEE SUMMARY

To reconcile your Transaction Fee Summary you may need to refer to transactions listed on your previous statement(s).

Fee(s) charged to account 036-231 49-9544 Transaction fee(s) period 01 AUG 2019 to 31 AUG 2019



#### **MORE INFORMATION**

Further information in relation to your account, including details of product benefits and applicable fees and charges, is available on request. That information is also contained in the Product Disclosure Statement (PDS) or other disclosure document for your account. For a copy of that document, or if you have any other enquiries, you can call Telephone Banking on 132 032 from Australia or +61 2 9293 9270 from overseas.

The above Closing Balance amount may not be the same as the balance payable to you on closure of your account (the 'termination value'). Details of the termination value can be obtained by calling Telephone Banking on the numbers quoted above. Further information on how to close accounts, including calculation of the termination value, is contained in the Product Disclosure Statement (PDS) booklet or other disclosure document for your account.

We have an internal process for handling and resolving any problem you may have with, or complaints relating to, your account or this product. Information about this process can be found in the Product Disclosure Statement (PDS) or other disclosure document for your account, or you can contact us on 1300 130 467.

#### Westpac Live

**Telephone Banking** 

Local Branch



Find out about Online Banking at westpac.com.au/westpaclive



Call us on 132 032 +61 2 9293 9270 if overseas



Find branches and ATMs at westpac.com.au/locateus

#### THANK YOU FOR BANKING WITH WESTPAC



Statement Period 30 September 2019 - 31 October 2019

#### Westpac DIY Super Working Account

Account Name MR RAPHAEL CHARLES MAGUIRE & MRS ELIZABETH MARY TYSOE AS TRUSTEE FOR THE RAPHAEL CHARLES MAGUIRE SUPER FUND

Customer ID 9185 5493 MAGUIRE, RAPHAEL **CHARLES** 8292 1525 TYSOE, ELIZABETH MARY BSB Account Number 036-231 499 544 **Opening Balance** + \$250.20 **Total Credits** + \$258,000.01 **Total Debits** - \$258,000.00 **Closing Balance** + \$250.21

#### **INTEREST RATES (PER ANNUM) ON CREDIT BALANCES**

| Effective Date | \$0<br>to \$9999 | Over \$9999<br>to \$49999 | Over \$49999<br>to \$99999 | Over \$99999<br>to \$499999 |
|----------------|------------------|---------------------------|----------------------------|-----------------------------|
| 19 Jul 2019    | 0.10 %           | 0.10 %                    | 0.10 %                     | 0.10 %                      |
| 24 Oct 2019    | 0.05 %           | 0.05 %                    | 0.05 %                     | 0.05 %                      |
| Effective Date | Over<br>\$499999 |                           |                            |                             |
| 19 Jul 2019    | 0.10 %           |                           |                            |                             |
| 24 Oct 2019    | 0.05 %           |                           |                            |                             |

### TRANSACTIONS

Please check all entries on this statement and promptly inform Westpac of any possible error or unauthorised transaction

| DATE     | TRANSACTION DESCRIPTION                   | DEBIT      | CREDIT     | BALANCE    |
|----------|---|------------|------------|------------|
| 30/09/19 | STATEMENT OPENING BALANCE                 |            |            | 250.20     |
| 04/10/19 | Deposit Online 2993707 Tfr Westpac esa    |            |            |            |
|          | Funds Transfer                            |            | 220,000.00 | 220,250.20 |
| 04/10/19 | Withdrawal Online 1904170 Tfr Westpac esa |            |            |            |
|          | Funds Transfer                            | 220,000.00 |            | 250.20     |
| 30/10/19 | Deposit Online 2403430 Tfr Westpac esa    |            | 38,000.00  | 38,250.20  |
| 30/10/19 | Withdrawal-Osko Payment 1463156 City of   |            |            |            |
|          | Armadale Municipal Fund Reference 965-17  | 38,000.00  |            | 250.20     |
| 31/10/19 | Interest Paid                             |            | 0.01       | 250.21     |



#### TRANSACTIONS

| Please check all entries on this statement and promptly inform Westpac of any possible error or unauthorised transaction |                         |       |        |         |  |
|--|-------------------------|-------|--------|---------|--|
| DATE   | TRANSACTION DESCRIPTION | DEBIT | CREDIT | BALANCE |  |

#### **CLOSING BALANCE** 31/10/19

250.21

#### **CONVENIENCE AT YOUR FINGERTIPS**

Use Online, Mobile or Tablet Banking to pay bills, transfer funds, check your account balances and much more

#### TRANSACTION FEE SUMMARY

To reconcile your Transaction Fee Summary you may need to refer to transactions listed on your previous statement(s).

Fee(s) charged to account 036-231 49-9544 Transaction fee(s) period 01 SEP 2019 to 30 SEP 2019

| Tota | al  |
|------|-----|
| \$0. | .00 |

#### **MORE INFORMATION**

Further information in relation to your account, including details of product benefits and applicable fees and charges, is available on request. That information is also contained in the Product Disclosure Statement (PDS) or other disclosure document for your account. For a copy of that document, or if you have any other enquiries, you can call Telephone Banking on 132 032 from Australia or +61 2 9293 9270 from overseas.

The above Closing Balance amount may not be the same as the balance payable to you on closure of your account (the 'termination value'). Details of the termination value can be obtained by calling Telephone Banking on the numbers quoted above. Further information on how to close accounts, including calculation of the termination value, is contained in the Product Disclosure Statement (PDS) booklet or other disclosure document for your account.

We have an internal process for handling and resolving any problem you may have with, or complaints relating to, your account or this product. Information about this process can be found in the Product Disclosure Statement (PDS) or other disclosure document for your account, or you can contact us on 1300 130 467.

Westpac Live



Find out about Online Banking at westpac.com.au/westpaclive **Telephone Banking** 

Call us on 132 032

+61 2 9293 9270 if overseas





Local Branch



Find branches and ATMs at westpac.com.au/locateus

#### THANK YOU FOR BANKING WITH WESTPAC



Statement Period 31 October 2019 - 29 November 2019

#### Westpac DIY Super Working Account

Account Name MR RAPHAEL CHARLES MAGUIRE & MRS ELIZABETH MARY TYSOE AS TRUSTEE FOR THE RAPHAEL CHARLES MAGUIRE SUPER FUND

| Customer ID<br>9185 5493<br>8292 1525 | MAGUIRE, RAPHAEL<br>CHARLES<br>TYSOE, ELIZABETH MARY |
|---------------------------------------|--|
| <sup>вѕв</sup><br>036-231             | Account Number 499 544                               |
| Opening Balance                       | + \$250.21   |
| Total Credits                         | + \$0.00   |
| Total Debits                          | - \$0.00   |
| Closing Balance                       | + \$250.21   |

#### **INTEREST RATES (PER ANNUM) ON CREDIT BALANCES**

| Effective Date | \$0<br>to \$9999 | Over \$9999<br>to \$49999 | Over \$49999<br>to \$99999 | Over \$99999<br>to \$499999 |
|----------------|------------------|---------------------------|----------------------------|-----------------------------|
| 24 Oct 2019    | 0.05 %           | 0.05 %                    | 0.05 %                     | 0.05 %                      |
| Effective Date | Over<br>\$499999 |                           |                            |                             |
| 24 Oct 2019    | 0.05 %           |                           |                            |                             |

#### TRANSACTIONS

Please check all entries on this statement and promptly inform Westpac of any possible error or unauthorised transactionDATETRANSACTION DESCRIPTIONDEBITCREDITBALANCE31/10/19STATEMENT OPENING BALANCE250.2129/11/19CLOSING BALANCE250.21

#### **CONVENIENCE AT YOUR FINGERTIPS**

Use Online, Mobile or Tablet Banking to pay bills, transfer funds, check your account balances and much more



#### TRANSACTION FEE SUMMARY

To reconcile your Transaction Fee Summary you may need to refer to transactions listed on your previous statement(s).

Fee(s) charged to account 036-231 49-9544 Transaction fee(s) period 01 OCT 2019 to 31 OCT 2019



#### **MORE INFORMATION**

Further information in relation to your account, including details of product benefits and applicable fees and charges, is available on request. That information is also contained in the Product Disclosure Statement (PDS) or other disclosure document for your account. For a copy of that document, or if you have any other enquiries, you can call Telephone Banking on 132 032 from Australia or +61 2 9293 9270 from overseas.

The above Closing Balance amount may not be the same as the balance payable to you on closure of your account (the 'termination value'). Details of the termination value can be obtained by calling Telephone Banking on the numbers quoted above. Further information on how to close accounts, including calculation of the termination value, is contained in the Product Disclosure Statement (PDS) booklet or other disclosure document for your account.

We have an internal process for handling and resolving any problem you may have with, or complaints relating to, your account or this product. Information about this process can be found in the Product Disclosure Statement (PDS) or other disclosure document for your account, or you can contact us on 1300 130 467.

#### Westpac Live

**Telephone Banking** 

Local Branch



Find out about Online Banking at westpac.com.au/westpaclive



Call us on 132 032 +61 2 9293 9270 if overseas



Find branches and ATMs at westpac.com.au/locateus

#### THANK YOU FOR BANKING WITH WESTPAC



Statement Period 29 November 2019 - 31 December 2019

#### Westpac DIY Super Working Account

Account Name MR RAPHAEL CHARLES MAGUIRE & MRS ELIZABETH MARY TYSOE AS TRUSTEE FOR THE RAPHAEL CHARLES MAGUIRE SUPER FUND

Customer ID 9185 5493 MAGUIRE, RAPHAEL **CHARLES** 8292 1525 TYSOE, ELIZABETH MARY BSB Account Number 036-231 499 544 **Opening Balance** + \$250.21 **Total Credits** + \$95,983.78 **Total Debits** - \$91,000.00 **Closing Balance** + \$5,233.99

#### **INTEREST RATES (PER ANNUM) ON CREDIT BALANCES**

| Effective Date | \$0<br>to \$9999 | Over \$9999<br>to \$49999 | Over \$49999<br>to \$99999 | Over \$99999<br>to \$499999 |
|----------------|------------------|---------------------------|----------------------------|-----------------------------|
| 24 Oct 2019    | 0.05 %           | 0.05 %                    | 0.05 %                     | 0.05 %                      |
| Effective Date | Over<br>\$499999 |                           |                            |                             |
| 24 Oct 2019    | 0.05 %           |                           |                            |                             |

#### TRANSACTIONS

Please check all entries on this statement and promptly inform Westpac of any possible error or unauthorised transaction

| DATE     | TRANSACTION DESCRIPTION                   | DEBIT     | CREDIT    | BALANCE   |
|----------|---|-----------|-----------|-----------|
| 29/11/19 | STATEMENT OPENING BALANCE                 |           |           | 250.21    |
| 18/12/19 | Deposit Private Bank Sydney NSW           |           | 90,983.10 | 91,233.31 |
| 23/12/19 | Withdrawal Online 1331386 Tfr Westpac Cas |           |           |           |
|          | Pension Payment                           | 80,000.00 |           | 11,233.31 |
| 23/12/19 | Withdrawal Online 1377538 Tfr Westpac esa | 6,000.00  |           | 5,233.31  |
| 30/12/19 | Withdrawal Online 1869691 Tfr Westpac esa |           |           |           |
|          | Funds Transfer                            | 5,000.00  |           | 233.31    |
| 31/12/19 | Interest Paid                             |           | 0.68      | 233.99    |
| 31/12/19 | Deposit Online 2771812 Tfr Westpac esa    |           | 5,000.00  | 5,233.99  |
| 31/12/19 | CLOSING BALANCE                           |           |           | 5,233.99  |



#### **CONVENIENCE AT YOUR FINGERTIPS**

Use Online, Mobile or Tablet Banking to pay bills, transfer funds, check your account balances and much more

#### **TRANSACTION FEE SUMMARY**

To reconcile your Transaction Fee Summary you may need to refer to transactions listed on your previous statement(s).

Fee(s) charged to account 036-231 49-9544 Transaction fee(s) period 01 NOV 2019 to 30 NOV 2019

Total \$0.00

#### **MORE INFORMATION**

Further information in relation to your account, including details of product benefits and applicable fees and charges, is available on request. That information is also contained in the Product Disclosure Statement (PDS) or other disclosure document for your account. For a copy of that document, or if you have any other enquiries, you can call Telephone Banking on 132 032 from Australia or +61 2 9293 9270 from overseas.

The above Closing Balance amount may not be the same as the balance payable to you on closure of your account (the 'termination value'). Details of the termination value can be obtained by calling Telephone Banking on the numbers quoted above. Further information on how to close accounts, including calculation of the termination value, is contained in the Product Disclosure Statement (PDS) booklet or other disclosure document for your account.

We have an internal process for handling and resolving any problem you may have with, or complaints relating to, your account or this product. Information about this process can be found in the Product Disclosure Statement (PDS) or other disclosure document for your account, or you can contact us on 1300 130 467.

#### Westpac Live



**Telephone Banking** 



Call us on 132 032 +61 2 9293 9270 if overseas



Local Branch

Find branches and ATMs at westpac.com.au/locateus

#### THANK YOU FOR BANKING WITH WESTPAC



Statement Period 31 December 2019 - 31 January 2020

#### Westpac DIY Super Working Account

Account Name MR RAPHAEL CHARLES MAGUIRE & MRS ELIZABETH MARY TYSOE AS TRUSTEE FOR THE RAPHAEL CHARLES MAGUIRE SUPER FUND

| Customer ID<br>9185 5493<br>8292 1525 | MAGUIRE, RAPHAEL<br>CHARLES<br>TYSOE, ELIZABETH MARY |
|---------------------------------------|--|
| <sup>BSB</sup><br>036-231             | Account Number 499 544                               |
| Opening Balance                       | + \$5,233.99   |
| Total Credits                         | + \$13,300.13  |
| Total Debits                          | - \$18,252.94  |
| Closing Balance                       | + \$281.18   |

#### INTEREST RATES (PER ANNUM) ON CREDIT BALANCES

| Effective Date | \$0<br>to \$9999 | Over \$9999<br>to \$49999 | Over \$49999<br>to \$99999 | Over \$99999<br>to \$499999 |
|----------------|------------------|---------------------------|----------------------------|-----------------------------|
| 24 Oct 2019    | 0.05 %           | 0.05 %                    | 0.05 %                     | 0.05 %                      |
| Effective Date | Over<br>\$499999 |                           |                            |                             |
| 24 Oct 2019    | 0.05 %           |                           |                            |                             |

#### TRANSACTIONS

Please check all entries on this statement and promptly inform Westpac of any possible error or unauthorised transaction

| DATE     | TRANSACTION DESCRIPTION                       | DEBIT    | CREDIT    | BALANCE   |
|----------|---|----------|-----------|-----------|
| 31/12/19 | STATEMENT OPENING BALANCE                     |          |           | 5,233.99  |
| 13/01/20 | Deposit Online 2283188 Tfr Westpac esa        |          | 2,300.00  | 7,533.99  |
| 13/01/20 | Withdrawal-Osko Payment 1208981 Wealth        |          |           |           |
|          | Safe Accounting Inv-2949 - Mora Wealth        | 2,211.00 |           | 5,322.99  |
| 13/01/20 | Withdrawal-Osko Payment 1237197 My House      |          |           |           |
|          | Property Settlements Trust Landgate           |          |           |           |
|          | Application Fees                              | 934.57   |           | 4,388.42  |
| 14/01/20 | Withdrawal-Osko Payment 1474454 My House      |          |           |           |
|          | Property Settlements Trust Landgate fees addi | 174.70   |           | 4,213.72  |
| 20/01/20 | Deposit Online 2947599 Tfr Westpac esa        |          | 11,000.00 | 15,213.72 |



#### TRANSACTIONS

| Please check all entries on this statement and promptly inform Westpac of any possible error or unauthorised transaction |   |           |        |          |
|--|---|-----------|--------|----------|
| DATE   | TRANSACTION DESCRIPTION                   | DEBIT     | CREDIT | BALANCE  |
| 20/01/20   | Withdrawal Online 1908748 Tfr Westpac Cho |           |        |          |
|  | Inv0031 Part 2                            | 10,771.37 |        | 4,442.35 |
| 20/01/20   | Withdrawal Online 8914713 Bpay Osr -WA -  |           |        |          |
|  | Roleyfy20 Landtax                         | 4,161.30  |        | 281.05   |
| 31/01/20   | Interest Paid                             |           | 0.13   | 281.18   |
| 31/01/20   | CLOSING BALANCE                           |           |        | 281.18   |

#### CONVENIENCE AT YOUR FINGERTIPS

Use Online, Mobile or Tablet Banking to pay bills, transfer funds, check your account balances and much more

#### TRANSACTION FEE SUMMARY

To reconcile your Transaction Fee Summary you may need to refer to transactions listed on your previous statement(s).

Fee(s) charged to account 036-231 49-9544 Transaction fee(s) period 01 DEC 2019 to 31 DEC 2019

| Total<br>\$0.00 |  |
|-----------------|--|
|                 |  |



#### **MORE INFORMATION**

Further information in relation to your account, including details of product benefits and applicable fees and charges, is available on request. That information is also contained in the Product Disclosure Statement (PDS) or other disclosure document for your account. For a copy of that document, or if you have any other enquiries, you can call Telephone Banking on 132 032 from Australia or +61 2 9293 9270 from overseas.

The above Closing Balance amount may not be the same as the balance payable to you on closure of your account (the 'termination value'). Details of the termination value can be obtained by calling Telephone Banking on the numbers quoted above. Further information on how to close accounts, including calculation of the termination value, is contained in the Product Disclosure Statement (PDS) booklet or other disclosure document for your account.

We have an internal process for handling and resolving any problem you may have with, or complaints relating to, your account or this product. Information about this process can be found in the Product Disclosure Statement (PDS) or other disclosure document for your account, or you can contact us on 1300 130 467.

Westpac Live

**Telephone Banking** 

Local Branch



Find out about Online Banking at westpac.com.au/westpaclive





Find branches and ATMs at westpac.com.au/locateus

#### THANK YOU FOR BANKING WITH WESTPAC



Statement Period 31 January 2020 - 28 February 2020

#### Westpac DIY Super Working Account

Account Name MR RAPHAEL CHARLES MAGUIRE & MRS ELIZABETH MARY TYSOE AS TRUSTEE FOR THE RAPHAEL CHARLES MAGUIRE SUPER FUND

| Customer ID<br>9185 5493<br>8292 1525<br>BSB<br>036-231 | MAGUIRE, RAPHAEL<br>CHARLES<br>TYSOE, ELIZABETH MARY<br>Account Number<br>499 544 |
|---|---|
| Opening Balance   | e + \$281.18  |
| Total Credits   | + \$10,115.06   |
| Total Debits  | - \$10,160.63   |
| Closing Balance   | + \$235.61  |

#### INTEREST RATES (PER ANNUM) ON CREDIT BALANCES

| Effective Date | \$0<br>to \$9999 | Over \$9999<br>to \$49999 | Over \$49999<br>to \$99999 | Over \$99999<br>to \$499999 |
|----------------|------------------|---------------------------|----------------------------|-----------------------------|
| 24 Oct 2019    | 0.05 %           | 0.05 %                    | 0.05 %                     | 0.05 %                      |
| Effective Date | Over<br>\$499999 |                           |                            |                             |
| 24 Oct 2019    | 0.05 %           |                           |                            |                             |

#### TRANSACTIONS

Please check all entries on this statement and promptly inform Westpac of any possible error or unauthorised transaction

| DATE     | TRANSACTION DESCRIPTION                     | DEBIT     | CREDIT    | BALANCE   |
|----------|---|-----------|-----------|-----------|
| 31/01/20 | STATEMENT OPENING BALANCE                   |           |           | 281.18    |
| 10/02/20 | Deposit Ato Ato007000011688486              |           | 10,115.00 | 10,396.18 |
| 14/02/20 | Withdrawal Online 1970425 Tfr Westpac esa   |           |           |           |
|          | Funds Transfer                              | 10,000.00 |           | 396.18    |
| 24/02/20 | Withdrawal-Osko Payment 1055472 My House    |           |           |           |
|          | Property Settlements Trust As per statement |           |           |           |
|          | 8433 Robin Glades Subdivision Fees          | 160.63    |           | 235.55    |
| 28/02/20 | Interest Paid                               |           | 0.06      | 235.61    |
| 28/02/20 | CLOSING BALANCE                             |           |           | 235.61    |



### **CONVENIENCE AT YOUR FINGERTIPS**

Use Online, Mobile or Tablet Banking to pay bills, transfer funds, check your account balances and much more

### **TRANSACTION FEE SUMMARY**

To reconcile your Transaction Fee Summary you may need to refer to transactions listed on your previous statement(s).

Fee(s) charged to account 036-231 49-9544 Transaction fee(s) period 01 JAN 2020 to 31 JAN 2020

Total \$0.00

# MORE INFORMATION

Further information in relation to your account, including details of product benefits and applicable fees and charges, is available on request. That information is also contained in the Product Disclosure Statement (PDS) or other disclosure document for your account. For a copy of that document, or if you have any other enquiries, you can call Telephone Banking on 132 032 from Australia or +61 2 9293 9270 from overseas.

The above Closing Balance amount may not be the same as the balance payable to you on closure of your account (the 'termination value'). Details of the termination value can be obtained by calling Telephone Banking on the numbers quoted above. Further information on how to close accounts, including calculation of the termination value, is contained in the Product Disclosure Statement (PDS) booklet or other disclosure document for your account.

We have an internal process for handling and resolving any problem you may have with, or complaints relating to, your account or this product. Information about this process can be found in the Product Disclosure Statement (PDS) or other disclosure document for your account, or you can contact us on 1300 130 467.

### Westpac Live



Telephone Banking



Call us on 132 032 +61 2 9293 9270 if overseas



Local Branch

Find branches and ATMs at westpac.com.au/locateus



Statement Period 28 February 2020 - 31 March 2020

# Westpac DIY Super Working Account

Account Name MR RAPHAEL CHARLES MAGUIRE & MRS ELIZABETH MARY TYSOE AS TRUSTEE FOR THE RAPHAEL CHARLES MAGUIRE SUPER FUND

Customer ID 9185 5493 MAGUIRE, RAPHAEL **CHARLES** 8292 1525 TYSOE, ELIZABETH MARY BSB Account Number 036-231 499 544 **Opening Balance** + \$235.61 **Total Credits** + \$90,261.06 **Total Debits** - \$88,617.16 **Closing Balance** + \$1,879.51

### **INTEREST RATES (PER ANNUM) ON CREDIT BALANCES**

| Effective Date | \$0<br>to \$9999 | Over \$9999<br>to \$49999 | Over \$49999<br>to \$99999 | Over \$99999<br>to \$499999 |
|----------------|------------------|---------------------------|----------------------------|-----------------------------|
| 24 Oct 2019    | 0.05 %           | 0.05 %                    | 0.05 %                     | 0.05 %                      |
| 17 Mar 2020    | 0.01 %           | 0.01 %                    | 0.01 %                     | 0.01 %                      |
| Effective Date | Over<br>\$499999 |                           |                            |                             |
| 24 Oct 2019    | 0.05 %           |                           |                            |                             |
| 17 Mar 2020    | 0.02 %           |                           |                            |                             |

# TRANSACTIONS

Please check all entries on this statement and promptly inform Westpac of any possible error or unauthorised transaction

| DATE     | TRANSACTION DESCRIPTION                    | DEBIT     | CREDIT    | BALANCE   |
|----------|--|-----------|-----------|-----------|
| 28/02/20 | STATEMENT OPENING BALANCE                  |           |           | 235.61    |
| 03/03/20 | Deposit Online 2738769 Tfr Westpac esa     |           | 260.00    | 495.61    |
| 03/03/20 | Withdrawal Online 0451301 Bpay Tax Office  |           |           |           |
|          | Fy20-7114654234659                         | 259.00    |           | 236.61    |
| 09/03/20 | Deposit Online 2163180 Tfr Westpac esa     |           |           |           |
|          | Funds Transfer                             |           | 90,000.00 | 90,236.61 |
| 11/03/20 | Payment By Authority To Westpac Securiti B |           |           |           |
|          | Wpl 31282178-00                            | 21,960.68 |           | 68,275.93 |
|          |  |           |           |           |



### TRANSACTIONS

| Plea     | Please check all entries on this statement and promptly inform Westpac of any possible error or unauthorised transaction |           |        |           |  |
|----------|--|-----------|--------|-----------|--|
| DATE     | TRANSACTION DESCRIPTION  | DEBIT     | CREDIT | BALANCE   |  |
| 17/03/20 | Payment By Authority To Westpac Securiti B   |           |        |           |  |
|          | WBC 31383252-00  | 1,397.48  |        | 66,878.45 |  |
| 31/03/20 | Interest Paid  |           | 1.06   | 66,879.51 |  |
| 31/03/20 | Withdrawal Online 1230535 Tfr Westpac esa  |           |        |           |  |
|          | Funds Transfer   | 65,000.00 |        | 1,879.51  |  |
| 31/03/20 | CLOSING BALANCE  |           |        | 1,879.51  |  |

## **CONVENIENCE AT YOUR FINGERTIPS**

Use Online, Mobile or Tablet Banking to pay bills, transfer funds, check your account balances and much more

# TRANSACTION FEE SUMMARY

To reconcile your Transaction Fee Summary you may need to refer to transactions listed on your previous statement(s).

Fee(s) charged to account 036-231 49-9544 Transaction fee(s) period 01 FEB 2020 to 29 FEB 2020

| Total<br>\$0.00 |
|-----------------|
|-----------------|



# **MORE INFORMATION**

Further information in relation to your account, including details of product benefits and applicable fees and charges, is available on request. That information is also contained in the Product Disclosure Statement (PDS) or other disclosure document for your account. For a copy of that document, or if you have any other enquiries, you can call Telephone Banking on 132 032 from Australia or +61 2 9293 9270 from overseas.

The above Closing Balance amount may not be the same as the balance payable to you on closure of your account (the 'termination value'). Details of the termination value can be obtained by calling Telephone Banking on the numbers quoted above. Further information on how to close accounts, including calculation of the termination value, is contained in the Product Disclosure Statement (PDS) booklet or other disclosure document for your account.

We have an internal process for handling and resolving any problem you may have with, or complaints relating to, your account or this product. Information about this process can be found in the Product Disclosure Statement (PDS) or other disclosure document for your account, or you can contact us on 1300 130 467.

Westpac Live

**Telephone Banking** 

Local Branch



Find out about Online Banking at westpac.com.au/westpaclive





Find branches and ATMs at westpac.com.au/locateus



Statement Period 31 March 2020 - 30 April 2020

# Westpac DIY Super Working Account

Account Name MR RAPHAEL CHARLES MAGUIRE & MRS ELIZABETH MARY TYSOE AS TRUSTEE FOR THE RAPHAEL CHARLES MAGUIRE SUPER FUND

Customer ID 9185 5493 MAGUIRE, RAPHAEL CHARLES 8292 1525 TYSOE, ELIZABETH MARY BSB Account Number 036-231 499 544 **Opening Balance** + \$1,879.51 **Total Credits** + \$268,812.25 **Total Debits** - \$270,000.00 **Closing Balance** + \$691.76

## **INTEREST RATES (PER ANNUM) ON CREDIT BALANCES**

| Effective Date | \$0<br>to \$9999 | Over \$9999<br>to \$49999 | Over \$49999<br>to \$99999 | Over \$99999<br>to \$499999 |
|----------------|------------------|---------------------------|----------------------------|-----------------------------|
| 17 Mar 2020    | 0.01 %           | 0.01 %                    | 0.01 %                     | 0.01 %                      |
| Effective Date | Over<br>\$499999 |                           |                            |                             |
| 17 Mar 2020    | 0.02 %           |                           |                            |                             |

## TRANSACTIONS

Please check all entries on this statement and promptly inform Westpac of any possible error or unauthorised transaction

| DATE     | TRANSACTION DESCRIPTION                    | DEBIT      | CREDIT     | BALANCE    |
|----------|--|------------|------------|------------|
| 31/03/20 | STATEMENT OPENING BALANCE                  |            |            | 1,879.51   |
| 07/04/20 | Deposit Westpac Securiti S Wpl 31710543-00 |            | 10,085.05  | 11,964.56  |
| 14/04/20 | Electronic Property Settlement             |            |            |            |
|          | Lot3Robinrdroleyst Pexa204165394D07F01     |            | 258,727.10 | 270,691.66 |
| 15/04/20 | Withdrawal Online 1155564 Tfr Westpac esa  |            |            |            |
|          | Funds Transfer                             | 270,000.00 |            | 691.66     |
| 30/04/20 | Interest Paid                              |            | 0.10       | 691.76     |
| 30/04/20 | CLOSING BALANCE                            |            |            | 691.76     |

## **CONVENIENCE AT YOUR FINGERTIPS**



To reconcile your Transaction Fee Summary you may need to refer to transactions listed on your previous statement(s).

Fee(s) charged to account 036-231 49-9544 Transaction fee(s) period 01 MAR 2020 to 31 MAR 2020



### **MORE INFORMATION**

Further information in relation to your account, including details of product benefits and applicable fees and charges, is available on request. That information is also contained in the Product Disclosure Statement (PDS) or other disclosure document for your account. For a copy of that document, or if you have any other enquiries, you can call Telephone Banking on 132 032 from Australia or +61 2 9293 9270 from overseas.

The above Closing Balance amount may not be the same as the balance payable to you on closure of your account (the 'termination value'). Details of the termination value can be obtained by calling Telephone Banking on the numbers quoted above. Further information on how to close accounts, including calculation of the termination value, is contained in the Product Disclosure Statement (PDS) booklet or other disclosure document for your account.

We have an internal process for handling and resolving any problem you may have with, or complaints relating to, your account or this product. Information about this process can be found in the Product Disclosure Statement (PDS) or other disclosure document for your account, or you can contact us on 1300 130 467.

### Westpac Live

**Telephone Banking** 

Local Branch



Find out about Online Banking at westpac.com.au/westpaclive



Call us on 132 032 +61 2 9293 9270 if overseas



Find branches and ATMs at westpac.com.au/locateus



Statement Period 30 April 2020 - 29 May 2020

# Westpac DIY Super Working Account

Account Name MR RAPHAEL CHARLES MAGUIRE & MRS ELIZABETH MARY TYSOE AS TRUSTEE FOR THE RAPHAEL CHARLES MAGUIRE SUPER FUND

Customer ID 9185 5493 MAGUIRE, RAPHAEL CHARLES 8292 1525 TYSOE, ELIZABETH MARY BSB Account Number 036-231 499 544 **Opening Balance** + \$691.76 **Total Credits** + \$36,222.00 **Total Debits** - \$34,950.00 **Closing Balance** + \$1,963.76

## INTEREST RATES (PER ANNUM) ON CREDIT BALANCES

| Effective Date | \$0<br>to \$9999 | Over \$9999<br>to \$49999 | Over \$49999<br>to \$99999 | Over \$99999<br>to \$499999 |
|----------------|------------------|---------------------------|----------------------------|-----------------------------|
| 17 Mar 2020    | 0.01 %           | 0.01 %                    | 0.01 %                     | 0.01 %                      |
| Effective Date | Over<br>\$499999 |                           |                            |                             |
| 17 Mar 2020    | 0.02 %           |                           |                            |                             |

### TRANSACTIONS

Please check all entries on this statement and promptly inform Westpac of any possible error or unauthorised transaction

| DATE                        | TRANSACTION DESCRIPTION   | DEBIT     | CREDIT    | BALANCE                     |
|-----------------------------|---|-----------|-----------|-----------------------------|
| 30/04/20                    | STATEMENT OPENING BALANCE   |           |           | 691.76                      |
| 13/05/20                    | Deposit Online 2176291 Tfr Westpac esa  |           | 5,000.00  | 5,691.76                    |
| 13/05/20                    | Withdrawal-Osko Payment 1195303 Peard &<br>Associates Sales Trust Acco Robin Glades |           |           |                             |
|                             | Marketing Charges Listing Ref 11364   | 4,950.00  |           | 741.76                      |
| 19/05/20                    | Deposit Online 2217369 Tfr Westpac esa Nab  |           |           |                             |
|                             | Share Issue   |           | 30,000.00 | 30,741.76                   |
| 19/05/20                    | Withdrawal Online 2487659 Bpay Nab Spp Nab  |           |           |                             |
|                             | Share Issue   | 30,000.00 |           | 741.76                      |
| 21/05/20<br><b>29/05/20</b> | Deposit Ato Ato003000012287259<br>CLOSING BALANCE                                   |           | 1,222.00  | 1,963.76<br><b>1,963.76</b> |



### **CONVENIENCE AT YOUR FINGERTIPS**

Use Online, Mobile or Tablet Banking to pay bills, transfer funds, check your account balances and much more

### **TRANSACTION FEE SUMMARY**

To reconcile your Transaction Fee Summary you may need to refer to transactions listed on your previous statement(s).

Fee(s) charged to account 036-231 49-9544 Transaction fee(s) period 01 APR 2020 to 30 APR 2020

Total \$0.00

# **MORE INFORMATION**

Further information in relation to your account, including details of product benefits and applicable fees and charges, is available on request. That information is also contained in the Product Disclosure Statement (PDS) or other disclosure document for your account. For a copy of that document, or if you have any other enquiries, you can call Telephone Banking on 132 032 from Australia or +61 2 9293 9270 from overseas.

The above Closing Balance amount may not be the same as the balance payable to you on closure of your account (the 'termination value'). Details of the termination value can be obtained by calling Telephone Banking on the numbers quoted above. Further information on how to close accounts, including calculation of the termination value, is contained in the Product Disclosure Statement (PDS) booklet or other disclosure document for your account.

We have an internal process for handling and resolving any problem you may have with, or complaints relating to, your account or this product. Information about this process can be found in the Product Disclosure Statement (PDS) or other disclosure document for your account, or you can contact us on 1300 130 467.

### Westpac Live



Telephone Banking



Call us on 132 032 +61 2 9293 9270 if overseas



Local Branch

Find branches and ATMs at westpac.com.au/locateus



Statement Period 29 May 2020 - 30 June 2020

# Westpac DIY Super Working Account

Account Name MR RAPHAEL CHARLES MAGUIRE & MRS ELIZABETH MARY TYSOE AS TRUSTEE FOR THE RAPHAEL CHARLES MAGUIRE SUPER FUND

| Customer ID<br>9185 5493<br>8292 1525 | MAGUIRE, RAPHAEL<br>CHARLES<br>TYSOE, ELIZABETH MARY |
|---------------------------------------|--|
| <sup>BSB</sup><br>036-231             | Account Number<br>499 544                            |
| Opening Balance                       | e + \$1,963.76                                       |
| Total Credits                         | + \$0.01   |
| Total Debits                          | - \$1,380.00   |
| Closing Balance                       | + \$583.77   |

# INTEREST RATES (PER ANNUM) ON CREDIT BALANCES

| Effective Date | \$0<br>to \$9999 | Over \$9999<br>to \$49999 | Over \$49999<br>to \$99999 | Over \$99999<br>to \$499999 |
|----------------|------------------|---------------------------|----------------------------|-----------------------------|
| 17 Mar 2020    | 0.01 %           | 0.01 %                    | 0.01 %                     | 0.01 %                      |
| Effective Date | Over<br>\$499999 |                           |                            |                             |
| 17 Mar 2020    | 0.02 %           |                           |                            |                             |

### TRANSACTIONS

Please check all entries on this statement and promptly inform Westpac of any possible error or unauthorised transaction

| TRANSACTION DESCRIPTION                   | DEBIT   | CREDIT  | BALANCE  |
|---|---|---|--|
| STATEMENT OPENING BALANCE                 |   |   | 1,963.76   |
| Withdrawal Online 1090788 Tfr Westpac esa |   |   |  |
| Funds Transfer                            | 1,380.00  |   | 583.76   |
| Interest Paid                             |   | 0.01  | 583.77   |
| CLOSING BALANCE                           |   |   | 583.77   |
|   | STATEMENT OPENING BALANCE<br>Withdrawal Online 1090788 Tfr Westpac esa<br>Funds Transfer<br>Interest Paid | STATEMENT OPENING BALANCE         Withdrawal Online 1090788 Tfr Westpac esa         Funds Transfer       1,380.00         Interest Paid | STATEMENT OPENING BALANCE       Vithdrawal Online 1090788 Tfr Westpac esa         Funds Transfer       1,380.00         Interest Paid       0.01 |

### **CONVENIENCE AT YOUR FINGERTIPS**



To reconcile your Transaction Fee Summary you may need to refer to transactions listed on your previous statement(s).

Fee(s) charged to account 036-231 49-9544 Transaction fee(s) period 01 MAY 2020 to 31 MAY 2020



### **MORE INFORMATION**

Further information in relation to your account, including details of product benefits and applicable fees and charges, is available on request. That information is also contained in the Product Disclosure Statement (PDS) or other disclosure document for your account. For a copy of that document, or if you have any other enquiries, you can call Telephone Banking on 132 032 from Australia or +61 2 9293 9270 from overseas.

The above Closing Balance amount may not be the same as the balance payable to you on closure of your account (the 'termination value'). Details of the termination value can be obtained by calling Telephone Banking on the numbers quoted above. Further information on how to close accounts, including calculation of the termination value, is contained in the Product Disclosure Statement (PDS) booklet or other disclosure document for your account.

We have an internal process for handling and resolving any problem you may have with, or complaints relating to, your account or this product. Information about this process can be found in the Product Disclosure Statement (PDS) or other disclosure document for your account, or you can contact us on 1300 130 467.

### Westpac Live

**Telephone Banking** 

Local Branch



Find out about Online Banking at westpac.com.au/westpaclive



Call us on 132 032 +61 2 9293 9270 if overseas



Find branches and ATMs at westpac.com.au/locateus



Statement Period 30 June 2020 - 31 July 2020

# Westpac DIY Super Working Account

Account Name MR RAPHAEL CHARLES MAGUIRE & MRS ELIZABETH MARY TYSOE AS TRUSTEE FOR THE RAPHAEL CHARLES MAGUIRE SUPER FUND

| Customer ID<br>9185 5493<br>8292 1525 | MAGUIRE, RAPHAEL<br>CHARLES<br>TYSOE, ELIZABETH MARY |
|---------------------------------------|--|
| <sup>вѕв</sup><br>036-231             | Account Number<br>499 544                            |
| Opening Balance                       | + \$583.77   |
| Total Credits                         | + \$180.00   |
| Total Debits                          | - \$0.00   |
| Closing Balance                       | + \$763.77   |

# INTEREST RATES (PER ANNUM) ON CREDIT BALANCES

| Effective Date | \$0<br>to \$9999 | Over \$9999<br>to \$49999 | Over \$49999<br>to \$99999 | Over \$99999<br>to \$499999 |
|----------------|------------------|---------------------------|----------------------------|-----------------------------|
| 17 Mar 2020    | 0.01 %           | 0.01 %                    | 0.01 %                     | 0.01 %                      |
| Effective Date | Over<br>\$499999 |                           |                            |                             |
| 17 Mar 2020    | 0.02 %           |                           |                            |                             |

# TRANSACTIONS

Please check all entries on this statement and promptly inform Westpac of any possible error or unauthorised transaction

| DATE     | TRANSACTION DESCRIPTION          | DEBIT | CREDIT | BALANCE |
|----------|----------------------------------|-------|--------|---------|
| 30/06/20 | STATEMENT OPENING BALANCE        |       |        | 583.77  |
| 31/07/20 | Deposit Dividend Nab Replacement |       |        |         |
|          | Dv211/99992506                   |       | 180.00 | 763.77  |
| 31/07/20 | CLOSING BALANCE                  |       |        | 763.77  |

## **CONVENIENCE AT YOUR FINGERTIPS**



To reconcile your Transaction Fee Summary you may need to refer to transactions listed on your previous statement(s).

Fee(s) charged to account 036-231 49-9544 Transaction fee(s) period 01 JUN 2020 to 30 JUN 2020



### ANNUAL INFORMATION FOR THE PERIOD 1 JULY 2019 TO 30 JUNE 2020

For account: 6231/499544 Total interest credited

\$2.06

These details are provided for your records and taxation purposes

## **MORE INFORMATION**

Further information in relation to your account, including details of product benefits and applicable fees and charges, is available on request. That information is also contained in the Product Disclosure Statement (PDS) or other disclosure document for your account. For a copy of that document, or if you have any other enquiries, you can call Telephone Banking on 132 032 from Australia or +61 2 9293 9270 from overseas.

The above Closing Balance amount may not be the same as the balance payable to you on closure of your account (the 'termination value'). Details of the termination value can be obtained by calling Telephone Banking on the numbers quoted above. Further information on how to close accounts, including calculation of the termination value, is contained in the Product Disclosure Statement (PDS) booklet or other disclosure document for your account.

We have an internal process for handling and resolving any problem you may have with, or complaints relating to, your account or this product. Information about this process can be found in the Product Disclosure Statement (PDS) or other disclosure document for your account, or you can contact us on 1300 130 467.

### Westpac Live



Find out about Online Banking at westpac.com.au/westpaclive

**Telephone Banking** 

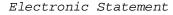
Call us on 132 032

+61 2 9293 9270 if overseas

Local Branch



Find branches and ATMs at westpac.com.au/locateus





Statement Period 28 June 2019 - 31 July 2019

# Westpac eSaver

Account Name MR RAPHAEL CHARLES MAGUIRE & MRS ELIZABETH MARY TYSOE AS TRUSTEE FOR THE RAPHAEL CHARLES MAGUIRE SUPER FUND

| Customer ID<br>9185 5493<br>8292 1525<br>BSB<br>036-231 | MAGUIRE, RAPHAEL<br>CHARLES<br>TYSOE, ELIZABETH MARY<br>Account Number<br>506 214 |
|---|---|
| Opening Balance   | + \$244,548.57  |
| Total Credits   | + \$110.74  |
| Total Debits  | - \$0.00  |
| Closing Balance   | + \$244 659 31  |

# INTEREST RATES (PER ANNUM) ON CREDIT BALANCES

| Effective Date | Over<br>\$0 |
|----------------|-------------|
| 21 Jun 2019    | 0.40 %      |
| 19 Jul 2019    | 0.25 %      |

## TRANSACTIONS

Please check all entries on this statement and promptly inform Westpac of any possible error or unauthorised transaction

| DATE     | TRANSACTION DESCRIPTION      | DEBIT | CREDIT | BALANCE    |
|----------|------------------------------|-------|--------|------------|
| 28/06/19 | STATEMENT OPENING BALANCE    |       |        | 244,548.57 |
| 31/07/19 | Interest Paid - Introductory |       | 34.37  | 244,582.94 |
| 31/07/19 | Interest Paid                |       | 76.37  | 244,659.31 |
| 31/07/19 | CLOSING BALANCE              |       |        | 244,659.31 |

## **CONVENIENCE AT YOUR FINGERTIPS**



To reconcile your Transaction Fee Summary you may need to refer to transactions listed on your previous statement(s).

Fee(s) charged to account 036-231 50-6214 Transaction fee(s) period 01 JUN 2019 to 30 JUN 2019



### ANNUAL INFORMATION FOR THE PERIOD 1 JULY 2018 TO 30 JUNE 2019

For account: 6231/506214 Total interest credited

\$2,568.65

These details are provided for your records and taxation purposes

## **MORE INFORMATION**

Further information in relation to your account, including details of product benefits and applicable fees and charges, is available on request. That information is also contained in the Product Disclosure Statement (PDS) or other disclosure document for your account. For a copy of that document, or if you have any other enquiries, you can call Telephone Banking on 132 032 from Australia or +61 2 9293 9270 from overseas.

The above Closing Balance amount may not be the same as the balance payable to you on closure of your account (the 'termination value'). Details of the termination value can be obtained by calling Telephone Banking on the numbers quoted above. Further information on how to close accounts, including calculation of the termination value, is contained in the Product Disclosure Statement (PDS) booklet or other disclosure document for your account.

We have an internal process for handling and resolving any problem you may have with, or complaints relating to, your account or this product. Information about this process can be found in the Product Disclosure Statement (PDS) or other disclosure document for your account, or you can contact us on 1300 130 467.

### Westpac Live



Find out about Online Banking at westpac.com.au/westpaclive

**Telephone Banking** 

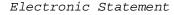
Call us on 132 032

+61 2 9293 9270 if overseas

Local Branch



Find branches and ATMs at westpac.com.au/locateus





Statement Period 31 July 2019 - 30 August 2019

# Westpac eSaver

Account Name MR RAPHAEL CHARLES MAGUIRE & MRS ELIZABETH MARY TYSOE AS TRUSTEE FOR THE RAPHAEL CHARLES MAGUIRE SUPER FUND Customer ID 9185 5493 MAGUIRE, RAPHAEL CHARLES 8292 1525 TYSOE, ELIZABETH MARY

вѕв 036-231

**Opening Balance** 

**Total Credits** 

Account Number

506 214

+ \$244,659.31

+ \$50.27

Total Debits - \$0.00

Closing Balance + \$244,709.58

## INTEREST RATES (PER ANNUM) ON CREDIT BALANCES

| Effective Date | Over<br>\$0 |
|----------------|-------------|
| 19 Jul 2019    | 0.25 %      |

### TRANSACTIONS

Please check all entries on this statement and promptly inform Westpac of any possible error or unauthorised transaction

| 30/08/19 | CLOSING BALANCE           |       |        | 244,709.58 |
|----------|---------------------------|-------|--------|------------|
| 30/08/19 | Interest Paid             |       | 50.27  | 244,709.58 |
| 31/07/19 | STATEMENT OPENING BALANCE |       |        | 244,659.31 |
| DATE     | TRANSACTION DESCRIPTION   | DEBIT | CREDIT | DALANCE    |

## **CONVENIENCE AT YOUR FINGERTIPS**



To reconcile your Transaction Fee Summary you may need to refer to transactions listed on your previous statement(s).

Fee(s) charged to account 036-231 50-6214 Transaction fee(s) period 01 JUL 2019 to 31 JUL 2019



### **MORE INFORMATION**

Further information in relation to your account, including details of product benefits and applicable fees and charges, is available on request. That information is also contained in the Product Disclosure Statement (PDS) or other disclosure document for your account. For a copy of that document, or if you have any other enquiries, you can call Telephone Banking on 132 032 from Australia or +61 2 9293 9270 from overseas.

The above Closing Balance amount may not be the same as the balance payable to you on closure of your account (the 'termination value'). Details of the termination value can be obtained by calling Telephone Banking on the numbers quoted above. Further information on how to close accounts, including calculation of the termination value, is contained in the Product Disclosure Statement (PDS) booklet or other disclosure document for your account.

We have an internal process for handling and resolving any problem you may have with, or complaints relating to, your account or this product. Information about this process can be found in the Product Disclosure Statement (PDS) or other disclosure document for your account, or you can contact us on 1300 130 467.

### Westpac Live

**Telephone Banking** 

Local Branch




Find out about Online Banking at westpac.com.au/westpaclive



Call us on 132 032 +61 2 9293 9270 if overseas



Find branches and ATMs at westpac.com.au/locateus





Statement Period 30 August 2019 - 30 September 2019

# Westpac eSaver

Account Name MR RAPHAEL CHARLES MAGUIRE & MRS ELIZABETH MARY TYSOE AS TRUSTEE FOR THE RAPHAEL CHARLES MAGUIRE SUPER FUND

| Customer ID<br>9185 5493<br>8292 1525<br>BSB<br>036-231 | MAGUIRE, RAPHAEL<br>CHARLES<br>TYSOE, ELIZABETH MARY<br>Account Number<br>506 214 |
|---|---|
| Opening Balance   | e + \$244,709.58  |
| Total Credits   | + \$51.95   |
| Total Debits  | - \$0.00  |
| Closing Balance   | + \$244,761.53  |

# INTEREST RATES (PER ANNUM) ON CREDIT BALANCES

| Effective Date | Over<br>\$0 |
|----------------|-------------|
| 19 Jul 2019    | 0.25 %      |

### TRANSACTIONS

Please check all entries on this statement and promptly inform Westpac of any possible error or unauthorised transaction

 DATE
 DEBIT
 CREDIT
 BALANCE

| 30/09/19 | CLOSING BALANCE           |       |        | 244,761.53 |
|----------|---------------------------|-------|--------|------------|
| 30/09/19 | Interest Paid             |       | 51.95  | 244,761.53 |
| 30/08/19 | STATEMENT OPENING BALANCE |       |        | 244,709.58 |
| DATE     | TRANSACTION DESCRIPTION   | DEBIT | GREDIT | DALANCE    |

## **CONVENIENCE AT YOUR FINGERTIPS**



To reconcile your Transaction Fee Summary you may need to refer to transactions listed on your previous statement(s).

Fee(s) charged to account 036-231 50-6214 Transaction fee(s) period 01 AUG 2019 to 31 AUG 2019



### **MORE INFORMATION**

Further information in relation to your account, including details of product benefits and applicable fees and charges, is available on request. That information is also contained in the Product Disclosure Statement (PDS) or other disclosure document for your account. For a copy of that document, or if you have any other enquiries, you can call Telephone Banking on 132 032 from Australia or +61 2 9293 9270 from overseas.

The above Closing Balance amount may not be the same as the balance payable to you on closure of your account (the 'termination value'). Details of the termination value can be obtained by calling Telephone Banking on the numbers quoted above. Further information on how to close accounts, including calculation of the termination value, is contained in the Product Disclosure Statement (PDS) booklet or other disclosure document for your account.

We have an internal process for handling and resolving any problem you may have with, or complaints relating to, your account or this product. Information about this process can be found in the Product Disclosure Statement (PDS) or other disclosure document for your account, or you can contact us on 1300 130 467.

### Westpac Live

**Telephone Banking** 

Local Branch




Find out about Online Banking at westpac.com.au/westpaclive



Call us on 132 032 +61 2 9293 9270 if overseas

Find branches and ATMs at westpac.com.au/locateus





Statement Period 30 September 2019 - 31 October 2019

# Westpac eSaver

Account Name MR RAPHAEL CHARLES MAGUIRE & MRS ELIZABETH MARY TYSOE AS TRUSTEE FOR THE RAPHAEL CHARLES MAGUIRE SUPER FUND

Customer ID 9185 5493 MAGUIRE, RAPHAEL **CHARLES** 8292 1525 TYSOE, ELIZABETH MARY BSB Account Number 036-231 506 214 **Opening Balance** + \$244,761.53 **Total Credits** + \$220,046.73 **Total Debits** - \$258,000.00

**Closing Balance** 

----

## + \$206,808.26

## **INTEREST RATES (PER ANNUM) ON CREDIT BALANCES**

| Effective Date | Over<br>\$0 |
|----------------|-------------|
| 19 Jul 2019    | 0.25 %      |
| 16 Oct 2019    | 0.20 %      |

# TRANSACTIONS

Please check all entries on this statement and promptly inform Westpac of any possible error or unauthorised transaction 

| DATE     | TRANSACTION DESCRIPTION                      | DEBIT      | CREDIT     | BALANCE    |
|----------|--|------------|------------|------------|
| 30/09/19 | STATEMENT OPENING BALANCE                    |            |            | 244,761.53 |
| 04/10/19 | Deposit Online 2904171 Tfr Westpac Diy Funds |            |            |            |
|          | Transfer                                     |            | 220,000.00 | 464,761.53 |
| 04/10/19 | Withdrawal Online 1993705 Tfr Westpac Diy    |            |            |            |
|          | Funds Transfer                               | 220,000.00 |            | 244,761.53 |
| 30/10/19 | Withdrawal Online 1403429 Tfr Westpac Diy    | 38,000.00  |            | 206,761.53 |
| 31/10/19 | Interest Paid                                |            | 46.73      | 206,808.26 |
| 31/10/19 | CLOSING BALANCE                              |            |            | 206,808.26 |

## **CONVENIENCE AT YOUR FINGERTIPS**



To reconcile your Transaction Fee Summary you may need to refer to transactions listed on your previous statement(s).

Fee(s) charged to account 036-231 50-6214 Transaction fee(s) period 01 SEP 2019 to 30 SEP 2019



### **MORE INFORMATION**

Further information in relation to your account, including details of product benefits and applicable fees and charges, is available on request. That information is also contained in the Product Disclosure Statement (PDS) or other disclosure document for your account. For a copy of that document, or if you have any other enquiries, you can call Telephone Banking on 132 032 from Australia or +61 2 9293 9270 from overseas.

The above Closing Balance amount may not be the same as the balance payable to you on closure of your account (the 'termination value'). Details of the termination value can be obtained by calling Telephone Banking on the numbers quoted above. Further information on how to close accounts, including calculation of the termination value, is contained in the Product Disclosure Statement (PDS) booklet or other disclosure document for your account.

We have an internal process for handling and resolving any problem you may have with, or complaints relating to, your account or this product. Information about this process can be found in the Product Disclosure Statement (PDS) or other disclosure document for your account, or you can contact us on 1300 130 467.

### Westpac Live

**Telephone Banking** 

Local Branch




Find out about Online Banking at westpac.com.au/westpaclive



Call us on 132 032 +61 2 9293 9270 if overseas

Find branches and ATMs at westpac.com.au/locateus





Statement Period 31 October 2019 - 29 November 2019

# Westpac eSaver

Account Name MR RAPHAEL CHARLES MAGUIRE & MRS ELIZABETH MARY TYSOE AS TRUSTEE FOR THE RAPHAEL CHARLES MAGUIRE SUPER FUND

| Customer ID<br>9185 5493<br>8292 1525<br>BSB<br>036-231 | MAGUIRE, RAPHAEL<br>CHARLES<br>TYSOE, ELIZABETH MARY<br>Account Number<br>506 214 |
|---|---|
| Opening Balance   | e + \$206,808.26  |
| Total Credits   | + \$17.62   |
| Total Debits  | - \$111,265.84  |
| Closing Balance   | + \$95,560.04   |

# INTEREST RATES (PER ANNUM) ON CREDIT BALANCES

| Effective Date | Over<br>\$0 |
|----------------|-------------|
| 16 Oct 2019    | 0.20 %      |

## TRANSACTIONS

Please check all entries on this statement and promptly inform Westpac of any possible error or unauthorised transaction

| DATE     | TRANSACTION DESCRIPTION                   | DEBIT      | CREDIT | BALANCE    |
|----------|---|------------|--------|------------|
| 31/10/19 | STATEMENT OPENING BALANCE                 |            |        | 206,808.26 |
| 04/11/19 | Withdrawal Online 1630521 Tfr Westpac Cho |            |        |            |
|          | Inv0031 - Pp3                             | 111,265.84 |        | 95,542.42  |
| 29/11/19 | Interest Paid                             |            | 17.62  | 95,560.04  |
| 29/11/19 | CLOSING BALANCE                           |            |        | 95,560.04  |
|          |   |            |        |            |

## **CONVENIENCE AT YOUR FINGERTIPS**



To reconcile your Transaction Fee Summary you may need to refer to transactions listed on your previous statement(s).

Fee(s) charged to account 036-231 50-6214 Transaction fee(s) period 01 OCT 2019 to 31 OCT 2019



### **MORE INFORMATION**

Further information in relation to your account, including details of product benefits and applicable fees and charges, is available on request. That information is also contained in the Product Disclosure Statement (PDS) or other disclosure document for your account. For a copy of that document, or if you have any other enquiries, you can call Telephone Banking on 132 032 from Australia or +61 2 9293 9270 from overseas.

The above Closing Balance amount may not be the same as the balance payable to you on closure of your account (the 'termination value'). Details of the termination value can be obtained by calling Telephone Banking on the numbers quoted above. Further information on how to close accounts, including calculation of the termination value, is contained in the Product Disclosure Statement (PDS) booklet or other disclosure document for your account.

We have an internal process for handling and resolving any problem you may have with, or complaints relating to, your account or this product. Information about this process can be found in the Product Disclosure Statement (PDS) or other disclosure document for your account, or you can contact us on 1300 130 467.

### Westpac Live

**Telephone Banking** 

Local Branch




Find out about Online Banking at westpac.com.au/westpaclive



Call us on 132 032 +61 2 9293 9270 if overseas



Find branches and ATMs at westpac.com.au/locateus





Statement Period 29 November 2019 - 31 December 2019

# Westpac eSaver

Account Name **MR RAPHAEL CHARLES MAGUIRE &** MRS ELIZABETH MARY TYSOE AS TRUSTEE FOR THE RAPHAEL CHARLES MAGUIRE SUPER FUND

| Customer ID<br>9185 5493<br>8292 1525<br>BSB<br>036-231 | MAGUIRE, RAPHAEL<br>CHARLES<br>TYSOE, ELIZABETH MARY<br>Account Number<br>506 214 |
|---|---|
| Opening Balance   | e + \$95,560.04   |
| Total Credits   | + \$11,017.04   |
| Total Debits  | - \$5,000.00  |
| Closing Balance   | + \$101,577.08  |

# Closing Balance

## **INTEREST RATES (PER ANNUM) ON CREDIT BALANCES**

| Effective Date | Over<br>\$0 |
|----------------|-------------|
| 16 Oct 2019    | 0.20 %      |

## TRANSACTIONS

Please check all entries on this statement and promptly inform Westpac of any possible error or unauthorised transaction TRANSACTION DESCRIPTION CDEDIT

| DATE     | TRANSACTION DESCRIPTION                      | DEBIT    | CREDIT   | BALANCE    |
|----------|--|----------|----------|------------|
| 29/11/19 | STATEMENT OPENING BALANCE                    |          |          | 95,560.04  |
| 23/12/19 | Deposit Online 2377538 Tfr Westpac Diy       |          | 6,000.00 | 101,560.04 |
| 30/12/19 | Deposit Online 2869692 Tfr Westpac Diy Funds |          |          |            |
|          | Transfer                                     |          | 5,000.00 | 106,560.04 |
| 31/12/19 | Interest Paid                                |          | 17.04    | 106,577.08 |
| 31/12/19 | Withdrawal Online 1771812 Tfr Westpac Diy    | 5,000.00 |          | 101,577.08 |
| 31/12/19 | CLOSING BALANCE                              |          |          | 101,577.08 |
|          |  |          |          |            |

## **CONVENIENCE AT YOUR FINGERTIPS**



To reconcile your Transaction Fee Summary you may need to refer to transactions listed on your previous statement(s).

Fee(s) charged to account 036-231 50-6214 Transaction fee(s) period 01 NOV 2019 to 30 NOV 2019



### **MORE INFORMATION**

Further information in relation to your account, including details of product benefits and applicable fees and charges, is available on request. That information is also contained in the Product Disclosure Statement (PDS) or other disclosure document for your account. For a copy of that document, or if you have any other enquiries, you can call Telephone Banking on 132 032 from Australia or +61 2 9293 9270 from overseas.

The above Closing Balance amount may not be the same as the balance payable to you on closure of your account (the 'termination value'). Details of the termination value can be obtained by calling Telephone Banking on the numbers quoted above. Further information on how to close accounts, including calculation of the termination value, is contained in the Product Disclosure Statement (PDS) booklet or other disclosure document for your account.

We have an internal process for handling and resolving any problem you may have with, or complaints relating to, your account or this product. Information about this process can be found in the Product Disclosure Statement (PDS) or other disclosure document for your account, or you can contact us on 1300 130 467.

### Westpac Live

**Telephone Banking** 

Local Branch




Find out about Online Banking at westpac.com.au/westpaclive



Call us on 132 032 +61 2 9293 9270 if overseas



Find branches and ATMs at westpac.com.au/locateus





Statement Period 31 December 2019 - 31 January 2020

# Westpac eSaver

Account Name MR RAPHAEL CHARLES MAGUIRE & MRS ELIZABETH MARY TYSOE AS TRUSTEE FOR THE RAPHAEL CHARLES MAGUIRE SUPER FUND

| Customer ID<br>9185 5493<br>8292 1525<br><sup>BSB</sup><br>036-231 | MAGUIRE, RAPHAEL<br>CHARLES<br>TYSOE, ELIZABETH MARY<br>Account Number<br>506 214 |
|--|---|
| Opening Balance  | e + \$101,577.08  |
| Total Credits  | + \$16.36   |
| Total Debits   | - \$13,300.00   |
| Closing Balance  | + \$88.293.44   |

## INTEREST RATES (PER ANNUM) ON CREDIT BALANCES

| Effective Date | Over<br>\$0 |
|----------------|-------------|
| 16 Oct 2019    | 0.20 %      |

### TRANSACTIONS

Please check all entries on this statement and promptly inform Westpac of any possible error or unauthorised transaction

| DATE     | TRANSACTION DESCRIPTION                   | DEBIT     | CREDIT | BALANCE    |
|----------|---|-----------|--------|------------|
| 31/12/19 | STATEMENT OPENING BALANCE                 |           |        | 101,577.08 |
| 13/01/20 | Withdrawal Online 1283187 Tfr Westpac Diy | 2,300.00  |        | 99,277.08  |
| 20/01/20 | Withdrawal Online 1947598 Tfr Westpac Diy | 11,000.00 |        | 88,277.08  |
| 31/01/20 | Interest Paid                             |           | 16.36  | 88,293.44  |
| 31/01/20 | CLOSING BALANCE                           |           |        | 88,293.44  |
|          |   |           |        |            |

## **CONVENIENCE AT YOUR FINGERTIPS**



To reconcile your Transaction Fee Summary you may need to refer to transactions listed on your previous statement(s).

Fee(s) charged to account 036-231 50-6214 Transaction fee(s) period 01 DEC 2019 to 31 DEC 2019



### **MORE INFORMATION**

Further information in relation to your account, including details of product benefits and applicable fees and charges, is available on request. That information is also contained in the Product Disclosure Statement (PDS) or other disclosure document for your account. For a copy of that document, or if you have any other enquiries, you can call Telephone Banking on 132 032 from Australia or +61 2 9293 9270 from overseas.

The above Closing Balance amount may not be the same as the balance payable to you on closure of your account (the 'termination value'). Details of the termination value can be obtained by calling Telephone Banking on the numbers quoted above. Further information on how to close accounts, including calculation of the termination value, is contained in the Product Disclosure Statement (PDS) booklet or other disclosure document for your account.

We have an internal process for handling and resolving any problem you may have with, or complaints relating to, your account or this product. Information about this process can be found in the Product Disclosure Statement (PDS) or other disclosure document for your account, or you can contact us on 1300 130 467.

### Westpac Live

**Telephone Banking** 

Local Branch




Find out about Online Banking at westpac.com.au/westpaclive



Call us on 132 032 +61 2 9293 9270 if overseas



Find branches and ATMs at westpac.com.au/locateus





Statement Period 31 January 2020 - 28 February 2020

# Westpac eSaver

Account Name MR RAPHAEL CHARLES MAGUIRE & MRS ELIZABETH MARY TYSOE AS TRUSTEE FOR THE RAPHAEL CHARLES MAGUIRE SUPER FUND Customer ID 9185 5493 MAGUIRE, RAPHAEL

CHARLES 8292 1525 TYSOE, ELIZABETH MARY BSB Account Number 036-231 506 214 Opening Balance + \$88,293.44 Total Credits + \$10,014.31 Total Debits - \$0.00

Closing Balance + \$98,307.75

## INTEREST RATES (PER ANNUM) ON CREDIT BALANCES

| Effective Date | Over<br>\$0 |
|----------------|-------------|
| 16 Oct 2019    | 0.20 %      |

### TRANSACTIONS

Please check all entries on this statement and promptly inform Westpac of any possible error or unauthorised transaction

| DATE     | TRANSACTION DESCRIPTION                      | DEBIT | CREDIT    | BALANCE   |
|----------|--|-------|-----------|-----------|
| 31/01/20 | STATEMENT OPENING BALANCE                    |       |           | 88,293.44 |
| 14/02/20 | Deposit Online 2970426 Tfr Westpac Diy Funds |       |           |           |
|          | Transfer                                     |       | 10,000.00 | 98,293.44 |
| 28/02/20 | Interest Paid                                |       | 14.31     | 98,307.75 |
| 28/02/20 | CLOSING BALANCE                              |       |           | 98,307.75 |
|          |  |       |           |           |

## **CONVENIENCE AT YOUR FINGERTIPS**



To reconcile your Transaction Fee Summary you may need to refer to transactions listed on your previous statement(s).

Fee(s) charged to account 036-231 50-6214 Transaction fee(s) period 01 JAN 2020 to 31 JAN 2020



### **MORE INFORMATION**

Further information in relation to your account, including details of product benefits and applicable fees and charges, is available on request. That information is also contained in the Product Disclosure Statement (PDS) or other disclosure document for your account. For a copy of that document, or if you have any other enquiries, you can call Telephone Banking on 132 032 from Australia or +61 2 9293 9270 from overseas.

The above Closing Balance amount may not be the same as the balance payable to you on closure of your account (the 'termination value'). Details of the termination value can be obtained by calling Telephone Banking on the numbers quoted above. Further information on how to close accounts, including calculation of the termination value, is contained in the Product Disclosure Statement (PDS) booklet or other disclosure document for your account.

We have an internal process for handling and resolving any problem you may have with, or complaints relating to, your account or this product. Information about this process can be found in the Product Disclosure Statement (PDS) or other disclosure document for your account, or you can contact us on 1300 130 467.

### Westpac Live

**Telephone Banking** 

Local Branch

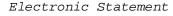


Find out about Online Banking at westpac.com.au/westpaclive



Call us on 132 032 +61 2 9293 9270 if overseas

Find branches and ATMs at westpac.com.au/locateus





Statement Period 28 February 2020 - 31 March 2020

# Westpac eSaver

Account Name MR RAPHAEL CHARLES MAGUIRE & MRS ELIZABETH MARY TYSOE AS TRUSTEE FOR THE RAPHAEL CHARLES MAGUIRE SUPER FUND

| Customer ID<br>9185 5493<br>8292 1525<br><sup>BSB</sup><br>036-231 | MAGUIRE, RAPHAEL<br>CHARLES<br>TYSOE, ELIZABETH MARY<br>Account Number<br>506 214 |
|--|---|
| Opening Balance  | e + \$98,307.75   |
| Total Credits  | + \$65,006.19   |
| Total Debits   | - \$90,260.00   |
| Closing Balance  | + \$73.053.94   |

## **INTEREST RATES (PER ANNUM) ON CREDIT BALANCES**

| Effective Date | Over<br>\$0 |
|----------------|-------------|
| 16 Oct 2019    | 0.20 %      |
| 17 Mar 2020    | 0.15 %      |

## TRANSACTIONS

Please check all entries on this statement and promptly inform Westpac of any possible error or unauthorised transaction

| DATE     | TRANSACTION DESCRIPTION                      | DEBIT     | CREDIT    | BALANCE   |
|----------|--|-----------|-----------|-----------|
| 28/02/20 | STATEMENT OPENING BALANCE                    |           |           | 98,307.75 |
| 03/03/20 | Withdrawal Online 1738768 Tfr Westpac Diy    | 260.00    |           | 98,047.75 |
| 09/03/20 | Withdrawal Online 1163177 Tfr Westpac Diy    |           |           |           |
|          | Funds Transfer                               | 90,000.00 |           | 8,047.75  |
| 31/03/20 | Interest Paid                                |           | 6.19      | 8,053.94  |
| 31/03/20 | Deposit Online 2230536 Tfr Westpac Diy Funds |           |           |           |
|          | Transfer                                     |           | 65,000.00 | 73,053.94 |
| 31/03/20 | CLOSING BALANCE                              |           |           | 73,053.94 |

## **CONVENIENCE AT YOUR FINGERTIPS**



To reconcile your Transaction Fee Summary you may need to refer to transactions listed on your previous statement(s).

Fee(s) charged to account 036-231 50-6214 Transaction fee(s) period 01 FEB 2020 to 29 FEB 2020



### **MORE INFORMATION**

Further information in relation to your account, including details of product benefits and applicable fees and charges, is available on request. That information is also contained in the Product Disclosure Statement (PDS) or other disclosure document for your account. For a copy of that document, or if you have any other enquiries, you can call Telephone Banking on 132 032 from Australia or +61 2 9293 9270 from overseas.

The above Closing Balance amount may not be the same as the balance payable to you on closure of your account (the 'termination value'). Details of the termination value can be obtained by calling Telephone Banking on the numbers quoted above. Further information on how to close accounts, including calculation of the termination value, is contained in the Product Disclosure Statement (PDS) booklet or other disclosure document for your account.

We have an internal process for handling and resolving any problem you may have with, or complaints relating to, your account or this product. Information about this process can be found in the Product Disclosure Statement (PDS) or other disclosure document for your account, or you can contact us on 1300 130 467.

### Westpac Live

**Telephone Banking** 

Local Branch




Find out about Online Banking at westpac.com.au/westpaclive



Call us on 132 032 +61 2 9293 9270 if overseas



Find branches and ATMs at westpac.com.au/locateus





Statement Period 31 March 2020 - 30 April 2020

# Westpac eSaver

Account Name MR RAPHAEL CHARLES MAGUIRE & MRS ELIZABETH MARY TYSOE AS TRUSTEE FOR THE RAPHAEL CHARLES MAGUIRE SUPER FUND

| Customer ID<br>9185 5493<br>8292 1525<br>BSB<br>036-231 | MAGUIRE, RAPHAEL<br>CHARLES<br>TYSOE, ELIZABETH MARY<br>Account Number<br>506 214 |
|---|---|
|   | 000211  |
| Opening Balance   | e + \$73,053.94   |
| Total Credits   | + \$270,025.65  |
| Total Debits  | - \$0.00  |
| <b>Closing Balance</b>                                  | + \$343,079.59  |

# **INTEREST RATES (PER ANNUM) ON CREDIT BALANCES**

| Effective Date | Over<br>\$0 |
|----------------|-------------|
| 17 Mar 2020    | 0.15 %      |

### TRANSACTIONS

Please check all entries on this statement and promptly inform Westpac of any possible error or unauthorised transaction

| DATE     | TRANSACTION DESCRIPTION                      | DEBIT | CREDIT     | BALANCE    |
|----------|--|-------|------------|------------|
| 31/03/20 | STATEMENT OPENING BALANCE                    |       |            | 73,053.94  |
| 15/04/20 | Deposit Online 2155565 Tfr Westpac Diy Funds |       |            |            |
|          | Transfer                                     |       | 270,000.00 | 343,053.94 |
| 30/04/20 | Interest Paid                                |       | 25.65      | 343,079.59 |
| 30/04/20 | CLOSING BALANCE                              |       |            | 343,079.59 |
|          |  |       |            |            |

## **CONVENIENCE AT YOUR FINGERTIPS**



To reconcile your Transaction Fee Summary you may need to refer to transactions listed on your previous statement(s).

Fee(s) charged to account 036-231 50-6214 Transaction fee(s) period 01 MAR 2020 to 31 MAR 2020



### **MORE INFORMATION**

Further information in relation to your account, including details of product benefits and applicable fees and charges, is available on request. That information is also contained in the Product Disclosure Statement (PDS) or other disclosure document for your account. For a copy of that document, or if you have any other enquiries, you can call Telephone Banking on 132 032 from Australia or +61 2 9293 9270 from overseas.

The above Closing Balance amount may not be the same as the balance payable to you on closure of your account (the 'termination value'). Details of the termination value can be obtained by calling Telephone Banking on the numbers quoted above. Further information on how to close accounts, including calculation of the termination value, is contained in the Product Disclosure Statement (PDS) booklet or other disclosure document for your account.

We have an internal process for handling and resolving any problem you may have with, or complaints relating to, your account or this product. Information about this process can be found in the Product Disclosure Statement (PDS) or other disclosure document for your account, or you can contact us on 1300 130 467.

### Westpac Live

**Telephone Banking** 

Local Branch



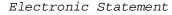
Find out about Online Banking at westpac.com.au/westpaclive



Call us on 132 032 +61 2 9293 9270 if overseas



Find branches and ATMs at westpac.com.au/locateus





Statement Period 30 April 2020 - 29 May 2020

# Westpac eSaver

Account Name MR RAPHAEL CHARLES MAGUIRE & MRS ELIZABETH MARY TYSOE AS TRUSTEE FOR THE RAPHAEL CHARLES MAGUIRE SUPER FUND

Customer ID 9185 5493 MAGUIRE, RAPHAEL CHARLES TYSOE, ELIZABETH MARY 8292 1525 BSB Account Number 036-231 506 214 **Opening Balance** + \$343,079.59 **Total Credits** + \$39.32 **Total Debits** - \$35,000.00

Closing Balance

+ \$308,118.91

## INTEREST RATES (PER ANNUM) ON CREDIT BALANCES

| Effective Date | Over<br>\$0 |
|----------------|-------------|
| 17 Mar 2020    | 0.15 %      |

### TRANSACTIONS

Please check all entries on this statement and promptly inform Westpac of any possible error or unauthorised transaction

| DATE     | TRANSACTION DESCRIPTION                   | DEBIT     | CREDIT | BALANCE    |  |
|----------|---|-----------|--------|------------|--|
| 30/04/20 | STATEMENT OPENING BALANCE                 |           |        | 343,079.59 |  |
| 13/05/20 | Withdrawal Online 1176290 Tfr Westpac Diy | 5,000.00  |        | 338,079.59 |  |
| 19/05/20 | Withdrawal Online 1217368 Tfr Westpac Diy |           |        |            |  |
|          | Nab Share Issue                           | 30,000.00 |        | 308,079.59 |  |
| 29/05/20 | Interest Paid                             |           | 39.32  | 308,118.91 |  |
| 29/05/20 | CLOSING BALANCE                           |           |        | 308,118.91 |  |
|          |   |           |        |            |  |

## **CONVENIENCE AT YOUR FINGERTIPS**



To reconcile your Transaction Fee Summary you may need to refer to transactions listed on your previous statement(s).

Fee(s) charged to account 036-231 50-6214 Transaction fee(s) period 01 APR 2020 to 30 APR 2020



### **MORE INFORMATION**

Further information in relation to your account, including details of product benefits and applicable fees and charges, is available on request. That information is also contained in the Product Disclosure Statement (PDS) or other disclosure document for your account. For a copy of that document, or if you have any other enquiries, you can call Telephone Banking on 132 032 from Australia or +61 2 9293 9270 from overseas.

The above Closing Balance amount may not be the same as the balance payable to you on closure of your account (the 'termination value'). Details of the termination value can be obtained by calling Telephone Banking on the numbers quoted above. Further information on how to close accounts, including calculation of the termination value, is contained in the Product Disclosure Statement (PDS) booklet or other disclosure document for your account.

We have an internal process for handling and resolving any problem you may have with, or complaints relating to, your account or this product. Information about this process can be found in the Product Disclosure Statement (PDS) or other disclosure document for your account, or you can contact us on 1300 130 467.

### Westpac Live

**Telephone Banking** 

Local Branch




Find out about Online Banking at westpac.com.au/westpaclive



Call us on 132 032 +61 2 9293 9270 if overseas



Find branches and ATMs at westpac.com.au/locateus





Statement Period 29 May 2020 - 30 June 2020

# Westpac eSaver

Account Name MR RAPHAEL CHARLES MAGUIRE & MRS ELIZABETH MARY TYSOE AS TRUSTEE FOR THE RAPHAEL CHARLES MAGUIRE SUPER FUND Customer ID 9185 5493 MAGUIRE, RAPHAEL

CHARLES 8292 1525 TYSOE, ELIZABETH MARY BSB Account Number 036-231 506 214 Opening Balance + \$308,118.91 Total Credits + \$28,932.52 Total Debits - \$0.00

Closing Balance + \$

# + \$337,051.43

## INTEREST RATES (PER ANNUM) ON CREDIT BALANCES

| Effective Date | Over<br>\$0 |
|----------------|-------------|
| 17 Mar 2020    | 0.15 %      |

### TRANSACTIONS

Please check all entries on this statement and promptly inform Westpac of any possible error or unauthorised transaction

| DATE     | TRANSACTION DESCRIPTION                      | DEBIT | CREDIT    | BALANCE    |  |
|----------|--|-------|-----------|------------|--|
| 29/05/20 | STATEMENT OPENING BALANCE                    |       |           | 308,118.91 |  |
| 09/06/20 | Deposit Whitford City WA                     |       | 27,509.60 | 335,628.51 |  |
| 24/06/20 | Deposit Online 2090789 Tfr Westpac Diy Funds |       |           |            |  |
|          | Transfer                                     |       | 1,380.00  | 337,008.51 |  |
| 30/06/20 | Interest Paid                                |       | 42.92     | 337,051.43 |  |
| 30/06/20 | CLOSING BALANCE                              |       |           | 337,051.43 |  |
|          |  |       |           |            |  |

## **CONVENIENCE AT YOUR FINGERTIPS**



To reconcile your Transaction Fee Summary you may need to refer to transactions listed on your previous statement(s).

Fee(s) charged to account 036-231 50-6214 Transaction fee(s) period 01 MAY 2020 to 31 MAY 2020



### **MORE INFORMATION**

Further information in relation to your account, including details of product benefits and applicable fees and charges, is available on request. That information is also contained in the Product Disclosure Statement (PDS) or other disclosure document for your account. For a copy of that document, or if you have any other enquiries, you can call Telephone Banking on 132 032 from Australia or +61 2 9293 9270 from overseas.

The above Closing Balance amount may not be the same as the balance payable to you on closure of your account (the 'termination value'). Details of the termination value can be obtained by calling Telephone Banking on the numbers quoted above. Further information on how to close accounts, including calculation of the termination value, is contained in the Product Disclosure Statement (PDS) booklet or other disclosure document for your account.

We have an internal process for handling and resolving any problem you may have with, or complaints relating to, your account or this product. Information about this process can be found in the Product Disclosure Statement (PDS) or other disclosure document for your account, or you can contact us on 1300 130 467.

### Westpac Live

**Telephone Banking** 

Local Branch




Find out about Online Banking at westpac.com.au/westpaclive



Call us on 132 032 +61 2 9293 9270 if overseas



Find branches and ATMs at westpac.com.au/locateus





Statement Period 30 June 2020 - 31 July 2020

### Westpac eSaver

Account Name MR RAPHAEL CHARLES MAGUIRE & MRS ELIZABETH MARY TYSOE AS TRUSTEE FOR THE RAPHAEL CHARLES MAGUIRE SUPER FUND

| Customer ID<br>9185 5493<br>8292 1525<br>BSB<br>036-231 | MAGUIRE, RAPHAEL<br>CHARLES<br>TYSOE, ELIZABETH MARY<br>Account Number<br>506 214 |
|---|---|
| Opening Balance   | e + \$337,051.43  |
| Total Credits   | + \$24.86   |
| Total Debits  | - \$175,901.58  |
| Closing Balance   | + \$161,174.71  |

#### **INTEREST RATES (PER ANNUM) ON CREDIT BALANCES**

| Effective Date | Over<br>\$0 |
|----------------|-------------|
| 17 Mar 2020    | 0.15 %      |

#### TRANSACTIONS

Please check all entries on this statement and promptly inform Westpac of any possible error or unauthorised transaction

| DATE     | TRANSACTION DESCRIPTION                   | DEBIT      | CREDIT | BALANCE    |
|----------|---|------------|--------|------------|
| 30/06/20 | STATEMENT OPENING BALANCE                 |            |        | 337,051.43 |
| 06/07/20 | Withdrawal Online 1647615 Tfr Westpac Cho |            |        |            |
|          | Inv-0032                                  | 175,901.58 |        | 161,149.85 |
| 31/07/20 | Interest Paid                             |            | 24.86  | 161,174.71 |
| 31/07/20 | CLOSING BALANCE                           |            |        | 161,174.71 |
|          |   |            |        |            |

#### **CONVENIENCE AT YOUR FINGERTIPS**

Use Online, Mobile or Tablet Banking to pay bills, transfer funds, check your account balances and much more



#### TRANSACTION FEE SUMMARY

To reconcile your Transaction Fee Summary you may need to refer to transactions listed on your previous statement(s).

Fee(s) charged to account 036-231 50-6214 Transaction fee(s) period 01 JUN 2020 to 30 JUN 2020



#### ANNUAL INFORMATION FOR THE PERIOD 1 JULY 2019 TO 30 JUNE 2020

For account: 6231/506214 Total interest credited

\$439.10

These details are provided for your records and taxation purposes

#### **MORE INFORMATION**

Further information in relation to your account, including details of product benefits and applicable fees and charges, is available on request. That information is also contained in the Product Disclosure Statement (PDS) or other disclosure document for your account. For a copy of that document, or if you have any other enquiries, you can call Telephone Banking on 132 032 from Australia or +61 2 9293 9270 from overseas.

The above Closing Balance amount may not be the same as the balance payable to you on closure of your account (the 'termination value'). Details of the termination value can be obtained by calling Telephone Banking on the numbers quoted above. Further information on how to close accounts, including calculation of the termination value, is contained in the Product Disclosure Statement (PDS) booklet or other disclosure document for your account.

We have an internal process for handling and resolving any problem you may have with, or complaints relating to, your account or this product. Information about this process can be found in the Product Disclosure Statement (PDS) or other disclosure document for your account, or you can contact us on 1300 130 467.

#### Westpac Live



Find out about Online Banking at westpac.com.au/westpaclive

**Telephone Banking** 

Call us on 132 032

+61 2 9293 9270 if overseas

Local Branch



Find branches and ATMs at westpac.com.au/locateus

#### THANK YOU FOR BANKING WITH WESTPAC

# Robin Glades - Margin Scheme Apportionment Calculation

#### **SMSF Acquisition Cost**

\$140,000 Lot 3268 land purchase cost - SMSF acquisition \$1,010,000 Lot 1352 land purchase cost - SMSF acquisition **\$1,150,000** Total cost of land purchase

#### **Subdivided Lot Sizes**

| Lot 701 | 20181 m2        | 62.14%  |
|---------|-----------------|---------|
| Lot 702 | 12296 m2        | 37.86%  |
| Total   | <b>32477</b> m2 | 100.00% |

#### Square Meter Calculations Across whole site

|           | m2  | % of<br>701 &<br>702 | \$ value for<br>Margin<br>Scheme | Value as at<br>01/07/2019 | Costs before<br>the sale of<br>one Lot<br>(excluding<br>GST) | % of 701 &<br>702 | Costs after<br>the sale of<br>property<br>(excluding<br>GST) | Total Cost  | Street # | Valuer<br>Generals<br>valuation on<br>30 Jun 2020 |
|-----------|-----|----------------------|----------------------------------|---------------------------|--|-------------------|--|-------------|----------|---|
| SS Lot 1  | 366 | 3.51%                | \$40,374.10                      | \$58,274.82               | \$5,419.27   | 3.61%             | \$162.67   | \$63,856.75 | 7        | 160,000   |
| SS Lot 2  | 300 | 2.88%                | \$33,093.53                      | \$47,766.24               | \$4,442.02   | 2.96%             | \$133.33   | \$52,341.60 | 9        | 150,000   |
| SS Lot 3  | 300 | 2.88%                | \$33,093.53                      | \$47,766.24               | \$4,442.02   |                   |  |             | 11       | Sold Apr 2020                                     |
| SS Lot 4  | 300 | 2.88%                | \$33 <i>,</i> 093.53             | \$47,766.24               | \$4,442.02   | 2.96%             | \$133.33   | \$52,341.60 | 13       | 150,000   |
| SS Lot 5  | 300 | 2.88%                | \$33 <i>,</i> 093.53             | \$47,766.24               | \$4,442.02   | 2.96%             | \$133.33   | \$52,341.60 | 15       | 150,000   |
| SS Lot 6  | 300 | 2.88%                | \$33,093.53                      | \$47,766.24               | \$4,442.02   | 2.96%             | \$133.33   | \$52,341.60 | 17       | 150,000   |
| SS Lot 7  | 300 | 2.88%                | \$33 <i>,</i> 093.53             | \$47,766.24               | \$4,442.02   | 2.96%             | \$133.33   | \$52,341.60 | 19       | 150,000   |
| SS Lot 8  | 300 | 2.88%                | \$33,093.53                      | \$47,766.24               | \$4,442.02   | 2.96%             | \$133.33   | \$52,341.60 | 21       | 150,000   |
|           |     |                      |                                  |                           |  |                   |  |             |          | \$1,060,000.00                                    |
|           |     |                      |                                  |                           |  |                   |  |             |          |   |
| SS Lot 9  | 258 | 2.47%                | \$28,460.43                      | \$41,078.97               | \$3,820.14   | 2.55%             | \$114.67   | \$45,013.78 | 31       | \$32,647.21                                       |
| SS Lot 10 | 300 | 2.88%                | \$33 <i>,</i> 093.53             | \$47,766.24               | \$4,442.02   | 2.96%             | \$133.33   | \$52,341.60 | 31       | \$37,961.87                                       |

| SS Lot 11   | 300                             | 2.88%  | \$33 <i>,</i> 093.53   | \$47,766.24  | \$4,442.02   | 2.96%  | \$133.33   | \$52,341.60   | 31  | \$37,961.87  |
|---|---------------------------------|--|--|--|--|--|--|---|---|--|
| SS Lot 12   | 300                             | 2.88%  | \$33 <i>,</i> 093.53   | \$47,766.24  | \$4,442.02   | 2.96%  | \$133.33   | \$52,341.60   | 31  | \$37,961.87  |
| SS Lot 13   | 300                             | 2.88%  | \$33,093.53  | \$47,766.24  | \$4,442.02   | 2.96%  | \$133.33   | \$52,341.60   | 31  | \$37,961.87  |
| SS Lot 14   | 300                             | 2.88%  | \$33,093.53  | \$47,766.24  | \$4,442.02   | 2.96%  | \$133.33   | \$52,341.60   | 31  | \$37,961.87  |
| SS Lot 15   | 300                             | 2.88%  | \$33,093.53  | \$47,766.24  | \$4,442.02   | 2.96%  | \$133.33   | \$52,341.60   | 31  | \$37,961.87  |
| SS Lot 16   | 300                             | 2.88%  | \$33,093.53  | \$47,766.24  | \$4,442.02   | 2.96%  | \$133.33   | \$52,341.60   | 31  | \$37,961.87  |
| SS Lot 17   | 366                             | 3.51%  | \$40,374.10  | \$58,274.82  | \$5,419.27   | 3.61%  | \$162.67   | \$63,856.75   | 31  | \$46,313.48  |
| SS Lot 18   | 315                             | 3.02%  | \$34,748.20  | \$50,154.56  | \$4,664.12   | 3.11%  | \$140.00   | \$54,958.68   | 31  | \$39,859.96  |
| SS Lot 19   | 332                             | 3.18%  | \$36,623.50  | \$52,861.31  | \$4,915.84   | 3.28%  | \$147.56   | \$57,924.70   | 31  | \$42,011.14  |
| SS Lot 20   | 332                             | 3.18%  | \$36,623.50  | \$52,861.31  | \$4,915.84   | 3.28%  | \$147.56   | \$57,924.70   | 31  | \$42,011.14  |
| SS Lot 21   | 307                             | 2.94%  | \$33,865.71  | \$48,880.79  | \$4,545.67   | 3.03%  | \$136.44   | \$53,562.90   | 31  | \$38,847.65  |
| SS Lot 22   | 307                             | 2.94%  | \$33,865.71  | \$48,880.79  | \$4 <i>,</i> 545.67  | 3.03%  | \$136.44   | \$53,562.90   | 31  | \$38,847.65  |
| SS Lot 23   | 307                             | 2.94%  | \$33,865.71  | \$48,880.79  | \$4 <i>,</i> 545.67  | 3.03%  | \$136.44   | \$53,562.90   | 31  | \$38,847.65  |
| SS Lot 24   | 289                             | 2.77%  | \$31,880.10  | \$46,014.82  | \$4,279.15   | 2.85%  | \$128.44   | \$50,422.41   | 31  | \$36,569.93  |
| SS Lot 25   | 326                             | 3.13%  | \$35 <i>,</i> 961.63   | \$51,905.99  | \$4,827.00   | 3.22%  | \$144.89   | \$56,877.87   | 31  | \$41,251.90  |
| SS Lot 26   | 344                             | 3.30%  | \$37,947.24  | \$54,771.96  | \$5 <i>,</i> 093.52  | 3.40%  | \$152.89   | \$60,018.37   | 31  | \$43,529.61  |
| SS Lot 27   | 344                             | 3.30%  | \$37,947.24  | \$54,771.96  | \$5 <i>,</i> 093.52  | 3.40%  | \$152.89   | \$60,018.37   | 31  | \$43,529.61  |
| Lot 701   |                                 |  |  |  |  |  |  |   |   |  |
| Total   | 5927                            |  | \$925,846.52   |  |  |  |  |   |   | \$750 <i>,</i> 000.00  |
|   |                                 |  |  |  |  |  |  |   |   |  |
|   |                                 |  |  |  |  |  |  |   |   |  |
| BS Lot 1  | 117                             | 1.12%  | \$12,906.47  | \$18,628.84  | \$1,732.39   | 1.16%  | \$52.00  | \$20,413.22 L   | ot 702  | \$40,880.91  |
| BS Lot 2  | 117                             | 1.12%  | \$12,906.47  | \$18,628.84  | \$1,732.39   | 1.16%  | \$52.00  | \$20,413.22 L   | ot 702  | \$40,880.91  |
| BS Lot 3  | 117                             | 1.12%  | \$12,906.47  | \$18,628.84  | \$1,732.39   | 1.16%  | \$52.00  | \$20,413.22 L   | ot 702  | \$40,880.91  |
| BS Lot 4  | 117                             | 1.12%  | \$12,906.47  | 610 020 04   | 64 722 20  | 4 4 6 0 /  | 652.00   | 600 440 00 1  | at 700  | \$40,880.91  |
|   |                                 | 1.12/0   | \$12,900.47  | \$18,628.84  | \$1,732.39   | 1.16%  | \$52.00  | \$20,413.22 L   | .01 /02   | \$ 10)00015 I  |
| BS Lot 5  | 117                             | 1.12%  | \$12,900.47<br>\$12,906.47   | \$18,628.84<br>\$18,628.84   | \$1,732.39<br>\$1,732.39   | 1.16%<br>1.16%                                     | \$52.00<br>\$52.00   | \$20,413.22 l<br>\$20,413.22 l  |   | \$40,880.91  |
| BS Lot 5<br>BS Lot 6                                      | 117<br>117                      |  |  |  |  |  | -  |   | ot 702  |  |
|   |                                 | 1.12%  | \$12,906.47<br>\$12,906.47<br>\$12,906.47  | \$18,628.84  | \$1,732.39   | 1.16%  | \$52.00<br>\$52.00<br>\$52.00                                  | \$20,413.22 L<br>\$20,413.22 L<br>\$20,413.22 L   | ot 702<br>ot 702<br>ot 702  | \$40,880.91<br>\$40,880.91<br>\$40,880.91  |
| BS Lot 6  | 117                             | 1.12%<br>1.12%<br>1.12%<br>1.12%                   | \$12,906.47<br>\$12,906.47<br>\$12,906.47<br>\$12,906.47                               | \$18,628.84<br>\$18,628.84<br>\$18,628.84<br>\$18,628.84                               | \$1,732.39<br>\$1,732.39<br>\$1,732.39<br>\$1,732.39<br>\$1,732.39                             | 1.16%<br>1.16%<br>1.16%<br>1.16%                   | \$52.00<br>\$52.00<br>\$52.00<br>\$52.00                       | \$20,413.22 L<br>\$20,413.22 L<br>\$20,413.22 L<br>\$20,413.22 L<br>\$20,413.22 L                                   | ot 702<br>ot 702<br>ot 702<br>ot 702                                      | \$40,880.91<br>\$40,880.91<br>\$40,880.91<br>\$40,880.91                               |
| BS Lot 6<br>BS Lot 7                                      | 117<br>117                      | 1.12%<br>1.12%<br>1.12%<br>1.12%<br>1.12%          | \$12,906.47<br>\$12,906.47<br>\$12,906.47<br>\$12,906.47<br>\$12,906.47                | \$18,628.84<br>\$18,628.84<br>\$18,628.84<br>\$18,628.84<br>\$18,628.84                | \$1,732.39<br>\$1,732.39<br>\$1,732.39<br>\$1,732.39<br>\$1,732.39<br>\$1,732.39               | 1.16%<br>1.16%<br>1.16%<br>1.16%<br>1.16%          | \$52.00<br>\$52.00<br>\$52.00<br>\$52.00<br>\$52.00            | \$20,413.22 L<br>\$20,413.22 L<br>\$20,413.22 L<br>\$20,413.22 L<br>\$20,413.22 L                                   | ot 702<br>ot 702<br>ot 702<br>ot 702<br>ot 702<br>ot 702                  | \$40,880.91<br>\$40,880.91<br>\$40,880.91<br>\$40,880.91<br>\$40,880.91                |
| BS Lot 6<br>BS Lot 7<br>BS Lot 8<br>BS Lot 9<br>BS Lot 10 | 117<br>117<br>117<br>117<br>117 | 1.12%<br>1.12%<br>1.12%<br>1.12%<br>1.12%<br>1.12% | \$12,906.47<br>\$12,906.47<br>\$12,906.47<br>\$12,906.47<br>\$12,906.47<br>\$12,906.47 | \$18,628.84<br>\$18,628.84<br>\$18,628.84<br>\$18,628.84<br>\$18,628.84<br>\$18,628.84 | \$1,732.39<br>\$1,732.39<br>\$1,732.39<br>\$1,732.39<br>\$1,732.39<br>\$1,732.39<br>\$1,732.39 | 1.16%<br>1.16%<br>1.16%<br>1.16%<br>1.16%<br>1.16% | \$52.00<br>\$52.00<br>\$52.00<br>\$52.00<br>\$52.00<br>\$52.00 | \$20,413.22 L<br>\$20,413.22 L<br>\$20,413.22 L<br>\$20,413.22 L<br>\$20,413.22 L<br>\$20,413.22 L<br>\$20,413.22 L | Lot 702<br>Lot 702<br>Lot 702<br>Lot 702<br>Lot 702<br>Lot 702<br>Lot 702 | \$40,880.91<br>\$40,880.91<br>\$40,880.91<br>\$40,880.91<br>\$40,880.91<br>\$40,880.91 |
| BS Lot 6<br>BS Lot 7<br>BS Lot 8<br>BS Lot 9              | 117<br>117<br>117<br>117        | 1.12%<br>1.12%<br>1.12%<br>1.12%<br>1.12%<br>1.12% | \$12,906.47<br>\$12,906.47<br>\$12,906.47<br>\$12,906.47<br>\$12,906.47                | \$18,628.84<br>\$18,628.84<br>\$18,628.84<br>\$18,628.84<br>\$18,628.84                | \$1,732.39<br>\$1,732.39<br>\$1,732.39<br>\$1,732.39<br>\$1,732.39<br>\$1,732.39               | 1.16%<br>1.16%<br>1.16%<br>1.16%<br>1.16%          | \$52.00<br>\$52.00<br>\$52.00<br>\$52.00<br>\$52.00            | \$20,413.22 L<br>\$20,413.22 L<br>\$20,413.22 L<br>\$20,413.22 L<br>\$20,413.22 L                                   | Lot 702<br>Lot 702<br>Lot 702<br>Lot 702<br>Lot 702<br>Lot 702<br>Lot 702 | \$40,880.91<br>\$40,880.91<br>\$40,880.91<br>\$40,880.91<br>\$40,880.91                |

\$1,732.39

\$1,871.57

1.16%

1.25%

\$52.00

\$56.18

\$20,413.22 Lot 702

\$22,053.26 Lot 702

BS Lot 12

BS Lot 13

117 1.12%

126.4 1.21%

\$12,906.47

\$13,943.41

\$18,628.84

\$20,125.51

\$40,880.91

\$44,165.35

| Total          | 10425 |       | \$1,150,000.00 | \$1,659,877.00 | \$154,360.27 | 10125.00 | \$4,500.00 | \$1,818,737.27 |         | \$2,520,000.00 |
|----------------|-------|-------|----------------|----------------|--------------|----------|------------|----------------|---------|----------------|
| Lot 702 T 2032 |       |       | \$224,153.48   |                |              |          |            |                |         | \$710,000.00   |
| BS Lot 17      | 127.5 | 1.22% | \$14,064.75    | \$20,300.66    | \$1,887.86   | 1.26%    | \$56.67    | \$22,245.19    | Lot 702 | \$44,549.70    |
| BS Lot 16      | 120.2 | 1.15% | \$13,259.47    | \$19,138.34    | \$1,779.77   | 1.19%    | \$53.42    | \$20,971.53    | Lot 702 | \$41,999.02    |
| BS Lot 15      | 127.5 | 1.22% | \$14,064.75    | \$20,300.65    | \$1,887.86   | 1.26%    | \$56.67    | \$22,245.18    | Lot 702 | \$44,549.70    |
| BS Lot 14      | 126.4 | 1.21% | \$13,943.41    | \$20,125.51    | \$1,871.57   | 1.25%    | \$56.18    | \$22,053.26    | Lot 702 | \$44,165.35    |

Transactions list for reference:

|            | Transactions of costs before sal | e:           |            | Transactions of costs after sa | ale:       |
|------------|----------------------------------|--------------|------------|--------------------------------|------------|
|            |                                  |              |            | Withdrawal-Osko                |            |
|            | Withdrawal-Osko Payment          |              |            | Payment 1195303 Peard          |            |
|            | 1463156 City of Armadale         |              |            | & Associates Sales Trust       |            |
|            | Municipal Fund Reference 965-    |              |            | Acco Robin Glades              |            |
|            | 17                               |              |            | Marketing Charges Listing      |            |
| 30/10/2019 |                                  | \$38,000.00  | 13/05/2020 | Ref 11364                      | \$4,500.00 |
|            | Withdrawal Online 1630521        |              |            |                                |            |
|            | Tfr Westpac Cho Inv0031 - Pp3    |              |            |                                |            |
| 4/11/2019  |                                  | \$101,150.77 |            |                                |            |
|            | Withdrawal-Osko Payment          |              |            |                                |            |
|            | 1237197 My House Property        |              |            |                                |            |
|            | Settlements Trust Landgate       | 4004         |            |                                |            |
| 13/01/2020 | Application Fees                 | \$934.57     |            |                                |            |
|            | Withdrawal-Osko Payment          |              |            |                                |            |
|            | 1474454 My House Property        |              |            |                                |            |
|            | Settlements Trust Landgate       | <b>.</b>     |            |                                |            |
| 14/01/2020 |                                  | \$174.70     |            |                                |            |
|            | Withdrawal Online 1908748        |              |            |                                |            |
|            | Tfr Westpac Cho Inv0031 Part     |              |            |                                |            |
| 20/01/2020 | 2                                | \$9,792.15   |            |                                |            |
|            | Withdrawal Online 1908748        |              |            |                                |            |
|            | Tfr Westpac Cho Roleyfy20        |              |            |                                |            |
| 20/01/2020 | Landtax                          | \$4,161.30   |            |                                |            |
|            | Withdrawal-Osko Payment          |              |            |                                |            |
|            | 1055472 My House Property        |              |            |                                |            |
|            | Settlements Trust As per         |              |            |                                |            |
|            | statement 8433 Robin Glades      |              |            |                                |            |
| 24/02/2020 | Subdivision Fees                 | \$146.78     |            |                                |            |

**Chief Executive Officer** 

DR TO:



Postal Address: Locked Bag No2, ARMADALE WA 6992 Office Hours: 8:15am - 4:45pm Telephone: (08) 9394 5000 Facsimile: (08) 9394 5184

ABN: 79 863 269 538

#### COUNCIL CONTACT: Planning Services (08) 9394 5143

#### PAYMENT ADVICE

#### **PAYER DETAILS:**

DATE:

30 October 2019

Raphael Charles Maguire Elizabeth Mary Tysoe Alexander Andrew Maguire All of 6 Dinghy Place OCEAN REEF WA 6027

#### PUBLIC OPEN SPACE CASH IN LIEU

#### WAPC No. 965-17 Subdivision Application No. 12.2017.59.2

Parcel No. 3501 Estate: Robin Glades Stage 1

#### Address: Lot 1352/3268 Robin Road ROLEYSTONE

| Receipt Type | Account Details  | Amount   |
|--------------|--|----------|
|              | Public Open Space Cash in Lieu – Lot 1352/3268 Robin Road ROLEYSTONE | \$38,000 |

#### **Payment Options**

#### Pay by Mail:

Please return this payment advice with your payment to: City of Armadale, Locked Bag 2, Armadale WA 6992.

#### In Person:

Please return this payment advice with your payment to the cashier at the City of Armadale, 7 Orchard Avenue, Armadale.

#### Direct Deposit:

BSB: 036-032 Account No: 000018 City of Armadale Municipal Fund Reference: 965-17

#### Credit Card:

Payment can be made from either of the following:

Log onto <u>www.armadale.wa.gov.au/payments</u> and select the 'Payment by Credit Card Application'. Complete the form and post to the City or email <u>info@armadale.wa.gov.au</u>. You will need to submit this payment advice with your credit card payment form.

#### Pay By Telephone:

Call the Council contact number located at the top of this invoice. An Officer will take your credit card details and forward to cashiers for processing.

#### PLEASE SUBMIT THIS PAYMENT ADVICE WITH YOUR PAYMENT



Invoice Date 11 Oct 2019

#### Abbie Holdings Pty Ltd

Invoice Number INV-0031

Reference **Robin Glades - Progress** Payment 3

18 Cook Pl LESMURDIE WA 6076 AUSTRALIA

\_ \_ \_ \_ \_ \_ \_ \_ \_ \_ \_ \_ \_ \_ \_ \_

Raphael Charles Maguire Super Fund

ABN 46 075 882 414

| Description   | Quantity | Unit Price | GST        | Amount AUD |
|---|----------|------------|------------|------------|
| Robin Glades Development Direct Charges - 1 July 2017 to 30 June 2019 | 1.00     | 110,942.92 | 10%        | 110,942.92 |
|   |          |            | Subtotal   | 110,942.92 |
|   |          | тот        | AL GST 10% | 11,094.29  |
|   |          |            | TOTAL AUD  | 122,037.21 |

Due Date: 31 Oct 2019

**TAX INVOICE** 

**PAYMENT ADVICE** Customer Raphael Charles Maguire Super Fund INV-0031 **Invoice Number** Amount Due 122,037.21 Due Date 31 Oct 2019 **Amount Enclosed** To: Abbie Holdings Pty Ltd Enter the amount you are paying above

Attention: Alex Maguire 18 Cook Pl LESMURDIE WA 6076 AUSTRALIA

| 28 January 2020<br>STATEMEN<br>PURCHASE OF LOTS 1352 & 3268, ROBIN R<br>RAPHAEL CHARLES MAGUIRE & ALEXANDE<br>ELIZABETH MARY TYSOE   | OAD. ROLEYST | PROPERT<br>PROPERT<br>Suite 1,<br>128 West<br>Sorrento, V<br>PO Box 20<br>PONETelephone:<br>GUIRE⊂simile:<br>Mobile:<br>Email: | (08) 9448 4957<br>0414 838 079<br>myhouse@iinet.net.au |
|--|--------------|--|--|
|  | De           | ebit   | ousesettlements.com.au<br>Credit                       |
| Purchase Price   |              |  |  |
| Costs & Disbursements (see attached Tax Invo   | ce)          | 152.40   |  |
| Registration of the Transfer   |              |  |  |
| AMOUNT RECEIVED FROM ALEX MAGUIRE<br>AMOUNT RECEIVED FROM ALEX MAGUIRE<br>A6 APPLICATION - LANDGATE<br>A8 APPLICATION - LANDGATE<br>NOTIFICATION - LANDGATE<br>NOTIFICATION - LANDGATE<br>FORM 25 - LANDGATE<br>STRATA MANAGEMENT - LANDGATE |              | 187.30<br>231.40<br>174.70<br>174.70<br>174.70<br>174.70   | 934.57<br>174.70                                       |
| ADJUSTMENT OF RATES/TAXES<br>AS AT   |              |  |  |
| Water Corp Rates<br>Nil Adjustment.  |              |  |  |
| Rates<br>Nil Adjustment.   |              |  |  |
| Land Tax Not Applicable  |              |  |  |
| Balance due by you prior to settlement   |              |  | 160.63   |
| E&OE   | \$           | 1,269.90   | \$1,269.90   |

28 January 2020 Raphael Charles Maguire & Alexander Andrew Maguire & Elizabeth 6 Dinghy Place OCEAN REEF WA 6027 Mary 1 ysoe PO Box 2080, Marmion 6020 • Telephone: (08) 9448 4922 Facsimile: (08) 9448 4957 Mobile: 0414 838 079 Email: myhouse@iinet.net.au www.myhousesettlements.com.au

#### TAX INVOICE (ABN: 36103593084)

#### PURCHASE OF LOTS 1352 & 3268, ROBIN ROAD, ROLEYSTONE RAPHAEL CHARLES MAGUIRE & ALEXANDER ANDREW MAGUIRE &

ELIZABETH MARY TYSOE

| Description  | Price    | GST      | Total    |
|--|----------|----------|----------|
| <b>Costs &amp; Fees</b><br>Settlement Fee (incl GST) | 90.91    | 9.09     | 100.00   |
| Enquiry Fees   |          |          |          |
| <b>Disbursements</b><br>Landgate Title Search Fees   | 47.64    | 4.76     | 52.40    |
| Totals   | \$138.55 | \$ 13.85 | \$152.40 |

TOTAL INCLUDING GST: \$152.40



14 May 2020

Mr R & Mr A Maguire; Ms E Tysoe c/- 6 Dinghy Place Ocean Reef WA 6027

Dear Raphael, Alexander & Elizabeth,

Listing Reference Number: 11364

| Description:                            | Commission |
|---|------------|
| DEALING: 7 To 21 Robin Road, Roleystone | \$4,500.00 |
| GST                                     | \$450.00   |
|   |            |
| Total Amount Payable (Inc G.S.T):       | \$4,950.00 |

### T A X INVOICE ABN: 93 079 630 916

#### Please deposit amount payable into:

Acc. Name:Peard & Associates Sales Trust AccountBSB:086-420Acc. Number:55-602-4366Ref:Property Address

| Hillarys     | Shop 69, Sorrento Quay, Hillarys Boat Harbour (08) 9447 0011   |
|--------------|--|
| Canning Vale | 181 Roberts Road, Subiaco (08) 6350 0700                       |
| Joondalup    | Suite 9/11 Boas Ave, Joondalup (08) 9300 9050                  |
| Karratha     | Shop 3, Karratha City Shopping Centre, Karratha (08) 9183 8300 |
| Leederville  | 181 Roberts Road, Subiaco (08) 9202 6700                       |
| Mandurah     | 89 Mandurah Tce, Mandurah (08) 9581 4555                       |

Mindarie Mt Lawley Rockingham Scarborough Swan Valley Victoria Park

1/28 Anchorage Dr, Mindarie (08) 9407 1888
181 Roberts Road, Subiaco (08) 9371 2000
Shop 9/5-7 Railway Tce, Rockingham (08) 9527 5888
5/68 Scarborough Beach Rd, Scarborough (08) 9245 3999
1/25 The Broadway, Ellenbrook (08) 6296 0700
181 Roberts Road, Subiaco (08) 9253 9000

|   | 1                             |  | HOUSE<br>TY SETTLEMENTS  |
|---|-------------------------------|--|--|
| 14 April 2020   | Our ref: 8474                 | ► Suite 1,<br>128 We                       | ABN 36 103 593 084<br>est Coast Drive,   |
| S   | TATEMENT                      | Sorrento                                   | o, Western Australia 6020<br>2080, Marmion 6020  |
| SALE OF LOT 3, 11 ROBIN ROAD,<br>RAPHAEL CHARLES MAGUIRE & E<br>ANDREW MAGUIRE  | ROLEYSTONE<br>LIZABETH MARY T | YSOE & ALEXAN<br>Mobile:<br>Email:         | ne: (08) 9448 4922<br>DE(R8) 9448 4957<br>0414 838 079<br>myhouse@iinet.net.au<br>yhousesettlements.com.au<br>Credit |
| Sale Price<br>GST Withholding due to Commission   | er                            | 19,600.00                                  | 280,000.00   |
| Settlement Fee (incl GST) (\$890.41 l   | ess 55% Disc)                 | 400.00                                     |  |
| Landgate Title Search Fees<br>Postage, Petties, Telephone, Fax<br>PEXA/Attendance Fee<br>Privacy & Compliance Fee<br>Bank Cheque Fees |                               | 72.16<br>30.00<br>114.07<br>55.00<br>10.00 |  |
| ADJUSTMENT OF RATES/TAXES<br>AS AT 14-04-2020   |                               |  |  |
| Water Corp 2019/2020, monies held in trust pending receipt of rates.  |                               | 500.00                                     |  |
| City Of Armadale 2019/2020, monies in trust pending receipt of rates.   | held                          | 500.00                                     |  |
| Land Tax 2019/2020 \$39.59 S.O.B.<br>Your share 289 days \$31.26<br>Less \$39.59 Already Paid<br>Your refund                          |                               |  | 8.33   |
| Strata Levies Nil Adjustment  |                               |  |  |
| Balance due to you at settlement  |                               | 258,727.10                                 |  |
| E & O E   | -                             | \$280,008.33                               | \$280,008.33   |

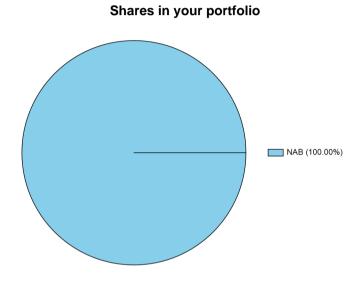


# Financial Year Summary

### 1 JULY 2019 - 30 JUNE 2020

| Portfolio Valuation | Account Number | Account Name   | Value as at 30 June 2020 |
|---------------------|----------------|--|--------------------------|
| Shares              | 6324725        | MR RAPHAEL CHARLES MAGUIRE<br>+ MRS ELIZABETH MARY TYSOE<br><raphael a="" c="" f="" maguire="" s=""></raphael> | \$14,138.72              |
| TOTAL PORTFOLIO VAL | UE             |  | \$14,138.72              |

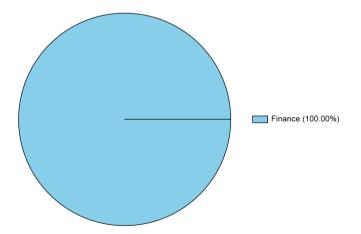
#### Allocation as at 30 June 2020



| Estimated Interest & Dividends                          | 2019-2020 Financial Year |
|---|--------------------------|
| Est. Franked Dividends                                  | \$0.00                   |
| Est. Unfranked Dividends                                | \$0.00                   |
| Est. Franking Credits                                   | \$0.00                   |
| Est. Interest Received from Interest<br>Rate Securities | \$0.00                   |
| TOTAL INCOME  | \$0.00                   |

| Fees & Charges                 | 2019-2020 Financial Year |
|--------------------------------|--------------------------|
| Total Brokerage (inc. GST)     | \$322.18                 |
| Total Subscriptions (inc. GST) | \$0.00                   |
| Other Fees (inc. GST)          | Nil                      |
| TOTAL FEES & CHARGES           | \$322.18                 |

#### Sectors in your portfolio





30 JUNE 2020

#### SHARES - 6324725 - HIN 69624090

MR RAPHAEL CHARLES MAGUIRE + MRS ELIZABETH MARY TYSOE <RAPHAEL C MAGUIRE S/F A/C>

| Portfolio  | Units | Unit Price | Portfolio Value | % of Portfolio |
|--|-------|------------|-----------------|----------------|
| NAB - NATIONAL AUST. BANK FPO (ORDINARY FULLY<br>PAID) | 776   | \$18.2200  | \$14,138.72     | 100.00%        |
|  |       | TOTAL      | \$14,138.72     | 100.00%        |



# **Transaction Summary**

#### 1 JULY 2019 - 30 JUNE 2020

#### SHARES - 6324725 - HIN 69624090

MR RAPHAEL CHARLES MAGUIRE + MRS ELIZABETH MARY TYSOE <RAPHAEL C MAGUIRE S/F A/C>

| Total Buys and Sells               | 2019 - 2020 Financial Year |
|------------------------------------|----------------------------|
| Total Buys (inc. Brokerage + GST)  | \$120,537.25               |
| Total Sells (inc. Brokerage + GST) | \$107,264.14               |

| ANZ - ANZ BANKING GRP LTD FPO (ORDINARY FULLY PAID) |          |          |            |              |               |        |          |              |
|---|----------|----------|------------|--------------|---------------|--------|----------|--------------|
| Date  | Туре     | Quantity | Unit Price | Trade Value  | Brokerage+GST | GST    | CNote    | Total Value  |
| 16-Mar-20   | 020 Sell | -600     | \$17.8700  | -\$10,722.00 | \$19.95       | \$1.81 | 31404090 | -\$10,702.05 |
| 13-Mar-20   | )20 Buy  | 600      | \$17.8600  | \$10,716.00  | \$19.95       | \$1.81 | 31381891 | \$10,735.95  |
|   |          |          |            | Sub Total    | \$39.90       | \$3.62 |          | \$33.90      |

| CBA - CO  | CBA - COMMONWEALTH BANK. FPO (ORDINARY FULLY PAID) |          |            |              |               |        |          |              |
|-----------|--|----------|------------|--------------|---------------|--------|----------|--------------|
| Date      | Туре   | Quantity | Unit Price | Trade Value  | Brokerage+GST | GST    | CNote    | Total Value  |
| 16-Mar-20 | 020 Sell   | -200     | \$63.9900  | -\$12,798.00 | \$19.95       | \$1.81 | 31403981 | -\$12,778.05 |
| 13-Mar-20 | )20 Buy  | 200      | \$62.9000  | \$12,580.00  | \$19.95       | \$1.81 | 31381952 | \$12,599.95  |
|           |  |          |            | Sub Total    | \$39.90       | \$3.62 |          | -\$178.10    |

| NAB - N  | IATIONAL AU | JST. BANK FP |            | RY FULLY PA | D)            |        |          |             |
|----------|-------------|--------------|------------|-------------|---------------|--------|----------|-------------|
| Date     | Туре        | Quantity     | Unit Price | Trade Value | Brokerage+GST | GST    | CNote    | Total Value |
| 13-Mar-2 | 2020 Buy    | 600          | \$17.6765  | \$10,605.87 | \$19.95       | \$1.81 | 31379613 | \$10,625.82 |
|          |             |              |            | Sub Total   | \$19.95       | \$1.81 |          | \$10,625.82 |

| WBC - V   | VESTPAC B | ANKING CORF | P FPO (ORD | INARY FULLY  | PAID)         |        |          |              |
|-----------|-----------|-------------|------------|--------------|---------------|--------|----------|--------------|
| Date      | Туре      | Quantity    | Unit Price | Trade Value  | Brokerage+GST | GST    | CNote    | Total Value  |
| 16-Mar-20 | 020 Sell  | -1,200      | \$17.0500  | -\$20,460.00 | \$22.51       | \$2.05 | 31404179 | -\$20,437.49 |
| 13-Mar-20 | 020 Buy   | 600         | \$17.7850  | \$10,671.00  | \$19.95       | \$1.81 | 31383252 | \$10,690.95  |
| 13-Mar-20 | 020 Buy   | 600         | \$17.1200  | \$10,272.00  | \$19.95       | \$1.81 | 31381949 | \$10,291.95  |
|           |           |             |            | Sub Total    | \$62.41       | \$5.67 |          | \$545.41     |

| WPL - W   | WPL - WOODSIDE PETROLEUM FPO (ORDINARY FULLY PAID) |          |            |              |               |         |          |              |
|-----------|--|----------|------------|--------------|---------------|---------|----------|--------------|
| Date      | Туре   | Quantity | Unit Price | Trade Value  | Brokerage+GST | GST     | CNote    | Total Value  |
| 03-Apr-20 | 020 Sell   | -500     | \$20.2100  | -\$10,105.00 | \$19.95       | \$1.81  | 31710543 | -\$10,085.05 |
| 16-Mar-20 | 020 Sell   | -500     | \$19.2990  | -\$9,649.50  | \$19.95       | \$1.81  | 31404056 | -\$9,629.55  |
| 09-Mar-20 | 020 Sell   | -2,000   | \$21.8400  | -\$43,680.00 | \$48.05       | \$4.37  | 31283866 | -\$43,631.95 |
| 09-Mar-20 | 020 Buy  | 3,000    | \$21.8402  | \$65,520.56  | \$72.07       | \$6.55  | 31282178 | \$65,592.63  |
|           |  |          |            | Sub Total    | \$160.02      | \$14.54 |          | \$2,246.08   |

### GST=\$29.29\*75/100=\$21.9675

The transaction summary is only able to display information available to us. Transactions regarding corporate actions or stock transfers are not included and can be found on your statements as issued by the company or the share registry. Transactions for Issuer Sponsored holdings placed through alternative Brokers or the Share Registry are also not included in this summary. Links to some of the key share registries can be found below:

Computershare (http://www.computershare.com/au/Pages/default.aspx) Link Market Services (https://investorcentre.linkmarketservices.com.au/Login.aspx/Login) Security Transfer Registrars (https://www.securitytransfer.com.au/) Advanced Share Registry Services (http://www.advancedshare.com.au/Home.aspx)



# Interest & Estimated Dividend Summary

1 JULY 2019 - 30 JUNE 2020

\$0.00

\$0.00

#### SHARES - 6324725 - HIN 69624090

MR RAPHAEL CHARLES MAGUIRE + MRS ELIZABETH MARY TYSOE <RAPHAEL C MAGUIRE S/F A/C>

#### ESTIMATED DIVIDEND SUMMARY

No data available

TOTAL

#### ESTIMATED INTEREST RECEIVED

No data available

TOTAL

DISCLAIMER

This statement relates to Westpac Online Investing share trading activities which are provided through Westpac Securities Limited ABN 39 087 924 221, AFSL 233723 ("Westpac Securities") by Australian Investment Exchange Limited ABN 71 076 515 930, AFSL 241400 ("the Participant"), a participant of the ASX Group and Chi-X Australia. Information contained in this statement is believed to be accurate at the time the statement is generated. Westpac Securities and its related entities do not accept any liability for any errors or omissions contained in this statement, or any responsibility for any action taken in reliance on this statement is a summary document only and it is not intended to replace any document which contains information that may be required for taxation purposes. It does not constitute tax advice. Although we can give you information about your accounts, we are unable to give you tax advice. If you need more information to complete your tax return, please consult your accountant or tax adviser to obtain professional tax advice. You should retain your CHESS statements, dividend statements, confirmation contract notes and bank account statements for income tax purposes. If there are any errors in this statement, please contact us on 13 13 31 (within Australia) or +61 2 8241 0208 (outside Australia), Monday to Friday between 8am and 7pm (AEST).

| GLOSSARY                           |   |
|------------------------------------|---|
| Units                              | The number of registered securities that you own.   |
| Unit Price                         | The Portfolio Valuation 'Unit Price' is calculated using a 'Reference' Price provided by the ASX which takes into account an adjustment to determine value at Close of Market if the Security does not trade in the Closing Single Price Auction on the Valuation Date. The Unit Price in the Transaction Summary is the average price paid for each unit of stock as detailed in your contract note. |
| Brokerage                          | The fee or charge that is paid by you when transacting a buy or sell.   |
| Holder Identification Number (HIN) | When you are CHESS sponsored with a Broker you will be issued a unique number, called a HIN. Multiple holdings can be registered under the single HIN. A HIN starts with the letter X and usually followed by 10 numbers, e.g. X0001234567.   |
| Dividend                           | A dividend is a payment made to shareholders from the company. This payment is a portion of the company's profits. ASX listed companies typically pay dividends twice a year, usually as an 'interim' dividend and a 'final dividend'. From time to time, a company may also pay a 'special' dividend.  |
| Ex-dividend date                   | The ex-dividend date occurs two business days before the company's Record Date. To be entitled to a dividend a shareholder must have purchased the shares before the ex-dividend date. If you purchase shares on or after that date, the previous owner of the shares (and not you) is entitled to the dividend.  |
| Interim dividend                   | A dividend paid during a year representing a return based on the previous six months' financial performance and the outlook for the future.   |
| Final dividend                     | A dividend paid during a year representing a return based on the previous twelve months' financial performance.   |
| Special dividend                   | A dividend paid by the company outside typical recurring (interim and final) dividend cycle.  |
| Record date                        | The record date is the date the share registries use in determining who is entitled to a dividend or entitlement associated with a security. Those who held the security in the company and were on the register on the record date are eligible for the entitlement.   |
| Payment date                       | The date on which a declared dividend is scheduled to be paid.  |
| Unfranked dividend                 | Dividends which do not carry a franking credit.   |
| Franked dividend                   | Franked dividends are paid to security holders out of profits on which the company has already paid tax.  |
| Franking /Imputation Credit        | A franking credit is your share of tax paid by a company on the profits from which your dividend are paid. They are also known as Imputation Credits.   |
| Total subscriptions                | Total subscriptions can include, but are not limited to: Trader Pro fees, Morningstar research subscription fees and trading alerts.  |
| Other fees                         | Other fees can include, but are not limited to: Off market transfer fees, conditional trading fees (added as brokerage), rejection fees, early and late settlement fees, fail fees, SRN query, rebooking fees, cheque payment fee or cheque dishonour fees and the printing and posting of contract notes.  |
| Corporate action (CA)              | Any action initiated by the company or corporation, for the purpose of giving an entitlement to shareholders.   |

800 Bourke Street Docklands VIC 3008 AUSTRALIA www.nab.com.au



Wednesday, 27 May 2020

### ASX ANNOUNCEMENT

#### NAB announces results of Share Purchase Plan Offer

National Australia Bank Limited (**NAB**) has today announced the results of its Share Purchase Plan (**SPP**) offer.

Given the strong support shown by eligible shareholders, NAB has decided to increase the SPP size by A\$750 million above its original target of A\$500 million, raising a total amount of A\$1.25 billion under the SPP. Approximately 98% of applicants will receive at least their pro-rata allocation.<sup>1,2</sup>

Approximately 88 million new fully paid NAB ordinary shares (**SPP Shares**) will be issued to successful applicants on Tuesday, 2 June 2020 at an issue price of \$14.15 per SPP Share, representing approximately 2.8% of NAB's ordinary shares on issue.

#### 176\*\$14.15=\$2490.40

"We were pleased to provide all of our eligible shareholders with the opportunity to participate in this offer. We received strong interest in the offer, allowing us to increase its size by an additional A\$750 million, and we thank our shareholders for their ongoing support of the bank and its future," NAB Group CEO Ross McEwan said.

"Together with our recently completed institutional placement, the capital raised through the offer will assist us to manage through a range of possible scenarios related to the COVID-19 pandemic, including a prolonged and severe economic downturn.

"We acknowledge our shareholders have a choice where they invest their money. Their support will help ensure we remain a strong bank, ready to deliver on our clear ambition for customers, colleagues and the community."

The issue price of A\$14.15 per SPP Share is equivalent to the issue price paid by investors under the institutional placement launched by NAB in conjunction with the SPP. Further information on the determination of the issue price can be found on NAB's shareholder website at www.nab.com.au/SPP.

The SPP offer was made to approximately 615,000 eligible shareholders, with valid applications received from approximately 155,000 eligible shareholders for a total value of approximately A\$2.9 billion. Valid applications received represented a participation rate of approximately 25% of eligible shareholders (representing 21% by shareholding), with an average application amount of approximately A\$18,500.

The strong interest required a scaling back of valid applications that NAB received under the SPP offer. As anticipated in NAB's announcement on 4 May 2020, the scale back was applied having regard to the pro rata shareholding of eligible shareholders who applied for SPP Shares, subject to a

<sup>&</sup>lt;sup>1</sup> Provided they applied for at least their pro-rata share of SPP Shares. The pro rata shareholding of applicants was based on shareholdings as at the SPP offer record date, being 7.00pm (Melbourne time) on Friday 24 April 2020.

<sup>&</sup>lt;sup>2</sup> A small number of shareholders with larger holdings (representing less than 2% of applicants) may have received less than their pro-rata allocation as a result of the A\$30,000 regulatory cap on applications.

minimum allocation of 176 SPP Shares (being A\$2,490.40 worth of SPP Shares). Eligible shareholders who applied for A\$2,500 or less of SPP Shares will not be subject to any scale back and will receive the amount they applied for, rounded down to reflect a whole number of SPP Shares.

Applications made in New Zealand dollars were converted into Australian dollars with reference to the closing price of the "spot" exchange rate published by Bloomberg on 22 May 2020, which was A\$1.0000 = NZ\$1.0709.

Trading of the SPP Shares is expected to commence on the ASX on 3 June 2020. Holding statements will be despatched to successful applicants from 4 June 2020. Refunds for scaled back applications (as well as withdrawal requests and late and invalid applications) are expected to be made from 4 June 2020.

SPP Shares will rank equally with existing fully paid NAB ordinary shares from their date of issue, noting that they will not be entitled to receive the 2020 interim dividend, given the SPP Shares will be issued after the record date for the 2020 interim dividend.

#### **Investor Enquiries**

For enquiries about the SPP, you can visit NAB's shareholder website at www.nab.com.au/SPP or contact the NAB Information Line on 1300 367 647 (within Australia), 0800 487 016 (within New Zealand) and +61 3 9415 4299 (outside Australia and New Zealand) between 8.00am and 7.30pm (Melbourne time), Monday to Friday.

#### Media

Mark Alexander M: +61 (0) 412 171 447 Jessica Forrest M: +61 (0) 457 536 958

#### **Investor Relations**

Sally Mihell M: +61 (0) 436 857 669

Natalie Coombe M: +61 (0) 477 327 540

#### Shareholder Services

Nicki Papadopoulos M: +61 (0) 437 351 801

#### NOT FOR DISTRIBUTION OR RELEASE IN THE UNITED STATES

This announcement does not constitute an offer to sell, or the solicitation of an offer to buy, any securities in the United States or any other jurisdiction in which such an offer would be illegal. The securities referred to in this announcement have not been, and will not be, registered under the U.S. Securities Act of 1933, as amended (the U.S. Securities Act), or the securities laws of any state or other jurisdiction of the United States. Accordingly, the SPP Shares may not be offered or sold, directly or indirectly, in the United States unless they have been registered under the U.S. Securities Act (which NAB is under no obligation to do) or are offered or sold pursuant to an exemption from, or in a transaction not subject to, the registration requirements of the U.S. Securities Act and applicable securities laws of any state or other jurisdiction of the United States.

The release of this announcement was authorised by Gary Lennon, Group Chief Financial Officer.



Australian Government

Australian Taxation Office

AgentMORA WEALTH ACCOUNTANTS<br/>PTY LTDClientRAPHAEL CHARLES MAGUIRE<br/>SUPERN FDABN83 531 398 683<br/>173 284

# Income tax 551

| Date generated | 30/03/2021 |
|----------------|------------|
| Overdue        | \$0.00     |
| Not yet due    | \$0.00     |
| Balance        | \$0.00     |
|                |            |

## Transactions

8 results found - from 30 March 2019 to 30 March 2021 sorted by processed date ordered newest to oldest

| Processed date | Effective date | Description  | Debit (DR) | Credit (CR) | Balance       |
|----------------|----------------|--|------------|-------------|---------------|
| 18 Mar 2020    | 16 Apr 2020    | Client initiated amended<br>Tax return Self Man<br>Superfund - Income Tax<br>for the period from 01 Jul<br>17 to 30 Jun 18 |            | \$0.00      | \$0.00        |
| 4 Mar 2020     | 3 Mar 2020     | Payment received   |            | \$259.00    | \$0.00        |
| 14 Feb 2020    | 16 Mar 2020    | Client initiated amended<br>Tax return Self Man<br>Superfund - Income Tax<br>for the period from 01 Jul<br>16 to 30 Jun 17 |            | \$0.00      | \$259.00 DR   |
| 14 Jan 2020    | 18 May 2020    | Tax return Self Man<br>Superfund - Income Tax<br>for the period from 01 Jul<br>18 to 30 Jun 19                             | \$259.00   |             | \$259.00 DR   |
| 16 May 2019    | 21 May 2019    | EFT refund for Income<br>Tax for the period from<br>01 Jul 17 to 30 Jun 18   | \$2,270.03 |             | \$0.00        |
| 16 May 2019    | 16 May 2019    | Interest on overpayment<br>for Income Tax for the<br>period from 01 Jul 17 to<br>30 Jun 18                                 |            | \$0.96      | \$2,270.03 CR |
| 15 May 2019    | 15 May 2019    | Interest on No-TFN tax<br>offset for the period from<br>01 Jul 17 to 30 Jun 18   |            | \$0.00      | \$2,269.07 CR |

| Processed date | Effective date | Description  | Debit (DR) | Credit (CR) | Balance       |
|----------------|----------------|--|------------|-------------|---------------|
| 15 May 2019    | 15 May 2019    | Tax return Self Man<br>Superfund - Income Tax<br>for the period from 01 Jul<br>17 to 30 Jun 18 |            | \$2,269.07  | \$2,269.07 CR |



Australian Government

Australian Taxation Office

AgentMORA WEALTH ACCOUNTANTS<br/>PTY LTDClientRAPHAEL CHARLES MAGUIRE<br/>SUPERN FDABN83 531 398 683<br/>173 284

# Activity statement 001

| Date generated | 30/03/2021 |
|----------------|------------|
| Overdue        | \$0.00     |
| Not yet due    | \$0.00     |
| Balance        | \$0.00     |

## Transactions

25 results found - from 30 March 2019 to 30 March 2021 sorted by processed date ordered newest to oldest

| Processed date | Effective date | Description   | Debit (DR)  | Credit (CR) | Balance        |
|----------------|----------------|---|-------------|-------------|----------------|
| 28 Jan 2021    | 2 Feb 2021     | EFT refund for GST for<br>the period from 01 Jul<br>20 to 30 Sep 20                           | \$31,982.00 |             | \$0.00         |
| 28 Jan 2021    | 2 Nov 2020     | General interest charge   |             |             | \$31,982.00 CR |
| 27 Jan 2021    | 2 Mar 2021     | Client initiated<br>amended Activity<br>Statement for the<br>period ending 31 Dec<br>20 - GST | \$34,601.00 |             | \$31,982.00 CR |
| 13 Jan 2021    | 12 Jan 2021    | GST Property Credit<br>Received   |             | \$17,570.00 | \$66,583.00 CR |
| 13 Jan 2021    | 12 Jan 2021    | GST Property Credit<br>Received   |             | \$17,031.00 | \$49,013.00 CR |
| 12 Jan 2021    | 2 Mar 2021     | Original Activity<br>Statement for the<br>period ending 31 Dec<br>20 - GST                    |             | \$24,793.00 | \$31,982.00 CR |
| 12 Jan 2021    | 15 Jan 2021    | EFT refund for GST for<br>the period from 01 Oct<br>20 to 31 Dec 20                           | \$8,802.00  |             | \$7,189.00 CR  |
| 12 Jan 2021    | 12 Jan 2021    | General interest charge   |             |             | \$15,991.00 CR |

| Processed date | Effective date | Description   | Debit (DR)  | Credit (CR) | Balance        |
|----------------|----------------|---|-------------|-------------|----------------|
| 12 Jan 2021    | 28 Oct 2020    | Client initiated<br>amended Activity<br>Statement for the<br>period ending 30 Sep<br>20 - GST |             | \$31,982.00 | \$15,991.00 CR |
| 2 Nov 2020     | 2 Nov 2020     | General interest charge   |             |             | \$15,991.00 DR |
| 22 Oct 2020    | 28 Oct 2020    | Original Activity<br>Statement for the<br>period ending 30 Sep<br>20 - GST                    | \$15,991.00 |             | \$15,991.00 DR |
| 4 Sep 2020     | 4 Sep 2020     | General interest charge   |             |             | \$0.00         |
| 4 Sep 2020     | 3 Sep 2020     | Payment received  |             | \$2,333.00  | \$0.00         |
| 13 Aug 2020    | 5 Aug 2020     | GST Property Credit<br>Received   |             | \$19,600.00 | \$2,333.00 DR  |
| 12 Aug 2020    | 28 Jul 2020    | Original Activity<br>Statement for the<br>period ending 30 Jun<br>20 - GST                    | \$21,933.00 |             | \$21,933.00 DR |
| 18 May 2020    | 21 May 2020    | EFT refund for GST for<br>the period from 01 Jan<br>20 to 31 Mar 20                           | \$1,222.00  |             | \$0.00         |
| 18 May 2020    | 28 Apr 2020    | Original Activity<br>Statement for the<br>period ending 31 Mar<br>20 - GST                    |             | \$1,222.00  | \$1,222.00 CR  |
| 5 Feb 2020     | 28 Feb 2020    | Original Activity<br>Statement for the<br>period ending 31 Dec<br>19 - GST                    |             | \$10,115.00 | \$0.00         |
| 5 Feb 2020     | 10 Feb 2020    | EFT refund for GST for<br>the period from 01 Oct<br>19 to 31 Dec 19                           | \$10,115.00 |             | \$10,115.00 DR |
| 5 Feb 2020     | 14 Dec 2019    | General interest charge   |             |             | \$0.00         |
| 31 Oct 2019    | 28 Oct 2019    | Original Activity<br>Statement for the<br>period ending 30 Sep<br>19                          |             | \$0.00      | \$0.00         |
|                |                |   |             |             |                |

| Processed date | Effective date | Description  | Debit (DR)  | Credit (CR) | Balance        |
|----------------|----------------|--|-------------|-------------|----------------|
| 21 Aug 2019    | 29 Jul 2019    | Original Activity<br>Statement for the<br>period ending 30 Jun<br>19 - GST |             | \$196.00    | \$196.00 CR    |
| 10 May 2019    | 15 May 2019    | Cheque refund  | \$28,454.00 |             | \$0.00         |
| 10 May 2019    | 29 Apr 2019    | Original Activity<br>Statement for the<br>period ending 31 Mar<br>19 - GST |             | \$28,454.00 | \$28,454.00 CR |



Australian Government Australian Taxation Office

AgentMORA WEALTH ACCOUNTANTS<br/>PTY LTDClientRAPHAEL CHARLES MAGUIRE<br/>SUPERN FDABN83 531 398 683

# Print activity statement

| Accou       | nt  | Period                 | Document<br>ID | GST acc<br>method | ounting  |
|-------------|---|------------------------|----------------|-------------------|----------|
|             | statement – 001 – RAPHAEL<br>ES MAGUIRE SUPERN FD | Apr 2019 – Jun<br>2019 | 4050658384     | 43 Cash           |          |
| Receip      | t ID  | Unavailal              | ble            |                   |          |
| Date lodged |   | 20 Augus               | st 2019        |                   |          |
| Payme       | nt due date                                       | 29 July 2              | 019            |                   |          |
| State       | ment summary                                      |                        |                |                   |          |
|             |   |                        | Reported       | Owed to           | Owed by  |
| Descri      | ption   |                        | Value          | ΑΤΟ               | ΑΤΟ      |
| Goods       | and services tax (GST)                            |                        |                |                   |          |
| 1A          | Owed to ATO                                       |                        |                | \$0.00            |          |
| 1B          | Owed by ATO                                       |                        |                |                   | \$196.00 |
| G1          | Total sales                                       |                        | \$0.00         |                   |          |
|             | Does this include GST?                            |                        |                |                   |          |

# **Refund amount**

\$196.00

This amount is refundable (it may be offset against any other tax debt).





Biller code 75556 Ref 835313986833360

#### Telephone and Internet Banking - BPAY®

Contact your bank or financial institution to make this payment from your cheque, savings, debit or credit card account.

For more information see www.bpay.com.au

### Australia Post

Payment can be made in person at Australia Post outlets with cash, cheque or money order using the barcode below.

Payment reference number 835313986833360



\*171 835313986833360



Australian Government Australian Taxation Office

AgentMORA WEALTH ACCOUNTANTS<br/>PTY LTDClientRAPHAEL CHARLES MAGUIRE<br/>SUPERN FDABN83 531 398 683

# Print activity statement

| Αссοι   | unt  | Period                 | Document<br>ID | GST acc<br>method | ounting |
|---------|--|------------------------|----------------|-------------------|---------|
|         | y statement – 001 – RAPHAEL<br>LES MAGUIRE SUPERN FD | Jul 2019 – Sep<br>2019 | 4054419082     | 28 Cash           |         |
| Receip  | ot ID  | Unavailat              | ble            |                   |         |
| Date lo | odged  | 25 Octob               | er 2019        |                   |         |
| Payme   | ent due date   | 28 Octob               | er 2019        |                   |         |
| State   | ement summary  |                        |                |                   |         |
|         |  | 1                      | Reported       | Owed to           | Owed by |
| Descr   | iption   |                        | Value          | ΑΤΟ               | ΑΤΟ     |
| Good    | s and services tax (GST)                             |                        |                |                   |         |
| 1A      | Owed to ATO  |                        |                | \$0.00            |         |
| 1B      | Owed by ATO  |                        |                |                   | \$0.00  |
| G1      | Total sales  |                        | \$0.00         |                   |         |
|         | Does this include GST?                               |                        |                |                   |         |

## No amount payable

\$0.00

### **BPAY<sup>®</sup>**

BPAY

Biller code 75556 Ref 835313986833360

#### Telephone and Internet Banking - BPAY®

Contact your bank or financial institution to make this payment from your cheque, savings, debit or credit card account.

For more information see www.bpay.com.au

### Australia Post

Payment can be made in person at Australia Post outlets with cash, cheque or money order using the barcode below.

#### Payment reference number

835313986833360





Australian Government Australian Taxation Office

AgentMORA WEALTH ACCOUNTANTS<br/>PTY LTDClientRAPHAEL CHARLES MAGUIRE<br/>SUPERN FDABN83 531 398 683

# Print activity statement

| Accou             | int  | Period                 | Document<br>ID | GST acc<br>method | ounting     |
|-------------------|--|------------------------|----------------|-------------------|-------------|
| -                 | y statement – 001 – RAPHAEL<br>LES MAGUIRE SUPERN FD | Oct 2019 – Dec<br>2019 | 40577098329    | Cash              |             |
| Receipt ID        |  | Unavailab              | le             |                   |             |
| Date lodged       |  | 31 Januar              | y 2020         |                   |             |
| Payme             | ent due date   | 28 February 2020       |                |                   |             |
| Statement summary |  |                        |                |                   |             |
|                   |  | F                      | Reported       | Owed to           | Owed by     |
| Descr             | iption   |                        | Value          | ΑΤΟ               | ΑΤΟ         |
| Goods             | s and services tax (GST)                             |                        |                |                   |             |
| 1A                | Owed to ATO  |                        |                | \$0.00            |             |
| 1B                | Owed by ATO  |                        |                |                   | \$10,115.00 |
| G1                | Total sales  |                        | \$0.00         |                   |             |
|                   | Does this include GST?                               |                        |                |                   |             |

# **Refund amount**

\$10,115.00

This amount is refundable (it may be offset against any other tax debt).





Biller code 75556 Ref 835313986833360

#### Telephone and Internet Banking - BPAY®

Contact your bank or financial institution to make this payment from your cheque, savings, debit or credit card account.

For more information see www.bpay.com.au

### Australia Post

Payment can be made in person at Australia Post outlets with cash, cheque or money order using the barcode below.

Payment reference number 835313986833360



\*171 835313986833360



Australian Government Australian Taxation Office

AgentMORA WEALTH ACCOUNTANTS<br/>PTY LTDClientRAPHAEL CHARLES MAGUIRE<br/>SUPERN FDABN83 531 398 683

# Print activity statement

| Account   | Period                 | Document<br>ID | GST accounting method |            |
|---|------------------------|----------------|-----------------------|------------|
| Activity statement – 001 – RAPHAEL<br>CHARLES MAGUIRE SUPERN FD | Jan 2020 – Mar<br>2020 | 40609265012    | Cash                  |            |
| Receipt ID  | Unavailab              | le             |                       |            |
| Date lodged   | 12 May 2020            |                |                       |            |
| Payment due date  | 28 April 20            | 28 April 2020  |                       |            |
| Statement summary   |                        |                |                       |            |
|   | F                      | Reported (     | Owed to               | Owed by    |
| Description   |                        | Value          | ΑΤΟ                   | ΑΤΟ        |
| Goods and services tax (GST)                                    |                        |                |                       |            |
| 1A Owed to ATO  |                        |                | \$0.00                |            |
| 1B Owed by ATO  |                        |                |                       | \$1,222.00 |
| G1 Total sales  |                        | \$38.00        |                       |            |
| Does this include GST?  |                        |                |                       |            |

# **Refund amount**

\$1,222.00

This amount is refundable (it may be offset against any other tax debt).

### **BPAY<sup>®</sup>**



Biller code 75556 Ref 835313986833360

#### Telephone and Internet Banking - BPAY®

Contact your bank or financial institution to make this payment from your cheque, savings, debit or credit card account.

For more information see www.bpay.com.au

### Australia Post

Payment can be made in person at Australia Post outlets with cash, cheque or money order using the barcode below.

Payment reference number 835313986833360



\*171 835313986833360



Australian Government Australian Taxation Office

AgentMORA WEALTH ACCOUNTANTS<br/>PTY LTDClientRAPHAEL CHARLES MAGUIRE<br/>SUPERN FDABN83 531 398 683

# Print activity statement

| Αссοι   | unt   | Period                 | Documen<br>ID | t GST acc<br>method | unting   |  |
|---------|---|------------------------|---------------|---------------------|----------|--|
|         | y statement – 001 – RAPHAEL<br>RLES MAGUIRE SUPERN FD | Apr 2020 – Jun<br>2020 | 406421167     | 780 Cash            |          |  |
| Receip  | ot ID   | Unavailat              | ble           |                     |          |  |
| Date lo | odged   | 05 August 2020         |               |                     |          |  |
| Payme   | ent due date  | 28 July 20             | 28 July 2020  |                     |          |  |
| State   | ement summary   |                        |               |                     |          |  |
|         |   | I                      | Reported      | Owed to             | Owed by  |  |
| Descr   | iption  |                        | Value         | ΑΤΟ                 | ΑΤΟ      |  |
| Good    | s and services tax (GST)                              |                        |               |                     |          |  |
| 1A      | Owed to ATO   |                        |               | \$22,446.00         |          |  |
| 1B      | Owed by ATO   |                        |               |                     | \$513.00 |  |
| G1      | Total sales   | \$28                   | 30,000.00     |                     |          |  |
|         | Does this include GST?                                |                        |               |                     |          |  |

# Amount owing to ATO

\$21,933.00

### **BPAY<sup>®</sup>**



Biller code 75556 Ref 835313986833360

#### Telephone and Internet Banking - BPAY<sup>®</sup>

Contact your bank or financial institution to make this payment from your cheque, savings, debit or credit card account.

For more information see www.bpay.com.au

### Australia Post

Payment can be made in person at Australia Post outlets with cash, cheque or money order using the barcode below.

#### Payment reference number

835313986833360



Account Transactions (INTERIM) Raphael Charles Maguire Super Fund For the period 1 July 2019 to 22 June 2020 Cash Basis

Entity is SMSF.

| Date        | Description                                     | Reference  | Currency | Net (AUD)   | GST (AUD) Account<br>Type | Entity |
|-------------|---|--|----------|-------------|---------------------------|--------|
| GST         |   |  |          |             |                           |        |
| 06 Sep 2019 | Payment: ATO                                    | INV-0028   | AUD      | 196.00      | 0.00 Liability            | SMSF   |
| 04 Nov 2019 | Payment: Abbie Holdings Pty Ltd                 | Robin Glades Development - Progress Payment 3 - Invoice INV-0031       | AUD      | (10,115.07) | 0.00 Liability            | SMSF   |
| 13 Jan 2020 | Payment: Mora Wealth Accountants                | Invoice 2949 - Raphael Charles Maguire Super Fund 2019 Income tax pack | AUD      | (201.00)    | 0.00 Liability            | SMSF   |
| 20 Jan 2020 | Payment: Abbie Holdings Pty Ltd                 | Robin Glades Development - Progress Payment 3 - Invoice INV-0031       | AUD      | (979.22)    | 0.00 Liability            | SMSF   |
| 10 Feb 2020 | Payment: ATO                                    | INV-0037   | AUD      | 10,115.00   | 0.00 Liability            | SMSF   |
| 24 Feb 2020 | Payment: My House Property Settlements          | Landgate Lodgement Robin Glades - \$152.40                             | AUD      | (13.85)     | 0.00 Liability            | SMSF   |
| 09 Mar 2020 | Woodside Petroleum Limited                      | C31283866  | AUD      | (4.37)      | 0.00 Liability            | SMSF   |
| 09 Mar 2020 | Woodside Petroleum Limited                      | C31282178 - Buy 3000 WPL Shares  | AUD      | (6.55)      | 0.00 Liability            | SMSF   |
| 13 Mar 2020 | National Australia Bank Limited                 | C31379613  | AUD      | (1.81)      | 0.00 Liability            | SMSF   |
| 13 Mar 2020 | Australia and New Zealand Banking Group Limited | C31381891  | AUD      | (1.81)      | 0.00 Liability            | SMSF   |
| 13 Mar 2020 | Westpac Banking Corporation                     | C31381949  | AUD      | (1.81)      | 0.00 Liability            | SMSF   |
| 13 Mar 2020 | Commonwealth Bank of Australia                  | C31381952  | AUD      | (1.81)      | 0.00 Liability            | SMSF   |
| 13 Mar 2020 | Westpac Banking Corporation                     | C31383252  | AUD      | (1.81)      | 0.00 Liability            | SMSF   |
| 16 Mar 2020 | Australia and New Zealand Banking Group Limited | C31404090  | AUD      | (1.81)      | 0.00 Liability            | SMSF   |
| 16 Mar 2020 | Woodside Petroleum Limited                      | C31404056  | AUD      | (1.81)      | 0.00 Liability            | SMSF   |
| 16 Mar 2020 | Commonwealth Bank of Australia                  | C31403981  | AUD      | (1.81)      | 0.00 Liability            | SMSF   |
| 16 Mar 2020 | Westpac Banking Corporation                     | C31404179  | AUD      | (2.05)      | 0.00 Liability            | SMSF   |
| 03 Apr 2020 | Woodside Petroleum Limited                      | C1710543   | AUD      | (1.81)      | 0.00 Liability            | SMSF   |
| 14 Apr 2020 | Payment: Jack and Sue Dowling                   | INV-0042   | AUD      | (19,600.00) | 0.00 Liability            | SMSF   |
| 14 Apr 2020 | Payment: Jack and Sue Dowling                   | INV-0042   | AUD      | 22,385.02   | 0.00 Liability            | SMSF   |
| 13 May 2020 | Payment: Peard Real Estate                      | Robin Glades Advertising Charges                                       | AUD      | (450.00)    | 0.00 Liability            | SMSF   |
| 21 May 2020 | Payment: ATO                                    | INV-0041   | AUD      | 1,222.00    | 0.00 Liability            | SMSF   |
| Total GST   |   |  |          | 2,529.62    | 0.00                      |        |

#### Prepayments & Overpayments

| 19 May 2020    | National Australia Bank Limited - WITHDRAWAL<br>ONLINE 2487659 BPAY NAB SPP NAB Share Issue                    | NAB Share Issue Overpayment   | AUD              | 27,509.60   | 0.00 Asset     | SMSF |
|----------------|--|---|------------------|-------------|----------------|------|
| 09 Jun 2020    | National Australia Bank Limited - WITHDRAWAL<br>ONLINE 2487659 BPAY NAB SPP NAB Share Issue -<br>Excess Refund | NAB Share Issue Overpayment - REFUND  | AUD              | (27,509.60) | 0.00 Asset     | SMSF |
| Total Prepayme | ents & Overpayments  |   |                  | 0.00        | 0.00           |      |
| SMSF - Acc     | ounting  |   |                  |             |                |      |
| 13 Jan 2020    | Payment: Mora Wealth Accountants   | Invoice 2949 - Raphael Charles Maguire Super Fund 2019 Income tax<br>pack                     | AUD              | 1,550.00    | 155.00 Expense | SMSF |
| 13 Jan 2020    | Payment: Mora Wealth Accountants   | Invoice 2949 - Raphael Charles Maguire Super Fund 2019 Income tax<br>pack                     | AUD              | 300.00      | 30.00 Expense  | SMSF |
| 13 Jan 2020    | Payment: Mora Wealth Accountants   | Invoice 2949 - Raphael Charles Maguire Super Fund 2019 Income tax<br>pack                     | AUD              | 160.00      | 16.00 Expense  | SMSF |
| Total SMSF - A | ccounting  |   |                  | 2,010.00    | 201.00         |      |
| SMSF - App     | lication Fees  |   |                  |             |                |      |
| 13 Jan 2020    | Payment: Landgate  | Landgate Application Fees for Robin Road Subdivision Green Title and Stage 1 Survey Strata    | <sup>d</sup> AUD | 156.65      | 0.00 Expense   | SMSF |
| 13 Jan 2020    | Payment: Landgate  | Landgate Application Fees for Robin Road Subdivision Green Title and Stage 1 Survey Strata    | <sup>d</sup> AUD | 193.52      | 0.00 Expense   | SMS  |
| 13 Jan 2020    | Payment: Landgate  | Landgate Application Fees for Robin Road Subdivision Green Title and Stage 1 Survey Strata    | <sup>d</sup> AUD | 292.20      | 0.00 Expense   | SMSF |
| 13 Jan 2020    | Payment: Landgate  | Landgate Application Fees for Robin Road Subdivision Green Title and Stage 1 Survey Strata    | <sup>d</sup> AUD | 146.10      | 0.00 Expense   | SMSF |
| 13 Jan 2020    | Payment: Landgate  | Landgate Application Fees for Robin Road Subdivision Green Title and<br>Stage 1 Survey Strata | <sup>d</sup> AUD | 146.10      | 0.00 Expense   | SMSF |
| 14 Jan 2020    | Payment: Landgate  | Landgate Application Fees for Robin Road Subdivision Green Title and<br>Stage 1 Survey Strata | <sup>d</sup> AUD | 29.28       | 0.00 Expense   | SMSF |
| 14 Jan 2020    | Payment: Landgate  | Landgate Application Fees for Robin Road Subdivision Green Title and<br>Stage 1 Survey Strata | <sup>d</sup> AUD | 36.18       | 0.00 Expense   | SMSF |
| 14 Jan 2020    | Payment: Landgate  | Landgate Application Fees for Robin Road Subdivision Green Title and<br>Stage 1 Survey Strata | <sup>d</sup> AUD | 54.62       | 0.00 Expense   | SMSF |
| 14 Jan 2020    | Payment: Landgate  | Landgate Application Fees for Robin Road Subdivision Green Title and Stage 1 Survey Strata    | <sup>d</sup> AUD | 27.31       | 0.00 Expense   | SMSF |
| 14 Jan 2020    | Payment: Landgate  | Landgate Application Fees for Robin Road Subdivision Green Title and<br>Stage 1 Survey Strata | <sup>d</sup> AUD | 27.31       | 0.00 Expense   | SMSF |
| 24 Feb 2020    | Payment: My House Property Settlements   | Landgate Lodgement Robin Glades - \$152.40  | AUD              | 90.91       | 9.09 Expense   | SMS  |
| 24 Feb 2020    | Payment: My House Property Settlements   | Landgate Lodgement Robin Glades - \$152.40  | AUD              | 47.64       | 4.76 Expense   | SMS  |
| 24 Feb 2020    | Payment: Landgate  | Landgate Application Fees for Robin Road Subdivision Green Title and Stage 1 Survey Strata    | <sup>d</sup> AUD | 1.37        | 0.00 Expense   | SMSF |
|                |  |   |                  |             |                |      |

|                   | Woodside Petroleum Limited - Brokerage Fees<br>Brokerage Fees<br>Velopment Costs<br>City of Armadale - Public Open Space Cash in Lieu - Lot<br>1352/3268 Robin Road ROLEYSTONE<br>Payment: Abbie Holdings Pty Ltd | C1710543<br>POS CIL Contribution (WAPC 965-17)<br>Robin Glades Development - Progress Payment 3 - Invoice INV-0031 | AUD<br>AUD<br>AUD | 18.14<br>292.92<br>38,000.00<br>101,150.77 | 1.81 Expense<br>29.26<br>0.00 Expense<br>10,115.07 Expense | SMSF |
|-------------------|---|--|-------------------|--|--|------|
| SMSF - Dev        | Prokerage Fees<br>velopment Costs<br>City of Armadale - Public Open Space Cash in Lieu - Lot  |  | _                 | 292.92                                     | 29.26  |      |
|                   | Brokerage Fees<br>velopment Costs   | C1710543   | AUD               | -  | •  | SMSF |
| I ULAI SIVISE - E | <u> </u>  | C1710543   | AUD               | -  | •  | SMSF |
| Total SMSE F      | <u> </u>  | C1710543   | AUD               | -  | •  | SMSF |
| 03 Apr 2020       |   |  |                   | 1011                                       | 1 01 5.00000   |      |
| 16 Mar 2020       | Westpac Banking Corporation - Brokerage Fees  | C31404179  | AUD               | 20.46                                      | 2.05 Expense   | SMSF |
| 16 Mar 2020       | Commonwealth Bank of Australia - Brokerage Fees   | C31403981  | AUD               | 18.14                                      | 1.81 Expense   |      |
| 16 Mar 2020       | Woodside Petroleum Limited - Brokerage Fees   | C31404056  | AUD               | 18.14                                      | 1.81 Expense   | SMSF |
| 16 Mar 2020       | Australia and New Zealand Banking Group Limited -<br>Brokerage Fees   | C31404090  | AUD               | 18.14                                      | 1.81 Expense   | SMSF |
| 3 Mar 2020        | Westpac Banking Corporation - Brokerage Fees  | C31383252  | AUD               | 18.14                                      | 1.81 Expense   | SMSF |
| 3 Mar 2020        | Commonwealth Bank of Australia - Brokerage Fees   | C31381952  | AUD               | 18.14                                      | 1.81 Expense   | SMSF |
| 3 Mar 2020        | Westpac Banking Corporation - Brokerage Fees  | C31381949  | AUD               | 18.14                                      | 1.81 Expense   | SMSF |
| 3 Mar 2020        | Australia and New Zealand Banking Group Limited -<br>Brokerage Fee  | C31381891  | AUD               | 18.14                                      | 1.81 Expense   | SMSF |
| 3 Mar 2020        | National Australia Bank Limited - Brokerage Fees  | C31379613  | AUD               | 18.14                                      | 1.81 Expense   | SMSF |
| )9 Mar 2020       | Woodside Petroleum Limited - Brokerage Costs  | C31282178 - Buy 3000 WPL Shares  | AUD               | 65.52                                      | 6.55 Expense   | SMSF |
| 09 Mar 2020       | Woodside Petroleum Limited - Brokerage fees   | C31283866  | AUD               | 43.68                                      | 4.37 Expense   | SMSF |
|                   | kerage Fees   |  |                   | - ,  |  |      |
| Total SMSE - A    | Application Fees  | Stage I Survey Strata  |                   | 1.256.05                                   | 13.85  |      |
| 24 Feb 2020       | Payment: Landgate   | Landgate Application Fees for Robin Road Subdivision Green Title and<br>Stage 1 Survey Strata                      | AUD               | 1.29                                       | 0.00 Expense   | SMSF |
| 24 Feb 2020       | Payment: Landgate   | Landgate Application Fees for Robin Road Subdivision Green Title and Stage 1 Survey Strata                         | AUD               | 1.29                                       | 0.00 Expense   | SMSF |
| 24 Feb 2020       | Payment: Landgate   | Landgate Application Fees for Robin Road Subdivision Green Title and Stage 1 Survey Strata                         | AUD               | 2.58                                       | 0.00 Expense   | SMSF |
| 4 Feb 2020        | Payment: Landgate   | Landgate Application Fees for Robin Road Subdivision Green Title and<br>Stage 1 Survey Strata                      | AUD               | 1.70                                       | 0.00 Expense   | SMSF |

#### SMSF - Income Tax Expense

| 03 Mar 2020 | ATO - Tax return for Self Managed Super Fund FY19 | SMSF FY19 Statement of Account | AUD | 259.00 | 0.00 Expense SMSF |
|-------------|---|--------------------------------|-----|--------|-------------------|
|             |   |                                | NOB | 200.00 |                   |

| Total SMSF - | Income Tax | <pre>K Expense</pre> |
|--------------|------------|----------------------|
|--------------|------------|----------------------|

| SMSF - Inter    | rest Income               |     |        |                   |
|-----------------|---------------------------|-----|--------|-------------------|
| 31 Jul 2019     | Westpac - Interest income | AUD | 34.37  | 0.00 Revenue SMSF |
| 31 Jul 2019     | Westpac - Interest Income | AUD | 76.37  | 0.00 Revenue SMSF |
| 30 Aug 2019     | Westpac - Interest Income | AUD | 50.27  | 0.00 Revenue SMSF |
| 30 Sep 2019     | Westpac - Interest Income | AUD | 0.01   | 0.00 Revenue SMSF |
| 30 Sep 2019     | Westpac - Interest Income | AUD | 51.95  | 0.00 Revenue SMSF |
| 31 Oct 2019     | Westpac - Interest Income | AUD | 46.73  | 0.00 Revenue SMSF |
| 31 Oct 2019     | Westpac - Interest Income | AUD | 0.01   | 0.00 Revenue SMSF |
| 29 Nov 2019     | Westpac - Interest Income | AUD | 17.62  | 0.00 Revenue SMSF |
| 31 Dec 2019     | Westpac - Interest Income | AUD | 0.68   | 0.00 Revenue SMSF |
| 31 Dec 2019     | Westpac - Interest Income | AUD | 17.04  | 0.00 Revenue SMSF |
| 31 Jan 2020     | Westpac - Interest Income | AUD | 16.36  | 0.00 Revenue SMSF |
| 31 Jan 2020     | Westpac - Interest Income | AUD | 0.13   | 0.00 Revenue SMSF |
| 28 Feb 2020     | Westpac - Interest Income | AUD | 14.31  | 0.00 Revenue SMSF |
| 28 Feb 2020     | Westpac - Interest Income | AUD | 0.06   | 0.00 Revenue SMSF |
| 31 Mar 2020     | Westpac - Interest Income | AUD | 1.06   | 0.00 Revenue SMSF |
| 31 Mar 2020     | Westpac - Interest Income | AUD | 6.19   | 0.00 Revenue SMSF |
| 30 Apr 2020     | Westpac - Interest Income | AUD | 0.10   | 0.00 Revenue SMSF |
| 30 Apr 2020     | Westpac - Interest Income | AUD | 25.65  | 0.00 Revenue SMSF |
| 29 May 2020     | Westpac - Interest Income | AUD | 39.32  | 0.00 Revenue SMSF |
| Total SMSF - In | terest Income             |     | 398.23 | 0.00              |

#### SMSF - Land Sales

| 14 Apr 2020     | Payment: Jack and Sue Dowling | INV-0042                         | AUE | 224,460.43 | 22,446.04 Revenue SMSI |
|-----------------|-------------------------------|----------------------------------|-----|------------|------------------------|
| 14 Apr 2020     | Payment: Jack and Sue Dowling | INV-0042                         | AUE | 33,093.53  | 0.00 Revenue SMS       |
| Total SMSF - La | and Sales                     |                                  |     | 257,553.96 | 22,446.04              |
| SMSF - Lan      | d Sales Costs                 |                                  |     |            |                        |
| 14 Apr 2020     | Payment: Jack and Sue Dowling | INV-0042                         | AUE | 363.64     | 36.36 Expense SMS      |
| 14 Apr 2020     | Payment: Jack and Sue Dowling | INV-0042                         | AUE | 65.60      | 6.56 Expense SMS       |
| 14 Apr 2020     | Payment: Jack and Sue Dowling | INV-0042                         | AUE | 27.27      | 2.73 Expense SMS       |
| 14 Apr 2020     | Payment: Jack and Sue Dowling | INV-0042                         | AUE | 103.70     | 10.37 Expense SMS      |
| 14 Apr 2020     | Payment: Jack and Sue Dowling | INV-0042                         | AUE | 50.00      | 5.00 Expense SMS       |
| 14 Apr 2020     | Payment: Jack and Sue Dowling | INV-0042                         | AUE | 10.00      | 0.00 Expense SMS       |
| 13 May 2020     | Payment: Peard Real Estate    | Robin Glades Advertising Charges | AUD | 4,500.00   | 450.00 Expense SMSI    |
| Total SMSF - La | and Sales Costs               |                                  |     | 5,120.21   | 511.02                 |

\$22,446.04-\$61.02=\$22,385.02

259.00 0.00

| SMSF - Pens     | sions Paid  |  |     |             |              |      |
|-----------------|---|--|-----|-------------|--------------|------|
| 22 Dec 2019     | Raphael Charles Maguire - Pension Payment to RCM                                | Pension Payment to RCM                                       | AUD | 80,000.00   | 0.00 Expense | SMSF |
| Total SMSF - Pe | nsions Paid   |  |     | 80,000.00   | 0.00         |      |
| SMSF - Rate     | s and Taxes   |  |     |             |              |      |
| 20 Jan 2020     | Payment: Office of State Revenue  | Land Tax - Lots 1352 & 3268 Robin Road, Roleystone - FY19-20 | AUD | 4,161.30    | 0.00 Expense | SMSF |
| 14 Apr 2020     | Payment: Jack and Sue Dowling   | INV-0042   | AUD | (8.33)      | 0.00 Expense | SMSF |
| Total SMSF - Ra | ites and Taxes  |  |     | 4,152.97    | 0.00         |      |
| SMSF - Rollo    | over  |  |     |             |              |      |
| 22 Dec 2019     | Eqiutable Life - RCM Super fund rollover from United<br>Kingdom Pension Account | RCM Super fund rollover                                      | AUD | 90,983.10   | 0.00 Revenue | SMSF |
| Total SMSF - Ro |   |  |     | 90,983.10   | 0.00         |      |
| SMSF - Sale     | funds in trust  |  |     |             |              |      |
| 14 Apr 2020     | Payment: Jack and Sue Dowling   | INV-0042   | AUD | 500.00      | 0.00 Asset   | SMSF |
| 14 Apr 2020     | Payment: Jack and Sue Dowling   | INV-0042   | AUD | 500.00      | 0.00 Asset   | SMSF |
| Total SMSF - Sa | le funds in trust   |  |     | 1,000.00    | 0.00         |      |
| SMSF - Shar     | e Transactions  |  |     |             |              |      |
| 09 Mar 2020     | Woodside Petroleum Limited - Sell 2000 WPL shares @ 21.8400                     | C31283866  | AUD | (43,680.00) | 0.00 Asset   | SMSF |
| 09 Mar 2020     | Woodside Petroleum Limited - Buy WPL Shares (3000 shares @ \$21.840185)         | C31282178 - Buy 3000 WPL Shares                              | AUD | 65,520.56   | 0.00 Asset   | SMSF |
| 13 Mar 2020     | National Australia Bank Limited - Buy 600 NAB shares @<br>\$17.676450           | C31379613  | AUD | 10,605.87   | 0.00 Asset   | SMSF |
| 13 Mar 2020     | Australia and New Zealand Banking Group Limited - Buy 600 ANZ shares @ \$17.86  | C31381891  | AUD | 10,716.00   | 0.00 Asset   | SMSF |
| 13 Mar 2020     | Westpac Banking Corporation - Buy 600 WBC shares @<br>\$17.12                   | C31381949  | AUD | 10,272.00   | 0.00 Asset   | SMSF |
| 13 Mar 2020     | Commonwealth Bank of Australia - Buy 200 CBA shares<br>@ \$62.90                | C31381952  | AUD | 12,580.00   | 0.00 Asset   | SMSF |
| 13 Mar 2020     | Westpac Banking Corporation - Buy 600 WBC shares @<br>\$17.785                  | C31383252  | AUD | 10,671.00   | 0.00 Asset   | SMSF |
| 16 Mar 2020     | Australia and New Zealand Banking Group Limited - Sell 600 ANZ Shares @ \$17.87 | C31404090  | AUD | (10,722.00) | 0.00 Asset   | SMSF |
| 16 Mar 2020     | Woodside Petroleum Limited - Sell 500 WPL shares @ \$19.299                     | C31404056  | AUD | (9,649.50)  | 0.00 Asset   | SMSF |
| 16 Mar 2020     | Commonwealth Bank of Australia - Sell 200 CBA shares<br>@ \$63.99               | C31403981  | AUD | (12,798.00) | 0.00 Asset   | SMSF |

| Total           |   |                         |     | 609,940.31  | 34,295.46  |      |
|-----------------|---|-------------------------|-----|-------------|------------|------|
| Total SMSF - Sh | nare Transactions   |                         |     | 15,441.33   | 0.00       |      |
| 19 May 2020     | Payment: National Australia Bank Limited                        | Purchase 176 NAB Shares | AUD | 2,490.40    | 0.00 Asset | SMSF |
| 03 Apr 2020     | Woodside Petroleum Limited - Sale of 500 WPL shares @ \$20.21   | C1710543                | AUD | (10,105.00) | 0.00 Asset | SMSF |
| 16 Mar 2020     | Westpac Banking Corporation - Sell 1200 WBC shares<br>@ \$17.05 | C31404179               | AUD | (20,460.00) | 0.00 Asset | SMSF |

This report uses the most up-to-date exchange rate data available from XE.com to convert foreign currency to base currency, unless you've entered your own rate.

|           | Est. | Sale Price | Purchase of | cost         |                      | GST | r Payable | yable Net of GST |         |
|-----------|------|------------|-------------|--------------|----------------------|-----|-----------|------------------|---------|
|           |      |            | m2          | % Allocation | Cost allocated       |     | -         |                  |         |
|           |      |            |             | \$1,150,000  |                      |     |           |                  |         |
| SS Lot 1  | \$   | 290,000    | 366         | 3.51%        | \$40,374.10          | \$  | 22,693    | \$               | 264,607 |
| SS Lot 2  | \$   | 280,000    | 300         | 2.88%        | \$33,093.53          | \$  | 22,446    | \$               | 254,607 |
| SS Lot 3  | \$   | 280,000    | 300         | 2.88%        | \$33 <i>,</i> 093.53 | \$  | 22,446    | \$               | 257,554 |
| SS Lot 4  | \$   | 280,000    | 300         | 2.88%        | \$33,093.53          | \$  | 22,446    | \$               | 254,607 |
| SS Lot 5  | \$   | 280,000    | 300         | 2.88%        | \$33,093.53          | \$  | 22,446    | \$               | 254,607 |
| SS Lot 6  | \$   | 280,000    | 300         | 2.88%        | \$33 <i>,</i> 093.53 | \$  | 22,446    | \$               | 254,607 |
| SS Lot 7  | \$   | 280,000    | 300         | 2.88%        | \$33 <i>,</i> 093.53 | \$  | 22,446    | \$               | 254,607 |
| SS Lot 8  | \$   | 280,000    | 300         | 2.88%        | \$33 <i>,</i> 093.53 | \$  | 22,446    | \$               | 254,607 |
| SS Lot 9  | \$   | 275,000    | 258         | 2.47%        | \$28 <i>,</i> 460.43 | \$  | 22,413    | \$               | 249,607 |
| SS Lot 10 | \$   | 290,000    | 300         | 2.88%        | \$33 <i>,</i> 093.53 | \$  | 23,355    | \$               | 264,607 |
| SS Lot 11 | \$   | 290,000    | 300         | 2.88%        | \$33 <i>,</i> 093.53 | \$  | 23,355    | \$               | 264,607 |
| SS Lot 12 | \$   | 290,000    | 300         | 2.88%        | \$33 <i>,</i> 093.53 | \$  | 23,355    | \$               | 264,607 |
| SS Lot 13 | \$   | 290,000    | 300         | 2.88%        | \$33 <i>,</i> 093.53 | \$  | 23,355    | \$               | 264,607 |
| SS Lot 14 | \$   | 290,000    | 300         | 2.88%        | \$33 <i>,</i> 093.53 | \$  | 23,355    | \$               | 264,607 |
| SS Lot 15 | \$   | 290,000    | 300         | 2.88%        | \$33 <i>,</i> 093.53 | \$  | 23,355    | \$               | 264,607 |
| SS Lot 16 | \$   | 290,000    | 300         | 2.88%        | \$33 <i>,</i> 093.53 | \$  | 23,355    | \$               | 264,607 |
| SS Lot 17 | \$   | 299,000    | 366         | 3.51%        | \$40,374.10          | \$  | 23,511    | \$               | 273,607 |
| SS Lot 18 | \$   | 295,000    | 315         | 3.02%        | \$34,748.20          | \$  | 23,659    | \$               | 269,607 |
| SS Lot 19 | \$   | 299,000    | 332         | 3.18%        | \$36 <i>,</i> 623.50 | \$  | 23,852    | \$               | 273,607 |
| SS Lot 20 | \$   | 299,000    | 332         | 3.18%        | \$36 <i>,</i> 623.50 | \$  | 23,852    | \$               | 273,607 |
| SS Lot 21 | \$   | 290,000    | 307         | 2.94%        | \$33 <i>,</i> 865.71 | \$  | 23,285    | \$               | 264,607 |
| SS Lot 22 | \$   | 290,000    | 307         | 2.94%        | \$33 <i>,</i> 865.71 | \$  | 23,285    | \$               | 264,607 |
| SS Lot 23 | \$   | 290,000    | 307         | 2.94%        | \$33 <i>,</i> 865.71 | \$  | 23,285    | \$               | 264,607 |
| SS Lot 24 | \$   | 280,000    | 289         | 2.77%        | \$31,880.10          | \$  | 22,556    | \$               | 254,607 |
| SS Lot 25 | \$   | 295,000    | 326         | 3.13%        | \$35,961.63          | \$  | 23,549    | \$               | 269,607 |
| SS Lot 26 | \$   | 299,000    | 344         | 3.30%        | \$37,947.24          | \$  | 23,732    | \$               | 273,607 |
| SS Lot 27 | \$   | 299,000    | 344         | 3.30%        | \$37,947.24          | \$  | 23,732    | \$               | 273,607 |
| BS Lot 1  | \$   | 330,000    | 117         | 1.12%        | \$12,906.47          | \$  | 28,827    | \$               | 304,607 |
| BS Lot 2  | \$   | 330,000    | 117         | 1.12%        | \$12,906.47          | \$  | 28,827    | \$               | 304,607 |
| BS Lot 3  | \$   | 330,000    | 117         | 1.12%        | \$12,906.47          | \$  | 28,827    | \$               | 304,607 |
| BS Lot 4  | \$   | 330,000    | 117         | 1.12%        | \$12,906.47          | \$  | 28,827    | \$               | 304,607 |
| BS Lot 5  | \$   | 330,000    | 117         | 1.12%        | \$12,906.47          | \$  | 28,827    | \$               | 304,607 |
| BS Lot 6  | \$   | 330,000    | 117         | 1.12%        | \$12,906.47          | \$  | 28,827    | \$               | 304,607 |
| BS Lot 7  | \$   | 330,000    | 117         | 1.12%        | \$12,906.47          | \$  | 28,827    | \$               | 304,607 |
| BS Lot 8  | \$   | 330,000    | 117         | 1.12%        | \$12,906.47          | \$  | 28,827    | \$               | 304,607 |
| BS Lot 9  | \$   | 330,000    | 117         | 1.12%        | \$12,906.47          |     | 28,827    | \$               | 304,607 |
| BS Lot 10 | \$   | 330,000    | 117         | 1.12%        | \$12,906.47          |     | 28,827    | \$               | 304,607 |
| BS Lot 11 | \$   | 330,000    | 117         | 1.12%        | \$12,906.47          | -   | 28,827    | \$               | 304,607 |
| BS Lot 12 | \$   | 330,000    | 117         | 1.12%        | \$12,906.47          |     | 28,827    | \$               | 304,607 |
| BS Lot 13 | \$   | 340,000    | 126.4       | 1.21%        | \$13,943.41          | \$  | 29,642    | \$               | 314,607 |

| BS Lot 14 | \$<br>340,000    | 126.4 | 1.21% | \$13,943.41    | \$   | 29,642     | \$  | 314,607   |
|-----------|------------------|-------|-------|----------------|------|------------|-----|-----------|
| BS Lot 15 | \$<br>340,000    | 127.5 | 1.22% | \$14,064.75    | \$   | 29,630     | \$  | 314,607   |
| BS Lot 16 | \$<br>330,000    | 120.2 | 1.15% | \$13,259.47    | \$   | 28,795     | \$  | 304,607   |
| BS Lot 17 | \$<br>340,000    | 127.5 | 1.22% | \$14,064.75    | \$   | 29,630     | \$  | 314,607   |
| Total     | \$<br>13,440,000 | 10425 |       | \$1,150,000.00 | \$1, | 117,272.73 | \$1 | 2,322,727 |

# **P - PRIOR YEAR**

Financial statements and reports for the year ended 30 June 2019

**Raphael Charles Maguire Super Fund** 

Prepared for: Elizabeth Tysoe and Raphael Maguire



**Operating Statement** 

Statement of Financial Position

Notes to the Financial Statements

**Trustees Declaration** 

Statement of Taxable Income

**Members Statement** 

**Investment Summary** 

Market Movement

CGT Register

Investment Income

**Realised Capital Gains** 

**Unrealised Capital Gains** 

Trustee Minute / Resolution

**Trial Balance** 

## Raphael Charles Maguire Super Fund Operating Statement

For the year ended 30 June 2019

|  | Note | 2019   | 2018      |
|--|------|--------|-----------|
|  |      | \$     | \$        |
| Income   |      |        |           |
| Investment Income  |      |        |           |
| Dividends Received   | 4    | 0      | 6,256     |
| Interest Received  |      | 3,020  | 1,446     |
| Contribution Income  |      |        |           |
| Personal Non Concessional                                    |      | 88     | 0         |
| Transfers In   |      | 2,425  | 0         |
| Other Income   |      |        |           |
| Foreign Exchange Profits/ Losses                             |      | 60,099 | 87,105    |
| ATO Interest   |      | 1      | 0         |
| Total Income   |      | 65,633 | 94,807    |
| Expenses   |      |        |           |
| Accountancy Fees   |      | 1,650  | 1,430     |
| Administration Costs   |      | 164    | 160       |
| ATO Supervisory Levy   |      | 259    | 259       |
| Auditor's Remuneration                                       |      | 330    | 0         |
|  |      | 2,403  | 1,849     |
| Member Payments  |      |        |           |
| Pensions Paid  |      | 60,094 | 415,822   |
| Investment Losses  |      |        |           |
| Changes in Market Values                                     | 5    | 0      | (20,083)  |
| Total Expenses   |      | 62,497 | 397,588   |
| Benefits accrued as a result of operations before income tax |      | 3,135  | (302,782) |
| Income Tax Expense   |      | 0      | (2,528)   |
| Benefits accrued as a result of operations                   |      | 3,135  | (300,254) |

The accompanying notes form part of these financial statements.

Refer to compilation report

## Raphael Charles Maguire Super Fund Statement of Financial Position

As at 30 June 2019

|   | Note | 2019      | 2018      |
|---|------|-----------|-----------|
| Assets  |      | \$        | \$        |
| Investments   |      |           |           |
| Real Estate Properties (Australian - Residential)                   | 2    | 1,659,877 | 1,150,000 |
| Total Investments   | _    | 1,659,877 | 1,150,000 |
| Other Assets  |      |           |           |
| ANZ A/C 28677   |      | 0         | 2         |
| ANZ ETrade A/c 76063  |      | 2         | 2         |
| HSBC Flexi Saver A/c 601439   |      | 0         | 2         |
| Westpac DIY Super Working A/c 499544                                |      | 54        | 27        |
| Westpac eSaver A/c 506214   |      | 244,549   | 4,033     |
| HSBC Flexi Saver 601441 (USD)                                       |      | 0         | 2         |
| Westpac USA Currency A/c 5497                                       |      | 0         | 744,764   |
| Income Tax Refundable   |      | 0         | 2,528     |
| Total Other Assets  | _    | 244,605   | 751,360   |
| Total Assets  | _    | 1,904,482 | 1,901,360 |
| Less:   |      |           |           |
| Liabilities   |      |           |           |
| GST Payable   |      | 161       | 173       |
| Total Liabilities   |      | 161       | 173       |
| Net assets available to pay benefits                                | _    | 1,904,321 | 1,901,187 |
| Represented by:   |      |           |           |
| Liability for accrued benefits allocated to members' accounts       |      |           |           |
| Maguire, Raphael - Accumulation                                     |      | 777,612   | 750,996   |
| Maguire, Raphael - Pension (Account Based Pension)                  |      | 1,126,709 | 1,150,191 |
| Total Liability for accrued benefits allocated to members' accounts | =    | 1,904,321 | 1,901,187 |

MORA WEALTH ACCOUNTANTS

The accompanying notes form part of these financial statements.

Refer to compilation report

WEALTH WEALTH

For the year ended 30 June 2019

#### Note 1: Summary of Significant Accounting Policies

The trustees have prepared the financial statements on the basis that the Superannuation Fund is a non-reporting entity because there are no users dependent on general purpose financial statements. The financial statements are therefore special purpose financial statements that have been prepared in order to meet the requirements of the Superannuation Industry (Supervision) Act 1993 and associated Regulations, the trust deed of the Fund and the needs of members.

The financial statements have been prepared on a cash basis and are based on historical costs, except for investments which have been measured at market value.

The following significant accounting policies, which are consistent with the policies applied in the previous period unless otherwise stated, have been adopted in the preparation of the financial statements.

The financial statements were authorised for issue by the Trustee(s).

#### a. Measurement of Investments

The Fund initially recognises:

- an investment when it controls the future economic benefits expected to flow from the asset. For financial assets, the trade date is considered to be the date on which control of the future economic benefits attributable to the asset passes to the Fund; and
- (ii) a financial liability on the date it becomes a party to the contractual provisions of the instrument.

Investments of the Fund have been measured at market value, which refers to the amount that a willing buyer could reasonably be expected to pay to acquire an asset from a willing seller if the following assumptions were made:

- that the buyer and the seller deal with each other at arm's length in relation to the sale;
- that the sale occurred after proper marketing of the asset; and
- that the buyer and the seller acted knowledgeably and prudentially in relation to the sale.

Market value has been determined as follows:

- shares and other securities listed on the Australian Securities Exchange by reference to the relevant market quotations at the end of the reporting period;
- (ii) units in managed funds by reference to the unit redemption price at the end of the reporting period;
- (iii) fixed-interest securities by reference to the redemption price at the end of the reporting period;
- (iv) unlisted investments are stated at trustees' assessment based on estimated market value at balance date or where necessary, an external valuer's opinion; and
- (v) investment properties at the trustees' assessment of the market value or where necessary a qualified independent valuer's opinion at the end of reporting period.

Financial liabilities, such as trade creditors and other payables, are measured at the gross value of the outstanding balance at the end of the reporting period. The trustees have determined that the gross values of the Fund's financial liabilities is equivalent to their market values. Any remeasurement changes in the gross values of non-current financial liabilities (including liabilities for members' accrued benefits) are recognised in the operating statement in the periods in which they occur.

#### b. Cash and Cash Equivalents

Cash and cash equivalents include cash on hand and at call, deposits with banks and short-term, highly liquid investments that are readily convertible to cash and subject to an insignificant risk of change in value.

#### c. Revenue

Revenue is recognised to the extent that it is probable that the economic benefits will flow to the Fund and the revenue can be reliably measured. Revenue is recognised at the fair value of the consideration received or receivable.

## Raphael Charles Maguire Super Fund Notes to the Financial Statements

For the year ended 30 June 2019

## 

#### Interest revenue

Interest revenue is recognised in respect of fixed-interest securities, and cash and cash equivalent balances. Interest revenue is recognised upon receipt.

#### **Dividend revenue**

Dividend revenue is recognised when the dividend has been paid or, in the case of dividend reinvestment schemes, when the dividend is credited to the benefit of the fund.

#### **Rental revenue**

Rental revenue arising from operating leases on investment properties is recognised upon receipt.

#### **Distribution revenue**

Distributions from unit trusts and managed funds are recognised as at the date the unit value is quoted ex-distribution and if not received at the end of the reporting period, are reflected in the statement of financial position as a receivable at market value.

#### Remeasurement changes in market values

Remeasurement changes in the market values of assets are recognised as income and determined as the difference between the market value at year-end or consideration received (if sold during the year) and the market value as at the prior year-end or cost (if acquired during the period).

#### Contributions

Contributions and transfers in are recognised when the control and the benefits from the revenue have been attained and are recorded by the Fund, gross of any taxes, in the period to which they relate.

#### d. Liability for Accrued Benefits

The liability for accrued benefits represents the Fund's present obligation to pay benefits to members and beneficiaries, and has been calculated as the difference between the carrying amount of the assets and the carrying amount of the other payables and income tax liabilities as at the end of the reporting period.

#### e. Goods and Services Tax (GST)

Revenues, expenses and assets are recognised net of the amount of GST, except where the amount of GST incurred is not recoverable from the Australian Taxation Office (ATO).

The net amount of GST recoverable from, or payable to, the ATO is included with other receivables or other payables in the statement of financial position.

#### f. Critical Accounting Estimates and Judgements

The preparation of financial statements requires the trustees to make judgements, estimates and assumptions that affect the application of accounting policies and the reported amounts of assets and liabilities, income and expenses. Actual results may differ from these estimates.

Estimates and underlying assumptions are reviewed on an ongoing basis. Revisions to accounting estimates are recognised in the period in which the estimate is revised and in any future period affected.

#### Note 2: Real Estate Properties (Australian - Residential)

| 2018<br>\$ | 2019<br>\$ |          |
|------------|------------|----------|
| 140,000    | 155,875    | Lot 3268 |
| 1,010,000  | 1,504,002  | Lot 1352 |

## Raphael Charles Maguire Super Fund Notes to the Financial Statements

For the year ended 30 June 2019

| MM | NIORA<br>WEALTH<br>ACCOUNTENTS |  |
|----|--------------------------------|--|
|----|--------------------------------|--|

|   | 1,659,877     | 1,150,000 |
|---|---------------|-----------|
| Note 3: Banks and Term Deposits                                   |               |           |
|   | 2019          | 2018      |
| Banks   | \$            | \$        |
| ANZ A/C 28677   | 0             | 2         |
| ANZ ETrade A/c 76063  | 2             | 2         |
| HSBC Flexi Saver 601441 (USD)                                     | 0             | 2         |
| HSBC Flexi Saver A/c 601439                                       | 0             | 2         |
| Westpac DIY Super Working A/c 499544                              | 54            | 27        |
| Westpac USA Currency A/c 5497                                     | 0             | 744,764   |
| Westpac eSaver A/c 506214   | 244,549       | 4,033     |
|   | 244,605       | 748,832   |
| Note 4: Dividends   | 2019<br>\$    | 2018      |
| Woodside Petroleum Ltd  | <b>9</b><br>0 | 6,256     |
|   |               |           |
|   | 0             | 6,256     |
| Note 5: Changes in Market Values                                  |               |           |
| Unrealised Movements in Market Value                              | 2019<br>\$    | 2018      |
| Shares in Listed Companies (Australian)<br>Woodside Petroleum Ltd | 0             | 2,469     |
|   | 0             | 2,469     |
| Total Unrealised Movement   | 0             | 2,469     |
| Realised Movements in Market Value                                |               |           |
|   | 2019<br>\$    | 2018      |
| Shares in Listed Companies (Australian)                           |               |           |

## Raphael Charles Maguire Super Fund Notes to the Financial Statements

For the year ended 30 June 2019

|                          | 0 | 17,614 |
|--------------------------|---|--------|
| Total Realised Movement  | 0 | 17,614 |
| Changes in Market Values | 0 | 20,083 |

## **Trustees Declaration**

The trustees have determined that the fund is not a reporting entity and that the special purpose financial statements should be prepared in accordance with the accounting policies described in Note 1 to the financial statements.

The trustees declare that:

- the financial statements and notes to the financial statements for the year ended 30 June 2019 present fairly, in all material respects, the financial position of the superannuation fund at 30 June 2019 and the results of its operations for the year ended on that date in accordance with the accounting policies described in Note 1 to the financial statements;
- (ii) the financial statements and notes to the financial statements have been prepared in accordance with the requirements of the trust deed; and
- (iii) the operation of the superannuation fund has been carried out in accordance with its trust deed and in compliance with the requirements of the Superannuation Industry (Supervision) Act 1993 and associated Regulations during the year ended 30 June 2019.

Specifically, the trustees declare that:

- in accordance with s120 of the Superannuation Industry (Supervision) Act 1993, no individual trustee has been or is a disqualified person;
- the fund has satisfactory title to all assets, all assets are unencumbered and free from charge as prescribed by s50 of the Superannuation Industry (Supervision) Act 1993 and reg13.14 of the Superannuation Industry (Supervision) Act 1994; and
- to the knowledge of the trustees, there have been no events or transactions subsequent to the balance date which could have a material impact on the fund. Where such events have occurred, the effect of such events has been accounted and noted in the fund's financial statements.

Signed in accordance with a resolution of the trustees by:

Elizabeth Tysoe

Trustee

Raphael Maguire

Trustee

Dated this ..... day of .....

## Raphael Charles Maguire Super Fund Statement of Taxable Income

For the year ended 30 June 2019



|  | 2019      |
|--|-----------|
|  | \$        |
| Benefits accrued as a result of operations | 3,135.00  |
| Less                                       |           |
| Non Taxable Transfer In                    | 2,425.00  |
| Other Non Taxable Income                   | 60,099.00 |
| Exempt current pension income              | 1,815.00  |
| Tax Losses Deducted                        | 93.00     |
| Non Taxable Contributions                  | 88.00     |
|  | 64,520.00 |
| Add  |           |
| SMSF non deductible expenses               | 1,288.00  |
| Pension Payments                           | 60,094.00 |
|  | 61,382.00 |
| SMSF Annual Return Rounding                | 3.00      |
| Taxable Income or Loss                     | 0.00      |
| Income Tax on Taxable Income or Loss       | 0.00      |
|  |           |
| CURRENT TAX OR REFUND                      | 0.00      |
| Supervisory Levy                           | 259.00    |
| AMOUNT DUE OR REFUNDABLE                   | 259.00    |

### Raphael Charles Maguire 6 Dinghy Place OCEAN REEF, Western Australia, 6027, Australia

| Your Details               |                    | Nominated Beneficiaries | N/A     |
|----------------------------|--------------------|-------------------------|---------|
| Date of Birth :            | Provided           | Vested Benefits         | 777,612 |
| Age:                       | 68                 | Total Death Benefit     | 777,612 |
| Tax File Number:           | Provided           |                         |         |
| Date Joined Fund:          | 05/06/2007         |                         |         |
| Service Period Start Date: | 05/06/2007         |                         |         |
| Date Left Fund:            |                    |                         |         |
| Member Code:               | MAGRAP00001A       |                         |         |
| Account Start Date         | 05/06/2007         |                         |         |
| Account Phase:             | Accumulation Phase |                         |         |
| Account Description:       | Accumulation       |                         |         |
|                            |                    |                         |         |

| Your Balance               |         | Your Detailed Account Summary                      |           |
|----------------------------|---------|--|-----------|
| Total Benefits             | 777,612 |  | This Year |
| Preservation Components    |         | Opening balance at 01/07/2018                      | 750,995   |
| Preserved                  |         | Increases to Member account during the period      |           |
| Unrestricted Non Preserved | 777,612 | Employer Contributions                             |           |
| Restricted Non Preserved   |         | Personal Contributions (Concessional)              |           |
| Tax Components             |         | Personal Contributions (Non Concessional)          | 88        |
| Tax Free                   | 420,064 | Government Co-Contributions<br>Other Contributions |           |
| Taxable                    | 357,548 | Proceeds of Insurance Policies                     |           |
| Investment Earnings Rate   | 3%      | Transfers In                                       | 2,425     |
| Г                          |         | Net Earnings                                       | 24,104    |
|                            |         | Internal Transfer In                               |           |
| 800,000 -                  |         | Decreases to Member account during the period      |           |
|                            |         | Pensions Paid                                      |           |
| 700,000 -                  |         | Contributions Tax                                  |           |
| 600,000 -                  |         | Income Tax   |           |
|                            |         | No TFN Excess Contributions Tax                    |           |
|                            |         | 1  |           |


Division 293 Tax

Management Fees Member Expenses

Internal Transfer Out

Closing balance at

| 800,000 - |      |       |
|-----------|------|-------|
| 700,000 - |      | <br>- |
| 600,000 - |      | <br>- |
| 500,000 - |      | <br>- |
| 400,000 - |      | <br>- |
| 300,000 - |      | <br>- |
| 200,000 - |      | <br>- |
| 100,000 - |      | <br>- |
|           |      | -     |
|           | 2019 |       |
|           |      |       |





### Raphael Charles Maguire 6 Dinghy Place OCEAN REEF, Western Australia, 6027, Australia

| Your Details               |                       | Nominated Beneficiaries | N/A       |
|----------------------------|-----------------------|-------------------------|-----------|
| Date of Birth :            | Provided              | Vested Benefits         | 1,126,709 |
| Age:                       | 68                    | Total Death Benefit     | 1,126,709 |
| Tax File Number:           | Provided              |                         |           |
| Date Joined Fund:          | 05/06/2007            |                         |           |
| Service Period Start Date: | 05/06/2007            |                         |           |
| Date Left Fund:            |                       |                         |           |
| Member Code:               | MAGRAP00003P          |                         |           |
| Account Start Date         | 01/07/2012            |                         |           |
| Account Phase:             | Retirement Phase      |                         |           |
| Account Description:       | Account Based Pension |                         |           |
|                            |                       |                         |           |

| Your Balance               |           | Your Detailed Account Summary                 |
|----------------------------|-----------|---|
| Total Benefits             | 1,126,709 | This Year                                     |
|                            |           | Opening balance at 01/07/2018 1,150,191       |
| Preservation Components    |           |   |
| Preserved                  |           | Increases to Member account during the period |
| Unrestricted Non Preserved | 1,126,709 | Employer Contributions                        |
| Restricted Non Preserved   |           | Personal Contributions (Concessional)         |
| Tax Components             |           | Personal Contributions (Non Concessional)     |
| Tax Free (5.64%)           | 63,546    | Government Co-Contributions                   |
| Taxable                    |           | Other Contributions                           |
|                            | 1,063,163 | Proceeds of Insurance Policies                |
| Investment Earnings Rate   | 3%        | Transfers In                                  |
| <b></b>                    |           | Net Earnings 36,612                           |
|                            |           | Internal Transfer In                          |
|                            |           | Decreases to Member account during the period |
| 1,100,000 -                |           |   |
| 1,000,000 -                |           | Pensions Paid 60,094<br>Contributions Tax     |
| 900,000 -                  |           |   |
|                            |           |   |
| 800,000 -                  |           | No TFN Excess Contributions Tax               |
| 700,000 -                  |           | Excess Contributions Tax                      |
| 600,000 -                  |           | Refund Excess Contributions                   |
| 500,000 -                  |           | Division 293 Tax                              |
| 400,000 -                  |           | Insurance Policy Premiums Paid                |
|                            |           | Management Fees                               |
| 300,000 -                  |           | Member Expenses                               |
| 200,000 -                  |           | Benefits Paid/Transfers Out                   |
| 100,000 -                  |           | Superannuation Surcharge Tax                  |
|                            |           | Internal Transfer Out                         |
| 2019                       |           | Closing balance at 30/06/2019 1,126,709       |



## Raphael Charles Maguire Super Fund Investment Summary Report

| Investmer | nt                                      | Units       | Market Price     | Market Value | Average Cost | Accounting Cost | Unrealised<br>Gain/(Loss) | Gain/<br>(Loss)% | Portfolio<br>Weight% |
|-----------|---|-------------|------------------|--------------|--------------|-----------------|---------------------------|------------------|----------------------|
| Cash/Ban  | k Accounts                              |             |                  |              |              |                 |                           |                  |                      |
|           | ANZ ETrade A/c 76063                    |             | 2.020000         | 2.02         | 2.02         | 2.02            |                           |                  | 0.00 %               |
|           | Westpac DIY Super Working<br>A/c 499544 |             | 54.190000        | 54.19        | 54.19        | 54.19           |                           |                  | 0.00 %               |
|           | Westpac eSaver A/c 506214               |             | 244,548.570000   | 244,548.57   | 244,548.57   | 244,548.57      |                           |                  | 12.84 %              |
|           |   |             |                  | 244,604.78   |              | 244,604.78      |                           | 0.00 %           | 12.84 %              |
| Real Esta | te Properties ( Australian - R          | esidential) |                  |              |              |                 |                           |                  |                      |
| Land2     | Lot 1352                                | 1.00        | 1,504,002.000000 | 1,504,002.00 | 1,504,002.38 | 1,504,002.38    | (0.38)                    | (0.00) %         | 78.97 %              |
| Land1     | Lot 3268                                | 1.00        | 155,875.000000   | 155,875.00   | 155,874.84   | 155,874.84      | 0.16                      | 0.00 %           | 8.18 %               |
|           |   |             |                  | 1,659,877.00 |              | 1,659,877.22    | (0.22)                    | (0.00) %         | 87.16 %              |
|           |   |             |                  | 1,904,481.78 |              | 1,904,482.00    | (0.22)                    | (0.00) %         | 100.00 %             |



## Raphael Charles Maguire Super Fund Market Movement Report

|  |            |                 | Unrealised |                                |                    |              |              | Realised      |                         |                             | Total  |
|--|------------|-----------------|------------|--------------------------------|--------------------|--------------|--------------|---------------|-------------------------|-----------------------------|--------|
| Investment   | Date       | Description     | Units      | Accounting<br>Cost<br>Movement | Market<br>Movement | Depreciation | Balance      | Consideration | Accounting<br>Cost Base | Accounting<br>Profit/(loss) |        |
| Land1 - Lot 320  | 68         |                 |            |                                |                    |              |              |               |                         |                             |        |
|  | 01/07/2018 | Opening Balance | 1.00       | 0.00                           | 0.00               | 0.00         | 140,000.00   | 0.00          | 0.00                    | 0.00                        |        |
|  | 28/12/2018 | Instalment      | 0.00       | 7,015.62                       | 0.00               | 0.00         | 147,015.62   | 0.00          | 0.00                    | 0.00                        |        |
|  | 18/01/2019 | Instalment      | 0.00       | 8,859.22                       | 0.00               | 0.00         | 155,874.84   | 0.00          | 0.00                    | 0.00                        |        |
|  | 30/06/2019 | Revaluation     | 0.00       | 0.00                           | 0.16               | 0.00         | 155,875.00   | 0.00          | 0.00                    | 0.00                        |        |
|  | 30/06/2019 |                 | 1.00       | 15,874.84                      | 0.16               | 0.00         | 155,875.00   | 0.00          | 0.00                    | 0.00                        |        |
| InvestmentDateDescriptionAccounting<br>CostMarket<br>MovementDepreciationBalanceAccounting<br>ConsiderationAccounting<br>Profit/(loss)Land1 - Lot 326801/07/2018Opening Balance1.000.000.00140,000.000.000.000.0028/12/2018Instalment0.007,015.620.000.00147,015.620.000.000.0018/01/2019Instalment0.008,859.220.000.00155,874.840.000.000.0030/06/2019Revaluation0.000.000.160.00155,875.000.000.000.00 |            |                 |            |                                |                    |              |              |               |                         |                             |        |
|  | 01/07/2018 | Opening Balance | 1.00       | 0.00                           | 0.00               | 0.00         | 1,010,000.00 | 0.00          | 0.00                    | 0.00                        |        |
|  | 28/12/2018 | Instalment      | 0.00       | 218,316.14                     | 0.00               | 0.00         | 1,228,316.14 | 0.00          | 0.00                    | 0.00                        |        |
|  | 18/01/2019 | Instalment      | 0.00       | 275,686.23                     | 0.00               | 0.00         | 1,504,002.37 | 0.00          | 0.00                    | 0.00                        |        |
|  | 30/06/2019 | Revaluation     | 0.00       | 0.00                           | (0.37)             | 0.00         | 1,504,002.00 | 0.00          | 0.00                    | 0.00                        |        |
|  | 30/06/2019 |                 | 1.00       | 494,002.37                     | (0.37)             | 0.00         | 1,504,002.00 | 0.00          | 0.00                    | 0.00                        |        |
| Total Market M   | Novement   |                 |            |                                | (0.21)             |              |              |               |                         | 0.00                        | (0.21) |



## Raphael Charles Maguire Super Fund CGT Register Report

| Investment | Transaction<br>Date | Contract<br>Date | CGT<br>Transaction<br>Type | Units | Cost Base  | Cost Base Adj<br>Tax Def |  | Adjusted Cost<br>Base | Net Other<br>Capital Gain | Net Indexed<br>Gain | Gross<br>Discounted<br>Gain | CGT Loss |
|------------|---------------------|------------------|----------------------------|-------|------------|--------------------------|--|-----------------------|---------------------------|---------------------|-----------------------------|----------|
| Real Estat | e Propertie         | s ( Australi     | an - Residential)          |       |            |                          |  |                       |                           |                     |                             |          |
| Lot 1352   | 2                   |                  |                            |       |            |                          |  |                       |                           |                     |                             |          |
|            | 28/12/2018          | 04/12/2017       | Instalment                 |       | 218,316.14 |                          |  |                       |                           |                     |                             |          |
|            |                     |                  |                            |       |            |                          |  |                       |                           |                     |                             |          |
|            | 18/01/2019          | 04/12/2017       | Instalment                 |       | 275,686.23 |                          |  |                       |                           |                     |                             |          |
| Lot 3268   | 8                   |                  |                            |       |            |                          |  |                       |                           |                     |                             |          |
|            | 28/12/2018          | 30/06/2017       | Instalment                 |       | 7,015.62   |                          |  |                       |                           |                     |                             |          |
|            |                     |                  |                            |       |            |                          |  |                       |                           |                     |                             |          |
|            | 18/01/2019          | 30/06/2017       | Instalment                 |       | 8,859.22   |                          |  |                       |                           |                     |                             |          |



## Raphael Charles Maguire Super Fund Investment Income Report

As at 30 June 2019

| Investment                          | Total<br>Income | Franked Un | Interest/<br>nfranked Other | Franking<br>Credits | Foreign<br>Income | Foreign<br>Credits * 1 | Assessable Income<br>(Excl. Capital<br>Gains) * 2 | Other<br>TFN Deductions<br>Credits | Distributed<br>Capital<br>Gains | Non-<br>Assessable<br>Payments |
|-------------------------------------|-----------------|------------|-----------------------------|---------------------|-------------------|------------------------|---|------------------------------------|---------------------------------|--------------------------------|
| Bank Accounts                       |                 |            |                             |                     |                   |                        |   |                                    |                                 |                                |
| HSBC Flexi Saver A/c 60143          | 0.04            |            | 0.04                        | 0.00                | 0.00              | 0.00                   | 0.04  |                                    | 0.00                            | 0.00                           |
| Westpac DIY Super Working<br>499544 | A/c 36.37       |            | 36.37                       | 0.00                | 0.00              | 0.00                   | 36.37   |                                    | 0.00                            | 0.00                           |
| Westpac eSaver A/c 506214           | 2,568.65        |            | 2,568.65                    | 0.00                | 0.00              | 0.00                   | 2,568.65  |                                    | 0.00                            | 0.00                           |
|                                     | 2,605.06        |            | 2,605.06                    | 0.00                | 0.00              | 0.00                   | 2,605.06  |                                    | 0.00                            | 0.00                           |
| Term Deposit                        |                 |            |                             |                     |                   |                        |   |                                    |                                 |                                |
| Term Deposit Account 2567           | 415.06          |            | 415.06                      | 0.00                | 0.00              | 0.00                   | 415.06  |                                    | 0.00                            | 0.00                           |
|                                     | 415.06          |            | 415.06                      | 0.00                | 0.00              | 0.00                   | 415.06  |                                    | 0.00                            | 0.00                           |
|                                     | 3,020.12        |            | 3,020.12                    | 0.00                | 0.00              | 0.00                   | 3,020.12  |                                    | 0.00                            | 0.00                           |

| Assessable Income (Excl. Capital Gains) | 3,020.12 |
|---|----------|
| Net Capital Gain                        | 0.00     |
| Total Assessable Income                 | 3,020.12 |

\* 1 Includes foreign credits from foreign capital gains.

\* 2 Assessable Income in the SMSF Annual Return will be different as capital gains and losses from disposals of assets have not been included.

For a breakdown of Distributed Capital Gains and Non-Assessable Payments refer to Distributions Reconciliation Report.



## Raphael Charles Maguire Super Fund Unrealised Capital Gains Report

| Investment                           | Units        | Cost         | Tax Deferred<br>/Depreciation | CGT Cost Base | Market Value   | Projected Profit<br>/(Loss) | Taxable Profit<br>Indexation | Taxable Profit<br>Discounted | Taxable Profit<br>Notional |
|--------------------------------------|--------------|--------------|-------------------------------|---------------|----------------|-----------------------------|------------------------------|------------------------------|----------------------------|
| Real Estate Properties (Australian - | Residential) |              |                               |               |                |                             |                              |                              |                            |
| Land1 - Lot 3268                     | 1.00         | 155,874.84   | 0.00                          | 155,874.84    | 155,875.0000   | 0.16                        | 0.00                         | 0.11                         | 0.00                       |
| Land2 - Lot 1352                     | 1.00         | 1,504,002.38 | 0.00                          | 1,504,002.38  | 1,504,002.0000 | (0.38)                      | 0.00                         | 0.00                         | 0.00                       |
|                                      |              | 1,659,877.22 | 0.00                          | 1,659,877.22  | 1,659,877.0000 | (0.22)                      | 0.00                         | 0.11                         | 0.00                       |
|                                      |              | 1,659,877.22 | 0.00                          | 1,659,877.22  | 1,659,877.0000 | (0.22)                      | 0.00                         | 0.11                         | 0.00                       |



## Memorandum of Resolutions of

## Elizabeth Tysoe and Raphael Maguire

ATF Raphael Charles Maguire Super Fund

| FINANCIAL STATEMENTS OF<br>SUPERANNUATION FUND: | It was resolved that the financial statements would be prepared as special<br>purpose financial statements as, in the opinion of the trustee(s), the<br>Superannuation Fund is a non-reporting entity and therefore is not required to<br>comply with all Australian Accounting Standards.  |
|---|---|
|   | It was further resolved that the financial statements and notes to the financial statements of the Superannuation Fund in respect of the year ended 30 June 2019 thereon be adopted.  |
| TRUSTEE'S DECLARATION:                          | It was resolved that the trustee's declaration of the Superannuation Fund be signed.  |
| ANNUAL RETURN:                                  | Being satisfied that the Fund had complied with the requirements of the Superannuation Industry (Supervision) Act 1993 (SISA) and Regulations during the year ended 30 June 2019, it was resolved that the annual return be approved, signed and lodged with the Australian Taxation Office.  |
| TRUST DEED:                                     | It was resolved that the advice received from the Fund's legal adviser confirming that the fund's trust deed is consistent with all relevant superannuation and trust law.  |
| INVESTMENT STRATEGY:                            | The allocation of the Fund's assets and the Fund's investment performance over<br>the financial year were reviewed and found to be within the acceptable ranges<br>outlined in the investment strategy. After considering the risk, rate of return,<br>diversification and liquidity of the investments and the ability of the Fund to<br>discharge its existing liabilities, it was resolved that the investment strategy<br>continues to reflect the purposes and circumstances of the Fund and its<br>members. Accordingly, no changes in the investment strategy were required. |
| INVESTMENT – PERSONAL USE:                      | It was confirmed that no investments or assets were used by the member(s) for personal purposes.  |
| INSURANCE COVER:                                | The trustee(s) reviewed the current life and total and permanent disability insurance coverage on offer to the members and resolved that the current insurance arrangements were appropriate for the Fund.  |
| ALLOCATION OF INCOME:                           | It was resolved that the income of the Fund would be allocated to the members based on their average daily balance (an alternative allocation basis may be percentage of opening balance).  |
| INVESTMENT ACQUISITIONS:                        | It was resolved to ratify the investment acquisitions throughout the financial year ended 30 June 2019.   |
| INVESTMENT DISPOSALS:                           | It was resolved to ratify the investment disposals throughout the financial year ended 30 June 2019.  |
| AUDITORS:                                       | It was resolved that  |
|   | Super Audits Pty Ltd  |
|   | of  |
|   | PO Box 3376, RUNDLE MALL, South Australia 5000  |
|   | act as auditors of the Fund for the next financial year.  |

## Memorandum of Resolutions of

## Elizabeth Tysoe and Raphael Maguire

ATF Raphael Charles Maguire Super Fund

| TAX AGENTS:              | It was resolved that  |
|--------------------------|---|
|                          | Alex Mora   |
|                          | act as tax agents of the Fund for the next financial year.  |
| TRUSTEE STATUS:          | Each of the trustee(s) confirmed that they are qualified to act as trustee(s) of the Fund and that they are not disqualified persons as defined by s 120 of the SISA.   |
| CONTRIBUTIONS RECEIVED:  | It was resolved that the contributions during the year be allocated to members<br>on the basis of the schedule provided by the principal Fund employer.   |
| ACCEPTANCE OF ROLLOVERS: | The trustee has ensured that any rollover made to the Fund, meets the requirements of the Fund's deed and does not breach the superannuation laws in relation to:   |
|                          | 1. making rollover between Funds; and,  |
|                          | 2. breaching the Fund or the member investment strategy.  |
|                          | The trustee has reviewed the rollover and received advice that the rollover is in accordance with the Trust Deed and the rules of the Fund and the superannuation laws. As such the trustee has resolved to accept the rollover on behalf of the member.      |
| PAYMENT OF BENEFITS:     | The trustee has ensured that any payment of benefits made from the Fund, meets the requirements of the Fund's deed and does not breach the superannuation laws in relation to:  |
|                          | <ol> <li>making payments to members; and,</li> <li>breaching the Fund or the member investment strategy.</li> </ol>   |
|                          | The trustee has reviewed the payment of the benefit and received advice that<br>the transfer is in accordance with the Deed and the superannuation laws. As<br>such the trustee has resolved to allow the payment of the benefits on behalf of<br>the member. |
| CLOSURE:                 | Signed as a true record –   |
|                          |   |
|                          |   |
|                          | Elizabeth Tysoe   |
|                          | / /   |
|                          |   |
|                          |   |
|                          | Raphael Maguire   |
|                          | / /   |

## Raphael Charles Maguire Super Fund Trial Balance



| ast Year       | Code                   | Account Name  | Units | Debits    | Credits      |
|----------------|------------------------|---|-------|-----------|--------------|
|                | 23900                  | Dividends Received  |       | \$        | \$           |
| (6,255.65)     | 23900/WPL.AX           | Woodside Petroleum Ltd  |       |           |              |
| (0,233.03)     |                        |   |       |           |              |
|                | 24200                  | Contributions   |       |           |              |
|                | 24200/MAGRAP00001<br>A | (Contributions) Maguire, Raphael -<br>Accumulation                    |       |           | 88.25        |
| (20,082.81)    | 24700                  | Changes in Market Values of<br>Investments                            |       | 0.21      |              |
| (87,104.87)    | 24950                  | Foreign Exchange Profits/ Losses                                      |       |           | 60,098.67    |
|                | 25000                  | Interest Received   |       |           |              |
| (1.34)         | 25000/ANZ484476063     | ANZ ETrade A/c 76063  |       |           |              |
| (0.06)         | 25000/HBA022601439     | HSBC Flexi Saver A/c 601439   |       |           | 0.04         |
| (0.16)         | 25000/HBA022601440     | HSBC Flexi Saver A/c 601440 (GBP)                                     |       |           |              |
|                | 25000/Termdeposit      | Term Deposit Account 2567   |       |           | 415.06       |
| (9.77)         | 25000/WBC499544        | Westpac DIY Super Working A/c<br>499544                               |       |           | 36.37        |
| (1,434.51)     | 25000/WBC506214        | Westpac eSaver A/c 506214   |       |           | 2,568.65     |
|                | 25100                  | ATO Interest  |       |           | 0.96         |
|                | 28500                  | Transfers In  |       |           |              |
|                | 28500/MAGRAP00001<br>A | (Transfers In) Maguire, Raphael -<br>Accumulation                     |       |           | 2,424.97     |
| 1,429.87       | 30100                  | Accountancy Fees  |       | 1,650.00  |              |
| 160.00         | 30200                  | Administration Costs  |       | 164.00    |              |
| 259.00         | 30400                  | ATO Supervisory Levy  |       | 259.00    |              |
|                | 30700                  | Auditor's Remuneration  |       | 330.00    |              |
|                | 31500                  | Bank Charges  |       | 0.20      |              |
| 0.03           | 37900                  | Interest Paid   |       |           |              |
|                | 41600                  | Pensions Paid   |       |           |              |
| 415,821.80     | 41600/MAGRAP00003<br>P | (Pensions Paid) Maguire, Raphael -<br>Pension (Account Based Pension) |       | 60,094.36 |              |
| (2,528.07)     | 48500                  | Income Tax Expense  |       |           |              |
| (300,253.46)   | 49000                  | Profit/Loss Allocation Account  |       | 3,135.20  |              |
|                | 50010                  | Opening Balance   |       |           |              |
| (710,302.99)   | 50010/MAGRAP00001<br>A | (Opening Balance) Maguire, Raphael -<br>Accumulation                  |       |           | 750,994.60   |
| (1,491,136.41) | 50010/MAGRAP00003<br>P | (Opening Balance) Maguire, Raphael -<br>Pension (Account Based        |       |           | 1,150,191.34 |

## Raphael Charles Maguire Super Fund Trial Balance

As at 30 June 2019

| Code                   | Account Name  | Units  | Debits  | Credits   |
|------------------------|---|--|---|---|
|                        | Dension)  |  | \$  | \$  |
|                        | Pension)  |  |   |   |
| 52420                  | Contributions   |  |   |   |
| 52420/MAGRAP00001<br>A | (Contributions) Maguire, Raphael -<br>Accumulation  |  |   | 88.25   |
| 52850                  | Transfers In  |  |   |   |
| 52850/MAGRAP00001<br>A | (Transfers In) Maguire, Raphael -<br>Accumulation   |  |   | 2,424.97  |
| 53100                  | Share of Profit/(Loss)  |  |   |   |
| 53100/MAGRAP00001<br>A | (Share of Profit/(Loss)) Maguire,<br>Raphael - Accumulation   |  |   | 24,104.39   |
| 53100/MAGRAP00003<br>P | (Share of Profit/(Loss)) Maguire,<br>Raphael - Pension (Account Based<br>Pension)   |  |   | 36,611.95   |
| 54160                  | Pensions Paid   |  |   |   |
| 54160/MAGRAP00003<br>P | (Pensions Paid) Maguire, Raphael -<br>Pension (Account Based Pension)   |  | 60,094.36   |   |
| 60400                  | Bank Accounts   |  |   |   |
| 60400/034702085497     | Westpac USA Currency A/c 5497   |  |   | 0.00  |
| 60400/ANZ253028677     | ANZ A/C 28677   |  |   | 0.00  |
| 60400/ANZ484476063     | ANZ ETrade A/c 76063  |  | 2.02  |   |
| 60400/HBA022601439     | HSBC Flexi Saver A/c 601439   |  |   | 0.00  |
| 60400/HBA022601441     | HSBC Flexi Saver 601441 (USD)   |  |   | 0.00  |
| 60400/WBC499544        | Westpac DIY Super Working A/c<br>499544   |  | 54.19   |   |
| 60400/WBC506214        | Westpac eSaver A/c 506214   |  | 244,548.57  |   |
| 77200                  | Real Estate Properties ( Australian -<br>Residential)   |  |   |   |
| 77200/Land1            | Lot 3268  | 1.0000   | 155,875.00  |   |
| 77200/Land2            | Lot 1352  | 1.0000   | 1,504,002.00  |   |
| 84000                  | GST Payable/Refundable  |  |   | 160.64  |
| 85000                  | Income Tax Payable/Refundable   |  |   | 0.00  |
|                        |   |  | 2,030,209.11  | 2,030,209.11  |
|                        | 52420         \$2420/MAGRAP00001         \$2850         52850         \$2850/MAGRAP00001         \$2850/MAGRAP00001         \$3100/MAGRAP00001         \$3100/MAGRAP00003         \$3100/MAGRAP00003         \$4160         \$4160/MAGRAP00003         \$4160/MAGRAP00003         \$60400         60400/ANZ253028677         60400/ANZ253028677         60400/ANZ484476063         60400/HBA022601439         60400/WBC499544         60400/WBC499544         60400/WBC506214         77200/Land1         77200/Land2         84000 | Pension)52420Contributions52420/MAGRAP00001<br>A(Contributions) Maguire, Raphael -<br>Accumulation52850Transfers In52850/MAGRAP00001<br>A(Transfers In) Maguire, Raphael -<br>Accumulation53100Share of Profit/(Loss)) Maguire,<br>Raphael - Accumulation53100/MAGRAP00001<br>A(Share of Profit/(Loss)) Maguire,<br>Raphael - Accumulation53100/MAGRAP00003<br>P(Share of Profit/(Loss)) Maguire,<br>Raphael - Pension (Account Based<br>Pension)54160Pensions Paid6400Bank Accounts60400/MAGRAP00003<br>P(Pensions Paid) Maguire, Raphael -<br>Pension (Account Based Pension)60400Bank Accounts60400/ANZ253028677ANZ A/C 2867760400/HBA022601449HSBC Flexi Saver A/c 60143960400/HBA022601440HSBC Flexi Saver A/c 60143960400/WBC499544<br>(Mostpac DIY Super Working A/c<br>49954460400/WBC506214Westpace Saver A/c 50621477200/Land1Lot 326877200/Land2Lot 135284000GST Payable/Refundable | 52420Pension)52420Contributions52420/MAGRAP00001<br>A(Contributions) Maguire, Raphael -<br>Accumulation52850Transfers In52850/MAGRAP00001<br>A(Transfers In) Maguire, Raphael -<br>Accumulation53100/MAGRAP00001<br>A(Share of Profit/(Loss)) Maguire,<br>Raphael - Accumulation53100/MAGRAP00003<br>P(Share of Profit/(Loss)) Maguire,<br>Raphael - Pension (Account Based<br>Pension)54160Pensions Paid54160/MAGRAP00003<br>P(Pensions Paid) Maguire, Raphael -<br>Pension (Account Based Pension)54160Bank Accounts60400/MAGRAP00003<br>P(Pensions Paid) Maguire, Raphael -<br>Pension (Account Based Pension)60400Bank Accounts60400/ANZ253028677ANZ A/C 2867760400/HBA022601441HSBC Flexi Saver A/c 60143960400/HBA022601441HSBC Flexi Saver 601441 (USD)60400/HBA022601441Westpac DIY Super Working A/c<br>49954460400/WBC499544Westpac DIY Super Working A/c<br>49954460400/WBC506211Westpac Properties ( Australian -<br>Residential)77200/Land1Lot 32681.000084000GST Payable/Refundable | Pension)           52420         Contributions           52420/MAGRAP00001<br>A         (Contributions) Maguire, Raphael -<br>Accumulation           52850         Transfers In           52850/MAGRAP00001<br>A         (Transfers In) Maguire, Raphael -<br>Accumulation           53100/MAGRAP00001<br>A         Share of Profit/Loss)) Maguire,<br>Raphael - Accumulation           53100/MAGRAP00000<br>A         (Share of Profit/Loss)) Maguire,<br>Raphael - Accumulation           53100/MAGRAP00000<br>P         (Share of Profit/Loss)) Maguire,<br>Raphael - Pension (Account Based<br>Pension)           54160         Pensions Paid           54160/MAGRAP00002<br>P         (Pensions Paid)           60400/034702085497         (Vestpac USA Currency A/c 5497           60400/MAZ253028677         ANZ A/C 28677           60400/HBA022601441         HSBC Flexi Saver 601441 (USD)           60400/HBA022601441         HSBC Flexi Saver 601441 (USD)           60400/WBC499544         Westpac DIY Super Working A/c<br>499544           60400/WBC506214         Westpac DIY Super Working A/c<br>499544           60400/WBC499544         Westpac OIY Super Working A/c<br>499544 |

Current Year Profit/(Loss): 3,135.20



Cannot generate Realised Capital Gains report. Realised Capital Gains has no data to prepare

#### Signature as prescribed in tax return

# Self-managed superannuation 2019

| <ul> <li>Who should complete this annual return?</li> <li>Only self-managed superannuation funds (SMSFs) can compliate the self-managed superannuation funds (SMSFs) can complete the self-managed superannuation fund annual return instructions 2019 (NAT 71287).</li> <li>The Self-managed superannuation fund annual return assist you to complete this annual return.</li> <li>The SMSF annual return cannot be used to notify us of change in fund membership. You must update fund det via ABR.gov.au or complete the Change of details for superannuation entities form (NAT 3036).</li> </ul> | <ul> <li>Use BLOCK LETTERS and print one character per box.</li> <li>Image: Image: Ima</li></ul> |
|--|--|
| Section A: Fund information  | To assist processing, write the fund's TFN at  |
| 1 Tax file number (TFN) Provided   | the top of pages 3, 5, 7 and 9.  |
| the chance of delay or error in processing your ann  | . You are not obliged to quote your TFN but not quoting it could increase nual return. See the Privacy note in the Declaration.  |
| 2 Name of self-managed superannuation fund (<br>Raphael Charles Maguire Super Fund   | (SMSF)   |
| 3 Australian business number (ABN) (if applicable  | 83531398683  |
| 4 Current postal address   |  |
| PO Box 1389  |  |
|  |  |
| Suburb/town  | State/territory Postcode   |
| WANGARA  | WA 6947  |
| <ul> <li>5 Annual return status<br/>Is this an amendment to the SMSF's 2019 return?</li> <li>Is this the first required return for a newly registered SM</li> </ul>  | <b>A</b> No X Yes<br>ISF? <b>B</b> No X Yes  |

| 1 | 00 | 01 | 79 | 96 | MS |
|---|----|----|----|----|----|
|---|----|----|----|----|----|

| Signature as prescribed in tax return   | Tax File Number Provided |
|---|--------------------------|
| 6         SMSF auditor           Auditor's name         Title:         Mr         Mrs         Miss         Ms         Other         Difference           Family name         Miss         Ms         Other         Difference         Difference |                          |
| Boys  |                          |
| First given name Other given names  |                          |
| Anthony William   |                          |
| SMSF Auditor Number Auditor's phone number  | _                        |
| 100014140 61410712708   |                          |
| Postal address  | -                        |
| PO Box 3376   |                          |
| Suburb/town   | State/territory Postcode |
| RUNDLE MALL   | SA 5000                  |
| Date audit was completed     A     13     /     12     /     2019   |                          |
| Was Part A of the audit report qualified? <b>B</b> No X Yes   |                          |
| Was Part B of the audit report qualified?<br>$\hfill C \hfill No \hfill X$ Yes  |                          |
| If the audit report was qualified, have the reported issues been rectified? <b>D</b> No   |                          |

#### Electronic funds transfer (EFT) 7

We need your self-managed super fund's financial institution details to pay any super payments and tax refunds owing to you.

#### Fund's financial institution account details Α

This account is used for super contributions and rollovers. Do not provide a tax agent account here.

| Fund BSB number   | 034702 | Fund account number                     | 016942 |
|-------------------|--------|---|--------|
| Fund account name |        | - · · · · · · · · · · · · · · · · · · · |        |

Raphael Charles Maguire Super Fund

I would like my tax refunds made to this account. X Go to C.

#### B Financial institution account details for tax refunds

This account is used for tax refunds. You can provide a tax agent account here.

BSB number Account name Account number

#### С **Electronic service address alias**

Provide the electronic service address alias (ESA) issued by your SMSF messaging provider. (For example, SMSFdataESAAlias). See instructions for more information.

|     | 100017996MS   |
|-----|---|
| Sig | nature as prescribed in tax return Tax File Number Provided   |
| 8   | Status of SMSF       Australian superannuation fund       A No       Yes       Yes       Fund benefit structure       B       A Code         Does the fund trust deed allow acceptance of the Government's Super Co-contribution and Low Income Super Amounts?       C       No       Yes       Yes       X |
| 9   | Was the fund wound up during the income year?         No X Yes       If yes, provide the date on which the fund was wound up       Month       Year       Have all tax lodgment and payment obligations been met?       No       Yes  |
| 10  | Exempt current pension income<br>Did the fund pay retirement phase superannuation income stream benefits to one or more members in the income year?   |
|     | To claim a tax exemption for current pension income, you must pay at least the minimum benefit payment under the law.<br>Record exempt current pension income at Label A.   |
|     | No Go to Section B: Income.   |
|     | Yes X) Exempt current pension income amount A \$ 1,815  |
|     | Which method did you use to calculate your exempt current pension income?   |
|     | Segregated assets method B  |
|     | Unsegregated assets method $\mathbf{C}(\mathbf{X})$ Was an actuarial certificate obtained? $\mathbf{D}$ Yes $\mathbf{X}$  |
|     | Did the fund have any other income that was assessable?   |
|     | E Yes X) Go to Section B: Income.   |
|     | No Choosing 'No' means that you do not have any assessable income, including no-TFN quoted contributions.<br>Go to Section C: Deductions and non-deductible expenses. (Do not complete Section B: Income.)  |
|     | If you are entitled to claim any tax offsets, you can list<br>these at Section D: Income tax calculation statement.   |

| Signature as prescribed in tax return  |   | Tax File Number  | Provided  |
|--|---|--|---|
| Section B: Income  |   |  |   |
| <ul> <li>Do not complete this section if all supe<br/>the retirement phase for the entire year,<br/>notional gain. If you are entitled to claim a</li> <li>Income</li> </ul> | here was <b>no</b> other income that<br>ny tax offsets, you can record th<br>If the t | was assessable, and you ha<br>nese at Section D: Income ta<br>otal capital loss or total capita            | ave not realised a deferred<br>ax calculation statement.<br>al gain is greater than |
| Did you have a capital gains tax<br>(CGT) event during the year?   | G No X Yes 2017   | 00 or you elected to use the t<br>and the deferred notional gain<br>ete and attach a <i>Capital gain</i> : | n has been realised,  |
| Have you applied an exemption or rollover?   |   |  |   |
|  | Net capital gain 🛛 🗛 💲  |  |   |
| Gross rent and other le  | easing and hiring income <b>B</b> \$  |  |   |
|  | Gross interest C\$  |  | 3,021   |
| Fores  | scheme income X\$   |  |   |
| Gross foreign income D1 \$   | Net foreign income <b>D</b> \$  |  | Loss  |
|  | Net foreign income <b>D</b> \$  |  |   |
| Australian franking credits from a   |   |  | Number  |
|  | Transfers from<br>foreign funds   |  | 0   |
|  | Gross payments where H\$  |  | Loss  |
| Calculation of assessable contribution<br>Assessable employer contributions  | Gross distribution from partnerships  |  |   |
| R1 \$  | *Unfranked dividend   |  |   |
| plus Assessable personal contributions <b>R2 \$</b>  | amount *Franked dividend K \$   |  |   |
| <i>plus</i> #*No-TFN-quoted contributions  | amount ***<br>*Dividend franking  |  |   |
| R3 \$  | 0 credit ■ ♥<br>*Gross trust ■ ●  |  | Code  |
| less Transfer of liability to life insurance   | distributions M \$  |  |   |
| company or PST   | Assessable<br>contributions<br>(R1 plus R2<br>plus R3 less R6)                        |  |   |
| Calculation of non-arm's length income<br>*Net non-arm's length private company divide   |   |  | Code  |
| U1 \$  | Assessable income   |  |   |
| plus *Net non-arm's length trust distribution:   | due to changed tax <b>T \$</b>  |  |   |
| plus *Net other non-arm's length income  | Net non-arm's<br>length income  |  |   |
| U3 \$  | (subject to 45% tax rate)<br>(U1 plus U2 plus U3)                                     |  |   |
| "This is a mandatory<br>label.   | GROSS INCOME<br>(Sum of labels A to U) W \$   |  | 3,021   |
| *If an amount is<br>entered at this label, Exempt  | current pension income Y\$  |  | 1,815   |
|  | ASSESSABLE<br>COME (W less Y) V \$  |  | 1,206   |

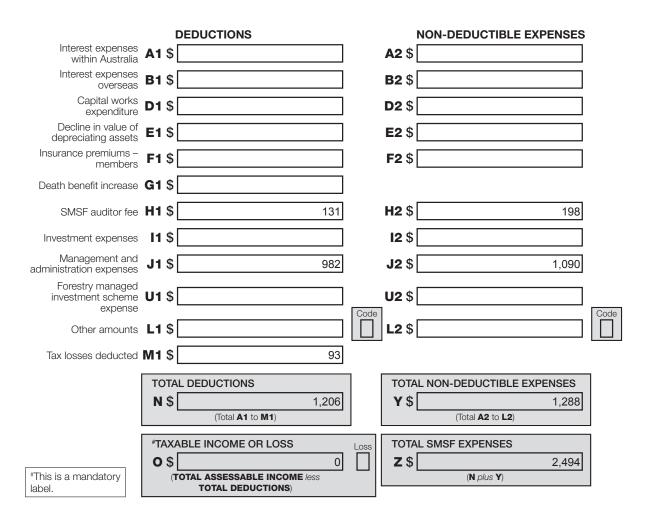
Sensitive (when completed)

| Signature as prescribed in tax return | Tax File Number | Provided |
|---------------------------------------|-----------------|----------|
|                                       |                 |          |

### Section C: Deductions and non-deductible expenses

#### 12 Deductions and non-deductible expenses

Under 'Deductions' list all expenses and allowances you are entitled to claim a deduction for. Under 'Non-deductible expenses', list all other expenses or normally allowable deductions that you cannot claim as a deduction (for example, all expenses related to exempt current pension income should be recorded in the 'Non-deductible expenses' column).



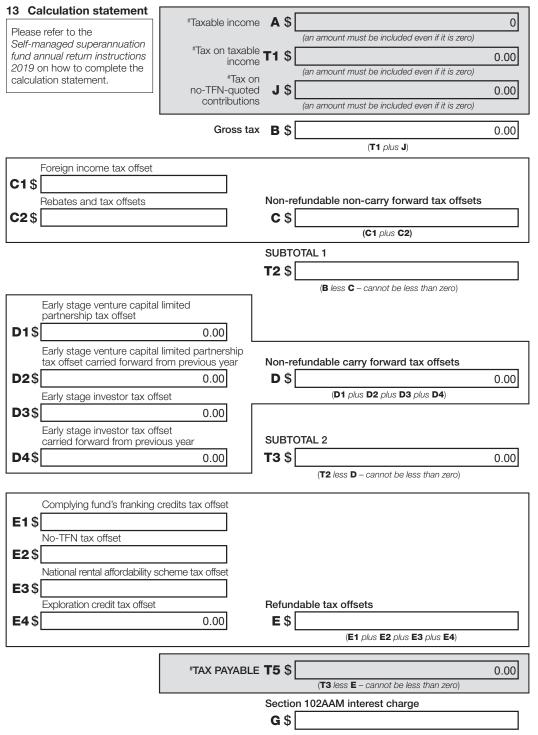
Signature as prescribed in tax return

Tax File Number Provided

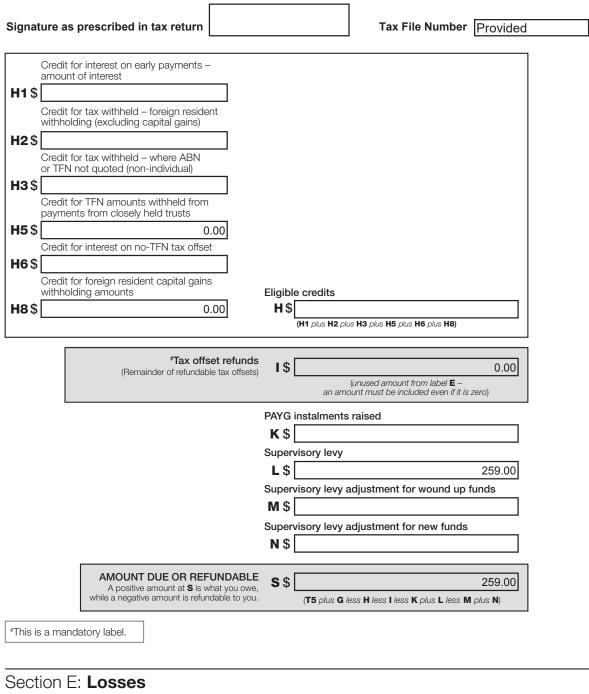
## Section D: Income tax calculation statement

#### #Important:

Section B label R3, Section C label O and Section D labels A,T1, J, T5 and I are mandatory. If you leave these labels blank, you will have specified a zero amount.




Sensitive (when completed)





If total loss is greater than \$100,000, complete and attach a Losses schedule 2019. Tax losses carried forward to later income years

Net capital losses carried forward to later income years  $\ensuremath{\,\mathbf{V}}$ 



| 100017996 | SMS |
|-----------|-----|
|-----------|-----|

| Signature as prescribed in tax return         |                                       | Tax File Numbe  | Provided          |
|---|---------------------------------------|---|-------------------|
| Section F: Member inform                      | nation                                |   |                   |
| MEMBER 1                                      |                                       |   |                   |
| Title: Mr 🗙 Mrs Miss Ms Other                 |                                       |   |                   |
| Family name                                   |                                       |   |                   |
| Maguire                                       |                                       |   |                   |
| First given name<br>Raphael                   | Other given names                     |   |                   |
| Member's TFN                                  |                                       |   |                   |
| See the Privacy note in the Declaration. Prov | rided                                 | Date of birth   | Provided          |
| Contributions OPENING AC                      | CCOUNT BALANCE                        |   | 1,901,185.94      |
| Refer to instructions for completing these    | e labels. Proceeds                    | from primary residence d                              | isposal           |
| Employer contributions                        | <b>□ ⊅</b><br>Receipt d               | ate Day Month   | Year              |
| A \$  | H1                                    |   |                   |
| ABN of principal employer                     |                                       | e foreign superannuation t                            | und amount        |
| A1 Personal contributions                     | I \$                                  |   |                   |
| B \$  | Non-asse<br>88.25 J \$                | ssable foreign superannu                              | ation fund amount |
| CGT small business retirement exemp           | • • L                                 | om reserve: assessable a                              | mount             |
| C \$  | <b>K</b> \$                           |   |                   |
| CGT small business 15-year exemption          |                                       | om reserve: non-assessa                               | ble amount        |
| D \$  | L\$_                                  |   |                   |
| Personal injury election                      |                                       | ons from non-complying to<br>busly non-complying fund |                   |
| Spouse and child contributions                | Τ΄\$Γ                                 |   |                   |
| F \$  |                                       | contributions<br>Super Co-contributions a             | nd                |
| Other third party contributions               | Low Inc <u>or</u>                     | ne Super Amounts)                                     |                   |
| G \$  | M \$                                  |   |                   |
| TOTAL CONTRIBUT                               | IONS N\$                              | 88.25   |                   |
|   | (Sum of labels A to                   | <b>M</b> )  | Loss              |
| Other transactions                            | Allocated earnings or losses          |   | 60,716.34         |
| Accumulation phase account balance            | Inward<br>rollovers and <b>P</b> \$   |   | 2,424.97          |
| <b>S1 \$</b> 777,612                          | transfore                             |   | 2,727.37          |
| Retirement phase account balance              | Outward<br>rollovers and<br>transfers |   |                   |
| - Non CDBIS 52 \$ 1,126,708                   |                                       |   | Code              |
| Retirement phase account balance              | payments <b>h</b> • •                 |   |                   |
| – CDBIS                                       | Income<br>stream <b>R2 \$</b>         |   | 60,094.36         |
| <b>S3 \$</b> 0                                | payments                              |   | 60,094.36 M       |
| 0 TRIS Count CLOSING A                        |                                       |   | 1,904,321.14      |
|   |                                       | (S1 plus S2 plus S3)                                  |                   |
| Accur   | mulation phase value <b>X1 \$</b>     |   | ]                 |
|   | tirement phase value <b>X2 \$</b>     |   |                   |
| Outstan                                       | ding limited recourse <b>Y</b> \$     |   |                   |
| Page 8  | Sensitive (when compl                 | eted)   |                   |

| Sig | nature as prescribed in tax return  |   |      |    | Tax File Number | Provided  |     |
|-----|---|---|------|----|-----------------|-----------|-----|
|     | ction H: <b>Assets and liak</b><br>Assets   | oilities                                |      |    |                 |           |     |
|     | Australian managed investments  | Listed trusts                           | A    | \$ |                 |           |     |
|     |   | Unlisted trusts                         | В    | \$ |                 |           |     |
|     |   | Insurance policy                        |      |    |                 |           |     |
|     |   |   |      |    |                 |           |     |
|     |   | Other managed investments               | D    | \$ |                 |           |     |
| 15b | Australian direct investments   | Cash and term deposits                  | E    | \$ |                 | 244,604   |     |
|     | Limited recourse borrowing arrange  | ments Debt securities                   | F    | \$ |                 |           |     |
|     | Australian residential real property  |   | 6    | ¢  |                 |           |     |
|     | J1 \$   | Loans                                   | G    | φ  |                 |           |     |
|     | Australian non-residential real property  | Listed shares                           | Н    | \$ |                 |           |     |
|     | Overseas real property  | Unlisted shares                         | I    | \$ |                 |           |     |
|     | J3 \$   |   |      |    |                 |           | ٦ I |
|     | Australian shares   | Limited recourse borrowing arrangements |      | \$ |                 |           |     |
|     | J4 \$   | Non-residential                         |      |    | [               |           | 1   |
|     | Overseas shares   | real property                           | n    | \$ |                 |           |     |
|     | J5 \$   | Residential<br>real property            |      | \$ |                 | 1,659,877 |     |
|     | Other   | Collectables and                        | м    | \$ |                 |           |     |
|     | J6 \$   | personal use assets                     |      | Ŧ  |                 |           |     |
|     |   | Other assets                            | 0    | \$ |                 |           |     |
| 15c | Other investments   | Crypto-Currency                         | Ν    | \$ |                 |           |     |
| 15d | Overseas direct investments   | Overseas shares                         | Ρ    | \$ |                 |           |     |
|     | Overse  | as non-residential real property        | Q    | \$ |                 |           |     |
|     | O   | verseas residential real property       | R    | \$ |                 |           |     |
|     | C   | Overseas managed investments            | S    | \$ |                 |           |     |
|     |   | Other overseas assets                   | т    | \$ |                 |           |     |
|     |   | AN AND OVERSEAS ASSETS                  | U    | \$ |                 | 1,904,481 |     |
|     | (Sum  | n of labels <b>A</b> to <b>T</b> )      |      |    |                 |           |     |
| 15e | In-house assets<br>Did the fund have a loan to, lea<br>or investment in, related p<br>(known as in-house as<br>at the end of the income | arties <b>A NO X Yes/</b><br>ssets)     |      | \$ |                 |           |     |
| 15f | Limited recourse borrowing arrangem<br>If the fund had an LRBA were the L<br>borrowings from a lice<br>financial institu                | LRBA A No Yes ution?                    |      |    |                 |           |     |
|     | Did the members or related parties of<br>fund use personal guarantees or<br>security for the LF   | other <b>B</b> NO <b>Fes</b>            |      |    |                 |           |     |
|     | Page 16   | Sensitive (when comple                  | etec | d) |                 |           |     |

| Sig | nature as prescribed in tax return                     |    |                                   |   | Tax File Number | Provided  |   |
|-----|--|----|-----------------------------------|---|-----------------|-----------|---|
| 16  | LIABILITIES  |    |                                   |   |                 |           |   |
|     | Borrowings for limited recourse borrowing arrangements |    |                                   |   |                 |           |   |
|     | V1 \$  |    |                                   |   |                 |           |   |
|     | Permissible temporary borrowings                       |    |                                   |   |                 |           |   |
|     | V2 \$  |    |                                   |   |                 |           |   |
|     | Other borrowings                                       |    |                                   |   |                 |           | 7 |
|     | V3 \$  |    | Borrowings                        | V | \$              |           |   |
|     | Total memb<br>(total of all CLOSING ACCOUNT BALAN      |    | count balances<br>ctions F and G) | w | \$              | 1,904,321 |   |
|     |  | Re | serve accounts                    | X | \$              |           |   |
|     |  |    | Other liabilities                 | Y | \$              | 160       |   |
|     |  | то | TAL LIABILITIES                   | z | \$              | 1,904,481 |   |

# Section I: Taxation of financial arrangements

Г

| 17 Taxation of financial arrangements (TOFA | 17 | Taxation of financial arrangements ( | TOFA) |
|---|----|--------------------------------------|-------|
|---|----|--------------------------------------|-------|

Total TOFA gains H \$

Total TOFA losses

# Section J: Other information

## Family trust election status

| Α   | If the trust or fund has made, or is making, a family trust election, write the four-digit <b>income year</b><br><b>specified</b> of the election (for example, for the 2018–19 income year, write <b>2019</b> ).  |
|-----|--|
| в   | If revoking or varying a family trust election, print <b>R</b> for revoke or print <b>V</b> for variation,<br>and complete and attach the <i>Family trust election, revocation or variation 2019.</i>  |
| c   | Interposed entity election status<br>If the trust or fund has an existing election, write the earliest income year specified. If the trust<br>or fund is making one or more elections this year, write the earliest income year being<br>specified and complete an <i>Interposed entity election or revocation 2019</i> for each election. |
| D 🗌 | If revoking an interposed entity election, print <b>R</b> , and complete and attach the <i>Interposed entity election or revocation 2019</i> .   |

Signature as prescribed in tax return

100017996MS

# Section K: Declarations

Penalties may be imposed for false or misleading information in addition to penalties relating to any tax shortfalls.

#### Important

Before making this declaration check to ensure that all income has been disclosed and the annual return, all attached schedules and any additional documents are true and correct in every detail. If you leave labels blank, you will have specified a zero amount or the label was not applicable to you. If you are in doubt about any aspect of the annual return, place all the facts before the ATO.

## Privacy

The ATO is authorised by the *Taxation Administration Act 1953* to request the provision of tax file numbers (TFNs). We will use the TFN to identify the entity in our records. It is not an offence not to provide the TFN. However if you do not provide the TFN, the processing of this form may be delayed.

Taxation law authorises the ATO to collect information and disclose it to other government agencies. For information about your privacy go to **ato.gov.au/privacy** 

## TRUSTEE'S OR DIRECTOR'S DECLARATION:

I declare that, the current trustees and directors have authorised this annual return and it is documented as such in the SMSF's records. I have received a copy of the audit report (If required) and are aware of any matters raised therein. The information on this annual return, including any attached schedules and additional documentation is true and correct.

| Authorised trustee's, director's or public officer's signature   |   |
|--|---|
|  | Day Month Year  |
|  | Date 13 / 12 / 2019   |
| Preferred trustee or director contact details:   |   |
| Title:         Mr         Miss         Ms         X         Other  |   |
| Family name  |   |
| Tysoe  |   |
| First given name Other given names   |   |
| Elizabeth Mary   |   |
| Phone number 0438975709  |   |
| Email address  |   |
|  |   |
| Non-individual trustee name (if applicable)  |   |
|  |   |
|  |   |
| ABN of non-individual trustee  |   |
| Time taken to prepare and complete this annual return  | Hrs   |
| The Commissioner of Taxation, as Registrar of the Australian Business Register, may use provide on this annual return to maintain the integrity of the register. For further information   | e the ABN and business details which you<br>n, refer to the instructions. |
| TAX AGENT'S DECLARATION:<br>I declare that the <i>Self-managed superannuation fund annual return 2019</i> has been prepare<br>provided by the trustees, that the trustees have given me a declaration stating that the info<br>correct, and that the trustees have authorised me to lodge this annual return.<br>Tax agent's signature |   |
|  | Date 13 / 12 / 2019   |
| Tax agent's contact details  |   |
| Title: Mr Mrs Miss Ms Other  |   |
| Family name  |   |
| Mora   |   |
| First given name Other given names   |   |
| Alex   |   |
| Tax agent's practice   |   |
| Mora Wealth Accountants Pty Ltd  |   |
| Tax agent's phone number Reference number  | Tax agent number  |
| 0438 975 709 MAGUR040  | 24742602  |
|  |   |

2019

# Capital gains tax (CGT) schedule

## When completing this form

Print clearly, using a black or dark blue pen only.



Do not use correction fluid or covering stickers.

- Sign next to any corrections with your full signature (not initials).
- Use in conjunction with company, trust, fund income tax return or the self-managed superannuation fund annual return.
- Refer to the Guide to capital gains tax 2019 available on our website at ato.gov.au for instructions on how to complete this schedule.

Tax file number (TFN) Provided

We are authorised by law to request your TFN. You do not have to quote your TFN. However, if you don't it could increase the chance of delay or error in processing your form.

Australian business number (ABN) 83531398683

#### Taxpayer's name

Raphael Charles Maguire Super Fund

## 1 Current year capital gains and capital losses

|   | _            |              |   |
|---|--------------|--------------|---|
| Shares in companies<br>listed on an Australian<br>securities exchange   |              | Capital gain | Capital loss  |
| Other shares  | в\$          |              | L \$  |
| Units in unit trusts<br>listed on an Australian<br>securities exchange  | <b>c</b> \$[ |              | M\$   |
| Other units   | D \$[        |              | N \$  |
| Real estate situated<br>in Australia  |              |              | O \$  |
| Other real estate   | F \$         |              | Р\$   |
| Amount of capital gains<br>from a trust (including<br>a managed fund)   | G \$[        |              |   |
| Collectables  | н\$[         |              | Q \$  |
| Other CGT assets and any other CGT events   | I\$          |              | R \$  |
| Amount of capital gain<br>previously deferred<br>under transitional<br>CGT relief for<br>superannuation funds | S \$         | 0            | Add the amounts at labels <b>K</b> to <b>R</b> and write<br>the total in item <b>2</b> label <b>A – Total current year</b><br><b>capital losses</b> . |
| Total current year capital gains  | J \$         |              |   |

|    |   | 7   |
|----|---|---|
| Si | gnature as prescribed in tax return   | Tax File Number Provided  |
| 2  | Capital losses  |   |
|    | Total current year capital losses   | A \$  |
|    |   |   |
|    | Total current year capital losses applied   | в\$   |
|    | Total prior year net capital losses applied   | C \$  |
|    | Total capital losses transferred in applied<br>(only for transfers involving a foreign bank branch or<br>permanent establishment of a foreign financial entity) | D \$  |
|    | Total capital losses applied  | E \$  |
|    |   | Add amounts at <b>B</b> , <b>C</b> and <b>D</b> .   |
| 3  | Unapplied net capital losses carried forward  |   |
|    | Net capital losses from collectables carried forward to later income years  | A \$  |
|    | Other net capital losses carried forward to later income years  |   |
|    | · · · · · · · · · · · · · · · · · · ·   | Add amounts at <b>A</b> and <b>B</b> and transfer the total to label <b>V</b> – <b>Net capital losses carried forward to later income years</b> on your tax return. |
| 4  | CGT discount  |   |
|    | Total CGT discount applied  | A \$  |
| 5  | CGT concessions for small business  |   |
|    | Small business active asset reduction   | A \$  |
|    | Small business retirement exemption   | в\$   |
|    | Small business rollover   | c \$  |
|    |   |   |
|    | Total small business concessions applied  | D \$  |
| 6  | Net capital gain  |   |
|    | Net capital gain  | A \$  |
|    |   | 1J less 2E less 4A less 5D (cannot be less than zero). Transfer the amount at A to label A – Net capital gain on your tax return.                                   |

| s | Signature as prescribed in tax return Tax File Number   | vided               |
|---|---|---------------------|
| 7 | 7 Earnout arrangements  |                     |
|   | Are you a party to an earnout arrangement? A Yes, as a buyer Yes, as a seller (Print $\chi$ in the appropriate box.)  | No                  |
|   | If you are a party to more than one earnout arrangement, copy and attach a separate sheet to this sch details requested here for each additional earnout arrangement.   | edule providing the |
|   | How many years does the earnout arrangement run for?  |                     |
|   | What year of that arrangement are you in?   |                     |
|   | If you are the seller, what is the total estimated capital proceeds from the earnout arrangement?   |                     |
|   | Amount of any capital gain or loss you made under <b>E \$</b>   |                     |
|   | Request for amendment<br>If you received or provided a financial benefit under a look-through earnout right created in an earlier income<br>to seek an amendment to that earlier income year, complete the following: | e year and you wish |
|   | Income year earnout right created F   |                     |
|   | Amended net capital gain or capital losses carried forward G\$  |                     |
| 8 | 8 Other CGT information required (if applicable)  | CODE                |
|   | Small business 15 year exemption – exempt capital gains A \$  |                     |
|   | Capital gains disregarded by a foreign resident <b>B</b>  |                     |
|   | Capital gains disregarded as a result of a scrip for scrip rollover C\$   |                     |
|   | Capital gains disregarded as a result of an inter-company asset rollover D\$  |                     |
|   | Capital gains disregarded by a demerging entity E\$   |                     |

| Signature as prescribed in tax return | Tax File Number | Provided |   |
|---------------------------------------|-----------------|----------|---|
| •                                     |                 |          | 1 |

# Taxpayer's declaration

If the schedule is not lodged with the income tax return you are required to sign and date the schedule.

#### Important

Before making this declaration check to ensure that all the information required has been provided on this form and any attachments to this form, and that the information provided is true and correct in every detail. If you are in doubt about any aspect of the tax return, place all the facts before the ATO. The income tax law imposes heavy penalties for false or misleading statements.

## Privacy

Taxation law authorises the ATO to collect information and disclose it to other government agencies. This includes personal information of the person authorised to sign the declaration. For information about your privacy go to ato.gov.au/privacy

2019

# Losses schedule

Companies and trusts that do not join consolidated groups should complete and attach this schedule to their 2019 tax return. Superannuation funds should complete and attach this schedule to their 2019 tax return.

Print neatly in BLOCK LETTERS with a black or blue ballpoint pen only. Print one letter or number in each box. Do not use correction fluid or tape.

Place  $|\mathcal{X}|$  in all applicable boxes.

Refer to Losses schedule instructions 2019, available on our website ato.gov.au for instructions on how to complete this schedule.

| Tax file number (TFN)       |         |  |  |
|-----------------------------|---------|--|--|
| Provided                    |         |  |  |
| Name of entity              |         |  |  |
| Raphael Charles Maguire Sup | er Fund |  |  |
| Australian business number  |         |  |  |
| 83531398683                 |         |  |  |

Part A - Losses carried forward to the 2019-20 income year - excludes film losses

|                                    |                   |      | Year of loss  |
|------------------------------------|-------------------|------|---|
|                                    | 3                 | В    | 2018–19   |
|                                    | ;                 | С    | 2017–18   |
|                                    |                   | D    | 2016–17   |
| 95,369                             | :                 | Е    | 2015–16   |
|                                    | -                 | F    | 2014–15   |
|                                    | ì 📃               | G    | 2013–14 and earlier<br>income years                 |
| 95,369                             |                   | U    | Total   |
| ome vears label on your tax return | ward to later inc | forw | Transfer the amount at II to the Tax losses carried |

Transfer the amount at U to the Tax losses carried forward to later income years label on your tax retu

2 Net capital losses carried forward to later income years

4 Tex losses coming for sound to later in comparison

| Year of loss   |  |
|--|--|
| 2018–19  | н  |
| 2017–18  | I  |
| 2016–17  | J 1,632  |
| 2015–16  | К  |
| 2014–15  | L  |
| 2013–14 and earlier<br>income years                            | М  |
| Total  | V 1,632  |
| Transfer the amount at V to the Net capital losses carried for | orward to later income years label on your tax return. |

Sensitive (when completed)

|  |  |  | ٦        |  |  |  |  |
|--|--|--|----------|--|--|--|--|
| Si   | gnature as prescribed in tax return  |  | <u> </u> | Tax File Number Provided               |  |  |  |
| Part B – Ownership and business continuity test – company and listed widely held trust only  |  |  |          |  |  |  |  |
| sa<br>D  | Complete item <b>3</b> of <b>Part B</b> if a loss is being carried forward to later income years and the business continuity test has to be satisfied in relation to that loss.<br>Do not complete items <b>1</b> or <b>2</b> of <b>Part B</b> if, in the 2018–19 income year, no loss has been claimed as a deduction, applied against a net capital gain or, in the case of companies, losses have not been transferred in or out. |  |          |  |  |  |  |
| 1  | 1 Whether continuity of majority Year of loss  |  |          |  |  |  |  |
|  | ownership test passed  | 2018–19  | A        | Yes No                                 |  |  |  |
|  | Note: If the entity has deducted, applied,<br>transferred in or transferred out (as applicable)<br>in the 2018–19 income year a loss incurred in<br>any of the listed years, print X in the Yes or No<br>box to indicate whether the entity has satisfied<br>the continuity of majority ownership test in  | 2017–18  | В        | Yes No                                 |  |  |  |
|  |  | 2016–17  | С        | Yes No                                 |  |  |  |
|  | respect of that loss.  | 2015–16  | D        | Yes No                                 |  |  |  |
|  |  | 2014–15  | Е        | Yes No                                 |  |  |  |
|  |  | 2013–14 and earlier<br>income years                          | F        | Yes No                                 |  |  |  |
|  |  |  |          |  |  |  |  |
| 2  | Amount of losses deducted/applied for<br>business continuity test is satisfied –   |  | orit     | y ownership test is not passed but the |  |  |  |
|  |  | Tax losses   | G        |  |  |  |  |
|  |  | Net capital losses   | Н        |  |  |  |  |
|  |  |  |          |  |  |  |  |
| 3  | Losses carried forward for which the applied in later years – excludes film losse  |  | be       | satisfied before they can be deducted/ |  |  |  |
|  |  | Tax losses   | I        |  |  |  |  |
|  |  | Net capital losses   | J        |  |  |  |  |
| 4  | <b>Do current year loss provisions apply</b><br>Is the company required to calculate its taxa<br>the year under Subdivision 165-B or its net cap<br>for the year under Subdivision 165-CB of the <i>In</i><br>1997 (ITAA 1997)?  | ble income or tax loss for<br>bital gain or net capital loss | K        | Yes No                                 |  |  |  |
| Ρ  | art C – Unrealised losses – co   | ompany only  |          |  |  |  |  |
|  | Note: These questions relate to the operation of   | Subdivision 165-CC of ITAA 1997.                             |          |  |  |  |  |
|  | Has a changeover time occurred in relation to after 1.00pm by legal time in the Australian Ca 11 November 1999?  |  | L        | Yes No                                 |  |  |  |
|  | If you printed X in the No box at L, do not compl  | ete <b>M</b> , <b>N</b> or <b>O</b> .                        |          |  |  |  |  |
|  | At the changeover time did the company satist net asset value test under section 152-15 of IT  |  | М        | Yes No                                 |  |  |  |
|  | If you printed ${\bf X}$ in the ${\bf No}$ box at ${\bf M},$ has the conit had an unrealised net loss at the changeover  |  | Ν        | Yes No                                 |  |  |  |
| If you printed <b>X</b> in the <b>Yes</b> box at <b>N</b> , what was the amount of unrealised net loss calculated under section 165-115E of ITAA 1997? |  |  |          |  |  |  |  |
|  |  |  |          |  |  |  |  |

| Signature as prescribed in tax return   |   | Tax File Number |  | Provided |        |
|---|---|-----------------|--|----------|--------|
| Part D – Life insurance comp  |   |                 |  |          |        |
| Complying superant  | nuation class tax losses carried forward<br>to later income years |                 |  |          |        |
| Complying superannuation net capital losses carried forward to later income years |   |                 |  |          |        |
|   |   |                 |  |          |        |
| Part E – Controlled foreign co  | ompany losses   |                 |  |          |        |
|   | Current year CFC losses   | М               |  |          |        |
| CFC losses deducted   |   | Ν               |  |          |        |
| CFC losses carried forward  |   | ο               |  |          |        |
|   |   |                 |  |          |        |
| Part F – Tax losses reconcilia  | tion statement  |                 |  |          |        |
| Balance of tax losses brou  | ught forward from the prior income year                           | A               |  |          | 95,989 |
| ADD Uplift of tax losses of o   | designated infrastructure project entities                        | B               |  |          |        |
| SL  | IBTRACT Net forgiven amount of debt                               | C               |  |          |        |

ADD Tax loss incurred (if any) during current year

Total tax losses carried forward to later income years

SUBTRACT Net exempt income

SUBTRACT Tax losses forgone G

SUBTRACT Tax losses deducted

ADD Tax loss amount from conversion of excess franking offsets

SUBTRACT Tax losses transferred out under Subdivision 170-A (only for transfers involving a foreign bank branch or a PE of a foreign financial entity)

Transfer the amount at J to the Tax losses carried forward to later income years label on your tax return.

L

527

93

95,369

| Tax File Number Provided   |  |  |  |  |  |  |
|--|--|--|--|--|--|--|
| If the schedule is not lodged with the income tax return you are required to sign and date the schedule.   |  |  |  |  |  |  |
| Important<br>Before making this declaration check to ensure that all the information required has been provided on this form and any attachments<br>to this form, and that the information provided is true and correct in every detail. If you are in doubt about any aspect of the tax return,<br>place all the facts before the ATO. The income tax law imposes heavy penalties for false or misleading statements. |  |  |  |  |  |  |
| Privacy<br>Taxation law authorises the ATO to collect information and disclose it to other government agencies. This includes personal<br>information of the person authorised to sign the declaration. For information about your privacy go to <b>ato.gov.au/privacy</b>   |  |  |  |  |  |  |
| Taxpayer's declaration   |  |  |  |  |  |  |
| I declare that the information on this form is true and correct.   |  |  |  |  |  |  |
| Signature  |  |  |  |  |  |  |

| Signature            |      | -           |            |          |       |       |
|----------------------|------|-------------|------------|----------|-------|-------|
|                      |      |             | Day        | Month    | _     | Year  |
|                      |      | Date        | /          |          | / [   |       |
| Contact person       | Dayt | ime contact | number (ir | nclude a | rea c | code) |
| Elizabeth Mary Tysoe | 043  | 8975709     |            |          |       |       |
|                      |      |             |            |          |       |       |

A

```
2019
```

Tax file No Provided

Taxpayer name Raphael Charles Maguire Super Fund

Signature.....

SENSITIVE (when completed) -