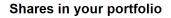
Financial Year Summary

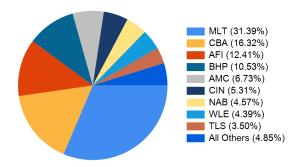
1 JULY 2020 - 30 JUNE 2021



Portfolio Valuation	Account Number	Account Name	Value as at 30 June 2021
Shares	2274629	MR RICHARD ANGOVE + MRS ANN LINDSAY ANGOVE <r &="" a="" angove<br="">S/F A/C></r>	\$1,074,333.98
TOTAL PORTFOLIO VA	LUE		\$1,074,333.98

Allocation as at 30 June 2021

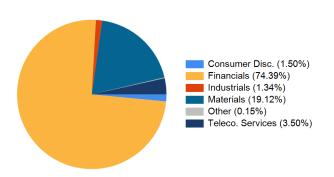




Estimated Interest & Dividends	2020-2021 Financial Year
Est. Franked Dividends	\$27,285.03
Est. Unfranked Dividends	\$3,545.28
Est. Franking Credits	\$11,693.59
Est. Interest Received from Interest Rate Securities	\$0.00
TOTAL INCOME	\$30,830.31

Fees & Charges	2020-2021 Financial Year
Total Brokerage (inc. GST)	\$0.00
Total Subscriptions (inc. GST)	\$0.00
Other Fees (inc. GST)	\$0.00
TOTAL FEES & CHARGES	\$0.00

Sectors in your portfolio



Financial Year Summary



1 JULY 2020 - 30 JUNE 2021

This statement only provides information for CDIA accounts that have been designated as the settlement account for your CommSec Share trading account as at 30 June. Please refer to NetBank for interest income from all other CBA accounts.

The Interest shown is net of any non-resident or TFN withholding tax (if applicable). Please refer to Netbank for bank fees paid on your designated CDIA settlement account in the financial year.

This statement is issued by Commonwealth Securities Limited ABN 60 067 254 399 AFSL 238814 ("CommSec"), a market participant of ASX and Chi-X Australia, a clearing participant of ASX Clear Pty Limited and a settlement participant of ASX Settlement Pty Limited. CommSec is a wholly owned but non-guaranteed subsidiary of the Commonwealth Bank of Australia ABN 48 123 124 AFSL 234945 ("ĆBA"). Information contained in this statement is believed to be accurate at the time the statement is generated. CBA and its subsidiaries do not accept any liability for any errors or omissions contained in this statement, or any responsibility for any action taken in reliance on this statement. This statement is a summary document only and it is not intended to replace any document which contains information that may be required for taxation purposes. You should therefore retain your CHESS statements, dividend statements, confirmation contract notes and bank account statements for your records in this regard. If there are any errors in this statement, please contact us on 13 15 19. The total brokerage outlined does not include any rebates you may have received over the financial year. Please refer to your transaction statement records for any rebates you may have received for the report period. This report only includes dividends paid for holdings held with CommSec. Any dividends paid (based on the ex-dividend date) prior to holdings being transferred to CommSec are not included in this report. This report may not include information on some accounts if you have switched products, transferred Holder Identification Numbers (HIN) or switched Participant Identification Number (PID) during the financial year. CommSec is not a registered tax practitioner and the information provided in this report does not constitute tax advice. The above information whilst based upon your holdings only takes into account those of your circumstances of which we are aware. It is recommended that you provide the report to your tax adviser or accountant in order that your particular circumstances can be properly addressed. Address Commonwealth Securities Locked Bag 22, Australia Square NSW 1215 | Enquiries 13 15 19 | www.commsec.com.au

Portfolio Valuation



30 JUNE 2021

SHARES - 2274629 - HIN 43617788

MR RICHARD ANGOVE + MRS ANN LINDSAY ANGOVE <R & A ANGOVE S/F A/C>

Portfolio	Units	Unit Price	Portfolio Value	% of Portfolio
AFI - AUSTRALIAN FOUNDAT. FPO (ORDINARY FULLY PAID)	17,053	\$7.8200	\$133,354.46	12.41%
AMC - AMCOR PLC CDI 1:1 (CDI 1:1 FOREIGN EXEMPT NYSE)	4,779	\$15.1300	\$72,306.27	6.73%
BHP - BHP GROUP LIMITED FPO (ORDINARY FULLY PAID)	2,329	\$48.5700	\$113,119.53	10.53%
CBA - COMMONWEALTH BANK. FPO (ORDINARY FULLY PAID)	1,756	\$99.8700	\$175,371.72	16.32%
CIN - CARLTON INVESTMENTS FPO (ORDINARY FULLY PAID)	1,897	\$30.0700	\$57,042.79	5.31%
MLT - MILTON CORPORATION FPO (ORDINARY FULLY PAID)	53,533	\$6.3000	\$337,257.90	31.39%
NAB - NATIONAL AUST. BANK FPO (ORDINARY FULLY PAID)	1,872	\$26.2200	\$49,083.84	4.57%
NWS - NEWS CORP B VOTING (CLASS B VOTING COMMON STOCK-CDI 1:1)	500	\$32.1600	\$16,080.00	1.50%
ORA - ORORA LIMITED FPO (ORDINARY FULLY PAID)	3,712	\$3.3300	\$12,360.96	1.15%
QAN - QANTAS AIRWAYS FPO (ORDINARY FULLY PAID)	3,087	\$4.6600	\$14,385.42	1.34%
RIO - RIO TINTO LIMITED FPO (ORDINARY FULLY PAID)	6	\$126.6400	\$759.84	0.07%
S32 - SOUTH32 LIMITED FPO (ORDINARY FULLY PAID)	2,329	\$2.9300	\$6,823.97	0.64%
TLS - TELSTRA CORPORATION. FPO (ORDINARY FULLY PAID)	10,000	\$3.7600	\$37,600.00	3.50%
VUK - VIRGIN MONEY UK PLC CDI 1:1 (CDI 1:1 FOREIGN EXEMPT LSE)	451	\$3.6800	\$1,659.68	0.15%
WLE - WAM LEADERS LIMITED FPO (ORDINARY FULLY PAID)	29,640	\$1.5900	\$47,127.60	4.39%
		Sub Total	\$1,074,333.98	100.00%

Portfolio Valuation

30 JUNE 2021



This statement is issued by Commonwealth Securities Limited ABN 60 067 254 399 AFSL 238814 ("CommSec"), a market participant of ASX and Chi-X Australia, a clearing participant of ASX Clear Pty Limited and a settlement participant of ASX Settlement Pty Limited. CommSec is a wholly owned but non-guaranteed subsidiary of the Commonwealth Bank of Australia ABN 48 123 123 124 AFSL 234945 ("CBA"). Information contained in this statement is believed to be accurate at the time the statement is generated. CBA and its subsidiaries do not accept any liability for any errors or omissions contained in this statement, or any responsibility for any action taken in reliance on this statement, bis statements, confirmation contract notes and bank account statement which contains information that may be required for taxation purposes. You should therefore retain your CHESS statements, dividend statements, confirmation contract notes and bank account statements for your records in this regard. If there are any errors in this statement, please contact us on 13 15 19. The total brokerage outlined does not include any rebates you may have received for the report period. This report only includes dividends paid (bligs held with CommSec. Any dividends paid (based on the ex-dividend date) prior to holdings being transferred to CommSec are not included in this report. This report may not include information on some accounts if you have switched products, transferred Holder Identification Numbers (HIN) or switched Participant Identification Number (PID) during the financial year. CommSec is not a registered tax practitioner and the information provided in this report to your tax advice. The above information whilst based upon your holdings only takes into account those of your circumstances of which we are aware. It is recommended that you provide the report to your tax adviser or accountant in order that your participant commands.

Address Commonwealth Securities Locked Bag 22, Australia Square NSW 1215 | Enquiries 13 15 19 | www.commsec.com.au

Transaction Summary

1 JULY 2020 - 30 JUNE 2021



MR RICHARD ANGOVE + MRS ANN LINDSAY
ANGOVE <r &="" a="" angove="" c="" f="" s=""></r>

SHARES - 2274629 - HIN 43617788

Total Buys and Sells	2020 - 2021 Financial Year
Total Buys (inc. Brokerage + GST)	\$0.00
Total Sells (inc. Brokerage + GST)	\$0.00

There are no transactions on this account.

Transaction Summary

1 JULY 2020 - 30 JUNE 2021



The transaction summary is only able to display information available to us, certain transactions may not be displayed, including but not limited to transactions made off market such as Initial Public Offerings (IPOs) and Delivery vs Payment Settlements (DvP). Transactions regarding corporate actions or stock transfers are not included and can be found on your statements as issued by the company or the share registry. Transactions for Issuer Sponsored holdings placed outside of this account are not included in this summary. Links to some of the key share registries can be found below:

- Computershare (http://www.computershare.com/au/Pages/default.aspx)
- Link Market Services (https://investorcentre.linkmarketservices.com.au/Login.aspx/Login)
- Boardroom Limited (https://boardroomlimited.com.au/) Security Transfer Registrars (https://www.securitytransfer.com.au/)
- Advanced Share Registry Services (http://www.advancedshare.com.au/Home.aspx)

This statement is issued by Commonwealth Securities Limited ABN 60 067 254 399 AFSL 238814 ("CommSec"), a market participant of ASX and Chi-X Australia, a clearing participant of ASX Clear Pty Limited and a settlement participant of ASX Settlement Pty Limited. CommSec is a wholly owned but non-guaranteed subsidiary of the Commonwealth Bank of Australia ABN 48123 123 124 AFSL 234945 ("CBA"). Information contained in this statement is believed to be accurate at the time the statement is generated. CBA and its subsidiaries do not accept any liability for any errors or omissions contained in this statement, this statement, and then in reliance on this statement. This statement is a summary document only and it is not intended to replace any document which contains information that may be required for taxation purposes. You should therefore retain your CHESS statements, dividend statements, confirmation contract notes and bank account statements for your records in this regard. If there are any errors in this statement, beese contact us on 13 15 19. The total brokerage outlined does not include any rebates you may have received for the report period. This report only includes dividends paid (blicked spaid) (based on the ex-dividend date) prior to holdings being transferred to CommSec are not included in this report. This report may not include information on some accounts if you have switched products, transferred Holder Identification Numbers (HIN) or switched Participant Identification Number (PID) during the financial year. CommSec is not a registered tax practitioner and the information provided in this report to your tax advice. The above information whilst based upon your holdings only takes into account these of your circumstances of which we are aware. It is recommended that you provide the report to your tax adviser or accountant in order that your particular

Address Commonwealth Securities Locked Bag 22, Australia Square NSW 1215 | Enquiries 13 15 19 | www.commsec.com.au

1 JULY 2020 - 30 JUNE 2021

SHARES - 2274629 - HIN 43617788

MR RICHARD ANGOVE + MRS ANN LINDSAY ANGOVE <R & A ANGOVE S/F A/C>

ESTIMATE	ESTIMATED DIVIDEND SUMMARY										
AFI - AUSTRALIAN FOUNDAT. FPO (ORDINARY FULLY PAID)											
Ex-div date	Payment Date	Туре	Dividend per share	Units	Est. Unfranked Amount	Est. Franked Amount	Est. Total Dividend	Est. Franking Credit			
08-Feb-2021	23-Feb-2021	Interim	\$0.1000	17,053	\$0.00	\$1,705.30	\$1,705.30	\$730.84			
11-Aug-2020	01-Sep-2020	Final	\$0.1400	17,053	\$0.00	\$2,387.42	\$2,387.42	\$1,023.18			
				Sub Total	\$0.00	\$4,092.72	\$4,092.72	\$1,754.02			

AMC - AMCOR PLC CDI 1:1 (CDI 1:1 FOREIGN EXEMPT NYSE)

Ex-div date	Payment Date	Туре	Dividend per share	Units	Est. Unfranked Amount	Est. Franked Amount	Est. Total Dividend	Est. Franking Credit
25-May-2021	15-Jun-2021	Interim	\$0.1512	4,779	\$722.58	\$0.00	\$722.58	\$0.00
23-Feb-2021	16-Mar-2021	Interim	\$0.1521	4,779	\$726.89	\$0.00	\$726.89	\$0.00
23-Nov-2020	15-Dec-2020	Interim	\$0.1655	4,779	\$790.92	\$0.00	\$790.92	\$0.00
02-Sep-2020	23-Sep-2020	Final	\$0.1600	4,779	\$764.64	\$0.00	\$764.64	\$0.00
				Sub Total	\$3,005.03	\$0.00	\$3,005.03	\$0.00

BHP - BHP GROUP LIMITED FPO (ORDINARY FULLY PAID)

Ex-div date	Payment Date	Туре	Dividend per share	Units	Est. Unfranked Amount	Est. Franked Amount	Est. Total Dividend	Est. Franking Credit
04-Mar-2021	23-Mar-2021	Interim	\$1.3113	2,329	\$0.00	\$3,054.13	\$3,054.13	\$1,308.91
03-Sep-2020	22-Sep-2020	Final	\$0.7546	2,329	\$0.00	\$1,757.37	\$1,757.37	\$753.16
				Sub Total	\$0.00	\$4,811.50	\$4,811.50	\$2,062.07

CBA - COMMONWEALTH BANK. FPO (ORDINARY FULLY PAID) Est. Unfranked Est. Franked Est. Total **Ex-div date** Payment Dividend Units Est. Franking Туре Date per share Amount Amount Dividend Credit 16-Feb-2021 30-Mar-2021 Interim \$1.5000 1,756 \$0.00 \$2,634.00 \$2,634.00 \$1,128.86 19-Aug-2020 30-Sep-2020 Final \$0.9800 1,756 \$0.00 \$1,720.88 \$1,720.88 \$737.52 Sub Total \$0.00 \$4,354.88 \$4,354.88 \$1,866.38

CIN - CARLTON INVESTMENTS FPO (ORDINARY FULLY PAID)

Ex-div date	Payment Date	Туре	Dividend per share	Units	Est. Unfranked Amount	Est. Franked Amount	Est. Total Dividend	Est. Franking Credit
26-Feb-2021	22-Mar-2021	Interim	\$0.2600	1,897	\$0.00	\$493.22	\$493.22	\$211.38
01-Sep-2020	21-Sep-2020	Final	\$0.5600	1,897	\$0.00	\$1,062.32	\$1,062.32	\$455.28
				Sub Total	\$0.00	\$1,555.54	\$1,555.54	\$666.66

1 JULY 2020 - 30 JUNE 2021

MLT - MILTON		ON FPO (ORDINARY FUL	LY PAID)				
Ex-div date	Payment Date	Туре	Dividend per share	Units	Est. Unfranked Amount	Est. Franked Amount	Est. Total Dividend	Est. Franking Credit
10-Feb-2021	04-Mar-2021	Interim	\$0.0575	53,533	\$0.00	\$3,078.15	\$3,078.15	\$1,319.21
13-Aug-2020	02-Sep-2020	Final	\$0.0850	53,533	\$0.00	\$4,550.31	\$4,550.31	\$1,950.13
				Sub Total	\$0.00	\$7,628.46	\$7,628.46	\$3,269.34

NAB - NATION	NAL AUST. BA	NK FPO (ORDINARY FULI	LY PAID)				
Ex-div date	Payment Date	Туре	Dividend per share	Units	Est. Unfranked Amount	Est. Franked Amount	Est. Total Dividend	Est. Franking Credit
12-Nov-2020	10-Dec-2020	Final	\$0.3000	1,872	\$0.00	\$561.60	\$561.60	\$240.69
01-May-2020	03-Jul-2020	Interim	\$0.3000	1,872	\$0.00	\$561.60	\$561.60	\$240.69
			\$	Sub Total	\$0.00	\$1,123.20	\$1,123.20	\$481.38

NWS - NEWS	CORP B VOT	ING (CLA	SS B VOTING (COMMON ST	OCK-CDI 1:1)			
Ex-div date	Payment Date	Туре	Dividend per share	Units	Est. Unfranked Amount	Est. Franked Amount	Est. Total Dividend	Est. Franking Credit
16-Mar-2021	14-Apr-2021	Interim	\$0.0922	500	\$46.09	\$0.00	\$46.09	\$0.00
15-Sep-2020	14-Oct-2020	Final	\$0.0974	500	\$48.72	\$0.00	\$48.72	\$0.00
				Sub Total	\$94.81	\$0.00	\$94.81	\$0.00

ORA - ORORA	LIMITED FPO	(ORDINA	RY FULLY PAID)				
Ex-div date	Payment Date	Туре	Dividend per share	Units	Est. Unfranked Amount	Est. Franked Amount	Est. Total Dividend	Est. Franking Credit
03-Mar-2021	01-Apr-2021	Interim	\$0.0650	3,712	\$241.28	\$0.00	\$241.28	\$0.00
07-Sep-2020	12-Oct-2020	Final	\$0.0550	3,712	\$204.16	\$0.00	\$204.16	\$0.00
			S	Sub Total	\$445.44	\$0.00	\$445.44	\$0.00

RIO - RIO TIN	TO LIMITED FP	O (ORDII	NARY FULLY P	AID)				
Ex-div date	Payment Date	Туре	Dividend per share	Units	Est. Unfranked Amount	Est. Franked Amount	Est. Total Dividend	Est. Franking Credit
04-Mar-2021	15-Apr-2021	Final	\$5.1711	6	\$0.00	\$31.03	\$31.03	\$13.30
06-Aug-2020	17-Sep-2020	Interim	\$2.1647	6	\$0.00	\$12.99	\$12.99	\$5.57
				Sub Total	\$0.00	\$44.02	\$44.02	\$18.87

S32 - SOUTH3	2 LIMITED FP	O (ORDIN	ARY FULLY PAI	D)				
Ex-div date	Payment Date	Туре	Dividend per share	Units	Est. Unfranked Amount	Est. Franked Amount	Est. Total Dividend	Est. Franking Credit
11-Mar-2021	08-Apr-2021	Interim	\$0.0181	2,329	\$0.00	\$42.13	\$42.13	\$18.05
10-Sep-2020	08-Oct-2020	Final	\$0.0137	2,329	\$0.00	\$31.88	\$31.88	\$13.66
			:	Sub Total	\$0.00	\$74.01	\$74.01	\$31.71

CommSec

1 JULY 2020 - 30 JUNE 2021

TLS - TELSTR	A CORPORAT	ION. FPO	(ORDINARY FU	JLLY PAID)				
Ex-div date	Payment Date	Туре	Dividend per share	Units	Est. Unfranked Amount	Est. Franked Amount	Est. Total Dividend	Est. Franking Credit
24-Feb-2021	26-Mar-2021	Interim	\$0.0800	10,000	\$0.00	\$800.00	\$800.00	\$342.86
26-Aug-2020	24-Sep-2020	Final	\$0.0800	10,000	\$0.00	\$800.00	\$800.00	\$342.86
				Sub Total	\$0.00	\$1,600.00	\$1,600.00	\$685.72

WLE - WAM L	EADERS LIMIT	ED FPO (ORDINARY FU	LLY PAID)				
Ex-div date	Payment Date	Туре	Dividend per share	Units	Est. Unfranked Amount	Est. Franked Amount	Est. Total Dividend	Est. Franking Credit
14-Apr-2021	26-Apr-2021	Interim	\$0.0350	29,640	\$0.00	\$1,037.40	\$1,037.40	\$444.60
19-Oct-2020	30-Oct-2020	Final	\$0.0325	29,640	\$0.00	\$963.30	\$963.30	\$412.84
				Sub Total	\$0.00	\$2,000.70	\$2,000.70	\$857.44
				TOTAL	\$3,545.28	\$27,285.03	\$30,830.31	\$11,693.59

ESTIMATED INTEREST RECEIVED

There are no transactions on this account.

TOTAL

\$0.00

CommSec



1 JULY 2020 - 30 JUNE 2021

(1) This is an estimate prepared by CommSec based upon units that you hold in accordance with our records. Your actual entitlement will be determined by whether or not a company's share registry shows you as owning shares at the relevant record dates. Amounts that may have been withheld for failing to provide your tax file number to your share registries are not disclosed on this report

Dividends are estimated by CommSec based on the total registered Units held on the Record Date of the dividend. The following fields are estimated in accordance with the calculations outlined below: (a) Units = Total registered units of security held on the Record Date of the dividend

- (c) Est. Unfranked Amount = Units X Dividend per security X Unfranked %
 (c) Est. Franked Amount = Units X Dividend per security X Franked %
- (d) Est. Franking Credit = (Est. Franked Amount X company tax rate)/(100 company tax rate) (e) Est, Total Dividend = Units x Dividend per security

(2) If you have total franking credit amounts greater than \$5,000, in order to be eligible to claim the benefit of the franking credit, you must have held the security for at least 45 consecutive days, not including date of purchase and date of sale. Where the 45 day holding requirement has not been satisfied, the holding period rule (also known as the 45 day rule) may apply to deny the franking credits attached to the dividend received in respect of the particular security. If you have bought shares in the special 2 day trading period that is available after a company's shares go 'ex-dividend' then you may not be entitled to franking credits on these shares. If that situation applies to you please speak to your tax adviser.

Please refer to your dividend statement provided by the Share Registry for any foreign tax credits you may be entitled to and breakdown of any trust distribution you may have received

For details of the components of your ASX listed trust distributions you will need to refer to the Annual Tax Statement issued by the trust manager.

This statement is issued by Commonwealth Securities Limited ABN 60 067 254 399 AFSL 238814 ("CommSec"), a market participant of ASX and Chi-X Australia, a clearing participant of ASX Clear Pty Limited and a settlement participant of ASX Settlement Pty Limited. CommSec is a wholly owned but non-guaranteed subsidiary of the Commonwealth Bank of Australia ABN 48 123 123 124 AFSL 234945 ("CBA"). Information contained in this statement is believed to be accurate at the time the statement is generated. CBA and its subsidiaries do not accept any liability for any errors or omissions contained in this statement, or any responsibility for any action taken in reliance on this statement. This statement is a summary document only and it is not intended to replace any document which contains information that may be required for taxation purposes. You should therefore retain your CHESS statements, dividend statements, confirmation contract notes and bank account statements for your records in this regard. If there are any errors in this statement, please contact us on 13 15 19. The total brokerage outlined does not include any rebates you may have received over the financial year. Please refer to your transaction statement records for any rebates you may have received for the report period. This report only includes dividends paid for holdings held with CommSec. Any dividends paid (based on the ex-dividend date) prior to holdings being transferred to CommSec are not included in this report. This report may not include information on some accounts if you have switched products, transferred Holder Identification Numbers (HIN) or switched Participant Identification Number (PID) during the financial year. CommSec is not a registered tax practitioner and the information provided in this report does not constitute tax advice. The above information whilst based upon your holdings only takes into account those of your circumstances of which we are aware. It is recommended that you provide the report to your tax adviser or accountant in order that your particular circumstances can be properly addressed.

Address Commonwealth Securities Locked Bag 22, Australia Square NSW 1215 | Enquiries 13 15 19 | www.commsec.com.au

1 JULY 2020 - 30 JUNE 2021

CommSec

GLOSSARY	
Units	The number of registered securities that you own.
Unit Price	The Portfolio Valuation 'Unit Price' is calculated using a 'Reference' Price provided by the ASX which takes into account an adjustment to determine value at Close of Market if the Security does not trade in the Closing Single Price Auction on the Valuation Date.
Brokerage	The fee or charge that is paid by you when transacting a buy or sell.
Holder Identification Number (HIN)	When you are CHESS sponsored with a Broker you will be issued a unique number, called a HIN. Multiple holdings can be registered under the single HIN. A HIN starts with the letter X and usually followed by 10 numbers, e.g. X0001234567.
Dividend	A dividend is a payment made to shareholders from the company. This payment is a portion of the company's profits. ASX listed companies typically pay dividends twice a year, usually as an 'interim' dividend and a 'final dividend'. From time to time, a company may also pay a 'special' dividend.
Ex-dividend date	The ex-dividend date occurs two business days before the company's Record Date. To be entitled to a dividend a shareholder must have purchased the shares before the ex-dividend date. If you purchase shares on or after that date, the previous owner of the shares (and not you) is entitled to the dividend.
Interim dividend	A dividend paid during a year representing a return based on the previous six months' financial performance and the outlook for the future.
Final dividend	A dividend paid during a year representing a return based on the previous twelve months' financial performance.
Special dividend	A dividend paid by the company outside typical recurring (interim and final) dividend cycle.
Record date	The record date is the date the share registries use in determining who is entitled to a dividend or entitlement associated with a security. Those who held the security in the company and were on the register on the record date are eligible for the entitlement.
Payment date	The date on which a declared dividend is scheduled to be paid.
Unfranked dividend	Dividends which do not carry a franking credit.
Franked dividend	Franked dividends are paid to security holders out of profits on which the company has already paid tax.
Franking /Imputation Credit	A franking credit is your share of tax paid by a company on the profits from which your dividend are paid. They are also known as Imputation Credits.
Total subscription	Total subscription can include, but are not limited to: CommSecIRESS fees, Morningstar research subscription fees and CommSec share trade alerts.
Other fees	Other fees can include, but are not limited to: Off market transfer fees, conditional trading fees, rejection fees, early and late settlement fees, fail fees, SRN query, rebooking fees, cheque payment fee or cheque dishonour fees and the printing and posting of contract notes.
Corporate action (CA)	Any action initiated by the company or corporation, for the purpose of giving an entitlement to shareholders.