Financial Statements and Reports for the year ended 30 June 2021

Michael Cecil Superannuation Fund

Michael Cecil Superannuation Fund Reports Index

Statement of Financial Position

Operating Statement

Notes to the Financial Statements

Statement of Taxable Income

Trustees Declaration

Compilation Report

Investment Summary

Investment Income

Realised Capital Gains

Members Statement

SMSF Annual Return

Michael Cecil Superannuation Fund Statement of Financial Position

	Note	2021	2020
		\$	\$
Assets			
Investments			
Fixed Interest Securities (Australian) - Unitised	2	17,379.80	7,105.50
Shares in Listed Companies (Australian)	3	338,231.43	287,485.98
Units in Listed Unit Trusts (Australian)	4	53,322.80	46,611.32
Total Investments	-	408,934.03	341,202.80
Other Assets			
Distributions Receivable		758.49	697.92
Bank Accounts	5	45,120.84	35,886.75
Income Tax Refundable		7,078.05	10,347.69
Total Other Assets	_	52,957.38	46,932.36
Total Assets	_	461,891.41	388,135.16
Net assets available to pay benefits	_	461,891.41	388,135.16
Represented by:			
Liability for accrued benefits allocated to members' accounts			
Cecil, Michael James - Pension (Account Based Pension 3)		461,891.41	388,135.16
Total Liability for accrued benefits allocated to members' accounts	_	461,891.41	388,135.16

Michael Cecil Superannuation Fund Operating Statement

For the year ended 30 June 2021

	Note	2021	2020
		\$	\$
Income			
Investment Income			
Trust Distributions	8	2,192.56	1,740.93
Dividends Received	7	17,463.44	24,620.39
Interest Received		682.63	675.53
Investment Gains			
Changes in Market Values		71,135.20	(72,743.42)
Total Income	-	91,473.83	(45,706.57)
Expenses			
Administration Costs		1,540.00	1,540.00
ATO Supervisory Levy		259.00	259.00
Auditor's Remuneration		495.00	495.00
ASIC Fees		55.00	54.00
Advisor Fees		1,897.89	1,879.74
Investment Expenses		792.00	874.38
Portfolio Management Fees		1,756.74	1,670.90
	-	6,795.63	6,773.02
Member Payments			
Pensions Paid		18,000.00	24,000.00
Total Expenses	-	24,795.63	30,773.02
Benefits accrued as a result of operations before income tax	-	66,678.20	(76,479.59)
Income Tax Expense	9	(7,078.05)	(10,347.69)
Benefits accrued as a result of operations	-	73,756.25	(66,131.90)

Notes to the Financial Statements

For the year ended 30 June 2021

Note 1: Summary of Significant Accounting Policies

The trustees have prepared the financial statements on the basis that the superannuation fund is a non-reporting entity because there are no users dependent on general purpose financial statements. The financial statements are therefore special purpose financial statements that have been prepared in order to meet the requirements of the Superannuation Industry (Supervision) Act 1993 and accompanying Regulations, the trust deed of the fund and the needs of members.

The financial statements have also been prepared on a cash basis and are based on historical costs, except for investments, which have been measured at market values.

The following significant accounting policies, which are consistent with the policies applied in the previous period unless otherwise stated, have been adopted in the preparation of the financial statements.

The financial statements were authorised for issue by the Director(s).

a. Measurement of Investments

The fund initially recognises:

- (i) an investment when it controls the future economic benefits expected to flow from the asset. For financial assets, the trade date is considered to be the date on which control of the future economic benefits attributable to the asset passes to the fund; and
- (ii) a financial liability on the date it becomes a party to the contractual provisions of the instrument.

Investments of the fund have been measured at their market values, which refers to the amount that a willing buyer could reasonably be expected to pay to acquire the asset from a willing seller if the following assumptions were made:

- that the buyer and the seller deal with each other at arm's length in relation to the sale;
- that the sale occurred after proper marketing of the asset; and
- that the buyer and the seller acted knowledgeably and prudentially in relation to the sale.

Market values have been determined as follows:

- (i) shares and other securities listed on the Australian Securities Exchange by reference to the relevant market quotations at the end of the reporting period;
- (ii) units in managed funds by reference to the unit redemption price at the end of the reporting period;
- (iii) fixed-interest securities by reference to the redemption price at the end of the reporting period;
- (iv) unlisted investments are stated at trustees' assessment based on estimated market value at balance date or where necessary, an external valuer's opinion; and
- (v) investment properties at the trustees' assessment of the market value or where necessary a qualified independent valuer's opinion at the end of reporting period.

Financial liabilities, such as trade creditors and other payables, are measured at the gross value of the outstanding balance at the end of the reporting period. The trustees have determined that the gross values of the fund's financial liabilities are equivalent to their market values. Any remeasurement changes in the gross values of non-current financial liabilities (including liabilities for members' accrued benefits) are recognised in the operating statement in the periods in which they occur.

b. Cash and Cash Equivalents

Cash and cash equivalents include cash on hand and at call, deposits with banks and short-term, highly liquid investments that are readily convertible to cash and subject to an insignificant risk of change in value.

c. Revenue

Revenue is recognised at the fair value of the consideration received or receivable.

Interest revenue

Interest revenue is recognised in respect of fixed-interest securities, and cash and cash equivalent balances. Interest revenue is recognised upon receipt.

Michael Cecil Superannuation Fund

Notes to the Financial Statements

For the year ended 30 June 2021

Dividend revenue

Dividend revenue is recognised when the dividend has been paid or, in the case of dividend reinvestment schemes, when the dividend is credited to the benefit of the fund.

Rental revenue

Rental revenue arising from operating leases on investment properties is recognised upon receipt.

Distribution revenue

Distributions from unit trusts and managed funds are recognised as at the date the unit value is quoted ex-distribution and if not received at the end of the reporting period, are reflected in the statement of financial position as a receivable at market value.

Remeasurement changes in market values

Remeasurement changes in the market values of assets are recognised as income and are determined as the difference between the market value at year-end or consideration received (if sold during the year) and the market value as at the prior year-end or cost (if the investment was acquired during the period).

d. Liability for Accrued Benefits

The liability for accrued benefits represents the fund's present obligation to pay benefits to members and beneficiaries and has been calculated as the difference between the carrying amount of the assets and the carrying amount of the other payables and income tax liabilities as at the end of the reporting period.

e. Critical Accounting Estimates and Judgements

The preparation of financial statements requires the trustees to make judgements, estimates and assumptions that affect the application of accounting policies and the reported amounts of assets and liabilities, income and expenses. Actual results may differ from these estimates.

Estimates and underlying assumptions are reviewed on an ongoing basis. Revisions to accounting estimates are recognised in the period in which the estimate is revised and in any future period affected.

Note 2: Fixed Interest Securities (Australian) - Unitised

	2021 \$	2020 \$
Nufarm Finance (NZ) Limited	17,379.80	7,105.50
	17,379.80	7,105.50
Note 3: Shares in Listed Companies (Australian)		
	2021 \$	2020 \$
Ampol Limited	19,182.80	19,644.40
AMP Limited	13,147.88	21,679.39
Australia And New Zealand Banking Group Limited	24,631.25	16,310.00
Bapcor Limited	17,000.00	8,850.00
BHP Group Limited	22,342.20	21,492.00

Notes to the Financial Statements

For the year ended 30 June 2021

Commonwealth Bank Of Australia	23,968.80	16,660.80
Downer EDI Limited	15,093.00	0.00
Insurance Australia Group Limited	14,607.96	16,334.87
McMillan Shakespeare Limited	22,015.00	15,436.00
National Australia Bank Limited	21,238.20	4,500.34
Orocobre Limited	19,358.24	4,620.00
Paradigm Biopharmaceuticals Limited	6,720.00	10,080.00
Pendal Group Limited	21,762.00	16,119.00
RIO Tinto Limited	22,162.00	26,939.00
Suncorp Group Limited	14,565.21	12,100.53
Telstra Corporation Limited	0.00	21,471.80
Westpac Banking Corporation	26,687.54	18,560.30
Wesfarmers Limited	21,867.00	25,104.80
Woodside Petroleum Limited	11,882.35	11,582.75
	338,231.43	287,485.98
lote 4: Units in Listed Unit Trusts (Australian)	2021	2020
	\$	\$
Charter Hall Long Wale REIT	21,299.00	0.00
National Storage REIT	15,840.00	33,813.32
Russell Investments High Dividend Australian Shares ETF	16,183.80	12,798.00
	53,322.80	46,611.32

Note 6: Guaranteed Benefits

No guarantees have been made in respect of any part of the liability for accrued benefits.

Note 7: Dividends	2021 \$	2020 \$
AMP Limited	1,168.70	0.00

Notes to the Financial Statements

For the year ended 30 June 2021

_

Ampol Limited	6,163.10	0.00
Australia And New Zealand Banking Group	525.00	1,400.00
Limited BHP Group Limited	1,055.96	1,278.64
Bapcor Limited	370.00	240.00
Caltex Australia Limited	0.00	556.10
Commonwealth Bank Of Australia	595.20	1,510.26
Downer EDI Limited	243.00	0.00
Insurance Australia Group Limited	198.17	849.30
McMillan Shakespeare Limited	513.40	10,291.32
National Australia Bank Limited	508.50	1,469.10
Pendal Group Limited	999.00	675.00
RIO Tinto Limited	1,500.23	1,669.22
Ramsay Health Care Limited	0.00	446.60
Suncorp Group Limited	471.96	934.86
Telstra Corporation Limited	1,097.60	1,097.60
Wesfarmers Limited	857.60	856.80
Westpac Banking Corporation	920.26	616.00
Woodside Petroleum Limited	275.76	729.59
	17,463.44	24,620.39

Note 8: Trust Distributions

	2021 \$	2020 \$
National Storage REIT	656.00	1,035.40
Charter Hall Long Wale REIT	1,066.11	0.00
Russell Investments High Dividend Australian Shares ETF	470.45	705.53
	2,192.56	1,740.93

Note 9: Income Tax Expense

The components of tax expense comprise	2021 \$	2020 \$
Current Tax	(7,078.05)	(10,347.69)
Income Tax Expense	(7,078.05)	(10,347.69)

Michael Cecil Superannuation Fund

Notes to the Financial Statements

For the year ended 30 June 2021

The prima facie tax on benefits accrued before income tax is reconciled to the income tax as follows:

Prima facie tax payable on benefits accrued before income tax at 15%	10,001.73	(11,471.94)
Less: Tax effect of:		
Increase in MV of Investments	11,176.29	0.00
Exempt Pension Income	3,937.05	5,492.70
Realised Accounting Capital Gains	(506.01)	(7,940.04)
Accounting Trust Distributions	328.88	261.14
Add: Tax effect of:		
Decrease in MV of Investments	0.00	2,971.47
Pension non deductible expenses	1,019.10	1,015.80
Pension Payments	2,700.00	3,600.00
Franking Credits	1,061.71	1,552.15
Foreign Credits	0.33	0.14
Taxable Trust Distributions	150.56	143.31
Distributed Foreign Income	3.05	2.91
Rounding	(0.27)	(0.04)
Less credits:		
Franking Credits	7,078.05	10,347.69
Current Tax or Refund	(7,078.05)	(10,347.69)

Michael Cecil Superannuation Fund **Statement of Taxable Income**

For the year ended 30 June 2021

	2021
	\$
Benefits accrued as a result of operations	66,678.20
Less	
Increase in MV of investments	74,508.60
Exempt current pension income	26,247.00
Realised Accounting Capital Gains	(3,373.40)
Accounting Trust Distributions	2,192.56
	99,574.76
Add	
SMSF non deductible expenses	6,794.00
Pension Payments	18,000.00
Franking Credits	7,078.05
Foreign Credits	2.22
Taxable Trust Distributions	1,003.74
Distributed Foreign income	20.35
	32,898.36
SMSF Annual Return Rounding	(1.80)
Taxable Income or Loss	0.00
Income Tax on Taxable Income or Loss	0.00
Less	
Franking Credits	7,078.05
CURRENT TAX OR REFUND	(7,078.05)
Supervisory Levy	259.00
AMOUNT DUE OR REFUNDABLE	(6,819.05)
AMOUNT DUE UN REFUNDABLE	(0,019.03)

The directors of the trustee company have determined that the fund is not a reporting entity and that the special purpose financial statements should be prepared in accordance with the accounting policies described in Note 1 to the financial statements.

In the opinion of the directors of the trustee company:

- the financial statements and notes to the financial statements for the year ended 30 June 2021 present fairly, in all material respects, the financial position of the superannuation fund at 30 June 2021 and the results of its operations for the year then ended in accordance with the accounting policies described in Note 1 to the financial statements;
- (ii) the financial statements and notes to the financial statements have been prepared in accordance with the requirements of the trust deed; and
- (iii) the operation of the superannuation fund has been carried out in accordance with its trust deed and in compliance with the requirements of the Superannuation Industry (Supervision) Act 1993 and associated Regulations during the year ended 30 June 2021.

Signed in accordance with a resolution of the directors of the trustee company by:

Michael James Cecil Mike Cecil Pics Pty Ltd Director

Dated this day of

Compilation Report

We have compiled the accompanying special purpose financial statements of the Michael Cecil Superannuation Fund which comprise the statement of financial position as at 30/06/2021 the operating statement for the year then ended, a summary of significant accounting policies and other explanatory notes. The specific purpose for which the special purpose financial statements have been prepared is set out in Note 1 to the financial statements.

The Responsibility of the Trustee

The Trustee of Michael Cecil Superannuation Fund are solely responsible for the information contained in the special purpose financial statements, the reliability, accuracy and completeness of the information and for the determination that the financial reporting framework used is appropriate to meet their needs and for the purpose that the financial statements were prepared.

Our Responsibility

On the basis of information provided by the Trustee, we have compiled the accompanying special purpose financial statements in accordance with the financial reporting framework as described in Note 1 to the financial statements and APES 315: Compilation of Financial Information.

We have applied our expertise in accounting and financial reporting to compile these financial statements in accordance with the financial reporting framework described in Note 1 to the financial statements. We have complied with the relevant ethical requirements of APES 110: Code of Ethics for Professional Accountants.

Assurance Disclaimer

Since a compilation engagement is not an assurance engagement, we are not required to verify the reliability, accuracy or completeness of the information provided to us by management to compile these financial statements. Accordingly, we do not express an audit opinion or a review conclusion on these financial statements.

The special purpose financial statements were compiled exclusively for the benefit of the directors of the trustee company who are responsible for the reliability, accuracy and completeness of the information used to compile them. We do not accept responsibility for the contents of the special purpose financial statements.

Joseph Hoang

of

ProPlus Super Pty Ltd PO Box 1839 BROADBEACH QLD 4218

Signed:

Dated:

Michael Cecil Superannuation Fund Investment Summary Report

Investmer	nt	Units	Market Price	Market Value	Average Cost	Accounting Cost	Unrealised Gain/(Loss)	Gain/ (Loss)%	Portfolio Weight%
Cash/Ban	k Accounts								
	Cash at Bank - DDH Graham		45,120.840000	45,120.84	45,120.84	45,120.84			9.94 %
				45,120.84		45,120.84		0.00 %	9.94 %
Fixed Inte	rest Securities (Australian) -	- Unitised							
NFNG.AX	Nufarm Finance (NZ) Limited	200.00	86.899000	17,379.80	83.64	16,728.00	651.80	3.90 %	3.83 %
				17,379.80		16,728.00	651.80	3.90 %	3.83 %
Shares in	Listed Companies (Australia	an)		,		-,			
AMP.AX	AMP Limited	11,687.00	1.125000	13,147.88	3.19	37,236.85	(24,088.97)	(64.69) %	2.90 %
ALD.AX	Ampol Limited	680.00	28.210000	19,182.80	28.28	19,231.42	(48.62)	(0.25) %	4.22 %
ANZ.AX	Australia And New Zealand Banking Group Limited	875.00	28.150000	24,631.25	32.21	28,185.00	(3,553.75)	(12.61) %	5.42 %
BAP.AX	Bapcor Limited	2,000.00	8.500000	17,000.00	5.15	10,307.00	6,693.00	64.94 %	3.74 %
BHP.AX	BHP Group Limited	460.00	48.570000	22,342.20	23.62	10,863.40	11,478.80	105.66 %	4.92 %
CBA.AX	Commonwealth Bank Of Australia	240.00	99.870000	23,968.80	86.69	20,806.60	3,162.20	15.20 %	5.28 %
DOW.AX	Downer EDI Limited	2,700.00	5.590000	15,093.00	5.30	14,298.33	794.67	5.56 %	3.32 %
IAG.AX	Insurance Australia Group Limited	2,831.00	5.160000	14,607.96	6.05	17,136.50	(2,528.54)	(14.76) %	3.22 %
MMS.AX	McMillan Shakespeare Limited	1,700.00	12.950000	22,015.00	12.83	21,809.27	205.73	0.94 %	4.85 %
NAB.AX	National Australia Bank Limited	810.00	26.220000	21,238.20	16.89	13,677.15	7,561.05	55.28 %	4.68 %
ORE.AX	Orocobre Limited	2,992.00	6.470000	19,358.24	4.38	13,097.06	6,261.18	47.81 %	4.26 %
PAR.AX	Paradigm Biopharmaceuticals Limited	3,200.00	2.100000	6,720.00	3.26	10,439.34	(3,719.34)	(35.63) %	1.48 %
PDL.AX	Pendal Group Limited	2,700.00	8.060000	21,762.00	10.72	28,936.57	(7,174.57)	(24.79) %	4.79 %
RIO.AX	RIO Tinto Limited	175.00	126.640000	22,162.00	61.89	10,830.22	11,331.78	104.63 %	4.88 %
SUN.AX	Suncorp Group Limited	1,311.00	11.110000	14,565.21	13.50	17,693.50	(3,128.29)	(17.68) %	3.21 %
WES.AX	Wesfarmers Limited	370.00	59.100000	21,867.00	30.94	11,448.90	10,418.10	91.00 %	4.82 %
WBC.AX	Westpac Banking Corporation	1,034.00	25.810000	26,687.54	24.18	25,000.00	1,687.54	6.75 %	5.88 %
WPL.AX	Woodside Petroleum Limited	535.00	22.210000	11,882.35	33.59	17,969.30	(6,086.95)	(33.87) %	2.62 %

Michael Cecil Superannuation Fund Investment Summary Report

Investmen	t	Units	Market Price	Market Value	Average Cost	Accounting Cost	Unrealised Gain/(Loss)	Gain/ (Loss)%	Portfolio Weight%
				338,231.43		328,966.41	9,265.02	2.82 %	74.49 %
Units in Li	sted Unit Trusts (Australian	ı)							
CLW.AX	Charter Hall Long Wale REIT	4,484.00	4.750000	21,299.00	4.78	21,415.60	(116.60)	(0.54) %	4.69 %
CLWAB.AX	CLW Rights	562.00	0.000000	0.00	0.00	0.00	0.00	0.00 %	0.00 %
NSR.AX	National Storage REIT	8,000.00	1.980000	15,840.00	1.57	12,558.87	3,281.13	26.13 %	3.49 %
RDV.AX	Russell Investments High Dividend Australian Shares ETF	540.00	29.970000	16,183.80	27.60	14,904.32	1,279.48	8.58 %	3.56 %
				53,322.80		48,878.79	4,444.01	9.09 %	11.74 %
				454,054.87		439,694.04	14,360.83	3.27 %	100.00 %

Michael Cecil Superannuation Fund Investment Income Report

Investme	nt	Total Income	Franked	Unfranked	Interest/ Other	Franking Credits	Foreign Income	A: Foreign Credits * 1	ssessable Income (Excl. Capital Gains) * 2	Other TFN Deductions Credits	Distributed Capital Gains	Non- Assessable Payments
Bank Acc	ounts											
	Cash at Bank - DDH Graham	96.16			96.16	0.00	0.00	0.00	96.16		0.00	0.00
		96.16			96.16	0.00	0.00	0.00	96.16		0.00	0.00
Fixed Inte	rest Securities (Australian) - l	Jnitised										
NFNG.AX	Nufarm Finance (NZ) Limited	586.47	0.00	0.00	586.47	0.00	0.00	0.00	586.47		0.00	0.00
		586.47	0.00	0.00	586.47	0.00	0.00	0.00	586.47		0.00	0.00
Shares in	Listed Companies (Australiar	ı)										
AMP.AX	AMP Limited	1,168.70	1,168.70	0.00		500.87			1,669.57	0.00		
ALD.AX	Ampol Limited	6,163.10	6,163.10	0.00		2,641.33			8,804.43	0.00		
ANZ.AX	Australia And New Zealand Banking Group Limited	525.00	525.00	0.00		225.00			750.00	0.00		
BAP.AX	Bapcor Limited	370.00	370.00	0.00		158.57			528.57	0.00		
BHP.AX	BHP Group Limited	1,055.96	1,055.96	0.00		452.55			1,508.51	0.00		
CBA.AX	Commonwealth Bank Of Australia	595.20	595.20	0.00		255.09			850.29	0.00		
DOW.AX	Downer EDI Limited	243.00	0.00	243.00		0.00			243.00	0.00		
IAG.AX	Insurance Australia Group Limited	198.17	0.00	198.17		0.00			198.17	0.00		
MMS.AX	McMillan Shakespeare Limited	513.40	513.40	0.00		220.03			733.43	0.00		
NAB.AX	National Australia Bank Limited	508.50	508.50	0.00		217.93			726.43	0.00		
PDL.AX	Pendal Group Limited	999.00	99.90	899.10		42.82			1,041.82	0.00		
RIO.AX	RIO Tinto Limited	1,500.23	1,500.23	0.00		642.95			2,143.18	0.00		
SUN.AX	Suncorp Group Limited	471.96	471.96	0.00		202.27			674.23	0.00		
TLS.AX	Telstra Corporation Limited	1,097.60	1,097.60	0.00		470.40			1,568.00	0.00		
WES.AX	Wesfarmers Limited	857.60	857.60	0.00		367.54			1,225.14	0.00		
WBC.AX	Westpac Banking Corporation	920.26	920.26	0.00		394.39			1,314.65	0.00		
WPL.AX	Woodside Petroleum Limited	275.76	275.76	0.00		118.18			393.94	0.00		
		17,463.44	16,123.17	1,340.27		6,909.92			24,373.36	0.00		
Units in L	isted Unit Trusts (Australian)											
CLW.AX	Charter Hall Long Wale REIT	1,066.11	0.00	0.00	364.68	0.00	0.00	0.00	364.68	0.00 0.00	0.00	701.43

Michael Cecil Superannuation Fund Investment Income Report

As at 30 June 2021

Investme	nt	Total Income	Franked	Unfranked	Interest/ Other	Franking Credits	Foreign Income	A Foreign Credits * 1	ssessable Income (Excl. Capital Gains) * 2	TFN Credits	Other Deductions	Distributed Capital Gains	Non- Assessable Payments
NSR.AX	National Storage REIT	656.00	0.00	0.00	180.41	0.00	19.49	1.87	201.77	0.00	0.00	0.00	456.10
RDV.AX	Russell Investments High Dividend Australian Shares E	470.45 TF	351.98	52.93	53.74	168.13	0.86	0.35	627.99		0.00	0.00	10.94
		2,192.56	351.98	52.93	598.83	168.13	20.35	2.22	1,194.44	0.00	0.00	0.00	1,168.47
		20,338.63	16,475.15	1,393.20	1,281.46	7,078.05	20.35	2.22	26,250.43	0.00	0.00	0.00	1,168.47

Total Assessable Income	26,250.43
Net Capital Gain	0.00
Assessable Income (Excl. Capital Gains)	26,250.43

*1 Includes foreign credits from foreign capital gains.

*2 Assessable Income in the SMSF Annual Return will be different as capital gains and losses from disposals of assets have not been included.

For a breakdown of Distributed Capital Gains and Non-Assessable Payments refer to Distributions Reconciliation Report.

Michael Cecil Superannuation Fund Realised Capital Gains Report

For The Period 01 July 2020 - 30 June 2021

/estment		Acc	ounting Treatme	nt					Tax Treatme	ent		
rchase ntract Date	Disposal Contract Date	Units	Cost	Proceeds	Accounting Profit/(Loss)	Adjusted Cost Base	Reduced Cost Base	Indexed Cost Base	Indexed Gains	Discounted Gains (Gross)	Other Gains	Capita Loss
ares in List	ed Companies (Australian)										
ALD.AX - A	mpol Limited											
20/04/2018	01/02/2021	240.00	7,755.42	1,274.40	(6,481.02)	7,755.42	7,755.42	0.00	0.00	0.00	0.00	(6,481.02
		240.00	7,755.42	1,274.40	(6,481.02)	7,755.42	7,755.42	0.00	0.00	0.00	0.00	(6,481.02
BHP.AX - E	3HP Group Limite	ed										
14/08/2019	08/02/2021	109.00	4,145.38	4,672.52	527.14	4,145.38	4,145.38	0.00	0.00	527.14	0.00	0.0
28/04/2017	08/02/2021	31.00	739.66	1,328.88	589.22	739.66	739.66	0.00	0.00	589.22	0.00	0.0
		140.00	4,885.04	6,001.40	1,116.36	4,885.04	4,885.04	0.00	0.00	1,116.36	0.00	0.0
RIO.AX - R	IO Tinto Limited											
14/08/2019	08/02/2021	45.00	3,964.65	5,050.76	1,086.11	3,964.65	3,964.65	0.00	0.00	1,086.11	0.00	0.0
26/04/2017	08/02/2021	55.00	3,403.78	6,173.16	2,769.37	3,403.78	3,403.78	0.00	0.00	2,769.37	0.00	0.0
		100.00	7,368.43	11,223.92	3,855.48	7,368.43	7,368.43	0.00	0.00	3,855.48	0.00	0.0
TLS.AX - T	elstra Corporatio	n Limited										
28/04/2017	12/05/2021	4,160.00	17,472.00	14,345.36	(3,126.64)	17,472.00	17,472.00	0.00	0.00	0.00	0.00	(3,126.64
26/04/2017	12/05/2021	2,700.00	11,394.00	9,310.69	(2,083.31)	11,394.00	11,394.00	0.00	0.00	0.00	0.00	(2,083.3
-		6,860.00	28,866.00	23,656.05	(5,209.95)	28,866.00	28,866.00	0.00	0.00	0.00	0.00	(5,209.9
WES.AX - V	Wesfarmers Limi	ted										
13/12/2018	08/02/2021	40.00	1,261.80	2,173.15	911.35	1,261.80	1,261.80	0.00	0.00	911.35	0.00	0.0
26/04/2017	08/02/2021	150.00	7,015.08	8,149.30	1,134.22	7,015.08	7,015.08	0.00	0.00	1,134.22	0.00	0.0
-		190.00	8,276.88	10,322.45	2,045.57	8,276.88	8,276.88	0.00	0.00	2,045.57	0.00	0.0

Michael Cecil Superannuation Fund Realised Capital Gains Report

For The Period 01 July 2020 - 30 June 2021

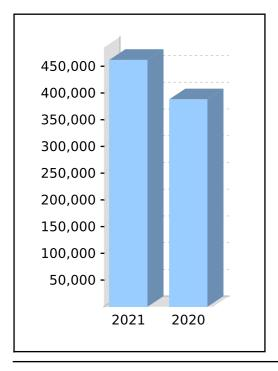
Investment		Acc	ounting Treatme	nt					Tax Treatme	ent		
Purchase Contract Date	Disposal Contract Date	Units	Cost	Proceeds	Accounting Profit/(Loss)	Adjusted Cost Base	Reduced Cost Base	Indexed Cost Base	Indexed Gains	Discounted Gains (Gross)	Other Gains	Capital Loss
Shares in Lis	ted Companies	(Australian)										
		7,530.00	57,151.77	52,478.22	(4,673.56)	57,151.77	57,151.77	0.00	0.00	7,017.41	0.00	(11,690.97)
Units in Liste	d Unit Trusts (A	ustralian)										
CLW.AX - REIT	Charter Hall Lon	g Wale										
31/08/2020	20/11/2020	3,000.00	14,974.69	14,485.70	(488.99)	14,693.52	14,693.52	0.00	0.00	0.00	0.00	(207.82)
		3,000.00	14,974.69	14,485.70	(488.99)	14,693.52	14,693.52	0.00	0.00	0.00	0.00	(207.82)
NSR.AX1	- National Storag	e REIT										
09/06/2020	31/08/2020	1,555.00	2,441.13	2,895.62	454.49	2,362.55	2,362.55	0.00	0.00	0.00	533.07	0.00
30/07/2019	31/08/2020	8,772.00	15,000.00	16,334.65	1,334.65	14,556.74	14,556.74	0.00	0.00	1,777.91	0.00	0.00
		10,327.00	17,441.13	19,230.27	1,789.14	16,919.29	16,919.29	0.00	0.00	1,777.91	533.07	0.00
		13,327.00	32,415.82	33,715.97	1,300.15	31,612.81	31,612.81	0.00	0.00	1,777.91	533.07	(207.82)
		20,857.00	89,567.59	86,194.19	(3,373.41)	88,764.58	88,764.58	0.00	0.00	8,795.32	533.07	(11,898.79)

Michael Cecil Superannuation Fund Members Statement

Michael James Cecil 23 Costa Del Sol Avenue Coombabah, Queensland, 4216, Australia

Your Details		Nominated Beneficiaries	N/A
Date of Birth :	Provided	Vested Benefits	461,891.41
Age:	76		
Tax File Number:	Provided		
Date Joined Fund:	14/02/2017		
Service Period Start Date:	24/07/1967		
Date Left Fund:			
Member Code:	CECMIC00007P		
Account Start Date	30/06/2017		
Account Phase:	Retirement Phase		
Account Description:	Account Based Pension 3		

Your Balance	
Total Benefits	461,891.41
Preservation Components	
Preserved	
Unrestricted Non Preserved	461,891.41
Restricted Non Preserved	
Tax Components	
Tax Free (90.80%)	419,413.33
Taxable	42,478.08
Investment Earnings Rate	24.20%



Your Detailed Account Summary		
Opening balance at 01/07/2020	This Year 388,135.16	Last Year 454,267.06
Increases to Member account during the period		
Employer Contributions		
Personal Contributions (Concessional)		
Personal Contributions (Non Concessional)		
Government Co-Contributions Other Contributions		
Proceeds of Insurance Policies		
Transfers In		
Net Earnings	91,756.25	(42,131.90)
Internal Transfer In		
Decreases to Member account during the period		
Pensions Paid	18,000.00	24,000.00
Contributions Tax		
Income Tax		
No TFN Excess Contributions Tax		
Excess Contributions Tax		
Refund Excess Contributions		
Division 293 Tax		
Insurance Policy Premiums Paid		
Management Fees		
Member Expenses		
Benefits Paid/Transfers Out		
Superannuation Surcharge Tax		
Internal Transfer Out		
Closing balance at 30/06/2021	461,891.41	388,135.16

Michael Cecil Superannuation Fund Members Statement

Trustee's Disclaimer

This statement has been prepared by the Trustee for the member whose name appears at the top of this statement. Every effort has been made by the Trustee to ensure the accuracy and completeness of this Statement. The Trustee does not accept any liability for any error, omission or misprint. All amounts shown in relation to benefits do not take into account any amounts which may be withheld to satisfy the requirements imposed by the Income Tax Assessment Act 1936.

Signed by all the trustees of the fund

Michael James Cecil Director

Self-managed superannuation 2021 fund annual return

Who should complete this annual return?

Only self-managed superannuation funds (SMSFs) can complete this annual return. All other funds must complete the Fund income tax return 2021 (NAT 71287).

The Self-managed superannuation fund annual return instructions 2021 (NAT 71606) (the instructions) can assist you to complete this annual return.

The SMSF annual return cannot be used to notify us of a change in fund membership. You must update fund details via ABR.gov.au or complete the Change of details for superannuation entities form (NAT 3036).

To complete this annual return

- Print clearly, using a BLACK pen only.
- Use BLOCK LETTERS and print one character per box.



Place $|\mathcal{X}|$ in ALL applicable boxes.

Postal address for annual returns:

Australian Taxation Office GPO Box 9845 [insert the name and postcode of your capital city]

For example;

Australian Taxation Office GPO Box 9845 SYDNEY NSW 2001

Section A: Fund information

Tax file number (TFN) 1

To assist processing, write the fund's TFN at the top of pages 3, 5, 7 and 9.

The ATO is authorised by law to request your TFN. You are not obliged to quote your TFN but not quoting it could increase the chance of delay or error in processing your annual return. See the Privacy note in the Declaration.

Name of self-managed superannuation fund (SMSF) 2

Australian business number (ABN) (if applicable) 3

Current postal address 4

Sub	urb/town			State/territory	Postcode
5	Annual return status Is this an amendment to the SMSF's 2021 return?	A No	Yes		
	Is this the first required return for a newly registered SMSF?	B No	Yes		

6 SMSF auditor Auditor's name Title: Mr Mrs Miss Ms Other				
Family name				
First given name	Other	r given names		
SMSF Auditor Number Auditor's phone	numb	er		
Postal address				
Suburb/town			State/territory	Postcode
Date audit was completed A / /	Ye	ar		
Was Part A of the audit report qualified?	No	Yes		
Was Part B of the audit report qualified?	No	Yes		
If Part B of the audit report was qualified, have the reported issues been rectified?	No	Yes		

7 Electronic funds transfer (EFT)

We need your self-managed super fund's financial institution details to pay any super payments and tax refunds owing to you.

A Fund's financial institution account details

This account is used for super contributions and rollovers. Do not provide a tax agent account here.Fund BSB numberFund account numberFund account name

I would like my tax refunds made to this account. Go to C.

B Financial institution account details for tax refunds

This account is used for tax refunds. You can provide a tax agent account here.BSB numberAccount numberAccount nameAccount number

C Electronic service address alias

Provide the electronic service address alias (ESA) issued by your SMSF messaging provider. (For example, SMSFdataESAAlias). See instructions for more information.

	of SMSF	Australian	superannuatio	n fund	AN	0	Yes	Fund benefit structure B	Code
		ernment's Super	Co-contributio	on and	CN	o	Yes		
Was the	e fund wo	und up during	the income	e year	?				
No	Yes	f yes, provide the o vhich the fund was	date on s wound up	Day /	Month	/	Year	and navment	Yes
Exempt	t current p	pension incom	ne						
Did the fu	und pay reti	rement phase su	perannuation i	income	strean	n ben	efits to on	e or more members in the income year	?
					you n	nust p	bay at leas	t the minimum benefit payment under th	ne law.
No	Go to Sect	tion B: Income.							
Yes	Exempt cu	irrent pension inc	ome amount	A \$					
	Which met	hod did you use	to calculate yo	our exer	npt cu	irrent	pension ir	ncome?	
		Segregated as	ssets method	в					
		Unsegregated as	ssets method	С	Was	an ac	tuarial cer	rtificate obtained? D Yes	
Did the fu	und have ar	ny other income t	hat was asses	sable?					
E Yes	Go to S	Section B: Incom	e.						
No	Choos	ina 'No' means th	hat you do not	t have a	nv ass	essal	ble income		0
	No Did the fu To Rev No Yes Did the fu E Yes	the Gov Was the fund wo No Yes Exempt current p Did the fund pay reti To claim a tax Record exempt No Go to Sect Yes Exempt cu Which met Did the fund have ar E Yes Go to S	the Government's Super Low Incol Was the fund wound up during No Yes If yes, provide the o which the fund was Exempt current pension incor Did the fund pay retirement phase su To claim a tax exemption for cu Record exempt current pension No Go to Section B: Income. Yes Exempt current pension inco Which method did you use Segregated as Unsegregated as Did the fund have any other income t E Yes Go to Section B: Income	 the Government's Super Co-contribution Low Income Super Ama Was the fund wound up during the income No Yes If yes, provide the date on which the fund was wound up Exempt current pension income Did the fund pay retirement phase superannuation in Record exempt current pension income at La No Go to Section B: Income. Yes Exempt current pension income amount Which method did you use to calculate you Segregated assets method Did the fund have any other income that was asses E Yes Go to Section B: Income. 	No Yes If yes, provide the date on which the fund was wound up / Exempt current pension income Did the fund pay retirement phase superannuation income To claim a tax exemption for current pension income, Record exempt current pension income at Label A. No Go to Section B: Income. Yes Exempt current pension income amount A \$ Which method did you use to calculate your exer Segregated assets method B Unsegregated assets method C Did the fund have any other income that was assessable? E Yes Go to Section B: Income.	 the Government's Super Co-contribution and Low Income Super Amounts? Was the fund wound up during the income year? No Yes) If yes, provide the date on which the fund was wound up / Month Exempt current pension income Did the fund pay retirement phase superannuation income stream To claim a tax exemption for current pension income, you n Record exempt current pension income at Label A. No) Go to Section B: Income. Yes) Exempt current pension income amount A \$ Which method did you use to calculate your exempt curses geregated assets method B Unsegregated assets method C) Was Did the fund have any other income that was assessable? E Yes) Go to Section B: Income. 	 the Government's Super Co-contribution and Low Income Super Amounts? Was the fund wound up during the income year? No Yes) If yes, provide the date on which the fund was wound up / / / / Exempt current pension income Did the fund pay retirement phase superannuation income stream ben To claim a tax exemption for current pension income, you must precord exempt current pension income at Label A. No) Go to Section B: Income. Yes) Exempt current pension income amount A \$ Which method did you use to calculate your exempt current Segregated assets method B Unsegregated assets method C) Was an ac Did the fund have any other income that was assessable? E Yes) Go to Section B: Income. 	 the Government's Super Co-contribution and Low Income Super Amounts? Was the fund wound up during the income year? No Yes If yes, provide the date on which the fund was wound up / Month / Year Exempt current pension income Did the fund pay retirement phase superannuation income stream benefits to on To claim a tax exemption for current pension income, you must pay at leas Record exempt current pension income at Label A. No Go to Section B: Income. Yes Exempt current pension income amount A \$ Unsegregated assets method B Unsegregated assets method C Was an actuarial certification of the fund have any other income that was assessable? F Yes Go to Section B: Income. 	the Government's Super Co-contribution and Low Income Super Amounts? Was the fund wound up during the income year? No Yes I fryes, provide the date on which the fund was wound up / / / Year Have all tax lodgment and payment obligations been met? No Exempt current pension income Did the fund pay retirement phase superannuation income stream benefits to one or more members in the income year? To claim a tax exemption for current pension income, you must pay at least the minimum benefit payment under the Record exempt current pension income at Label A. No Go to Section B: Income. Yes Exempt current pension income amount A \$ Which method did you use to calculate your exempt current pension income? Segregated assets method B Unsegregated assets method C Was an actuarial certificate obtained? D Yes Did the fund have any other income that was assessable?

these at Section D: Income tax calculation statement.

Section B: Income Do not complete this section if all superannuation interests in the SMSF were supporting superannuation income streams in the retirement phase for the entire year, there was no other income that was assessable, and you have not realised a deferred notional gain. If you are entitled to claim any tax offsets, you can record these at Section D: Income tax calculation statement. If the total capital loss or total capital gain is greater than 11 Income \$10,000 or you elected to use the transitional CGT relief in Did you have a capital gains tax G No Yes 2017 and the deferred notional gain has been realised, (CGT) event during the year? complete and attach a Capital gains tax (CGT) schedule 2021. Code Have you applied an M No Yes exemption or rollover? Net capital gain **A**\$ Gross rent and other leasing and hiring income **B**\$ **C** \$ Gross interest Forestry managed investment **X**\$ scheme income Gross foreign income Loss **D1**\$ Net foreign income D\$ E \$ Australian franking credits from a New Zealand company Number Transfers from **F**\$ foreign funds Gross payments where **H** \$ ABN not quoted Loss Calculation of assessable contributions Gross distribution Assessable employer contributions 1\$ from partnerships **R1**\$ Unfranked dividend J \$ amount plus Assessable personal contributions *Franked dividend **R2**\$ **K** \$ amount plus **No-TFN-quoted contributions *Dividend franking L \$ credit **R3** \$ Code *Gross trust (an amount must be included even if it is zero) **M**\$ distributions less Transfer of liability to life insurance company or PST Assessable contributions **R6**\$ **R** \$ (R1 plus R2 plus R3 less R6) Calculation of non-arm's length income Code *Net non-arm's length private company dividends *Other income **S** \$ U1 \$ *Assessable income plus *Net non-arm's length trust distributions due to changed tax Т\$ status of fund U2 \$ Net non-arm's plus *Net other non-arm's length income (subject to 45% tax rate) (U1 plus U2 plus U3) **U**\$ **U3** \$ Loss *This is a mandatory **GROSS INCOME W** \$ label. (Sum of labels A to U) *If an amount is **Y**\$ Exempt current pension income entered at this label. check the instructions Loss TOTAL ASSESSABLE to ensure the correct V \$ INCOME (W less Y) tax treatment has

been applied.

OFFICIAL: Sensitive (when completed)

Code

Section C: Deductions and non-deductible expenses

12 Deductions and non-deductible expenses

Under 'Deductions' list all expenses and allowances you are entitled to claim a deduction for. Under 'Non-deductible expenses', list all other expenses or normally allowable deductions that you cannot claim as a deduction (for example, all expenses related to exempt current pension income should be recorded in the 'Non-deductible expenses' column).

	DEDUCTIONS	NON-DEDUCTIBLE EXPENSES
Interest expenses within Australia	A1 \$	A2 \$
Interest expenses overseas	DIQ	B2 \$
Capital works expenditure		D2 \$
Decline in value of depreciating assets	E1 \$	E2 \$
Insurance premiums – members	F1 \$	F2 \$
SMSF auditor fee	H1 \$	H2 \$
Investment expenses	11 \$	12 \$
Management and administration expenses	J1 \$	J2 \$
Forestry managed investment scheme expense	U1 \$	U2 \$
Other amounts	L1 \$	L2 \$
-		

Tax losses deducted M1 \$

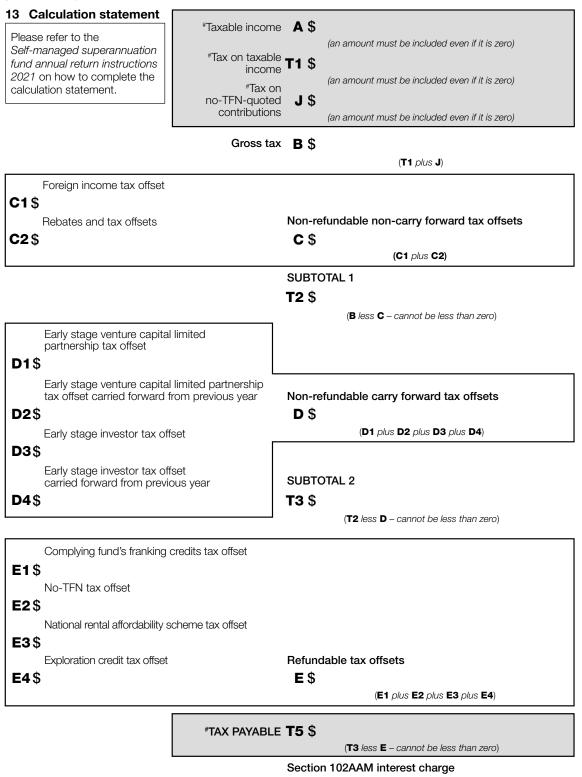
TOTAL DEDUCTIONS	TOTAL NON-DEDUCTIBLE EXPENSES
N \$	Y \$
(Total A1 to M1)	(Total A2 to L2)
*TAXABLE INCOME OR LOSS	Loss TOTAL SMSF EXPENSES
O \$	Z \$
(TOTAL ASSESSABLE INCOME less TOTAL DEDUCTIONS)	(N plus Y)

[#]This is a mandatory label.

Section D: Income tax calculation statement

#Important:

Section B label R3, Section C label O and Section D labels A,T1, J, T5 and I are mandatory. If you leave these labels blank, you will have specified a zero amount.



G\$

	Credit for interest on early payments -	
	amount of interest	
H1\$		
	Credit for tax withheld – foreign resident withholding (excluding capital gains)	
H2\$		
	Credit for tax withheld – where ABN or TFN not quoted (non-individual)	
H3 \$		
	Credit for TFN amounts withheld from payments from closely held trusts	
H5 \$		
	Credit for interest on no-TFN tax offset	
H6 \$		
	Credit for foreign resident capital gains withholding amounts	Eligible credits
H8 \$		Н\$
		(H1 plus H2 plus H3 plus H5 plus H6 plus H8)
	*Tax offset refunds (Remainder of refundable tax offsets)	
		(unused amount from label E – an amount must be included even if it is zero)
		PAYG instalments raised
		К\$
		Supervisory levy
		L \$
		Supervisory levy adjustment for wound up funds
		+

М\$

Supervisory levy adjustment for new funds

N \$

AMOUNT DUE OR REFUNDABLE A positive amount at **S** is what you owe, while a negative amount is refundable to you. (**T5** *plus* **G**

(T5 plus G less H less I less K plus L less M plus N)

*This is a mandatory label.

Section E: Losses

14 Losses

If total loss is greater than \$100,000, complete and attach a Losses schedule 2021. Tax losses carried forward to later income years **U** \$

Net capital losses carried forward to later income years

Section F: Member information

MEMBER 1

Title: Mr Mrs Miss Ms Other Family name

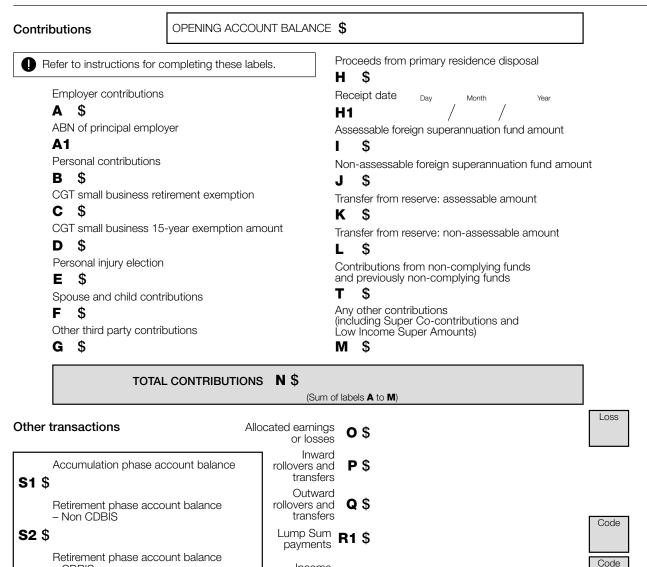
First given name

Other given names

Member's TFN

See the Privacy note in the Declaration.

Date of birth



(S1 plus S2 plus S3)

Income stream **R2** \$

payments

CLOSING ACCOUNT BALANCE **S**\$

Accumulation phase value X1 \$ Retirement phase value X2 \$

- CDBIS

TRIS Count

S3\$

OFFICIAL: Sensitive (when completed)

Sectio 15 Ass i	n H: Assets and liabilitie	es			
	tralian managed investments	Listed trusts	A :	i	
		Unlisted trusts	B	i	
		Insurance policy	C	i	
	Othe	r managed investments	D	i	
5b Aust	tralian direct investments	Cash and term deposits	E		
	nited recourse borrowing arrangements stralian residential real property	Debt securities	F	i	
	1 \$	Loans	G	;	
	stralian non-residential real property	Listed shares	H	;	
	2 \$ erseas real property	Unlisted shares		;	
	3\$	Limited recourse	J		
		orrowing arrangements	J		
	4 \$	Non-residential real property	K	i	
	erseas shares	Residential	L	1	
Oth	5\$	real property			
	6 \$	Collectables and personal use assets	M		
	pperty count	Other assets	0	i	
J					
5c Othe	er investments	Crypto-Currency	N	i	
5d Ove	rseas direct investments	Overseas shares	P	;	
	Overseas non-	residential real property	Q	i	
	Overseas	residential real property	R		
	Oversea	s managed investments	S	i	
		Other overseas assets	Т	i	
	TOTAL AUSTRALIAN AND	OVERSEAS ASSETS	U		

15e In-house assets

Did the fund have a loan to, lease to or investment in, related parties (known as in-house assets) at the end of the income year?

Yes 🕨 \$

15f	Limited recourse borrowing arrangements If the fund had an LRBA were the LRBA borrowings from a licensed financial institution?	A No Yes				
	Did the members or related parties of the fund use personal guarantees or other security for the LRBA?	B No Yes				
16	LIABILITIES					
	Borrowings for limited recourse borrowing arrangements					
	V1 \$					
	Permissible temporary borrowings					
	V2 \$					
	Other borrowings					
	V3 \$	Borrowing	S	V	\$	
	Total member closi (total of all CLOSING ACCOUNT BALANCE s fro	ing account balance om Sections F and (N	;	
		Reserve account	s Z	X	3	
		Other liabilitie	S	Y	3	
		TOTAL LIABILIT	IES	Z	3	

Section I: Taxation of financial arrangements

17 Taxation of financial arrangements (TOFA)

Total TOFA gains H \$

Total TOFA losses

Section J: Other information

Family trust election status

A	If the trust or fund has made, or is making, a family trust election, write the four-digit income year specified of the election (for example, for the 2020–21 income year, write 2021).
В	If revoking or varying a family trust election, print R for revoke or print V for variation, and complete and attach the <i>Family trust election, revocation or variation 2021.</i>
	Interposed entity election status
С	If the trust or fund has an existing election, write the earliest income year specified. If the trust or fund is making one or more elections this year, write the earliest income year being specified and complete an <i>Interposed entity election or revocation 2021</i> for each election.
D	If revoking an interposed entity election, print R , and complete and attach the <i>Interposed entity election or revocation 2021</i> .

Section K: Declarations

Penalties may be imposed for false or misleading information in addition to penalties relating to any tax shortfalls.

Important

Before making this declaration check to ensure that all income has been disclosed and the annual return, all attached schedules and any additional documents are true and correct in every detail. If you leave labels blank, you will have specified a zero amount or the label was not applicable to you. If you are in doubt about any aspect of the annual return, place all the facts before the ATO.

Privacy

The ATO is authorised by the *Taxation Administration Act 1953* to request the provision of tax file numbers (TFNs). We will use the TFN to identify the entity in our records. It is not an offence not to provide the TFN. However if you do not provide the TFN, the processing of this form may be delayed.

Taxation law authorises the ATO to collect information and disclose it to other government agencies. For information about your privacy go to **ato.gov.au/privacy**

TRUSTEE'S OR DIRECTOR'S DECLARATION:

I declare that, the current trustees and directors have authorised this annual return and it is documented as such in the SMSF's records. I have received a copy of the audit report and are aware of any matters raised therein. The information on this annual return, including any attached schedules and additional documentation is true and correct.

Authorised trustee's, director's or public officer's signature

	Day		Month		Year
Date		/		/	

Preferred trustee or director contact details:

Title:	Mr	Mrs	Miss	Ms	Other
Family I	name				

First given name

Other given names

Phone number Email address

Non-individual trustee name (if applicable)

ABN of non	-individual	trustee
------------	-------------	---------

Time taken to prepare and complete this annual return

Hrs

Day

Month

Year

The Commissioner of Taxation, as Registrar of the Australian Business Register, may use the ABN and business details which you provide on this annual return to maintain the integrity of the register. For further information, refer to the instructions.

TAX AGENT'S DECLARATION:

I declare that the *Self-managed superannuation fund annual return 2021* has been prepared in accordance with information provided by the trustees, that the trustees have given me a declaration stating that the information provided to me is true and correct, and that the trustees have authorised me to lodge this annual return.

Tax agent's signature

		Date	/ /	/
Tax agent's contact details				
Title: Mr Mrs Miss Ms Other Family name				
First given name	Other given names			
Tax agent's practice				
Tax agent's phone number	Reference number	Т	ax agent number	