## **Create Entries Report**

For the period 01 July 2022 to 30 June 2023

Total Profit	Amoun
Income	114,612.4
Less Expense	78,589.0
Total Profit	36,023.4
Tax Summary	Amoun
Fund Tax Rate	15.00 %
Total Profit	36,023.4
Less Permanent Differences	52,533.6
Less Timing Differences	0.0
Less Exempt Pension Income	87,569.0
Less Other Non Taxable Income	(75,000.00
Less LIC Deductions	0.0
Add SMSF Non Deductible Expenses	3,589.0
Add Other Non Deductible Expenses	0.0
Add Total Franking/Foreign/TFN/FRW Credits	25,491.1
Less Realised Accounting Capital Gains	0.0
Less Tax Losses Deducted	0.0
Add SMSF Annual Return Rounding	(0.94
Taxable Income	0.0
Income Tax on Taxable Income or Loss	0.0
Profit/(Loss) Available for Allocation	Amoun
Total Available Profit	111,023.4
Franking Credits	25,491.1
TFN Credits	0.0
Foreign Credits	0.0
FRW Credits	0.0
Total	136,514.5
ncome Tax Expense Available for Allocation	Amour
Total Income Tax Expense Allocation	0.0

### Final Segment 1 from 01 July 2022 to 30 June 2023

I Name Deemed Segregation		
Total Profit		Amoun
Income		114,612.4
Less Expense		78,589.0
Total Profit		36,023.42
Create Entries Summary		Amoun
Fund Tax Rate		15.00 %
Total Profit		36,023.4
Less Permanent Differences		52,533.6
Less Timing Differences		0.0
Less Exempt Pension Income		87,569.9
Less Other Non Taxable Income		(75,000.00
Add SMSF Non Deductible Expenses		3,589.0
Add Other Non Deductible Expenses		0.0
Add Total Franking/Foreign/TFN/FRW Cred	its	25,491.1
Less Realised Accounting Capital Gains		0.0
Less Tax Losses Deducted		0.0
Taxable Income		0.0
Income Tax on Taxable Income or Loss		0.0
Member Weighted Balance Summary	Weighting%	Amour
Leslie Christina Slater(SLALES00001P)	99.93	1,105,613.0
Leslie Christina Slater(SLALES00002P)	0.07	823.4
Leslie Christina Slater(SLALES00003A)	0.00	0.0
Profit/(Loss) Available for Allocation		
Total Available Profit		111,023.4
Franking Credits		25,491.1
TFN Credits		0.0
FRW Credits		0.0
Total		136,514.5
Allocation to Members	Weighting%	Amour
Leslie Christina Slater(SLALES00001P)	99.93	136,419.0
Leslie Christina Slater(SLALES00002P)	0.07	95.5
Leslie Christina Slater(SLALES00003A)	0.00	0.0
Accumulation Weighted Balance Summary	Weighting%	Amour
Leslie Christina Slater(SLALES00001P)	99.93	1,105,613.0
Leslie Christina Slater(SLALES00002P)	0.07	823.4
Leslie Christina Slater(SLALES00003A)	0.00	0.0
Income Tax Expense Available for Allocation		Amour
Total Income Tax Expense Allocation		0.0
Allocation to Members	Weighting%	Amour
Leslie Christina Slater(SLALES00001P)	99.93	0.0

Allocation to Members	Weighting%	Amount
Leslie Christina Slater(SLALES00002P)	0.07	0.00
Leslie Christina Slater(SLALES00003A)	0.00	0.00

#### Calculation of daily member weighted balances

#### Leslie Christina Slater (SLALES00001P)

Member Balance				
01/07/2022	50010	Opening Balance	1,141,774.03	1,141,774.03
01/07/2022	54160	Pensions Paid	(5,000.00)	(5,000.00)
01/08/2022	54160	Pensions Paid	(5,000.00)	(4,575.34)
01/09/2022	54160	Pensions Paid	(5,000.00)	(4,150.68)
03/10/2022	54160	Pensions Paid	(5,000.00)	(3,712.33)
01/11/2022	54160	Pensions Paid	(5,000.00)	(3,315.07)
01/12/2022	54160	Pensions Paid	(5,000.00)	(2,904.11)
03/01/2023	54160	Pensions Paid	(5,000.00)	(2,452.05)
01/02/2023	54160	Pensions Paid	(5,000.00)	(2,054.79)
01/03/2023	54160	Pensions Paid	(5,000.00)	(1,671.23)
29/03/2023	54160	Pensions Paid	(15,000.00)	(3,863.01)
03/04/2023	54160	Pensions Paid	(5,000.00)	(1,219.18)
01/05/2023	54160	Pensions Paid	(4,980.00)	(832.27)
01/06/2023	54160	Pensions Paid	(5,000.00)	(410.96)
		Total Amount (Weighted)		1,105,613.01

#### Leslie Christina Slater (SLALES00002P)

Member Balance				
01/07/2022	50010	Opening Balance	826.83	826.83
01/05/2023	54160	Pensions Paid	(20.00)	(3.34)
		Total Amount (Weighted)		823.49

#### Leslie Christina Slater (SLALES00003A)

Member Balance				
01/07/2022	50010	Opening Balance	0.00	0.00
		Total Amount (Weighted)		0.00

#### **Calculation of Net Capital Gains**

Capital Gain /(Losses carried forward)	0.00
Total CGT Discount Applied	0.00
Current year capital losses from Unsegregated Pool - Collectables	0.00
Current year capital losses from Unsegregated Pool	0.00
Carried forward losses from prior years	0.00
Realised Notional gains	0.00
Capital Gain Adjustment from prior segments	0.00
Capital gains from Unsegregated Pool - Collectables	0.00
Capital gains from Unsegregated Pool	0.00

CGT allocated in prior segments	0.00
Allocations of Net Capital Gains to Pools	
Capital Gain Proportion - Unsegregated Pool (0/0)=100.00%	0.00
Foreign Tax Offset Calculations	
Segment 01 July 2022 to 30 June 2023	
Claimable FTO - Deemed Segregation	0.00
Claimable FTO	0.00
Total Claimable Foreign Credits for the Year	0.00
Foreign Tax Offset (Label C1)	0.00
Applied/Claimed FTO	0.00
Allocations of Foreign Tax Offset to Members	
Leslie Christina Slater(SLALES00001P) - 100.00 %	0.00
Leslie Christina Slater(SLALES00002P) - 0.00 %	0.00
Leslie Christina Slater(SLALES00003A) - 0.00 %	0.00
Total Foreign Tax Offset Allocated to Members	0.00

# THE CHRISTINA SLATER SUPERANNUATION FUND **Trial Balance**

ast Year	Code	Account Name	Units	Debits	Credits
	23900	Dividends Received		\$	
(13.501.36)	23900/ANZ.AX	Anz Banking Group			16,481.08
	23900/COL.AX	Coles Group			1,320.00
	23900/NAB.AX	National Australia Bank			20,385.00
					5,185.00
	23900/TLS.AX	Telstra Corporation			
, , , , , , , , , , , , , , , , , , ,	23900/WBC.AX	Westpac Banking Corporation			14,947.70
(3,400.00)	23900/WES.AX	Wesfarmers Limited			3,760.00
138,977.01	24700	Changes in Market Values of Investments			52,533.64
3,520.00	30100	Accountancy Fees		3,300.00	
259.00	30400	ATO Supervisory Levy		259.00	
30.00	31500	Bank Charges		30.00	
	41600	Pensions Paid			
60,000.00	41600/SLALES00001P	(Pensions Paid) Slater, Leslie Christina - Pension (Pension)		74,980.00	
	41600/SLALES00002P	(Pensions Paid) Slater, Leslie Christina - Pension (Pension)		20.00	
(22,990.25)	48500	Income Tax Expense			25,491.16
(126,151.85)	49000	Profit/Loss Allocation Account		61,514.58	
	50010	Opening Balance			
(1,267,879.57)	50010/SLALES00001P	(Opening Balance) Slater, Leslie Christina - Pension (Pension)			1,141,774.03
(873.14)	50010/SLALES00002P	(Opening Balance) Slater, Leslie Christina - Pension (Pension)			826.83
	53100	Share of Profit/(Loss)			
66,105.54	53100/SLALES00001P	(Share of Profit/(Loss)) Slater, Leslie Christina - Pension (Pension)			136,419.02
46.31	53100/SLALES00002P	(Share of Profit/(Loss)) Slater, Leslie Christina - Pension (Pension)			95.56
	54160	Pensions Paid			
60,000.00	54160/SLALES00001P	(Pensions Paid) Slater, Leslie Christina -		74,980.00	
	54160/SLALES00002P	Pension (Pension) (Pensions Paid) Slater, Leslie Christina - Pension (Pension)		20.00	
	60400	Bank Accounts			
85,996.87	60400/CBA10411378	Commonwealth Bank Cheque Account 10411378		92,476.90	
	77600	Shares in Listed Companies (Australian)			
209,461.24	77600/ANZ.AX	Anz Banking Group	9,508.0000	225,434.68	
35,620.00	77600/COL.AX	Coles Group	2,000.0000	36,840.00	
369,765.00	77600/NAB.AX	National Australia Bank	13,500.0000	355,995.00	
117,425.00	77600/TLS.AX	Telstra Corporation	30,500.0000	131,150.00	

# THE CHRISTINA SLATER SUPERANNUATION FUND **Trial Balance**

As at 30 June 2023

Last Year	Code	Account Name	Units	Debits	Credits
				\$	\$
217,522.5	50 77600/WBC.AX	Westpac Banking Corporation	11,155.0000	238,047.70	
83,820.0	00 77600/WES.AX	Wesfarmers Limited	2,000.0000	98,680.00	
22,990.2	25 85000	Income Tax Payable/Refundable		25,491.16	
				1,419,219.02	1,419,219.02

Current Year Profit/(Loss): 36,023.42

Transaction Date	Description	Units	Debit	Credit	Balance
Dividends Recei	ived (23900)				
Anz Banking G	Group (ANZ.AX)				
01/07/2022				6,845.76	6,845.76 CF
01/09/2022	ANZ RETAIL OFFER			2,599.40	9,445.16 CF
15/12/2022				7,035.92	16,481.08 CF
				16,481.08	16,481.08 CF
Coles Group (	COL.AX)				
28/09/2022				600.00	600.00 CF
30/03/2023				720.00	1,320.00 CF
	_			1,320.00	1,320.00 CF
National Austra	alia Bank (NAB.AX)				
05/07/2022				9,855.00	9,855.00 CI
14/12/2022				10,530.00	20,385.00 CI
	-			20,385.00	20,385.00 CI
Telstra Corpor					
21/09/2022				2,592.50	2,592.50 CI
31/03/2023				2,592.50	5,185.00 CF
	—			5,185.00	5,185.00 CI
Westpac Bank				·	·
20/12/2022				7,139.20	7,139.20 C
27/06/2023				7,808.50	14,947.70 Cl
21,00,2020	_			14,947.70	14,947.70 Cl
Westarmers Li	imited (WES.AX)				,••
06/10/2022				2,000.00	2,000.00 CI
28/03/2023				1,760.00	3,760.00 C
20/03/2023	-			3,760.00	3,760.00 Cl
Shawwaa in Mari				0,100100	0,100100 01
	ket Values of Investments (24700)				
	arket Values of Investments (24700)				
31/12/2022	Revaluation - 30/12/2022 @ \$45.910000 (System Price) - 2,000.000000 Units on hand (WES.AX)			8,000.00	8,000.00 CI
31/12/2022	Revaluation - 30/12/2022 @ \$23.350000 (System Price) - 11,155.000000 Units on hand (WBC.AX)			42,946.75	50,946.75 CI
31/12/2022	Revaluation - 30/12/2022 @ \$3.990000 (System Price) - 30,500.000000 Units on hand (TLS.AX)			4,270.00	55,216.75 CI
31/12/2022	Revaluation - 20/12/2022 @ \$23.790000 (System Price) - 9,508.000000 Units on hand			16,734.08	71,950.83 CI
31/12/2022	(ANZ.AX) Revaluation - 30/12/2022 @ \$16.720000 (System Price) - 2,000.000000 Units on hand		2,180.00		69,770.83 CI
31/12/2022	(COL.AX) Revaluation - 30/12/2022 @ \$30.060000 (System Price) - 13,500.000000 Units on hand			36,045.00	105,815.83 CI
31/01/2023	(NAB.AX) Revaluation - 30/01/2023 @ \$49.470000 (System Price) - 2,000.000000 Units on hand			7,120.00	112,935.83 CI
31/01/2023	(WES.AX) Revaluation - 30/01/2023 @ \$23.750000 (System Price) - 11,155.000000 Units on hand			4,462.00	117,397.83 CI
31/01/2023	(WBC.AX) Revaluation - 30/01/2023 @ \$4.110000 (System Price) - 30,500.000000 Units on			3,660.00	121,057.83 CF

Transaction Date	Description	Units	Debit	Credit	Balance
	hand (TLS.AX)				
31/01/2023	Revaluation - 30/01/2023 @ \$25.030000 (System Price) - 9,508.000000 Units on hand (ANZ.AX)			11,789.92	132,847.75 CR
31/01/2023	(NU2XX) Revaluation - 30/01/2023 @ \$17.350000 (System Price) - 2,000.000000 Units on hand (COL.AX)			1,260.00	134,107.75 CR
31/01/2023	(CoL.AX) Revaluation - 30/01/2023 @ \$31.830000 (System Price) - 13,500.000000 Units on hand (NAB.AX)			23,895.00	158,002.75 CR
28/02/2023	(WES.AX) (WES.AX)		1,860.00		156,142.75 CR
28/02/2023	(Vice.10) Revaluation - 27/02/2023 @ \$22.730000 (System Price) - 11,155.000000 Units on hand (WBC.AX)		11,378.10		144,764.65 CR
28/02/2023	Revaluation - 27/02/2023 @ \$4.160000 (System Price) - 30,500.000000 Units on hand (TLS.AX)			1,525.00	146,289.65 CR
28/02/2023	Revaluation - 27/02/2023 @ \$24.830000 (System Price) - 9,508.000000 Units on hand (ANZ.AX)		1,901.60		144,388.05 CR
28/02/2023	Revaluation - 27/02/2023 @ \$18.050000 (System Price) - 2,000.000000 Units on hand (COL.AX)			1,400.00	145,788.05 CR
28/02/2023	Revaluation - 27/02/2023 @ \$29.990000 (System Price) - 13,500.000000 Units on hand (NAB.AX)		24,840.00		120,948.05 CR
31/03/2023	Revaluation - 30/03/2023 @ \$49.760000 (System Price) - 2,000.000000 Units on hand (WES.AX)			2,440.00	123,388.05 CR
31/03/2023	Revaluation - 30/03/2023 @ \$21.690000 (System Price) - 11,155.000000 Units on hand (WBC.AX)		11,601.20		111,786.85 CR
31/03/2023	Revaluation - 30/03/2023 @ \$4.200000 (System Price) - 30,500.000000 Units on hand (TLS.AX)			1,220.00	113,006.85 CR
31/03/2023	Revaluation - 30/03/2023 @ \$22.870000 (System Price) - 9,508.000000 Units on hand (ANZ.AX)		18,635.68		94,371.17 CR
31/03/2023	Revaluation - 30/03/2023 @ \$27.670000 (System Price) - 13,500.000000 Units on hand (NAB.AX)		31,320.00		63,051.17 CR
30/04/2023	Revaluation - 28/04/2023 @ \$51.970000 (System Price) - 2,000.000000 Units on hand (WES.AX)			4,420.00	67,471.17 CR
30/04/2023	Revaluation - 28/04/2023 @ \$22.470000 (System Price) - 11,155.000000 Units on hand (WBC.AX)			8,700.90	76,172.07 CR
30/04/2023	Revaluation - 28/04/2023 @ \$4.370000 (System Price) - 30,500.000000 Units on hand (TLS.AX)			5,185.00	81,357.07 CR
30/04/2023	Revaluation - 28/04/2023 @ \$24.350000 (System Price) - 9,508.000000 Units on hand (ANZ.AX)			14,071.84	95,428.91 CR
30/04/2023	Revaluation - 28/04/2023 @ \$18.200000 (System Price) - 2,000.000000 Units on hand (COL.AX)			300.00	95,728.91 CR
30/04/2023	Revaluation - 28/04/2023 @ \$28.840000 (System Price) - 13,500.000000 Units on hand (NAB.AX)			15,795.00	111,523.91 CR
31/05/2023	Revaluation - 30/05/2023 @ \$49.300000 (System Price) - 2,000.000000 Units on hand (WES.AX)		5,340.00		106,183.91 CR
31/05/2023	(WEC.AX) Revaluation - 30/05/2023 @ \$21.110000 (System Price) - 11,155.000000 Units on hand (WBC.AX)		15,170.80		91,013.11 CR
31/05/2023	Revaluation - 30/05/2023 @ \$4.390000 (System Price) - 30,500.000000 Units on hand (TLS.AX)			610.00	91,623.11 CR

Transaction Date	Description	Units	Debit	Credit	Balance
31/05/2023	Revaluation - 30/05/2023 @ \$23.410000 (System Price) - 9,508.000000 Units on hand (ANZ.AX)		8,937.52		82,685.59 CI
31/05/2023	(NU2.) 00 Revaluation - 30/05/2023 @ \$18.210000 (System Price) - 2,000.000000 Units on hand (COL.AX)			20.00	82,705.59 CI
31/05/2023	(System Price) - 13,500.000000 Units on hand (NAB.AX)		31,320.00		51,385.59 CI
30/06/2023	(NAD.AC) Revaluation - 29/06/2023 @ \$49.090000 (System Price) - 2,000.000000 Units on hand (WES.AX)		420.00		50,965.59 CI
30/06/2023	(WEC.AX) Revaluation - 29/06/2023 @ \$21.420000 (System Price) - 11,155.000000 Units on hand (WBC.AX)			3,458.05	54,423.64 C
30/06/2023	(NDC:701) Revaluation - 29/06/2023 @ \$4.320000 (System Price) - 30,500.000000 Units on hand (TLS.AX)		2,135.00		52,288.64 CI
30/06/2023	(150.707) Revaluation - 29/06/2023 @ \$23.710000 (System Price) - 9,508.000000 Units on hand (ANZ.AX)			2,852.40	55,141.04 CI
30/06/2023	(NU2.) 00 Revaluation - 29/06/2023 @ \$18.430000 (System Price) - 2,000.000000 Units on hand (COL.AX)			440.00	55,581.04 CI
30/06/2023	(System Price) - 13,500.000000 Units on hand (NAB.AX)		2,295.00		53,286.04 CF
30/06/2023	(WES.AX) Revaluation - 30/06/2023 @ \$49.340000 (Custom Firm) - 2,000.000000 Units on hand (WES.AX)			500.00	53,786.04 C
30/06/2023	Revaluation - 30/06/2023 @ \$21.340000 (Custom Firm) - 11,155.000000 Units on hand (WBC.AX)		892.40		52,893.64 C
30/06/2023	Revaluation - 30/06/2023 @ \$4.300000 (System) - 30,500.000000 Units on hand (TLS.AX)		610.00		52,283.64 C
30/06/2023	Revaluation - 30/06/2023 @ \$18.420000 (System) - 2,000.000000 Units on hand (COL.AX)		20.00		52,263.64 C
30/06/2023	Revaluation - 30/06/2023 @ \$26.370000 (Custom Firm) - 13,500.000000 Units on hand (NAB.AX)			270.00	52,533.64 C
			170,857.30	223,390.94	52,533.64 C
ccountancy Fo	<u>ees (30100)</u>				
Accountancy	Fees (30100)				
06/01/2023			3,300.00		3,300.00 DF
			3,300.00		3,300.00 DF
TO Superviso	ry Levy (30400)				
ATO Supervis	ory Levy (30400)				
12/01/2023			259.00		259.00 DF
			259.00		259.00 DF
ank Charges (	<u></u>				
Bank Charges	<u>s (31500)</u>				
12/01/2023			30.00		30.00 DF
			30.00		30.00 DF
ensions Paid (	(41600)				
	id) Slater, Leslie Christina - Pension (Pension) (SLALE	ES00001P)			
01/07/2022			5,000.00		5,000.00 DF
01/08/2022			5,000.00		10,000.00 DF
01/09/2022			5,000.00		15,000.00 DF

action Desc	ription	Units	Debit	Credit	Balance
/2022			5,000.00		20,000.00 DF
/2022			5,000.00		25,000.00 DF
/2022			5,000.00		30,000.00 DF
/2023			5,000.00		35,000.00 DF
/2023			5,000.00		40,000.00 DF
/2023			5,000.00		45,000.00 DF
/2023			15,000.00		60,000.00 DF
/2023			5,000.00		65,000.00 DF
/2023			4,980.00		69,980.00 DF
/2023			5,000.00		74,980.00 DF
			74,980.00		74,980.00 DF
ions Paid) Slate	er, Leslie Christina - Pension (Pension) (SLALES	00002P)			
/2023			20.00		20.00 DF
			20.00		20.00 DF
<u>Tax Expense (</u>	<u>48500)</u>				
e Tax Expense	(48500)				
/2023 Crea	te Entries - Franking Credits Adjustment -			25,491.16	25,491.16 CF
30/06	S/2023			25,491.16	25,491.16 CF
ss Allocation	Account (49000)				
Loss Allocation	Account (49000)				
/2022 Syste	em Member Journals			5,000.00	5,000.00 CF
/2022 Syste	em Member Journals			5,000.00	10,000.00 CF
/2022 Syste	em Member Journals			5,000.00	15,000.00 CF
/2022 Syste	em Member Journals			5,000.00	20,000.00 CF
/2022 Syste	em Member Journals			5,000.00	25,000.00 CF
/2022 Syste	em Member Journals			5,000.00	30,000.00 CF
/2022 Profit	/Loss Allocation - 31/12/2022		105,741.76		75,741.76 DF
/2022 Profit	/Loss Allocation - 31/12/2022		74.07		75,815.83 DF
/2023 Syste	em Member Journals			5,000.00	70,815.83 DF
/2023 Profit	/Loss Allocation - 31/01/2023		52,150.39		122,966.22 DF
/2023 Profit	/Loss Allocation - 31/01/2023		36.53		123,002.75 DF
/2023 Syste	em Member Journals			5,000.00	118,002.75 DF
/2023 Profit	/Loss Allocation - 28/02/2023			37,028.76	80,973.99 DF
/2023 Profit	/Loss Allocation - 28/02/2023			25.94	80,948.05 DF
/2023 Syste	em Member Journals			5,000.00	75,948.05 DF
/2023 Syste	em Member Journals			15,000.00	60,948.05 DF
/2023 Profit	/Loss Allocation - 31/03/2023			57,856.36	3,091.69 DF
/2023 Profit	/Loss Allocation - 31/03/2023			40.52	3,051.17 DF
/2023 Syste	em Member Journals			5,000.00	1,948.83 CF
/2023 Profit	/Loss Allocation - 30/04/2023		48,438.81		46,489.98 DF
/2023 Profit	/Loss Allocation - 30/04/2023		33.93		46,523.91 DF
	em Member Journals			20.00	46,503.91 DF
/2023 Syste	em Member Journals			4,980.00	41,523.91 DF
/2023 Profit	/Loss Allocation - 31/05/2023			60,096.22	18,572.31 CF
	/Loss Allocation - 31/05/2023			42.10	18,614.41 CF
	em Member Journals			5,000.00	23,614.41 CF

Transaction Date	Description	Units	Debit	Credit	Balance
30/06/2023	Profit/Loss Allocation - 30/06/2023		1,899.12		21,715.29 CI
30/06/2023	Profit/Loss Allocation - 30/06/2023		1.33		21,713.96 CF
30/06/2023	Create Entries - Profit/Loss Allocation - 30/06/2023		83,170.28		61,456.32 DF
30/06/2023	Create Entries - Profit/Loss Allocation - 30/06/2023		58.26		61,514.58 DF
	(500.40)	2	291,604.48	230,089.90	61,514.58 DF
<u>oening Balanc</u>	<u>e (50010)</u> Ince) Slater, Leslie Christina - Pension (Pensior	a) (SLALES00001P)			
01/07/2022	Opening Balance				1,267,879.57 CF
01/07/2022	Close Period Journal	1	26,105.54		1,141,774.03 CF
01/01/2022			26,105.54		1,141,774.03 CF
(Opening Bala	nce) Slater, Leslie Christina - Pension (Pensior	n) (SLALES00002P)			
01/07/2022	Opening Balance				873.14 CF
01/07/2022	Close Period Journal		46.31		826.83 CF
			46.31		826.83 CF
nare of Profit/(	<u>Loss) (53100)</u>				
	it/(Loss)) Slater, Leslie Christina - Pension (Per	nsion) (SLALES00001P)			
01/07/2022	Opening Balance				66,105.54 DF
01/07/2022	Close Period Journal			66,105.54	0.00 DF
31/12/2022	Profit/Loss Allocation - 31/12/2022			105,741.76	105,741.76 CF
31/01/2023	Profit/Loss Allocation - 31/01/2023			52,150.39	157,892.15 CF
28/02/2023	Profit/Loss Allocation - 28/02/2023		37,028.76		120,863.39 CF
31/03/2023	Profit/Loss Allocation - 31/03/2023		57,856.36		63,007.03 CF
30/04/2023	Profit/Loss Allocation - 30/04/2023			48,438.81	111,445.84 CF
31/05/2023	Profit/Loss Allocation - 31/05/2023		60,096.22		51,349.62 CF
30/06/2023	Profit/Loss Allocation - 30/06/2023			1,899.12	53,248.74 CF
30/06/2023	Create Entries - Profit/Loss Allocation - 30/06/2023			83,170.28	136,419.02 CF
			54,981.34	357,505.90	136,419.02 CF
(Share of Profi 01/07/2022	it/(Loss)) Slater, Leslie Christina - Pension (Per Opening Balance	<u>ision) (SLALES00002P)</u>			46.31 DF
	Close Period Journal			46.31	
01/07/2022 31/12/2022	Profit/Loss Allocation - 31/12/2022			74.07	0.00 DF 74.07 CF
31/01/2023	Profit/Loss Allocation - 31/01/2023			36.53	110.60 CF
28/02/2023	Profit/Loss Allocation - 28/02/2023		25.94	30.33	84.66 CF
31/03/2023	Profit/Loss Allocation - 31/03/2023		40.52		44.14 CF
51/05/2025	Profit/Loss Allocation - 30/04/2023		40.02	33.93	78.07 CF
30/04/2023			42.10	00.00	35.97 CF
30/04/2023	Profit/Loss Allocation - 31/05/2023				00.07 01
31/05/2023	Profit/Loss Allocation - 31/05/2023 Profit/Loss Allocation - 30/06/2023		42.10	1 33	37 30 CF
31/05/2023 30/06/2023	Profit/Loss Allocation - 30/06/2023		42.10	1.33	
31/05/2023				58.26	95.56 CF
31/05/2023 30/06/2023	Profit/Loss Allocation - 30/06/2023 Create Entries - Profit/Loss Allocation - 30/06/2023		108.56		95.56 CF
31/05/2023 30/06/2023 30/06/2023	Profit/Loss Allocation - 30/06/2023 Create Entries - Profit/Loss Allocation - 30/06/2023			58.26	95.56 CF
31/05/2023 30/06/2023 30/06/2023	Profit/Loss Allocation - 30/06/2023 Create Entries - Profit/Loss Allocation - 30/06/2023 54160) d) Slater, Leslie Christina - Pension (Pension) (			58.26	95.56 CF 95.56 CF
31/05/2023 30/06/2023 30/06/2023 ensions Paid ( <u></u> !	Profit/Loss Allocation - 30/06/2023 Create Entries - Profit/Loss Allocation - 30/06/2023 54160)			58.26	37.30 CF 95.56 CF <b>95.56 CF</b> 60,000.00 DF 0.00 DF

Transaction Date	Description	Units Debit	Credit	Balance
01/08/2022	System Member Journals	5,000.00		10,000.00 D
01/09/2022	System Member Journals	5,000.00		15,000.00 D
03/10/2022	System Member Journals	5,000.00		20,000.00 D
01/11/2022	System Member Journals	5,000.00		25,000.00 D
01/12/2022	System Member Journals	5,000.00		30,000.00 D
03/01/2023	System Member Journals	5,000.00		35,000.00 D
01/02/2023	System Member Journals	5,000.00		40,000.00 D
01/03/2023	System Member Journals	5,000.00		45,000.00 D
29/03/2023	System Member Journals	15,000.00		60,000.00 E
03/04/2023	System Member Journals	5,000.00		65,000.00 C
01/05/2023	System Member Journals	4,980.00		69,980.00 D
01/06/2023	System Member Journals	5,000.00		74,980.00 C
		74,980.00	60,000.00	74,980.00 D
(Pensions Pai	d) Slater, Leslie Christina - Pension (Pension) (S	SLALES00002P)		
01/05/2023	System Member Journals	20.00		20.00 D
		20.00		20.00 D
ank Accounts	(60400)			
Commonweal	th Bank Cheque Account 10411378 (CBA10411	<u>378)</u>		
01/07/2022	Opening Balance			85,996.87 E
01/07/2022			5,000.00	80,996.87 E
01/07/2022		6,845.76		87,842.63 E
05/07/2022		9,855.00		97,697.63 E
01/08/2022			5,000.00	92,697.63
01/09/2022			5,000.00	87,697.63 [
01/09/2022	ANZ RETAIL OFFER	2,599.40		90,297.03
21/09/2022		2,592.50		92,889.53 [
28/09/2022		600.00		93,489.53 [
03/10/2022			5,000.00	88,489.53 [
06/10/2022		2,000.00		90,489.53 E
01/11/2022			5,000.00	85,489.53 E
01/12/2022			5,000.00	80,489.53 E
14/12/2022		10,530.00		91,019.53 E
15/12/2022		7,035.92		98,055.45 E
20/12/2022		7,139.20		105,194.65 [
03/01/2023			5,000.00	100,194.65 [
06/01/2023			3,300.00	96,894.65 I
12/01/2023		22,731.25	-,	119,625.90 I
12/01/2023			30.00	119,595.90 I
01/02/2023			5,000.00	114,595.90 I
01/03/2023			5,000.00	109,595.90
28/03/2023		1,760.00	2,000,000	111,355.90
29/03/2023		.,. 00.00	15,000.00	96,355.90
30/03/2023		720.00	10,000.00	90,000.90 I 97,075.90 I
31/03/2023		2,592.50		99,668.40
03/04/2023		2,092.00	5,000.00	99,668.40
01/05/2023			5,000.00	89,668.40
01/06/2023	28:46		5,000.00	84,668.40

Transaction Date	Description	Units	Debit	Credit	Balance
27/06/2023			7,808.50		92,476.90 D
			84,810.03	78,330.00	92,476.90 D
ares in Listed	<u>l Companies (Australian) (77600)</u>				
Anz Banking C	Group (ANZ.AX)				
01/07/2022	Opening Balance	9,508.00			209,461.24 DI
31/12/2022	Revaluation - 20/12/2022 @ \$23.790000 (System Price) - 9,508.000000 Units on hand		16,734.08		226,195.32 DI
31/01/2023	Revaluation - 30/01/2023 @ \$25.030000 (System Price) - 9,508.000000 Units on hand		11,789.92		237,985.24 D
28/02/2023	Revaluation - 27/02/2023 @ \$24.830000 (System Price) - 9,508.000000 Units on hand			1,901.60	236,083.64 DI
31/03/2023	Revaluation - 30/03/2023 @ \$22.870000 (System Price) - 9,508.000000 Units on hand			18,635.68	217,447.96 DI
30/04/2023	Revaluation - 28/04/2023 @ \$24.350000 (System Price) - 9,508.000000 Units on hand		14,071.84		231,519.80 DF
31/05/2023	Revaluation - 30/05/2023 @ \$23.410000 (System Price) - 9,508.000000 Units on hand			8,937.52	222,582.28 DI
30/06/2023	Revaluation - 29/06/2023 @ \$23.710000 (System Price) - 9,508.000000 Units on hand		2,852.40		225,434.68 D
	—	9,508.00	45,448.24	29,474.80	225,434.68 D
Coles Group (	COL.AX)				
01/07/2022	Opening Balance	2,000.00			35,620.00 D
31/12/2022	Revaluation - 30/12/2022 @ \$16.720000 (System Price) - 2,000.000000 Units on hand			2,180.00	33,440.00 D
31/01/2023	Revaluation - 30/01/2023 @ \$17.350000 (System Price) - 2,000.000000 Units on hand		1,260.00		34,700.00 D
28/02/2023	Revaluation - 27/02/2023 @ \$18.050000 (System Price) - 2,000.000000 Units on hand		1,400.00		36,100.00 DI
30/04/2023	Revaluation - 28/04/2023 @ \$18.200000 (System Price) - 2,000.000000 Units on hand		300.00		36,400.00 DI
31/05/2023	Revaluation - 30/05/2023 @ \$18.210000 (System Price) - 2,000.000000 Units on hand		20.00		36,420.00 DI
30/06/2023	Revaluation - 29/06/2023 @ \$18.430000 (System Price) - 2,000.000000 Units on hand		440.00		36,860.00 D
30/06/2023	Revaluation - 30/06/2023 @ \$18.420000 (System) - 2,000.000000 Units on hand	2 000 00	2 420 00	20.00	36,840.00 D
		2,000.00	3,420.00	2,200.00	36,840.00 D
	alia Bank (NAB.AX)				
01/07/2022	Opening Balance	13,500.00	00.045.00		369,765.00 DI
31/12/2022	Revaluation - 30/12/2022 @ \$30.060000 (System Price) - 13,500.000000 Units on hand		36,045.00		405,810.00 D
31/01/2023	Revaluation - 30/01/2023 @ \$31.830000 (System Price) - 13,500.000000 Units on hand		23,895.00		429,705.00 D
28/02/2023	Revaluation - 27/02/2023 @ \$29.990000 (System Price) - 13,500.000000 Units on hand			24,840.00	404,865.00 D
31/03/2023	Revaluation - 30/03/2023 @ \$27.670000 (System Price) - 13,500.000000 Units on hand			31,320.00	373,545.00 DI

Transaction Date	Description	Units	Debit	Credit	Balance
30/04/2023	Revaluation - 28/04/2023 @ \$28.840000 (System Price) - 13,500.000000 Units on hand		15,795.00		389,340.00 DF
31/05/2023	Revaluation - 30/05/2023 @ \$26.520000 (System Price) - 13,500.000000 Units on hand			31,320.00	358,020.00 DF
30/06/2023	Revaluation - 29/06/2023 @ \$26.350000 (System Price) - 13,500.000000 Units on hand			2,295.00	355,725.00 DF
30/06/2023	Revaluation - 30/06/2023 @ \$26.370000 (Custom Firm) - 13,500.000000 Units on hand		270.00		355,995.00 DF
		13,500.00	76,005.00	89,775.00	355,995.00 DF
Telstra Corpo	ration (TLS.AX)				
01/07/2022	Opening Balance	30,500.00			117,425.00 DF
31/12/2022	Revaluation - 30/12/2022 @ \$3.990000 (System Price) - 30,500.000000 Units on hand		4,270.00		121,695.00 DF
31/01/2023	Revaluation - 30/01/2023 @ \$4.110000 (System Price) - 30,500.000000 Units on hand		3,660.00		125,355.00 DF
28/02/2023	Revaluation - 27/02/2023 @ \$4.160000 (System Price) - 30,500.000000 Units on hand		1,525.00		126,880.00 DF
31/03/2023	Revaluation - 30/03/2023 @ \$4.200000 (System Price) - 30,500.000000 Units on hand		1,220.00		128,100.00 DR
30/04/2023	Revaluation - 28/04/2023 @ \$4.370000 (System Price) - 30,500.000000 Units on hand		5,185.00		133,285.00 DF
31/05/2023	Revaluation - 30/05/2023 @ \$4.390000 (System Price) - 30,500.000000 Units on hand		610.00		133,895.00 DF
30/06/2023	Revaluation - 29/06/2023 @ \$4.320000 (System Price) - 30,500.000000 Units on hand			2,135.00	131,760.00 DF
30/06/2023	Revaluation - 30/06/2023 @ \$4.300000 (System) - 30,500.000000 Units on hand			610.00	131,150.00 DF
		30,500.00	16,470.00	2,745.00	131,150.00 DR
	king Corporation (WBC.AX)				
01/07/2022	Opening Balance	11,155.00			217,522.50 DF
31/12/2022	Revaluation - 30/12/2022 @ \$23.350000 (System Price) - 11,155.000000 Units on hand		42,946.75		260,469.25 DR
31/01/2023	Revaluation - 30/01/2023 @ \$23.750000 (System Price) - 11,155.000000 Units on hand		4,462.00		264,931.25 DF
28/02/2023	Revaluation - 27/02/2023 @ \$22.730000 (System Price) - 11,155.000000 Units on hand			11,378.10	253,553.15 DF
31/03/2023	Revaluation - 30/03/2023 @ \$21.690000 (System Price) - 11,155.000000 Units on hand			11,601.20	241,951.95 DF
30/04/2023	Revaluation - 28/04/2023 @ \$22.470000 (System Price) - 11,155.000000 Units on hand		8,700.90		250,652.85 DF
	Revaluation - 30/05/2023 @ \$21.110000			15,170.80	235,482.05 DR
31/05/2023	(System Price) - 11,155.000000 Units on hand				
31/05/2023 30/06/2023	(System Price) - 11,155.000000 Units on hand Revaluation - 29/06/2023 @ \$21.420000 (System Price) - 11,155.000000 Units on hand		3,458.05		238,940.10 DR
	Revaluation - 29/06/2023 @ \$21.420000		3,458.05	892.40	238,940.10 DR 238,047.70 DR

### As at 30 June 2023

Transaction Date	Description	Units	Debit	Credit	Balance \$
Wesfarmers L	imited (WES.AX)				
01/07/2022	Opening Balance	2,000.00			83,820.00 DR
31/12/2022	Revaluation - 30/12/2022 @ \$45.910000 (System Price) - 2,000.000000 Units on hand		8,000.00		91,820.00 DR
31/01/2023	Revaluation - 30/01/2023 @ \$49.470000 (System Price) - 2,000.000000 Units on hand		7,120.00		98,940.00 DR
28/02/2023	Revaluation - 27/02/2023 @ \$48.540000 (System Price) - 2,000.000000 Units on hand			1,860.00	97,080.00 DR
31/03/2023	Revaluation - 30/03/2023 @ \$49.760000 (System Price) - 2,000.000000 Units on hand		2,440.00		99,520.00 DR
30/04/2023	Revaluation - 28/04/2023 @ \$51.970000 (System Price) - 2,000.000000 Units on hand		4,420.00		103,940.00 DR
31/05/2023	Revaluation - 30/05/2023 @ \$49.300000 (System Price) - 2,000.000000 Units on hand			5,340.00	98,600.00 DR
30/06/2023	Revaluation - 29/06/2023 @ \$49.090000 (System Price) - 2,000.000000 Units on hand			420.00	98,180.00 DR
30/06/2023	Revaluation - 30/06/2023 @ \$49.340000 (Custom Firm) - 2,000.000000 Units on hand		500.00		98,680.00 DR
		2,000.00	22,480.00	7,620.00	98,680.00 DR
come Tax Pay	able/Refundable (85000)				
Income Tax P	ayable/Refundable (85000)				
01/07/2022	Opening Balance				22,990.25 DR
12/01/2023				22,990.25	0.00 DR
30/06/2023	Create Entries - Franking Credits Adjustment - 30/06/2023		25,491.16		25,491.16 DR
			25,491.16	22,990.25	25,491.16 DR

Total Debits: 1,230,984.66

Total Credits: 1,230,984.66

21/11/2023 14:28:46

## Self-managed superannuation 2023

#### Who should complete this annual return?

Only self-managed superannuation funds (SMSFs) can complete this annual return. All other funds must complete the *Fund income tax return* **2023** (NAT 71287).

- The Self-managed superannuation fund annual return instructions 2023 (NAT 71606) (the instructions) can assist you to complete this annual return.
- The SMSF annual return cannot be used to notify us of a change in fund membership. You must update fund details via ABR.gov.au or complete the Change of details for superannuation entities form (NAT 3036).

#### To complete this annual return

- Print clearly, using a BLACK pen only.
- Use BLOCK LETTERS and print one character per box.

To assist processing, write the fund's TFN at

the top of pages 3, 5, 7, 9 and 11.



Place  $|\mathcal{X}|$  in ALL applicable boxes.

Postal address for annual returns:

Australian Taxation Office GPO Box 9845 [insert the name and postcode of your capital city]

For example;

Australian Taxation Office GPO Box 9845 SYDNEY NSW 2001

## Section A: Fund information

#### 1 Tax file number (TFN)

O

The ATO is authorised by law to request your TFN. You are not obliged to quote your TFN but not quoting it could increase the chance of delay or error in processing your annual return. See the Privacy note in the Declaration.

#### 2 Name of self-managed superannuation fund (SMSF)

#### 3 Australian business number (ABN) (if applicable)

#### 4 Current postal address

Sub	burb/town			State/territory	Postcode
5	<b>Annual return status</b> Is this an amendment to the SMSF's 2023 return?	A No	Yes		
	Is this the first required return for a newly registered SMSF?	<b>B</b> No	Yes		

6 SMSF auditor Auditor's name		
Title: Mr Mrs Miss Ms Other Family name		
First given name	Other given names	
SMSF Auditor Number Auditor's	phone number	
Postal address		
Suburb/town		State/territory Postcode
Date audit was completed A /	th Year	
Was Part A of the audit report qualified?	<b>B</b> No Yes	
Was Part B of the audit report qualified?	C No Yes	
If Part B of the audit report was qualified, have the reported issues been rectified?	D No Yes	

#### 7 Electronic funds transfer (EFT)

We need your self-managed super fund's financial institution details to pay any super payments and tax refunds owing to you.

#### A Fund's financial institution account details

This account is used for super contributions and rollovers. Do not provide a tax agent account here. Fund BSB number Fund account number Fund account name

I would like my tax refunds made to this account. Go to C.

#### B Financial institution account details for tax refunds

This account is used for tax refunds. You can provide a tax agent account here.BSB numberAccount numberAccount nameAccount number

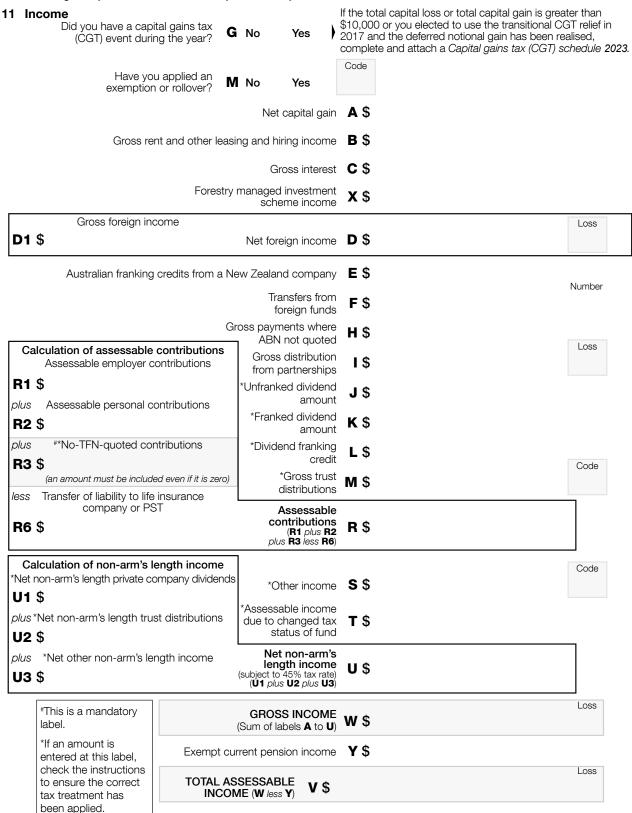
#### C Electronic service address alias

Provide the electronic service address alias (ESA) issued by your SMSF messaging provider. (For example, SMSFdataESAAlias). See instructions for more information.

8	Status	s of SMSF	Australian superannua	tion fund	A No	Yes	Fund benefit structure <b>B</b>	Code	
			ne fund trust deed allow accep vernment's Super Co-contribu Low Income Super A	ution and	C No	Yes			
9	Was tl No	he fund w Yes	ound up during the incor If yes, provide the date on which the fund was wound up	ne year? <sub>Day</sub>	Month	Year	Have all tax lodgment and payment obligations been met? <b>No</b>	es	
10	•		pension income tirement phase superannuatio	n income s	stream be	nefits to one	or more members in the income year?		
	To claim a tax exemption for current pension income, you must pay at least the minimum benefit payment under the law. Record exempt current pension income at Label <b>A</b> .								
	No Go to Section B: Income.								
	Yes	Yes Exempt current pension income amount <b>A</b> \$							
		Which method did you use to calculate your exempt current pension income?							
			Segregated assets metho	d <b>B</b>					
			Unsegregated assets metho	d C )	Was an a	ctuarial cert	ificate obtained? <b>D</b> Yes		
	Did the	fund have a	any other income that was ass	essable?					
	E Yes	Go to	Section B: Income.						
	No						, including no-TFN quoted contributions. t complete Section B: Income.)		
			itled to claim any tax offsets, y ion D: Income tax calculation a						

### Section B: Income

Do not complete this section if all superannuation interests in the SMSF were supporting superannuation income streams in the retirement phase for the entire year, there was no other income that was assessable, and you have not realised a deferred notional gain. If you are entitled to claim any tax offsets, you can record these at Section D: Income tax calculation statement.



OFFICIAL: Sensitive (when completed)

### Section C: Deductions and non-deductible expenses

#### 12 Deductions and non-deductible expenses

Under 'Deductions' list all expenses and allowances you are entitled to claim a deduction for. Under 'Non-deductible expenses', list all other expenses or normally allowable deductions that you cannot claim as a deduction (for example, all expenses related to exempt current pension income should be recorded in the 'Non-deductible expenses' column).

	DEDUCTIONS	NON-DEDUCTIBLE EXPENSES
Interest expenses within Australia	A1 \$	<b>A2</b> \$
Interest expenses overseas	B1 \$	<b>B2</b> \$
Capital works expenditure		D2 \$
Decline in value of depreciating assets		E2 \$
Insurance premiums – members	F1 \$	F2 \$
SMSF auditor fee	H1 \$	H2 \$
Investment expenses	l1 \$	12 \$
Management and administration expenses	J1 \$	<b>J2</b> \$
Forestry managed investment scheme expense	U1 \$	U2 \$ Code Code
Other amounts	L1 \$	L2 \$

Tax losses deducted **M1**\$

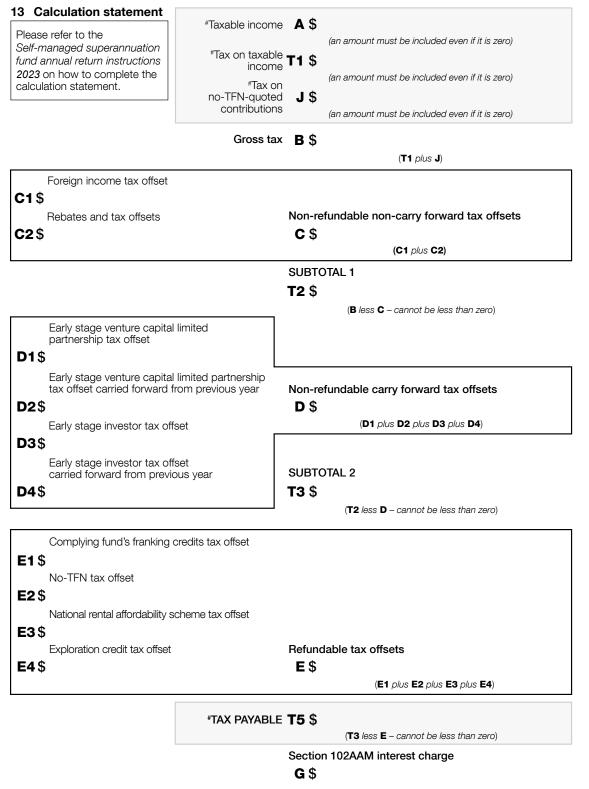
TOTAL DEDUCTIONS	TOTAL NON-DEDUCTIBLE EXPENSES
N \$	<b>Y</b> \$
(Total <b>A1</b> to <b>M1</b> )	(Total <b>A2</b> to <b>L2</b> )
*TAXABLE INCOME OR LOSS	LOSS TOTAL SMSF EXPENSES
_ <b>O</b> \$	Z\$
(TOTAL ASSESSABLE INCOME less TOTAL DEDUCTIONS)	(N plus Y)

<sup>#</sup>This is a mandatory label.

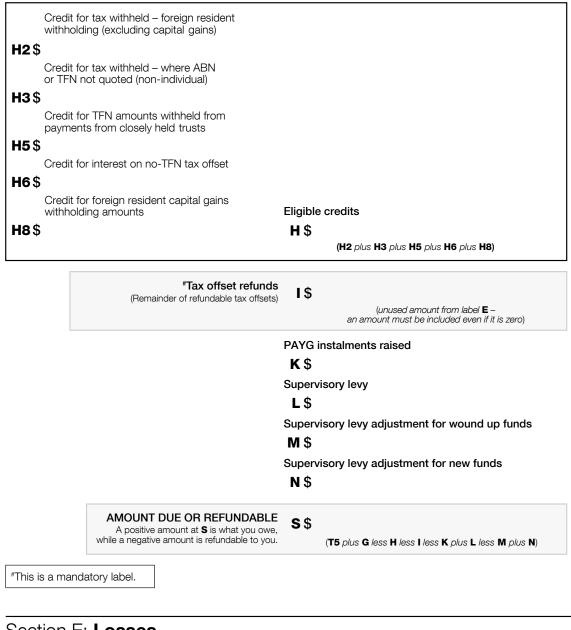
## Section D: Income tax calculation statement

#### #Important:

Section B label R3, Section C label O and Section D labels A,T1, J, T5 and I are mandatory. If you leave these labels blank, you will have specified a zero amount.



**OFFICIAL: Sensitive** (when completed)



## Section E: Losses

#### 14 Losses

If total loss is greater than \$100,000, complete and attach a Losses schedule 2023. Tax losses carried forward to later income years Net capital losses carried forward to later income years **V** \$

Section F	Member information	n		
MEMBER 1				
itle: Mr Mrs Family name	Miss Ms Other			
irst given name	Othe	r given n	ames	
<b>/lember's TFN</b> See the Privacy note in	the Declaration.		Day Mo Date of birth	onth Year
Contributions	OPENING ACCOUNT BALANCE	\$		]
Refer to instruction	ons for completing these labels.	Н\$	Proceeds from primary residence disposal	
C \$ CGT small bus D \$ Personal injury E \$ Spouse and ch F \$	al employer ibutions siness retirement exemption siness 15-year exemption amount	H1 I\$ J\$ K\$ L\$ T\$	Non-assessable foreign superannuation fur Transfer from reserve: assessable amount Transfer from reserve: non-assessable amo Contributions from non-complying funds and previously non-complying funds Any other contributions (including Super Co-contributions and Low Income Super Amounts)	nd amount
	TOTAL CONTRIBUTIONS	N \$	(Sum of labels <b>A</b> to <b>M</b> )	
Other transactions		0\$	Allocated earnings or losses	Loss
Accumulation <b>S1 \$</b>	phase account balance	Р\$	Inward rollovers and transfers	
	ase account balance	Q \$	Outward rollovers and transfers	
S2 \$	ase account balance	R1 \$	Lump Sum payments	Code
- CDBIS <b>S3 \$</b>		R2 \$	Income stream payments	Code
TRIS Count	CLOSING ACCOUNT BALANCE	<b>S</b> \$	(S1 plus S2 plus S3)	
	Accumulation phase value	X1 \$		
	Retirement phase value	X2 \$		
	Outstanding limited recourse borrowing arrangement amount	<b>Y</b> \$		

OFFICIAL: Sensitive (when completed)

5	Section H: Assets and liab	oilities		
5a	Australian managed investments	Listed trusts	<b>A</b> \$	5
		Unlisted trusts	в \$	6
		Insurance policy	<b>C</b> \$	5
	Othe	r managed investments	D \$	6
b	Australian direct investments	Cash and term deposits	E \$	8
	Limited recourse borrowing arrangements Australian residential real property	Debt securities	F \$	5
	J1 \$	Loans	G \$	5
	Australian non-residential real property	Listed shares	н \$	6
	J2 \$ Overseas real property	Unlisted shares	1 \$	6
	J3 \$	Limited recourse	JS	8
		orrowing arrangements		<b>y</b>
	J4 \$	Non-residential real property	κ \$	6
	Overseas shares	Residential		
	J5 \$	real property	LS	
	Other	Collectables and personal use assets	<b>M</b> \$	5
	J6 \$			•
	Property count	Other assets	0 1	<b>b</b>
	J7			
ic	Other investments	Crypto-Currency	N \$	6
5d	Overseas direct investments	Overseas shares	Р\$	5
	Overseas non-	residential real property	<b>Q</b> \$	5
	Overseas	residential real property	R\$	6
	Oversea	s managed investments	<b>S</b> \$	6
		Other overseas assets	т \$	5
	TOTAL AUSTRALIAN AND (Sum of labels		<b>U</b> \$	5

(known as in-house assets) at the end of the income year?

15f	Limited recourse borrowing arrangements If the fund had an LRBA were the LRBA borrowings from a licensed financial institution? Did the members or related parties of the			-	/es			
	fund use personal guarantees or other security for the LRBA?	в	No	١	/es			
16	LIABILITIES	_						
	Borrowings for limited recourse borrowing arrangements							
	V1 \$							
	Permissible temporary borrowings							
	V2 \$							
	Other borrowings							7
	V3 \$			Borrow	vings	V	\$	
	Total member clos total of all CLOSING ACCOUNT BALANCEs fr					w	\$	_
			Reser	ve acco	unts	X	\$	
			Ot	ther liabi	lities	Y	\$	
			τοτα	L LIABII	LITIES	z	\$	

### Section I: Taxation of financial arrangements

17 Taxation of financial arrangements (TOFA)

- Total TOFA gains H \$
- Total TOFA losses | \$

## Section J: Other information

#### Family trust election status

hily trust election status If the trust or fund has made, or is making, a family trust election, write the four-digit income year write 2023 specified of the election (for example, for the 2022-23 income year, write 2023).

> If revoking or varying a family trust election, print  ${\bf R}$  for revoke or print  ${\bf V}$  for variation, В and complete and attach the Family trust election, revocation or variation 2023.

#### Interposed entity election status

If the trust or fund has an existing election, write the earliest income year specified. If the trust or fund is making one or more elections this year, write the earliest income year being C specified and complete an Interposed entity election or revocation 2023 for each election.

> If revoking an interposed entity election, print **R**, and complete D and attach the Interposed entity election or revocation 2023.

### Section K: Declarations



Penalties may be imposed for false or misleading information in addition to penalties relating to any tax shortfalls.

#### Important

Before making this declaration check to ensure that all income has been disclosed and the annual return, all attached schedules and any additional documents are true and correct in every detail. If you leave labels blank, you will have specified a zero amount or the label was not applicable to you. If you are in doubt about any aspect of the annual return, place all the facts before the ATO.

#### Privacy

The ATO is authorised by the *Taxation Administration Act 1953* to request the provision of tax file numbers (TFNs). We will use the TFN to identify the entity in our records. It is not an offence not to provide the TFN. However if you do not provide the TFN, the processing of this form may be delayed.

Taxation law authorises the ATO to collect information and disclose it to other government agencies. For information about your privacy go to **ato.gov.au/privacy** 

#### TRUSTEE'S OR DIRECTOR'S DECLARATION:

I declare that, the current trustees and directors have authorised this annual return and it is documented as such in the SMSF's records. I have received a copy of the audit report and are aware of any matters raised therein. The information on this annual return, including any attached schedules and additional documentation is true and correct.

Authorised trustee's, director's or public officer's signature

	Day		Month		Year
Date		/		/	

Month

#### Preferred trustee or director contact details:

Title:	Mr	Mrs	Miss	Ms	Other
Family	name				

First given name

Other given names

Phone number Email address

Non-individual trustee name (if applicable)

ABN of non-	individual	trustee
-------------	------------	---------

Time taken to prepare and complete this annual return Hrs

The Commissioner of Taxation, as Registrar of the Australian Business Register, may use the ABN and business details which you provide on this annual return to maintain the integrity of the register. For further information, refer to the instructions.

#### TAX AGENT'S DECLARATION:

I declare that the Self-managed superannuation fund annual return 2023 has been prepared in accordance with information provided by the trustees, that the trustees have given me a declaration stating that the information provided to me is true and correct, and that the trustees have authorised me to lodge this annual return.

Tax agent's signature

		Date	Day		/	real
Tax agent's contact details						
Title: Mr Mrs Miss Ms Other Family name						
First given name	Other given names					
Tax agent's practice						
Tax agent's phone number	Reference number	-	Tax age	ent numb	er	

## Capital gains tax (CGT) schedule



#### When completing this form

Print clearly, using a black or dark blue pen only.



- Do not use correction fluid or covering stickers.
- Sign next to any corrections with your full signature (not initials).
- Use in conjunction with company, trust, fund income tax return or the self-managed superannuation fund annual return.
- Refer to the Guide to capital gains tax 2023 available on our website at ato.gov.au for instructions on how to complete this schedule.

#### Tax file number (TFN)

We are authorised by law to request your TFN. You do not have to quote your TFN. However, if you don't it could increase the chance of delay or error in processing your form.

#### Australian business number (ABN)

#### Taxpayer's name

#### 1 Current year capital gains and capital losses

		Capital gain	Capital loss	
Shares in companies listed on an Australian securities exchange	A \$	Capital gain	K \$	
Other shares	В\$		L \$	
Units in unit trusts listed on an Australian securities exchange	C \$		M\$	
Other units	D \$		N \$	
Real estate situated in Australia	E \$		O \$	
Other real estate	F \$		Р\$	
Amount of capital gains from a trust (including a managed fund)	G \$			
Collectables	Н\$		Q \$	
Other CGT assets and any other CGT events			R \$	
Amount of capital gain previously deferred under transitional CGT relief for superannuation funds	S \$		Add the amounts at labels <b>K</b> to <b>R</b> and the total in item <b>2</b> label <b>A – Total curre</b> <b>capital losses</b> .	
Total current year capital gains	J \$			

2	Capital losses	
	Total current year capital losses	A \$
	Total current year capital losses applied	В\$
	Total prior year net capital losses applied	C \$
	Total capital losses transferred in applied (only for transfers involving a foreign bank branch or permanent establishment of a foreign financial entity)	D \$
	Total capital losses applied	E \$
		Add amounts at <b>B</b> , <b>C</b> and <b>D</b> .
3	Unapplied net capital losses carried forward	
	Net capital losses from collectables carried forward to later income years	A \$
	Other net capital losses carried forward to later income years	в\$
		Add amounts at <b>A</b> and <b>B</b> and transfer the total to label <b>V</b> – <b>Net capital losses carried forward</b> <b>to later income years</b> on your tax return.
4	CGT discount	
	Total CGT discount applied	A \$
5	CGT concessions for small business	
-	Small business active asset reduction	A \$
	Small business retirement exemption	В\$
	Small business rollover	C \$
	Total small business concessions applied	D \$
6	Net capital gain	
	Net capital gain	A \$
		1.1 less 2E less 44 less 5D (cannot be less than

1J less 2E less 4A less 5D (cannot be less than zero). Transfer the amount at A to label A – Net capital gain on your tax return.

7	Earnout arrangements		
	Are you a party to an earnout arrangement? <b>A</b> Yes, as a buyer (Print $\overline{X}$ in the appropriate box.)	Yes, as a seller	No
	If you are a party to more than one earnout arrangement, copy and details requested here for each additional earnout arrangement.	d attach a separate sheet to this schedule p	providing the
	How many years does the earnout arrangement run for?	В	
	What year of that arrangement are you in?	C	
	If you are the seller, what is the total estimated capital proceeds from the earnout arrangement?	D \$	
	Amount of any capital gain or loss you made under your non-qualifying arrangement in the income year.	E \$	LOSS
	Request for amendment If you received or provided a financial benefit under a look-through wish to seek an amendment to that earlier income year, complete Income year earnout right created	the following:	year and you
	Amended net capital gain or capital losses carried forward	G \$	LOSS
8	Other CGT information required (if applicable)		CODE
	Small business 15 year exemption - exempt capital gains	A \$	/
	Capital gains disregarded by a foreign resident	в\$	
	Capital gains disregarded as a result of a scrip for scrip rollover	C \$	
	Capital gains disregarded as a result of an inter-company asset rollover	D \$	
	Capital gains disregarded by a demerging entity	E \$	

## **Taxpayer's declaration**

If the schedule is not lodged with the income tax return you are required to sign and date the schedule.

#### Important

Before making this declaration check to ensure that all the information required has been provided on this form and any attachments to this form, and that the information provided is true and correct in every detail. If you are in doubt about any aspect of the tax return, place all the facts before the ATO. The income tax law imposes heavy penalties for false or misleading statements.

#### Privacy

Taxation law authorises the ATO to collect information and disclose it to other government agencies. This includes personal information of the person authorised to sign the declaration. For information about your privacy go to ato.gov.au/privacy

I declare that the information on this form is true and correct.			
Signature			
	Date		
	Day	Month	Year
		/ /	
Contact name		, ,	
Daytime contact number (include area code)			

Cannot generate Detailed Purchase and Disposal report. ERROR - There is no data. Detailed Purchase and Disposal Report cannot be displayed.

Cannot generate PAYG Payment Summary (Income Stream) report. No documents have been previously prepared during the reporting period. Please prepare the documents from the PAYG Payment Summary screen.