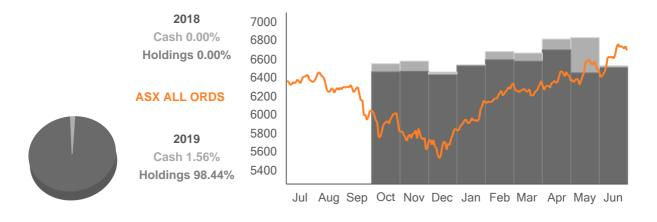
Financial Year Summary

01 Jul 2018 - 30 Jun 2019

Summary Information A/C 291359	+/-	
Holdings valuation at start of period		\$0.00
Holdings valuation at end of period	\$1,664,061.02	\$1,664,061.02
Cash Account balance at start of period		\$0.00
Cash Account balance at end of period	\$26,300.86	\$26,300.86
Portfolio (holdings plus cash) at start of period		\$0.00
Portfolio (holdings plus cash) at end of period	\$1,690,361.88	\$1,690,361.88
Total portfolio value		\$1,690,361.88
		004474
Cash Account interest		\$344.74
Deposits into Cash Account		\$100,000.00
Withdrawals from Cash Account		(\$605,000.00)
Net trade flows		\$530,956.12
Total brokerage		\$1,169.18
Information service fees		\$0.00
Estimated dividends and distributions		\$45,929.39
Estimated franking credits		\$18,575.02



While every effort has been made to provide you with an accurate statement, we give no warranty of accuracy or reliability and take no responsibility for any errors or omissions including negligence by any officers, employees or agents. We encourage you to confirm the information, holdings and valuations contained herein. Information contained in the report may only relate to the period since you commenced our service.

Generated: 7-Jul-2019 12:58 AM Third Party Platform Pty Ltd

ABN 74 121 227 905

AFSL 314341

Participant of the ASX Limited Group



Holdings valuation

01 Jul 2018 - 30 Jun 2019

Holdings valuation at 30 Jun 2019

\$1,664,061.02

Equities

ASX code	Description	Quantity	Price	Value	
ALU	ALTIUM LTD FPO	1,250	\$34.200	\$42,750.00	
ANZ	ANZ BANK FPO	7,093	\$28.210	\$200,093.53	
АРХ	APPEN FPO	17,229	\$27.990	\$482,239.71	
BBC	BNKBANKING FPO	35,000	\$0.640	\$22,400.00	
BOQ	BANK QLD FPO	3,500	\$9.530	\$33,355.00	
ССР	CREDITCORP FPO	1,037	\$26.520	\$27,501.24	
HUB	HUB24LTD FPO	2,500	\$11.880	\$29,700.00	
JIN	JUMBO INT FPO	5,000	\$20.150	\$100,750.00	
NAN	NANOSONICS FPO	6,000	\$5.620	\$33,720.00	
PME	PROMEDICUS FPO	15,626	\$25.290	\$395,181.54	
PPS	PRAEMIUM FPO	251,000	\$0.400	\$100,400.00	
SEN	SENETAS FPO	550,000	\$0.062	\$34,100.00	
SFR	SANDFIRE FPO	3,000	\$6.690	\$20,070.00	
WBC	WESTPAC FPO	5,000	\$28.360	\$141,800.00	
			Sub total	\$1,664,061.02	

While every effort has been made to provide you with an accurate statement, we give no warranty of accuracy or reliability and take no responsibility for any errors or omissions including negligence by any officers, employees or agents. We encourage you to confirm the information, holdings and valuations contained herein. Information contained in the report may only relate to the period since you commenced our service.

AFSL 314341



Holdings valuation (continued)

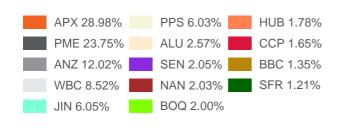
01 Jul 2018 - 30 Jun 2019

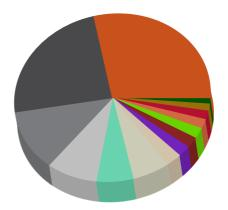
Holdings valuation at 1 Jul 2018

There were no holdings at 1 Jul 2018

Holdings valuation at 30 Jun 2019







While every effort has been made to provide you with an accurate statement, we give no warranty of accuracy or reliability and take no responsibility for any errors or omissions including negligence by any officers, employees or agents. We encourage you to confirm the information, holdings and valuations contained herein. Information contained in the report may only relate to the period since you commenced our service.

Generated: 7-Jul-2019 12:58 AM Third Party Platform Pty Ltd

ABN 74 121 227 905

AFSL 314341

Participant of the ASX Limited Group

3 of 18

>

\$0.00

\$1,664,061.02

Cash Account summary

01 Jul 2018 - 30 Jun 2019

Cash Account balance at start of period

Interest earned in the pe	riod	
31 Oct 2018		\$35.54
30 Nov 2018		\$45.90
31 Dec 2018		\$27.30
31 Jan 2019		\$2.06
28 Feb 2019		\$5.18
31 Mar 2019		\$35.03
30 Apr 2019		\$41.82
31 May 2019		\$92.69
30 Jun 2019		\$59.22
	Sub total	\$344.74

Client deposits into C	ash Account	
10 Oct 2018	BPay received	\$50,000.00
10 Oct 2018	Direct credit received	\$50,000.00
	Sub total	\$100,000.00
Client withdrawals fro	m Cash Account	
18 Dec 2018	Fund transfer	\$120,000.00
13 Jun 2019	Fund transfer	\$485,000.00
	Sub total	\$605,000.00
Net trade flows		\$530,956.12

Cash Account balance at end of period

While every effort has been made to provide you with an accurate statement, we give no warranty of accuracy or reliability and take no responsibility for any errors or omissions including negligence by any officers, employees or agents. We encourage you to confirm the information, holdings and valuations contained herein. Information contained in the report may only relate to the period since you commenced our service.



4 of 18

\$0.00

\$26,300.86

Transaction summary

01 Jul 2018 - 30 Jun 2019

Equities	6								
ALU		ALTIUM LI	MITED OR	DINARY					
Date	Туре	Action	Quantity	Unit price	Trade value	Brokerage	Other fees	GST	Total value
15/05/201	9 Buy	B4299213	1,250	\$32.1100	\$40,137.50	\$36.49	\$0.00	\$3.65	\$40,177.64
		Sub total	1,250						
ANZ		ANZ BANK			INARY				
Date	Туре	Action	Quantity	Unit price	Trade value	Brokerage	Other fees	GST	Total value
03/10/201	8 In	Transfer	6,882	\$28.3410	\$195,042.91	\$0.00	\$0.00	\$0.00	\$195,042.91
18/12/201	8 In	Transfer	211	\$26.0929	\$5,505.60	\$0.00	\$0.00	\$0.00	\$5,505.60
		Sub total	7,093						
ΑΡΧ		APPEN LIN		DINARY					
Date	Туре	Action	Quantity	Unit price	Trade value	Brokerage	Other fees	GST	Total value
03/10/201	8 In	Transfer	13,229	\$5.6378	\$74,581.88	\$0.00	\$0.00	\$0.00	\$74,581.88
10/10/201	8 Buy	B3936548	2,500	\$12.5900	\$31,475.00	\$22.89	\$0.00	\$2.29	\$31,500.18
05/04/201	9 Buy	B4233589	1,500	\$22.5600	\$33,840.00	\$24.61	\$0.00	\$2.46	\$33,867.07
		Sub total	17,229						
AVG		AUST VINT	AGE LTD	ORDINAF	RY				
Date	Туре	Action	Quantity	Unit price	Trade value	Brokerage	Other fees	GST	Total value
03/10/201	8 In	Transfer	50,000	\$0.4904	\$24,517.65	\$0.00	\$0.00	\$0.00	\$24,517.65
22/02/201	9 Sell	S4152376	(50,000)	\$0.4800	(\$24,000.00)	\$17.45	\$0.00	\$1.75	(\$23,980.80)
		Sub total	0						
BBC		BNK BANK	CORP LT	D ORDIN	ARY				
Date	Туре	Action	Quantity	Unit price	Trade value	Brokerage	Other fees	GST	Total value

While every effort has been made to provide you with an accurate statement, we give no warranty of accuracy or reliability and take no responsibility for any errors or omissions including negligence by any officers, employees or agents. We encourage you to confirm the information, holdings and valuations contained herein. Information contained in the report may only relate to the period since you commenced our service.

Generated: 7-Jul-2019 12:58 AM

B4299080

Third Party Platform Pty Ltd

15/05/2019 Buy

ABN 74 121 227 905

15,000

\$0.6450

AFSL 314341

\$9,675.00

\$0.00 \$1.36

\$13.64



\$9,690.00

01 Jul 2018 - 30 Jun 2019

22/05/2019 Buy	B4315078	20,000	\$0.8050	\$16,100.00	\$11.82	\$0.00	\$1.18	\$16,113.00
	Sub total	35,000						
BHP	BHP GROU	JP LIMITEI	D ORDINA	RY				
Date Type	Action	Quantity	Unit price	Trade value	Brokerage	Other fees	GST	Total value
03/10/2018 In	Transfer	1,000	\$33.3967	\$33,396.70	\$0.00	\$0.00	\$0.00	\$33,396.70
22/02/2019 Sell	S4152217	(1,000)	\$37.8200	(\$37,820.00)	\$27.51	\$0.00	\$2.75	(\$37,789.74
	Sub total	0						
BOQ	BANK OF	QUEENSL	AND. ORD	DINARY				
Date Type	Action	Quantity	Unit price	Trade value	Brokerage	Other fees	GST	Total value
03/10/2018 In	Transfer	14,000	\$10.6969	\$149,756.95	\$0.00	\$0.00	\$0.00	\$149,756.9
05/04/2019 Sell	S4233316	(3,000)	\$9.5000	(\$28,500.00)	\$20.73	\$0.00	\$2.07	(\$28,477.20
22/05/2019 Sell	S4313425	(4,000)	\$9.1200	(\$36,480.00)	\$33.16	\$0.00	\$3.32	(\$36,443.52
22/05/2019 Sell	S4314559	(3,500)	\$9.1400	(\$31,990.00)	\$29.08	\$0.00	\$2.91	(\$31,958.01
	Sub total	3,500						
СВА	COMMON	VEALTH B	ANK. OR	DINARY				
Date Type	Action	Quantity	Unit price	Trade value	Brokerage	Other fees	GST	Total value
03/10/2018 In	Transfer	2,000	\$74.4727	\$148,945.49	\$0.00	\$0.00	\$0.00	\$148,945.4
05/04/2019 Sell	S4233342	(400)	\$71.0100	(\$28,404.00)	\$20.65	\$0.00	\$2.07	(\$28,381.28
05/04/2019 Sell	S4233458	(400)	\$71.0800	(\$28,432.00)	\$20.68	\$0.00	\$2.07	(\$28,409.25
03/05/2019 Sell	S4277285	(200)	\$75.0200	(\$15,004.00)	\$22.73	\$0.00	\$2.27	(\$14,979.00

While every effort has been made to provide you with an accurate statement, we give no warranty of accuracy or reliability and take no responsibility for any errors or omissions including negligence by any officers, employees or agents. We encourage you to confirm the information, holdings and valuations contained herein. Information contained in the report may only relate to the period since you commenced our service.

S4277364

S4277384

03/05/2019 Sell

03/05/2019 Sell

(400) \$75.1200

(600) \$75.1000

(\$30,048.00)

(\$45,060.00)

\$27.32

\$40.96

\$0.00 \$2.73

\$0.00 \$4.10



(\$30,017.95)

(\$45,014.94)

01 Jul 2018 - 30 Jun 2019

HUB		HUB24 LTC	ORDINA	RY					
		Sub total	0						
02/11/2018	Sell	S3985375	(22,402)	\$2.4500	(\$54,884.90)	\$39.91	\$0.00	\$3.99	(\$54,841.00)
09/10/2018	Sell	S3935833	(7,098)	\$2.7200	(\$19,306.56)	\$14.05	\$0.00	\$1.40	(\$19,291.11)
03/10/2018	In	Transfer	29,500	\$3.5499	\$104,723.08	\$0.00	\$0.00	\$0.00	\$104,723.08
Date	Туре	Action	Quantity	Unit price	Trade value	Brokerage	Other fees	GST	Total value
ECX		ECLIPX GR		ORDINAR	RY				
	1	Sub total	0						
22/01/2019	Sell	S4095427	(10,000)	\$1.3000	(\$13,000.00)	\$13.64	\$0.00	\$1.36	(\$12,985.00)
03/10/2018	In	Transfer	10,000	\$2.5334	\$25,333.59	\$0.00	\$0.00	\$0.00	\$25,333.59
Date	Туре	Action	Quantity		Trade value	Brokerage	Other fees	GST	Total value
CL1		CLASS LIN		INARY					
	-	Sub total	0						
15/05/2019	Sell	S4298798	(1,000)	\$45.2900	(\$45,290.00)	\$41.17	\$0.00	\$4.12	(\$45,244.71)
03/10/2018	In	Transfer	1,000	\$49.2241	\$49,224.09	\$0.00	\$0.00	\$0.00	\$49,224.09
Date	Туре	Action	Quantity	Unit price	Trade value	Brokerage	Other fees	GST	Total value
CIM		CIMIC GRC	UP LTD O	RDINARY	,				
		Sub total	1,037						
03/10/2018	In	Transfer	1,037	\$17.8563	\$18,517.02	\$0.00	\$0.00	\$0.00	\$18,517.02
Date	Туре	Action	Quantity	Unit price	Trade value	Brokerage	Other fees	GST	Total value
ССР		CREDIT CO	ORP GROU	IP ORDIN	ARY				

While every effort has been made to provide you with an accurate statement, we give no warranty of accuracy or reliability and take no responsibility for any errors or omissions including negligence by any officers, employees or agents. We encourage you to confirm the information, holdings and valuations contained herein. Information contained in the report may only relate to the period since you commenced our service.

Generated: 7-Jul-2019 12:58 AM

Third Party Platform Pty Ltd

ABN 74 121 227 905



01 Jul 2018 - 30 Jun 2019

								-	
26/02/201	9 Buy	B4160306	2,500	\$12.2700	\$30,675.00	\$22.31	\$0.00	\$2.23	\$30,699.54
	-	Sub total	2,500						
JIN		JUMBO IN	TERACTIV	E ORDIN/	ARY				
Date	Туре	Action	Quantity	Unit price	Trade value	Brokerage	Other fees	GST	Total value
03/10/201	8 In	Transfer	5,000	\$4.8854	\$24,426.84	\$0.00	\$0.00	\$0.00	\$24,426.84
		Sub total	5,000						
NAB		NATIONAL	. AUST. BA	NK ORDI	NARY				
Date	Туре	Action	Quantity	Unit price	Trade value	Brokerage	Other fees	GST	Total value
03/10/201	8 In	Transfer	1,200	\$33.2897	\$39,947.63	\$0.00	\$0.00	\$0.00	\$39,947.63
22/02/201	9 Sell	S4152228	(1,200)	\$24.8800	(\$29,856.00)	\$21.71	\$0.00	\$2.17	(\$29,832.12)
		Sub total	0						
NAN		NANOSON	ICS LIMIT	ED ORDIN	IARY				
Date	Туре	Action	Quantity	Unit price	Trade value	Brokerage	Other fees	GST	Total value
15/05/201	9 Buy	B4299061	6,000	\$4.7700	\$28,620.00	\$26.02	\$0.00	\$2.60	\$28,648.62
		Sub total	6,000						
OVH		ONEVUE H	IOLDINGS	LTD ORD	INARY				
Date	Туре	Action	Quantity	Unit price	Trade value	Brokerage	Other fees	GST	Total value
03/10/201	8 In	Transfer	21,000	\$0.8998	\$18,896.01	\$0.00	\$0.00	\$0.00	\$18,896.01
09/10/201	8 Sell	S3934718	(21,000)	\$0.6500	(\$13,650.00)	\$13.64	\$0.00	\$1.36	(\$13,635.00)
		Sub total	0						
PME		PRO MEDI	CUS LIMIT	ED ORDII	NARY				
Date	Туре	Action	Quantity	Unit price	Trade value	Brokerage	Other fees	GST	Total value
03/10/201	8 In	Transfer	17,626	\$0.7392	\$13,028.74	\$0.00	\$0.00	\$0.00	\$13,028.74

While every effort has been made to provide you with an accurate statement, we give no warranty of accuracy or reliability and take no responsibility for any errors or omissions including negligence by any officers, employees or agents. We encourage you to confirm the information, holdings and valuations contained herein. Information contained in the report may only relate to the period since you commenced our service.

Generated: 7-Jul-2019 12:58 AM

Third Party Platform Pty Ltd

ABN 74 121 227 905

AFSL 314341

8 of 18

01 Jul 2018 - 30 Jun 2019

26/02/2019	Sell	S4159523	(2,000)	\$13.2800	(\$26,560.00)	\$19.32	\$0.00	\$1.93	(\$26,538.75
	- 1	Sub total	15,626						
PPS		PRAEMIUN	I LIMITED	ORDINAF	RY				
Date	Туре	Action	Quantity	Unit price	Trade value	Brokerage	Other fees	GST	Total value
03/10/2018	In	Transfer	150,000	\$0.8140	\$122,104.92	\$0.00	\$0.00	\$0.00	\$122,104.9
04/01/2019	Buy	B4072197	41,000	\$0.6400	\$26,240.00	\$19.08	\$0.00	\$1.91	\$26,260.9
08/04/2019	Buy	B4236119	60,000	\$0.4750	\$28,500.00	\$25.91	\$0.00	\$2.59	\$28,528.5
		Sub total	251,000						
RIO		RIO TINTO		ORDINAR	Y				
Date	Туре	Action	Quantity	Unit price	Trade value	Brokerage	Other fees	GST	Total valu
03/10/2018	In	Transfer	1,000	\$77.1047	\$77,104.72	\$0.00	\$0.00	\$0.00	\$77,104.7
09/10/2018	Sell	S3934562	(1,000)	\$78.1900	(\$78,190.00)	\$56.86	\$0.00	\$5.69	(\$78,127.45
		Sub total	0						
RRL		REGIS RES	OURCES	ORDINAF	RY				
Date	Туре	Action	Quantity	Unit price	Trade value	Brokerage	Other fees	GST	Total valu
03/10/2018	In	Transfer	5,000	\$5.0055	\$25,027.50	\$0.00	\$0.00	\$0.00	\$25,027.5
09/10/2018	Sell	S3934544	(5,000)	\$3.7900	(\$18,950.00)	\$13.78	\$0.00	\$1.38	(\$18,934.84
		Sub total	0						
SDA		SPEEDCAS	ST INT LTE	O ORDINA	RY				
Date	Туре	Action	Quantity	Unit price	Trade value	Brokerage	Other fees	GST	Total valu
03/10/2018	In	Transfer	4,000	\$6.0735	\$24,294.04	\$0.00	\$0.00	\$0.00	\$24,294.0
05/04/2019	Sell	S4233037	(4,000)	\$3.7600	(\$15,040.00)	\$13.64	\$0.00	\$1.36	(\$15,025.00
		Sub total	0						

While every effort has been made to provide you with an accurate statement, we give no warranty of accuracy or reliability and take no responsibility for any errors or omissions including negligence by any officers, employees or agents. We encourage you to confirm the information, holdings and valuations contained herein. Information contained in the report may only relate to the period since you commenced our service.

Generated: 7-Jul-2019 12:58 AM Third Party Platform Pty Ltd



01 Jul 2018 - 30 Jun 2019

0.51/	0000							
SEK	SEEK LIMI			Trada value	Brokorono	Other (cos	COT	Tetel velue
Date Type	Action			Trade value	Brokerage		GST	Total value
03/10/2018 In	Transfer	1,000	\$12.2800	\$12,279.95	\$0.00	\$0.00	\$0.00	\$12,279.95
22/02/2019 Sell	S4152395	(1,000)	\$17.0000	(\$17,000.00)	\$13.64	\$0.00	\$1.36	(\$16,985.00)
	Sub total	0						
SEN	SENETAS	CORPORA	TION OR	DINARY				
Date Type	Action	Quantity	Unit price	Trade value	Brokerage	Other fees	GST	Total value
03/10/2018 In	Transfer	550,000	\$0.1141	\$62,746.58	\$0.00	\$0.00	\$0.00	\$62,746.58
	Sub total	550,000						
SFR	SANDFIRE	RESOUR		INARY				
Date Type	Action	Quantity	Unit price	Trade value	Brokerage	Other fees	GST	Total value
03/10/2018 In	Transfer	3,000	\$9.6347	\$28,903.96	\$0.00	\$0.00	\$0.00	\$28,903.96
	Sub total	3,000						
TNE	TECHNOLO	OGY ONE	ORDINAR	Y				
Date Type	Action	Quantity	Unit price	Trade value	Brokerage	Other fees	GST	Total value
23/11/2018 Buy	B4019572	5,000	\$5.4500	\$27,250.00	\$19.82	\$0.00	\$1.98	\$27,271.80
28/06/2019 Sell	S4394091	(5,000)	\$8.0000	(\$40,000.00)	\$36.36	\$0.00	\$3.64	(\$39,960.00)
	Sub total	0						
WBC	WESTPAC	BANKING	CORP O	RDINARY				
Date Type	Action	Quantity	Unit price	Trade value	Brokerage	Other fees	GST	Total value
03/10/2018 In	Transfer	2,000	\$29.7562	\$59,512.30	\$0.00	\$0.00	\$0.00	\$59,512.30
24/10/2018 Buy	B3965584	3,000	\$26.5600	\$79,680.00	\$57.95	\$0.00	\$5.79	\$79,743.74
	Sub total	5,000						



01 Jul 2018 - 30 Jun 2019

WPL		WOODSIDE PETROLEUM ORDINARY							
Date	Туре	Action	Quantity	Unit price	Trade value	Brokerage	Other fees	GST	Total value
03/10/2018	In	Transfer	6,667	\$37.3489	\$249,005.00	\$0.00	\$0.00	\$0.00	\$249,005.00
17/05/2019	Sell	S4303229	(6,667)	\$37.0200	(\$246,812.34)	\$224.37	\$0.00	\$22.44	(\$246,565.53)
		Sub total	0						

Please note that the Transaction Date listed of any Off Market Transfers (Transfer) may not necessarily match the Date of Purchase listed on the Off Market transfer form.



Brokerage & information services

01 Jul 2018 - 30 Jun 2019

October 2018	Amount	GST	Total
Brokerage and trail fees	\$179.17	\$17.91	\$197.08
Information services	\$0.00	\$0.00	\$0.00
	\$179.17	\$17.91	\$197.08

November 2018	Amount	GST	Total
Brokerage and trail fees	\$59.73	\$5.97	\$65.70
Information services	\$0.00	\$0.00	\$0.00
	\$59.73	\$5.97	\$65.70

January 2019	Amount	GST	Total
Brokerage and trail fees	\$32.72	\$3.27	\$35.99
Information services	\$0.00	\$0.00	\$0.00
	\$32.72	\$3.27	\$35.99

February 2019	Amount	GST	Total
Brokerage and trail fees	\$121.94	\$12.19	\$134.13
Information services	\$0.00	\$0.00	\$0.00
	\$121.94	\$12.19	\$134.13

April 2019	Amount	GST	Total
Brokerage and trail fees	\$126.22	\$12.62	\$138.84
Information services	\$0.00	\$0.00	\$0.00
	\$126.22	\$12.62	\$138.84



Brokerage & information services (continued)

01 Jul 2018 - 30 Jun 2019

May 2019	Amount	GST	Total
Brokerage and trail fees	\$506.76	\$50.68	\$557.44
Information services	\$0.00	\$0.00	\$0.00
	\$506.76	\$50.68	\$557.44

June 2019	Amount	GST	Total
Brokerage and trail fees	\$36.36	\$3.64	\$40.00
Information services	\$0.00	\$0.00	\$0.00
	\$36.36	\$3.64	\$40.00

Brokerage total	\$1,062.90	\$106.28	\$1,169.18
Information services total	\$0.00	\$0.00	\$0.00



Estimated dividends & distributions

01 Jul 2018 - 30 Jun 2019

ANZ	ANZ BANKING GRP LTD ORDINARY								
Ex div. date	Payment date	Туре	Div. amount	Franking %	Balance	Franking credit	Est. dividend		
12/11/2018	18/12/2018	Final	\$0.80	100.00%	6,882	\$2,359.54	\$5,505.60		
			Estim	ated sub total		\$2,359.54	\$5,505.60		

APX APPEN LIMITED ORDINARY

Ex div. date	Payment date	Туре	Div. amount	Franking %	Balance	Franking credit	Est. dividend
28/02/2019	25/03/2019	Final	\$0.04	73.00%	15,729	\$196.84	\$629.16
			Estim	Estimated sub total			\$629.16

AVG AUST VINTAGE LTD ORDINARY

Ex div. date	Payment date	Туре	Div. amount	Franking %	Balance	Franking credit	Est. dividend
18/10/2018	09/11/2018	Final	\$0.015	100.00%	50,000	\$321.43	\$750.00
			Estim	ated sub total	\$321.43	\$750.00	

BHP BHP GROUP LIMITED ORDINARY

Ex div. date	Payment date	Туре	Div. amount	Franking %	Balance	Franking credit	Est. dividend
10/01/2019	30/01/2019	Interim	\$1.412742	100.00%	1,000	\$605.46	\$1,412.74
			Estim	\$605.46	\$1,412.74		

While every effort has been made to provide you with an accurate statement, we give no warranty of accuracy or reliability and take no responsibility for any errors or omissions including negligence by any officers, employees or agents. We encourage you to confirm the information, holdings and valuations contained herein. Information contained in the report may only relate to the period since you commenced our service.



01 Jul 2018 - 30 Jun 2019

BOQ	BANK OF QUEENSLAND. ORDINARY							
Ex div. date	Payment date	Туре	Div. amount	Franking %	Balance	Franking credit	Est. dividend	
24/10/2018	14/11/2018	Final	\$0.38	100.00%	14,000	\$2,280.00	\$5,320.00	
01/05/2019	22/05/2019	Interim	\$0.34	100.00%	11,000	\$1,602.86	\$3,740.00	
			Estim	Estimated sub total			\$9,060.00	

CBA COMMONWEALTH BANK, ORDINARY Ex div. date **Payment date** Туре Div. amount Franking % Balance **Franking credit** Est. dividend 13/02/2019 28/03/2019 Interim \$2.00 100.00% 2,000 \$4,000.00 \$1,714.29 Estimated sub total \$1,714.29 \$4,000.00

CCP CREDIT CORP GROUP ORDINARY

Ex div. date	Payment date	Туре	Div. amount	Franking %	Balance	Franking credit	Est. dividend
04/03/2019	15/03/2019	Interim	\$0.36	100.00%	1,037	\$159.99	\$373.32
			Estim	ated sub total		\$159.99	\$373.32

HUB HUB24 LTD ORDINARY

Ex div. date	Payment date	Туре	Div. amount	Franking %	Balance	Franking credit	Est. dividend
13/03/2019	11/04/2019	Interim	\$0.02	0.00%	2,500	\$0.00	\$50.00
			Estim	ated sub total		\$0.00	\$50.00

While every effort has been made to provide you with an accurate statement, we give no warranty of accuracy or reliability and take no responsibility for any errors or omissions including negligence by any officers, employees or agents. We encourage you to confirm the information, holdings and valuations contained herein. Information contained in the report may only relate to the period since you commenced our service.

15 of 18

01 Jul 2018 - 30 Jun 2019

JIN	JUMBO INTERACTIVE ORDINARY									
Ex div. date	Payment date	Туре	Div. amount	Franking %	Balance	Franking credit	Est. dividend			
07/03/2019	22/03/2019	Interim	\$0.15	100.00%	5,000	\$321.43	\$750.00			
14/05/2019	22/05/2019	Interim	\$0.08	100.00%	5,000	\$171.43	\$400.00			
			Estim	ated sub total		\$492.86	\$1,150.00			

NAB	NATIONAL A	NATIONAL AUST. BANK ORDINARY									
Ex div. date	Payment date	Туре	Div. amount	Franking %	Balance	Franking credit	Est. dividend				
08/11/2018	14/12/2018	Final	\$0.99	100.00%	1,200	\$509.14	\$1,188.00				
			Estim	ated sub total		\$509.14	\$1,188.00				

PME	PRO MEDIC	PRO MEDICUS LIMITED ORDINARY									
Ex div. date	Payment date	Туре	Div. amount	Franking %	Balance	Franking credit	Est. dividend				
07/03/2019	22/03/2019	Interim	\$0.035	100.00%	15,626	\$234.39	\$546.91				
12/03/2019	17/05/2019	Final	\$0.025	100.00%	15,626	\$167.42	\$390.65				
			Estim	ated sub total		\$401.81	\$937.56				

SDA SPEEDCAST INT LTD ORDINARY

Ex div. date	Payment date	Туре	Div. amount	Franking %	Balance	Franking credit	Est. dividend
07/03/2019	23/05/2019	Final	\$0.048	0.00%	4,000	\$0.00	\$192.00
			Estim	ated sub total		\$0.00	\$192.00

While every effort has been made to provide you with an accurate statement, we give no warranty of accuracy or reliability and take no responsibility for any errors or omissions including negligence by any officers, employees or agents. We encourage you to confirm the information, holdings and valuations contained herein. Information contained in the report may only relate to the period since you commenced our service.



01 Jul 2018 - 30 Jun 2019

SEN SENETAS CORPORATION ORDINARY Div. amount Ex div. date Franking % **Balance** Franking credit Est. dividend **Payment date** Туре \$2,034.45 13/12/2018 04/01/2019 **Final** \$0.003699 0.00% 550,000 \$0.00 Estimated sub total \$0.00 \$2,034.45

SFR SANDFIRE RESOURCES ORDINARY

Ex div. date	Payment date	Туре	Div. amount	Franking %	Balance	Franking credit	Est. dividend
04/03/2019	19/03/2019	Interim	\$0.07	100.00%	3,000	\$90.00	\$210.00
			Estim	ated sub total		\$90.00	\$210.00

TNE TECHNOLOGY ONE ORDINARY

Ex div. date	Payment date	Туре	Div. amount	Franking %	Balance	Franking credit	Est. dividend
29/11/2018	14/12/2018	Final	\$0.0816	75.00%	5,000	\$131.14	\$408.00
30/05/2019	14/06/2019	Interim	\$0.0315	75.00%	5,000	\$50.63	\$157.50
			Estim	ated sub total		\$181.77	\$565.50

WBC WESTPAC BANKING CORP ORDINARY

Ex div. date	Payment date	Туре	Div. amount	Franking %	Balance	Franking credit	Est. dividend
13/11/2018	20/12/2018	Final	\$0.94	100.00%	5,000	\$2,014.29	\$4,700.00
16/05/2019	24/06/2019	Interim	\$0.94	100.00%	5,000	\$2,014.29	\$4,700.00
			Estim	ated sub total		\$4,028.58	\$9,400.00

While every effort has been made to provide you with an accurate statement, we give no warranty of accuracy or reliability and take no responsibility for any errors or omissions including negligence by any officers, employees or agents. We encourage you to confirm the information, holdings and valuations contained herein. Information contained in the report may only relate to the period since you commenced our service.



01 Jul 2018 - 30 Jun 2019

WPL WOODSIDE PETROLEUM ORDINARY									
Ex div. date	Payment date	Туре	Div. amount	Franking %	Balance	Franking credit	Est. dividend		
22/02/2019	20/03/2019	Final	\$1.270595	100.00%	6,667	\$3,630.45	\$8,471.06		
			Estim	ated sub total		\$3,630.45	\$8,471.06		
				stimated total		\$18,575.02	\$45,929.39		

The information presented in this report is a general estimation and is intended as a guide for indicative purposes only. It is an extrapolation of our understanding of your holdings against publicly available dividend entitlement and payment information. It should not be considered a replacement for your own records. We encourage you to confirm the information and holdings represented here.

While every effort has been made to provide you with an accurate statement, we give no warranty of accuracy or reliability and take no responsibility for any errors or omissions including negligence by any officers, employees or agents. We encourage you to confirm the information, holdings and valuations contained herein. Information contained in the report may only relate to the period since you commenced our service.

