Financial Year Summary

1 JULY 2021 - 30 JUNE 2022



Portfolio Valuation	Account Number	Account Name	Value as at 30 June 2022
Shares	4531067	MS CONNIE CHING YIN HANSEN + MR JOHN VALDEMAR HANSEN <hansen a="" c="" fam="" sf=""></hansen>	\$91,481.36
CDIA	30212850	MS CONNIE CHING YIN HANSEN + MR JOHN VALDEMAR HANSEN <hansen a="" c="" fam="" sf=""></hansen>	\$15,814.55
TOTAL PORTFOLIO VAL	UE		\$107,295.91

Estimated Interest & Dividends

Est. Franked Dividends

\$1,450.46

\$198.53 \$621.62

\$0.00

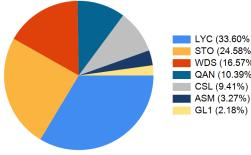
\$2.67

\$1,651.66

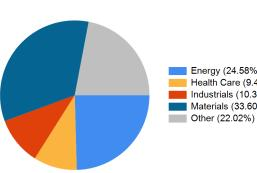
2021-2022 Financial Year

Allocation as at 30 June 2022

Shares in your portfolio



Sectors in your portfolio





	Est. Unfranked Dividends
	Est. Franking Credits
LYC (33.60%)	Est. Interest Received from Interest Rate Securities
STO (24.58%) WDS (16.57%) QAN (10.39%)	Interest Received from Cash Account(s)
CSL (9.41%) ASM (3.27%)	TOTAL INCOME
GL1 (2.18%)	
	Fees & Charges

Fees & Charges	2021-2022 Financial Year
Total Brokerage (inc. GST)	\$219.55
Total Subscriptions (inc. GST)	\$0.00
Other Fees (inc. GST)	\$0.00
TOTAL FEES & CHARGES	\$219.55

Financial Year Summary



1 JULY 2021 - 30 JUNE 2022

This statement only provides information for CDIA accounts that have been designated as the settlement account for your Commonwealth Securities Limited Share Trading account as at 30 June. Please refer to NetBank for interest income from all other CBA accounts.

The interest shown is net of any non-resident or TFN withholding tax (if applicable). Please refer to Netbank for bank fees paid on your designated CDIA settlement account in the financial year.

The total brokerage outlined does not include any rebates you may have received over the financial year. Refer to your transaction statement records for this information. This report only includes an estimate of dividends paid for holdings held with Commonwealth Securities Limited as at the ex-dividend date. For instance, any dividends paid prior to holdings being transferred to Commonwealth Securities Limited are not included.

This statement is an estimated summary document only and it is not intended to replace any document which contains information that may be required for taxation purposes. You should therefore refer to your CHESS statements, dividend statements, confirmation contract notes and other investment or bank account statements for your records in this regard. This statement may not include information on accounts which have been closed, switched product type, transferred Holder Identification Number (HIN), or switched Participant Identification Number (PID) during the financial year.

This statement is issued by Commonwealth Securities Limited ABN 60 067 254 399 AFSL 238814, a market participant of ASX and Cboe Australia Pty Ltd (formerly Chi-X Australia Pty Limited), a clearing participant of ASX Clear Pty Limited and a settlement participant of ASX Settlement Pty Limited. Commonwealth Securities Limited is a wholly owned but non-guaranteed subsidiary of the Commonwealth Bank of Australia ABN 48 123 123 124 AFSL 234945 ("CBA"). Information contained in this statement is believed to be accurate at the time the statement is generated. CBA and its subsidiaries do not accept any liability for any action taken in reliance on this statement. This document contains general information only and does not take into account your individual objectives, financial and taxation situations or needs. Before acting on the information, consider the appropriateness of your own objectives, needs, financial and taxation situation and, if necessary, seek appropriate independent financial and taxation advice. CBA is not a registered tax (financial) adviser under the Tax Agent Services Act 2009. If there are any errors in this statement, please contact us.

Address: Commonwealth Securities Limited, Locked Bag 22, Australia Square NSW 1215 | Phone: 13 15 19 | Website: www.commsec.com.au

If you are not satisfied with the service or advice you receive from us, you are entitled to complain. We have established procedures to ensure that all enquiries and complaints are properly dealt with. Please refer to our Financial Services Guide for more information. If an issue has not been resolved to your satisfaction, you can lodge a complaint with the Australian Financial Complaints Authority. AFCA provides fair and independent financial services complaint resolution that is free to consumers. Website: www.afca.org.au, Telephone: 1800 931 678 (free call), Email: info@afca.org.au, In writing to: Australian Financial Complaints Authority, GPO Box 3, Melbourne VIC 3001.

Portfolio Valuation



30 JUNE 2022

SHARES - 4531067 - HIN 104089071

MS CONNIE CHING YIN HANSEN + MR JOHN VALDEMAR HANSEN <HANSEN FAM SF A/C>

Portfolio	Units	Unit Price	Portfolio Value	% of Portfolio
ASM - AUSSTRATMATERIALS FPO (ORDINARY FULLY PAID)	868	\$3.4500	\$2,994.60	2.79%
CSL - CSL LIMITED FPO (ORDINARY FULLY PAID)	32	\$269.0600	\$8,609.92	8.02%
GL1 - GLOBALLITH FPO (ORDINARY FULLY PAID)	1,725	\$1.1550	\$1,992.38	1.86%
LYC - LYNAS RARE EARTHS FPO (ORDINARY FULLY PAID)	3,521	\$8.7300	\$30,738.33	28.65%
QAN - QANTAS AIRWAYS FPO (ORDINARY FULLY PAID)	2,127	\$4.4700	\$9,507.69	8.86%
STO - SANTOS LTD FPO (ORDINARY FULLY PAID)	3,030	\$7.4200	\$22,482.60	20.95%
WDS - WOODSIDE ENERGY FPO (ORDINARY FULLY PAID)	476	\$31.8400	\$15,155.84	14.13%
		Sub Total	\$91,481.36	85.26%

Cash Accounts		Portfolio Value	% of Portfolio
CDIA - 06716730212850		\$15,814.55	14.74%
	TOTAL	\$107,295.91	100.00%

Portfolio Valuation



30 JUNE 2022

This statement only provides information for CDIA accounts that have been designated as the settlement account for your Commonwealth Securities Limited Share Trading account as at 30 June. Please refer to NetBank for interest income from all other CBA accounts.

The interest shown is net of any non-resident or TFN withholding tax (if applicable). Please refer to Netbank for bank fees paid on your designated CDIA settlement account in the financial year.

The total brokerage outlined does not include any rebates you may have received over the financial year. Refer to your transaction statement records for this information. This report only includes an estimate of dividends paid for holdings held with Commonwealth Securities Limited as at the ex-dividend date. For instance, any dividends paid prior to holdings being transferred to Commonwealth Securities Limited are not included.

This statement is an estimated summary document only and it is not intended to replace any document which contains information that may be required for taxation purposes. You should therefore refer to your CHESS statements, dividend statements, confirmation contract notes and other investment or bank account statements for your records in this regard. This statement may not include information on accounts which have been closed, switched product type, transferred Holder Identification Number (HIN), or switched Participant Identification Number (PID) during the financial year.

This statement is issued by Commonwealth Securities Limited ABN 60 067 254 399 AFSL 238814, a market participant of ASX and Cboe Australia Pty Ltd (formerly Chi-X Australia Pty Limited), a clearing participant of ASX Clear Pty Limited and a settlement participant of ASX Settlement Pty Limited. Commonwealth Securities Limited is a wholly owned but non-guaranteed subsidiary of the Commonwealth Bank of Australia ABN 48 123 123 124 AFSL 234945 ('CBA''). Information contained in this statement is believed to be accurate at the time the statement is generated. CBA and its subsidiary of the commonwealth Bank of any errors or omissions contained in this statement, or any responsibility for any action taken in reliance on this statement. This document contains general information only and does not take into account your individual objectives, financial and taxation situations or needs. Before acting on the information, consider the appropriate independent financial and taxation advice. CBA is not a registered tax (financial) adviser under the Tax Agent Services Act 2009. If there are any errors in this statement, please contact us.

Address: Commonwealth Securities Limited, Locked Bag 22, Australia Square NSW 1215 | Phone: 13 15 19 | Website: www.commsec.com.au

If you are not satisfied with the service or advice you receive from us, you are entitled to complain. We have established procedures to ensure that all enquiries and complaints are properly dealt with. Please refer to our Financial Services Guide for more information. If an issue has not been resolved to your satisfaction, you can lodge a complaint with the Australian Financial Complaints Authority. AFCA provides fair and independent financial services complaint resolution that is free to consumers. Website: www.afca.org.au, Telephone: 1800 931 678 (free call), Email: info@afca.org.au, In writing to: Australian Financial Complaints Authority, GPO Box 3, Melbourne VIC 3001.

Transaction Summary

1 JULY 2021 - 30 JUNE 2022



	Total Buys and Sells	2021 - 2022 Financial Year
MS CONNIE CHING YIN HANSEN + MR JOHN	Total Buys (inc. Brokerage + GST)	\$92,897.31
VALDEMAR HANSEN <hansen a="" c="" fam="" sf=""></hansen>	Total Sells (inc. Brokerage + GST)	\$13,650.95

VALDEMAR HANSEN <HANSEN FAM SF

SHARES - 4531067 - HIN 104089071

ASM - AUSSTRATMATERIALS FPO (ORDINARY FULLY PAID)											
Date	Туре	Quantity	Unit Price	Trade Value	Brokerage+GST	GST	CNote	Total Value			
26-Jul-2021	Buy	868	\$8.6400	\$7,499.52	\$19.95	\$1.81	121071181	\$7,519.47			
				Sub Total	\$19.95	\$1.81		\$7,519.47			

CSL - CSL LIMITED FPO (ORDINARY FULLY PAID)											
Date	Туре	Quantity	Unit Price	Trade Value	Brokerage+GST	GST	CNote	Total Value			
26-Aug-2	021 Buy	32	\$307.5091	\$9,840.29	\$19.95	\$1.81	122529694	\$9,860.24			
				Sub Total	\$19.95	\$1.81		\$9,860.24			

GL1 - GLOB	ALLITH	FPO (ORDINARY	FULLY PAID)					
Date	Туре	Quantity	Unit Price	Trade Value	Brokerage+GST	GST	CNote	Total Value
07-Feb-2022	Sell	-1,500	\$1.5100	-\$2,265.00	\$19.95	\$1.81	129591554	-\$2,245.05
09-Aug-2021	Buy	3,225	\$.3100	\$999.75	\$10.00	\$0.91	121582772	\$1,009.75
				Sub Total	\$29.95	\$2.72		-\$1,235.30

LYC - LYNAS RARE EARTHS FPO (ORDINARY FULLY PAID)											
Date	Туре	Quantity	Unit Price	Trade Value	Brokerage+GST	GST	CNote	Total Value			
27-Jul-2021	Buy	3,521	\$7.0800	\$24,928.68	\$29.95	\$2.72	121078552	\$24,958.63			
				Sub Total	\$29.95	\$2.72		\$24,958.63			

NWH - NRW HOLDINGS LIMITED FPO (ORDINARY FULLY PAID)												
Date	Туре	Quantity	Unit Price	Trade Value	Brokerage+GST	GST	CNote	Total Value				
07-Mar-2022	Sell	-5,319	\$2.1500	-\$11,435.85	\$29.95	\$2.72	130729906	-\$11,405.90				
14-Sep-2021	Buy	5,319	\$1.8550	\$9,866.75	\$19.95	\$1.81	123392856	\$9,886.70				
				Sub Total	\$49.90	\$4.53		-\$1,519.20				

QAN - QAN	TAS AIRW	AYS FPO (ORDII	NARY FULLY	PAID)				
Date	Туре	Quantity	Unit Price	Trade Value	Brokerage+GST	GST	CNote	Total Value
27-Jul-2021	Buy	2,127	\$4.6900	\$9,975.63	\$19.95	\$1.81	121085271	\$9,995.58
				Sub Total	\$19.95	\$1.81		\$9,995.58

Transaction Summary

1 JULY 2021 - 30 JUNE 2022

STO - SANTOS LTD FPO (ORDINARY FULLY PAID)								
Date	Туре	Quantity	Unit Price	Trade Value	Brokerage+GST	GST	CNote	Total Value
27-Jul-2021	Buy	3,030	\$6.5400	\$19,816.20	\$29.95	\$2.72	121093262	\$19,846.15
				Sub Total	\$29.95	\$2.72		\$19,846.15

WPL - WOODSIDE PETROLEUM FPO (ORDINARY FULLY PAID)								
Date	Туре	Quantity	Unit Price	Trade Value	Brokerage+GST	GST	CNote	Total Value
15-Sep-2021	Buy	476	\$20.5900	\$9,800.84	\$19.95	\$1.81	123461219	\$9,820.79
				Sub Total	\$19.95	\$1.81		\$9,820.79

Transaction Summary

1 JULY 2021 - 30 JUNE 2022

CommSec

The transaction summary is only able to display information available to Commonwealth Securities Limited. Certain transactions may not be displayed, including but not limited to transactions made off market such as Initial Public Offerings (IPOs) and Delivery vs Payment Settlements (DvP). Transactions regarding corporate actions or stock transfers are not included and can be found on your statements as issued by the company or the share registry. Transactions for Issuer Sponsored holdings placed outside of this account are not included in this summary. Links to some of the key share registries can be found below:

Computershare (http://www.computershare.com/au/Pages/default.aspx)

Link Market Services (https://investorcentre.linkmarketservices.com.au/Login.aspx/Login)

Boardroom Limited (https://boardroomlimited.com.au) Security Transfer Registrars (https://www.securitytransfer.com.au)

Advanced Share Registry Services (http://www.advancedshare.com.au/Home.aspx)

The total brokerage outlined does not include any rebates you may have received over the financial year. Refer to your transaction statement records for this information. This report only includes an estimate of dividends paid for holdings held with Commonwealth Securities Limited as at the ex-dividend date. For instance, any dividends paid prior to holdings being transferred to Commonwealth Securities Limited are not included.

This statement is an estimated summary document only and it is not intended to replace any document which contains information that may be required for taxation purposes. You should therefore refer to your CHESS statements, dividend statements, confirmation contract notes and other investment or bank account statements for your records in this regard. This statement may not include information on accounts which have been closed, switched product type, transferred Holder Identification Number (HIN), or switched Participant Identification Number (PID) during the financial year.

This statement is issued by Commonwealth Securities Limited ABN 60 067 254 399 AFSL 238814, a market participant of ASX and Cboe Australia Pty Ltd (formerly Chi-X Australia Pty Limited), a clearing participant of ASX Clear Pty Limited and a settlement participant of ASX Settlement Pty Limited. Commonwealth Securities Limited is a wholly owned but non-guaranteed subsidiary of the Commonwealth Bank of Australia ABN 48 123 123 124 AFSL 234945 ("CBA"). Information contained in this statement is believed to be accurate at the time the statement is generated. CBA and its subsidiaries do not accept any liability for any action taken in reliance on this statement. This document contains general information only and does not take into account your individual objectives, financial and taxation situations or needs. Before acting on the information, consider the appropriate independent financial and taxation advice. CBA is not a registered tax (financial) adviser under the Tax Agent Services Act 2009. If there are any errors in this statement, please contact us.

Address: Commonwealth Securities Limited, Locked Bag 22, Australia Square NSW 1215 | Phone: 13 15 19 | Website: www.commsec.com.au

If you are not satisfied with the service or advice you receive from us, you are entitled to complain. We have established procedures to ensure that all enquiries and complaints are properly dealt with. Please refer to our Financial Services Guide for more information. If an issue has not been resolved to your satisfaction, you can lodge a complaint with the Australian Financial Complaints Authority. AFCA provides fair and independent financial services complaint resolution that is free to consumers. Website: www.afca.org.au, Telephone: 1800 931 678 (free call), Email: info@afca.org.au, In writing to: Australian Financial Complaints Authority, GPO Box 3, Melbourne VIC 3001.

Interest & Estimated Dividend Summary

1 JULY 2021 - 30 JUNE 2022

SHARES - 4531067 - HIN 104089071

MS CONNIE CHING YIN HANSEN + MR JOHN VALDEMAR HANSEN <HANSEN FAM SF A/C>

ESTIMATED DIVIDEND SUMMARY								
CSL - CSL LIMITED FPO (ORDINARY FULLY PAID) Ex-div date Payment Type Dividend Units Est. Unfranked Est. Franked Est. Total Est. Franking								
07-Mar-2022	Date 06-Apr-2022	Interim	per share \$1,4229	32	Amount \$45.53	Amount \$0.00	Dividend \$45.53	Credit \$0.00
02-Sep-2021	30-Sep-2021	Final	\$1.5897	32	\$45.78	\$5.09	\$50.87	\$2.18
			,	Sub Total	\$91.31	\$5.09	\$96.40	\$2.18

NWH - NRW HOLDINGS LIMITED FPO (ORDINARY FULLY PAID)

Ex-div date	Payment Date	Туре	Dividend per share	Units	Est. Unfranked Amount	Est. Franked Amount	Est. Total Dividend	Est. Franking Credit
23-Sep-2021	13-Oct-2021	Final	\$0.0500	5,319	\$0.00	\$265.95	\$265.95	\$113.98
				Sub Total	\$0.00	\$265.95	\$265.95	\$113.98

STO - SANTO	S LTD FPO (OF	RDINARY	FULLY PAID)					
Ex-div date	Payment Date	Туре	Dividend per share	Units	Est. Unfranked Amount	Est. Franked Amount	Est. Total Dividend	Est. Franking Credit
21-Feb-2022	24-Mar-2022	Final	\$0.1181	3,030	\$107.22	\$250.58	\$357.80	\$107.39
20-Aug-2021	21-Sep-2021	Interim	\$0.0769	3,030	\$0.00	\$233.13	\$233.13	\$99.91
				Sub Total	\$107.22	\$483.71	\$590.93	\$207.30

WPL - WOOD	SIDE FPO [WPI	L]						
Ex-div date	Payment Date	Туре	Dividend per share	Units	Est. Unfranked Amount	Est. Franked Amount	Est. Total Dividend	Est. Franking Credit
24-Feb-2022	23-Mar-2022	Final	\$1.4616	476	\$0.00	\$695.71	\$695.71	\$298.16
				Sub Total	\$0.00	\$695.71	\$695.71	\$298.16
				TOTAL	\$198.53	\$1,450.46	\$1,648.99	\$621.62

ESTIMATED INTEREST RECEIVED

There are no transactions on this account.

1	TOTAL	\$0.00
INTEREST INCOME SUMMARY		
Account		Interest
CDIA - 30212850		\$2.67
	TOTAL	\$2.67

Interest & Estimated Dividend Summary



1 JULY 2021 - 30 JUNE 2022

This statement only provides information for CDIA accounts that have been designated as the settlement account for your Commonwealth Securities Limited Share Trading account as at 30 June. Please refer to NetBank for interest income from all other CBA accounts.

The interest shown is net of any non-resident or TEN withholding tax (if applicable). Please refer to Netbank for bank fees paid on your designated CDIA settlement account in the financial year.

(1) This is an estimate prepared by Commonwealth Securities Limited based upon units that you hold in accordance with our records and may not distinguish between cash dividends or dividends reinvested through any particular company's dividend reinvestment plan. Your actual entitlement will be determined by information recorded in the company's share registry at the relevant record dates. Amounts that may have been withheld for failing to provide your tax file number to your share registries are not disclosed on this report.

Dividends are estimated by CommSec based on the total registered Units held on the Record Date of the dividend. The following fields are estimated in accordance with the calculations outlined below: (a) Units = Total registered units of security held on the Record Date of the dividend

- (b) Est. Unfranked Amount = Units X Dividend per security X Unfranked %

(c) Est. Franked Amount = Units X Dividend per security X Franked % (d) Est. Franking Credit = (Est. Franked Amount X company tax rate)/(100 - company tax rate)

(e) Est. Total Dividend = Units x Dividend per security

(2) In order to be eligible to claim the benefit of a franking credit, you must be a 'qualified person'. You will be a qualified person if you satisfy:

One of the specific concessions in the legislation (for example, you are an individual whose total franking credit entitlement for the income year does not exceed \$5,000); and/or

The 45-day rule The 45-day rule requires that if you are an Australian tax resident shareholder, you must have held the security 'at risk' for at least 45 consecutive days, not including date of purchase and date of sale. Where the 45 day holding requirement has not been satisfied, the 45-day rule may apply to deny the franking credits attached to the dividend received in respect of the particular security. The 45-day rule is complex. You should obtain your own taxation advice to understand how these provisions apply to you.

Please refer to the statements provided by the Share Registry for tax return purposes. These may include details of any foreign tax credits you may be entitled to and breakdown of any trust distribution you may have received.

For details of the components of your ASX listed trust distributions you will need to refer to the Annual Tax Statement issued by the trust manager.

The total brokerage outlined does not include any rebates you may have received over the financial year. Refer to your transaction statement records for this information This report only includes an estimate of dividends paid for holdings held with Commonwealth Securities Limited as at the ex-dividend date. For instance, any dividends paid prior to holdings being transferred to Commonwealth Securities Limited are not included.

This statement is an estimated summary document only and it is not intended to replace any document which contains information that may be required for taxation purposes. You should therefore refer to your CHESS statements, dividend statements, confirmation contract notes and other investment or bank account statements for your records in this regard. This statement may not include information on accounts which have been closed, switched product type, transferred Holder Identification Number (HIN), or switched Participant Identification Number (PID) during the financial year

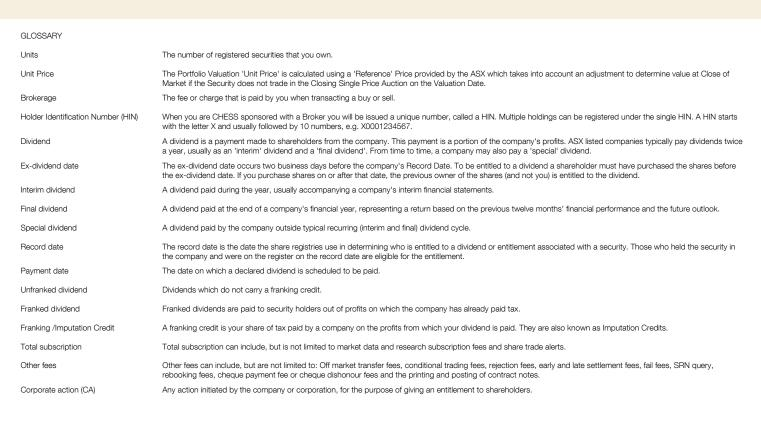
This statement is issued by Commonwealth Securities Limited ABN 60 067 254 399 AFSL 238814, a market participant of ASX and Cboe Australia Pty Ltd (formerly Chi-X Australia Pty Limited), a clearing participant of ASX Clear Pty Limited and a settlement participant of ASX Settlement Pty Limited. Commonwealth Securities Limited is a wholly owned but non-guaranteed subsidiary of the Commonwealth Bank of Australia ABN 48 123 123 124 AFSL 234945 ("CBA"). Information contained in this statement is believed to be accurate at the time the statement is generated. CBA and its subsidiaries do not accept any liability for any errors or omissions contained in this statement, or any responsibility for any action taken in reliance on this statement. This document contains general information only and does not take into account your individual objectives, financial and taxation situations or needs. Before acting on the information, consider the appropriateness of your own objectives, needs, financial and taxation situation and, if necessary, seek appropriate independent financial and taxation advice. CBA is not a registered tax (financial) adviser under the Tax Agent Services Act 2009. If there are any errors in this statement, please contact us.

Address: Commonwealth Securities Limited, Locked Bag 22, Australia Square NSW 1215 | Phone: 13 15 19 | Website: www.commsec.com.au

If you are not satisfied with the service or advice you receive from us, you are entitled to complain. We have established procedures to ensure that all enquiries and complaints are properly dealt with. Please refer to our Financial Services Guide for more information. If an issue has not been resolved to your satisfaction, you can lodge a complaint with the Australian Financial Complaints Authority. AFCA provides fair and independent financial services complaint resolution that is free to consumers. Website: www.afca.org.au, Telephone: 1800 931 678 (free call), Email: info@afca.org.au, In writing to: Australian Financial Complaints Authority, GPO Box 3, Melbourne VIC 3001.

Interest & Estimated Dividend Summary

1 JULY 2021 - 30 JUNE 2022



CommSec