

Financial statements and reports for the year ended 30 June 2020

The Property Plus Superannuation Fund

Prepared for: Stephen Mark Osborn and Linda Osborn

Reports Index

Operating Statement



Statement of Financial Position
Notes to the Financial Statements
Members Statement
Trustees Declaration
Compilation Report
SMSF Annual Return
Investment Summary with Market Movement
Investment Performance
Investment Income
Investment Total Return
Trustee Minute / Resolution

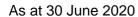
Operating Statement





	Note	2020	2019
		\$	\$
Income			
Investment Income			
Trust Distributions	10	0	183
Dividends Received	9	7,917	19,769
Interest Received		35	306
Other Investment Income		0	874
Contribution Income			
Employer Contributions		959	12,097
Personal Non Concessional		0	2,530
Total Income	_	8,911	35,759
Expenses			
Accountancy Fees		0	2,530
ATO Supervisory Levy		259	259
Auditor's Remuneration		550	1,100
Advisor Fees		1,655	1,631
Bank Charges		0	5
Investment Expenses		0	1,198
Interest Paid		0	10
	_	2,464	6,733
Investment Losses			
Changes in Market Values	11	34,936	17,617
Total Expenses	_	37,400	24,350
Benefits accrued as a result of operations before income tax	<u> </u>	(28,489)	11,409
Income Tax Expense	12	(1,453)	(3,130)
Benefits accrued as a result of operations	_	(27,036)	14,540

Statement of Financial Position





	Note	2020	2019
		\$	\$
Assets			
Investments			
Deposits Paid	2	50,000	50,000
Shares in Listed Companies (Australian)	3	160,527	195,680
Units in Listed Unit Trusts (Australian)	4	0	3,840
Total Investments	_	210,527	249,520
Other Assets			
Sundry Debtors		0	12,480
Westpac - DIY Super Savings Account #1029		12,342	9,052
Westpac - DIY Super Working Account #1010		0	0
Etrade Cash Account #9528		19,923	11,462
Income Tax Refundable		1,453	3,131
Total Other Assets	_	33,718	36,125
Total Assets	_	244,245	285,645
Less:			
Liabilities			
Sundry Creditors		0	14,364
Total Liabilities		0	14,364
Net assets available to pay benefits	_	244,245	271,281
Represented by:			
Liability for accrued benefits allocated to members' accounts	6, 7		
Osborn, Stephen Mark - Accumulation		191,776	213,179
Osborn, Linda - Accumulation		52,469	58,102
Total Liability for accrued benefits allocated to members' accounts		244,245	271,281

Notes to the Financial Statements

For the year ended 30 June 2020



Note 1: Summary of Significant Accounting Policies

The trustees have prepared the financial statements on the basis that the superannuation fund is a non-reporting entity because there are no users dependent on general purpose financial statements. The financial statements are therefore special purpose financial statements that have been prepared in order to meet the requirements of the Superannuation Industry (Supervision) Act 1993 and associated Regulations, the trust deed of the fund and the needs of members.

The financial statements have been prepared on a cash basis and are based on historical costs, except for investments which have been measured at market value.

The following significant accounting policies, which are consistent with the policies applied in the previous period unless otherwise stated, have been adopted in the preparation of the financial statements.

The financial statements were authorised for issue by the Trustee(s).

a. Measurement of Investments

The fund initially recognises:

- (i) an investment when it controls the future economic benefits expected to flow from the asset. For financial assets, the trade date is considered to be the date on which control of the future economic benefits attributable to the asset passes to the fund; and
- (ii) a financial liability on the date it becomes a party to the contractual provisions of the instrument.

Investments of the fund have been measured at market value, which refers to the amount that a willing buyer could reasonably be expected to pay to acquire the asset from a willing seller if the following assumptions were made:

- that the buyer and the seller deal with each other at arm's length in relation to the sale;
- that the sale occurred after proper marketing of the asset; and
- that the buyer and the seller acted knowledgeably and prudentially in relation to the sale.

Market value has been determined as follows:

- (i) shares and other securities listed on the Australian Securities Exchange by reference to the relevant market quotations at the end of the reporting period;
- (ii) units in managed funds by reference to the unit redemption price at the end of the reporting period;
- (iii) fixed-interest securities by reference to the redemption price at the end of the reporting period;
- (iv) unlisted investments are stated at trustees' assessment based on estimated market value at balance date or where necessary, an external valuer's opinion; and
- (v) investment properties at the trustees' assessment of the market value or where necessary a qualified independent valuer's opinion at the end of reporting period.

Financial liabilities, such as trade creditors and other payables, are measured at the gross value of the outstanding balance at the end of the reporting period. The trustees have determined that the gross values of the fund's financial liabilities is equivalent to their market values. Any remeasurement changes in the gross values of non-current financial liabilities (including liabilities for members' accrued benefits) are recognised in the operating statement in the periods in which they occur.

b. Cash and Cash Equivalents

Cash and cash equivalents include cash on hand and at call, deposits with banks and short-term, highly liquid investments that are readily convertible to cash and subject to an insignificant risk of change in value.

c. Revenue

Revenue is recognised at the fair value of the consideration received or receivable.

Interest revenue

Interest revenue is recognised in respect of fixed-interest securities, and cash and cash equivalent balances. Interest revenue is recognised upon receipt.

Notes to the Financial Statements

For the year ended 30 June 2020



Dividend revenue

Dividend revenue is recognised when the dividend has been paid or, in the case of dividend reinvestment schemes, when the dividend is credited to the benefit of the fund.

Rental revenue

Rental revenue arising from operating leases on investment properties is recognised upon receipt.

Distribution revenue

Distributions from unit trusts and managed funds are recognised as at the date the unit value is quoted ex-distribution and if not received at the end of the reporting period, are reflected in the statement of financial position as a receivable at market value.

Remeasurement changes in market values

Remeasurement changes in the market values of assets are recognised as income and determined as the difference between the market value at year-end or consideration received (if sold during the year) and the market value as at the prior year-end or cost (if acquired during the period).

d. Liability for Accrued Benefits

The liability for accrued benefits represents the fund's present obligation to pay benefits to members and beneficiaries, and has been calculated as the difference between the carrying amount of the assets and the carrying amount of the other payables and income tax liabilities as at the end of the reporting period.

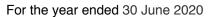
e. Critical Accounting Estimates and Judgements

The preparation of financial statements requires the trustees to make judgements, estimates and assumptions that affect the application of accounting policies and the reported amounts of assets and liabilities, income and expenses. Actual results may differ from these estimates.

Estimates and underlying assumptions are reviewed on an ongoing basis. Revisions to accounting estimates are recognised in the period in which the estimate is revised and in any future period affected.

Note	2:	Deposits	Paid

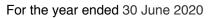
Note 2. Boposits i aid	2020 \$	2019 \$
Lawton Daley Resources Pty Ltd	50,000	50,000
	50,000	50,000
Note 3: Shares in Listed Companies (Australian)		
,	2020 \$	2019 \$
4DS Memory Limited	1,242	1,647
Acrux Limited	1,450	1,850
Amcor Plc	7,240	0
Australia & New Zealand Banking Group Limited	13,048	0
Bellamy's Australia Limited	0	10,388





Betashares Australian Strong Bear (hedge Fund)	4,400	0
Boral Limited.	11,370	7,680
Bravura Solutions Limited.	4,500	0
Costa Group Holdings Limited	13,630	4,848
Collection House Limited	2,007	2,238
Computershare Limited.	6,625	0
Dacian Gold Limited	0	3,180
Emeco Holdings Limited	2,985	0
Graincorp Limited	0	9,803
Hansen Technologies Limited	5,820	0
National Australia Bank Limited	22,411	32,866
New Hope Corporation Limited	5,460	5,420
Nufarm Limited	0	8,200
OIL SEARCH LIMITED - 10 TOEA ORDINARY FULLY PAID	0	6,820
Pendal Group Limited	5,970	0
Pact Group Holdings Ltd	0	5,580
Reliance Worldwide Corporation Limited	4,410	5,280
South32 Limited	8,160	6,360
St Barbara Limited	0	7,350
Senetas Corporation Limited	1,128	1,488
Senex Energy Limited	675	1,065
Syrah Resources Limited	1,650	2,640
Telstra Corporation Limited	12,520	15,400
Treasury Wine Estates Limited	7,336	7,460
Westpac Banking Corporation	10,770	0
Whitehaven Coal Limited	5,720	0
Woolworths Limited	0	48,117
	160,527	195,680
Note 4: Units in Listed Unit Trusts (Australian)	2020 \$	2019 \$
Scentre Group	0	3,840

Notes to the Financial Statements





	0	3,840
Note 6: Liability for Accrued Benefits	2020 \$	2019 \$
Liability for accrued benefits at beginning of year	271,281	256,740
Benefits accrued as a result of operations	(27,036)	14,540
Current year member movements	0	0
Liability for accrued benefits at end of year	244,245	271,281

Note 7: Vested Benefits

Vested benefits are benefits that are not conditional upon continued membership of the fund (or any factor other than resignation from the plan) and include benefits which members were entitled to receive had they terminated their fund membership as at the end of the reporting period.

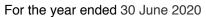
	2020 \$_	2019 \$_
Vested Benefits	244,245	271,281

Note 8: Guaranteed Benefits

No guarantees have been made in respect of any part of the liability for accrued benefits.

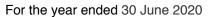
Note 9: Dividends

2020	2019
\$	\$
115	0
196	0
174	0
0	27
0	3,280
0	885
82	0
0	104
488	65
	\$ 115 196 174 0 0 0 82 0



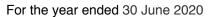


Bravura Solutions Limited.	72	0
Collection House Limited	76	148
Computershare Limited.	115	0
Costa Group Holdings Limited	258	0
Fortescue Metals Group Ltd	288	0
G.u.d. Holdings Limited	150	0
Hansen Technologies Limited	60	0
Infomedia Ltd	0	51
Link Administration Holdings Limited	188	0
Mount Gibson Iron Limited	0	180
National Australia Bank Limited	3,063	0
New Hope Corporation Limited	600	160
Oceanagold Corporation	0	20
Oil Search Limited	73	0
Origin Energy Limited	0	100
Reliance Worldwide Corporation Limited	75	0
Resolute Mining Limited	0	48
Senetas Corporation Limited	0	89
Smartgroup Corporation Ltd	0	200
South32 Limited	298	0
Spark New Zealand Limited	0	233
Talisman Mining Limited	0	638
Technology One Limited	0	32
Telstra Corporation Limited	640	760
Treasury Wine Estates Limited	140	90
Whitehaven Coal Limited	660	0
Woodside Petroleum Ltd	106	0
Woolworths Limited	0	12,659
	7,917	19,769





ote 10: Trust Distributions	2020 \$	2019 \$
Scentre Group	0	111
Lendlease Group	0	72
	0	183
e 11: Changes in Market ValuesUnrealised Movements in Market	: Value 2020 \$	2019 \$
chares in Listed Companies (Australian) 4DS Memory Limited	(405)	(1,535)
Acrux Limited	(400)	(1,227)
Amcor Plc	(496)	0
Australia & New Zealand Banking Group Limited	(2,580)	9,421
Australian Mines Limited	0	43
BHP Group Limited	0	62
Bell Financial Group Limited	0	(47)
Bell Financial Group Limited	0	(208)
Bellamy's Australia Limited	446	280
Betashares Australian Strong Bear (hedge Fund)	(17)	0
Boral Limited.	(3,737)	(766)
Bravura Solutions Limited.	(597)	0
Capitol Health Limited	0	(25)
Collection House Limited	(231)	(518)
Computershare Limited.	248	0
Costa Group Holdings Limited	(3,842)	(245)
Dacian Gold Limited	3,890	(3,890)
De Grey Mining Limited	0	157
Emeco Holdings Limited	(4,262)	0
Gascoyne Resources Limited	0	702
Graincorp Limited	245	(245)
Hansen Technologies Limited	(1,837)	0
Highlands Pacific Limited	0	(25)
Ht&e Limited	0	(4)






Infomedia Ltd	0	(110)
Lynas Corporation Limited	0	269
Mesoblast Limited	0	257
National Australia Bank Limited	(10,455)	2,132
New Hope Corporation Limited	(5,077)	(397)
Nufarm Limited	612	(612)
OIL SEARCH LIMITED - 10 TOEA ORDINARY FULLY PAID	537	(537)
Pact Group Holdings Ltd	197	(197)
Pendal Group Limited	(3,307)	0
Pilbara Minerals Limited	0	257
Reliance Worldwide Corporation Limited	(1,688)	(504)
Resolute Mining Limited	0	(7)
Senetas Corporation Limited	(349)	(1,152)
Senex Energy Limited	(390)	(240)
Smartgroup Corporation Ltd	0	209
South32 Limited	(3,877)	(477)
St Barbara Limited	912	(912)
Syrah Resources Limited	(4,142)	(1,547)
Talisman Mining Limited	0	1,562
Telstra Corporation Limited	(2,880)	4,920
Treasury Wine Estates Limited	(825)	(337)
Troy Resources Limited	0	439
Westpac Banking Corporation	(2,113)	0
Whitehaven Coal Limited	(8,766)	0
Woolworths Limited	4,235	6,415
Zip Co Limited.	0	269
	(50,951)	11,631
nits in Listed Unit Trusts (Australian) Scentre Group	347	(347)
	347	(347)
al Unrealised Movement	(50,604)	11,284

Notes to the Financial Statements

For the year ended 30 June 2020

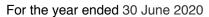


Realised Movements in Market Value	2020	2019
	\$	\$
Shares in Listed Companies (Australian) Als Limited	0	(69)
Alumina Limited	63	0
Argonaut Resources NI	0	(588)
Aristocrat Leisure Limited	0	(498)
Atlas Arteria	0	(372)
Australia & New Zealand Banking Group Limited	0	(11,850)
Australian Finance Group Ltd	0	(810)
Australian Mines Limited	0	(31)
Australian Pharmaceutical Industries Limited	0	40
Avita Medical Ltd	0	296
BHP Group Limited	0	990
Bega Cheese Limited	138	201
Bell Financial Group Limited	0	454
Bellamy's Australia Limited	5,433	(2,086)
Betashares Crude Oil Index Etf-currency Hedged (synthetic)	311	0
Bluescope Steel Limited	428	700
Boral Limited.	0	(758)
Bravura Solutions Limited.	714	0
Capitol Health Limited	0	(968)
Computershare Limited.	(2,122)	0
Corporate Travel Management Limited	182	0
Costa Group Holdings Limited	568	0
Dacian Gold Limited	24	0
De Grey Mining Limited	0	(910)
Erm Power Limited	0	(302)
Evolution Mining Limited	188	627
Fletcher Building Limited	72	0
Fortescue Metals Group Ltd	911	0
G.u.d. Holdings Limited	183	0





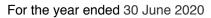
G8 Education Limited	0	176
Galaxy Resources Limited	0	318
Gascoyne Resources Limited	0	(853)
Graincorp Limited	293	0
Hansen Technologies Limited	354	0
Highlands Pacific Limited	0	(408)
Ht&e Limited	0	(38)
Idp Education Limited	359	0
Iluka Resources Limited	760	279
Incitec Pivot Limited	0	168
Infomedia Ltd	0	904
Inghams Group Limited	276	0
Isignthis Ltd	0	109
Jb Hi-fi Limited	0	(614)
Lendlease Group	255	0
Link Administration Holdings Limited	184	0
Lynas Corporation Limited	0	(590)
Melbana Energy Limited	0	26
Mesoblast Limited	0	1,053
Mineral Resources Limited	608	0
Monadelphous Group Limited	461	0
Mortgage Choice Limited	(920)	0
Mount Gibson Iron Limited	0	(320)
National Australia Bank Limited	0	509
Northern Star Resources Ltd	1,566	0
Nufarm Limited	15	278
OIL SEARCH LIMITED - 10 TOEA ORDINARY FULLY PAID	331	0
Oceanagold Corporation	0	35
Oil Search Limited	266	0
Ooh!media Limited	346	0
Origin Energy Limited	0	629
Orocobre Limited	0	40





Pact Group Holdings Ltd	1	0
Pendal Group Limited	205	216
Pilbara Minerals Limited	0	(257)
Pinnacle Investment Management Group Limited	667	0
RIO Tinto Limited	201	0
Reliance Worldwide Corporation Limited	116	0
Resolute Mining Limited	0	(482)
Saracen Mineral Holdings Limited	0	486
Sims Metal Management Limited	0	197
Smartgroup Corporation Ltd	0	212
South32 Limited	0	780
Spark New Zealand Limited	0	9
St Barbara Limited	329	0
Steadfast Group Limited	0	(423)
Sundance Energy Australia Limited	0	400
Syrah Resources Limited	0	184
Tabcorp Holdings Limited	0	(632)
Talisman Mining Limited	0	(2,280)
Technology One Limited	0	286
The Star Entertainment Group Limited	521	0
Tpg Telecom Limited	286	0
Treasury Wine Estates Limited	212	301
Troy Resources Limited	0	(1,286)
Vocus Group Limited	0	(590)
Webjet Limited	833	0
Woodside Petroleum Ltd	57	391
Woolworths Limited	(411)	(12,665)
Worley Limited	540	0
Zip Co Limited.	0	342
	15,804	(29,044)
Units in Listed Unit Trusts (Australian) Lendlease Group	0	230


Notes to the Financial Statements





	0	(172)
Scentre Group	(135)	0
Vicinity Centres	0	87
	(135)	145
otal Realised Movement	15,669	(28,899)
nanges in Market Values	(34,935)	(17,615)
ote 12: Income Tax Expense		
The components of tax expense comprise	2020 \$	2019 \$
Current Tax	(1,453)	(3,131)
Income Tax Expense	(1,453)	(3,131)
The prima facie tax on benefits accrued before income tax is reconciled to	the income tax as follows:	
Prima facie tax payable on benefits accrued before income tax at 15%	(4,273)	1,711
Prima facie tax payable on benefits accrued before income tax at 15% Less: Tax effect of:	(4,273)	1,711
Less:	(4,273) 0	
Less: Tax effect of:		380
Less: Tax effect of: Non Taxable Contributions	0	380 1,693
Less: Tax effect of: Non Taxable Contributions Increase in MV of Investments	0 0	380 1,693 (4,335)
Less: Tax effect of: Non Taxable Contributions Increase in MV of Investments Realised Accounting Capital Gains	0 0 2,350	380 1,693 (4,335)
Less: Tax effect of: Non Taxable Contributions Increase in MV of Investments Realised Accounting Capital Gains Accounting Trust Distributions Add:	0 0 2,350	380 1,693 (4,335) 27
Less: Tax effect of: Non Taxable Contributions Increase in MV of Investments Realised Accounting Capital Gains Accounting Trust Distributions Add: Tax effect of:	0 0 2,350 0	380 1,693 (4,335) 27
Less: Tax effect of: Non Taxable Contributions Increase in MV of Investments Realised Accounting Capital Gains Accounting Trust Distributions Add: Tax effect of: Decrease in MV of Investments	0 0 2,350 0	380 1,693 (4,335) 27 0 1,245
Less: Tax effect of: Non Taxable Contributions Increase in MV of Investments Realised Accounting Capital Gains Accounting Trust Distributions Add: Tax effect of: Decrease in MV of Investments Franking Credits	0 0 2,350 0 7,591 427	380 1,693 (4,335) 27 0 1,245
Less: Tax effect of: Non Taxable Contributions Increase in MV of Investments Realised Accounting Capital Gains Accounting Trust Distributions Add: Tax effect of: Decrease in MV of Investments Franking Credits Foreign Credits	0 0 2,350 0 7,591 427 0	1,711 380 1,693 (4,335) 27 0 1,245 6 13

Less credits:





Franking Credits	2,847	8,301
Foreign Credits	0	41
Current Tax or Refund	(1,453)	(3,130)

Members Statement



Stephen Mark Osborn 48a Torrens Street TORRENSVILLE, South Australia, 5031, Australia

Your Details	
Date of Birth :	07/01/1966
Age:	54
Tax File Number:	Provided
Date Joined Fund:	14/09/2011
Service Period Start Date:	14/09/2011
Date Left Fund:	

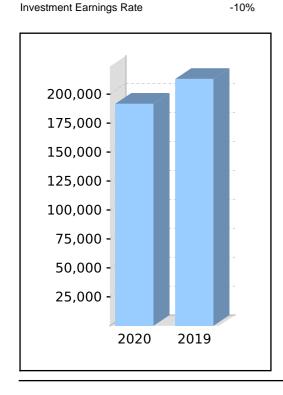
Member Code: OSBSTE00001A
Account Start Date 14/09/2011

Account Phase: Accumulation Phase

Account Description: Accumulation

Nominated Beneficiaries	N/A
Vested Benefits	191,776
Total Death Benefit	191,776
Current Salary	0
Previous Salary	0
Disability Benefit	0

Your Balance	
Total Benefits	191,776
Preservation Components	
Preserved	190,704
Unrestricted Non Preserved	1,072
Restricted Non Preserved	
Tax Components	
Tax Free	9,100
Taxable	182,677
Investment Earnings Rate	-10%



Your Detailed Account Summary		
Opening balance at 01/07/2019	This Year 213,179	Last Year 199,014
Increases to Member account during the period		
Employer Contributions	578	12,097
Personal Contributions (Concessional)		
Personal Contributions (Non Concessional)		2,530
Government Co-Contributions Other Contributions		
Proceeds of Insurance Policies		
Transfers In		
Net Earnings	(20,912)	4,011
Internal Transfer In		
Decreases to Member account during the period		
Pensions Paid		
Contributions Tax	87	1,815
Income Tax	982	2,659
No TFN Excess Contributions Tax		
Excess Contributions Tax		
Refund Excess Contributions		
Division 293 Tax		
Insurance Policy Premiums Paid		
Management Fees		
Member Expenses		
Benefits Paid/Transfers Out		
Superannuation Surcharge Tax		
Internal Transfer Out		
Closing balance at 30/06/2020	191,776	213,178

Members Statement



Trustee's Disclaimer

This statement has been prepared by the Trustee for the member whose name appears at the top of this statement. Every effort has been made by the Trustee to ensure the accuracy and completeness of this Statement. The Trustee does not accept any liability for any error, omission or misprint. All amounts shown in relation to benefits do not take into account any amounts which may be withheld to satisfy the requirements imposed by the Income Tax Assessment Act 1936.

Signed by all the trustees of the fund	
Stephen Mark Osborn Trustee	
Traction	
Linda May Osborn Trustee	

Members Statement



Linda May Osborn 48a Torrens Street TORRENSVILLE, South Australia, 5031, Australia

Your Details	
Date of Birth :	15/11/1961
Age:	58
Tax File Number:	Provided
Date Joined Fund:	14/09/2011
Service Period Start Date:	10/09/2007
Date Left Fund:	

Member Code: OSBLIN00001A
Account Start Date 14/09/2011
Account Phase: Accumulation Phase

Account Description: Accumulation

Nominated Beneficiaries

Vested Benefits

52,469

Total Death Benefit

52,469

Current Salary

0

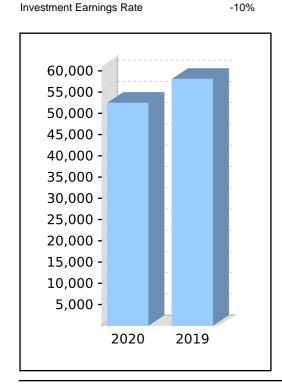
Previous Salary

0

Disability Benefit

0

Your Balance	
Total Benefits	52,469
Preservation Components	
Preserved	52,365
Unrestricted Non Preserved	104
Restricted Non Preserved	
Tax Components	
Tax Free	10,553
Taxable	41,916



Your Detailed Account Summary		
	This Year	Last Year
Opening balance at 01/07/2019	58,102	57,727
Increases to Member account during the period		
Employer Contributions	381	
Personal Contributions (Concessional)		
Personal Contributions (Non Concessional)		
Government Co-Contributions		
Other Contributions		
Proceeds of Insurance Policies		
Transfers In		
Net Earnings	(5,690)	1,114
Internal Transfer In		
Decreases to Member account during the period		
Pensions Paid		
Contributions Tax	57	
Income Tax	267	738
No TFN Excess Contributions Tax		
Excess Contributions Tax		
Refund Excess Contributions		
Division 293 Tax		
Insurance Policy Premiums Paid		
Management Fees		
Member Expenses		
Benefits Paid/Transfers Out		
Superannuation Surcharge Tax		
Internal Transfer Out		
Closing balance at 30/06/2020	52,469	58,103

Members Statement



Trustee's Disclaimer

This statement has been prepared by the Trustee for the member whose name appears at the top of this statement. Every effort has been made by the Trustee to ensure the accuracy and completeness of this Statement. The Trustee does not accept any liability for any error, omission or misprint. All amounts shown in relation to benefits do not take into account any amounts which may be withheld to satisfy the requirements imposed by the Income Tax Assessment Act 1936.

Signed by all the trustees of the fund	
Stephen Mark Osborn Trustee	
Traction	
Linda May Osborn Trustee	





The trustees have determined that the fund is not a reporting entity and that the special purpose financial statements should be prepared in accordance with the accounting policies described in Note 1 to the financial statements.

The trustees declare that:

- (i) the financial statements and notes to the financial statements for the year ended 30 June 2020 present fairly, in all material respects, the financial position of the superannuation fund at 30 June 2020 and the results of its operations for the year ended on that date in accordance with the accounting policies described in Note 1 to the financial statements;
- (ii) the financial statements and notes to the financial statements have been prepared in accordance with the requirements of the trust deed; and
- (iii) the operation of the superannuation fund has been carried out in accordance with its trust deed and in compliance with the requirements of the Superannuation Industry (Supervision) Act 1993 and associated Regulations during the year ended 30 June 2020.

Stephen Mark Osborn
Trustee
Linda Osborn
Trustee

Dated this day of2021

Signed in accordance with a resolution of the trustees by:

Compilation Report

I&A

We have compiled the accompanying special purpose financial statements of the The Property Plus Superannuation Fund which comprise the statement of financial position as at 30/06/2020 the operating statement for the year then ended, a summary of significant accounting policies and other explanatory notes. The specific purpose for which the special purpose financial statements have been prepared is set out in Note 1 to the financial statements.

The Responsibility of the Trustee

The Trustee of The Property Plus Superannuation Fund are solely responsible for the information contained in the special purpose financial statements, the reliability, accuracy and completeness of the information and for the determination that the financial reporting framework used is appropriate to meet their needs and for the purpose that the financial statements were prepared.

Our Responsibility

On the basis of information provided by the Trustee, we have compiled the accompanying special purpose financial statements in accordance with the financial reporting framework as described in Note 1 to the financial statements and APES 315: Compilation of Financial Information.

We have applied our expertise in accounting and financial reporting to compile these financial statements in accordance with the financial reporting framework described in Note 1 to the financial statements. We have complied with the relevant ethical requirements of APES 110: Code of Ethics for Professional Accountants.

Assurance Disclaimer

Since a compilation engagement is not an assurance engagement, we are not required to verify the reliability, accuracy or completeness of the information provided to us by management to compile these financial statements. Accordingly, we do not express an audit opinion or a review conclusion on these financial statements.

The special purpose financial statements were compiled exclusively for the benefit of the directors of the trustee company who are responsible for the reliability, accuracy and completeness of the information used to compile them. We do not accept responsibility for the contents of the special purpose financial statements.

Simon Langston

of

64 French Street, Netherby, South Australia 5062

Signed:

Dated: 08/12/2020

Self-managed superannuation fund annual return 2020

On this	In should complete this annual return? Ity self-managed superannuation funds (SMSFs) can complete annual return. All other funds must complete the Fund ome tax return 2020 (NAT 71287). The Self-managed superannuation fund annual return instructions 2020 (NAT 71606) (the instructions) can assist you to complete this annual return. The SMSF annual return cannot be used to notify us of a change in fund membership. You must update fund details via ABR.gov.au or complete the Change of details for superannuation entities form (NAT 3036).	■ P ■ U	rint clease BLO See BLO Posta Austr GPO [insert of your post of your p	ete this annuarly, using a BLA CK LETTERS a THE STATE STATE In ALL applicated address for an example and capital city Example; Frailian Taxation Box 9845	ACK pen only. and print one character ble boxes. nnual returns: Office d postcode	oter per box.
	ection A: Fund information			•	ocessing, write the f	und's TFN at
1	Tax file number (TFN)				pages 3, 5, 7 and 9.	
	The ATO is authorised by law to request your TFN. You are the chance of delay or error in processing your annual retu	e not c ırn. Se	bliged to the P	to quote your T rivacy note in tl	FN but not quoting ne Declaration.	it could increase
2	Name of self-managed superannuation fund (SMSF	·)				
3	Australian business number (ABN) (if applicable)					
4	Current postal address					
Sub	ourb/town				State/territory	Postcode
 5	Annual return status Is this an amendment to the SMSF's 2020 return?	A	No	Yes		
	Is this the first required return for a newly registered SMSF?	В	No	Yes		

6 SMSF auditor

Auditor's name

Title: Mr Mrs Miss Ms Other

Family name

First given name Other given names

SMSF Auditor Number Auditor's phone number

Postal address

Suburb/town State/territory Postcode

Date audit was completed f A / / / /

Was Part A of the audit report qualified? **B** No Yes

Was Part B of the audit report qualified? C No Yes

If Part B of the audit report was qualified, have the reported issues been rectified?

7 Electronic funds transfer (EFT)

We need your self-managed super fund's financial institution details to pay any super payments and tax refunds owing to you.

A Fund's financial institution account details

This account is used for super contributions and rollovers. Do not provide a tax agent account here.

Fund BSB number Fund account number

Fund account name

I would like my tax refunds made to this account. Go to C.

B Financial institution account details for tax refunds

This account is used for tax refunds. You can provide a tax agent account here.

BSB number Account number

Account name

C Electronic service address alias

Provide the electronic service address alias (ESA) issued by your SMSF messaging provider. (For example, SMSFdataESAAlias). See instructions for more information.

Status of SMSF Australian superannuation fund A No Yes Fund benefit structure Code Does the fund trust deed allow acceptance of C No Yes the Government's Super Co-contribution and Low Income Super Amounts? Was the fund wound up during the income year? Have all tax lodgment Month and payment obligations been met? If yes, provide the date on Yes which the fund was wound up 10 Exempt current pension income Did the fund pay retirement phase superannuation income stream benefits to one or more members in the income year? To claim a tax exemption for current pension income, you must pay at least the minimum benefit payment under the law. Record exempt current pension income at Label A. No Go to Section B: Income. Exempt current pension income amount A\$ Yes Which method did you use to calculate your exempt current pension income? Segregated assets method **B** Unsegregated assets method C Was an actuarial certificate obtained? D Yes Did the fund have any other income that was assessable? E Yes Go to Section B: Income. Choosing 'No' means that you do not have any assessable income, including no-TFN quoted contributions. Go to Section C: Deductions and non-deductible expenses. (Do **not** complete Section B: Income.) No If you are entitled to claim any tax offsets, you can list these at Section D: Income tax calculation statement.

Section B: Income

Do not complete this section if all superannuation interests in the SMSF were supporting superannuation income streams in the retirement phase for the entire year, there was no other income that was assessable, and you have not realised a deferred notional gain. If you are entitled to claim any tax offsets, you can record these at Section D: Income tax calculation statement.

11 Income If the total capital loss or total capital gain is greater than \$10,000 or you elected to use the transitional CGT relief in Did you have a capital gains tax G No 2017 and the deferred notional gain has been realised, Yes (CGT) event during the year? complete and attach a Capital gains tax (CGT) schedule 2020. Have you applied an M No Yes exemption or rollover? Net capital gain A\$ Gross rent and other leasing and hiring income **B** \$ Gross interest **C** \$ Forestry managed investment **X** \$ scheme income Gross foreign income Loss **D1**\$ Net foreign income **D** \$ Australian franking credits from a New Zealand company Number Transfers from foreign funds Gross payments where ABN not quoted Loss Calculation of assessable contributions Gross distribution Assessable employer contributions from partnerships R1 \$ Unfranked dividend J \$ amount plus Assessable personal contributions *Franked dividend **K** \$ **R2** \$ amount **No-TFN-quoted contributions plus *Dividend franking L\$ credit **R3**\$ Code *Gross trust (an amount must be included even if it is zero) M \$ distributions Transfer of liability to life insurance company or PST Assessable contributions **R6**\$ **R**\$ (R1 plus R2 plus R3 less R6) Calculation of non-arm's length income Code *Net non-arm's length private company dividends *Other income S\$ U1 \$ 'Assessable income plus *Net non-arm's length trust distributions due to changed tax **T** \$ status of fund U2 \$ Net non-arm's plus *Net other non-arm's length income length income (subject to 45% tax rate) (**U1** plus **U2** plus **U3**) **U3**\$ Loss #This is a mandatory **GROSS INCOME W**\$ label. (Sum of labels A to U) *If an amount is **Y**\$ Exempt current pension income entered at this label, check the instructions Loss TOTAL ASSESSABLE to ensure the correct V \$ INCOME (W less Y) tax treatment has been applied.

Page 4

Section C: Deductions and non-deductible expenses

12 Deductions and non-deductible expenses

Under 'Deductions' list all expenses and allowances you are entitled to claim a deduction for. Under 'Non-deductible expenses', list all other expenses or normally allowable deductions that you cannot claim as a deduction (for example, all expenses related to exempt current pension income should be recorded in the 'Non-deductible expenses' column).

	DEDUCTIONS	NON-DEDUCTIBLE EXPENSES
Interest expenses within Australia	A1 \$	A2 \$
Interest expenses overseas	B1 \$	B2 \$
experiature	υ ιψ	D2 \$
Decline in value of depreciating assets	E1 \$	E2 \$
Insurance premiums – members	F1 \$	F2 \$
SMSF auditor fee	H1 \$	H2 \$
Investment expenses	I1 \$	12 \$
Management and administration expenses	J1 \$	J2 \$
Forestry managed investment scheme expense	U1 \$	U2 \$
Other amounts	L1 \$	L2 \$
Tax losses deducted	M1 \$	

Loss

TOTAL DEDUCTIONS N \$ (Total A1 to M1)

***TAXABLE INCOME OR LOSS**

#This is a mandatory (TOTAL ASSESSABLE INCOME less TOTAL DEDUCTIONS

label.

TOTAL NON-DEDUCTIBLE EXPENSES **Y**\$ (Total A2 to L2)

TOTAL SMSF EXPENSES Z\$ (N plus Y)

Section D: Income tax calculation statement

#Important:

Section B label R3, Section C label O and Section D labels A,T1, J, T5 and I are mandatory. If you leave these labels blank, you will have specified a zero amount.

13 Calculation statement

Please refer to the Self-managed superannuation fund annual return instructions 2020 on how to complete the calculation statement. #Taxable income A\$

(an amount must be included even if it is zero)

#Tax on taxable income

#Tax on taxable income

#Tax on no-TFN-quoted contributions

(an amount must be included even if it is zero)

(an amount must be included even if it is zero)

Gross tax **B** \$

(T1 plus J)

Foreign income tax offset

C1 \$

Rebates and tax offsets

Non-refundable non-carry forward tax offsets

C2 \$

(C1 plus C2)

SUBTOTAL 1

T2 \$

(B less C - cannot be less than zero)

Early stage venture capital limited partnership tax offset

D1\$

Early stage venture capital limited partnership tax offset carried forward from previous year

D2\$

Early stage investor tax offset

D3\$

Early stage investor tax offset carried forward from previous year

D4\$

Non-refundable carry forward tax offsets

D\$

(D1 plus D2 plus D3 plus D4)

SUBTOTAL 2

T3 \$

(T2 less D - cannot be less than zero)

Complying fund's franking credits tax offset

E1\$

No-TFN tax offset

E2\$

National rental affordability scheme tax offset

E3\$

Exploration credit tax offset Refundable tax offsets

E4\$

E\$

(E1 plus E2 plus E3 plus E4)

*TAX PAYABLE **T5** \$

(T3 less E – cannot be less than zero)

Section 102AAM interest charge

G\$

Credit for interest on early payments – amount of interest

H1\$

Credit for tax withheld – foreign resident withholding (excluding capital gains)

H2\$

Credit for tax withheld – where ABN or TFN not quoted (non-individual)

H3\$

Credit for TFN amounts withheld from payments from closely held trusts

H5\$

Credit for interest on no-TFN tax offset

H6\$

Credit for foreign resident capital gains withholding amounts

H8\$

Eligible credits

H\$

1\$

(H1 plus H2 plus H3 plus H5 plus H6 plus H8)

*Tax offset refunds

(Remainder of refundable tax offsets)

(unused amount from label **E** – an amount must be included even if it is zero)

PAYG instalments raised

K\$

Supervisory levy

L \$

Supervisory levy adjustment for wound up funds

M\$

Supervisory levy adjustment for new funds

N\$

AMOUNT DUE OR REFUNDABLE

S\$

A positive amount at ${\bf S}$ is what you owe, while a negative amount is refundable to you.

(T5 plus G less H less I less K plus L less M plus N)

#This is a mandatory label.

Section E: Losses

14 Losses

A 16 1 1 1

If total loss is greater than \$100,000, complete and attach a Losses schedule 2020.

Tax losses carried forward to later income years

U \$

Net capital losses carried forward to later income years

v \$

Section F: Member informati	ion			
MEMBER 1				
Title: Mr Mrs Miss Ms Other				
Family name				
First given name	Other given r	names		
Member's TFN See the Privacy note in the Declaration.			Day Month Year Date of birth	
Contributions OPENING ACCOU	JNT BALANCE	\$		
Refer to instructions for completing these lab	els.	Proceeds H \$	from primary residence disposal	
Employer contributions		Receipt d	ate _{Day} Month Year	
A \$		H1	/ /	
ABN of principal employer			le foreign superannuation fund amount	
A1 Personal contributions		I \$	and the fermion of the second	
B \$		Non-assessable foreign superannuation fund amount J \$		
CGT small business retirement exemption			rom reserve: assessable amount	
C \$		K \$		
CGT small business 15-year exemption am	nount	Transfer from reserve: non-assessable amount		
D \$ Personal injury election		L \$		
E \$			ons from non-complying funds ously non-complying funds	
Spouse and child contributions		T \$		
F \$		(including	contributions Super Co-contributions and	
Other third party contributions		Low Inco	ne Super Amounts)	
G \$		M \$		
TOTAL CONTRIBUTIONS	*	of labels A to	o M)	
Other transactions Allo	ocated earnings or losses		Loss	
	nward			
Accumulation phase account balance	rollovers and transfers			
S1 \$	Outward			
Retirement phase account balance – Non CDBIS	rollovers and transfers		Codo	
S2 \$	Lump Sum	R1 \$	Code	
Retirement phase account balance	payments	+	Code	
– CDBIS	Income stream	R2 \$	Code	
S3 \$	payments	+		
TDIS O. J. OLONIA ACCO	LINE DALANO	- - -		
TRIS Count CLOSING ACCO	ONT BALANCI	E 3 3	(S1 plus S2 plus S3)	
			(OT plus G2 plus GG)	
Accumulat	ion phase value	X1 \$		
Retireme	ent phase value	X2 \$		
Outstanding I	Iimited recourse	. v ¢		
borrowing arrang	gement amount	Ψ		

MEMBER 2	
Title: Mr Mrs Miss Ms Other Family name	
First given name C	Other given names
Member's TFN See the Privacy note in the Declaration.	Date of birth Day Month Year
Contributions OPENING ACCOUNT E	BALANCE \$
Refer to instructions for completing these labels.	Proceeds from primary residence disposal H \$
Employer contributions A \$ ABN of principal employer A1 Personal contributions B \$ CGT small business retirement exemption C \$ CGT small business 15-year exemption amount D \$ Personal injury election E \$ Spouse and child contributions F \$ Other third party contributions G \$	Receipt date Day Month Year H1 / / Assessable foreign superannuation fund amount I \$ Non-assessable foreign superannuation fund amount J Transfer from reserve: assessable amount K \$ Transfer from reserve: non-assessable amount L \$ Contributions from non-complying funds and previously non-complying funds T \$ Any other contributions (including Super Co-contributions and Low Income Super Amounts) M \$
TOTAL CONTRIBUTIONS N	(Sum of labels A to M)
Other transactions Allocated	d earnings or losses • \$
S1 \$ Retirement phase account balance roll	Inward lovers and transfers Outward lovers and Q \$
Retirement phase account balance – CDBIS	transfers ump Sum payments Income stream payments R2 \$ Code Code
TRIS Count CLOSING ACCOUNT	BALANCE \$ \$ (S1 plus S2 plus S3)
Accumulation of	hase value X1 \$
	hase value X2 \$

MEMBER 3 Title: Mr Other Miss Family name First given name Other given names Day Month Member's TFN Date of birth See the Privacy note in the Declaration. OPENING ACCOUNT BALANCE \$ Contributions Proceeds from primary residence disposal Refer to instructions for completing these labels. Н \$ Employer contributions Receipt date **A** \$ ABN of principal employer Assessable foreign superannuation fund amount Α1 Personal contributions Non-assessable foreign superannuation fund amount **B** \$ CGT small business retirement exemption Transfer from reserve: assessable amount CGT small business 15-year exemption amount Transfer from reserve: non-assessable amount Personal injury election Contributions from non-complying funds and previously non-complying funds т Spouse and child contributions Any other contributions (including Super Co-contributions and Low Income Super Amounts) Other third party contributions G M \$ TOTAL CONTRIBUTIONS N \$ (Sum of labels A to M) Loss Other transactions Allocated earnings 0\$ or losses Inward Accumulation phase account balance rollovers and **P**\$ transfers **S1**\$ Outward Retirement phase account balance rollovers and **Q** \$ transfers Non CDBIS Code Lump Sum R1 \$ **S2** \$ payments Retirement phase account balance Code - CDBIS Income stream R2 \$ **S3**\$ payments CLOSING ACCOUNT BALANCE \$ \$ TRIS Count (S1 plus S2 plus S3) Accumulation phase value X1 \$

Page 10

Sensitive (when completed)

Retirement phase value X2 \$

rot aivon nama	Other di	ven names
st given name	Other gr	vermanes
ember's TFN ee the Privacy note in the Decla	aration.	Date of birth / Month /
ontributions	OPENING ACCOUNT BALAN	ICE \$
Refer to instructions for co	mpleting these labels.	Proceeds from primary residence disposal H \$
Employer contributions A \$		Receipt date Day Month Year H1 / /
ABN of principal employ	ər	Assessable foreign superannuation fund amount I \$
Personal contributions B \$		Non-assessable foreign superannuation fund amount J
CGT small business retir	·	Transfer from reserve: assessable amount K
CGT small business 15-y D \$ Personal injury election	real exemption amount	Transfer from reserve: non-assessable amount L \$
E \$ Spouse and child contrib	outions	Contributions from non-complying funds and previously non-complying funds T \$
F \$ Other third party contribution		Any other contributions (including Super Co-contributions and Low Income Super Amounts)
G \$		M \$
	CONTRIBUTIONS N \$	
TOTAL	*	um of labels A to M)
	*	ings O \$
ther transactions Accumulation phase acc	Allocated earn or los	ings O \$ vard and P \$
ther transactions Accumulation phase acc	Allocated earnior los count balance rollovers trans Outworth rollovers trans Count balance rollovers trans	ings osses vard and offers Q \$
Accumulation phase account and the second se	Allocated earni or los count balance rollovers trans Outw rollovers trans Lump S payme	ings O \$ vard and P \$ vard and Q \$ sters vard and R1 \$
Accumulation phase accumulation phase accumulation phase accounts	Allocated earnior los count balance rollovers trans Outworn trans Lump S payme int balance lnco	ings O \$ vard and P \$ vard and Q \$ sters vard and R1 \$ Co

Section G: Suppleme	ntary member	information	
Title: Mr Mrs Miss Ms Family name	Other	Acc	ount status
First given name	Other give	en names	
Member's TFN See the Privacy note in the Declaration.	Date of birth Day Month	If deceased, date Year Day Month	te of death Year
Contributions	NING ACCOUNT BALANC	DE \$	
Refer to instructions for complet	ing these labels.	Proceeds from primary residence disposal H \$	
Employer contributions A \$ ABN of principal employer A1 Personal contributions B \$ CGT small business retirement C \$ CGT small business 15-year e D \$ Personal injury election E \$ Spouse and child contribution F \$ Other third party contributions G \$	xemption amount s	Receipt date Day Month Year H1 / Assessable foreign superannuation fund amount \$ Non-assessable foreign superannuation fund \$ Transfer from reserve: assessable amount \$ \$ Transfer from reserve: non-assessable amount \$ \$ Contributions from non-complying funds and previously non-complying funds \$ \$ Any other contributions (including Super Co-contributions and Low Income Super Amounts) \$ \$ \$ \$ \$ \$ \$ \$ \$ \$ \$ \$ \$ \$ \$ \$ \$ \$ \$	unt I amount
Other transactions	Allocated earning		Loss
Accumulation phase account \$1 \$	or losse Inwa palance rollovers ar transfe Outwa	res P\$	
Retirement phase account bal – Non CDBIS \$2 \$	ance rollovers ar transfe Lump Sur payment	nd Q \$ ers m p4 &	Code
Retirement phase account bal – CDBIS \$3 \$	Incom	m R2 \$	Code
TRIS Count CLO	SING ACCOUNT BALAN	ICE \$ \$ (S1 plus S2 plus S3)	

Accumulation phase value X1 \$

Retirement phase value X2 \$

MEMBER 6 Title: Mr Mrs Miss Ms Other	Code Account status
Family name	7.000um status
First given name	Other given names
Member's TFN See the Privacy note in the Declaration. Date of bird Day	th If deceased, date of death Month Year Day Month Year / / /
Contributions OPENING ACCOUNT E	BALANCE \$
Refer to instructions for completing these labels.	Proceeds from primary residence disposal H \$
Employer contributions A \$	Receipt date Day Month Year H1
ABN of principal employer A1 Personal contributions	Assessable foreign superannuation fund amount S Assessable foreign superannuation fund amount
B \$ CGT small business retirement exemption	Non-assessable foreign superannuation fund amount J \$ Transfer from reserve: assessable amount
C \$ CGT small business 15-year exemption amount D \$	K \$Transfer from reserve: non-assessable amountL \$
Personal injury election E \$	Contributions from non-complying funds and previously non-complying funds T \$
Spouse and child contributions F \$ Other third party contributions G \$	Any other contributions (including Super Co-contributions and Low Income Super Amounts) M \$
TOTAL CONTRIBUTIONS N	\$ (Sum of labels A to M)
Other transactions Allocated	d earnings or losses • \$
Accumulation phase account balance roll \$1 \$	Inward overs and transfers
- Non CDBİS	Outward overs and Q \$ transfers Code
Retirement phase account balance – CDBIS	Income stream payments R1 \$ Code Code
TRIS Count CLOSING ACCOUNT	BALANCE S \$ (S1 plus S2 plus S3)
Accumulation ph	nase value X1 \$

Retirement phase value X2 \$

MEMBER 7 Title: Mr Mrs Miss Ms Other Family name		Account status Code
First given name	Other given na	mes
Member's TFN See the Privacy note in the Declaration. Date of Day	of birth Month	Year If deceased, date of death Day Month Year / /
Contributions OPENING ACCOU	INT BALANCE §	5
Refer to instructions for completing these label	els.	roceeds from primary residence disposal
Employer contributions A \$ ABN of principal employer A1 Personal contributions B \$ CGT small business retirement exemption C \$ CGT small business 15-year exemption amo D \$ Personal injury election E \$ Spouse and child contributions F \$ Other third party contributions G \$	Ount Ti L Call A (in L L N N)	It / / / / / / / / / / / / / / / / / / /
Other transactions Allo	cated earnings or losses	O \$
Accumulation phase account balance \$1 \$ Retirement phase account balance	Inward rollovers and transfers Outward rollovers and	P \$ Q \$
- Non CDBIS S2 \$ Retirement phase account balance - CDBIS	transfers Lump Sum payments Income	Code Code
S3 \$ TRIS Count CLOSING ACCO	payments	
Accumulation	on phase value 】	 K1 \$

Retirement phase value X2 \$

Member's TFN See the Privacy note in the Declaration. Date of birth Day Month Year Day Month Year Contributions OPENING ACCOUNT BALANCE \$
See the Privacy note in the Declaration. Day Month Year Day Month Year A Month Year
Contributions OPENING ACCOUNT BALANCE \$
Refer to instructions for completing these labels. Proceeds from primary residence disposal H \$
Employer contributions A \$ ABN of principal employer A1 Personal contributions B \$ CGT small business retirement exemption C \$ CGT small business 15-year exemption amount D \$ Personal injury election E \$ Spouse and child contributions F \$ Other third party contributions G \$ Receipt date Day Month Year H1 // Assessable foreign superannuation fund amount I \$ Non-assessable foreign superannuation fund amount J \$ Transfer from reserve: assessable amount K \$ Transfer from reserve: non-assessable amount L \$ Contributions from non-complying funds and previously non-complying funds T \$ Any other contributions (including Super Co-contributions and Low Income Super Amounts) M \$
TOTAL CONTRIBUTIONS N \$ (Sum of labels A to M)
Other transactions Allocated earnings or losses Inward
Accumulation phase account balance S1 \$ Retirement phase account balance - Non CDBIS Accumulation phase account balance transfers Outward rollovers and transfers
S2 \$ Retirement phase account balance - CDBIS S3 \$ Retirement phase account balance - CDBIS R1 \$ Income stream payments R2 \$ payments
TRIS Count CLOSING ACCOUNT BALANCE \$ \$ (S1 plus \$2 plus \$3)
Accumulation phase value X1 \$

Retirement phase value X2 \$

Outstanding limited recourse borrowing arrangement amount **Y** \$

Section H: Assets and liabilities 15 ASSETS Listed trusts A\$ 15a Australian managed investments Unlisted trusts **B** \$ Insurance policy C\$ Other managed investments **D** \$ 15b Australian direct investments Cash and term deposits **E**\$ Limited recourse borrowing arrangements Debt securities **F**\$ Australian residential real property Loans G\$ Australian non-residential real property Listed shares **H** \$ **J2**\$ Unlisted shares | \$ Overseas real property **J3**\$ Australian shares Limited recourse borrowing arrangements ${f J}$ \$ **J4**\$ Overseas shares Non-residential **J5**\$ real property Residential Other real property **J6**\$ Collectables and personal use assets **M** \$ Property count **J7** Other assets **O** \$ 15c Other investments Crypto-Currency N \$ 15d Overseas direct investments Overseas shares **P**\$ Overseas non-residential real property Q \$ Overseas residential real property **R**\$ Overseas managed investments **\$**\$ Other overseas assets **T**\$ TOTAL AUSTRALIAN AND OVERSEAS ASSETS **U**\$ (Sum of labels A to T) 15e In-house assets Did the fund have a loan to, lease to A No \$ or investment in, related parties (known as in-house assets)

at the end of the income year?

15f Limited recourse borrowing arrangements

If the fund had an LRBA were the LRBA borrowings from a licensed financial institution?

No Yes

Did the members or related parties of the fund use personal guarantees or other security for the LRBA?

No Yes

16 LIABILITIES

Borrowings for limited recourse borrowing arrangements

V1 \$

Permissible temporary borrowings

V2\$

Other borrowings

V3\$

Borrowings V \$

Total member closing account balances (total of all **CLOSING ACCOUNT BALANCE**s from Sections F and G) **W** \$

x \$

Reserve accounts X S

Other liabilities Y \$

TOTAL LIABILITIES **Z** \$

Section I: Taxation of financial arrangements

17 Taxation of financial arrangements (TOFA)

Total TOFA gains **H** \$

Total TOFA losses | \$

Section J: Other information

Family trust election status

If the trust or fund has made, or is making, a family trust election, write the four-digit **income year specified** of the election (for example, for the 2019-20 income year, write **2020**).

If revoking or varying a family trust election, print **R** for revoke or print **V** for variation, and complete and attach the *Family trust election, revocation or variation* **2020**.

Interposed entity election status

If the trust or fund has an existing election, write the earliest income year specified. If the trust or fund is making one or more elections this year, write the earliest income year being specified and complete an *Interposed entity election or revocation 2020* for each election.

If revoking an interposed entity election, print **R**, and complete and attach the *Interposed entity election or revocation* **2020**.

O 1'	1/		
Section	ĸ.	Ioroti	nne
OCCUUNI	I \ .	ıaıaıı	uio



Penalties may be imposed for false or misleading information in addition to penalties relating to any tax shortfalls.

Before making this declaration check to ensure that all income has been disclosed and the annual return, all attached schedules and any additional documents are true and correct in every detail. If you leave labels blank, you will have specified a zero amount or the label was not applicable to you. If you are in doubt about any aspect of the annual return, place all the facts before the ATO.

The ATO is authorised by the Taxation Administration Act 1953 to request the provision of tax file numbers (TFNs). We will use the TFN to identify the entity in our records. It is not an offence not to provide the TFN. However if you do not provide the TFN, the processing of this form may be delayed.

Taxation law authorises the ATO to collect information and disclose it to other government agencies. For information about your privacy go to ato.gov.au/privacy

TRUSTEE'S OR DIRECTOR'S DECLARATION: I declare that, the current trustees and directors have authorised this annual returecords. I have received a copy of the audit report and are aware of any matters return, including any attached schedules and additional documentation is true a	s raised therein. The info	
Authorised trustee's, director's or public officer's signature		
	Date Day	Month Year
Preferred trustee or director contact details:		
Title: Mr Mrs Miss Ms Other Family name		
First given name Other given names		
Phone number Email address		
Non-individual trustee name (if applicable)		
ABN of non-individual trustee		1
Time taken to prepare and complete this annual re	eturn Hrs	
The Commissioner of Taxation, as Registrar of the Australian Business Register provide on this annual return to maintain the integrity of the register. For further		
TAX AGENT'S DECLARATION: I declare that the Self-managed superannuation fund annual return 2020 has bee provided by the trustees, that the trustees have given me a declaration stating the and correct, and that the trustees have authorised me to lodge this annual return Tax agent's signature	nat the information provid	
Tax tags it to organization	Date	Month Year
Tax agent's contact details		. ,
Title: Mr Mrs Miss Ms Other Family name		
First given name Other given names		
Tax agent's practice		
Tax agent's phone number Reference number	Tax aç	gent number

Investment Summary with Market Movement



Investmen	ıt	Units	Market	Market	Average	Accounting		Unrealised	_ Realised
			Price	Value	Cost	Cost	Overall	Current Year	Movement
Cash/Banl	k Accounts								
	Etrade Cash Account #9528		19,922.760000	19,922.76	19,922.76	19,922.76			
	Westpac - DIY Super Savings Account #1029		12,342.100000	12,342.10	12,342.10	12,342.10			
	Westpac - DIY Super Working Account #1010		0.040000	0.04	0.04	0.04			
				32,264.90		32,264.90			
Deposits F	Paid								
LDR	Lawton Daley Resources Pty Ltd	1.00	50,000.000000	50,000.00	50,000.00	50,000.00	0.00	0.00	0.00
				50,000.00		50,000.00	0.00	0.00	0.00
Shares in	Listed Companies (Australian)								
4DS.AX	4DS Memory Limited	27,000.00	0.046000	1,242.00	0.12	3,182.00	(1,940.00)	(405.00)	0.00
ACR.AX	Acrux Limited	10,000.00	0.145000	1,450.00	0.31	3,077.00	(1,627.00)	(400.00)	0.00
AWC.AX	Alumina Limited	0.00	1.625000	0.00	0.00	0.00	0.00	0.00	63.00
AMC.AX	Amcor Plc	500.00	14.480000	7,240.00	15.47	7,736.50	(496.50)	(496.50)	0.00
ANZ.AX	Australia & New Zealand Banking Group Limited	700.00	18.640000	13,048.00	22.33	15,628.50	(2,580.50)	(2,580.50)	0.00
BHP.AX	BHP Group Limited	0.00	35.820000	0.00	0.00	(0.01)	0.01	0.00	0.00
BGA.AX	Bega Cheese Limited	0.00	4.450000	0.00	0.00	0.00	0.00	0.00	137.50
BAL.AX	Bellamy's Australia Limited	0.00	13.230000	0.00	0.00	0.00	0.00	446.50	5,432.72
BBOZ.AX	Betashares Australian Strong Bear (hedge Fund)	500.00	8.800000	4,400.00	8.83	4,417.00	(17.00)	(17.00)	0.00
000.AX	Betashares Crude Oil Index Etf- currency Hedged (synthetic)	0.00	3.970000	0.00	0.00	0.00	0.00	0.00	311.00
BSL.AX	Bluescope Steel Limited	0.00	11.690000	0.00	0.00	0.00	0.00	0.00	428.00
BLD.AX	Boral Limited.	3,000.00	3.790000	11,370.00	5.29	15,872.50	(4,502.50)	(3,737.00)	0.00
BVS.AX	Bravura Solutions Limited.	1,000.00	4.500000	4,500.00	5.10	5,097.00	(597.00)	(597.00)	713.98
CLH.AX	Collection House Limited	1,850.00	1.085000	2,007.25	1.63	3,009.25	(1,002.00)	(231.25)	0.00
CPU.AX	Computershare Limited.	500.00	13.250000	6,625.00	12.75	6,377.00	248.00	248.00	(2,121.50)
CTD.AX	Corporate Travel Management Limited	0.00	9.690000	0.00	0.00	0.00	0.00	0.00	181.91
CGC.AX	Costa Group Holdings Limited	4,700.00	2.900000	13,630.00	3.77	17,716.76	(4,086.76)	(3,842.00)	0.00
CGCR.AX	Costa Group Holdings Limited	0.00	0.520000	0.00	0.00	0.00	0.00	0.00	567.75
DCN.AX	Dacian Gold Limited	0.00	0.445000	0.00	0.00	0.00	0.00	3,889.50	23.50
EHL.AX	Emeco Holdings Limited	3,000.00	0.995000	2,985.00	2.42	7,247.00	(4,262.00)	(4,262.00)	0.00

Investment Summary with Market Movement



		Market	Market	Average	Accounting		Unrealised	Realised
		Price	Value	Cost	Cost	Overall	Current Year	Movement
Evolution Mining Limited	0.00	5.670000	0.00	0.00	0.00	0.00	0.00	188.00
Fletcher Building Limited	0.00	3.450000	0.00	0.00	0.00	0.00	0.00	71.75
Fortescue Metals Group Ltd	0.00	13.850000	0.00	0.00	0.00	0.00	0.00	911.00
G.u.d. Holdings Limited	0.00	11.510000	0.00	0.00	0.00	0.00	0.00	182.53
Graincorp Limited	0.00	4.120000	0.00	0.00	0.00	0.00	245.30	292.70
Hansen Technologies Limited	2,000.00	2.910000	5,820.00	3.83	7,657.00	(1,837.00)	(1,837.00)	353.77
Idp Education Limited	0.00	15.490000	0.00	0.00	0.00	0.00	0.00	359.16
Iluka Resources Limited	0.00	8.540000	0.00	0.00	0.00	0.00	0.00	759.88
Inghams Group Limited	0.00	3.200000	0.00	0.00	0.00	0.00	0.00	276.00
Lendlease Group	0.00	12.370000	0.00	0.00	0.00	0.00	0.00	255.10
Link Administration Holdings Limited	0.00	4.100000	0.00	0.00	0.00	0.00	0.00	183.50
Mineral Resources Limited	0.00	21.170000	0.00	0.00	0.00	0.00	0.00	608.10
Monadelphous Group Limited	0.00	10.820000	0.00	0.00	0.00	0.00	0.00	461.00
Mortgage Choice Limited	0.00	0.650000	0.00	0.00	0.00	0.00	0.00	(920.00)
National Australia Bank Limited	1,230.00	18.220000	22,410.60	24.99	30,733.59	(8,322.99)	(10,455.00)	0.00
New Hope Corporation Limited	4,000.00	1.365000	5,460.00	2.73	10,934.00	(5,474.00)	(5,077.00)	0.00
Northern Star Resources Ltd	0.00	13.360000	0.00	0.00	0.00	0.00	0.00	1,566.42
Nufarm Limited	0.00	4.090000	0.00	0.00	0.00	0.00	612.48	14.52
OIL SEARCH LIMITED - 10 TOEA ORDINARY FULLY PAID	0.00	6.820000	0.00	0.00	0.00	0.00	537.00	331.00
Oil Search Limited	0.00	3.170000	0.00	0.00	0.00	0.00	0.00	266.42
Ooh!media Limited	0.00	0.910000	0.00	0.00	0.00	0.00	0.00	346.00
Pact Group Holdings Ltd	0.00	2.190000	0.00	0.00	0.00	0.00	197.00	1.00
Pendal Group Limited	1,000.00	5.970000	5,970.00	9.28	9,277.00	(3,307.00)	(3,307.00)	205.32
Pinnacle Investment Management Group Limited	0.00	3.920000	0.00	0.00	0.00	0.00	0.00	667.25
RIO Tinto Limited	0.00	97.960000	0.00	0.00	0.00	0.00	0.00	201.00
Reliance Worldwide Corporation Limited	1,500.00	2.940000	4,410.00	4.40	6,602.00	(2,192.00)	(1,687.50)	115.50
Senetas Corporation Limited	24,000.00	0.047000	1,128.00	0.13	3,185.91	(2,057.91)	(348.91)	0.00
Senex Energy Limited	3,000.00	0.225000	675.00	0.84	2,510.00	(1,835.00)	(390.00)	0.00
South32 Limited	4,000.00	2.040000	8,160.00	3.13	12,514.00	(4,354.00)	(3,877.00)	0.00
St Barbara Limited	0.00	3.150000	0.00	0.00	0.00	0.00	912.00	329.00
	Fletcher Building Limited Fortescue Metals Group Ltd G.u.d. Holdings Limited Graincorp Limited Hansen Technologies Limited Idp Education Limited Iluka Resources Limited Iluka Resources Limited Inghams Group Limited Lendlease Group Link Administration Holdings Limited Mineral Resources Limited Monadelphous Group Limited Mortgage Choice Limited National Australia Bank Limited New Hope Corporation Limited Northern Star Resources Ltd Nufarm Limited OIL SEARCH LIMITED - 10 TOEA ORDINARY FULLY PAID Oil Search Limited Pact Group Holdings Ltd Pendal Group Limited Pinnacle Investment Management Group Limited RIO Tinto Limited Reliance Worldwide Corporation Limited Senetas Corporation Limited Senex Energy Limited South32 Limited	Fletcher Building Limited 0.00 Fortescue Metals Group Ltd 0.00 G.u.d. Holdings Limited 0.00 Hansen Technologies Limited 2,000.00 Idp Education Limited 0.00 Iluka Resources Limited 0.00 Inghams Group Limited 0.00 Lendlease Group 0.00 Link Administration Holdings Limited 0.00 Monadelphous Group Limited 0.00 Mortgage Choice Limited 0.00 National Australia Bank Limited 1,230.00 New Hope Corporation Limited 0.00 Northern Star Resources Ltd 0.00 Nufarm Limited 0.00 Oll SEARCH LIMITED - 10 TOEA ORDINARY FULLY PAID Oil Search Limited 0.00 Pendal Group Limited 0.00 Pendal Group Limited 1,000 Pendal Group Limited 0.00 Pinnacle Investment Management Group Limited 0.00 Reliance Worldwide Corporation 1,500.00 Limited 0.00 Reliance Worldwide Corporation 1,500.00 Senex Energy Limited 3,000.00 South32 Limited 3,000.00 South32 Limited 4,000.00	Fletcher Building Limited	Flatcher Building Limited 0.00 3.450000 0.0				

Investment Summary with Market Movement



Investmer	nt	Units	Market	Market	Average	Accounting		Unrealised	Realised
			Price	Value	Cost	Cost	Overall	Current Year	Movement
SYR.AX	Syrah Resources Limited	6,000.00	0.275000	1,650.00	1.22	7,339.00	(5,689.00)	(4,142.00)	0.00
TLM.AX	Talisman Mining Limited	0.00	0.165000	0.00	0.00	(1,562.50)	1,562.50	0.00	0.00
TLS.AX	Telstra Corporation Limited	4,000.00	3.130000	12,520.00	5.29	21,150.00	(8,630.00)	(2,880.00)	0.00
SGR.AX	The Star Entertainment Group Limited	0.00	2.840000	0.00	0.00	0.00	0.00	0.00	521.00
TPM.AX	Tpg Telecom Limited	0.00	8.930000	0.00	0.00	0.00	0.00	0.00	286.00
TWE.AX	Treasury Wine Estates Limited	700.00	10.480000	7,336.00	12.14	8,498.00	(1,162.00)	(825.00)	211.96
WEB.AX	Webjet Limited	0.00	3.320000	0.00	0.00	0.00	0.00	0.00	833.31
WBC.AX	Westpac Banking Corporation	600.00	17.950000	10,770.00	21.47	12,883.00	(2,113.00)	(2,113.00)	0.00
WHC.AX	Whitehaven Coal Limited	4,000.00	1.430000	5,720.00	3.62	14,485.58	(8,765.58)	(8,765.58)	0.00
WPL.AX	Woodside Petroleum Ltd	0.00	21.650000	0.00	0.00	0.00	0.00	0.00	57.00
WOW.AX	Woolworths Limited	0.00	37.280000	0.00	0.00	0.00	0.00	4,234.70	(410.88)
WOR.AX	Worley Limited	0.00	8.720000	0.00	0.00	0.00	0.00	0.00	540.38
				160,526.85		235,567.08	(75,040.23)	(50,950.76)	15,802.55
Units in Li	isted Unit Trusts (Australian)								
SCG.AX	Scentre Group	0.00	2.170000	0.00	0.00	0.00	0.00	347.00	(135.00)
				0.00		0.00	0.00	347.00	(135.00)
				242,791.75		317,831.98	(75,040.23)	(50,603.76)	15,667.55

Investment Performance



Investme	ent	Opening Value	Purchases / Additions	Sales / Reductions	Closing Value	Realised Market Gain	Unrealised Market Gain	Net Income	Income and Market Gain	Return %
Bank Acc	ounts									
	Etrade Cash Account #9528	11,462.15	0.00	0.00	19,922.76	0.00	0.00	25.61	25.61	0.22 %
	Westpac - DIY Super Savings Account #1029	9,051.85	0.00	0.00	12,342.10	0.00	0.00	8.95	8.95	0.10 %
	Westpac - DIY Super Working Account #1010	0.04	0.00	0.00	0.04	0.00	0.00	0.00	0.00	0.00 %
		20,514.04	0.00	0.00	32,264.90	0.00	0.00	34.56	34.56	0.17 %
Deposits I	Paid									
LDR	Lawton Daley Resources Pty Ltd	50,000.00	0.00	0.00	50,000.00	0.00	0.00	0.00	0.00	0.00 %
		50,000.00	0.00	0.00	50,000.00	0.00	0.00	0.00	0.00	0.00 %
Shares in	Listed Companies (Australia	an)								
4DS.AX	4DS Memory Limited	1,647.00	0.00	0.00	1,242.00	0.00	(405.00)	0.00	(405.00)	(24.59) %
ACR.AX	Acrux Limited	1,850.00	0.00	0.00	1,450.00	0.00	(400.00)	0.00	(400.00)	(21.62) %
ALQ.AX	Als Limited	0.00	0.00	0.00	0.00	0.00	0.00	132.25	132.25	0.00 %
AWC.AX	Alumina Limited	0.00	7,172.00	7,172.00	0.00	63.00	0.00	279.80	342.80	0.00 %
AMC.AX	Amcor Plc	0.00	7,736.50	0.00	7,240.00	0.00	(496.50)	174.00	(322.50)	(4.17) %
ANZ.AX	Australia & New Zealand Banking Group Limited	0.00	15,628.50	0.00	13,048.00	0.00	(2,580.50)	0.00	(2,580.50)	(16.51) %
BGA.AX	Bega Cheese Limited	0.00	6,399.50	6,399.50	0.00	137.50	0.00	117.86	255.36	0.00 %
BAL.AX	Bellamy's Australia Limited	10,387.50	8,856.61	19,690.61	0.00	5,432.72	446.50	0.00	5,879.22	(1,316.73) %
BBOZ.AX	Betashares Australian Strong Bear (hedge Fund)	0.00	4,417.00	0.00	4,400.00	0.00	(17.00)	0.00	(17.00)	(0.38) %
000.AX	Betashares Crude Oil Index Etf-currency Hedged (synthetic)	0.00	4,967.00	4,967.00	0.00	311.00	0.00	0.00	311.00	0.00 %
BSL.AX	Bluescope Steel Limited	0.00	6,557.00	6,557.00	0.00	428.00	0.00	0.00	428.00	0.00 %
BLD.AX	Boral Limited.	7,680.00	7,427.00	0.00	11,370.00	0.00	(3,737.00)	591.96	(3,145.04)	(20.82) %
BVS.AX	Bravura Solutions Limited.	0.00	16,585.52	11,488.52	4,500.00	713.98	(597.00)	72.00	188.98	3.71 %
CLH.AX	Collection House Limited	2,238.50	0.00	0.00	2,007.25	0.00	(231.25)	108.36	(122.89)	(5.49) %

Investment Performance



Investme	nt	Opening Value	Purchases / Additions	Sales / Reductions	Closing Value	Realised Market Gain	Unrealised Market Gain	Net Income	Income and Market Gain	Return %
CPU.AX	Computershare Limited.	0.00	15,139.00	8,762.00	6,625.00	(2,121.50)	248.00	129.79	(1,743.71)	(27.34) %
CTD.AX	Corporate Travel Management Limited	0.00	7,680.39	7,680.39	0.00	181.91	0.00	0.00	181.91	0.00 %
CGC.AX	Costa Group Holdings Limited	4,848.00	12,624.00	0.00	13,630.00	0.00	(3,842.00)	369.29	(3,472.71)	(19.88) %
CGCR.AX	Costa Group Holdings Limited	0.00	0.00	0.00	0.00	567.75	0.00	0.00	567.75	0.00 %
DCN.AX	Dacian Gold Limited	3,180.00	0.00	7,069.50	0.00	23.50	3,889.50	0.00	3,913.00	(100.60) %
EHL.AX	Emeco Holdings Limited	0.00	7,247.00	0.00	2,985.00	0.00	(4,262.00)	0.00	(4,262.00)	(58.81) %
EVN.AX	Evolution Mining Limited	0.00	8,597.00	8,597.00	0.00	188.00	0.00	0.00	188.00	0.00 %
FBU.AX	Fletcher Building Limited	0.00	7,712.00	7,712.00	0.00	71.75	0.00	0.00	71.75	0.00 %
FMG.AX	Fortescue Metals Group Ltd	0.00	9,137.00	9,137.00	0.00	911.00	0.00	411.43	1,322.43	0.00 %
GUD.AX	G.u.d. Holdings Limited	0.00	7,067.00	7,067.00	0.00	182.53	0.00	214.29	396.82	0.00 %
GNC.AX	Graincorp Limited	9,803.10	0.00	10,048.40	0.00	292.70	245.30	0.00	538.00	(219.32) %
HSN.AX	Hansen Technologies Limited	0.00	14,726.23	7,069.23	5,820.00	353.77	(1,837.00)	73.63	(1,409.60)	(18.41) %
IEL.AX	Idp Education Limited	0.00	6,671.84	6,671.84	0.00	359.16	0.00	0.00	359.16	0.00 %
ILU.AX	Iluka Resources Limited	0.00	17,303.12	17,303.12	0.00	759.88	0.00	0.00	759.88	0.00 %
ING.AX	Inghams Group Limited	0.00	6,377.00	6,377.00	0.00	276.00	0.00	0.00	276.00	0.00 %
LLC.AX	Lendlease Group	0.00	7,092.90	7,092.90	0.00	255.10	0.00	0.00	255.10	0.00 %
LNK.AX	Link Administration Holdings Limited	0.00	8,237.00	8,237.00	0.00	183.50	0.00	267.86	451.36	0.00 %
MIN.AX	Mineral Resources Limited	0.00	14,862.90	14,862.90	0.00	608.10	0.00	0.00	608.10	0.00 %
MND.AX	Monadelphous Group Limited	0.00	7,732.00	7,732.00	0.00	461.00	0.00	0.00	461.00	0.00 %
MOC.AX	Mortgage Choice Limited	0.00	4,292.00	4,292.00	0.00	(920.00)	0.00	0.00	(920.00)	0.00 %
NAB.AX	National Australia Bank Limited	32,865.60	0.00	0.00	22,410.60	0.00	(10,455.00)	4,375.29	(6,079.71)	(18.50) %
NHC.AX	New Hope Corporation Limited	5,420.00	5,117.00	0.00	5,460.00	0.00	(5,077.00)	857.15	(4,219.85)	(40.05) %
NST.AX	Northern Star Resources Ltd	0.00	7,834.00	7,834.00	0.00	1,566.42	0.00	0.00	1,566.42	0.00 %
NUF.AX	Nufarm Limited	8,200.00	0.00	8,812.48	0.00	14.52	612.48	0.00	627.00	(102.37) %
24/02/2021	10:56:53									

Investment Performance



Investme	nt	Opening Value	Purchases / Additions	Sales / Reductions	Closing Value	Realised Market Gain	Unrealised Market Gain	Net Income	Income and Market Gain	Return %
OSH.AX	Oil Search Limited	0.00	7,516.58	7,516.58	0.00	266.42	0.00	73.33	339.75	0.00 %
OSH	OIL SEARCH LIMITED - 10 TOEA ORDINARY FULLY PAID	6,820.00	0.00	7,357.00	0.00	331.00	537.00	0.00	868.00	(161.64) %
OML.AX	Ooh!media Limited	0.00	7,227.00	7,227.00	0.00	346.00	0.00	0.00	346.00	0.00 %
PGH.AX	Pact Group Holdings Ltd	5,580.00	0.00	5,777.00	0.00	1.00	197.00	0.00	198.00	(100.51) %
PDL.AX	Pendal Group Limited	0.00	16,211.68	6,934.68	5,970.00	205.32	(3,307.00)	0.00	(3,101.68)	(33.43) %
PNI.AX	Pinnacle Investment Management Group Limited	0.00	7,033.25	7,033.25	0.00	667.25	0.00	0.00	667.25	0.00 %
RWC.AX	Reliance Worldwide Corporation Limited	5,280.00	6,602.00	5,784.50	4,410.00	115.50	(1,687.50)	107.14	(1,464.86)	(24.02) %
RIO.AX	RIO Tinto Limited	0.00	8,827.50	8,827.50	0.00	201.00	0.00	0.00	201.00	0.00 %
SEN.AX	Senetas Corporation Limited	1,488.00	0.00	11.09	1,128.00	0.00	(348.91)	0.00	(348.91)	(23.62) %
SXY.AX	Senex Energy Limited	1,065.00	0.00	0.00	675.00	0.00	(390.00)	0.00	(390.00)	(36.62) %
S32.AX	South32 Limited	6,360.00	5,677.00	0.00	8,160.00	0.00	(3,877.00)	425.86	(3,451.14)	(28.67) %
SBM.AX	St Barbara Limited	7,350.00	5,797.00	14,059.00	0.00	329.00	912.00	0.00	1,241.00	(136.07) %
SYR.AX	Syrah Resources Limited	2,640.00	3,152.00	0.00	1,650.00	0.00	(4,142.00)	0.00	(4,142.00)	(71.51) %
TLS.AX	Telstra Corporation Limited	15,400.00	0.00	0.00	12,520.00	0.00	(2,880.00)	914.28	(1,965.72)	(12.76) %
SGR.AX	The Star Entertainment Group Limited	0.00	6,707.00	6,707.00	0.00	521.00	0.00	0.00	521.00	0.00 %
TPM.AX	Tpg Telecom Limited	0.00	4,229.50	4,229.50	0.00	286.00	0.00	0.00	286.00	0.00 %
TWE.AX	Treasury Wine Estates Limited	7,460.00	8,498.00	7,797.00	7,336.00	211.96	(825.00)	200.00	(413.04)	(5.06) %
WEB.AX	Webjet Limited	0.00	7,587.69	7,587.69	0.00	833.31	0.00	0.00	833.31	0.00 %
WBC.AX	Westpac Banking Corporation	0.00	12,883.00	0.00	10,770.00	0.00	(2,113.00)	0.00	(2,113.00)	(16.40) %
WHC.AX	Whitehaven Coal Limited	0.00	14,485.58	0.00	5,720.00	0.00	(8,765.58)	716.57	(8,049.01)	(55.57) %
WPL.AX	Woodside Petroleum Ltd	0.00	13,230.00	13,230.00	0.00	57.00	0.00	152.11	209.11	0.00 %
WOW.AX	Woolworths Limited	48,117.04	0.00	52,351.74	0.00	(410.88)	4,234.70	0.00	3,823.82	(90.30) %
WOR.AX	Worley Limited	0.00	15,927.27	15,927.27	0.00	540.38	0.00	0.00	540.38	0.00 %
		195,679.74	412,788.06	396,990.19	160,526.85	15,802.55	(50,950.76)	10,764.25	(24,383.96)	(11.53) %

Investment Performance



Investment		Opening Value	Purchases / Additions	Sales / Reductions			Net Income	Income and Market Gain	Return %	
Units in L	isted Unit Trusts (A	Australian)								
SCG.AX	Scentre Group	3,840.00	0.00	4,187.00	0.00	(135.00)	347.00	0.00	212.00	(61.10) %
		3,840.00	0.00	4,187.00	0.00	(135.00)	347.00	0.00	212.00	(61.10) %
		270,033.78	412,788.06	401,177.19	242,791.75	15,667.55	(50,603.76)	10,798.81	(24,137.40)	(8.57) %

The Property Plus Superannuation Fund Investment Income Report

Investmei	nt	Total Income	Franked	Unfranked	Interest/ Other	Franking Credits	Foreign Income	Foreign Credits * 1	ssessable Income (Excl. Capital Gains) * 2	Other TFN Deductions Credits	Distributed Capital Gains	
Bank Acc	ounts								· · · · · · · · · · · · · · · · · · ·			
	Etrade Cash Account #9528	25.61			25.61	0.00	0.00	0.00	25.61		0.00	0.00
	Westpac - DIY Super Savings Account #1029	8.95			8.95	0.00	0.00	0.00	8.95		0.00	0.00
		34.56			34.56	0.00	0.00	0.00	34.56		0.00	0.00
Shares in	Listed Companies (Australian	1)										
ALQ.AX	Als Limited	115.00	40.25	74.75		17.25			132.25	0.00		
AWC.AX	Alumina Limited	195.86	195.86	0.00		83.94			279.80	0.00		
AMC.AX	Amcor Plc	174.00	0.00	174.00		0.00			174.00	0.00		
BGA.AX	Bega Cheese Limited	82.50	82.50	0.00		35.36			117.86	0.00		
BLD.AX	Boral Limited.	487.50	243.75	243.75		104.46			591.96	0.00		
BVS.AX	Bravura Solutions Limited.	72.00	0.00	72.00		0.00			72.00	0.00		
CLH.AX	Collection House Limited	75.85	75.85	0.00		32.51			108.36	0.00		
CPU.AX	Computershare Limited.	115.00	34.50	80.50		14.79			129.79	0.00		
CGC.AX	Costa Group Holdings Limited	258.50	258.50	0.00		110.79			369.29	0.00		
FMG.AX	Fortescue Metals Group Ltd	288.00	288.00	0.00		123.43			411.43	0.00		
GUD.AX	G.u.d. Holdings Limited	150.00	150.00	0.00		64.29			214.29	0.00		
HSN.AX	Hansen Technologies Limited	60.00	31.80	28.20		13.63			73.63	0.00		
LNK.AX	Link Administration Holdings Limited	187.50	187.50	0.00		80.36			267.86	0.00		
NAB.AX	National Australia Bank Limited	3,062.70	3,062.70	0.00		1,312.59			4,375.29	0.00		
NHC.AX	New Hope Corporation Limited	600.00	600.00	0.00		257.15			857.15	0.00		
OSH.AX	Oil Search Limited	73.33		73.33					73.33	0.00		
RWC.AX	Reliance Worldwide Corporation Limited	75.00	75.00	0.00		32.14			107.14	0.00		
S32.AX	South32 Limited	298.10	298.10	0.00		127.76			425.86	0.00		
TLS.AX	Telstra Corporation Limited	640.00	640.00	0.00		274.28			914.28	0.00		
TWE.AX	Treasury Wine Estates Limited	140.00	140.00	0.00		60.00			200.00	0.00		
WHC.AX	Whitehaven Coal Limited	660.00	132.00	528.00		56.57			716.57	0.00		
WPL.AX	Woodside Petroleum Ltd	106.48	106.48	0.00		45.63			152.11	0.00		

Investment Income Report





Investment	Total Income	Franked	Unfranked	Interest/ Other	Franking Credits	Foreign Income	Foreign Credits * 1	Assessable Income (Excl. Capital Gains) * 2	Other TFN Deductions Credits	Distributed Capital Gains	Non- Assessable Payments
	7,917.32	6,642.79	1,274.53		2,846.93			10,764.25	0.00		
	7,951.88	6,642.79	1,274.53	34.56	2,846.93	0.00	0.00	10,798.81	0.00	0.00	0.00

Total Assessable Income	10,798.81
Net Capital Gain	0.00
Assessable Income (Excl. Capital Gains)	10,798.81

^{* 1} Includes foreign credits from foreign capital gains.

^{*2} Assessable Income in the SMSF Annual Return will be different as capital gains and losses from disposals of assets have not been included. For a breakdown of Distributed Capital Gains and Non-Assessable Payments refer to Distributions Reconciliation Report.

The Property Plus Superannuation Fund Investment Total Return Report



As at 30 June 2020

Investmen	t	Units	Market Price	Market Value	Accounting Cost	Unrealised Gain/(Loss)	Gain/ (Loss)%	YTD Income * (Gross)	Income Since* Held (Gross)
Cash/Banl	k Accounts								
	Etrade Cash Account #9528		19,922.760000	19,922.76	19,922.76			25.61	1,519.20
	Westpac - DIY Super Savings Account #1029		12,342.100000	12,342.10	12,342.10			8.95	8,227.23
	Westpac - DIY Super Working Account #1010		0.040000	0.04	0.04				555.09
				32,264.90	32,264.90		0.00 %	34.56	10,301.52
Deposits F	Paid								
LDR	Lawton Daley Resources Pty Ltd	1.00	50,000.000000	50,000.00	50,000.00	0.00	0.00 %		
				50,000.00	50,000.00	0.00	0.00 %		
Shares in	Listed Companies (Australia	an)							
4DS.AX	4DS Memory Limited	27,000.00	0.046000	1,242.00	3,182.00	(1,940.00)	(60.97) %		
ACR.AX	Acrux Limited	10,000.00	0.145000	1,450.00	3,077.00	(1,627.00)	(52.88) %		
AMC.AX	Amcor Plc	500.00	14.480000	7,240.00	7,736.50	(496.50)	(6.42) %	174.00	174.00
ANZ.AX	Australia & New Zealand Banking Group Limited	700.00	18.640000	13,048.00	15,628.50	(2,580.50)	(16.51) %		27,634.68
BBOZ.AX	Betashares Australian Strong Bear (hedge Fund)	500.00	8.800000	4,400.00	4,417.00	(17.00)	(0.38) %		
BLD.AX	Boral Limited.	3,000.00	3.790000	11,370.00	15,872.50	(4,502.50)	(28.37) %	591.96	670.89
BVS.AX	Bravura Solutions Limited.	1,000.00	4.500000	4,500.00	5,097.00	(597.00)	(11.71) %	72.00	72.00
CLH.AX	Collection House Limited	1,850.00	1.085000	2,007.25	3,009.25	(1,002.00)	(33.30) %	108.36	319.79
CPU.AX	Computershare Limited.	500.00	13.250000	6,625.00	6,377.00	248.00	3.89 %	129.79	129.79
CGC.AX	Costa Group Holdings Limited	4,700.00	2.900000	13,630.00	17,716.76	(4,086.76)	(23.07) %	369.29	369.29
EHL.AX	Emeco Holdings Limited	3,000.00	0.995000	2,985.00	7,247.00	(4,262.00)	(58.81) %		
HSN.AX	Hansen Technologies Limited	2,000.00	2.910000	5,820.00	7,657.00	(1,837.00)	(23.99) %	73.63	73.63
NAB.AX	National Australia Bank Limited	1,230.00	18.220000	22,410.60	30,733.59	(8,322.99)	(27.08) %	4,375.29	4,375.29
NHC.AX	New Hope Corporation Limited	4,000.00	1.365000	5,460.00	10,934.00	(5,474.00)	(50.06) %	857.15	1,085.72
PDL.AX	Pendal Group Limited	1,000.00	5.970000	5,970.00	9,277.00	(3,307.00)	(35.65) %		
RWC.AX	Reliance Worldwide Corporation Limited	1,500.00	2.940000	4,410.00	6,602.00	(2,192.00)	(33.20) %	107.14	107.14

24/02/2021 10:56:53

Investment Total Return Report

Investme	nt	Units	Market Price	Market Value	Accounting Cost	Unrealised Gain/(Loss)	Gain/ (Loss)%	YTD Income* (Gross)	Income Since* Held (Gross)
SEN.AX	Senetas Corporation Limited	24,000.00	0.047000	1,128.00	3,185.91	(2,057.91)	(64.59) %		88.78
SXY.AX	Senex Energy Limited	3,000.00	0.225000	675.00	2,510.00	(1,835.00)	(73.11) %		
S32.AX	South32 Limited	4,000.00	2.040000	8,160.00	12,514.00	(4,354.00)	(34.79) %	425.86	425.86
SYR.AX	Syrah Resources Limited	6,000.00	0.275000	1,650.00	7,339.00	(5,689.00)	(77.52) %		
TLS.AX	Telstra Corporation Limited	4,000.00	3.130000	12,520.00	21,150.00	(8,630.00)	(40.80) %	914.28	4,399.98
TWE.AX	Treasury Wine Estates Limited	700.00	10.480000	7,336.00	8,498.00	(1,162.00)	(13.67) %	200.00	328.57
WBC.AX	Westpac Banking Corporation	600.00	17.950000	10,770.00	12,883.00	(2,113.00)	(16.40) %		
WHC.AX	Whitehaven Coal Limited	4,000.00	1.430000	5,720.00	14,485.58	(8,765.58)	(60.51) %	716.57	716.57
				160,526.85	237,129.59	(76,602.74)	(32.30) %	9,115.32	40,971.98
				242,791.75	319,394.49	(76,602.74)	(23.98) %	9,149.88	51,273.50





^{*} Gross income includes the cash component and credits

Minutes of a meeting of the Trustee(s)



held on 23 December 2020 at 48a Torrens Street, TORRENSVILLE, South Australia 5031

PRESENT: Stephen Mark Osborn and Linda Osborn **MINUTES:** The Chair reported that the minutes of the previous meeting had been signed as a true record. FINANCIAL STATEMENTS OF It was resolved that the financial statements would be prepared as special purpose financial statements as, in the opinion of the trustee(s), the **SUPERANNUATION FUND:** superannuation fund is a non-reporting entity and therefore is not required to comply with all Australian Accounting Standards. The Chair tabled the financial statements and notes to the financial statements of the superannuation fund in respect of the year ended 30 June 2020 and it was resolved that such statements be and are hereby adopted as tabled. TRUSTEE'S DECLARATION: It was resolved that the trustee's declaration of the superannuation fund be signed. ANNUAL RETURN: Being satisfied that the fund had complied with the requirements of the Superannuation Industry (Supervision) Act 1993 (SISA) and Regulations during the year ended 30 June 2020, it was resolved that the annual return be approved, signed and lodged with the Australian Taxation Office. TRUST DEED: The Chair tabled advice received from the fund's legal adviser confirming that the fund's trust deed is consistent with all relevant superannuation and trust law. INVESTMENT STRATEGY: The allocation of the fund's assets and the fund's investment performance over this financial year were reviewed and found to be within the acceptable ranges outlined in the investment strategy. After considering the risk, rate of return and liquidity of the investments and the ability of the fund to discharge its existing liabilities, it was resolved that the investment strategy continues to reflect the purposes and circumstances of the fund and its members. Accordingly, no changes in the investment strategy were required. **INSURANCE COVER:** The trustee(s) reviewed the current life and total and permanent disability insurance coverage on offer to the members and resolved that the current insurance arrangements were appropriate for the fund. **ALLOCATION OF INCOME:** It was resolved that the income of the fund would be allocated to the members based on their average daily balance (an alternative allocation basis may be percentage of opening balance). INVESTMENT ACQUISITIONS: It was resolved to ratify the investment acquisitions throughout the financial year ended 30 June 2020. **INVESTMENT DISPOSALS:** It was resolved to ratify the investment disposals throughout the financial year ended 30 June 2020. **AUDITORS:** It was resolved that Anthony Boys

of

Po Box 3376, Rundle Mall, South Australia 5000

act as auditors of the Fund for the next financial year.

TAX AGENTS:

Minutes of a meeting of the Trustee(s)



held on 23 December 2020 at 48a Torrens Street, TORRENSVILLE, South Australia 5031

It was resolved that

	Simon Langston
	act as tax agents of the Fund for the next financial year.
TRUSTEE STATUS:	Each of the trustee(s) confirmed that they are qualified to act as trustee(s) of the fund and that they are not disqualified persons as defined by s 120 of the SISA.
CONTRIBUTIONS RECEIVED:	It was resolved that the contributions during the year be allocated to members on the basis of the schedule provided by the principal Fund employer.
ACCEPTANCE OF ROLLOVERS:	The trustee has ensured that any rollover made to the Fund, meets the requirements of the Fund's deed and does not breach the superannuation laws in relation to:
	 making rollover between Funds; and, breaching the Fund or the member investment strategy.
	The trustee has reviewed the rollover and received advice that the rollover is in accordance with the Trust Deed and the rules of the Fund and the superannuation laws. As such the trustee has resolved to accept the rollover or behalf of the member.
PAYMENT OF BENEFITS:	The trustee has ensured that any payment of benefits made from the Fund, meets the requirements of the Fund's deed and does not breach the superannuation laws in relation to:
	 making payments to members; and, breaching the Fund or the member investment strategy.
	The trustee has reviewed the payment of the benefit and received advice that
	the transfer is in accordance with the Deed and the superannuation laws. As
	such the trustee has resolved to allow the payment of the benefits on behalf of
	the member.
CLOSURE:	All resolutions for this meeting were made in accordance with the SISA and Regulations.
	There being no further business the meeting then closed.
	Signed as a true record –
	Linda Oakara
	Linda Osborn
	Chairperson