Contributions Report

As at 30 June 2023

MEMBER AGE:

Mr Alan Jennings 94 (at 30/06/2023)

DATE OF BIRTH: STATUS:

17 Jun 1929

Member must meet the work test criteria to make further contributions.

'Bring Forward Rule' can NOT be triggered this year; member was 75 or older.

Contribution Summary

	Note	2023	2022	2021
Concessional Cap	1,6			
- General		27,500.00	27,500.00	25,000.00
- Unused Carried Forward		102,500.00	75,000.00	50,000.00
- Maximum		130,000.00	102,500.00	75,000.00
Concessional Claimed (Member)		-	-	-
Concessional Claimed (Linked)		-	-	-
Concessional Claimed (External)		-	-	-
Allowable to 30/06/2023		130,000.00	102,500.00	75,000.00
Non-Concessional Cap	1	-	-	_
Concessional Excess		-	-	-
Non-Concessional Claimed (Member)		-	-	-
Non-Concessional Claimed (Linked)		-	-	-
Non-Concessional Claimed (External)		-	-	-
Allowable to 30/06/2023		-	-	-
Non-Concessional Excess		-	-	-
Total Super Balance	8	177,190.79	169,731.17	177,371.92
Previous Year Non-Concessional - Trigger Ye	ar Activated	2022		0.00
		2021		0.00

Notes

6.If the Total Super Balance at 30/06 prior is equal to or greater than the general transfer balance cap your Non-Concessional Cap for this income year is zero 8.If the Total Super Balance at 30/06 prior is less than \$500,000 unused concessional contributions in previous years may be brought forward commencing 1/7/2018. The Total Super Balance does not include any balances in other Superannuation Funds

^{1.} These figures should not be relied upon without confirming prior year contributions. Your Non-Concessional Contributions and bring forward entitlement may be reduced if you have balances in other Superannuation Funds

Contributions Report

As at 30 June 2023

MEMBER AGE:

Mrs Susan Jennings 79 (at 30/06/2023)

DATE OF BIRTH: STATUS:

03 Jun 1944 Member must meet the work test criteria to make further contributions.

'Bring Forward Rule' can NOT be triggered this year; member was 75 or older.

Contribution Summary

	Note	2023	2022	2021
Concessional Cap	1,6			
- General		27,500.00	27,500.00	25,000.00
- Unused Carried Forward		102,500.00	75,000.00	50,000.00
- Maximum		27,500.00	27,500.00	25,000.00
Concessional Claimed (Member)		-	-	-
Concessional Claimed (Linked)		-	-	-
Concessional Claimed (External)		-	-	-
Allowable to 30/06/2023		27,500.00	27,500.00	25,000.00
Non-Concessional Cap	1	-	-	-
Concessional Excess		-	-	-
Non-Concessional Claimed (Member)		-	-	-
Non-Concessional Claimed (Linked)		-	-	-
Non-Concessional Claimed (External)		-	-	-
Allowable to 30/06/2023		-	-	-
Non-Concessional Excess		-	-	-
Total Super Balance	8	3,444,410.13	3,651,022.87	3,594,817.68
Previous Year Non-Concessional - Trigger Year Activate	ed	2022		0.00
		2021		0.00

Notes

6.If the Total Super Balance at 30/06 prior is equal to or greater than the general transfer balance cap your Non-Concessional Cap for this income year is zero

8.If the Total Super Balance at 30/06 prior is less than \$500,000 unused concessional contributions in previous years may be brought forward commencing 1/7/2018. The Total Super Balance does not include any balances in other Superannuation Funds

^{1.} These figures should not be relied upon without confirming prior year contributions. Your Non-Concessional Contributions and bring forward entitlement may be reduced if you have balances in other Superannuation Funds

Trial Balance

As at 30 June 2023

				2023		2022
Account Number	Account Description	Units	Debit \$	Credit \$	Debit \$	Credit \$
106	Pension Member Balance	•				
106 00002 106 00004	Jennings, Alan Jennings, Susan			169,731.17 1,370,678.24		177,371.92 1,375,439.57
125	Accumulation Member B	alance				
125 00003	Jennings, Susan			2,280,344.63		2,219,378.11
205	Australian Listed Shares					
205 00003	NABPF : Nat. Bank Cap Note Bbsw+4.00% PERP					
		4,953.0000	514,854.44		512,189.73	
205 0117	Amcor Limited	3,000.0000	44,580.00		-	
205 0146	ANZ Banking Grp Ltd	3,734.0000	88,533.14		77,105.00	
205 0380	BHP Billiton Limited	6,895.0000	310,206.05		284,418.75	
205 0592	Colesgroup Ordinary Fully F	Paid 6,350.0000	116,967.00		113,093.50	
205 0736	Westpac Capital Notes Defe Settlement					
		5,000.0000	510,895.00		510,750.00	
205 0995	Fortescue Metals Grp	10,000.0000	221,800.00		175,300.00	
205 1671	National Aust. Bank	13,540.0000	357,049.80		370,860.60	
205 1948	QBE Insurance Group	3,040.0000	47,636.80		-	
205 2293	Suncorp-metway.	3,450.0000	46,540.50		-	
205 2346	Telstra Corporation.	118,000.0000	507,400.00		454,300.00	
205 25	ANZ Bank Cap Note 3-Bbsw	r+4.70% Perp	-		499,325.40	
205 2523	WDS Limited	1,245.0000	42,877.80		39,640.80	
205 2696	Australia And New Zealand Limited. Cap Note 3-Bbsw+- Deferred Settlement					
		4,830.0000	492,418.50		-	
205 9363	Medibank Private Limited	24,000.0000	84,480.00		78,000.00	
207	Australian Listed Unit Tr	ust				
207 0007	APA Group Stapled	4,500.0000	43,605.00		-	

Fund: JENN

Trial Balance

As at 30 June 2023

				2023	2	2022
Account Number	Account Description	Units	Debit \$	Credit \$	Debit \$	Credit \$
207 0086	Stockland Stapled	10,250.0000	41,307.50			
290	Cash at Bank	,	,			
290 0005	CBA Direct Investment Ac	count	94,060.34		644,489.37	
310	Accrued Income					
310 0002	Accrued Income		2,781.00		-	
450	Provisions for Tax - Fun	ıd				
450 0009	Provision for Income Tax			(53,608.05)		(61,280.89
505	Australian Listed Share					
605 00003	NABPF : Nat. Bank Cap No Bbsw+4.00% PERP	ote 3-		23,973.52		14,095.75
605 0146	ANZ Banking Grp Ltd - Div			5,283.16		4,970.00
605 0380	BHP Billiton Limited - Divident			26,997.20		70,118.45
605 0592 605 0661	Colesgroup Ordinary Fully Commonwealth Bank. Bro Dividends			4,191.00 -		3,873.50 10,811.20
605 0736	Westpac Capital Notes Deferred Settlement			23,065.50		13,201.00
605 0995	Fortescue Metals Grp - Di			19,600.00		29,700.00
605 1671	National Aust. Bank - Divid			20,445.40		17,195.80
605 2346 605 25	Telstra Corporation Divi ANZ Bank Cap Note 3-Bbs			20,060.00 25,694.63		18,880.00 16,088.74
605 2523	WDS Limited - Dividends	sw +4.70% r erp		4,673.65		10,000.72
605 9363	Medibank Private Limited			3,264.00		3,120.00
507	Australian Listed Unit	Γrust				
507 0007	APA Group Stapled - Divid	lends		1,305.00		
507 0086	Stockland Stapled - Divide	ends		1,476.00		-
690	Cash at Bank					
590 0005	CBA Direct Investment Ac	count		5,406.70		-
780	Market Movement Nor	ı-Realised				
780 0014	Market Movement Non-Ro Securities - Fixed Interest	ealised -		-		(17,243.10)
780 0015	Market Movement Non-Ro Listed			128,463.82		(130,647.44)
780 0018	Market Movement Non-Realised - Trusts - Unit			(5,897.73)		-
785	Market Movement Rea	lised				
785 0014	Market Movement Realised - Securities - Fixed Interest			2,268.33		
785 0015	Market Movement Realised - Shares - Listed			-		(9,904.00)
801	Fund Administration Ex	cpenses				
801 00 801 0001	Bank Fees Accountancy Fees		2.50 1,330.00		2.50 1,330.00	

Trial Balance

As at 30 June 2023

			2023		2022
Account Number	Account Unit Description	s Debit	Credit \$	Debit \$	Credit \$
801 0005	Audit Fees	440.00		385.00	
825	Fund Lodgement Expenses				
825 0005	ATO Annual Return Fee - Supervisory lev	y 259.00		259.00	
860	Fund Tax Expenses				
860 0004	Income Tax Expense	(53,608.20)		(61,281.04)	
906	Pension Member Payments				
906 00002	Jennings, Alan	9,340.00		12,500.00	
906 00004	Jennings, Susan	41,120.00		42,500.00	
925	Accumulation Member Payments				
925 00003	Jennings, Susan	510,540.00		-	
		4,077,416.17	4,077,416.17	3,755,168.61	3,755,168.61

Operating Statement

For the year ended 30 June 2023

	Note	2023 \$	2022 \$
REVENUE		·	·
Investment Revenue			
Australian Listed Shares	2	177,248.06	202,054.44
Australian Listed Unit Trust	3	2,781.00	-
	_	180,029.06	202,054.44
Other Revenue			
Cash at Bank	4	5,406.70	-
Market Movement Non-Realised	5	122,566.09	(147,890.54)
Market Movement Realised	6	2,268.33	(9,904.00)
	_	130,241.12	(157,794.54)
Total Revenue	-	310,270.18	44,259.90
EXPENSES			
General Expense			
Fund Administration Expenses	7	1,772.50	1,717.50
Fund Lodgement Expenses	8	259.00	259.00
	_	2,031.50	1,976.50
BENEFITS ACCRUED AS A RESULT OF			
OPERATIONS BEFORE INCOME TAX	_	308,238.68	42,283.40
Tax Expense			
Fund Tax Expenses	9	(53,608.20)	(61,281.04)
	_	(53,608.20)	(61,281.04)
BENEFITS ACCRUED AS A RESULT OF OPERATIONS		361,846.88	103,564.44

This Statement is to be read in conjunction with the notes to the Financial Statements

Statement of Financial Position

As at 30 June 2023

	Note	2023 \$	2022 \$
INVESTMENTS			
Australian Listed Shares	10	3,386,239.03	3,114,983.78
Australian Listed Unit Trust	11	84,912.50	-
		3,471,151.53	3,114,983.78
OTHER ASSETS			
Cash at Bank	12	94,060.34	644,489.37
Accrued Income	13	2,781.00	-
	-	96,841.34	644,489.37
TOTAL ASSETS	_	3,567,992.87	3,759,473.15
LIABILITIES			
Provisions for Tax - Fund	14	(53,608.05)	(61,280.89)
		(53,608.05)	(61,280.89)
TOTAL LIABILITIES	_	(53,608.05)	(61,280.89)
NET ASSETS AVAILABLE TO PAY BENEFITS		3,621,600.92	3,820,754.04
REPRESENTED BY: LIABILITY FOR MEMBERS' BENEFITS	=	-	
Allocated to Members' Accounts	15	3,621,600.92	3,820,754.04
		3,621,600.92	3,820,754.04

This Statement is to be read in conjunction with the notes to the Financial Statements

Notes to the Financial Statements

For the year ended 30 June 2023

Note 1: Statement of Significant Accounting Policies

This financial report is a special purpose financial report prepared for distribution to members to satisfy the accountability requirements of the Superannuation Industry (Supervision) Act 1993 and the Trust Deed. The Trustees have determined that the fund is not a reporting entity. The following is a summary of the material accounting policies adopted by the fund in the preparation of the financial report.

Measurement of Assets

Assets of the fund have been measured at net market values after allowing for costs of realisation. Changes in the net market value of assets are brought to account in the operating statement in the periods in which they occur.

Net market values have been determined as follows:

- (i) Shares in listed companies, government securities and other fixed interest securities by reference to the relevant market quotations at the reporting date;
- (ii) Mortgage loans by reference to the outstanding principal of the loans;
- (iii) Units in managed funds by reference to the unit redemption price at reporting date;
- (iv) Insurance policies by reference to the surrender value of the policy; and
- (v) Property, Plant and equipment at trustees' assessment of their realisable value.

Liability for Accrued Benefits

The liability for accrued benefits is the fund's present obligation to pay benefits to members and beneficiaries and has been calculated as the difference between the carrying amounts of the assets and the carrying amounts of the sundry liabilities and income tax liabilities as at reporting date.

Income Tax

The income tax expense (revenue) for the year comprises current income tax expense (income and deferred tax expense (income).

Current income tax expenses charged to the profit or loss is the tax payable on taxable income calculated using the applicable income tax rates enacted, or substantially enacted, as at reporting date. Current tax liabilities (assets) are therefore measured at the amounts expected to be paid (recovered from) the relevant taxation authority.

Future income tax benefits are not brought to account unless there is virtual certainty of realisation of the asset or tax loss as the case may be.

The fund brings to account the future tax liability and corresponding expense for unrealised capital gains. Due to the uncertainty of realisation no future tax benefit is recognised for unrealised capital losses.

As the fund is a full pension fund, the net fund income is exempt pension income and hence there is no income tax liability on earnings.

Superannuation Contributions Surcharge (abolished from 1/7/05)

The trustees are unable to determine the amount of the surcharge liability for the current reporting period with sufficient accuracy for inclusion in the financial report until an assessment is received from the Australian Taxation Office. The fund recognises superannuation contributions surcharge as an expense at the time of receipt of an assessment and the cost is charged to the relevant member's account.

Fund: JENN Page 1

Notes to the Financial Statements

For the year ended 30 June 2023

	2023 \$	2022 \$
Note 2: Australian Listed Shares		<u> </u>
ANZ Bank Cap Note 3-Bbsw+4.70% Perp	25,694.63	16,088.74
ANZ Banking Grp Ltd - Dividends	5,283.16	4,970.00
BHP Billiton Limited - Dividends	26,997.20	70,118.45
Colesgroup Ordinary Fully Paid	4,191.00	3,873.50
Commonwealth Bank. Brokerfir - Dividends	-	10,811.20
Fortescue Metals Grp - Dividends	19,600.00	29,700.00
Medibank Private Limited	3,264.00	3,120.00
NABPF : Nat. Bank Cap Note 3-Bbsw+4.00% PERP	23,973.52	14,095.75
National Aust. Bank - Dividends	20,445.40	17,195.80
Telstra Corporation Dividends	20,060.00	18,880.00
WDS Limited - Dividends	4,673.65	-
Westpac Capital Notes Deferred Settlement	23,065.50	13,201.00
	177,248.06	202,054.44
Note 3: Australian Listed Unit Trust		
APA Group Stapled - Dividends	1,305.00	-
Stockland Stapled - Dividends	1,476.00	-
	2,781.00	-
Note 4: Cash at Bank		
CBA Direct Investment Account	5,406.70	-
	5,406.70	-
Note 5: Market Movement Non-Realised		
Market Movement Non-Realised - Securities - Fixed Interest	-	(17,243.10)
Market Movement Non-Realised - Shares - Listed	128,463.82	(130,647.44)
Market Movement Non-Realised - Trusts - Unit	(5,897.73)	-
	122,566.09	(147,890.54)
Note 6: Market Movement Realised		
Market Movement Realised - Securities - Fixed Interest	2,268.33	-
Market Movement Realised - Shares - Listed	-	(9,904.00)
	2,268.33	(9,904.00)
Note 7: Fund Administration Expenses		
Accountancy Fees	1,330.00	1,330.00
Audit Fees	440.00	385.00
Bank Fees	2.50	2.50
	1,772.50	1,717.50

Notes to the Financial Statements

For the year ended 30 June 2023

	2023	2022
	\$ 	
Note 8: Fund Lodgement Expenses		
ATO Annual Return Fee - Supervisory levy	259.00	259.00
	259.00	259.00
Note 9: Fund Tax Expenses		
ncome Tax Expense	(53,608.20)	(61,281.04
	(53,608.20)	(61,281.04)
Note 10: Australian Listed Shares		
Amcor Limited	44,580.00	
ANZ Bank Cap Note 3-Bbsw+4.70% Perp	-	499,325.40
ANZ Banking Grp Ltd	88,533.14	77,105.00
Australia And New Zealand Banking Group Limited. Cap Note 3-Bbsw+4.70% T- 03-24 Deferred Settlement	492,418.50	
BHP Billiton Limited	310,206.05	284,418.75
Colesgroup Ordinary Fully Paid	116,967.00	113,093.50
Fortescue Metals Grp	221,800.00	175,300.00
Medibank Private Limited	84,480.00	78,000.00
NABPF : Nat. Bank Cap Note 3-Bbsw+4.00% PERP	514,854.44	512,189.73
National Aust. Bank	357,049.80	370,860.60
QBE Insurance Group	47,636.80	
Suncorp-metway.	46,540.50	
Telstra Corporation.	507,400.00	454,300.00
WDS Limited	42,877.80	39,640.80
Westpac Capital Notes Deferred Settlement	510,895.00	510,750.00
	3,386,239.03	3,114,983.78
Note 11: Australian Listed Unit Trust		
APA Group Stapled	43,605.00	
Stockland Stapled	41,307.50	
	84,912.50	
Note 12: Cash at Bank		
CBA Direct Investment Account	94,060.34	644,489.37
	94,060.34	644,489.37
Note 13: Accrued Income		
Accrued Income	2,781.00	
	2,781.00	
Note 14: Provisions for Tax - Fund		
Provision for Income Tax (Fund)	(53,608.05)	(61,280.89
	(53,608.05)	(61,280.89)

Notes to the Financial Statements

For the year ended 30 June 2023

	2023	2022
	\$	\$
Note 15A: Movements in Members' Benefits		
Liability for Members' Benefits Beginning:	3,820,754.04	3,772,189.60
Add: Increase (Decrease) in Members' Benefits	361,846.88	103,565.44
Less: Benefit Paid	561,000.00	55,000.00
Liability for Members' Benefits End	3,621,600.92	3,820,754.04
Note 15B: Members' Other Details		
Total Unallocated Benefits	-	-
Total Forfeited Benefits	-	-
Total Preserved Benefits	-	-
Total Vested Benefits	3,621,600.92	3,820,754.04



Losses schedule

2023

Companies and trusts that do not join consolidated groups should complete and attach this schedule to their 2023 tax return. Superannuation funds should complete and attach this schedule to their 2023 tax return.

Print neatly in BLOCK LETTERS with a black or blue ballpoint pen only. Print one letter or number in each box. Do not use correction fluid or tape.

Place X in all applicable boxes.

Refer to Losses schedule instructions 2023, available on our website **ato.gov.au** for instructions on how to complete this schedule.

Tax file number (TFN)

On File

Name of entity

THE JENNINGS SUPERANNUATION FUND	

Australian business number (ABN)

93692061467

Part A - Losses carried forward to the 2023-24 income year - excludes film losses

1 Tax losses carried forward to later income years

Year of loss		
2022–23	В	0 - 🛇 <
2021–22	С	0 -⊳⊲
2020–21	D	0 -⊘⊘
2019–20	E	0 -><
2018–19	F	0 -><
2017–18 and earlier income years	G	0 -><
Total U		0

Transfer the amount at **U** to the **Tax losses carried forward to later income years** label on your tax return.

2 Net capital losses carried forward to later income years

Year of loss		
2022–23	Н	0 -⊳⊲
2021–22	I	6,421 -⊅≪
2020–21	J	74,485
2019–20	K	1,292,077
2018–19	L	232,299
2017–18 and earlier income years	M	498,929 -≫⊲
Total	V	2,104,211

 $Transfer \ the \ amount \ at \ \textbf{V} \ to \ the \ \textbf{Net capital losses carried forward to later income years} \ label \ on \ your \ tax \ return.$



Part B - Ownership and business continuity test - company and listed widely held trust only

Complete item 3 of Part B if a loss is being carried forward to later income years and the business continuity test has to be satisfied in relation to that loss.

Do not complete items 1 or 2 of Part B if, in the 2022–23 income year, no loss has been claimed as a deduction, applied against a net capital gain or, in the case of companies, losses have not been transferred in or out.

1	Whether continuity of majority
	ownership test passed

Note: If the entity has deducted, applied, transferred in or transferred out (as applicable) in the 2022–23 income year loss incurred in any of the listed years, print **X** in the **Yes** or **No** box to indicate whether the entity has satisfied the continuity of majority ownership test in respect of that loss.

2022–23	A	Yes	No	
2021–22	В	Yes	No	_
	_		_	_

Year of loss

2019–20 **D** Yes No

2018–19 **E** Yes No

2017–18 and earlier income years F Yes No

2 Amount of losses deducted/applied for which the continuity of majority ownership test is not passed but the business continuity test is satisfied – excludes film losses

Tax losses **G**Net capital losses **H**O • M

3 Losses carried forward for which the business continuity test must be satisfied before they can be deducted/ applied in later years – excludes film losses

Tax losses

Net capital losses

O • M

4 Do current year loss provisions apply?

Is the company required to calculate its taxable income or tax loss for the year under Subdivision 165-B or its net capital gain or net capital loss for the year under Subdivision 165-CB of the *Income Tax Assessment Act* 1997 (ITAA 1997)?



Part C - Unrealised losses - company only

Note: These questions relate to the operation of Subdivision 165-CC of ITAA 1997.

Has a changeover time occurred in relation to the company after 1.00pm by legal time in the Australian Capital Territory on 11 November 1999?

If you printed **X** in the **No** box at **L**, do not complete **M**, **N** or **O**.

At the changeover time did the company satisfy the maximum net asset value test under section 152-15 of ITAA 1997?

If you printed **X** in the **No** box at **M**, has the company determined it had an unrealised net loss at the changeover time?

If you printed **X** in the **Yes** box at **N**, what was the amount of unrealised net loss calculated under section 165-115E of ITAA 1997?

L Yes		No	
-------	--	----	--

M Yes No

N Yes No



Part D – Life insurance companies		
Complying superannuation class tax losses carried forward to later income years	P	0-00
Complying superannuation net capital losses carried forward to later income years	2	0-00
Part E – Controlled foreign company losses		
Current year CFC losses	M	0-00
CFC losses deducted	N	0
CFC losses carried forward		0-00
Part F – Tax losses reconciliation statement		
Balance of tax losses brought forward from the prior income year		0-00
ADD Uplift of tax losses of designated infrastructure project entities	В	0-00
SUBTRACT Net forgiven amount of debt		0-00
ADD Tax loss incurred (if any) during current year		0-00
ADD Tax loss amount from conversion of excess franking offsets	E	0-00
SUBTRACT Net exempt income	F	0-00
SUBTRACT Tax losses forgone	G	0-00
SUBTRACT Tax losses deducted	Н	0-00
SUBTRACT Tax losses transferred out under Subdivision 170-A (only for transfers involving a foreign bank branch or a PE of a foreign financial entity)	I	0-00
Total tax losses carried forward to later income years		0-04

Transfer the amount at $\bf J$ to the $\bf Tax$ losses carried forward to later income years label on your tax return.

If the schedule is not lodged with the income tax return you are required to sign and date the schedule.

Important

Before making this declaration check to ensure that all the information required has been provided on this form and any attachments to this form, and that the information provided is true and correct in every detail. If you are in doubt about any aspect of the tax return, place all the facts before the ATO. The income tax law imposes heavy penalties for false or misleading statements.

Privacy

Taxation law authorises the ATO to collect information and disclose it to other government agencies. This includes personal information of the person authorised to sign the declaration. For information about your privacy go to ato.gov.au/privacy

Taxpayer's declaration

I declare that the information on this form is true and correct.

Signature	
	Day Month Year
	Date / /
Contact person	Daytime contact number (include area code)
Alan Jennings	0299871958

Member Account Balances

For the year ended 30 June 2023

Member Accounts	Opening Balance	Transfers & Tax Free Contributions	Taxable Contributions	Transfers to Pension Membership	Less: Member Tax	Less: Member Expenses	Less: Withdrawals	Distributions	Closing Balance
Jennings, Alan (94)									
Accumulation									
Accum (00001)		1	1	1	1	1	1	1	1
Pension									
ABP (00002) - 94.72%	169,731.17	1	1	1	1	ı	9,340.00	16,799.62	177,190.79
	169,731.17	•		•			9,340.00	16,799.62	177,190.79
	169,731.17	•	•	•	•	•	9,340.00	16,799.62	177,190.79
Jennings, Susan (79)									
Accumulation									
Accum (00003)	2,280,344.63	1	1	1	1	1	510,540.00	209,053.24	1,978,857.87
Pension									
ABP (00004) - 94.49%	1,370,678.24	1	ı	ı	1	ı	41,120.00	135,994.02	1,465,552.26
	1,370,678.24	•		•			41,120.00	135,994.02	1,465,552.26
	3,651,022.87	•	•	•	•	•	551,660.00	345,047.26	3,444,410.13
Reserve		1	1	1	1	1	1	-	1
TOTALS	3,820,754.04	•	•	•	•	•	561,000.00	361,846.88	3,621,600.92
	CAL	CALCULATED FUND EARNING RATE:	EARNING RATE:	APPLIED FUN	APPLIED FUND EARNING RATE:				

APPLIED FUND EARNING RATE:	9.9503 %
CALCULATED FUND EARNING RATE:	9.9503 %

Market Values

For the year ended 30 June 2023

Account Number	Account Account Description Number	Code	Market Price Date	Market Price	Unit Balance	Market Value
20500003	NABPF: Nat. Bank Cap Note 3-Bbsw+4.00% PERP	NABPF	30/06/2023	103.9480000000	4,953.0000	514,854.44
2050117	Amcor Limited	AMC	30/06/2023	14.8600000000	3,000.0000	44,580.00
2050146	ANZ Banking Grp Ltd	ANZ	30/06/2023	23.7100000000	3,734.0000	88,533.14
2050380	BHP Billiton Limited	BHP	30/06/2023	44.9900000000	6,895.0000	310,206.05
2050592	Colesgroup Ordinary Fully Paid	COL	30/06/2023	18.4200000000	6,350.0000	116,967.00
2050736	Westpac Capital Notes Deferred Settlement	WBCPI	30/06/2023	102.1790000000	5,000.0000	510,895.00
2050995	Fortescue Metals Grp	FMG	30/06/2023	22.1800000000	10,000.0000	221,800.00
2051671	National Aust. Bank	NAB	30/06/2023	26.3700000000	13,540.0000	357,049.80
2051948	QBE Insurance Group	QBE	30/06/2023	15.6700000000	3,040.0000	47,636.80
2052293	Suncorp-metway.	SUN	30/06/2023	13.4900000000	3,450.0000	46,540.50
2052346	Telstra Corporation.	TLS	30/06/2023	4.3000000000	118,000.0000	507,400.00
2052523	WDS Limited	WDS	30/06/2023	34.4400000000	1,245.0000	42,877.80
2052696	Australia And New Zealand Banking Group Limited. Cap Note 3-Bbsw+4.70% T-03-24 Deferred Settlement	AN3PG	30/06/2023	101.950000000	4,830.0000	492,418.50
2059363	Medibank Private Limited	MPL	30/06/2023	3.5200000000	24,000.0000	84,480.00
2070007	APA Group Stapled	APA	30/06/2023	0000000069.6	4,500.0000	43,605.00
2070086	Stockland Stapled	SGP	30/06/2023	4.0300000000	10,250.0000	41,307.50
	TOTALS					3.471.151.53

* The market value has not been populated via a data feed

Investment Summary

As at 30 June 2023

Investment	Code	Units	Average Unit Cost \$	Market Price \$ Adjusted Cost \$	Adjusted Cost \$	Market Value \$	Gain / Loss \$	Gain / Loss %	Portfolio Weight %
Cash									
CBA Direct Investment Account	1	1	1	1	94,060.34	94,060.34	1	1	2.64
					94,060.34	94,060.34	•		2.64
Domestic Shares									
Amcor Limited	AMC	3,000.0000	15.1187	14.8600	45,356.07	44,580.00	(776.07)	(1.71)	1.25
ANZ Banking Grp Ltd	ANZ	3,734.0000	27.9825	23.7100	104,486.84	88,533.14	(15,953.70)	(15.27)	2.48
Australia And New Zealand Banking Grou AN3PG	Grou AN3PG	4,830.0000	103.8496	101.9500	501,593.73	492,418.50	(9,175.23)	(1.83)	13.81
BHP Billiton Limited	ВНР	6,895.0000	36.2768	44.9900	250,128.39	310,206.05	99'. 40'09	24.02	8.70
Colesgroup Ordinary Fully Paid	COL	6,350.0000	15.7862	18.4200	100,242.23	116,967.00	16,724.77	16.68	3.28
Fortescue Metals Grp	FMG	10,000.0000	20.3140	22.1800	203,139.70	221,800.00	18,660.30	9.19	6.22
Medibank Private Limited	MPL	24,000.0000	3.0428	3.5200	73,027.17	84,480.00	11,452.83	15.68	2.37
NABPF: Nat. Bank Cap Note 3-Bbsw+4.0	v+4.0 NABPF	4,953.0000	101.4268	103.9480	502,366.99	514,854.44	12,487.45	2.49	14.44
National Aust. Bank	NAB	13,540.0000	18.4871	26.3700	250,315.56	357,049.80	106,734.24	42.64	10.01
QBE Insurance Group	QBE	3,040.0000	14.8534	15.6700	45,154.47	47,636.80	2,482.33	5.50	1.34
Suncorp-metway.	SUN	3,450.0000	13.2145	13.4900	45,589.96	46,540.50	950.54	2.08	1.31
Telstra Corporation.	TLS	118,000.0000	3.1137	4.3000	367,422.32	507,400.00	139,977.68	38.10	14.23
WDS Limited	WDS	1,245.0000	29.7600	34.4400	37,051.20	42,877.80	5,826.60	15.73	1.20
Westpac Capital Notes Deferred Settlem	ttlem WBCPI	5,000.0000	100.1143	102.1790	500,571.71	510,895.00	10,323.29	2.06	14.33
					3,026,446.34	3,386,239.03	359,792.69	11.89	94.98
Unit Trusts									
APA Group Stapled	APA	4,500.0000	9.9092	0069.6	44,591.31	43,605.00	(986.31)	(2.21)	1.22
Stockland Stapled	SGP	10,250.0000	4.3721	4.0300	44,814.45	41,307.50	(3,506.95)	(7.83)	1.16
					89,405.76	84,912.50	(4,493.26)	(5.03)	2.38
Total Investments					3,209,912.44	3,565,211.87	355,299.43	11.07	100.00

Gain / Loss \$ is equal to Market Value \$ less Adjusted Cost \$ Gain / Loss % is equal to Gain Loss \$ divided by Adjusted Cost \$, expressed as a percentage.

Page 1

THE JENNINGS SUPERANNUATION FUND

Registry Reconciliation As at 30 June 2023

Investment	Code	Investor Reference	Units	Confirmed Balance	Confirmed by	Date confirmed	Difference
Domestic Shares							
Amcor Limited	AMC	HIN:X0014478744	3,000.00	3,000.00	COMPUTERSHARE	30/06/2023	1
ANZ Banking Grp Ltd	ANZ	HIN:X0014478744	3,734.00	3,734.00	COMPUTERSHARE	30/06/2023	ı
Australia And New Zealand Banking	AN3PG	HIN:X0014478744	4,830.00	4,830.00	COMPUTERSHARE	30/06/2023	1
BHP Billiton Limited	BHP	HIN:X0014478744	6,895.00	6,895.00	COMPUTERSHARE	30/06/2023	1
Colesgroup Ordinary Fully Paid	COL	HIN:X0014478744	6,350.00	6,350.00	COMPUTERSHARE	30/06/2023	1
Fortescue Metals Grp	FMG	HIN:X0014478744	10,000.00	10,000.00	LINK	30/06/2023	ı
Medibank Private Limited	MPL	HIN:X0014478744	24,000.00	24,000.00	COMPUTERSHARE	30/06/2023	1
NABPF: Nat. Bank Cap Note 3-	NABPF	HIN:X0014478744	4,953.00	4,953.00	COMPUTERSHARE	30/06/2023	ı
National Aust. Bank	NAB	HIN:X0014478744	13,540.00	13,540.00	COMPUTERSHARE	30/06/2023	1
QBE Insurance Group	QBE	HIN:X0014478744	3,040.00	3,040.00	COMPUTERSHARE	30/06/2023	1
Suncorp-metway.	SUN	HIN:X0014478744	3,450.00	3,450.00	LINK	30/06/2023	1
Telstra Corporation.	TLS	HIN:X0014478744	118,000.00	118,000.00	LINK	30/06/2023	1
WDS Limited	WDS	HIN:X0014478744	1,245.00	1,245.00	COMPUTERSHARE	30/06/2023	1
Westpac Capital Notes Deferred	WBCPI	HIN:X0014478744	5,000.00	2,000.00	LINK	30/06/2023	ı
Unit Trusts							
APA Group Stapled	APA	HIN:X0014478744	4,500.00	4,500.00	LINK	30/06/2023	1
Stockland Stapled	SGP	HIN:X0014478744	10,250.00	10,250.00	COMPUTERSHARE	30/06/2023	ı

Investment Income Comparison

As at 30 June 2023

Tran Date Income Tax Credits Reconciled Effective Date Record Date Units Per Unit Et Income Et Tax Credits Income Income Tax Credits I			General Ledger Details	ger Details				Corporate Action Details	on Details			Differences	Ses
Violation Viol	Viologo 2 2,502.77 Visa	Tran Date	Income		Reconciled	Effective Date	Record Date		Per Unit	Est. Income	Est. Tax Credits	Income	Tax Credits
1,200.77 1,500.00	SACRATION Vest Ve	ash											
92414 92414 9 Ves 92414 9 Ves 924214 9 Ves 9	92414 92414 9 Ves 92414 9 Ves 924214 9 Ves 924222 9 Ves 9	CBA Direct Investme	nt Account										
220979 22070 240670 240	2209.79 2209	1/10/2022	924.14	,	Yes			1		•	•	924.14	'
2,102,77 2,502,70 2,506,70	227277 - Yes 2406.70 5,406.70 MAC) Working Coup Linead Cap Note 3-Bisw+-4.70% Li32 2 2009000 0.72 2520.00 0.74 2526.00 0.75 2526.00 0.74 2526.00 0.75 2526.00	1/01/2023	2,209.79	•	Yes			•	1	•	•	2,209.79	,
\$4,062.0 \$4,062.0	\$4,46270 Feb Graph Feb G	1/04/2023	2,272.77	•	Yes			1	•	•		2,272.77	1
SAME	State Stat		5,406.70									5,406.70	
Part	Put (MM2) Foodbald or expected for the selected date range but (MM2) Foodbald or expected for the selected date range but (MM2) Foodbald or expected for the selected date range but (MM2) Foodbald or expected for the selected date range but (MM2) Foodbald or expected for the selected date range but (MM2) Foodbald Banking Group Limited, Cap Note 3-Bissert-47.0h T-03-24 Deferred Settlement (MM2) Foodbald Banking Group Limited, Cap Note 3-Bissert-47.0h T-03-24 Deferred Settlement (MM2) Foodbald Banking Group Limited, Cap Note 3-Bissert-47.0h T-03-24 Deferred Settlement (MM2) Foodbald Banking Group Limited, Cap Note 3-Bissert-47.0h T-03-24 Deferred Settlement (MM2) Foodbald Banking Group Limited, Cap Note 3-Bissert-47.0h T-03-24 Deferred Settlement (MM2) Foodbald Banking Group Limited, Cap Note 3-Bissert-47.0h T-03-24 Deferred Settlement (MM2) Foodbald Banking Group Limited, Cap Note 3-Bissert-47.0h T-03-24 Deferred Settlement (MM2) Foodbald Banking Group Limited, Cap Note 3-Bissert-47.0h T-03-24 Deferred Settlement (MM2) Foodbald Banking Group Limited, Cap Note 3-Bissert-47.0h T-03-24 Deferred Settlement (MM2) Foodbald Banking Group Limited, Cap Note 3-Bissert-47.0h T-03-24 Deferred Settlement (MM2) Foodbald Banking Group Limited, Cap Note 3-Bissert-47.0h T-03-24 Deferred Settlement (MM2) Foodbald Banking Group Limited, Cap Note 3-Bissert-47.0h T-03-24 Deferred Settlement (MM2) Foodbald Banking Group Limited, Cap Note 3-Bissert-47.0h T-03-24 Deferred Settlement (M2) Foodbald Banking Group Limited, Cap Note 3-Bissert-47.0h T-03-24 Deferred Settlement (M2) Foodbald Banking Group Limited (M2) Foodb		5,406.70									5,406.70	'
1022 9/05/2022 3,500,0000 0,72 2,520,00 1,080,00 - 2022 7/11/202 3,734,0000 0,74 2,783,16 1,184,21 - Deferred Settlement (AN3PG) 4,830,0000 1,36 6,591,98 2,825,14 (6,591,98) 2023 7/03/2023 4,830,0000 1,36 6,591,98 2,825,14 (6,591,98) 2023 7/06/2023 4,830,0000 1,36 6,591,98 2,825,14 (6,591,98) 2022 1/09/2022 6,895,0000 2,55 17,594,93 7,540,68 - 2022 2/09/2022 6,895,0000 1,36 9,402,27 4,029,54 - 2022 2/09/2022 6,895,0000 0,30 1,905,00 979,71 - 2022 2/09/2022 6,350,0000 0,36 1,905,00 979,71 - 2022 5/09/2022 10,000,0000 0,36 1,905,00 0,75 7,500,00 3,214,29 2022 2/09/2022 10,000,0000 0,75 </td <td>1022 9/05/2022 3,500,0000 0.72 2,520,00 1,080,00 - 2022 7/11/2022 3,734,0000 0.74 2,763.16 1,184.21 - Deferred Settlement (AN3PG) 1,34 2,763.16 1,184.21 - - 2023 7/05/2023 4,830,0000 1,36 6,591.98 2,825.14 (6,591.98) - 2023 7/06/2023 4,830,0000 1,36 2,55 17,594.93 7,540.68 - 2022 1/09/2022 6,895,0000 2,55 17,594.93 7,540.68 - 2022 2/09/2022 6,895,0000 0,30 1,905.00 816.43 - 2022 2/09/2023 6,895,0000 0,30 1,905.00 979.71 - 2023 2/09/2023 6,350,0000 0,36 2,286.00 997.71 - 2022 5/09/2023 10,000,0000 0,75 7,500.00 3,214.29 - 2022 2/09/2023 10,000,0000 0,75 7,500.00 3,214.29 - 2023 2/09/2023 24,000,0000<</td> <td>Domestic Shares</td> <td></td>	1022 9/05/2022 3,500,0000 0.72 2,520,00 1,080,00 - 2022 7/11/2022 3,734,0000 0.74 2,763.16 1,184.21 - Deferred Settlement (AN3PG) 1,34 2,763.16 1,184.21 - - 2023 7/05/2023 4,830,0000 1,36 6,591.98 2,825.14 (6,591.98) - 2023 7/06/2023 4,830,0000 1,36 2,55 17,594.93 7,540.68 - 2022 1/09/2022 6,895,0000 2,55 17,594.93 7,540.68 - 2022 2/09/2022 6,895,0000 0,30 1,905.00 816.43 - 2022 2/09/2023 6,895,0000 0,30 1,905.00 979.71 - 2023 2/09/2023 6,350,0000 0,36 2,286.00 997.71 - 2022 5/09/2023 10,000,0000 0,75 7,500.00 3,214.29 - 2022 2/09/2023 10,000,0000 0,75 7,500.00 3,214.29 - 2023 2/09/2023 24,000,0000<	Domestic Shares											
1022 9/05/2022 3,500.0000 0.72 2,520.00 1,080.00 2022 7/11/2022 3,734,0000 0.74 2,763.16 1,184.21 - Deferred Settlement (AN3PG) 4,830,0000 1.36 6,591.98 2,825.14 (6,591.98) 2023 7/03/2023 4,830,0000 1.36 6,591.98 2,825.14 (6,591.98) 2023 7/06/2023 4,830,0000 1.36 6,591.98 7,540.88 1,7148.88 2022 1/09/2022 6,895,0000 2.55 17,594.93 7,540.88 1,3740.86 2022 2/09/2022 6,895,0000 1.36 9,402.7 4,025.44 - 2022 2/09/2023 6,895,0000 1.36 9,402.27 4,025.44 - 2022 2/09/2022 6,350,0000 0.36 1,905.00 979.71 - 2022 5/09/2022 10,000,0000 0.36 1,2100.00 5,185.71 - 2022 2/09/2022 10,000,0000 0.75 7,500.00	2022 3,500,0000 0,72 2,520,00 1,080,00 - - 2022 7/11/2022 3,734,0000 0,74 2,763,16 1,184,21 - Deferred Settlement (AN3PG) 1,348,0000 0,74 2,763,16 1,184,21 - 2023 7/03/2023 4,830,0000 1,36 6,591,98 2,825,14 (6,591,98) 2023 7/06/2023 4,830,0000 1,48 7,148,88 3,063,81 (7,148,88) 2022 1/09/2022 6,895,0000 1,36 9,402,27 4,029,54 - 2022 2/09/2022 6,895,0000 1,36 9,402,27 4,029,54 - 2022 2/09/2022 6,895,0000 1,36 2,286,00 11,570,20 2022 2/09/2022 6,350,0000 0,36 1,995,00 816,43 2022 2/09/2022 6,350,0000 0,36 1,2100,00 3,244,39 2022 2/09/2022 10,000,0000 0,75 7,500,00 3,244,39 2022	Amcor Limited (AMC	(
2022 7/11/2022 3,500.0000 0,74 2,763.16 1,080.00	2022 9/05/2022 3,500,0000 0,72 2,520,00 1,080,00 - 2022 7/11/2022 3,734,0000 0,74 2,783.16 1,184.21 - Deferred Settlement (AN3PG) 3,734,0000 1,36 6,591.98 2,825.14 (6,591.98) 2023 7/06/2023 4,830.0000 1,36 6,591.98 3,063.81 7,148.88 2022 1/09/2022 6,895.0000 2,55 17,594.93 7,540.68 - 2022 1/09/2022 6,895.0000 1,36 9,402.27 4,029.54 - 2022 2/09/2022 6,895.0000 1,36 9,402.27 4,029.54 - 2022 2/09/2022 6,350.0000 0,30 1,905.00 979.71 - 2022 2/09/2022 6,350.0000 0,36 1,905.00 979.71 - 2022 2/09/2022 10,000.0000 0,36 1,910.00 9,79.71 - 2022 5/09/2022 10,000.0000 0,75 7,500.00 <t< td=""><td>No income reco</td><td>rded or expected</td><td>for the selected da</td><td>te range</td><td></td><td></td><td></td><td></td><td></td><td></td><td></td><td></td></t<>	No income reco	rded or expected	for the selected da	te range								
2022 9/05/2022 3,500.0000 0.72 2,520.00 1,080.00 - 2022 7/11/2022 3,734.0000 0.74 2,763.16 1,184.21 - 2023 7/11/2023 4,830.0000 1.36 6,591.98 2,825.14 (6,591.98) 2023 7/06/2023 4,830.0000 1.36 6,591.98 7,540.68 (13,740.86) (13,740.86) 2023 7/06/2023 6,895.0000 2.55 17,549.93 7,540.68 - 2022 1,097.2022 6,895.0000 2.55 17,540.86 - - 2023 2/09/2022 6,895.0000 0.30 1,905.00 816.43 - 2022 2/09/2022 6,350.0000 0.36 2,286.00 979.71 - 2022 2/09/2022 6,350.0000 0.36 1,905.00 979.71 - 2022 2/09/2022 10,000.0000 0.37 1,500.00 979.71 - 2022 2/09/2022 10,000.0000 0.75	2022 9/05/2022 3,500,0000 0.72 2,520,00 1,080,00 - 2022 7/11/2022 3,734,0000 0.74 2,763.16 1,184.21 - 2023 7/11/2023 4,830,0000 1.36 6,591.98 2,825.14 (6,591.98) 2023 7/03/2023 4,830,0000 1.36 7,148.88 3,063.81 (7,148.88) 2022 1/09/2022 6,895,0000 1.36 9,402.27 4,029.54 (13,740.86) 2022 1/09/2022 6,895,0000 1.36 9,402.27 4,029.54 - 2022 2/09/2022 6,895,0000 0.30 1,905.00 816.43 - 2022 2/09/2022 6,350,0000 0.36 2,286.00 979.71 - 2022 2/09/2022 6,350,0000 0.36 1,905.00 9,140.00 - 2022 5/09/2022 10,000,0000 0.37 1,500.00 3,214.29 - 2022 2/09/2022 10,000,0000 0.75 7,500.00	ANZ Banking Grp Ltc	A (ANZ))								
2022 7/11/2022 3,734,0000 0.74 2,763.16 1,184.21 - Deferred Settlement (AN3PG) 1.36 6,591.98 2,264.21 - 2023 7/06/2023 4,830.0000 1.36 6,591.98 2,825.14 (6,591.98) 2023 7/06/2023 4,830.0000 1.36 9,402.27 4,029.54 - 2024 1/09/2022 6,895.0000 2.55 17,594.93 7,540.68 - 2022 2/09/2022 6,895.0000 1.36 9,402.27 4,029.54 - 2022 2/09/2022 6,895.0000 0.30 1,905.00 816.43 - 2022 2/09/2022 6,350.0000 0.36 2,286.00 979.71 - 2022 2/09/2022 10,000.0000 0.37 1,2100.00 5,185.71 - 2022 2/09/2022 10,000.0000 0.75 7,500.00 9,400.00 - 2022 2/09/2022 10,000.0000 0.75 7,500.00 9,400.00 - <td>2022 7/11/2022 3,734,0000 0.74 2,763.16 1,184.21 - Deferred Settlement (AN3PG) 1.36 6,591.98 2,264.21 (6,591.98) 2023 7/06/2023 4,830.0000 1.36 6,591.98 2,825.14 (6,591.98) 2023 7/06/2023 4,830.0000 1.36 9,402.27 4,029.68 (13,740.86) (13,740.88) 2022 1/09/2022 6,895.0000 2.55 17,594.93 7,540.68 (13,740.86) - 2022 9/03/2023 6,895.0000 1.36 9,402.27 4,029.54 - - 2023 2/09/2022 6,350.0000 0.30 1,905.00 936 2,286.00 979.71 - 2022 5/09/2022 6,350.0000 0.36 2,286.00 979.71 - 2022 5/09/2022 10,000.0000 0.37 7,500.00 3,214.29 - 2023 2/09/2023 10,000.0000 0.75 7,500.00 3,214.29 - 2022</td> <td>1/07/2022</td> <td>2,520.00</td> <td>1,080.00</td> <td>Yes</td> <td>1/07/2022</td> <td>9/05/2022</td> <td>3,500.0000</td> <td>0.72</td> <td>2,520.00</td> <td>1,080.00</td> <td>•</td> <td>1</td>	2022 7/11/2022 3,734,0000 0.74 2,763.16 1,184.21 - Deferred Settlement (AN3PG) 1.36 6,591.98 2,264.21 (6,591.98) 2023 7/06/2023 4,830.0000 1.36 6,591.98 2,825.14 (6,591.98) 2023 7/06/2023 4,830.0000 1.36 9,402.27 4,029.68 (13,740.86) (13,740.88) 2022 1/09/2022 6,895.0000 2.55 17,594.93 7,540.68 (13,740.86) - 2022 9/03/2023 6,895.0000 1.36 9,402.27 4,029.54 - - 2023 2/09/2022 6,350.0000 0.30 1,905.00 936 2,286.00 979.71 - 2022 5/09/2022 6,350.0000 0.36 2,286.00 979.71 - 2022 5/09/2022 10,000.0000 0.37 7,500.00 3,214.29 - 2023 2/09/2023 10,000.0000 0.75 7,500.00 3,214.29 - 2022	1/07/2022	2,520.00	1,080.00	Yes	1/07/2022	9/05/2022	3,500.0000	0.72	2,520.00	1,080.00	•	1
Deferred Settlement (AN3PG) 5,283.16 2,264.21 - 2023 7/05/2023 4,830.0000 1.36 6,591.98 2,825.14 (6,591.98) - 2023 7/06/2023 4,830.0000 1.48 7,148.88 3,063.81 (7,148.89) - 2022 1/09/2022 6,895.0000 2,55 17,594.93 7,540.68 - 2023 9/03/2023 6,895.0000 1,36 9,402.27 4,029.54 - 2022 2/09/2022 6,895.0000 1,36 1,905.00 816.43 - 2022 2/09/2022 6,350.0000 0,30 1,905.00 979.71 - 2022 2/09/2022 10,000.0000 0,36 1,210.00 1,796.14 - 2022 2/09/2022 10,000.0000 0,75 7,500.00 8,400.00 - 2022 2/09/2023 10,000.0000 0,75 7,500.00 8,400.00 - 2022 2/09/2023 24,000.0000 0,07 1,512.00 7,50.	Coordinated Settlement (AN3PG) 5,283.16 2,264.21	15/12/2022	2,763.16	1,184.21	Yes	15/12/2022	7/11/2022	3,734.0000	0.74	2,763.16	1,184.21	•	'
Defenred Settlement (AN3PG) 1.36 6,591.98 2,825.14 (6,591.98) 2023 7/06/2023 4,830.0000 1.36 6,591.98 2,825.14 (6,591.98) 2023 7/06/2023 4,830.0000 1.48 7,148.88 3,063.81 (7,148.88) 2022 1/06/2022 6,895.0000 2.55 17,594.93 7,540.68 - 2023 9/03/2023 6,895.0000 1.36 9,402.27 4,029.54 - 2022 2/09/2023 6,895.0000 0.30 1,905.00 816.43 - 2022 2/09/2022 6,350.0000 0.36 1,905.00 977.1 - 2022 2/09/2022 10,000.0000 0.36 1,290.00 977.1 - 2022 2/09/2022 10,000.0000 0.75 7,500.00 3,214.29 - 2022 2/09/2022 10,000.0000 0.75 7,500.00 3,214.29 - 2022 2/09/2022 24,000.0000 0.06 1,512.00 648.00	Deferred Settlement (AN3PG) 2023 7/06/2023 4,830.0000 1.48 7,148.88 3,063.81 (7,148.88) 2024 7/06/2023 4,830.0000 1.48 7,148.88 3,063.81 (7,748.88) 2025 1/09/2022 6,895.0000 2.55 17,594.93 7,540.68 2025 2/09/2022 6,895.0000 0.30 1,905.00 816.43 2026 2/09/2022 6,350.0000 0.30 1,905.00 816.43 2027 2/09/2022 6,350.0000 0.30 1,905.00 816.43 2028 2/09/2022 10,000.0000 1.21 12,100.00 5,185.71 2022 2/09/2022 24,000.0000 0.07 1,752.00 5,480.00 2023 2/09/2023 24,000.0000 0.07 1,752.00 648.00 2024 2/09/2023 24,000.0000 0.06 1,512.00 648.00 2025 2/09/2023 24,000.0000 0.06 1,512.00 648.00 2026 2/09/2023 24,000.0000 0.06 1,512.00 648.00 2027 2/09/2023 24,000.0000 0.06 1,512.00 648.00 2028 2/03/2023 2/03/2023 24,000.0000 0.06 1,512.00 648.00 2029 2/03/2023 2/03/2023 24,000.0000 0.06 1,512.00 648.00 2020 2/03/2023 2/03/2023 24,000.0000 0.06 1,512.00 648.00 2020 2/03/2023 2/03/2023 24,000.0000 0.06 1,512.00 648.00 2020 2/03/2023 2/03/2023 2/03/2023 2/03/2023 2/03/2023 2/03/2020 2/03/2020 2/03/2020 0.06 1,512.00 648.00 2020 2/03/2023 2/03/2023 2/03/2023 2/03/2023 2/03/2020 2/0		5,283.16	2,264.21						5,283.16	2,264.21	•	
2023 7/03/2023 4,830.0000 1.36 6,591.98 2,825.14 (6,591.98) 2023 7/06/2023 4,830.0000 1.48 7,148.88 3,063.81 (7,148.89) 2022 7/06/2023 6,895.0000 2,55 17,594.93 7,540.68 - 2023 9/03/2023 6,895.0000 1,36 9,402.27 4,029.54 - 2024 2/09/2022 6,850.0000 0,30 1,905.00 816.43 - 2023 2/09/2022 6,350.0000 0,36 2,286.00 979.71 - 2023 2/03/2023 6,350.0000 0,36 1,210.00 979.71 - 2023 2/09/2022 10,000.0000 0,36 1,750.00 3,214.29 - 2023 2/02/2023 10,000.0000 0,75 7,500.00 3,214.29 - 2023 2/03/2023 24,000.0000 0,075 1,752.00 8,400.00 - 2023 2/03/2023 24,000.0000 0,07 1,752.00	2023 7/08/2023 4,830.0000 1.36 6,591.98 2,825.14 (6,591.98) 2023 7/06/2023 4,830.0000 1.48 7,148.88 3,063.81 (7,148.88) 2022 1/06/2022 6,895.0000 2.55 17,594.93 7,540.68 - 2023 9/03/2023 6,895.0000 1.36 9,402.27 4,029.54 - 2022 2/09/2022 6,895.0000 1.36 9,402.27 4,029.54 - 2022 2/09/2022 6,895.0000 0.30 1,905.00 816.43 - 2022 2/09/2022 6,350.0000 0.36 2,286.00 979.71 - 2022 2/09/2022 6,350.0000 0.36 1,2100.00 979.71 - 2022 2/09/2022 10,000.0000 0.75 7,500.00 3,214.29 2022 2/09/2022 10,000.0000 0.75 7,500.00 8,400.00 2022 2/09/2022 24,000.0000 0.06 1,512.00 6,480.00 <	Australia And New Z	ealand Banking Gr	roup Limited. Cap N	Jote 3-Bbsw+4.	70% T-03-24 Deferre	ed Settlement (AN.	3PG)					
- - 20/06/2023 7/06/2023 4/830,0000 1.48 7/148.88 3,063.81 (7/148.89) - - - 13,740.86 5,889.95 (13,740.86) (7/148.89) 7/540.68 Yes 22/09/2022 6,895.0000 2.55 17,594.33 7,540.68 - 4/029,54 Yes 30/03/2023 9/03/2023 6,895.0000 1.36 9/402.27 4,029.54 - 816.43 Yes 28/09/2022 2/09/2022 6,895.0000 0.30 1,905.00 11,570.27 - 979.71 Yes 30/03/2023 2/09/2022 6,350.0000 0.36 2,286.00 979.71 - 1,796.14 Yes 29/09/2022 2/09/2022 6,350.0000 0.36 2,286.00 979.71 - 1,796.14 Yes 29/09/2022 2/09/2022 10,000.0000 1,21 1,100.00 979.71 - 8,400.00 Yes 29/09/202 24,000.0000 0.75 7,500.00 3,214.29	Yes 22/09/2022 1,09/2022 4,830,0000 1.48 7,148.88 3,063.81 (7,148.88) Yes 22/09/2022 1/09/2022 6,895,0000 2.55 17,594.93 7,540.68 - Yes 30/03/2023 9/03/2023 6,895,0000 0.30 1,905.00 816.43 - Yes 28/09/2022 20/09/2022 6,350,0000 0.36 2,286.00 9/99.71 - Yes 29/09/2022 5/09/2022 10,000,0000 1.21 12,100.00 9/99.71 - Yes 29/09/2022 10,000,0000 0.75 7,500.00 3,214.29 - Yes 29/09/2022 10,000,0000 0.75 7,500.00 3,214.29 - Yes 29/09/2022 24,000,000 0.07 1,752.00 8,400.00 - Yes 22/03/2023 24,000,000 0.07 1,752.00 75.08 - Yes 22/03/2023 24,000,000 0.07 1,752.00 75.08 -		1	ı		20/03/2023	7/03/2023	4,830.0000	1.36	6,591.98	2,825.14	(6,591.98)	(2,825.14)
7.54068 yes 22/09/2022 1/09/2022 6.895,0000 2.55 17.594.93 7.54068 (13,740.86) 4,029.54 yes 30/03/2023 9/03/2023 6,895,0000 2.55 17.594.93 7.540.68 - 11,570.22 30/03/2023 9/03/2023 6,895,0000 1.36 9/02.27 4,029.54 - 816.43 yes 28/09/2022 209/2022 6,350,0000 0.30 1,905.00 816.43 - 979.71 yes 30/03/2023 2/09/2022 6,350,0000 0.36 2,286.00 979.71 - 1,796.14 yes 29/09/2022 2/09/2022 10,000,0000 1.21 12,100.00 5,185.71 - 8,400.00 yes 29/09/2022 2/09/2022 10,000,0000 0.75 7,500.00 3,214.29 - 8,400.00 yes 29/09/2022 24,000,0000 0.07 1,752.00 8,400.00 750.86 yes 22/09/2022 24,000,0000 0.07 1,752.00 <td< td=""><td>Yes 22/09/2022 1/09/2022 6,895,0000 2.55 17,594.93 7,540.68 - Yes 30/03/2023 9/03/2023 6,895,0000 1.36 9,402.27 4,029.54 - Yes 28/09/2022 2/09/2022 6,350,0000 0.30 1,905.00 816.43 - Yes 29/09/2022 2/09/2022 6,350,0000 0.30 1,905.00 816.43 - Yes 29/09/2022 2/09/2022 6,350,0000 0.36 2,286.00 979.71 - Yes 29/03/2022 10,000,0000 1.21 12,100.00 5,185.71 - Yes 29/03/2023 2/00/2022 10,000,0000 0.75 7,500.00 3,214.29 Yes 29/09/2022 2/000,0000 0.07 1,752.00 8,400.00 Yes 29/09/2022 24,000,0000 0.07 1,512.00 648.00 Yes 22/03/2023 2/09/2022 24,000,0000 0.07 1,512.00 7,500.00 Yes 2</td><td></td><td>1</td><td>1</td><td></td><td>20/06/2023</td><td>7/06/2023</td><td>4,830.0000</td><td>1.48</td><td>7,148.88</td><td>3,063.81</td><td>(7,148.88)</td><td>(3,063.81)</td></td<>	Yes 22/09/2022 1/09/2022 6,895,0000 2.55 17,594.93 7,540.68 - Yes 30/03/2023 9/03/2023 6,895,0000 1.36 9,402.27 4,029.54 - Yes 28/09/2022 2/09/2022 6,350,0000 0.30 1,905.00 816.43 - Yes 29/09/2022 2/09/2022 6,350,0000 0.30 1,905.00 816.43 - Yes 29/09/2022 2/09/2022 6,350,0000 0.36 2,286.00 979.71 - Yes 29/03/2022 10,000,0000 1.21 12,100.00 5,185.71 - Yes 29/03/2023 2/00/2022 10,000,0000 0.75 7,500.00 3,214.29 Yes 29/09/2022 2/000,0000 0.07 1,752.00 8,400.00 Yes 29/09/2022 24,000,0000 0.07 1,512.00 648.00 Yes 22/03/2023 2/09/2022 24,000,0000 0.07 1,512.00 7,500.00 Yes 2		1	1		20/06/2023	7/06/2023	4,830.0000	1.48	7,148.88	3,063.81	(7,148.88)	(3,063.81)
7,540.68 Yes 22/09/2022 1/09/2022 6,895.0000 2.55 17,594.93 7 4,029.54 Yes 30/03/2023 9/03/2023 6,895.0000 1.36 9,402.27 4 816.43 Yes 28/09/2022 2/09/2022 2/09/2022 6,350.0000 0.36 1,905.00 11,905.00 979.71 Yes 30/03/2023 2/03/2023 2/03/2023 6,350.0000 0.36 2,286.00 1 5,185.71 Yes 29/09/2022 5/09/2022 10,000.0000 1.21 1,1100.00 5 8,400.00 Yes 29/09/2022 2/09/2022 2/09/2022 10,000.0000 0.75 7,500.00 8 8,400.00 Yes 29/09/2022 2/09/2022 24,000.0000 0.07 1,752.00 8 750.86 Yes 22/03/2023 2/03/2023 24,000.0000 0.07 1,752.00 8 750.00 Yes 22/03/2023 2/000.0000 0.06 1,512.00 1,512.00 1,512.00 <td>Yes 22/09/2022 1/09/2022 6,895.0000 2.55 17,594.93 7 Yes 30/03/2023 9/03/2023 6,895.0000 1.36 9,402.27 4 Yes 28/09/2022 2/09/2022 6,350.0000 0.30 1,905.00 11, Yes 28/09/2022 2/09/2022 6,350.0000 0.36 1,905.00 1, Yes 29/09/2022 5/09/2022 10,000.0000 1.21 12,100.00 5 Yes 29/09/2022 2/09/2022 10,000.0000 0.75 7,500.00 8 Yes 29/09/2022 2/09/2022 24,000.0000 0.07 1,752.00 8 Yes 22/03/2023 2/09/2022 24,000.0000 0.06 1,512.00 8 Yes 22/03/2023 2/000.0000 0.06 1,512.00 1,512.00</td> <td></td> <td></td> <td></td> <td></td> <td></td> <td></td> <td></td> <td></td> <td>13,740.86</td> <td>5,888.95</td> <td>(13,740.86)</td> <td>(5,888.95)</td>	Yes 22/09/2022 1/09/2022 6,895.0000 2.55 17,594.93 7 Yes 30/03/2023 9/03/2023 6,895.0000 1.36 9,402.27 4 Yes 28/09/2022 2/09/2022 6,350.0000 0.30 1,905.00 11, Yes 28/09/2022 2/09/2022 6,350.0000 0.36 1,905.00 1, Yes 29/09/2022 5/09/2022 10,000.0000 1.21 12,100.00 5 Yes 29/09/2022 2/09/2022 10,000.0000 0.75 7,500.00 8 Yes 29/09/2022 2/09/2022 24,000.0000 0.07 1,752.00 8 Yes 22/03/2023 2/09/2022 24,000.0000 0.06 1,512.00 8 Yes 22/03/2023 2/000.0000 0.06 1,512.00 1,512.00									13,740.86	5,888.95	(13,740.86)	(5,888.95)
7,540.68 Yes 22/09/2022 1/09/2022 6,895.0000 2.55 17,594.93 7 4,029.54 Yes 30/03/2023 9/03/2023 6,895.0000 1.36 9,402.27 4 816.43 Yes 28/09/2022 2/09/2022 2/09/2022 6,350.0000 0.36 1,905.00 1,1 97.9.71 Yes 30/03/2023 2/03/2023 2/03/2023 6,350.0000 0.36 2,286.00 1,1 5,185.71 Yes 29/09/2022 5/09/2022 10,000.0000 1.21 12,100.00 5 8,400.00 Yes 29/09/2022 2/09/2022 10,000.0000 0.75 7,500.00 8 750.86 Yes 29/09/2022 2/09/2022 24,000.0000 0.75 7,500.00 8 750.86 Yes 22/03/2023 2/09/2022 24,000.0000 0.07 1,752.00 1,512.00 1,398.86 Yes 22/03/2023 2/03/2023 24,000.0000 0.06 1,512.00 1,512.00	Yes 22/09/2022 1/09/2022 6,895.0000 2.55 17,594.93 7 Yes 30/03/2023 9/03/2023 6,895.0000 1.36 9,402.27 4 Yes 28/09/2022 2/09/2022 6,350.0000 0.30 1,905.00 11, Yes 30/03/2023 2/03/2023 6,350.0000 0.36 2,286.00 1 Yes 29/09/2022 5/09/2022 10,000.0000 1.21 12,100.00 5 Yes 29/09/2023 27/02/2023 10,000.0000 0.75 7,500.00 8 Yes 29/09/2022 24,000.0000 0.07 1,752.00 8 Yes 22/03/2023 24,000.0000 0.06 1,512.00 1	BHP Billiton Limited	(BHP)										
4,029.54 Yes 30/03/2023 9/03/2023 6,895.0000 1.36 9,402.27 4,105.02 816.43 Yes 28/09/2022 2/09/2022 6,350.0000 0.36 2,286.00 1,105.00 979.71 Yes 30/03/2023 2/03/2023 6,350.0000 0.36 2,286.00 1,1 5,185.71 Yes 29/09/2022 5/09/2022 10,000.0000 1.21 12,100.00 5 8,400.00 Yes 29/03/2023 27/02/2023 10,000.0000 0.75 7,500.00 8 750.86 Yes 29/09/2022 27/09/2022 24,000.0000 0.07 1,752.00 8 750.86 Yes 22/03/2023 2/03/2023 24,000.0000 0.06 1,512.00	Yes 30/03/2023 9/03/2023 6,895.0000 1.36 9,402.27 4 Yes 28/09/2022 2/09/2022 6,350.0000 0.36 1,905.00 1,1905.00 Yes 30/03/2023 2/03/2023 6,350.0000 0.36 2,286.00 1,1 Yes 29/09/2022 5/09/2022 10,000.0000 1.21 12,100.00 5 Yes 29/03/2023 27/02/2023 10,000.0000 0.75 7,500.00 8 Yes 29/09/2022 7/09/2022 24,000.0000 0.07 1,752.00 8 Yes 22/03/2023 203/2023 24,000.0000 0.06 1,512.00 1	22/09/2022	17,594.93	7,540.68	Yes	22/09/2022	1/09/2022	6,895.0000	2.55	17,594.93	7,540.68	•	1
11,570.22 816.43 Yes 28/09/2022 2/09/2022 6,350.0000 0.36 1,905.00 1,905.00 979.71 Yes 30/03/2023 2/09/2022 2/09/2022 6,350.0000 0.36 2,286.00 1,4 5,185.71 Yes 29/09/2022 5/09/2022 10,000.0000 1.21 12,100.00 5 8,400.00 Yes 29/09/2022 7/09/2022 10,000.0000 0.75 7,500.00 8 750.86 Yes 29/09/2022 7/09/2022 24,000.0000 0.07 1,752.00 8 750.86 Yes 22/03/2023 2/03/2023 24,000.0000 0.06 1,512.00 1,512.00 1,512.00 1,512.00	Yes 26,997.20 11 Yes 28/09/2022 2/09/2022 6,350.0000 0.30 1,905.00 Yes 30/03/2023 2/03/2023 6,350.0000 0.36 2,286.00 Yes 29/09/2022 5/09/2022 10,000.0000 1.21 12,100.00 5 Yes 29/09/2022 27/02/2023 10,000.0000 0.75 7,500.00 8 Yes 29/09/2022 7/09/2022 24,000.0000 0.07 1,752.00 8 Yes 22/03/2023 2/03/2023 24,000.0000 0.06 1,512.00 1	30/03/2023	9,402.27	4,029.54	Yes	30/03/2023	9/03/2023	6,895.0000	1.36	9,402.27	4,029.54		1
816.43 Yes 28/09/2022 2/09/2022 6,350.0000 0.30 1,905.00 979.71 Yes 30/03/2023 2/09/2022 2/09/2022 6,350.0000 0.36 2,286.00 5,185.71 Yes 29/09/2022 5/09/2022 10,000.0000 1.21 12,100.00 7 8,400.00 Yes 29/03/2023 27/02/2023 10,000.0000 0.75 7,500.00 3 750.86 Yes 29/09/2022 7/09/2022 24,000.0000 0.07 1,752.00 8 648.00 Yes 22/03/2023 2/03/2023 24,000.0000 0.06 1,512.00 1,512.00 1,398.86 Yes 22/03/2023 2/03/2023 24,000.0000 0.06 1,512.00 1,512.00	Yes 28/09/2022 2/09/2022 6,350.0000 0.36 1,905.00 Yes 30/03/2023 2/03/2023 6,350.0000 0.36 2,286.00 Yes 29/09/2022 5/09/2022 10,000.0000 1.21 12,100.00 5 Yes 29/09/2022 27/02/2023 10,000.0000 0.75 7,500.00 3 Yes 29/09/2022 7/09/2022 24,000.0000 0.07 1,752.00 8 Yes 22/03/2023 2/03/2023 24,000.0000 0.06 1,512.00 1,512.00		26,997.20	11,570.22						26,997.20	11,570.22	•	•
.00 816.43 Yes 28/09/2022 2/09/2022 6/350.0000 0.36 1,905.00 .00 979.71 Yes 30/03/2023 2/03/2023 6/350.0000 0.36 2,286.00 .00 1,796.14 Yes 29/09/2022 5/09/2022 10,000.0000 1.21 12,100.00 7 .00 3,214.29 Yes 29/03/2023 27/02/2023 10,000.0000 0.75 7,500.00 3 .00 8,400.00 Yes 29/09/2022 7/09/2022 24,000.0000 0.07 1,752.00 8 .00 648.00 Yes 22/03/2023 2/03/2023 24,000.0000 0.06 1,752.00 3,264.00 1,752.00	Yes 28/09/2022 6,350.0000 0.30 1,905.00 Yes 30/03/2023 2/09/2022 6,350.0000 0.36 2,286.00 Yes 29/09/2022 5/09/2022 10,000.0000 1.21 12,100.00 5 Yes 29/09/2022 27/02/2023 10,000.0000 0.75 7,500.00 8 Yes 29/09/2022 7/09/2022 24,000.0000 0.07 1,752.00 8 Yes 22/03/2023 2/03/2023 24,000.0000 0.06 1,512.00 1 Yes 22/03/2023 2/000.0000 0.06 1,512.00 1	Colesgroup Ordinary	√ Fully Paid (COL)										
.00 979.71 Yes 30/03/2023 2/03/2023 6,350.0000 0.36 2,286.00 1,191.00 1,191.00 1,191.00 1,191.00 1,191.00 1,191.00 1,191.00 1,191.00 1,191.00 1,191.00 1,191.00 1,191.00 1,191.00 1,191.00 2,181.10 3,181.10 4,181.10 4,181.10 4,181.10 4,181.	Yes 30/03/2023 2/03/2023 6,350.0000 0.36 2,286.00 1 Yes 29/09/2022 5/09/2022 10,000.0000 1.21 12,100.00 5 Yes 29/03/2023 27/02/2023 10,000.0000 0.75 7,500.00 3 Yes 29/09/2022 7/09/2022 24,000.0000 0.07 1,752.00 8 Yes 22/03/2023 2/03/2023 24,000.0000 0.06 1,512.00 1 Yes 22/03/2023 2/03/2023 24,000.0000 0.06 1,512.00 1	28/09/2022	1,905.00	816.43	Yes	28/09/2022	2/09/2022	6,350.0000	0.30	1,905.00	816.43	ı	ı
.00 1,796.14 Yes 29/09/2022 5/09/2022 10,000.0000 1.21 12,100.00 5 .00 5,185.71 Yes 29/03/2023 27/02/2023 10,000.0000 0.75 7,500.00 3 .00 8,400.00 Wes 29/03/2023 27/02/2023 10,000.0000 0.75 7,500.00 3 .00 750.86 Yes 29/09/2022 7/09/2022 24,000.0000 0.07 1,752.00 8 .00 648.00 Yes 22/03/2023 2/03/2023 24,000.0000 0.06 1,512.00 1,512.00 .00 1,398.86 Yes 22/03/2023 2/03/2023 24,000.0000 0.06 1,512.00 1,512.00	Yes 29/09/2022 5/09/2022 10,000.0000 1.21 12,100.00 5 Yes 29/03/2023 27/02/2023 10,000.0000 0.75 7,500.00 3 Yes 29/09/2022 7/09/2022 24,000.0000 0.07 1,752.00 8 Yes 22/03/2023 2/03/2023 24,000.0000 0.06 1,512.00 1,512.00 Yes 22/03/2023 2/03/2023 24,000.0000 0.06 1,512.00 1,512.00	30/03/2023	2,286.00	979.71	Yes	30/03/2023	2/03/2023	6,350.0000	0.36	2,286.00	979.71	1	1
.00 5,185,71 Yes 29/09/2022 5/09/2022 10,000,0000 1.21 12,100.00 5 .00 3,214.29 Yes 29/03/2023 27/02/2023 10,000,0000 0.75 7,500.00 3 .00 8,400.00 Yes 29/09/2022 7/09/2022 24,000,0000 0.07 1,752.00 8, .00 648.00 Yes 22/03/2023 2/03/2023 24,000,0000 0.06 1,512.00 3,264.00 1,512.00 .00 1,398.86 Yes 1,398.86 Yes 29/09/2022 2/09/2023 2/09/2023 2/09/2023 2/09/2023 2/09/2023 2/000.0000 1,512.00 3,264.00 1,7	Yes 29/09/2022 5/09/2022 10,000.0000 1.21 12,100.00 5 Yes 29/03/2023 27/02/2023 10,000.0000 0.75 7,500.00 3 Yes 29/09/2022 7/09/2022 24,000.0000 0.07 1,752.00 Yes 22/03/2023 2/03/2023 24,000.0000 0.06 1,512.00 Yes 3,264.00 1,512.00 1,512.00 1,512.00		4,191.00	1,796.14						4,191.00	1,796.14	•	•
.00 5,185.71 Yes 29/09/2022 5/09/2022 10,000.0000 1.21 12,100.00 5 .00 3,214.29 Yes 29/03/2023 27/02/2023 10,000.0000 0.75 7,500.00 3 .00 750.86 Yes 29/09/2022 7/09/2022 24,000.0000 0.07 1,752.00 8 .00 648.00 Yes 22/03/2023 2/03/2023 24,000.0000 0.06 1,512.00 1,512.00 3,264.00 1,512.00	Yes 29/09/2022 5/09/2022 10,000.0000 1.21 12,100.00 5 Yes 29/03/2023 27/02/2023 10,000.0000 0.75 7,500.00 3 Yes 29/09/2022 7/09/2022 24,000.0000 0.07 1,752.00 8 Yes 22/03/2023 2/03/2023 24,000.0000 0.06 1,512.00 1,512.00 Yes 3,264.00 1,512.00 1,512.00 1,512.00 1,512.00	Fortescue Metals Gr	p (FMG)										
.00 3,214.29 Yes 29/03/2023 27/02/2023 10,000,0000 0.75 7,500,00 3 .00 8,400.00 Yes 29/09/2022 7/09/2022 24,000,0000 0.07 1,752.00 8 .00 648.00 Yes 22/03/2023 2/03/2023 24,000,0000 0.06 1,512.00 1,512.00 3,564.00 1,512.00	Yes 29/03/2023 27/02/2023 10,000.0000 0.75 7,500.00 3 Yes 29/09/2022 7/09/2022 24,000.0000 0.07 1,752.00 8 Yes 22/03/2023 2/03/2023 24,000.0000 0.06 1,512.00 1,512.00 Yes 3,264.00 1,512.00 1,512.00 1,512.00 1,512.00	29/09/2022	12,100.00	5,185.71	Yes	29/09/2022	5/09/2022	10,000.0000	1.21	12,100.00	5,185.71	1	ı
.00 8,400.00 19,600.00 8 .00 750.86 Yes 29/09/2022 7/09/2022 24,000.0000 0.07 1,752.00 .00 648.00 Yes 22/03/2023 2/03/2023 24,000.0000 0.06 1,512.00 .00 1,398.86 3,264.00 1,356.00 1,512.00 1,512.00	Yes 29/09/2022 7/09/2022 24,000.0000 0.07 1,752.00 Yes 22/03/2023 2/03/2023 24,000.0000 0.06 1,512.00 Yes 3,264.00 1,512.00 1,512.00	29/03/2023	7,500.00	3,214.29	Yes	29/03/2023	27/02/2023	10,000.0000	0.75	7,500.00	3,214.29		
.00 750.86 Yes 29/09/2022 7/09/2022 24,000.0000 0.07 1,752.00 .00 648.00 Yes 22/03/2023 2/03/2023 24,000.0000 0.06 1,512.00 3,264.00 1,398.86	Yes 29/09/2022 7/09/2022 24,000.0000 0.07 1,752.00 Yes 22/03/2023 2/03/2023 24,000.0000 0.06 1,512.00 3,264.00 1,		19,600.00	8,400.00						19,600.00	8,400.00	•	•
1,752.00 756.86 Yes 29/09/2022 7/09/2022 24,000.0000 0.07 1,752.00 1,512.00 648.00 Yes 22/03/2023 2/03/2023 2/03/2023 24,000.0000 0.06 1,512.00 3,264.00 1,398.86 3,264.00 3,264.00 1,1 3,264.00 1,1	Yes 29/09/2022 7/09/2022 24,000.0000 0.07 1,752.00 Yes 22/03/2023 2/03/2023 24,000.0000 0.06 1,512.00 3,264.00 1,	Medibank Private Lir	mited (MPL)										
1,512.00 648.00 Yes 22/03/2023 2/03/2023 24,000.0000 0.06 1,512.00 3,264.00 1,398.86 3,264.00 3,264.00 1,512.00 1,512.00	Yes 22/03/2023 2/03/2023 24,000.0000 0.06 1,512.00 3,264.00 1,	29/09/2022	1,752.00	750.86	Yes	29/09/2022	7/09/2022	24,000.0000	0.07	1,752.00	750.86	1	1
1,398.86 3,264.00	3,264.00	22/03/2023	1,512.00	648.00	Yes	22/03/2023	2/03/2023	24,000.0000	90.0	1,512.00	648.00	1	1
			3,264.00	1,398.86						3,264.00	1,398.86		•

Investment Income Comparison

As at 30 June 2023

						-					
Tran Date	Income	Tax Credits	Reconciled	Effective Date	Record Date	Units	Per Unit	Est. Income	Est. Tax Credits	Income	Tax Credits
19/09/2022	5,177.87	2,219.09	Yes	19/09/2022	6/09/2022	4,953.0000	1.05	5,177.87	2,219.09	1	
19/12/2022	5,913.39	2,534.31	Yes	19/12/2022	6/12/2022	4,953.0000	1.19	5,913.39	2,534.31		
17/03/2023	6,019.88	2,579.95	Yes	17/03/2023	2/03/2023	4,953.0000	1.22	6,019.88	2,579.95		
19/06/2023	6,862.38	2,941.02	Yes	19/06/2023	6/06/2023	4,953.0000	1.39	6,862.38	2,941.02		
	23,973.52	10,274.37						23,973.52	10,274.37		
National Aust. Bank (NAB)	(NAB)										
5/07/2022	9,884.20	4,236.09	Yes	5/07/2022	11/05/2022	13,540.0000	0.73	9,884.20	4,236.09	ı	
14/12/2022	10,561.20	4,526.23	Yes	14/12/2022	15/11/2022	13,540.0000	0.78	10,561.20	4,526.23	ı	
l	20,445.40	8,762.32						20,445.40	8,762.32	•	
QBE Insurance Group (QBE)	(386) dr										
No income reco	No income recorded or expected for the selected date range	or the selected da	te range								
Suncorp-metway. (SUN)	SUN)										
No income reco	No income recorded or expected for the selected date range	or the selected da	te range								
Telstra Corporation. (TLS)	. (TLS)										
21/09/2022	10,030.00	4,298.57	Yes	21/09/2022	24/08/2022	118,000.0000	0.09	10,030.00	4,298.57		
31/03/2023	10,030.00	4,298.57	Yes	31/03/2023	1/03/2023	118,000.0000	60.0	10,030.00	4,298.57		
	20,060.00	8,597.14						20,060.00	8,597.14		
WDS Limited (WDS)											
6/10/2022	1,991.42	853.46	Yes	6/10/2022	8/09/2022	1,245.0000	1.60	1,991.41	853.46		
5/04/2023	2,682.23	1,149.53	Yes	5/04/2023	8/03/2023	1,245.0000	2.15	2,682.23	1,149.53		
	4,673.65	2,002.99						4,673.64	2,002.99	•	
Westpac Capital Notes Deferred Settlement (WBCPI)	tes Deferred Settler	ment (WBCPI)									
19/09/2022	4,884.00	2,093.14	Yes	19/09/2022	8/09/2022	5,000.0000	0.98	4,884.00	2,093.14	1	
19/12/2022	5,707.50	2,446.07	Yes	19/12/2022	8/12/2022	5,000.0000	1.14	5,707.50	2,446.07	1	
20/03/2023	5,956.00	2,552.57	Yes	20/03/2023	9/03/2023	5,000.0000	1.19	5,956.00	2,552.57		
19/06/2023	6,518.00	2,793.43	Yes	19/06/2023	8/06/2023	5,000.0000	1.30	6,518.00	2,793.43		
	23,065.50	9,885.21						23,065.50	9,885.21	•	
Total	151,553.43	64,951.46						165,294.28	70,840.41	(13,740.86)	(5,888.95)
Fixed Interest Securities	ities										
ANZ Bank Cap Note 3-Bbsw+4.70% Perp (ANZPG)	3-Bbsw+4.70% Per	rp (ANZPG)									
20/09/2022	5,569.96	2,387.13	Yes	20/09/2022	7/09/2022	4,830.0000	1.15	5,569.96	2,387.12	1	0.01
20/12/2022	6,383.81	2,735.92	Yes	20/12/2022	7/12/2022	4,830.0000	1.32	6,383.81	2,735.92	1	
20/03/2023	6,591.98	2,825.13	Yes					1	•	6,591.98	2,825.13
20/06/2023	7,148.88	3,063.81	Yes			•		1	•	7,148.88	3,063.81
	27 107 10										

Fund: JENN docid: 60505:JENN:d£79b674-8313-laa8-b214-lce944cb0db7

Page 2

Page 3

THE JENNINGS SUPERANNUATION FUND

Investment Income Comparison

As at 30 June 2023

	General Ledger Details	ger Details				Corporate Action Details	n Details			Differences	ces
Tran Date	Income	Tax Credits	Tax Credits Reconciled	Effective Date	Date Record Date	Units	Units Per Unit	Est. Income	Est. Income Est. Tax Credits	Income	Tax Credits
Total	25,694.63	11,011.99						11,953.77	5,123.04	13,740.86	5,888.95
LRBA Australian Shares	ares										
Australia And New	Australia And New Zealand Banking Group Limited Rights - Applications Close 15-Aug-2022 Deferred (ANZR)	oup Limited Righ	nts - Applications C	Close 15-Aug-2022 [Deferred (ANZR)						
No income rec	No income recorded or expected for the selected date range	for the selected (date range								
Unit Trusts											
APA Group Stapled (APA)	1 (APA)										
29/06/2023	1,305.00	1	o N	29/06/2023	29/06/2023	4,500.0000	0.29	1,305.00		1	•
I	1,305.00							1,305.00	•	•	
Stockland Stapled (SGP)	(SGP)										
29/06/2023	1,476.00	1	o N	29/06/2023	29/06/2023	10,250.0000	0.14	1,476.00		1	1
I	1,476.00							1,476.00	•		•
Total	2,781.00							2,781.00			•
TOTALS	185.435.76	75.963.45						180.029.05	75.963.45	5.406.70	•

Accrued Capital Gains For the year ended 30 June 2023

	Date Acquired	Units	Market Value	Cost Base Used	Cost Base Adjustment	Gain Method	Adjusted Cost	Gain/Loss
Capital Gains Tax Assets								
205 00003 NABPF : Nat. Bank Cap Note 3-Bbsw+4.00% PERP (NABPF)	ABPF) 28/05/2020	4.953.0000	514.85444	502,366,99		Discount	502,366,99	12,487,45
		4,953.0000	514,854.44	502,366.99			502,366.99	12,487.45
205 0117 Amcor Limited (AMC)	29/05/2023	3,000.0000	44,580.00	45,356.07	ı	Loss	45,356.07	(776.07)
ODE OLIVE ANZ BENEVER GROUP (ANZ)		3,000.0000	44,580.00	45,356.07	•		45,356.07	(776.07)
203 0140 ANZ BAINING GIP LLG (ANZ)	1/04/2021	3,500.0000	82,985.00	100,064.24	1	Loss	100,064.24	(17,079.24)
	25/08/2022	234.0000	5,548.14	4,422.60	1	Other	4,422.60	1,125.54
		3,734.0000	88,533.14	104,486.84	1		104,486.84	(15,953.70)
205 0380 BHP Billiton Limited (BHP)	3/06/2020	6.895.0000	310.206.05	250,128.39		Discount	250.128.39	99'22'0'09
		6,895.0000	310,206.05	250,128.39	•		250,128.39	60,077.66
205 0592 Colesgroup Ordinary Fully Paid (COL)	14/04/2021	0000003	116.067.00	CC C / C O O 1		ţ.	50 CAC 001	77 VCT 31
	14/04/2021	0,350.0000	110,367.00	100,242.23		DISCOULIL	100,242.23	10,724.77
205 0736 Westbac Capital Notes Deferred Settlement (WBCPI)		6,350.0000	116,967.00	100,242.23	•		100,242.23	16,724.77
	28/05/2020	5,000.0000	510,895.00	500,571.71	1	Discount	500,571.71	10,323.29
		5,000.0000	510,895.00	500,571.71	•		500,571.71	10,323.29
205 0995 Fortescue Metals Grp (FMG)								
	1/04/2021	4,900.0000	108,682.00	99,534.57	•	Discount	99,534.57	9,147.43
	9/04/2021	5,100.0000	113,118.00	103,605.13		Discount	103,605.13	9,512.87
		10,000.0000	221,800.00	203,139.70	•		203,139.70	18,660.30
205 1671 National Aust. Bank (NAB)								
	3/06/2020	13,540.0000	357,049.80	250,315.56		Discount	250,315.56	106,734.24
7400/ 2000/ 2000/ 700		13,540.0000	357,049.80	250,315.56	1		250,315.56	106,734.24
200 1940 (DE IIISUIAIICE GIOUP (CBE)	29/05/2023	3.040.0000	47.636.80	45.154.47	1	Other	45.154.47	2.482.33
		3,040.0000	47,636.80	45,154.47	•		45,154.47	2,482.33
205 2293 Suncorp-metway. (SUN)	29/05/2023	3,450.0000	46,540.50	45,589.96	,	Other	45,589.96	950.54
		3,450.0000	46,540.50	45,589.96			45,589.96	950.54
205 2346 Telstra Corporation. (TLS)								
	29/01/2021	118,000.0000	507,400.00	367,422.32	1	Discount	367,422.32	139,977.68

Page 2

THE JENNINGS SUPERANNUATION FUND

Accrued Capital Gains For the year ended 30 June 2023

	Date Acquired	Units	Market Value	Market Value Cost Base Used	Cost Base Adjustment	Gain Method	Adjusted Cost	Gain/Loss
		118,000.0000	507,400.00	367,422.32			367,422.32	139,977.68
205 2523 WDS Limited (WDS)								
	26/05/2022	1,245.0000	42,877.80	37,051.20	ı	Discount	37,051.20	5,826.60
		1,245.0000	42,877.80	37,051.20	•		37,051.20	5,826.60
205 2696 Australia And New Zealand Banking Group Limited. Cap Note 3-Bbsw+4.70% T-03-24 Deferred Settlement (AN3PG)	Cap Note 3-Bbsw+4.70% T-	03-24 Deferred Sei	ttlement (AN3PG)					
	28/05/2020	4,830.0000	492,418.50	501,593.73	1	Loss	501,593.73	(9,175.23)
		4,830.0000	492,418.50	501,593.73	•		501,593.73	(9, 175.23)
205 9363 Medibank Private Limited (MPL)								
	6/05/2021	24,000.0000	84,480.00	73,027.17	ı	Discount	73,027.17	11,452.83
		24,000.0000	84,480.00	73,027.17			73,027.17	11,452.83
207 0007 APA Group Stapled (APA)								
	29/05/2023	4,500.0000	43,605.00	45,551.54	960.23	Loss	44,591.31	(986.31)
		4,500.0000	43,605.00	45,551.54	960.23		44,591.31	(986.31)
207 0086 Stockland Stapled (SGP)								
	29/05/2023	10,250.0000	41,307.50	45,258.69	444.24	Loss	44,814.45	(3,506.95)
		10,250.0000	41,307.50	45,258.69	444.24		44,814.45	(3,506.95)
Less Carried Capital Loss								(2,104,211.17)
TOTALS			3,471,151.53	3,117,256.57	1,404.47		3,115,852.10 (1,748,911.74)	,748,911.74)
GRAND TOTAL							(1	(1,748,911.74)

Provision for Deferred Income Tax = $(1,748,911.74) \times 0.15 = 0.00$

Page 1

THE JENNINGS SUPERANNUATION FUND

Realised Capital Gains For the year ended 30 June 2023

	Losses Recouped	1	
	Gain/Loss	(2,104,211.17)	-(2,104,211.17)
	Adjusted Cost		7
	Gain Method		
	Cost Base Gain Adjustment Method		
	Cost Base Used		
	Amount Received		•
	Units		
	Date Disposed		
	Date Date Acquired Disposed	ar	
Capital Gains Worksheet		Less non-collectable capital loss from last year	TOTALS

Audit Trail

As at 30 June 2023

Date	Account Number	Cash/ Journal	Batch	Details	Debit \$	Credit \$
1/07/2022	605 0146	J	1	ANZ AUD 0.72 FRANKED, 30% CTR, DRP NIL DI	-	2,520.00
1/07/2022	310 0002	j	1	ANZ AUD 0.72 FRANKED, 30% CTR, DRP NIL DI	2,520.00	-
1/07/2022	310 0002	C	1	ANZ AUD 0.72 FRANKED, 30% CTR, DRP NIL DI	=	2,520.00
1/07/2022	290 0005	C	6	ANZ	2,520.00	-
5/07/2022	605 1671	J	2	NAB AUD 0.73 FRANKED, 30% CTR, DRP NIL DI	=	9,884.20
5/07/2022	310 0002	J	2	NAB AUD 0.73 FRANKED, 30% CTR, DRP NIL DI	9,884.20	-
5/07/2022	310 0002	C	2	NAB AUD 0.73 FRANKED, 30% CTR, DRP NIL DI	-	9,884.20
5/07/2022	290 0005	C	7	NAB	9,884.20	-
22/07/2022	237 0036	C	4	ANZ 1:15 ACCELERATED - PAITREO OF ORD S	-	-
5/08/2022	290 0005	C	76	Chq 000075 presented	-	4,422.60
25/08/2022	205 0146	C	19	ANZR 1:15 ACCELERATED - PAITREO OF ORD S	4,422.60	-
25/08/2022	237 0036	C	19	ANZR 1:15 ACCELERATED - PAITREO OF ORD S	-	-
16/09/2022	290 0005	C	74	Transfer to other Bank CB TabletApp Jennings	=	440.00
16/09/2022	290 0005	C	75	Transfer to other Bank CB TabletApp Jennings	-	1,330.00
16/09/2022	801 0005	C	77	Transfer to other Bank CB TabletApp Jennings	440.00	-
16/09/2022		C	78	Transfer to other Bank CB TabletApp Jennings	1,330.00	-
19/09/2022		J	8	NABPF AUD 1.0454 FRANKED, 30% CTR	· -	5,177.87
19/09/2022		I	8	NABPF AUD 1.0454 FRANKED, 30% CTR	5,177.87	-
19/09/2022		C	8	NABPF AUD 1.0454 FRANKED, 30% CTR	-	5,177.87
19/09/2022		I	13	WBCPI AUD 0.9768 FRANKED, 30% CTR	-	4,884.00
19/09/2022		J	13	WBCPI AUD 0.9768 FRANKED, 30% CTR	4,884.00	-
19/09/2022		C	13	WBCPI AUD 0.9768 FRANKED, 30% CTR	-	4,884.00
19/09/2022		C	72	Direct Credit 497600 NABPF SEP DIS PF231/0	5,177.87	-
19/09/2022		C	73	Direct Credit 531923 WBCPI DST 0012843284	4,884.00	-
20/09/2022		J	10	ANZPG AUD 1.1532 FRANKED, 30% CTR	-	5,569.96
20/09/2022		J	10	ANZPG AUD 1.1532 FRANKED, 30% CTR	5,569.96	-
20/09/2022		C	10	ANZPG AUD 1.1532 FRANKED, 30% CTR	-	5,569.96
20/09/2022		C	71	Direct Credit 397204 ANZ CAP NOTES 4 C4S2	5,569.96	-
21/09/2022		J	15	TLS AUD 0.01 SPEC, 0.085 FRANKED, 30% CTR	-	10,030.00
21/09/2022		J	15	TLS AUD 0.01 SPEC, 0.085 FRANKED, 30% CTR	10,030.00	10,030.00
21/09/2022		C	15	TLS AUD 0.01 SPEC, 0.085 FRANKED, 30% CTR	-	10,030.00
21/09/2022		C	70	Direct Credit 629786 TLS FNL DIV 001281604	10,030.00	10,030.00
22/09/2022		I	17	BHP USD 1.75, 1.75 FRANKED, 30% CTR, DRP	10,030.00	17,594.93
22/09/2022		J	17	BHP USD 1.75, 1.75 FRANKED, 30% CTR, DRP	17,594.93	17,554.55
22/09/2022		C	17	BHP USD 1.75, 1.75 FRANKED, 30% CTR, DRP	17,554.55	17,594.93
23/09/2022		C	69	Direct Credit 458106 BHP GROUP DIV AF386/	17,594.93	17,394.93
25/09/2022		C	68	Direct Credit 438100 Birr GROOF DIV AF3807		-
				Final Tax Refund	61,022.04	61 201 04
25/09/2022 25/09/2022		C	83		250.00	61,281.04
		C	83	ATO Levy Refund COL AUD 0.3 FRANKED, 30% CTR, DRP NIL DIS	259.00	1 005 00
28/09/2022		J	16 16		1 005 00	1,905.00
28/09/2022		J	16 16	COL AUD 0.3 FRANKED, 30% CTR, DRP NIL DIS	1,905.00	1 005 00
28/09/2022		C	16	COL AUD 0.3 FRANKED, 30% CTR, DRP NIL DIS	1 005 00	1,905.00
28/09/2022		C	67	Direct Credit 458106 COLES GROUP LTD FIN2	1,905.00	1 752 00
29/09/2022	0U5 Y363	J	11	MPL AUD 0.073 FRANKED, 30% CTR	-	1,752.00

Fund: JENN

Page 1

Audit Trail

As at 30 June 2023

Date	Account Number	Cash/ Journal	Batch	Details	Debit \$	Credit \$
29/09/2022	310 0002	J	11	MPL AUD 0.073 FRANKED, 30% CTR	1,752.00	-
29/09/2022	310 0002	C	11	MPL AUD 0.073 FRANKED, 30% CTR	-	1,752.00
29/09/2022	605 0995	J	14	FMG AUD 1.21 FRANKED, 30% CTR, DRP NIL D	-	12,100.00
29/09/2022	310 0002	J	14	FMG AUD 1.21 FRANKED, 30% CTR, DRP NIL D	12,100.00	-
29/09/2022	310 0002	C	14	FMG AUD 1.21 FRANKED, 30% CTR, DRP NIL D	-	12,100.00
29/09/2022	290 0005	C	65	Direct Credit 436383 FMG DIVIDEND 0012839	12,100.00	-
29/09/2022	290 0005	C	66	Direct Credit 458106 MEDIBANK DIV SEP22/0	1,752.00	-
1/10/2022	290 0005	C	64	Credit Interest	924.14	-
1/10/2022	690 0005	C	79	Credit Interest	-	924.14
6/10/2022	605 2523	J	18	WDS USD 1.09, 1.09 FRANKED, 30% CTR, DRP	-	1,991.42
6/10/2022		J	18	WDS USD 1.09, 1.09 FRANKED, 30% CTR, DRP	1,991.42	-
6/10/2022		C	18	WDS USD 1.09, 1.09 FRANKED, 30% CTR, DRP	-	1,991.42
6/10/2022	290 0005	C	63	Direct Credit 458106 WOODSIDE INT22/0065	1,991.42	-
6/11/2022		C	62	Transfer to other Bank CB TabletApp Home i	-	100,000.00
6/11/2022		C	94	Benefit Payment - Jennings, Susan	200,000.00	-
7/11/2022		C	61	Transfer to other Bank NetBank Home Improv	-	100,000.00
1/12/2022		C	60	Paper Statement Fee	-	2.50
1/12/2022		C	82	Paper Statement Fee	2.50	
14/12/2022		I	23	NAB AUD 0.78 FRANKED, 30% CTR, DRP NIL DI		10,561.20
14/12/2022		ļ	23	NAB AUD 0.78 FRANKED, 30% CTR, DRP NIL DI	10,561.20	-
14/12/2022		C	23	NAB AUD 0.78 FRANKED, 30% CTR, DRP NIL DI	-	10,561.20
14/12/2022		C	59	Direct Credit 531543 NAB FINAL DIV DV232/0	10,561.20	-
15/12/2022		I	20	ANZ AUD 0.74 FRANKED, 30% CTR, DRP NIL DI	-	2,763.16
15/12/2022		J	20	ANZ AUD 0.74 FRANKED, 30% CTR, DRP NIL DI	2,763.16	2,703.10
15/12/2022		C	20	ANZ AUD 0.74 FRANKED, 30% CTR, DRP NIL DI	2,705.10	2,763.16
15/12/2022		C	58	Direct Credit 397204 ANZ DIVIDEND A074/00	2,763.16	2,703.10
19/12/2022		I	21	NABPF AUD 1.1939 FRANKED, 30% CTR	2,703.10	5,913.39
19/12/2022		J	21	NABPF AUD 1.1939 FRANKED, 30% CTR	5,913.39	3,313.33
19/12/2022		C	21	NABPF AUD 1.1939 FRANKED, 30% CTR	3,313.33	5,913.39
19/12/2022		ı	24	WBCPI AUD 1.1415 FRANKED, 30% CTR		5,707.50
19/12/2022		J	24	WBCPI AUD 1.1415 FRANKED, 30% CTR	5,707.50	3,707.30
19/12/2022		C	24	WBCPI AUD 1.1415 FRANKED, 30% CTR	3,707.30	5,707.50
19/12/2022				Direct Credit 497600 NABPF DEC DIS PF232/0	- E 012 20	3,707.30
19/12/2022		C	56 57	Direct Credit 497000 NABPP DEC DIS PP23270 Direct Credit 531923 WBCPI DST 0012877923	5,913.39 5,707.50	-
					5,707.50	- 6 202 01
20/12/2022		J	22	ANZPG AUD 1.3217 FRANKED, 30% CTR	- C 202 01	6,383.81
20/12/2022		J	22	ANZPG AUD 1.3217 FRANKED, 30% CTR	6,383.81	C 202 01
20/12/2022		C	22	ANZPG AUD 1.3217 FRANKED, 30% CTR	- C 202 01	6,383.81
20/12/2022		C	55	Direct Credit 397204 CAP NOTES 4 DIST C4D2	6,383.81	- E01 F02 72
21/12/2022		C	99	code change to AN3PG	- E04 F02 72	501,593.73
21/12/2022		C	99	code change to AN3PG	501,593.73	-
1/01/2023		C	54	Credit Interest	2,209.79	
1/01/2023		C	80	Credit Interest	-	2,209.79
17/03/2023		J	25	NABPE AUD 1.2154 FRANKED, 30% CTR	-	6,019.88
17/03/2023	310 0002	J	25	NABPF AUD 1.2154 FRANKED, 30% CTR	6,019.88	-

Fund: JENN

Audit Trail

As at 30 June 2023

Credit \$	Debit \$	Details	Batch	Cash/ Journal	Account Number	Date
6,019.88	-	NABPF AUD 1.2154 FRANKED, 30% CTR	25	С	310 0002	17/03/2023
-	6,019.88	Direct Credit 497600 NABPF MAR DIS PF233/0	53	C	290 0005	17/03/2023
5,956.00	-	WBCPI AUD 1.1912 FRANKED, 30% CTR	28	J	605 0736	20/03/2023
-	5,956.00	WBCPI AUD 1.1912 FRANKED, 30% CTR	28	J	310 0002	20/03/2023
5,956.00	-	WBCPI AUD 1.1912 FRANKED, 30% CTR	28	C	310 0002	20/03/2023
-	6,591.98	Direct Credit 397204 CAP NOTES 4 DIST C4M2	51	C	290 0005	20/03/2023
-	5,956.00	Direct Credit 531923 WBCPI DST 0012946608	52	C	290 0005	20/03/2023
6,591.98	-	Direct Credit 397204 CAP NOTES 4 DIST C4M2	93	C	605 25	20/03/2023
1,512.00	-	MPL AUD 0.063 FRANKED, 30% CTR	26	J	605 9363	22/03/2023
-	1,512.00	MPL AUD 0.063 FRANKED, 30% CTR	26	J	310 0002	22/03/2023
1,512.00	-	MPL AUD 0.063 FRANKED, 30% CTR	26	C	310 0002	22/03/2023
-	1,512.00	Direct Credit 458106 MEDIBANK DIV MAR23/0	50	C	290 0005	22/03/2023
7,500.00	-	FMG AUD 0.75 FRANKED, 30% CTR, DRP NIL D	29	J	605 0995	29/03/2023
-	7,500.00	FMG AUD 0.75 FRANKED, 30% CTR, DRP NIL D	29	J	310 0002	29/03/2023
7,500.00	-	FMG AUD 0.75 FRANKED, 30% CTR, DRP NIL D	29	C	310 0002	29/03/2023
-	7,500.00	Direct Credit 436383 FMG DIVIDEND 0012919	49	C	290 0005	29/03/2023
2,286.00	-	COL AUD 0.36 FRANKED, 30% CTR, DRP NIL DI	32	J	605 0592	30/03/2023
-	2,286.00	COL AUD 0.36 FRANKED, 30% CTR, DRP NIL DI	32	J	310 0002	30/03/2023
2,286.00	-	COL AUD 0.36 FRANKED, 30% CTR, DRP NIL DI	32	C	310 0002	30/03/2023
9,402.27	-	BHP USD 0.9, 0.9 FRANKED, 30% CTR, DRP NIL	33	J	605 0380	30/03/2023
-	9,402.27	BHP USD 0.9, 0.9 FRANKED, 30% CTR, DRP NIL	33	J	310 0002	30/03/2023
9,402.27	-	BHP USD 0.9, 0.9 FRANKED, 30% CTR, DRP NIL	33	C	310 0002	30/03/2023
-	9,402.27	Direct Credit 458106 BHP GROUP DIV AI387/0	47	C	290 0005	30/03/2023
-	2,286.00	Direct Credit 458106 COLES GROUP LTD INT2	48	C	290 0005	30/03/2023
10,030.00	-	TLS AUD 0.085 FRANKED, 30% CTR, DRP NIL D	31	J	605 2346	31/03/2023
-	10,030.00	TLS AUD 0.085 FRANKED, 30% CTR, DRP NIL D	31	J	310 0002	31/03/2023
10,030.00	-	TLS AUD 0.085 FRANKED, 30% CTR, DRP NIL D	31	C	310 0002	31/03/2023
-	10,030.00	Direct Credit 629786 TLS ITM DIV 001292590	46	C		31/03/2023
-	2,272.77	Credit Interest	45	C	290 0005	1/04/2023
2,272.77	-	Credit Interest	81	C	690 0005	1/04/2023
2,682.23	-	WDS USD 1.44, 1.44 FRANKED, 30% CTR, DRP	30	J	605 2523	
-	2,682.23	WDS USD 1.44, 1.44 FRANKED, 30% CTR, DRP	30	J	310 0002	5/04/2023
2,682.23	-	WDS USD 1.44, 1.44 FRANKED, 30% CTR, DRP	30	C	310 0002	5/04/2023
-	2,682.23	Direct Credit 458106 WOODSIDE FIN22/0065	44	C	290 0005	
100,000.00	· -	Transfer to other Bank NetBank From SMSF	42	C	290 0005	
100,000.00	-	Transfer To A-S Jennings NetBank From SMSF	43	C	290 0005	
100,000.00	-	Transfer to other Bank NetBank From SMSF	41	C	290 0005	
-	300,000.00	Benefit Payment - Jennings, Susan	95	C	925 00003	
61,000.00	-	Transfer To A-S Jennings NetBank 61k lump su	40	C		27/05/2023
-	9,340.00	Payment to Jennings, Alan (JENN(00002))	96	C		27/05/2023
-	41,120.00	Payment to Jennings, Susan (JENN(00004))	97	C		27/05/2023
-	10,540.00	Benefit Payment - Jennings, Susan	98	C		27/05/2023
-	45,589.96	Purchase of Suncorp-metway.	84	C		29/05/2023
	45,551.54	Purchase of APA Group Stapled	85	C	207 0007	

Fund: JENN

Audit Trail

As at 30 June 2023

Date	Account Number	Cash/ Journal	Batch	Details	Debit \$	Credit \$
29/05/2023	205 1948	C	88	Purchase of QBE Insurance Group	45,154.47	-
29/05/2023	207 0086	C	89	Purchase of Stockland Stapled	45,258.69	-
29/05/2023	205 0117	C	102	Purchase of Amcor Limited	45,356.07	-
31/05/2023	290 0005	C	39	Direct Debit 062934 COMMSEC SECURITI CO	-	226,910.73
19/06/2023	605 00003	J	34	NABPF AUD 1.3855 FRANKED, 30% CTR	-	6,862.38
19/06/2023	310 0002	J	34	NABPF AUD 1.3855 FRANKED, 30% CTR	6,862.38	-
19/06/2023	310 0002	C	34	NABPF AUD 1.3855 FRANKED, 30% CTR	-	6,862.38
19/06/2023	605 0736	J	35	WBCPI AUD 1.3036 FRANKED, 30% CTR	-	6,518.00
19/06/2023	310 0002	J	35	WBCPI AUD 1.3036 FRANKED, 30% CTR	6,518.00	-
19/06/2023	310 0002	C	35	WBCPI AUD 1.3036 FRANKED, 30% CTR	-	6,518.00
19/06/2023	290 0005	C	37	Direct Credit 497600 NABPF JUN DIS PF234/0	6,862.38	-
19/06/2023	290 0005	C	38	Direct Credit 531923 WBCPI DST 0012979391	6,518.00	-
20/06/2023	290 0005	C	36	Direct Credit 397204 CAP NOTES 4 DIST C4J23	7,148.88	-
20/06/2023	605 25	C	92	Direct Credit 397204 CAP NOTES 4 DIST C4J23	-	7,148.88
29/06/2023	607 0086	J	90	SGP Revenue distribution	-	1,476.00
29/06/2023	310 0002	J	90	SGP Revenue distribution	1,476.00	-
29/06/2023	607 0007	J	91	APA AUD DRP SUSP	-	1,305.00
29/06/2023	310 0002	J	91	APA AUD DRP SUSP	1,305.00	-
30/06/2023	860 0004	J	3	Current year tax expense	(53,608.20)	-
30/06/2023	450 0009	J	3	Current year tax expense	-	(53,608.20)
30/06/2023	205 00003	J	3	Unrealised market movement	2,664.71	-
30/06/2023	205 0117	J	3	Unrealised market movement	-	776.07
30/06/2023	205 0146	J	3	Unrealised market movement	7,005.54	-
30/06/2023	205 0380	J	3	Unrealised market movement	25,787.30	-
30/06/2023	205 0592	J	3	Unrealised market movement	3,873.50	-
30/06/2023	205 0736	J	3	Unrealised market movement	145.00	-
30/06/2023	205 0995	J	3	Unrealised market movement	46,500.00	-
30/06/2023	205 1671	J	3	Unrealised market movement	-	13,810.80
30/06/2023	205 1948	J	3	Unrealised market movement	2,482.33	-
30/06/2023	205 2293	J	3	Unrealised market movement	950.54	-
30/06/2023	205 2346	J	3	Unrealised market movement	53,100.00	-
30/06/2023	205 2523	J	3	Unrealised market movement	3,237.00	-
30/06/2023	205 2696	J	3	Unrealised market movement	-	9,175.23
30/06/2023	205 9363	J	3	Unrealised market movement	6,480.00	-
30/06/2023	780 0015	J	3	Unrealised market movement - Domestic Shar	-	128,463.82
30/06/2023	205 25	J	3	Realised market movement	2,268.33	-
30/06/2023	785 0014	J	3	Realised market movement - Fixed Interest Se	-	2,268.33
30/06/2023	207 0007	J	3	Unrealised market movement	-	1,946.54
30/06/2023	207 0086	J	3	Unrealised market movement	-	3,951.19
30/06/2023	780 0018	1	3	Unrealised market movement - Unit Trusts	5,897.73	-

Audit Trail

As at 30 June 2023

Date	Account	Cash/	Batch	Details	Debit	Credit
	Number	Journal			\$	\$

Transactions that have been reconciled to each other within the Master Clearing Account in the selected report period have not been included in this report.

Fund: JENN Page 5

General Ledger

As at 30 June 2023

Account Number	Account Description	Units	Amoun S	t Opening \$	Closing \$
000	Master Clearing Account				-
106	Pension Member Balance			1,540,409.41	1,540,409.41
00002	Jennings, Alan			169,731.17	169,731.17
00004	Jennings, Susan			1,370,678.24	1,370,678.24
125	Accumulation Member Ba	lance		2,280,344.63	2,280,344.63
00003	Jennings, Susan			2,280,344.63	2,280,344.63
199	Current Period Surplus			-	361,846.88
205	Australian Listed Shares			3,114,983.78	3,386,239.03
205	NABPF : Nat. Bank Cap Note :	3-Bbsw+4.00% PE	:RP	512,189.73	514,854.44
	1/07/2022	4,953.0000			
	30/06/2023		2,664.71	Unrealised market movement	
205 0117	Amcor Limited	4,953.0000			44,580.00
203 0117	1/07/2022	-		-	44,360.00
	29/05/2023	3,000.0000	45,356.07	Purchase of Amcor Limited	
	30/06/2023		(776.07)	Unrealised market movement	
	==	3,000.0000			
205 0146	ANZ Banking Grp Ltd 1/07/2022	3,500.0000		77,105.00	88,533.14
	25/08/2022	234.0000	4.422.60	ANZR 1:15 ACCELERATED - PAITREO OF C	ORD SHARES
	30/06/2023	-		Unrealised market movement	
		3,734.0000			
205 0380	BHP Billiton Limited			284,418.75	310,206.05
	1/07/2022 30/06/2023	6,895.0000	25 787 30	Unrealised market movement	
		6,895.0000	25,707.50	officalised market movement	
205 0592	Colesgroup Ordinary Fully Pa			113,093.50	116,967.00
	1/07/2022	6,350.0000			
	30/06/2023	-	3,873.50	Unrealised market movement	
205 0736	Westpac Capital Notes Defer	6,350.0000		E10.7E0.00	E10 90E 00
203 0730	1/07/2022	5,000.0000		510,750.00	510,895.00
	30/06/2023	-	145.00	Unrealised market movement	
		5,000.0000			
205 0995	Fortescue Metals Grp	10000000		175,300.00	221,800.00
	1/07/2022 30/06/2023	10,000.0000	46 500 00	Unrealised market movement	
		10,000.0000	40,300.00	officerised market movement	
205 1671	National Aust. Bank	10,000.0000		370,860.60	357,049.80
	1/07/2022	13,540.0000			,
	30/06/2023		(13,810.80)	Unrealised market movement	
205 40 40	ODE Las assess Care	13,540.0000			47.626.00
205 1948	QBE Insurance Group 1/07/2022	_		-	47,636.80
	29/05/2023	3,040.0000	45,154.47	Purchase of QBE Insurance Group	
	30/06/2023			Unrealised market movement	
		3,040.0000			
205 2293	Suncorp-metway.			-	46,540.50
	1/07/2022 29/05/2023	3,450.0000	<u> </u>	Purchase of Suncorp-metway.	
	2510312023	<i>5,</i> ∓ <i>5</i> 0.0000	-5,505.90	i dichase of suffering metway.	

As at 30 June 2023

Account Number	Account Description	Units	Amoun	t Opening \$	Closing \$
	30/06/2023	-	950.54	Unrealised market movement	
		3,450.0000			
205 2346	Telstra Corporation	-,		454,300.00	507,400.00
	1/07/2022	118,000.0000			
	30/06/2023	<u> </u>	53,100.00	Unrealised market movement	
		118,000.0000			
205 25		2 3-Bbsw+4.70% Perp		499,325.40	-
	1/07/2022 21/12/2022	4,830.0000 (4,830.0000)	(501 593 73)	code change to AN3PG	
	30/06/2023	-		Realised market movement	
205 2523	WDS Limited	-		39,640.80	42,877.80
203 2323	1/07/2022	1,245.0000		55,010.00	12,077.00
	30/06/2023	-	3,237.00	Unrealised market movement	
		1,245.0000			
205 2696		Zealand Banking Group Lin	nited. Cap	-	492,418.50
	1/07/2022	4 920 0000	F01 F02 72	sada shanga ta ANADC	
	21/12/2022 30/06/2023	4,830.0000		code change to AN3PG Unrealised market movement	
		4,830.0000	(5,175.25)	officalised market movement	
205 9363	Medibank Private L			78,000.00	84,480.00
	1/07/2022	24,000.0000		2,22222	, , , , , , , , , , , , , , , , , , , ,
	30/06/2023		6,480.00	Unrealised market movement	
		24,000.0000			
207	Australian Listed	Unit Trust		-	84,912.50
207 0007	APA Group Stapled			-	43,605.00
	1/07/2022	-	45 554 54		
	29/05/2023 30/06/2023	4,500.0000		Purchase of APA Group Stapled Unrealised market movement	
		4,500.0000	(1,540.54)	Officentised market movement	
207 0086	Stockland Stapled	4,300.0000		-	41,307.50
	1/07/2022	-			,
	29/05/2023	10,250.0000		Purchase of Stockland Stapled	
	30/06/2023		(3,951.19)	Unrealised market movement	
		10,250.0000			
237	Australian Listed Options / Rights		-	-	
237 0036		Zealand Banking Group Lin	nited Rights -	-	-
	1/07/2022 22/07/2022	234.0000	0.00	ANZ 1:15 ACCELERATED - PAITREO OF OR	D CHADEC
	25/08/2022	(234.0000)		ANZR 1:15 ACCELERATED - PAITREO OF OR	
		(23 1.0000)	0.00	ANZIN 1.13 ACCELETATED TATIFICO OF O	IND SHININES
290	Cash at Bank			644,489.37	94,060.34
290 0005	CBA Direct Investm	ent Account		644,489.37	94,060.34
290 0005	1/07/2022		2,520.00		
290 0005			9,884.20	NAB	
290 0005	5/07/2022				
290 0005	5/07/2022 5/08/2022		(4,422.60)	Chq 000075 presented	inge Cunor Aud
290 0005	5/07/2022 5/08/2022 16/09/2022		(4,422.60) (440.00)	Chq 000075 presented Transfer to other Bank CB TabletApp Jenn	
290 0005	5/07/2022 5/08/2022		(4,422.60) (440.00) (1,330.00)	Chq 000075 presented	ings Super Aud

As at 30 June 2023

Account Number	Account Description	Units Amoun	t Opening \$ \$	Closing \$
	20/09/2022	5 569 96	Direct Credit 397204 ANZ CAP NOTES 4	
	21/09/2022		Direct Credit 629786 TLS FNL DIV 00128160491	Ω
	23/09/2022		Direct Credit 458106 BHP GROUP DIV AF386/00	
	25/09/2022		Direct Credit 012721 ATO ATO00300001724901	
	28/09/2022		Direct Credit 458106 COLES GROUP LTD	J
	29/09/2022		Direct Credit 436383 FMG DIVIDEND 001283921	1777
	29/09/2022		Direct Credit 458106 MEDIBANK DIV SEP22/009.	
	1/10/2022		Credit Interest	23320
	6/10/2022	~= :	Direct Credit 458106 WOODSIDE INT22/006523	ΛE
				43
	6/11/2022		Transfer to other Bank CB TabletApp Home	
	7/11/2022		Transfer to other Bank NetBank Home Improver	nents
	1/12/2022		Paper Statement Fee	45400
	14/12/2022		Direct Credit 531543 NAB FINAL DIV DV232/004	
	15/12/2022		Direct Credit 397204 ANZ DIVIDEND A074/0049	
	19/12/2022		Direct Credit 497600 NABPF DEC DIS PF232/008	
	19/12/2022	•	Direct Credit 531923 WBCPI DST 001287792332	<u>)</u>
	20/12/2022		Direct Credit 397204 CAP NOTES 4 DIST	
	1/01/2023		Credit Interest	
	17/03/2023	6,019.88	Direct Credit 497600 NABPF MAR DIS PF233/008	301349
	20/03/2023	6,591.98	Direct Credit 397204 CAP NOTES 4 DIST	
	20/03/2023	5,956.00	Direct Credit 531923 WBCPI DST 001294660870)
	22/03/2023	1,512.00	Direct Credit 458106 MEDIBANK DIV MAR23/009	923509
	29/03/2023	7,500.00	Direct Credit 436383 FMG DIVIDEND 001291997	7148
	30/03/2023	9,402.27	Direct Credit 458106 BHP GROUP DIV Al387/002	205050
	30/03/2023	2,286.00	Direct Credit 458106 COLES GROUP LTD	
	31/03/2023		Direct Credit 629786 TLS ITM DIV 00129259060	1
	1/04/2023		Credit Interest	
	5/04/2023		Direct Credit 458106 WOODSIDE FIN22/006588	22
	2/05/2023		Transfer to other Bank NetBank From SMSF	
	2/05/2023		Transfer To A-S Jennings NetBank From SMSF	
	3/05/2023		Transfer to other Bank NetBank From SMSF	
	27/05/2023		Transfer To A-S Jennings NetBank 61k lump sum	ı
	31/05/2023		Direct Debit 062934 COMMSEC SECURITI COMM	
	19/06/2023		Direct Credit 497600 NABPF JUN DIS PF234/008	
	19/06/2023		Direct Credit 531923 WBCPI DST 001297939168	
	20/06/2023		Direct Credit 397204 CAP NOTES 4 DIST C4J23/0	
310	Accrued Income	7,110.00	-	2,781.00
310 0002	Accrued Income		_	2,781.00
310 0002	1/07/2022	(2 520 00)	ANZ AUD 0.72 FRANKED, 30% CTR, DRP NIL DISC	
	1/07/2022		ANZ AUD 0.72 FRANKED, 30% CTR, DRP NIL DISC	
	5/07/2022		NAB AUD 0.73 FRANKED, 30% CTR, DRP NIL DISC	
	5/07/2022	,	NAB AUD 0.73 FRANKED, 30% CTR, DRF NIL DISC	•
	19/09/2022		NABPF AUD 1.0454 FRANKED, 30% CTR	_, D3F
	19/09/2022		NABPF AUD 1.0454 FRANKED, 30% CTR	
	19/09/2022		WBCPI AUD 0.9768 FRANKED, 30% CTR	
	19/09/2022		WBCPI AUD 0.9768 FRANKED, 30% CTR	
	20/09/2022		ANZPG AUD 1.1532 FRANKED, 30% CTR	
	20/09/2022		ANZPG AUD 1.1532 FRANKED, 30% CTR	
	21/09/2022		TLS AUD 0.01 SPEC, 0.085 FRANKED, 30% CTR, D	
	21/09/2022		TLS AUD 0.01 SPEC, 0.085 FRANKED, 30% CTR, D	
		17 [04 02	DUDITION 1 7E 1 7E FRANKER 2004 CTD DDD AILL	DICC
	22/09/2022 22/09/2022		BHP USD 1.75, 1.75 FRANKED, 30% CTR, DRP NII BHP USD 1.75, 1.75 FRANKED, 30% CTR, DRP NII	

As at 30 June 2023

Account Number	Account Description	Units Amount		Closing
	28/09/2022	1,905.00	COL AUD 0.3 FRANKED, 30% CTR, DRP NII	_ DISC
	28/09/2022		COL AUD 0.3 FRANKED, 30% CTR, DRP NII	
	29/09/2022		MPL AUD 0.073 FRANKED, 30% CTR	20130
	29/09/2022		MPL AUD 0.073 FRANKED, 30% CTR	
	29/09/2022		FMG AUD 1.21 FRANKED, 30% CTR, DRP N	III DISC
	29/09/2022		FMG AUD 1.21 FRANKED, 30% CTR, DRP N	
	6/10/2022		WDS USD 1.09, 1.09 FRANKED, 30% CTR,	
	6/10/2022		WDS USD 1.09, 1.09 FRANKED, 30% CTR,	
	14/12/2022		NAB AUD 0.78 FRANKED, 30% CTR, DRP N	
	14/12/2022		NAB AUD 0.78 FRANKED, 30% CTR, DRP N	
	15/12/2022		ANZ AUD 0.74 FRANKED, 30% CTR, DRP N	
	15/12/2022		ANZ AUD 0.74 FRANKED, 30% CTR, DRP N	IIL DISC, BSP
	19/12/2022		WBCPI AUD 1.1415 FRANKED, 30% CTR	
	19/12/2022	(5,707.50)	WBCPI AUD 1.1415 FRANKED, 30% CTR	
	19/12/2022	5,913.39	NABPF AUD 1.1939 FRANKED, 30% CTR	
	19/12/2022	(5,913.39)	NABPF AUD 1.1939 FRANKED, 30% CTR	
	20/12/2022	6,383.81	ANZPG AUD 1.3217 FRANKED, 30% CTR	
	20/12/2022	(6,383.81)	ANZPG AUD 1.3217 FRANKED, 30% CTR	
	17/03/2023		NABPF AUD 1.2154 FRANKED, 30% CTR	
	17/03/2023		NABPF AUD 1.2154 FRANKED, 30% CTR	
	20/03/2023		WBCPI AUD 1.1912 FRANKED, 30% CTR	
	20/03/2023		WBCPI AUD 1.1912 FRANKED, 30% CTR	
	22/03/2023		MPL AUD 0.063 FRANKED, 30% CTR	
	22/03/2023		MPL AUD 0.063 FRANKED, 30% CTR	
				III DICC
	29/03/2023		FMG AUD 0.75 FRANKED, 30% CTR, DRP N	
	29/03/2023		FMG AUD 0.75 FRANKED, 30% CTR, DRP N	
	30/03/2023		BHP USD 0.9, 0.9 FRANKED, 30% CTR, DRI	
	30/03/2023		BHP USD 0.9, 0.9 FRANKED, 30% CTR, DRI	
	30/03/2023		COL AUD 0.36 FRANKED, 30% CTR, DRP N	
	30/03/2023		COL AUD 0.36 FRANKED, 30% CTR, DRP N	
	31/03/2023		TLS AUD 0.085 FRANKED, 30% CTR, DRP N	
	31/03/2023		TLS AUD 0.085 FRANKED, 30% CTR, DRP N	
	5/04/2023	2,682.23	WDS USD 1.44, 1.44 FRANKED, 30% CTR,	DRP SUSP
	5/04/2023	(2,682.23)	WDS USD 1.44, 1.44 FRANKED, 30% CTR,	DRP SUSP
	19/06/2023	6,518.00	WBCPI AUD 1.3036 FRANKED, 30% CTR	
	19/06/2023	(6,518.00)	WBCPI AUD 1.3036 FRANKED, 30% CTR	
	19/06/2023	6,862.38	NABPF AUD 1.3855 FRANKED, 30% CTR	
	19/06/2023	(6,862.38)	NABPF AUD 1.3855 FRANKED, 30% CTR	
	29/06/2023	1,305.00	APA AUD DRP SUSP	
	29/06/2023		SGP Revenue distribution	
450	Provisions for Tax - Fund		(61,280.89)	(53,608.05)
450 0009	Provision for Income Tax (I	Fund)	(61,280.89)	(53,608.05
.50 0005	25/09/2022		Final Tax Refund	(33,000.03)
	30/06/2023		Current year tax expense	
605	Australian Listed Share	S	-	177,248.06
605	NABPF : Nat. Bank Cap No	te 3-Bbsw+4.00% PERP	-	23,973.52
	19/09/2022		NABPF AUD 1.0454 FRANKED, 30% CTR	-,,-
	19/12/2022		NABPF AUD 1.1939 FRANKED, 30% CTR	
	17/03/2023		NABPF AUD 1.2154 FRANKED, 30% CTR	
	19/06/2023		NABPF AUD 1.3855 FRANKED, 30% CTR	
605 0146	ANZ Banking Grp Ltd - Divi		1.000 1.000 1.0000 110 (MILE), 00/0 CIII	5,283.16
	- / VIVE DOLUMINE CILD FIG 171V	iuci ius	-	ا ,۷۵۵, ا

As at 30 June 2023

Account Number	Account Unit Description	s Amount	- 1 - 3	Closing \$
	15/12/2022	2,763.16	ANZ AUD 0.74 FRANKED, 30% CTR, DRP NII	L DISC, BSP
605 0380	BHP Billiton Limited - Dividends	,	-	26,997.20
	22/09/2022	17,594,93	BHP USD 1.75, 1.75 FRANKED, 30% CTR, DI	- /
	30/03/2023		BHP USD 0.9, 0.9 FRANKED, 30% CTR, DRP	
605 0592	Colesgroup Ordinary Fully Paid	· / · · · · · · · ·	-	4,191.00
	28/09/2022	1,905.00	COL AUD 0.3 FRANKED, 30% CTR, DRP NIL	
	30/03/2023		COL AUD 0.36 FRANKED, 30% CTR, DRP NII	
605 0736	Westpac Capital Notes Deferred Settlement		-	23,065.50
	19/09/2022		WBCPI AUD 0.9768 FRANKED, 30% CTR	
	19/12/2022		WBCPI AUD 1.1415 FRANKED, 30% CTR	
	20/03/2023		WBCPI AUD 1.1912 FRANKED, 30% CTR	
	19/06/2023		WBCPI AUD 1.3036 FRANKED, 30% CTR	
605 0995	Fortescue Metals Grp - Dividends	3,3 . 3.33	-	19,600.00
003 0333	29/09/2022	12.100.00	FMG AUD 1.21 FRANKED, 30% CTR, DRP NI	
	29/03/2023		FMG AUD 0.75 FRANKED, 30% CTR, DRP NI	
605 1671	National Aust. Bank - Dividends	.,,,,,,,,,,,,,,,,,,,,,,,,,,,,,,,,,,,,,,	-	20,445.40
005 107 1	5/07/2022	9.884 20	NAB AUD 0.73 FRANKED, 30% CTR, DRP NII	
	14/12/2022		NAB AUD 0.78 FRANKED, 30% CTR, DRP NII	
605 2346	Telstra Corporation Dividends	10,501.20	-	20,060.00
003 23 10	21/09/2022	10.030.00	TLS AUD 0.01 SPEC, 0.085 FRANKED, 30% (- /
	31/03/2023		TLS AUD 0.085 FRANKED, 30% CTR, DRP NI	
605 25	ANZ Bank Cap Note 3-Bbsw+4.70% Perp	. 0,030.00	-	25,694.63
003 23	20/09/2022	5.569 96	ANZPG AUD 1.1532 FRANKED, 30% CTR	23,03 1.03
	20/12/2022		ANZPG AUD 1.3217 FRANKED, 30% CTR	
	20/03/2023		Direct Credit 397204 CAP NOTES 4 DIST	
	20/06/2023		Direct Credit 397204 CAP NOTES 4 DIST C4	1123/00601474
605 2523	WDS Limited - Dividends	.,	-	4,673.65
	6/10/2022	1,991.42	WDS USD 1.09, 1.09 FRANKED, 30% CTR, D	
	5/04/2023		WDS USD 1.44, 1.44 FRANKED, 30% CTR, D	
605 9363	Medibank Private Limited	,	-	3,264.00
	29/09/2022	1,752.00	MPL AUD 0.073 FRANKED, 30% CTR	-,
	22/03/2023		MPL AUD 0.063 FRANKED, 30% CTR	
607	Australian Listed Unit Trust		-	2,781.00
607 0007	APA Group Stapled - Dividends		<u>-</u>	1,305.00
007 0007	29/06/2023	1.305.00	APA AUD DRP SUSP	1,505.00
607 0086	Stockland Stapled - Dividends	.,,,,,,,,,,,,,,,,,,,,,,,,,,,,,,,,,,,,,,	-	1,476.00
007 0000	29/06/2023	1,476.00	SGP Revenue distribution	., ., 6.66
690	Cash at Bank		_	5,406.70
690 0005	CBA Direct Investment Account			5,406.70
090 0003	1/10/2022	02/1/	Credit Interest	3,400.70
	1/01/2023		Credit Interest	
	1/04/2023		Credit Interest	
		2,272.77	Credit interest	400 544 00
780	Market Movement Non-Realised		-	122,566.09
780 0015	Market Movement Non-Realised - Shares - 30/06/2023		- Unrealised market movement - Domestic S	128,463.82 Shares
780 0018	Market Movement Non-Realised - Trusts - U		-	(5,897.73)
	30/06/2023		Unrealised market movement - Unit Trusts	
785	Market Movement Realised		-	2,268.33
785 0014	Market Movement Realised - Securities - Fix	ked Interest	-	2,268.33
	30/06/2023		Realised market movement - Fixed Interest	

Fund: JENN

General Ledger

As at 30 June 2023

Account Number	Account U Description	Jnits	Amoun	C Opening \$	Closing \$
801	Fund Administration Expenses			-	1,772.50
801 00	Bank Fees 1/12/2022		2 50	- Paper Statement Fee	2.50
801 0001	Accountancy Fees			· -	1,330.00
	16/09/2022		1,330.00	Transfer to other Bank CB TabletApp Jenn	· .
801 0005	Audit Fees 16/09/2022		440.00	- Transfer to other Bank CB TabletApp Jenn	440.00
			440.00	Transfer to other bank CB TabletApp Jenin	
825	Fund Lodgement Expenses			-	259.00
825 0005	ATO Annual Return Fee - Supervisory le 25/09/2022	!Vy	259.00	- ATO Levy Refund	259.00
860	Fund Tax Expenses				(53,608.20)
860 0004	Income Tax Expense			-	(53,608.20)
	30/06/2023		(53,608.20)	Current year tax expense	
906	Pension Member Payments			-	50,460.00
00002	Jennings, Alan			-	9,340.00
	27/05/2023		9,340.00	Payment to Jennings, Alan (JENN(00002))	
00004	Jennings, Susan		44 400 00		41,120.00
	27/05/2023		41,120.00	Payment to Jennings, Susan (JENN(00004)))
925	Accumulation Member Payments			-	510,540.00
00003	Jennings, Susan			-	510,540.00
	6/11/2022		200,000.00	Benefit Payment - Jennings, Susan	
	3/05/2023		300,000.00	Benefit Payment - Jennings, Susan	
	27/05/2023		10,540.00	Benefit Payment - Jennings, Susan	

Transactions that have been reconciled to each other within the Master Clearing Account in the selected report period have not been included in this report.

Tax Reconciliation

For the year ended 30 June 2023

INCOME			
Gross Interest Income		5,406.00	
Gross Dividend Income			
Imputation Credits	75,963.45		
Franked Amounts	177,248.06		
Unfranked Amounts	_	253,211.00	
Gross Rental Income		-	
Gross Foreign Income		-	
Gross Trust Distributions		1,376.00	
Gross Assessable Contributions			
Employer Contributions/Untaxed Transfers	-		
Member Contributions	-	-	
Gross Capital Gain			
Net Capital Gain	-		
Pension Capital Gain Revenue		-	
Non-arm's length income		-	
Net Other Income		-	
Gross Income			259,993.00
Less Exempt Current Pension Income		109,784.00	
ECPI Calculation Method = Unsegregated Mandatory			
(using a Pension Exempt Factor of 0.42226000)			450 000 00
Total Income			150,209.00
LESS DEDUCTIONS			
Other Deduction		1,174.00	
Total Deductions			1,174.00
TAXABLE INCOME			149,035.00
Gross Income Tax Expense (15% of Standard Component)		22,355.25	
(45% of Non-arm's length income) Less Foreign Tax Offset		-	
Less Other Tax Credit	- -	_	
2000 Other Tax Create			
Tax Assessed			22,355.25
Less Imputed Tax Credit		75,963.45	
Less Amount Already paid (for the year)		-	75,963.45
TAX DUE OR REFUNDABLE			(53,608.20)
Supervisory Levy			259.00
AMOUNT DUE OR REFUNDABLE			(53,349.20)

Fund: JENN docid: 60505:JENN:df79b674-8313-laa8-b214-lce944cb0db7

Notes to the Tax Reconciliation

Trust Distributions - Assessable Amounts

Account	Account Description	Date	Rent	Unfranked	Unfranked CFI	Franked	Imputation Credit	NALI	Interest	Other Taxable	Total
4 2000 209	APA Group Stapled - Dividends	29/06/2023	1		ı		ı	,		344.77	344.77
9800 209	Stockland Stapled - Dividends	29/06/2023		1	1	1	1	ı	ı	1,031.76	1,031.76
TOTALS						•				1,376.53	1,376.53

Notes to the Tax Reconciliation

Trust Distributions - Non-Assessable Amounts

Account	Description	Date	Tax exempted	Tax free trust	Tax deferred/ Cost base adj	Total
2000 209	APA Group Stapled - Dividends	29/06/2023			960.23	960.23
9800 209	Stockland Stapled - Dividends	29/06/2023	-	-	444.24	444.24
TOTALS			•		1,404.47	1,404.47

Notes to the Tax Reconciliation

Revenue Summary

ABN Credit Notes								1										1				
TFN Closely Held Trusts		ı	ı	ı		1	ı			i	i	•	,	ı		,			i	i	ı	ı
TFN Credit		1	ı	1		1	1	1		1	1	1	1		1		1	1	1			
Revenue Amount		5,177.87	5,913.39	6,019.88	6,862.38	2,520.00	2,763.16	17,594.93	9,402.27	1,905.00	2,286.00	4,884.00	5,707.50	5,956.00	6,518.00	12,100.00	7,500.00	9,884.20	10,561.20	10,030.00	10,030.00	5,569.96
Date		19/09/2022	19/12/2022	17/03/2023	19/06/2023	01/07/2022	15/12/2022	22/09/2022	30/03/2023	28/09/2022	30/03/2023	19/09/2022	19/12/2022	20/03/2023	19/06/2023	29/09/2022	29/03/2023	05/07/2022	14/12/2022	21/09/2022	31/03/2023	erp 20/09/2022
Description	Assessable Revenue Accounts	NABPF: Nat. Bank Cap Note 3- Bbsw+4.00% PERP	NABPF: Nat. Bank Cap Note 3- Bbsw+4.00% PERP	NABPF: Nat. Bank Cap Note 3- Bbsw+4.00% PERP	NABPF: Nat. Bank Cap Note 3- Bbsw+4,00% PERP	ANZ Banking Grp Ltd - Dividends	ANZ Banking Grp Ltd - Dividends	BHP Billiton Limited - Dividends	BHP Billiton Limited - Dividends	Colesgroup Ordinary Fully Paid	Colesgroup Ordinary Fully Paid	Westpac Capital Notes Deferred	Settlement Westpac Capital Notes Deferred	Settlement Westpac Capital Notes Deferred	Settlement Westpac Capital Notes Deferred Sartlement	Fortescue Metals Grp - Dividends	Fortescue Metals Grp - Dividends	National Aust. Bank - Dividends	National Aust. Bank - Dividends	Telstra Corporation Dividends	Telstra Corporation Dividends	ANZ Bank Cap Note 3-Bbsw+4.70% Perp 20/09/2022
Account	Assessable	605 00003	605 00003	605 00003	605 00003	605 0146	605 0146	605 0380	605 0380	605 0592	605 0592	605 0736	605 0736	605 0736	605 0736	605 0995	605 0995	605 1671	605 1671	605 2346	605 2346	605 25

Notes to the Tax Reconciliation

Revenue Summary

For the year ended 30 June 2023

ABN Credit Notes	1			1	1	1	1								'	
TFN Closely Held Trusts	1	,			,			,	,			1				
TFN Credit		•	•	•	,	•	•	•	•	•	•	•				
Revenue Amount	6,383.81	6,591.98	7,148.88	1,991.42	2,682.23	1,752.00	1,512.00	1,305.00	1,476.00	924.14	2,209.79	2,272.77	185,435.76			185,435.76
Date	erp 20/12/2022	erp 20/03/2023	erp 20/06/2023	06/10/2022	05/04/2023	29/09/2022	22/03/2023	29/06/2023	29/06/2023	01/10/2022	01/01/2023	01/04/2023	ı l		1 1	1
Description	ANZ Bank Cap Note 3-Bbsw+4.70% Perp 20/12/2022	ANZ Bank Cap Note 3-Bbsw+4.70% Perp 20/03/2023	ANZ Bank Cap Note 3-Bbsw+4.70% Perp 20/06/2023	WDS Limited - Dividends	WDS Limited - Dividends	Medibank Private Limited	Medibank Private Limited	APA Group Stapled - Dividends	Stockland Stapled - Dividends	CBA Direct Investment Account	CBA Direct Investment Account	CBA Direct Investment Account	Total Assessable Revenue	Non-assessable Revenue Accounts	Total Non-assessable Revenue	Total Revenue
Account	605 25	605 25	605 25	605 2523	605 2523	605 9363	605 9363	2000 209	9800 209	9000 069	9000 069	9000 069		Non-assess		

146

Notes to the Tax Reconciliation

Exempt Pension Income / Deduction Apportionment

For the year ended 30 June 2023

EXEMPT CURRENT PENSION INCOME

The Exempt Current Pension Income is calculated using a Pension Exempt Factor of 0.42226000.

Gross Income which may be exempted:

Gross Income	259,993.00
LESS Gross Taxable Contributions	-
LESS Non-arm's length income	<u></u>
	259,993.00
Exempt Current Pension Income	
Gross Income which may be exempted	259 993 00

Gross Income which may be exempted 259,993.00 0.4222600000 x Pension Exempt Factor 109,784.64

Fund: JENN Page 1

Notes to the Tax Reconciliation

Exempt Pension Income / Deduction Apportionment

For the year ended 30 June 2023

APPORTIONMENT FACTOR FOR GENERAL ADMINISTRATIVE EXPENSES

Fund Income:

Gross Income	259,993.00
PLUS Non-assessable Contributions	-
PLUS Rollins	_
	259,993.00

Reduced Fund Income:

Fund Income	259,993.00
LESS Exempt Current Pension Income	109,784.64

Apportionment Factor:

Reduced Fund Income	150,208.36
Fund Income	259,993.00
	0.5777400000

APPORTIONMENT FACTOR FOR INVESTMENT EXPENSES

Assessable Investment Income:

Gross Income	259,993.00
LESS Gross Taxable Contributions	-
LESS Exempt Current Pension Income	109,784.64
	150,208.36
Total Investment Income:	
Gross Income	259,993.00
LESS Gross Taxable Contributions	
	259,993.00
Apportionment Factor:	
Assessable Investment Income	150,208.36
Total Investment Income	259,993.00

Fund: JENN Page 2

0.5777400000

150,208.36

Page 1

THE JENNINGS SUPERANNUATION FUND

Notes to the Tax Reconciliation

Deductions

Account	Member Date	Date	Description	Transaction Amount	Deductible Deductible %	Deductible \$	Pension Exempt Apportionment	Apportionment Factor	Tagged to Member	Deduction
801 0001	•	16/09/2022	16/09/2022 Transfer to other Bank CB TabletApp Jennings	1,330.00	100.00	1,330.00	Yes	7220		768.39
801 0005		16/09/2022	16/09/2022 Transfer to other Bank CB TabletApp Jennings	440.00	100.00	440.00	Yes	0.5777		254.21
825 0005	. •	25/09/2022	ATO Levy Refund	259.00	100.00	259.00	Yes	0.5777		149.63
801 00		1/12/2022	1/12/2022 Paper Statement Fee	2.50	100.00	2.50	Yes	0.5777		1.44
TOTALS				2,031.50		2,031.50				1,173.68

Notes to the Tax Reconciliation

Non-Trust Income - Assessable Amounts

For the year ended 30 June 2023

Account	Description	Date	Rent	Unfranked	Unfranked CFI	Franked	Imputation Credit	NALI	Interest	Other Taxable	Total
605 00003	NABPF : Nat. Bank Cap Note 3- Bbsw+4.00% PERP	19/09/2022	ı	ı	1	5,177.87	2,219.09	ı	ı	ı	7,396.96
605 00003	NABPF: Nat. Bank Cap Note 3- Bbsw+4.00% PERP	19/12/2022	1	ı		5,913.39	2,534.31	ı	ı	ı	8,447.70
605 00003	NABPF: Nat. Bank Cap Note 3- Bbsw+4.00% PERP	17/03/2023	1			6,019.88	2,579.95	1	1	1	8,599.83
605 00003	NABPF: Nat. Bank Cap Note 3- Bbsw+4.00% PERP	19/06/2023	1	ı	1	6,862.38	2,941.02	ı	1	1	9,803.40
605 0146	ANZ Banking Grp Ltd - Dividends	01/07/2022	1	ı	ı	2,520.00	1,080.00	•	ı	ı	3,600.00
605 0146	ANZ Banking Grp Ltd - Dividends	15/12/2022	1	1	1	2,763.16	1,184.21	1	1	1	3,947.37
605 0380	BHP Billiton Limited - Dividends	22/09/2022		1		17,594.93	7,540.68	1			25,135.61
605 0380	BHP Billiton Limited - Dividends	30/03/2023		1		9,402.27	4,029.54				13,431.81
605 0592	Colesgroup Ordinary Fully Paid	28/09/2022	•	ı	ı	1,905.00	816.43	ı	ı	ı	2,721.43
605 0592	Colesgroup Ordinary Fully Paid	30/03/2023	,	1	1	2,286.00	979.71	1	1	1	3,265.71
605 0736	Westpac Capital Notes Deferred Settlement	19/09/2022	1	•	•	4,884.00	2,093.14	1	•	•	6,977.14
605 0736	Westpac Capital Notes Deferred Settlement	19/12/2022	1	1	1	5,707.50	2,446.07	ı	ı	1	8,153.57
605 0736	Westpac Capital Notes Deferred Settlement	20/03/2023	1	•		2,956.00	2,552.57	ı	1	1	8,508.57
605 0736	Westpac Capital Notes Deferred Settlement	19/06/2023	ı			6,518.00	2,793.43		•		9,311.43
9602 0992	Fortescue Metals Grp - Dividends	29/09/2022	1	ı	•	12,100.00	5,185.71	ı	1	1	17,285.71
9602 0992	Fortescue Metals Grp - Dividends	29/03/2023	•	1	•	7,500.00	3,214.29	1	1	,	10,714.29
605 1671	National Aust. Bank - Dividends	05/07/2022	•	1		9,884.20	4,236.09		1		14,120.29
605 1671	National Aust. Bank - Dividends	14/12/2022	•	1		10,561.20	4,526.23		1		15,087.43
605 2346	Telstra Corporation Dividends	21/09/2022	•	1	1	10,030.00	4,298.57	ı	ı	1	14,328.57
605 2346	Telstra Corporation Dividends	31/03/2023	•	1	•	10,030.00	4,298.57	1	1	,	14,328.57
605 25	ANZ Bank Cap Note 3-Bbsw+4.70%	20/09/2022	ı	1	1	5,569.96	2,387.13	ı			7,957.09
605 25	ANZ Bank Cap Note 3-Bbsw+4.70% Pern	20/12/2022	1	•	1	6,383.81	2,735.92		•		9,119.73
605 25	ANZ Bank Cap Note 3-Bbsw+4.70% Perp	20/03/2023	•	1		6,591.98	2,825.13	1		1	9,417.11

Fund: JENN docid: 60505.JENN:df79b674-8313-laa8-b214-lce944cb0db7

Page 1

Notes to the Tax Reconciliation

Non-Trust Income - Assessable Amounts

Account	Account Description	Date	Rent	Unfranked	Unfranked CFI	Franked	Imputation Credit	NALI	Interest	Other Taxable	Total
605 25	ANZ Bank Cap Note 3-Bbsw+4.70% Perp	20/06/2023	1	1	1	7,148.88	3,063.81	1	1	1	10,212.69
605 2523		06/10/2022	1	•	,	1,991.42	853.46	,	•	,	2,844.88
605 2523	WDS Limited - Dividends	05/04/2023	,	•	,	2,682.23	1,149.53	•	1	1	3,831.76
605 9363	Medibank Private Limited	29/09/2022	1	•	•	1,752.00	750.86	ı	ı	ı	2,502.86
605 9363	Medibank Private Limited	22/03/2023	,	•	•	1,512.00	648.00	1	,	,	2,160.00
690 0005	CBA Direct Investment Account	01/10/2022	,	•	•	1	•	1	924.14	,	924.14
9000069		01/01/2023	,	•	,	1	1	,	2,209.79	1	2,209.79
9000 069	CBA Direct Investment Account	01/04/2023	1	1	1	1	1	ı	2,272.77	1	2,272.77
TOTALS				1	•	177,248.06	75,963.45	•	5,406.70		258,618.21

Market Value Movements

From 01/07/2022 to 30/06/2023

Account Number	Account Description	Code	Opening Balance	Purchases	Sales	Adjustments	Closing Market Value	Realised Movement	Unrealised Movement
Domestic Shares	nares								
20500003	NABPF: Nat. Bank Cap Note 3-Bbsw+4.00%	NABPF	512,189.73				514,854.44	1	2,664.71
2050117	Amcor Limited	AMC	,	45,356.07	•	,	44,580.00	,	(776.07)
2050146	ANZ Banking Grp Ltd	ANZ	77,105.00	4,422.60	•	,	88,533.14	•	7,005.54
2050380	BHP Billiton Limited	BHP	284,418.75	,	•	,	310,206.05	•	25,787.30
2050592	Colesgroup Ordinary Fully Paid	COL	113,093.50	,	•	,	116,967.00	•	3,873.50
2050736	Westpac Capital Notes Deferred Settlement	WBCPI	510,750.00	,	•	,	510,895.00	•	145.00
2050995	Fortescue Metals Grp	FMG	175,300.00	,	,	,	221,800.00	•	46,500.00
2051671	National Aust. Bank	NAB	370,860.60	,	•	,	357,049.80	,	(13,810.80)
2051948	QBE Insurance Group	QBE		45,154.47	•	,	47,636.80	,	2,482.33
2052293	Suncorp-metway.	SUN		45,589.96	•	,	46,540.50	,	950.54
2052346	Telstra Corporation.	TLS	454,300.00		,		507,400.00		53,100.00
2052523	WDS Limited	WDS	39,640.80	,	•	,	42,877.80	,	3,237.00
2052696	Australia And New Zealand Banking Group	AN3PG		501,593.73	•	,	492,418.50	,	(9,175.23)
2059363	Medibank Private Limited	MPL	78,000.00	,	•	,	84,480.00	,	6,480.00
		I	2,615,658.38	642,116.83		•	3,386,239.03		128,463.82
Fixed Intere	Fixed Interest Securities								
20525	ANZ Bank Cap Note 3-Bbsw+4.70% Perp	ANZPG	499,325.40		501,593.73			2,268.33	1
			499,325.40		501,593.73	•		2,268.33	•
Unit Trusts									
2070007	APA Group Stapled	APA	1	45,551.54	1	1	43,605.00	1	(1,946.54)
2070086	Stockland Stapled	SGP	1	45,258.69	1	1	41,307.50	1	(3,951.19)
				90,810.23			84,912.50		(5,897.73)
	TOTALS		3.114.983.78	732.927.06	501,593,73		3.471.151.53	2.268.33	122,566.09



NAT 71226-06.2023

Self-managed superannuation fund annual return 2023

 Who should complete this annual return? Only self-managed superannuation funds (SMSFs) can complete this annual return. All other funds must complete the Fund income tax return 2023 (NAT 71287). The Self-managed superannuation fund annual return instructions 2023 (NAT 71606) (the instructions) can assist you to complete this annual return. The SMSF annual return cannot be used to notify us of a change in fund membership. You must update fund details via ABR.gov.au or complete the Change of details for superannuation entities form (NAT 3036). 	To complete this annual return ■ Print clearly, using a BLACK pen only. ■ Use BLOCK LETTERS and print one character per box. S M I T H S T ■ Place X in ALL applicable boxes. Postal address for annual returns: Australian Taxation Office GPO Box 9845 [insert the name and postcode of your capital city] For example; Australian Taxation Office GPO Box 9845 SYDNEY NSW 2001
Section A: Fund information	
1 Tax file number (TFN) On File	To assist processing, write the fund's TFN at the top of pages 3, 5, 7, 9 and 11.
The ATO is authorised by law to request your TFN. You are the chance of delay or error in processing your annual return.	not obliged to quote your TFN but not quoting it could increase n. See the Privacy note in the Declaration.
2 Name of self-managed superannuation fund (SMSF)	
THE JENNINGS SUPERANNUATION FUND	
3 Australian business number (ABN) (if applicable) 9369	92061467
4 Current postal address	
PO BOX 65	
Suburb/town Mount Colah	State/territory Postcode NSW 2079
5 Annual return status Is this an amendment to the SMSF's 2023 return?	A No Yes
Is this the first required return for a newly registered SMSF?	B No X Yes

	/ISF auditor
Auditor's Title: N	s name Mr X Mrs Miss Ms Other
Family na	me
Boys First given	n name Other given names
Anth	
	Auditor Number Auditor's phone number
10001	0410712708
Postal a	
SUPE	ERAUDITS
	OX 3376
Suburb/to	bwn State/territory Postcode Ile Mall 5000
Italia	Day Month Year
Date au	dit was completed A 28 / 08 / 2023
Was Pa	rt A of the audit report qualified? B No X Yes
Was Pa	rt B of the audit report qualified? C No X Yes
	of the audit report was qualified, or reported increase been restified? Proported increase been restified?
have the	e reported issues been rectified?
7 Ele	ectronic funds transfer (EFT)
We	need your self-managed super fund's financial institution details to pay any super payments and tax refunds owing to you.
Α	Fund's financial institution account details
	This account is used for super contributions and rollovers. Do not provide a tax agent account here.
	Fund BSB number 062000 Fund account number 10909871
	Fund account name JENNINGS SUPER FUND
	JENNINGS SUPER FUND
	I would like my tax refunds made to this account. $\overline{\mathbf{X}}$) Go to C.
Б	
В	Financial institution account details for tax refunds This account is used for tax refunds. You can provide a tax agent account here.
	BSB number Account number
	Account name
0	Electronic service address alias
С	Provide the electronic service address alias (ESA) issued by your SMSF messaging provider.
	(For example, SMSFdataESAAlias). See instructions for more information.
	SuperMate

		Fund's tax fil	e number (TFN) On	File	_ ¬			
8	Status of SMSF	Australian superannuation fund	A No	Yes X	Fund benefit structure	B A Code			
		rust deed allow acceptance of nt's Super Co-contribution and Low Income Super Amounts?	C No	Yes X					
9		p during the income year? rovide the date on the fund was wound up	Month /	Year	Have all tax lodgment and payment obligations been met?	Yes			
10	Exempt current pension	on income							
	Did the fund pay retirement	phase superannuation income	stream benef	its to one or	more members in the incom	e year?			
		tion for current pension income, nt pension income at Label A .	you must pay	y at least the	minimum benefit payment u	nder the law.			
	No Go to Section B: Income.								
	Yes X Exempt current p	ension income amount A\$		109,	784 -∞				
	Which method di	d you use to calculate your exer	npt current pe	ension incon	ne?				
	Seg	regated assets method B							
	Unseg	regated assets method CX	Was an actu	uarial certifica	ate obtained? D Yes X				
	Did the fund have any othe	r income that was assessable?							
	E Yes X Go to Section	B: Income.							
	No Choosing 'No Go to Section	' means that you do not have a C: Deductions and non-deduct	ny assessable tible expenses	e income, inc s. (Do not co	cluding no-TFN quoted contromplete Section B: Income.)	ibutions.			
		laim any tax offsets, you can list come tax calculation statement							



Section B: Income


	the retirement phase for the	entire year , then	e was no of	ther incom	e that v	were supporting superannuation incomwas assessable, and you have not realises at Section D: Income tax calculation	sed a deferred
11	Income Did you have a capit (CGT) event durin	al gains tax g the year?	No X	Yes	\$10,00 2017 a	otal capital loss or total capital gain is gre 10 or you elected to use the transitional C 10 or you elected notional gain has been re 11 ete and attach a <i>Capital gains tax</i> (CGT)	CGT relief in ealised,
	Have you exemption	applied an or rollover?	l No	Yes	Code		
			Net ca	apital gain	A \$	0 -94	
	Gross ren	nt and other leasi	ng and hirin	ig income	B \$	0	
			Gros	ss interest	C \$	5,406	
		Forestry	managed ir	vestment e income	X \$	0 -90	
	Gross foreign inco	ome	3011611				Loss
C	01 \$	0 -00	Net foreig	ın income	D \$	0 -><	
	Australian franking o	credits from a Ne	ew Zealand	company	E \$	0 -90	
				sfers from	F \$	0 - 500	Number
		Gr	fore oss payme	eign funds nts where			
	Calculation of assessable of		1 ABN n	ot quoted istribution	H \$	0 -><	Loss
	Assessable employer co		from pai	tnerships	1\$	0	
	R1 \$	0 - D	*Unfranked	d dividend amount	J \$	0 -90	
l'	R2 \$	0 -04	*Franked	d dividend amount	K \$	177,248	
- 1	lus		*Dividen	d franking	L\$	75,963	
F	(an amount must be included	d even if it is zero)		credit ross trust	M \$	1,376	Code
le	rss Transfer of liability to life i			stributions	Ψ	1,070	
F	R6 \$	0 -00	cont (I	sessable ributions R1 plus R2 R3 less R6)	R \$	0 -><	
**	Calculation of non-arm's le						Code
	let non-arm's length private co		*Oth	er income	S \$	0 -94	
	lus*Net non-arm's length trus		*Assessab due to cha	anged tax	T \$	0 -><	
l	J2 \$	0 -00		us of fund			
- 1'	lus *Net other non-arm's len			on-arm's h income 5% tax rate) J2 plus U3)	U\$	0	
	#This is a mandatory label.		GROSS (Sum of labe	INCOME els A to U)	w \$	259,993	Loss
	*If an amount is entered at this label, check the instructions	Exempt cui	rrent pensic	n income	Y \$	109,784	Loss
	to ensure the correct		SESSABLE ME (W less Y			150,209 -№	

been applied.

Section C: Deductions and non-deductible expenses

12 Deductions and non-deductible expenses

Under 'Deductions' list all expenses and allowances you are entitled to claim a deduction for. Under 'Non-deductible expenses', list all other expenses or normally allowable deductions that you cannot claim as a deduction (for example, all expenses related to exempt current pension income should be recorded in the 'Non-deductible expenses' column).



	N \$ 1,174 ⋅ № (Total A1 to M1)	Y \$
	*TAXABLE INCOME OR LOSS Loss	TOTAL S
ı	O \$ 149,035 ⋅⋈	Z \$
	(TOTAL ASSESSABLE INCOME less TOTAL DEDUCTIONS)	

TOTAL SMSF EXPENSES **Z** \$ 2,032 - M

(N plus Y)

(Total A2 to L2)


*This is a mandatory label.




Section D: Income tax calculation statement

#Important:

Section B label R3, Section C label O and Section D labels A,T1, J, T5 and I are mandatory. If you leave these labels blank, you will have specified a zero amount.







*Tax offset refunds 1\$ 53,608.20 (Remainder of refundable tax offsets) (unused amount from label E an amount must be included even if it is zero)

> PAYG instalments raised **K**\$ 0.00 Supervisory levy L\$ 259.00 Supervisory levy adjustment for wound up funds M \$ 0.00 Supervisory levy adjustment for new funds **N**\$ 0.00

AMOUNT DUE OR REFUNDABLE A positive amount at S is what you owe, while a negative amount is refundable to you.

S\$ -53,349.20 (T5 plus G less H less I less K plus L less M plus N)

*This is a mandatory label.

Section E: Losses

14 Losses

If total loss is greater than \$100,000, complete and attach a Losses schedule 2023.

Tax losses carried forward \$ to later income years Net capital losses carried 2,104,211 \$ forward to later income years

Section F	: Member informa	ation		
MEMBER 1				
Title: Mr X Mrs	Miss Ms Other			
Family name Jennings				
First given name		Other giver	n na	mes
Alan				
Member's TFN See the Privacy note in	o the Declaration On File			Date of birth 17 / 06 / 1929
	THE Deciaration.			
Contributions	OPENING ACCOUNT BALA	NCE \$		169,731.17
Refer to instruction	ions for completing these labels.	Н		Proceeds from primary residence disposal 0.00
Employer con		- "	Ψ	Day Month Year
A \$	0.00	Н		Receipt date//
ABN of princip	pai employer	-	\$	Assessable foreign superannuation fund amount 0.00
Personal cont	tributions			Non-assessable foreign superannuation fund amount
В\$	0.00	J	\$	0.00
CGT small bu	siness retirement exemption			Transfer from reserve: assessable amount
	0.00 siness 15-year exemption amou	K	\$	
D\$	0.00		\$	0.00
Personal injur			,	Contributions from non-complying funds
E \$	0.00	т		and previously non-complying funds 0.00
F \$	child contributions 0.00			Any other contributions
	arty contributions			(including Super Co-contributions and Low Income Super Amounts)
G \$	0.00	M	\$	0.00
	TOTAL CONTRIBUTI	ONS N	\$	0.00
	101/12 00111111111111		Ψ	(Sum of labels A to M)
				Allocated earnings or losses Loss
Other transactions		0	-	16,799.62
Accumulation	phase account balance	Р		Inward rollovers and transfers
S1 \$	0.00	P	-	0.00 Outward rollovers and transfers
Retirement ph – Non CDBIS	nase account balance	Q		0.00
S2 \$	177,190.79			Lump Sum payments Code
	nase account balance	R1	\$	0.00
- CDBIS		-		Income stream payments Code
S3 \$	0.00	R2	\$	9,340.00 M
0 TRIS Count	CLOSING ACCOUNT BALA	NCE S	\$	177,190.79
				(S1 plus S2 plus S3)
	Accumulation phase	value X1	\$	0.00
	Retirement phase			0.00
	Outstanding limited reco			
_	borrowing arrangement am	nount	Ф	0.00

	Fund's ta	ax fil	e n	umber (TFN) On File	¬
MEMBER 2					
Title: Mr Mrs X	Miss Ms Other				
Family name					
Jennings					
First given name	Oth	er give	n na	ames	
Susan				Day Marsh	V
Member's TFN See the Privacy note in	the Declaration. On File			Date of birth 03 / 06	/ 1944
Contributions	OPENING ACCOUNT BALANCE	\$		3,651,022.87	
Refer to instruction	ons for completing these labels.	Н	1\$	Proceeds from primary residence disposal 0.00	
Employer con	tributions		- Ψ	Day Month Year	_
A \$	0.00	ŀ	11	Receipt date / / /	
ABN of princip	pal employer			Assessable foreign superannuation fund amount	-
Personal cont	ributione	ı	\$		
B\$	0.00	_	J \$	Non-assessable foreign superannuation fund ar 0.00	nount
	siness retirement exemption		Ψ	Transfer from reserve: assessable amount	
C \$	0.00	K	\$	0.00	
	siness 15-year exemption amount			Transfer from reserve: non-assessable amount	
D \$ Personal injury	0.00	L	. \$	0.00	
E \$	0.00			Contributions from non-complying funds and previously non-complying funds	712
	child contributions	Т	\$	0.00	22610
F \$	0.00			Any other contributions (including Super Co-contributions	023
	rty contributions			and Low Income Super Amounts)	
G \$	0.00	M	\$	0.00	
	TOTAL CONTRIBUTIONS	s N	\$	0.00	
				(Sum of labels A to M)	
0.1.				Allocated earnings or losses	Loss
Other transactions		0	\$	345,047.26	
Accumulation	phase account balance	_		Inward rollovers and transfers	
S1 \$	1,978,857.87	P	\$	Outward rollovers and transfers	
	nase account balance	C	\$	0.00	
- Non CDBIS	4 465 552 26				Code
	1,465,552.26	R1	\$		A
– CDBIS	nase account balance			Income stream payments	Code
S3 \$	0.00	R2	\$	41,120.00	M
1 TRIS Count	CLOSING ACCOUNT BALANCE	S	\$		
				(S1 plus S2 plus S3)	
	Accumulation phase value	∍ X1	\$	0.00	
	Retirement phase value	∍ X2	\$	0.00	
	Outstanding limited recourse	e v	′\$		
	borrowing arrangement amoun	t "	Ψ	0.00	_

1				
MEMBER 3				
Title: Mr Mrs	Miss Ms Other			
Family name				
First given name		Other give	on n	names
That giverrhame		Other give	OHTH	in the
Member's TFN				Day Month Year
See the Privacy note in	n the Declaration.			Date of birth / / /
Contributions	OPENING ACCOUNT BALA	ANCE \$		0.00
				Proceeds from primary residence disposal
Refer to instruct	ions for completing these labels	<u> </u>	+ \$	
Employer cor				Day Month Year
A \$	0.00	ı	H1	Receipt date//
ABN of princi	pai employer		I \$	Assessable foreign superannuation fund amount 0.00
Personal conf	tributions		ΙФ	Non-assessable foreign superannuation fund amount
В\$	0.00	,	J \$	
CGT small bu	siness retirement exemption		- 1	Transfer from reserve: assessable amount
C \$	0.00	ŀ	(\$	0.00
	usiness 15-year exemption amou			Transfer from reserve: non-assessable amount
D\$	0.00	- 1	_ \$	
Personal injur	y election 0.00			Contributions from non-complying funds and previously non-complying funds
	child contributions	٦	Г\$	0.00
F \$	0.00			Any other contributions (including Super Co-contributions
Other third pa	arty contributions			and Low Income Super Amounts)
G \$	0.00	IV	1 \$	0.00
	TOTAL CONTRIBUT		1 \$	0.00
	TOTAL CONTINUO	TONS I	W P	(Sum of labels A to M)
				Allocated earnings or losses Loss
Other transactions		C	\$	
Acquimulation	phase account balance			Inward rollovers and transfers
S1 \$	0.00	F	\$	0.00
· <u> </u>	nase account balance	_		Outward rollovers and transfers
– Non CDBIS		C	2 \$	
S2 \$	0.00	D.	1 ¢	Lump Sum payments Code
	nase account balance	K	1 \$	
- CDBIS	0.00	D	ъ ф	Income stream payments Code
33 y	0.00	H2	2 \$	0.00
0 TRIS Count	CLOSING ACCOUNT BALA	ANCE \$	3 \$	0.00
				(S1 plus S2 plus S3)
	Accumulation phase	value Y	1 ¢	0.00
	Retirement phase	value X2	2 \$	0.00
	Outstanding limited rec	course	/ \$	0.00

	Fund's t	ax fil	e n	oumber (TFN) On File	'
MEMBER 4					
Title: Mr Mrs	Miss Ms Other				
Family name					
First given name	Oth	ner give	n na	ames	
Member's TFN				Day Mont	th Year
See the Privacy note in	n the Declaration.			Date of birth /	/
Contributions	OPENING ACCOUNT BALANCE	\$		0.00	
Refer to instruct	ions for completing these labels.			Proceeds from primary residence disposal	
Employer cor		Н	I \$	0.00	
A \$	0.00	ŀ	11	Receipt date Day Month / Year	\neg
ABN of princi	pal employer			Assessable foreign superannuation fund amo	unt
A1		١	\$	0.00	
Personal con				Non-assessable foreign superannuation fund	d amount
CGT small by	0.00 usiness retirement exemption		J \$	Transfer from reserve: assessable amount	
C \$	0.00	K	\$	0.00	
	usiness 15-year exemption amount	- '	Ψ.	Transfer from reserve: non-assessable amou	ınt
D \$	0.00	L	. \$	0.00	
Personal injur				Contributions from non-complying funds and previously non-complying funds	7
E\$	0.00 child contributions	Т	\$		2261
F \$	0.00	-	-	Any other contributions (including Super Co-contributions	123
	arty contributions			(including Super Co-contributions and Low Income Super Amounts)	
G \$	0.00	M	\$	0.00	
	TOTAL CONTRIBUTION	C N	ι¢	0.00	
	TOTAL CONTRIBUTION	9 M	 \$	(Sum of labels A to M)	
				Allocated earnings or losses	Loss
Other transactions		0	\$		
Accumulation	n phase account balance			Inward rollovers and transfers	
S1 \$	0.00	P	\$	0.00	
· <u></u>	hase account balance			Outward rollovers and transfers	
– Non CDBİS	3	Q	\$	*****	
S2 \$	0.00	R1		Lump Sum payments 0.00	Code
Retirement pl – CDBIS	hase account balance	•••			
S3 \$	0.00	R2		Income stream payments 0.00	Code
				5.53	
1 TRIS Count	CLOSING ACCOUNT BALANC	E S	\$		_
				(S1 plus S2 plus S3)	
	Accumulation phase valu	e X1	\$	0.00	
	Retirement phase valu	e X 2	\$	0.00	
	Outstanding limited recours		·		
	harrowing arrangement amount	, 1	Φ	U.UU	

ı				
MEMBER 5				
Title: Mr Mrs	Miss Ms Other			
Family name	WIEGO WIEGO			
Tarring Flairic				
First given name		Other give	en na	names
				Day Month Year
Member's TFN See the Privacy note in	n the Declaration			Date of birth / /
	Tillo Booki atlotti			
0 t! t		ANIOE C		0.00
Contributions	OPENING ACCOUNT BAL	ANCE 3		0.00
■ Defer to instruct	iona for completing these label			Proceeds from primary residence disposal
Refer to instruct	ions for completing these label	S.	+ \$	0.00
Employer cor				Day Month Year
A \$	0.00	I	H1	Receipt date / / / /
ABN of princi	pal employer			Assessable foreign superannuation fund amount
A1			I \$	3.33
Personal con				Non-assessable foreign superannuation fund amount
B \$	0.00	•	J \$	
C\$	usiness retirement exemption		<i>-</i>	Transfer from reserve: assessable amount
	0.00		(\$	
D \$	usiness 15-year exemption amo		ф	Transfer from reserve: non-assessable amount
Personal injur			_ \$	
E\$	0.00			Contributions from non-complying funds and previously non-complying funds
·	child contributions	٦	Г\$	
F\$	0.00			Any other contributions
	arty contributions			(including Super Co-contributions and Low Income Super Amounts)
G \$	0.00	IV	1 \$, ,
- +				
	TOTAL CONTRIBU	TIONS N	1 \$	0.00
				(Sum of labels A to M)
				Allocated earnings or losses Loss
Other transactions			\$	0.00
A a a una ulatia a	valence and valence]		Inward rollovers and transfers
S1 \$	phase account balance	F	\$	0.00
· L	0.00			Outward rollovers and transfers
Retirement ph – Non CDBIS	nase account balance		\$	0.00
S2 \$	0.00			Lump Sum payments Code
		R.	1 \$	0.00
Retirement pr	nase account balance			Income stream payments Code
S3 \$	0.00	R	2 \$	
			- Y	
TRIS Count	CLOSING ACCOUNT BAL	ANCE \$	S \$	0.00
				(S1 plus S2 plus S3)
	A =	a value We	1 A	
	Accumulation phase	e value X	1 \$	0.00
	Retirement phase	e value X 2	2 \$	0.00
	Outstanding limited re	course	′ \$	0.00
	harrowing arrangement of	mount 1	. Ψ	/ U.UU

MEMBER 6	
Title: Mr Mrs Miss Ms Other	
Family name	
First given name Other giv	given names
Member's TFN See the Privacy note in the Declaration.	Date of birth Day Month Year
Contributions OPENING ACCOUNT BALANCE \$	\$ 0.00
Refer to instructions for completing these labels.	Proceeds from primary residence disposal 0.00
Employer contributions A \$ 0.00 ABN of principal employer	H1 Receipt date / Month / Year Assessable foreign superannuation fund amount
A1 Personal contributions	0.00 Non-assessable foreign superannuation fund amount
	J \$ 0.00 Transfer from reserve: assessable amount
- +	K \$ 0.00
D \$ 0.00	Transfer from reserve: non-assessable amount L \$ 0.00
Personal injury election E \$ 0.00	Contributions from non-complying funds and previously non-complying funds T \$ 0.00
F \$ 0.00	Any other contributions (including Super Co-contributions
Other third party contributions G \$ 0.00	and Low Income Super Amounts) M \$ 0.00
TOTAL CONTRIBUTIONS	N \$ 0.00
	(Sum of labels A to M) Allocated earnings or losses Loss
Other transactions Accumulation phase account balance	O \$ 0.00 Inward rollovers and transfers
S1 \$ 0.00	P \$ 0.00 Outward rollovers and transfers
- NOT ODDIS	Q \$ 0.00 Lump Sum payments Code
Retirement phase account balance - CDBIS	R1 \$ 0.00
	Income stream payments Code 0.00
TRIS Count CLOSING ACCOUNT BALANCE	S \$ 0.00
Accumulation phase value X	(\$1 plus \$2 plus \$3) X1 \$ 0.00
Retirement phase value X	
Outstanding limited recourse borrowing arrangement amount	Y \$ 0.00

Section G: Supplementary m	nember information
MEMBER 7 Title: Mr Mrs Miss Ms Other	Account status Code
Family name	
First given name Oth	ther given names
Member's TFN See the Privacy note in the Declaration. Date of birth	
See the Privacy note in the Declaration. Day Mo	Month Year Day Month Year
Contributions OPENING ACCOUNT BALA	ANCE \$ 0.00
Refer to instructions for completing these labels.	Proceeds from primary residence disposal • 0.00
Employer contributions A \$ 0.00	Day Month Year
ABN of principal employer	H1 Receipt date//
A1	Assessable foreign superannuation fund amount 0.00
Personal contributions	Non-assessable foreign superannuation fund amount
B \$ 0.00	J \$ 0.00
CGT small business retirement exemption	Transfer from reserve: assessable amount
C \$ 0.00 CGT small business 15-year exemption amount	K \$ 0.00
D\$ 0.00	Transfer from reserve: non-assessable amount
Personal injury election	Contributions from non-complying funds
E \$ 0.00	and previously non-complying funds
Spouse and child contributions	T \$ 0.00
Other third party contributions	Any other contributions (including Super Co-contributions and Low Income Super Amounts)
G \$ 0.00	M \$ 0.00
5.03	
TOTAL CONTRIBUTI	
	(Sum of labels A to M)
Other transactions	Allocated earnings or losses 0.00
	Inward rollovers and transfers
Accumulation phase account balance	P \$ 0.00
S1 \$ 0.00	Outward rollovers and transfers
Retirement phase account balance – Non CDBIS	Q \$ 0.00
S2 \$ 0.00	Lump Sum payments Code
Retirement phase account balance	R1 \$ 0.00
- CDBIS	Income stream payments Code
S3 \$ 0.00	R2 \$ 0.00
TRIS Count CLOSING ACCOUNT BALA	ANCE \$ \$ 0.00
	(S1 plus S2 plus S3)
Accumulation phase	value X1 \$ 0.00
Retirement phase	
Outstanding limited reco	course Y \$ 0.00

MEMBER 8				Code
Title: Mr Mrs Miss Ms Other				Account status
Family name				
First diven name	Othor give	n nor	200	
First given name	Other giver	IIIIai	1162	
Member's TFN Date of bi	irth			If deceased, date of death
See the Privacy note in the Declaration. Day	Month /	, <u> </u>)	ear Day Month Year
	/	L		
Contributions OPENING ACCOUNT BA	LANCE (\$		0.00
Refer to instructions for completing these labels.		Н		Proceeds from primary residence disposal 0.00
Employer contributions			٠.	Day Month Year
A \$ 0.00 ABN of principal employer		Н		Receipt date / / / /
A1			\$	Assessable foreign superannuation fund amount
Personal contributions			, F	0.00 Non-assessable foreign superannuation fund amount
B \$ 0.00		J	\$	0.00
CGT small business retirement exemption C \$ 0.00				Transfer from reserve: assessable amount
C \$ 0.00 CGT small business 15-year exemption amount	nt	K		0.00
D \$ 0.00		L		Transfer from reserve: non-assessable amount 0.00
Personal injury election		_	, r	Contributions from non-complying funds
E \$		_	į	and previously non-complying funds
Spouse and child contributions F \$ 0.00		Т	, F	0.00 Any other contributions (including Super
Other third party contributions				Co-contributions and Low Income Super Amounts)
G \$ 0.00		M	\$	0.00
TOTAL CONTRIB	LITIONS	N	\$	0.00
TO THE SOUTH IE	0110110		Ψ۱	(Sum of labels A to M)
011				Allocated earnings or losses Loss
Other transactions		0	Ĺ	0.00
Accumulation phase account balance		P		nward rollovers and transfers 0.00
S1 \$ 0.00		Г	, r	Outward rollovers and transfers
Retirement phase account balance – Non CDBIS		Q		0.00
S2 \$ 0.00				_ump Sum payments Code
Retirement phase account balance	I	R1	\$	0.00
- CDBIS				ncome stream payments Code
S3 \$ 0.00		R2	\$	0.00
TRIS Count CLOSING ACCOUNT BA	LANCE	S	\$	0.00
			٠ ١	(S1 plus S2 plus S3)
Accumulation pha	se value	X1	\$	0.00
Retirement pha				0.00
Outstanding limited r				
borrowing arrangement	amount	Y	\$	0.00

1	
MEMBER 9	Code
Title: Mr Mrs Miss Ms Other	Account
Family name	status 🔲
Total in the state of the state	
First given name Other givi	en names
Member's TFN Date of birth	If deceased, date of death
See the Privacy note in the Declaration. Day Month	Year Day Month Year
Contributions OPENING ACCOUNT BALANCE	\$ 0.00
	*
Refer to instructions for completing these labels.	Proceeds from primary residence disposal
Employer contributions	H \$ 0.00
A \$ 0.00	Day Month Year
ABN of principal employer	H1 Receipt date / / /
A1	Assessable foreign superannuation fund amount
Personal contributions	1 \$0.00
B \$ 0.00	Non-assessable foreign superannuation fund amount 0.00
CGT small business retirement exemption	
C \$ 0.00	Transfer from reserve: assessable amount K \$ 0.00
CGT small business 15-year exemption amount	Transfer from reserve; non-assessable amount
D \$ 0.00	L \$ 0.00
Personal injury election	Contributions from non-complying funds
E \$ 0.00	and previously non-complying funds
Spouse and child contributions	T \$ 0.00
F \$ 0.00	Any other contributions (including Super
Other third party contributions	Co-contributions and Low Income Super Amounts)
G \$ 0.00	M \$ 0.00
	2.00
TOTAL CONTRIBUTIONS	
	(Sum of labels A to M)
Other transactions	Allocated earnings or losses 0.00
Accumulation phase account balance	Inward rollovers and transfers P \$ 0.00
S1 \$ 0.00	
Retirement phase account balance	Outward rollovers and transfers
– Non CDBİS	Q \$0.00
S2 \$ 0.00	Lump Sum payments 0.00 Code
Retirement phase account balance	R1 \$ 0.00
- CDBIS	Income stream payments Code
S3 \$ 0.00	R2 \$ 0.00
	0.0
TRIS Count CLOSING ACCOUNT BALANCE	(\$1 plus \$2 plus \$3)
	(31 pius 32 pius 33)
Accumulation phase value	X1 \$ 0.00
Retirement phase value	X2 \$ 0.00
Outstanding limited recourse borrowing arrangement amount	Y \$ 0.00

MEMBER 10		Code
Title: Mr Mrs Miss Ms Other		Account status
Family name		
First given name Other give	en name	S
Member's TFN Date of birth		If deceased, date of death
See the Privacy note in the Declaration. Day Month	,	Year Day Month Year
Contributions OPENING ACCOUNT BALANCE	\$	0.00
		Proceeds from primary residence disposal
Refer to instructions for completing these labels.	Н\$	
Employer contributions		Day Month Year
A \$ 0.00	H1	Receipt date / / /
ABN of principal employer		Assessable foreign superannuation fund amount
A1	1\$	0.00
Personal contributions B \$ 0.00		Non-assessable foreign superannuation fund amount
CGT small business retirement exemption	J \$	
C \$ 0.00	K \$	Transfer from reserve: assessable amount
CGT small business 15-year exemption amount	K 1	Transfer from reserve: non-assessable amount
D \$ 0.00	L\$	
Personal injury election	_ 4	Contributions from non-complying funds
E \$ 0.00		and previously non-complying funds
Spouse and child contributions	T \$	3.33
F \$ 0.00		Any other contributions (including Super Co-contributions and Low Income Super Amounts)
Other third party contributions G \$ 0.00	М \$	
σ.υυ		
TOTAL CONTRIBUTIONS	N \$	0.00
		(Sum of labels A to M)
Other transactions	_ 4	Allocated earnings or losses Loss
Other transactions	0 \$	
Accumulation phase account balance	D (Inward rollovers and transfers
S1 \$ 0.00	P \$	
Retirement phase account balance	Q \$	Outward rollovers and transfers
– Non CDBİS	Q J	
S2 \$ 0.00	R1 \$	
Retirement phase account balance - CDBIS		
S3 \$ 0.00	R2 \$	Income stream payments 0.00
0.00	n Z 4	0.00
TRIS Count CLOSING ACCOUNT BALANCE	S	0.00
		(S1 plus S2 plus S3)
Accumulation phase value	X1 \$	0.00
Retirement phase value	X2 \$	0.00
Outstanding limited recourse borrowing arrangement amount	Y \$	0.00

1	
MEMBER 11	Code
Title: Mr Mrs Miss Ms Other	Account
Family name	status 🔲
,	
First given name Other g	r given names
Member's TFN Date of birth	If deceased, date of death
See the Privacy note in the Declaration. Day Month	h Year Day Month Year
	/
Contributions OPENING ACCOUNT BALANCE	CE \$ 0.00
	Proceeds from primary residence disposal
Refer to instructions for completing these labels.	H \$ 0.00
Employer contributions	DayMonthYear
A \$ 0.00	H1 Receipt date / / /
ABN of principal employer	Assessable foreign superannuation fund amount
A1	1 \$ 0.00
Personal contributions	Non-assessable foreign superannuation fund amount
B \$0.00	J \$ 0.00
CGT small business retirement exemption C \$ 0.00	Transfer from reserve: assessable amount
CGT small business 15-year exemption amount	K \$ 0.00
D \$ 0.00	Transfer from reserve: non-assessable amount
Personal injury election	L \$
E \$ 0.00	Contributions from non-complying funds and previously non-complying funds
Spouse and child contributions	T \$ 0.00
F \$ 0.00	Any other contributions (including Super
Other third party contributions	Co-contributions and Low Income Super Amounts)
G \$ 0.00	M \$ 0.00
TOTAL CONTRIBUTION	(Sum of labels A to M)
	Allo acted a guain va au la casa
Other transactions	Allocated earnings or losses 0.00
	Inward rollovers and transfers
Accumulation phase account balance	P \$ 0.00
S1 \$ 0.00	Outward rollovers and transfers
Retirement phase account balance	Q \$ 0.00
- Non CDBIS	Lump Sum payments Code
S2 \$ 0.00	R1 \$ 0.00
Retirement phase account balance – CDBIS	
S3 \$ 0.00	Income stream payments R2 \$ 0.00
0.00	112 Ψ
TRIS Count CLOSING ACCOUNT BALANC	CE \$\$ 0.00
	(S1 plus S2 plus S3)
A source define whose well-	
Accumulation phase valu	0.00 0.00
Retirement phase valu	alue X2 \$ 0.00
Outstanding limited recours	
	(IIII · I

MEMBER 12		Code
Title: Mr Mrs Miss Ms Other		Account status
Family name		
First silven name	on nome	0
First given name Other giv	errianie	
Member's TFN Date of birth		If deceased, date of death
See the Privacy note in the Declaration. Day Month	/	Year Day Month Year
	/ <u>L</u>	
Contributions OPENING ACCOUNT BALANCE	\$	0.00
Refer to instructions for completing these labels.	Н\$	Proceeds from primary residence disposal 0.00
Employer contributions	T	Day Month Year
A \$ 0.00	H1	Receipt date / / / /
ABN of principal employer	1\$	Assessable foreign superannuation fund amount
Personal contributions	1 2	0.00 Non-assessable foreign superannuation fund amount
B \$ 0.00	J \$	
CGT small business retirement exemption		Transfer from reserve: assessable amount
C \$ 0.00 CGT small business 15-year exemption amount	K \$	0.00
D\$ 0.00	ı ¢	Transfer from reserve: non-assessable amount
Personal injury election	L \$	Contributions from non-complying funds
E \$ 0.00	_ +	and previously non-complying funds
Spouse and child contributions F \$ 0.00	T \$	••••
Other third party contributions		Any other contributions (including Super Co-contributions and Low Income Super Amounts)
G \$ 0.00	M \$	0.00
TOTAL CONTRIBUTIONS	N \$	
		(Sum of labels A to M)
Other transactions	0\$	Allocated earnings or losses
	O D	0.00 Inward rollovers and transfers
Accumulation phase account balance	P \$	
S1 \$ 0.00		Outward rollovers and transfers
Retirement phase account balance - Non CDBIS	Q \$	
S2 \$ 0.00	D 4 ¢	Lump Sum payments Code
Retirement phase account balance	R1 \$	
- CDBIS 0.00	DO ¢	Income stream payments Code
0.00	R2 \$	0.00
TRIS Count CLOSING ACCOUNT BALANCE	S \$	0.00
		(S1 plus S2 plus S3)
Accumulation phase value	X1 \$	0.00
Retirement phase value	X2 \$	0.00
Outstanding limited recourse		
borrowing arrangement amount		0.00

Section H: Assets and	liab	ilities				
5 ASSETS				ტ[04.042	20
a Australian managed investments		Listed trusts	A	P	84,913	-1000
		Unlisted trusts	В	\$	0	00
		Insurance policy	C	\$	0	90
	Other	managed investments	D	\$	0	00
b Australian direct investments	С	ash and term deposits	E	\$	94,060	00
Limited recourse borrowing arrangem	nents	Debt securities	F	\$	0	00
Australian residential real property	7.00	Loans				-00
J1 \$ 0 Australian non-residential real property	-00			. [
	-00	Listed shares	Н	\$	3,386,239	00
Overseas real property	ן יי ני	Unlisted shares	ı	\$	0	00
	-00 l	Limited recourse		·		
Australian shares		prrowing arrangements	J	\$	0	00
J4 \$ 0	-DQ	Non-residential	K	\$	n	-00
Overseas shares	_	real property Residential	-	· L		
J5 \$ 0	-00	real property	L	\$	0	00
Other	,	Collectables and personal use assets	M	\$	0	00
	-00	Other assets	0	\$	56,389	180
Property count 0		outer accord		Ψ[00,000	
oc Other investments		Crypto-Currency	N	\$	0	00
od Overseas direct investments		Overseas shares	P	\$	0	-00
Oversea	ıs non-r	esidential real property	Q	\$	0	90
Ove	erseas r	esidential real property	R	\$	0	DQ
Ov	/erseas	managed investments	S	\$	0	DQ
						00
		Other overseas assets		Φ	01	שעי

15e In-house assets

Did the fund have a loan to, lease to or investment in, related parties (known as in-house assets)

A No X Yes () \$ 0-56

TOTAL AUSTRALIAN AND OVERSEAS ASSETS **U** \$ (Sum of labels **A** to **T**)

at the end of the income year?

3,621,601

15f	Limited recourse borrowing arrangements If the fund had an LRBA were the LRBA borrowings from a licensed financial institution? Did the members or related parties of the	A No	Yes	_			
	fund use personal guarantees or other security for the LRBA?	B No	Yes	Ш			
16	LIABILITIES	_					
	Borrowings for limited recourse borrowing arrangements						
	V1 \$ 0 ⋅∞						
	Permissible temporary borrowings						
	V2 \$0						
	Other borrowings V3 \$ 0		Borrowing	s V	\$	0.100	
					Ψ	0 2	
	Total member clos (total of all CLOSING ACCOUNT BALANCE s fr				\$	3,621,600 -⊠	
		Reserv	e account	X	\$	0	
		Oth	ner liabilitie:	Y	\$	1 -00	
		TOTAL	LIABILITI	FS 7	\$	3,621,601	
		TOTAL	LIADILITI		Ψ	3,021,001	
	ction I: Taxation of financia Taxation of financial arrangements (TOF		ngem	ents	5		
	(* * * * * * * * * * * * * * * * * * *	-	FA gains	н \$[0 -><	
		Total TOF	A losses	ı \$		0-00	
				. L			
 Se	ction J: Other information						
	illy trust election status If the trust or fund has made, or is making, a fam specified of the election (for ex-						_
	If revoking or varying a family trust and complete and attach the <i>I</i> -						
Inte	rposed entity election status If the trust or fund has an existing election, or fund is making one or more elect specified and complete an Interposed en	ions this ye	ear, write th	ne earlie	est ii	ncome year being C	
	If revoking ar	interpose	d entity ele	ction, p	orint	t R, and complete revocation 2023.	

Section K: Declarations

Penalties may be imposed for false or misleading information in addition to penalties relating to any tax shortfalls.

Important

Before making this declaration check to ensure that all income has been disclosed and the annual return, all attached schedules and any additional documents are true and correct in every detail. If you leave labels blank, you will have specified a zero amount or the label was not applicable to you. If you are in doubt about any aspect of the annual return, place all the facts before the ATO.

The ATO is authorised by the Taxation Administration Act 1953 to request the provision of tax file numbers (TFNs). We will use the TFN to identify the entity in our records. It is not an offence not to provide the TFN. However if you do not provide the TFN, the processing of this

Taxation law authorises the ATO to collect information and disclose it to other government agencies. For information about your privacy go to ato.gov.au/privacy

TRUSTEE'S OR DIRECTOR'S DECLARATION:

I declare that, the current trustees and directors have authorised this annual return and it is documented as such in the SMSF's records. I have received a copy of the audit report and are aware of any matters raised therein. The information on this annual return, including any attached schedules and additional documentation is true and correct.

Authorised trustee's, director's or public officer's si	ignature	
		Day Month Year
		Date / /
Preferred trustee or director contact deta	ails:	
Title: Mr X Mrs Miss Ms Other		
Family name		
Jennings	011	
Alan	Other given names	
Aldii		
Phone number 0299871958		
Email address		
Non-individual trustee name (if applicable)		
ABN of non-individual trustee		
ABIN OF HOT INGIVIDUAL TRUSTED		
Time taken to prepar	re and complete this annual return	0 Hrs
		il ADNI III i III III
1 The Commissioner of Taxation, as Registrar of provide on this annual return to maintain the int		
TAX AGENT'S DECLARATION: I declare that the Self-managed superannuation full	nd annual return 2023 has been prepa	red in accordance with information
provided by the trustees, that the trustees have give	en me a declaration stating that the inf	
correct, and that the trustees have authorised me	to lodge this annual return.	
Tax agent's signature		
		Day Month Year
		Date / /
Tax agent's contact details		\neg
Title: Mr Mrs X Miss Ms Other		
Family name		
Gibbon First given name	Other given names	
Jennifer	Other given harnes	
Tax agent's practice		
Jennifer Gibbon		
	Deference number	Tay agent number
Tax agent's phone number 0299871958	Reference number JENN	Tax agent number 65330009
023307 1330	JEININ	0000000

Page 22

OFFICIAL: Sensitive (when completed)

Declaration Instructions

Please read this page carefully before completing this declaration.

When should this declaration be completed?

Complete this declaration if you would like your tax agent to prepare and lodge your tax return and any applicable schedule or notification of a consolidated group via an approved ATO electronic lodgement channel.

About this declaration

The declaration is divided into four parts:

PART A (Compulsory) - Taxpayer's declaration relating to an approved ATO electronic lodgement channel component of lodgement of a tax return.

As your tax return or request for amendment is to be lodged via an approved ATO electronic lodgement channel, you are required to complete Part A of this declaration. This gives your tax agent the authority to lodge via an approved ATO electronic lodgement channel your tax return or request for amendment.

PART B (Optional) - Taxpayer's consent relating to the electronic funds transfer (EFT) of an anticipated income tax refund.

If you are expecting a tax refund, it is to be deposited by EFT to a bank account. You must provide the name of the account at Part B of this declaration (BSB and account number details are to be included on the tax return). If the account is your tax agent's account include the agent reference number at part B of this declaration.

Note: Care should be taken when completing EFT details, as the amount refundable will be paid into the account named on this declaration and transmitted via an approved ATO electronic lodgement channel.

PART C (Optional) - Taxpayers declaration relating to schedules that are also being transmitted with the return form.

If either an Interposed Entity Election/Revocation or Family Trust Election/Revocation schedules are being transmitted with a return form, the taxpayer must sign the declaration in relation to the schedule. Other schedules transmitted with a return do not require a declaration to be made.

PART D (Compulsory if a share facility user) - Tax agent's declaration relating to the taxpayer's authorisation.

If the taxpayer has authorised the lodgement of their tax return via an approved ATO electronic lodgement channel by completing Part A of this declaration, and you (the tax agent) are registered and lodging with an approved ATO electronic lodgement channel under the shared facility arrangements, you must complete Part D.

Legislation requires that the original declaration be maintained by the taxpayer for a period of five years, penalties may apply for failure to do so.

PART A

Electronic Lodgement declaration (Form F or SMSF)

This declaration is to be completed where the tax return is to be lodged via an approved ATO electronic lodgement channel. It is the reponsibility of the taxpayer to retain this declaration for a period of five years after the declaration is made, penalties may apply for failure to do so.

Privacy

The ATO is authorised by the Taxation Administration Act 1953 to request the provision of tax file numbers (TFNs). The ATO will use the TFNs to identify the entity in our records. It is not an offence not to provide the TFNs. However, lodgements cannot be accepted electronically if the TFN is not quoted.

Taxation law authorises the ATO to collect information and to disclose it to other government agencies. For information about your privacy go to ato.gov.au/privacy

The Australian Business Register

The Commissioner of Taxation, as Registrar of the Australian Business Register, may use the ABN and business details which you provide on this tax return to maintain the integrity of the register.

Please refer to the privacy statement on the Australian Business Register (ABR) website (www.abr.gov.au) for further information - it outlines our commitment to safeguarding your details.

Electronic funds transfer - direct debit

Where you have requested an EFT direct debit some of your details will be provided to your financial institution and the Tax Office's sponsor bank to facilitate the payment of your taxation liability from your nominated account.

Tax file number	Name of partnership, trust, fund or entity	Year
On File	THE JENNINGS SUPERANNUATION FUND	2023

l authorise my tax agent to electronically transmit this tax return via an approved ATO electronic lodgement channel.

Important

Before making this declaration please check to ensure that all income has been disclosed and the tax return is true and correct in every detail. If you are in doubt about any aspect of the tax return, place all the facts before the Tax Office. The tax law provides heavy penalties for false or misleading statements on tax returns.

Declaration: I declare that:

- All of the information I have provided to the agent for the preparation of this document, including any applicable schedules, is true and correct
- I authorise the agent to give this document, including any applicable schedules, to the Commissioner of Taxation.

DART R	
Signature of partner, trustee or director	Date
	*

PART B

ELECTRONIC FUNDS TRANSFER CONSENT

This declaration is to be completed when an electronic funds transfer (EFT) of a refund is requested and the tax return is being lodged through an approved ATO electronic lodgement channel.

This declaration must be signed by the partner, trustee, director or public officer prior to the EFT details being transmitted to the Tax Office. If you elect for an EFT, all details below must be completed.

Important: Care should be taken when completing EFT details as the payment of any refund will be made to the account specified.

Agent's reference number: 65330009		
Account name: JENNINGS SUPER FUND		
I authorise the refund to be deposited directly to the specified account		
Signature	Date	

PART D

Tax agent's certificate (shared facilities only)

I declare that:

- I have prepared this tax return in accordance with the information supplied by the partner, trustee, director or public officer
- I have received a declaration made by the entity that the information provided to me for the preparation of this tax return is true and correct, and
- I am authorised by the partner, trustee, director or public officer to lodge this tax return, including any applicable schedules.

Agent's signature	Date	Client reference
Contact Name Jennifer Gibbon		Agent's reference number 65330009
Agent's phone number 02 99871958		