

Financial statements and reports for the year ended 30 June 2021

JMI Super Fund Investment Strategies

Prepared for: Jmi Investment Strategies Pty. Ltd.

Operating Statement





	Note	2021	2020
		\$	\$
Income			
Investment Income			
Trust Distributions	7	4,081.09	9,999.18
Interest Received		0.00	19.19
Investment Gains			
Changes in Market Values	8		
Unrealised Movements in Market Value		50,412.54	(28,924.62)
Contribution Income			
Personal Non Concessional		55.00	54.00
Total Income	-	54,548.63	(18,852.25)
Expenses			
Accountancy Fees		1,540.00	1,705.00
ATO Supervisory Levy		259.00	259.00
Auditor's Remuneration		275.00	330.00
ASIC Fees		55.00	54.00
Investment Expenses		2,149.96	2,078.55
	-	4,278.96	4,426.55
Member Payments			
Life Insurance Premiums		901.23	881.43
Total Expenses	-	5,180.19	5,307.98
Benefits accrued as a result of operations before income tax	-	49,368.44	(24,160.23)
Income Tax Expense	9	(1,338.02)	403.35
Benefits accrued as a result of operations	- -	50,706.46	(24,563.58)





Detailed Statement of Financial Position



As at 30 June 2021			
	Note	2021	2020
		\$	\$
Assets			
Investments			
Managed Investments (Australian)	2		
Ord Minnett Portfolio		171,313.33	119,988.22
Total Investments		171,313.33	119,988.22
Other Assets			
Bank Accounts	3		
Macquarie Cash Management Account ***6226		202.23	1,108.28
Ord Minnett Cash account		8,675.36	7,656.80
Debtor - ATO		1,292.00	1,292.00
Income Tax Refundable		1,338.02	2,069.18
Total Other Assets		11,507.61	12,126.26
Total Assets		182,820.94	132,114.48
Net assets available to pay benefits		182,820.94	132,114.48
Represented By :			
Liability for accrued benefits allocated to members' accounts	4, 5		
Mihalic, Ivan - Accumulation		77,958.06	56,076.32
Mihalic, Joleen Amara - Accumulation		104,862.88	76,038.16
Total Liability for accrued benefits allocated to members' accounts		182,820.94	132,114.48





JMI Super Fund Investment Strategies Compilation Report



We have compiled the accompanying special purpose financial statements of the JMI Super Fund Investment Strategies which comprise the statement of financial position as at 30/06/2021 the operating statement for the year then ended, a summary of significant accounting policies and other explanatory notes. The specific purpose for which the special purpose financial statements have been prepared is set out in Note 1 to the financial statements.

The Responsibility of the Trustee(s)

The Trustee(s) of JMI Super Fund Investment Strategies are solely responsible for the information contained in the special purpose financial statements, the reliability, accuracy and completeness of the information and for the determination that the financial reporting framework used is appropriate to meet their needs and for the purpose that the financial statements were prepared.

Our Responsibility

On the basis of information provided by the Trustee(s), we have compiled the accompanying special purpose financial statements in accordance with the financial reporting framework as described in Note 1 to the financial statements and APES 315: Compilation of Financial Information.

We have applied our expertise in accounting and financial reporting to compile these financial statements in accordance with the financial reporting framework described in Note 1 to the financial statements. We have complied with the relevant ethical requirements of APES 110: Code of Ethics for Professional Accountants.

Assurance Disclaimer

Since a compilation engagement is not an assurance engagement, we are not required to verify the reliability, accuracy or completeness of the information provided to us by management to compile these financial statements. Accordingly, we do not express an audit opinion or a review conclusion on these financial statements.

The special purpose financial statements were compiled exclusively for the benefit of the directors of the trustee company who are responsible for the reliability, accuracy and completeness of the information used to compile them. We do not accept responsibility for the contents of the special purpose financial statements.

Simmons Livingstone & Associates

of

PO Box 806, OXENFORD, Queensland 4210

Signed:

Dated: 14/01/2022

Notes to the Financial Statements

For the year ended 30 June 2021



Note 1: Summary of Significant Accounting Policies

The trustees have prepared the financial statements on the basis that the Superannuation Fund is a non-reporting entity because there are no users dependent on general purpose financial statements. The financial statements are therefore special purpose financial statements that have been prepared in order to meet the requirements of the Superannuation Industry (Supervision) Act 1993 and associated Regulations, the trust deed of the Fund and the needs of members.

The financial statements have been prepared on a cash basis and are based on historical costs, except for investments which have been measured at market value.

The following significant accounting policies, which are consistent with the policies applied in the previous period unless otherwise stated, have been adopted in the preparation of the financial statements.

The financial statements were authorised for issue by the Director(s).

a. Measurement of Investments

The Fund initially recognises:

- (i) an investment when it controls the future economic benefits expected to flow from the asset. For financial assets, the trade date is considered to be the date on which control of the future economic benefits attributable to the asset passes to the Fund; and
- (ii) a financial liability on the date it becomes a party to the contractual provisions of the instrument.

Investments of the Fund have been measured at market value, which refers to the amount that a willing buyer could reasonably be expected to pay to acquire an asset from a willing seller if the following assumptions were made:

- that the buyer and the seller deal with each other at arm's length in relation to the sale;
- that the sale occurred after proper marketing of the asset; and
- that the buyer and the seller acted knowledgeably and prudentially in relation to the sale.

Market value has been determined as follows:

- (i) shares and other securities listed on the Australian Securities Exchange by reference to the relevant market quotations at the end of the reporting period;
- (ii) units in managed funds by reference to the unit redemption price at the end of the reporting period;
- (iii) fixed-interest securities by reference to the redemption price at the end of the reporting period;
- (iv) unlisted investments are stated at trustees' assessment based on estimated market value at balance date or where necessary, an external valuer's opinion; and
- (v) investment properties at the trustees' assessment of the market value or where necessary a qualified independent valuer's opinion at the end of reporting period.

Financial liabilities, such as trade creditors and other payables, are measured at the gross value of the outstanding balance at the end of the reporting period. The trustees have determined that the gross values of the Fund's financial liabilities is equivalent to their market values. Any remeasurement changes in the gross values of non-current financial liabilities (including liabilities for members' accrued benefits) are recognised in the operating statement in the periods in which they occur.

b. Cash and Cash Equivalents

Cash and cash equivalents include cash on hand and at call, deposits with banks and short-term, highly liquid investments that are readily convertible to cash and subject to an insignificant risk of change in value.

c. Revenue

Revenue is recognised to the extent that it is probable that the economic benefits will flow to the Fund and the revenue can be reliably measured. Revenue is recognised at the fair value of the consideration received or receivable.





Notes to the Financial Statements

For the year ended 30 June 2021



Interest revenue

Interest revenue is recognised in respect of fixed-interest securities, and cash and cash equivalent balances. Interest revenue is recognised upon receipt.

Dividend revenue

Dividend revenue is recognised when the dividend has been paid or, in the case of dividend reinvestment schemes, when the dividend is credited to the benefit of the fund.

Rental revenue

Rental revenue arising from operating leases on investment properties is recognised upon receipt.

Distribution revenue

Distributions from unit trusts and managed funds are recognised as at the date the unit value is quoted ex-distribution and if not received at the end of the reporting period, are reflected in the statement of financial position as a receivable at market value.

Remeasurement changes in market values

Remeasurement changes in the market values of assets are recognised as income and determined as the difference between the market value at year-end or consideration received (if sold during the year) and the market value as at the prior year-end or cost (if acquired during the period).

Contributions

Contributions and transfers in are recognised when the control and the benefits from the revenue have been attained and are recorded by the Fund, gross of any taxes, in the period to which they relate.

d. Liability for Accrued Benefits

The liability for accrued benefits represents the Fund's present obligation to pay benefits to members and beneficiaries, and has been calculated as the difference between the carrying amount of the assets and the carrying amount of the other payables and income tax liabilities as at the end of the reporting period.

e. Critical Accounting Estimates and Judgements

The preparation of financial statements requires the trustees to make judgements, estimates and assumptions that affect the application of accounting policies and the reported amounts of assets and liabilities, income and expenses. Actual results may differ from these estimates.

Estimates and underlying assumptions are reviewed on an ongoing basis. Revisions to accounting estimates are recognised in the period in which the estimate is revised and in any future period affected.

Note 2: Managed I	nvestments (A	Australian)
-------------------	---------------	-------------

	2021 \$	2020 \$
Ord Minnett Portfolio	171,313.33	119,988.22
	171,313.33	119,988.22

Note 3: Banks and Term Deposits



2021

2020

Notes to the Financial Statements

For the year ended 30 June 2021



Macquarie Cash Management Account ***6226	202.23	1,108.28
Ord Minnett Cash account	8,675.36	7,656.80
	8,877.59	8,765.08
ote 4: Liability for Accrued Benefits	2021 \$	2020 \$
Liability for accrued benefits at beginning of year	132,114.48	156,678.06
Benefits accrued as a result of operations	50,706.46	(24,563.58)
Current year member meyemente	0.00	0.00
Current year member movements		

Note 5: Vested Benefits

Vested benefits are benefits that are not conditional upon continued membership of the fund (or any factor other than resignation from the plan) and include benefits which members were entitled to receive had they terminated their fund membership as at the end of the reporting period.

	2021 \$	2020 \$
Vested Benefits	182,820.94	132,114.48

Note 6: Guaranteed Benefits

No guarantees have been made in respect of any part of the liability for accrued benefits.

Note 7: Trust Distributions	2021 \$	2020 \$
Ord Minnett Portfolio	4,081.09	9,999.18
	4,081.09	9,999.18

Note 8: Changes in Market Values

Unrealised Movements in Market Value	2021 \$	2020 \$
Managed Investments (Australian) Ord Minnett Portfolio	50,412.54	(28,924.62)
	50,412.54	(28,924.62)





DocuSigned by:

Notes to the Financial Statements

For the year ended 30 June 2021



Total Unrealised Movement	50,412.54	(28,924.62)
Realised Movements in Market Value	2021 \$	2020 \$
Total Realised Movement	0.00	0.00
Changes in Market Values	50,412.54	(28,924.62)
Note 9: Income Tax Expense	2021	2020
The components of tax expense comprise	\$	\$
Current Tax	(1,338.02)	403.35
Income Tax Expense	(1,338.02)	403.35
The prima facie tax on benefits accrued before income tax is reconciled to	the income tax as follows:	
Prima facie tax payable on benefits accrued before income tax at 15%	7,405.27	(3,624.00)
Less: Tax effect of:		
Non Taxable Contributions	8.25	8.10
Increase in MV of Investments	7,561.88	0.00
Accounting Trust Distributions	612.16	
	012.10	0.00
Tax Adjustment – Investment Expenses (I1)	0.00	
Tax Adjustment – Investment Expenses (I1) Other Non-Taxable Income		0.00
	0.00	0.00
Other Non-Taxable Income Add:	0.00	0.00 303.30
Other Non-Taxable Income Add: Tax effect of:	0.00	0.00 303.30 4,338.75
Other Non-Taxable Income Add: Tax effect of: Decrease in MV of Investments	0.00 0.00	0.00 303.30 4,338.75 0.00
Other Non-Taxable Income Add: Tax effect of: Decrease in MV of Investments Franking Credits	0.00 0.00 0.00 200.70	0.00 303.30 4,338.75 0.00 0.00
Other Non-Taxable Income Add: Tax effect of: Decrease in MV of Investments Franking Credits Foreign Credits	0.00 0.00 0.00 200.70 0.65	0.00 303.30 4,338.75 0.00 0.00
Other Non-Taxable Income Add: Tax effect of: Decrease in MV of Investments Franking Credits Foreign Credits Taxable Trust Distributions	0.00 0.00 0.00 200.70 0.65 535.52	0.00 0.00 303.30 4,338.75 0.00 0.00 0.00 0.00





Notes to the Financial Statements

For the year ended 30 June 2021



Income Tax on Taxable Income or Loss	0.00	403.35
Less credits:		
Franking Credits	1,338.02	0.00
Current Tax or Refund	(1,338.02)	403.35





JMI Super Fund Investment Strategies **Trustees Declaration**





The directors of the trustee company have determined that the Fund is not a reporting entity and that these special purpose financial statements should be prepared in accordance with the accounting policies described in Note 1 to the financial statements.

The directors of the trustee company declare that:

- (i) the financial statements and notes to the financial statements for the year ended 30 June 2021 present fairly, in all material respects, the financial position of the Superannuation Fund at 30 June 2021 and the results of its operations for the year ended on that date in accordance with the accounting policies described in Note 1 to the financial statements:
- (ii) the financial statements and notes to the financial statements have been prepared in accordance with the requirements of the trust deed; and
- (iii) the operation of the superannuation fund has been carried out in accordance with its trust deed and in compliance with the requirements of the Superannuation Industry (Supervision) Act 1993 and associated Regulations during the year ended 30 June 2021.

Specifically, the directors of the trustee company declare that:

- in accordance with s120 of the Superannuation Industry (Supervision) Act 1993, no individual trustee has been or is a disqualified person;
- the Fund has satisfactory title to all assets, all assets are unencumbered and free from charge as prescribed by s50 of the Superannuation Industry (Supervision) Act 1993 and reg13.14 of the Superannuation Industry (Supervision) Regulations 1994; and
- to the knowledge of the directors of the trustee company, there have been no events or transactions subsequent to the balance date which could have a material impact on the Fund. Where such events have occurred, the effect of such events has been accounted and noted in the Fund's financial statements.

Signed in accordance with a resolution of the directors of the trustee company by:

Docusigned by:

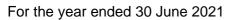
| VAN Milvall
| 545A34DB4AFF4FD...

| Ivan Mihalic
| Jmi Investment Strategies Pty. Ltd.
| Director
| Docusigned by:
| Jolean Amara Mihalic
| Jmi Investment Strategies Pty. Ltd.
| Jmi Investment Strategies Pty. Ltd.

14 January 2022

Director

Statement of Taxable Income





	2021
	\$
Benefits accrued as a result of operations	49,368.44
Less	
Increase in MV of investments	50,412.54
Accounting Trust Distributions	4,081.09
Non Taxable Contributions	55.00
	54,548.63
Add	
Franking Credits	1,338.02
Foreign Credits	4.35
Taxable Trust Distributions	3,570.12
Distributed Foreign income	12.90
	4,925.39
SMSF Annual Return Rounding	0.80
Taxable Income or Loss	(254.00)
Income Tax on Taxable Income or Loss	0.00
Less	
Franking Credits	1,338.02
CURRENT TAX OR REFUND	(1,338.02)
Supervisory Levy	259.00
AMOUNT DUE OR REFUNDABLE	(1,079.02)





Members Statement

Simmons Livingstone & Associates

Ivan Mihalic

10 Palomino Drive

Mudgeeraba, Queensland, 4213, Australia

Your Details

Date of Birth : Provided Age: 48

Tax File Number: Provided

Date Joined Fund: 27/03/2015

Service Period Start Date: 10/09/1995

Date Left Fund:

Member Code: MIHIVA00001A
Account Start Date 27/03/2015

Account Phase: Accumulation Phase

Account Description: Accumulation

Nominated Beneficiaries

Joleen Amara Mihalic

Vested Benefits

Total Death Benefit

77,958.06

77,958.06

Your Balance

Total Benefits 77,958.06

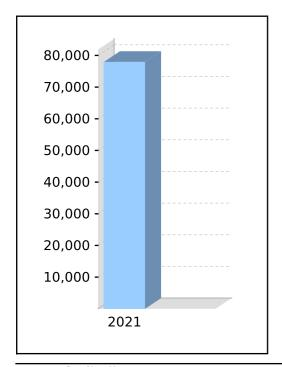
Preservation Components

Preserved 77,958.06

Unrestricted Non Preserved Restricted Non Preserved

Tax Components

Tax Free 2,915.36 Taxable 75,042.70



Your Detailed Account Summary

This Year

Opening balance at 01/07/2020 56,076.32

Increases to Member account during the period

Employer Contributions

Personal Contributions (Concessional)

Personal Contributions (Non Concessional) 55.00

Government Co-Contributions

Other Contributions

Proceeds of Insurance Policies

Transfers In

Net Earnings 21,884.12

Internal Transfer In

Decreases to Member account during the period

Pensions Paid Contributions Tax

Income Tax 57.38

No TFN Excess Contributions Tax

Excess Contributions Tax

Refund Excess Contributions

Division 293 Tax

Insurance Policy Premiums Paid

Management Fees

Member Expenses

Benefits Paid/Transfers Out

Superannuation Surcharge Tax

Internal Transfer Out

Closing balance at 30/06/2021 77,958.06





Members Statement

Simmons Livingstone & Associates

Joleen Amara Mihalic 10 Palomino Drive

Mudgeeraba, Queensland, 4213, Australia

Your Details

Date of Birth:

Age:
40

Tax File Number:
Provided

Date Joined Fund:
27/03/2015

Service Period Start Date:
01/10/1998

Date Left Fund:

Member Code: MIHJOL00001A
Account Start Date 27/03/2015

Account Phase: Accumulation Phase

Account Description: Accumulation

Nominated Beneficiaries

Ivan Mihalic

104,862.88

Total Death Benefit

Vested Benefits

711,356.88

Disability Benefit 606,494.00

Your Balance

Total Benefits 104,862.88

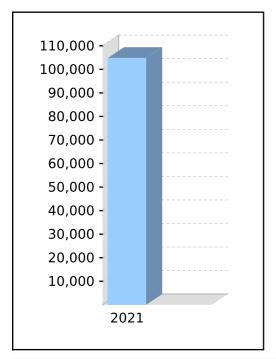
Preservation Components

Preserved 104,831.19 Unrestricted Non Preserved 31.69

Restricted Non Preserved

Tax Components

Tax Free 663.06 Taxable 104,199.82



Your Detailed Account Summary

This Year

(57.38)

Opening balance at 01/07/2020 76,038.16

Increases to Member account during the period

Employer Contributions

Personal Contributions (Concessional)

Personal Contributions (Non Concessional)

Government Co-Contributions

Other Contributions

Proceeds of Insurance Policies

Transfers In

Net Earnings 29,668.57

Internal Transfer In

Decreases to Member account during the period

Pensions Paid Contributions Tax

Income Tax

No TFN Excess Contributions Tax

Excess Contributions Tax

Refund Excess Contributions

Division 293 Tax

Insurance Policy Premiums Paid 901.23

Management Fees

Member Expenses

Benefits Paid/Transfers Out

Superannuation Surcharge Tax

Internal Transfer Out

Closing balance at 30/06/2021 104,862.88





Minutes of a meeting of the Director(s)





PRESENT: Ivan Mihalic and Joleen Amara Mihalic

MINUTES: The Chair reported that the minutes of the previous meeting had been signed

as a true record.

FINANCIAL STATEMENTS OF SUPERANNUATION FUND:

It was resolved that the financial statements would be prepared as special purpose financial statements as, in the opinion of the trustee(s), the

Superannuation Fund is a non-reporting entity and therefore is not required to

comply with all Australian Accounting Standards.

The Chair tabled the financial statements and notes to the financial statements of the Superannuation Fund in respect of the year ended 30 June 2021 and it was resolved that such statements be and are hereby adopted as tabled.

TRUSTEE'S DECLARATION: It was resolved that the trustee's declaration of the Superannuation Fund be

signed.

ANNUAL RETURN: Being satisfied that the Fund had complied with the requirements of the

Superannuation Industry (Supervision) Act 1993 (SISA) and Regulations during

the year ended 30 June 2021, it was resolved that the annual return be approved, signed and lodged with the Australian Taxation Office.

INVESTMENT STRATEGY: The allocation of the Fund's assets and the Fund's investment performance

over the financial year were reviewed and found to be within the acceptable ranges outlined in the investment strategy. After considering the risk, rate of return, diversification and liquidity of the investments and the ability of the Fund to discharge its existing liabilities, it was resolved that the investment strategy continues to reflect the purposes and circumstances of the Fund and its members. Accordingly, no changes in the investment strategy were required.

INSURANCE COVER: The trustee(s) reviewed the current life and total and permanent disability

insurance coverage on offer to the members and resolved that the current

insurance arrangements were appropriate for the Fund.

ALLOCATION OF INCOME: It was resolved that the income of the Fund would be allocated to the members

based on their average daily balance (an alternative allocation basis may be

percentage of opening balance).

INVESTMENT ACQUISITIONS: It was resolved to ratify the investment acquisitions throughout the financial

year ended 30 June 2021.

INVESTMENT DISPOSALS: It was resolved to ratify the investment disposals throughout the financial year

ended 30 June 2021.

AUDITORS: It was resolved that

Super Audits

of

Box 3376, RUNDLE MALL, South Australia 5000

act as auditors of the Fund for the next financial year.

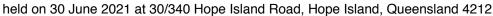
TAX AGENTS: It was resolved that

Simmons Livingstone & Associates

act as tax agents of the Fund for the next financial year.

TRUSTEE STATUS: Each of the trustee(s) confirmed that they are qualified to act as trustee(s) of the

Minutes of a meeting of the Director(s)





Fund and that they are not disqualified persons as defined by s 120 of the SISA.

CONTRIBUTIONS RECEIVED: It was resolved that the contributions during the year be allocated to members

on the basis of the schedule provided by the principal Fund employer.

CLOSURE: All resolutions for this meeting were made in accordance with the SISA and

Regulations.

There being no further business the meeting then closed.

Signed as a true record -

— Docusigned by:

| VAN Mihalic

— 545A34DB4AFF4FD...

Chairperson

Ivan Mihalic

JMI Super Fund Investment Strategies Investment Summary Report

Simmons Livingstone & Associates

Investment	Units	Market Price	Market Value	Average Cost	Accounting Cost	Unrealised Gain/(Loss)	Gain/ (Loss)%	Portfolio Weight%
Cash/Bank Accounts								
Macquarie Cash Management Account ***6226		202.230000	202.23	202.23	202.23			0.11 %
Ord Minnett Cash account		8,675.360000	8,675.36	8,675.36	8,675.36			4.81 %
			8,877.59		8,877.59		0.00 %	4.93 %
Managed Investments (Australian)								
ORDMINMIH Ord Minnett Portfolio	1.00	171,313.330000	171,313.33	146,226.80	146,226.80	25,086.53	17.16 %	95.07 %
			171,313.33		146,226.80	25,086.53	17.16 %	95.07 %
			180,190.92		155,104.39	25,086.53	16.17 %	100.00 %

Investment Movement Report



Investment	Opening Balance		Additions		Disposals			Closing Balance		
	Units	Cost	Units C	ost	Units	Cost	Accounting Profit/(Loss)	Units	Cost	Market Value
Bank Accounts										
Macquarie Ca	sh Managemen	t Account ***6226								
		1,108.28	1,810	.18		(2,716.23)			202.23	202.23
Ord Minnett C	ash account									
		7,656.80	1,018	.56					8,675.36	8,675.36
		8,765.08	2,828	5.74		(2,716.23)			8,877.59	8,877.59
Managed Investi	ments (Australi	an)								
ORDMINMIH	- Ord Minnett Po	ortfolio								
	1.00	145,314.23	912	2.57				1.00	146,226.80	171,313.33
		145,314.23	912	2.57					146,226.80	171,313.33
		154,079.31	3,74	.31		(2,716.23)			155,104.39	180,190.92

JMI Super Fund Investment Strategies Investment Performance



Investment	Opening Value	Purchases / Additions	Sales / Reductions	Closing Value	Realised Market Gain	Unrealised Market Gain	Net Income	Income and Market Gain	Return %
Bank Accounts									
Macquarie Cash Management Account ***6226	1,108.28	0.00	0.00	202.23	0.00	0.00	0.00	0.00	0.00 %
Ord Minnett Cash account	7,656.80	0.00	0.00	8,675.36	0.00	0.00	0.00	0.00	0.00 %
	8,765.08	0.00	0.00	8,877.59	0.00	0.00	0.00	0.00	0.00 %
Managed Investments (Australian)									
ORDMINMI Ord Minnett Portfolio	119,988.22	912.57	0.00	171,313.33	0.00	50,412.54	3,269.15	53,681.69	44.40 %
	119,988.22	912.57	0.00	171,313.33	0.00	50,412.54	3,269.15	53,681.69	44.40 %
	128,753.30	912.57	0.00	180,190.92	0.00	50,412.54	3,269.15	53,681.69	41.40 %