Financial statements and reports for the year ended 30 June 2022

F & A TRUEMAN FAMILY SUPERANNUATION FUND

Prepared for: Mark Gregory Trueman and Judith Ann Trueman

F & A TRUEMAN FAMILY SUPERANNUATION FUND Reports Index

Statement of Financial Position

Operating Statement

Notes to the Financial Statements

Trustees Declaration

Statement of Taxable Income

Trustee Minute / Resolution

Members Statement

Members Summary

SMSF Audit Report

Investment Summary

Investment Income

Compilation Report

Projected Pension Calculation

F & A TRUEMAN FAMILY SUPERANNUATION FUND Statement of Financial Position

	Note	2022	2021
		\$	\$
Assets			
Investments			
Shares in Listed Companies (Australian)	2	106,471.91	123,875.10
Units in Listed Unit Trusts (Australian)	3	675,804.35	744,911.46
Total Investments	•	782,276.26	868,786.56
Other Assets			
Distributions Receivable		15,755.94	13,055.86
Maquarie Cash Management Account 1280		29,786.58	33,950.55
Macquarie Cash Management Accelerator 7581		8.91	90,165.38
Judo Bank		100,000.00	0.00
Income Tax Refundable		5,991.01	2,270.16
Total Other Assets	•	151,542.44	139,441.95
Total Assets	•	933,818.70	1,008,228.51
Net assets available to pay benefits	•	933,818.70	1,008,228.51
Represented by:			
Liability for accrued benefits allocated to members' accounts	5, 6		
Trueman, Judith Ann - Pension (Pension)		886,605.01	958,390.50
Trueman, Mark Gregory - Accumulation		47,213.69	49,838.01
Total Liability for accrued benefits allocated to members' accounts		933,818.70	1,008,228.51

F & A TRUEMAN FAMILY SUPERANNUATION FUND Operating Statement

For the year ended 30 June 2022

	Note	2022	2021
		\$	\$
Income			
Investment Income			
Trust Distributions	9	25,553.83	26,326.44
Dividends Received	8	13,876.49	4,583.89
Interest Received		69.51	2,019.63
Other Investment Income		3,914.78	0.00
Contribution Income			
Personal Non Concessional		0.00	3,410.00
Total Income		43,414.61	36,339.96
Expenses			
Accountancy Fees		2,992.00	2,970.00
ATO Supervisory Levy		259.00	259.00
Auditor's Remuneration		484.00	440.00
Advisor Fees		3,809.00	3,468.00
Bank Charges		0.00	2.50
Investment Expenses		0.00	2,846.48
	-	7,544.00	9,985.98
Member Payments			
Pensions Paid		25,200.00	28,671.00
Benefits Paid/Transfers Out		0.00	3,410.00
Investment Losses			
Changes in Market Values	10	91,071.64	(84,209.94)
Total Expenses		123,815.64	(42,142.96)
Benefits accrued as a result of operations before income tax		(80,401.03)	78,482.92
Income Tax Expense	11	(5,991.22)	(2,270.16)
Benefits accrued as a result of operations	•	(74,409.81)	80,753.08

For the year ended 30 June 2022

Note 1: Summary of Significant Accounting Policies

The trustees have prepared the financial statements on the basis that the Superannuation Fund is not a reporting entity because it is not publicly accountable and is not required by law or governing document to prepare financial statements that comply with Australian Accounting Standards. The financial statements are therefore special purpose financial statements that have been prepared in order to meet the requirements of the Superannuation Industry (Supervision) Act 1993 and associated Regulations, the trust deed of the Fund and the needs of members.

The financial statements have been prepared on a cash basis and are based on historical costs, except for investments which have been measured at market value.

The following significant accounting policies, which are consistent with the policies applied in the previous period unless otherwise stated, have been adopted in the preparation of the financial statements.

The financial statements were authorised for issue by the Trustee(s).

a. Measurement of Investments

The Fund initially recognises:

- (i) an investment when it controls the future economic benefits expected to flow from the asset. For financial assets, the trade date is considered to be the date on which control of the future economic benefits attributable to the asset passes to the Fund; and
- (ii) a financial liability on the date it becomes a party to the contractual provisions of the instrument.

Investments of the Fund have been measured at market value, which refers to the amount that a willing buyer could reasonably be expected to pay to acquire an asset from a willing seller if the following assumptions were made:

- that the buyer and the seller deal with each other at arm's length in relation to the sale;
- that the sale occurred after proper marketing of the asset; and
- that the buyer and the seller acted knowledgeably and prudentially in relation to the sale.

Market value has been determined as follows:

- shares and other securities listed on the Australian Securities Exchange by reference to the relevant market quotations at the end of the reporting period;
- (ii) units in managed funds by reference to the unit redemption price at the end of the reporting period;
- (iii) fixed-interest securities by reference to the redemption price at the end of the reporting period;
- (iv) unlisted investments are stated at trustees' assessment based on estimated market value at balance date or where necessary, an external valuer's opinion; and
- (v) investment properties at the trustees' assessment of the market value or where necessary a qualified independent valuer's opinion at the end of reporting period.

b. Cash and Cash Equivalents

Cash and cash equivalents include cash on hand and at call, deposits with banks and short-term, highly liquid investments that are readily convertible to cash and subject to an insignificant risk of change in value.

c. Revenue

Interest revenue

Interest revenue is recognised in respect of fixed-interest securities, and cash and cash equivalent balances. Interest revenue is recognised upon receipt.

Dividend revenue

For the year ended 30 June 2022

Dividend revenue is recognised when the dividend has been paid or, in the case of dividend reinvestment schemes, when the dividend is credited to the benefit of the fund.

Rental revenue

Upon entering into each contract as a lessor, the Fund assesses if the lease is a finance or operating lease. All leases have been assessed as operating leases. Rental revenue arising from operating leases on investment properties is recognised on straight-line basis over the term of the specific lease.

Distribution revenue

Distributions from unit trusts and managed funds are recognised as at the date the unit value is quoted ex-distribution and if not received at the end of the reporting period, are reflected in the statement of financial position as a receivable at market value.

Remeasurement changes in market values

Remeasurement changes in the market values of assets are recognised as income and determined as the difference between the market value at year-end or consideration received (if sold during the year) and the market value as at the prior year-end or cost (if acquired during the period).

Contributions

Contributions and transfers in are recognised when the control and the benefits from the revenue have been attained and are recorded by the Fund, gross of any taxes, in the period to which they relate.

d. Liability for Accrued Benefits

The liability for accrued benefits represents the Fund's present obligation to pay benefits to members and beneficiaries, and has been calculated as the difference between the carrying amount of the assets and the carrying amount of the other payables and income tax liabilities as at the end of the reporting period.

e. Trade and Other Payables

Financial liabilities, such as trade creditors and other payables, are measured at the gross value of the outstanding balance at the end of the reporting period. The trustees have determined that the gross value of the Fund's financial liabilities is equivalent to the market value. Any remeasurement changes in the gross value of non-current financial liabilities (including liabilities for members' accrued benefits) are recognised in the operating statement in the periods in which they occur.

f. Critical Accounting Estimates and Judgements

The preparation of financial statements requires the trustees to make judgements, estimates and assumptions that affect the application of accounting policies and the reported amounts of assets and liabilities, income and expenses. Actual results may differ from these estimates.

Estimates and underlying assumptions are reviewed on an ongoing basis. Revisions to accounting estimates are recognised in the period in which the estimate is revised and in any future period affected.

Note 2: Shares in Listed Companies (Australian)

	2022 \$	2021 \$
AMCOR Limited	12,519.76	10,500.22
AMP Limited	0.00	175.50
Ansell Ltd	6,894.40	13,488.10
Australia And New Zealand Banking Group Limited	23,021.35	29,416.75
BHP Group Limited	36,341.25	42,790.17

_ _ _ _

For the year ended 30 June 2022

Bougainville Copper Ltd - Ordinary Fully Paid	235.29	427.80
Newcrest Mining Limited	2,089.00	2,528.00
RIO Tinto Limited	18,383.30	22,668.56
Telstra Corporation Ltd	1,925.00	1,880.00
Woodside Energy Group Ltd	5,062.56	0.00
	106,471.91	123,875.10
Note 3: Units in Listed Unit Trusts (Australian)	2022 \$	 2021 \$
AMP Capital Core Infrastructure Fund - Off-platform Class H	66,342.47	64,444.16
Macquarie Corporate Bond Fund - Class H	46,897.31	49,078.55
Bennelong Ex-20 Australian Equities	58,582.67	83,765.17
PIMCO Div Fixed Int Fd - Ws Class	87,114.93	98,074.64
The Montgomery Fund	49,470.26	58,337.37
Macquarie Income Opp Fund	27,502.78	29,609.53
Magellan Global Fund (Open Class Units)	82,322.67	96,846.46
Magellan Global Fund (Closed Class Units)	17,740.26	23,962.59
AMP Capital Wholesale Australian Property Fund	102,114.85	94,715.88
Perpetual Wholesale Diversified Income Fund	96,091.82	100,535.37
Platinum International Fund - C Class Units	41,624.33	45,541.74
	675,804.35	744,911.46
Note 4: Banks and Term Deposits		
	2022	2021
Banks	\$	\$
Macquarie Cash Management Accelerator 7581	8.91	90,165.38
Maquarie Cash Management Account 1280	29,786.58	33,950.55
	29,795.49	124,115.93
Term Deposits	2022 \$	2021 \$
Judo Bank	100,000.00	0.00

For the year ended 30 June 2022

	100,000.00	0.00
Note 5: Liability for Accrued Benefits	2022 \$	2021 \$
Liability for accrued benefits at beginning of year	1,008,228.51	927,475.43
Benefits accrued as a result of operations	(74,410.02)	80,753.08
Current year member movements	0.21	0.00
Liability for accrued benefits at end of year	933,818.70	1,008,228.51

Note 6: Vested Benefits

Vested benefits are benefits that are not conditional upon continued membership of the fund (or any factor other than resignation from the plan) and include benefits which members were entitled to receive had they terminated their fund membership as at the end of the reporting period.

	2022 \$	2021 \$
Vested Benefits	933,818.70	1,008,228.51

Note 7: Guaranteed Benefits

No guarantees have been made in respect of any part of the liability for accrued benefits.

Note 8: Dividends

	2022 \$	2021 \$
AMCOR Limited	454.36	436.39
AMP Limited	0.00	15.60
Ansell Ltd	288.64	248.03
Australia And New Zealand Banking Group Limited	1,483.90	627.00
BHP Group Limited	8,956.96	1,820.07
Newcrest Mining Limited	65.64	43.69
RIO Tinto Limited	2,546.99	1,313.11
Telstra Corporation Ltd	80.00	80.00
	13,876.49	4,583.89

For the year ended 30 June 2022

Note 9: Trust Distributions		
	2022 \$	2021 \$
	Ψ	Ψ
Macquarie Corporate Bond Fund - Class H	1,009.37	1,103.00
Magellan Global Fund (Open Class Units)	3,607.08	3,529.28
Perpetual Wholesale Diversified Income Fund	690.94	4,010.53
Magellan Global Fund (Closed Class Units)	969.10	484.55
Platinum International Fund - C Class Units	4,669.28	1,314.58
AMP Capital Core Infrastructure Fund - Off-platform Class H	1,804.52	2,046.02
PIMCO Div Fixed Int Fd - Ws Class	516.37	2,029.48
Macquarie Income Opp Fund	283.25	708.53
The Montgomery Fund	5,340.29	1,901.88
Bennelong Ex-20 Australian Equities	1,415.20	3,949.61
AMP Capital Wholesale Australian Property Fund	5,248.43	5,248.98
	25,553.83	26,326.44

Note 10: Changes in Market Values

Unrealised Movements in Market Value		
	2022 \$	2021 \$
Shares in Listed Companies (Australian) AMCOR Limited	2,019.54	451.10
AMP Limited	557.50	(113.88)
Ansell Ltd	(6,593.70)	2,111.10
Australia And New Zealand Banking Group Limited	(6,395.40)	9,937.95
BHP Group Limited	(6,448.92)	11,232.75
Bougainville Copper Ltd - Ordinary Fully Paid	(192.51)	260.24
Newcrest Mining Limited	(439.00)	(625.00)
RIO Tinto Limited	(4,285.26)	5,133.72
Telstra Corporation Ltd	45.00	315.00
Woodside Energy Group Ltd	330.72	0.00
	(21,402.03)	28,702.98
Units in Listed Unit Trusts (Australian) AMP Capital Wholesale Australian Property Fund	7,398.97	4,401.55
AMP Capital Core Infrastructure Fund - Off- platform Class H	1,898.31	1,053.08

For the year ended 30 June 2022

E	Bennelong Ex-20 Australian Equities	(25,182.50)	20,956.72
١	Macquarie Corporate Bond Fund - Class H	(2,181.24)	594.98
١	Macquarie Income Opp Fund	(2,106.75)	(390.47)
١	Magellan Global Fund (Closed Class Units)	(6,222.33)	2,554.59
٦	Magellan Global Fund (Open Class Units)	(14,523.79)	4,066.81
F	PIMCO Div Fixed Int Fd - Ws Class	(10,959.71)	(2,043.84)
F	Perpetual Wholesale Diversified Income Fund	(4,443.55)	3,137.60
F	Platinum International Fund - C Class Units	(3,917.41)	7,728.12
٦	The Montgomery Fund	(8,867.11)	13,447.82
		(69,107.11)	55,506.96
Total	Unrealised Movement	(90,509.14)	84,209.94
Realis	sed Movements in Market Value		
		2022 \$	2021 \$
	ares in Listed Companies (Australian) AMP Limited		
		\$	\$
1		\$ (562.50)	\$ 0.00
/ Total	AMP Limited	\$ (562.50) (562.50)	\$ 0.00 0.00
/ Total Chang	AMP Limited	\$ (562.50) (562.50) (562.50)	\$ 0.00 0.00 0.00
/ Total Chang Note	AMP Limited Realised Movement ges in Market Values	\$ (562.50) (562.50) (562.50)	\$ 0.00 0.00
/ Total Chang Note	AMP Limited Realised Movement ges in Market Values 11: Income Tax Expense	\$ (562.50) (562.50) (562.50) (91,071.64) 2022	\$ 0.00 0.00 0.00 84,209.94 2021
Total Chang Note -	AMP Limited Realised Movement ges in Market Values 11: Income Tax Expense The components of tax expense comprise	\$ (562.50) (562.50) (562.50) (91,071.64) 2022 \$	\$ 0.00 0.00 0.00 84,209.94 2021 \$
F Total Chang Note	AMP Limited Realised Movement ges in Market Values 11: Income Tax Expense The components of tax expense comprise Current Tax	\$ (562.50) (562.50) (562.50) (91,071.64) 2022 \$ (5,991.01)	\$ 0.00 0.00 0.00 84,209.94 2021 \$ (2,270.16)

The prima facie tax on benefits accrued before income tax is reconciled to the income tax as follows:

Prima facie tax payable on benefits accrued before income tax at 15%	(12,060.15)	11,772.44

Less: Tax effect of:

For the year ended 30 June 2022

Non Taxable Contributions	0.00	511.50
Increase in MV of Investments	0.00	12,631.49
Exempt Pension Income	5,415.00	3,873.60
Realised Accounting Capital Gains	(84.38)	0.00
Accounting Trust Distributions	3,833.07	3,948.97
Add: Tax effect of:		
Decrease in MV of Investments	13,576.37	0.00
SMSF Non-Deductible Expenses	1,037.85	1,387.05
Pension Payments	3,780.00	4,300.65
Benefit Payments	0.00	511.50
Franking Credits	924.55	352.44
Foreign Credits	55.05	33.05
Net Capital Gains	750.15	731.40
Taxable Trust Distributions	538.97	1,325.97
Distributed Foreign Income	753.06	641.41
Rounding	(0.31)	(0.05)
Income Tax on Taxable Income or Loss	191.85	90.30
Less credits:		
Franking Credits	6,163.67	2,349.62
Foreign Credits	19.19	10.84
Current Tax or Refund	(5,991.01)	(2,270.16)

Note 12: Subsequent Events

As a result of the 2020 world wide Corona Virus pandemic, the fund's market value of balance date investments has decreased notably, in line with world wide market trends. Due to the volatility of fluctuating investment markets an estimate of this financial effect cannot be made.

The trustees have determined that the Fund is not a reporting entity and that these special purpose financial statements should be prepared in accordance with the accounting policies described in Note 1 to the financial statements.

The trustees declare that:

- the financial statements and notes to the financial statements for the year ended 30 June 2022 present fairly, in all material respects, the financial position of the Superannuation Fund at 30 June 2022 and the results of its operations for the year ended on that date in accordance with the accounting policies described in Note 1 to the financial statements;
- (ii) the financial statements and notes to the financial statements have been prepared in accordance with the requirements of the trust deed; and
- (iii) the operation of the superannuation fund has been carried out in accordance with its trust deed and in compliance with the requirements of the Superannuation Industry (Supervision) Act 1993 and associated Regulations during the year ended 30 June 2022.

Signed in accordance with a resolution of the trustees by:

Mark Gregory Trueman

Trustee

Judith Ann Trueman

Trustee

Dated this day of

F & A TRUEMAN FAMILY SUPERANNUATION FUND **Statement of Taxable Income**

For the year ended 30 June 2022

	2022
	\$
Benefits accrued as a result of operations	(80,401.03)
Less	
Exempt current pension income	36,100.00
Realised Accounting Capital Gains	(562.50)
Accounting Trust Distributions	25,553.83
	61,091.33
Add	
Decrease in MV of investments	90,509.14
SMSF non deductible expenses	6,919.00
Pension Payments	25,200.00
Franking Credits	6,163.67
Foreign Credits	366.99
Net Capital Gains	5,001.00
Taxable Trust Distributions	3,593.11
Distributed Foreign income	5,020.40
	142,773.31
SMSF Annual Return Rounding	(1.95)
Taxable Income or Loss	1,279.00
Income Tax on Taxable Income or Loss	191.85
Less	
Franking Credits	6,163.67
Foreign Credits	19.19
CURRENT TAX OR REFUND	(5,991.01)
Supervisory Levy	259.00
AMOUNT DUE OR REFUNDABLE	(5,732.01)

Memorandum of Resolutions of

Mark Gregory Trueman and Judith Ann Trueman ATF F & A TRUEMAN FAMILY SUPERANNUATION FUND

FINANCIAL STATEMENTS OF SUPERANNUATION FUND:	It was resolved that the financial statements would be prepared as special purpose financial statements as, in the opinion of the trustee(s), the Superannuation Fund is not a reporting entity and therefore is not required to comply with all Australian Accounting Standards. It was further resolved that the financial statements and notes to the financial
	statements of the Superannuation Fund in respect of the year ended 30 June 2022 thereon be adopted.
TRUSTEE'S DECLARATION:	It was resolved that the trustee's declaration of the Superannuation Fund be signed.
ANNUAL RETURN:	Being satisfied that the Fund had complied with the requirements of the Superannuation Industry (Supervision) Act 1993 (SISA) and Regulations during the year ended 30 June 2022, it was resolved that the annual return be approved, signed and lodged with the Australian Taxation Office.
TRUST DEED:	It was resolved that the advice received from the Fund's legal adviser confirming that the fund's trust deed is consistent with all relevant superannuation and trust law.
INVESTMENT STRATEGY:	The allocation of the Fund's assets and the Fund's investment performance over the financial year were reviewed and found to be within the acceptable ranges outlined in the investment strategy. After considering the risk, rate of return, diversification and liquidity of the investments and the ability of the Fund to discharge its existing liabilities, it was resolved that the investment strategy continues to reflect the purposes and circumstances of the Fund and its members. Accordingly, no changes in the investment strategy were required.
INSURANCE COVER:	The trustee(s) reviewed the current life and total and permanent disability insurance coverage on offer to the members and resolved that the current insurance arrangements were appropriate for the Fund.
ALLOCATION OF INCOME:	It was resolved that the income of the Fund would be allocated to the members based on their average daily balance (an alternative allocation basis may be percentage of opening balance).
INVESTMENT ACQUISITIONS:	It was resolved to ratify the investment acquisitions throughout the financial year ended 30 June 2022.
INVESTMENT DISPOSALS:	It was resolved to ratify the investment disposals throughout the financial year ended 30 June 2022.
AUDITORS:	It was resolved that
	Anthony William Boys
	of
	PO Box 3376, Rundle Mall, South Australia 5000
	act as auditors of the Fund for the next financial year.
TAX AGENTS:	It was resolved that
	Coull & Prior Taxation Consultants
	act as tax agents of the Fund for the next financial year.
TRUSTEE STATUS:	Each of the trustee(s) confirmed that they are qualified to act as trustee(s) of the

Memorandum of Resolutions of

Mark Gregory Trueman and Judith Ann Trueman ATF F & A TRUEMAN FAMILY SUPERANNUATION FUND

PAYMENT OF BENEFITS: The trustee has ensured that any payment of benefits made from the Fund, meets the requirements of the Fund's deed and does not breach the superannuation laws in relation to: 1. making payments to members; and, 2. breaching the Fund or the member investment strategy. The trustee has reviewed the payment of the benefit and received advice that the transfer is in accordance with the Deed and the superannuation laws. As such the trustee has resolved to allow the payment of the benefits on behalf of the member. CLOSURE: Signed as a true record -..... Mark Gregory Trueman 1 1 Judith Ann Trueman / /

Fund and that they are not disgualified persons as defined by s 120 of the SISA.

F & A TRUEMAN FAMILY SUPERANNUATION FUND Members Statement

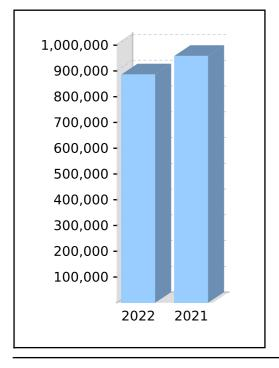
Judith Ann Trueman 30 Morea Street Osborne, South Australia, 5017, Australia

Your Details

Date of Birth :	Provided
Age:	70
Tax File Number:	Provided
Date Joined Fund:	01/07/2011
Service Period Start Date:	01/07/2011
Date Left Fund:	
Member Code:	TRUJUD00002P
Account Start Date:	01/07/2017
Account Phase:	Retirement Phase
Account Description:	Pension

Reversionary Pension:	NO
Nominated Beneficiaries:	N/A
Nomination Type:	N/A
Vested Benefits:	886,605.01

Your Balance		Your Detailed Account Summary		
Total Benefits	886,605.01		This Year	Last Year
Preservation Components		Opening balance at 01/07/2021	958,390.50	882,945.78
Preserved		Increases to Member account during the period		
Unrestricted Non Preserved	886,605.01	Employer Contributions		
Restricted Non Preserved		Personal Contributions (Concessional)		
Tax Components		Personal Contributions (Non Concessional)		
· · · ·	007 040 00	Government Co-Contributions		
Tax Free (81.63%)	657,840.35	Other Contributions		
Taxable	228,764.66	Proceeds of Insurance Policies		
		Transfers In		



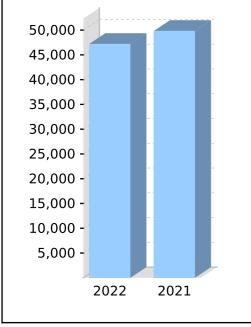
Opening balance at 01/07/2021	956,590.50	002,945.70
Increases to Member account during the period		
Employer Contributions		
Personal Contributions (Concessional)		
Personal Contributions (Non Concessional)		
Government Co-Contributions		
Other Contributions		
Proceeds of Insurance Policies		
Transfers In		
Net Earnings	(46,585.49)	104,115.72
Internal Transfer In		
Decreases to Member account during the period		
Pensions Paid	25,200.00	28,671.00
Contributions Tax		
Income Tax		
No TFN Excess Contributions Tax		
Excess Contributions Tax		
Refund Excess Contributions		
Division 293 Tax		
Insurance Policy Premiums Paid		
Management Fees		
Member Expenses		
Benefits Paid/Transfers Out		
Superannuation Surcharge Tax		
Internal Transfer Out		
Closing balance at 30/06/2022	886,605.01	958,390.50

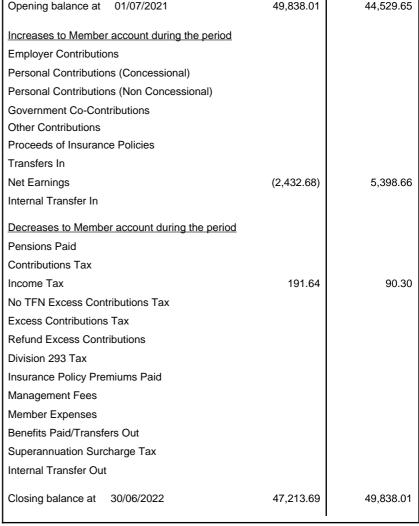
F & A TRUEMAN FAMILY SUPERANNUATION FUND Members Statement

Mark Gregory Trueman 30 Morea Street Osborne, South Australia, 5017, Australia

Your Details		Nominated Beneficiaries:	N/A
Date of Birth :	Provided	Nomination Type:	N/A
Age:	67	Vested Benefits:	47,213.69
Tax File Number:	Provided		
Date Joined Fund:	01/07/2011		
Service Period Start Date:	01/07/2011		
Date Left Fund:			
Member Code:	TRUMAR00001A		
Account Start Date:	01/07/2011		
Account Phase:	Accumulation Phase		
Account Description:	Accumulation		

Your Balance		Your Detailed Account Summary		
Total Benefits	47,213.69		This Year	Last Year
		Opening balance at 01/07/2021	49,838.01	44,529.65
Preservation Components				
Preserved	5,394.59	Increases to Member account during the period		
Unrestricted Non Preserved	41,819.10	Employer Contributions		
Restricted Non Preserved		Personal Contributions (Concessional)		
Tax Components		Personal Contributions (Non Concessional)		
Tax Free	26,436.21	Government Co-Contributions		
	,	Other Contributions		
Taxable	20,777.48	Proceeds of Insurance Policies		
		Transfers In		
r	1	Net Earnings	(2,432.68)	5,398.66
		Internal Transfer In		





F & A TRUEMAN FAMILY SUPERANNUATION FUND Members Summary As at 30 June 2022

		Increa	ises				Decrea	ises			
Opening Balances	Contributions	Transfers In	Net Earnings	Insurance Proceeds	Pensions Paid	Contributions Tax	Taxes Paid	Benefits Paid/ Transfers Out	Insurance Premiums	Member Expenses	Closing Balance
Judith Ann True	man (Age: 70)										
TRUJUD00002P	Pension - Tax Free	: 81.63%									
958,390.50			(46,585.49)		25,200.00						886,605.01
958,390.50			(46,585.49)		25,200.00						886,605.01
Mark Gregory Tr	ueman (Age: 67)										
TRUMAR00001A	- Accumulation										
49,838.01			(2,432.68)				191.64				47,213.69
49,838.01			(2,432.68)				191.64				47,213.69
1,008,228.51			(49,018.17)		25,200.00		191.64				933,818.70

F & A TRUEMAN FAMILY SUPERANNUATION FUND Independent Auditor's Report Self-Managed Superannuation Fund

Approved Self-managed superannuation fund (SMSF) auditor details

Name	Anthony William Boys
Business name	
Business Postal address	PO Box 3376, Rundle Mall, South Australia, 5000
SMSF auditor number (SAN)	100014140

SMSF details

Fund name	F & A TRUEMAN FAMILY SUPERANNUATION FUND
Australian business number (ABN) or tax file number (TFN)	39902136474
Fund address	30 Morea Street, Osborne, South Australia, 5017
Year of income being audited	2022

To the SMSF trustees

of the

F & A TRUEMAN FAMILY SUPERANNUATION FUND

Self-Managed Superannuation Fund

PART A - FINANCIAL AUDIT

Opinion

I have audited the special purpose financial report of the F & A TRUEMAN FAMILY SUPERANNUATION FUND comprising the Statement of Financial Position as at 30 June 2022, and the Operating Statement, a summary of significant accounting policies and other explanatory notes.

In my opinion, the financial report presents fairly in all material respects, in accordance with the accounting policies described in the notes to the financial report, the financial position of the fund at 30 June 2022 and the results of its operations for the year then ended.

Basis for Opinion

My audit has been conducted in accordance with Australian Auditing Standards (issued by the Auditing and Assurance Standards Board). My responsibilities under those standards are further described in the Approved SMSF Auditor's Responsibilities for the Audit of the Financial Report section of this report.

I am independent of the SMSF in accordance with the auditor independence requirements of the Accounting Professional and Ethical Standards Board's APES 110 *Code of Ethics for Professional Accountants (including Independence standards)* (the Code) that are relevant to this audit and as required by the Superannuation Industry (Supervision) Regulations 1994 (SISR). I have also fulfilled my other ethical responsibilities in accordance with the Code. In particular, neither myself, my firm or my network firm assumed a management responsibility for the fund. My firm or network firm *[select the appropriate option]* (did not prepare the financial statements for the fund / did prepare the financial statements for the SMSF but it was only a routine or mechanical service and appropriate safeguards were applied). Where my firm or network firm provided any other non-assurance services to the fund, we are satisfied that those services were not prohibited under the Code and any independence threats arising have been eliminated or reduced to an acceptable level by the application of safeguards.

I believe that the audit evidence I have obtained is sufficient and appropriate to provide a basis for my opinion.

Emphasis of Matter - Basis of accounting

I draw attention to note 1 of the financial report, which describes the basis of accounting. The financial report has been prepared to assist F & A TRUEMAN FAMILY SUPERANNUATION FUND meet the requirements of the SMSF's governing rules, the *Superannuation Industry (Supervision) Act 1993* (SISA) and the SISR. As a result, the financial report may not be suitable for other purposes and should not be distributed to parties other than the trustees. My opinion is not modified in respect of this matter.

Responsibilities of SMSF trustees for the financial report

Each SMSF trustee (individual trustee or director of the corporate trustee) is responsible for the preparation and fair presentation of the financial report in accordance with the financial reporting requirements of the SMSF's governing rules, the SISA and the SISR. Each trustee is also responsible for such internal controls as they determine are necessary to enable the preparation and fair presentation of a financial report that is free from material misstatement, whether due to fraud or error.

In preparing the financial report, the trustees are responsible for assessing the fund's ability to continue as a going concern, disclosing, as applicable, matters relating to going concern and using the going concern basis of accounting unless the

Self-Managed Superannuation Fund

trustees intend to wind-up the fund or have no realistic alternative but to do so.

Each SMSF trustee is responsible for overseeing the fund's financial reporting process.

Approved SMSF auditor's responsibilities for the audit of the financial report

My objectives are to obtain reasonable assurance about whether the financial report as a whole is free from material misstatement, whether due to fraud or error, and to issue an auditor's report that includes my opinion. Reasonable assurance is a high level of assurance, but is not a guarantee that an audit conducted in accordance with the Australian Auditing Standards will always detect a material misstatement when it exists. Misstatements can arise from fraud or error and are considered material if, individually or in aggregate, they could reasonably be expected to influence the economic decisions of trustees taken on the basis of this financial report.

As part of an audit in accordance with Australian Auditing Standards, I exercise professional judgment and maintain professional scepticism throughout the audit. I also:

- Identify and assess the risks of material misstatement of the financial report, whether due to fraud or error, design
 and perform audit procedures responsive to those risks, and obtain audit evidence that is sufficient and appropriate
 to provide a basis for my opinion. The risk of not detecting a material misstatement resulting from fraud is higher
 than for one resulting from error, as fraud may involve collusion, forgery, intentional omissions, misrepresentations,
 or the override of an internal control.
- Obtain an understanding of internal controls relevant to the audit in order to design audit procedures that are appropriate in the circumstances, but not for the purpose of expressing an opinion on the effectiveness of the fund's internal control.
- Evaluate the appropriateness of accounting policies used and the reasonableness of accounting estimates and related disclosures made by the trustees.
- Conclude on the appropriateness of trustees' use of the going concern basis of accounting and, based on the audit evidence obtained, whether a material uncertainty exists related to events or conditions that may cast significant doubt on the fund's ability to continue as a going concern. If I conclude that a material uncertainty exists, I am required to draw attention in the auditor's report to the related disclosures in the financial report or if such disclosures are inadequate, to modify my opinion. My conclusions are based on the audit evidence obtained up to the date of the auditor's report. However, future events or conditions may cause the fund to cease to continue as a going concern.
- Evaluate the overall presentation, structure and content of the financial report, including the disclosures, and whether the financial report represents the underlying transactions and events in a manner that achieves fair presentation.

I have communicated with the trustees regarding, among other matters, the planned scope and timing of the audit and significant audit findings, including any significant deficiencies in internal control that I may identify during the audit.

Self-Managed Superannuation Fund

PART B - COMPLIANCE ENGAGEMENT

Opinion

I have undertaken a reasonable assurance engagement on F & A TRUEMAN FAMILY SUPERANNUATION FUND's compliance, in all material respects, with the applicable provisions of the SISA and the SISR as listed below for the year ended 30 June 2022.

Sections: 17A, 35AE, 35B, 35C(2), 62, 65, 66, 67, 67A, 67B, 82-85, 103, 104, 104A, 105, 109, 126K

Regulations: 1.06(9A), 4.09, 4.09A, 5.03, 5.08, 6.17, 7.04, 8.02B, 13.12, 13.13, 13.14, 13.18AA

In my opinion, each trustee of F & A TRUEMAN FAMILY SUPERANNUATION FUND has complied, in all material respects, with the listed provisions, for the year ended 30 June 2022.

Basis for Opinion

I have conducted my engagement in accordance with Standard on Assurance Engagements ASAE 3100 Compliance Engagements issued by the Auditing and Assurance Standards Board.

I believe that the evidence I have obtained is sufficient and appropriate to provide a basis for my opinion.

Independence and quality control

I have complied with the independence and other ethical requirements relating to assurance engagements, and applied Auditing Standard ASQC 1 *Quality Control for Firms that Perform Audits and Reviews of Financial Reports and Other Financial Information, and Other Assurance Engagements /* ASQM 1 *Quality Management for Firms that Perform Audits or Reviews of Financial Reports and Other Financial Information, or Other Assurance or Related Services Engagements*¹ in undertaking this assurance engagement. In particular, neither myself, my firm or my network firm assumed a management responsibility for the fund. Where my firm or network firm provided any other non-assurance services to the fund, we are satisfied that those services were not prohibited under the Code and any independence threats arising have been eliminated or reduced to an acceptable level by the application of safeguards.

SMSF trustees' responsibilities

Each SMSF trustee is responsible for complying with the listed provisions and for the identification of risks that threaten compliance with the listed provisions, controls which will mitigate those risks and monitoring ongoing compliance.

Approved SMSF auditor's responsibilities

My responsibility is to express an opinion on the trustees' compliance, in all material respects, with the listed provisions, for the year ended 30 June 2022. ASAE 3100 *Compliance Engagements* requires that I plan and perform my procedures to obtain reasonable assurance about whether the trustees have complied, in all material respects, with the listed provisions for the year ended 30 June 2022.

¹ Delete the option that is not applicable. ASQC1 can be applied until ASQM1 becomes operative on 15 December 2022.

F & A TRUEMAN FAMILY SUPERANNUATION FUND Independent Auditor's Report

Self-Managed Superannuation Fund

An assurance engagement to report on the trustees' compliance with the listed provisions involves performing procedures to obtain evidence about the compliance activity and controls implemented to meet the compliance requirements. The procedures selected depend on my judgement, including the identification and assessment of risks of material non-compliance.

My procedures included examination, on a test basis, of evidence supporting compliance with the requirements of the listed provisions for the year ended 30 June 2022.

These tests have not been performed continuously throughout the period, were not designed to detect all instances of noncompliance, and have not covered any other provisions of the SISA and the SISR apart from those specified.

Inherent limitations

Due to the inherent limitations of an assurance engagement, together with the internal control structure it is possible that fraud, error, or non-compliance with the listed provisions may occur and not be detected.

A reasonable assurance engagement for the year ended 30 June 2022 does not provide assurance on whether compliance with the listed provisions will continue in the future.

Signature of approved SMSF auditor:

Date:

Anthony William Boys

F & A TRUEMAN FAMILY SUPERANNUATION FUND Independent Auditor's Report Self-Managed Superannuation Fund

Appendix 1 – Explanation of listed sections and regulations in compliance engagement

This appendix is included to assist with the meaning of the legislation and regulations listed above.

Section or Regulation	Explanation
S17A	The fund must meet the definition of a self-managed super fund (SMSF)
S35AE	The trustees must keep and maintain accounting records for a minimum of five years
S35B	The trustees must prepare, sign and retain accounts and statements
S35C(2)	The trustees must provide the auditor with the necessary documents to complete the audit
	a timely and professional manner; and within 14 days of a written request from the auditor
S62	The fund must be maintained for the sole purpose of providing benefits to any or all of the
	following:
	fund members upon their retirement
	 fund members upon reaching a prescribed age
	• the dependants of a fund member in the case of the member's death before retirement
S65	The trustees must not loan monies or provide financial assistance to any member or relativ
	at any time during the financial year
S66	The trustees must not acquire any assets (not listed as an exception) from any member or
	related party of the fund
S67	The trustees of the fund must not borrow any money or maintain an existing borrowing (no
	listed as an exception)
S67A & 67B	The fund must comply with the limited recourse borrowing arrangement rules when
	borrowing to purchase single acquirable asset or replacement assets (not listed as an
	exception to the borrowing rules)
S82-85	The trustees must comply with the in-house asset rules
S103	The trustees must keep minutes of all meetings and retain the minutes for a minimum of 1
	years
S104	The trustees must keep up to date records of all trustee or director of corporate trustee
	changes and trustee consents for a minimum of 10 years
S104A	Trustees who became a trustee on or after 1 July 2007 must sign and retain a trustee
	declaration
S105	The trustees must ensure that copies of all member or beneficiary reports are kept for a
	minimum of 10 years

F & A TRUEMAN FAMILY SUPERANNUATION FUND Independent Auditor's Report Self-Managed Superannuation Fund

S109	All investment transactions must be made and maintained at arms-length – that is, purchase, sale price and income from an asset reflects a true market value and or rate of return
S126K	A disqualified person cannot be a trustee, investment manager or custodian of a superannuation fund
Sub Reg 1.06 (9A)	Pension payments must be made at least annually, and must be at least the amount calculated under Schedule 7
Reg 4.09	Trustees must formulate, regularly review and give effect to an investment strategy for the fund
Reg 4.09A	The assets of the SMSF must be held separately from any assets held by the trustee personally or by a standard employer sponsor or an associate of the standard employer sponsor
Reg 5.03	Investment returns must be allocated to members in a manner that is fair and reasonable
Reg 5.08	Member minimum benefits must be maintained in the fund until transferred, rolled over, allotted (to the member's spouse) or cashed out in a permitted fashion
Reg 6.17	Payments of member benefits must be made in accordance with Part 6 or Part 7A of the regulations and be permitted by the trust deed
Reg 7.04	Contributions can only be accepted in accordance with the applicable rules for the year being audited
Reg 8.02B	When preparing accounts and statements required by subsection 35B(1) of SISA, an asset must be valued at its market value
Reg 13.12	Trustees must not recognise an assignment of a super interest of a member or beneficiary
Reg 13.13	Trustees must not recognise a charge over or in relation to a member's benefits
Reg 13.14	Trustees must not give a charge over, or in relation to, an asset of the fund
Reg 13.18AA	Investments in collectables and personal use assets must be maintained in accordance with prescribed rules

F & A TRUEMAN FAMILY SUPERANNUATION FUND Investment Summary Report

Investment	t	Units	Market Price	Market Value	Average Cost	Accounting Cost	Unrealised Gain/(Loss)	Gain/ (Loss)%	Portfolio Weight%
Cash/Bank	Accounts								
	Judo Bank		100,000.000000	100,000.00	100,000.00	100,000.00			10.96 %
	Macquarie Cash Management Accelerator 7581		8.910000	8.91	8.91	8.91			0.00 %
	Maquarie Cash Management Account 1280		29,786.580000	29,786.58	29,786.58	29,786.58			3.27 %
				129,795.49		129,795.49			14.23 %
Shares in L	Listed Companies (Australi	ian)							
AMC.AX	AMCOR Limited	694.00	18.040000	12,519.76	6.41	4,447.26	8,072.50	181.52 %	1.37 %
ANN.AX	Ansell Ltd	310.00	22.240000	6,894.40	14.16	4,389.00	2,505.40	57.08 %	0.76 %
ANZ.AX	Australia And New Zealand Banking Group Limited	1,045.00	22.030000	23,021.35	21.26	22,216.37	804.98	3.62 %	2.52 %
BHP.AX	BHP Group Limited	881.00	41.250000	36,341.25	40.49	35,667.96	673.29	1.89 %	3.98 %
BOC.AX	Bougainville Copper Ltd - Ordinary Fully Paid	713.00	0.330000	235.29	1.03	737.00	(501.71)	(68.07) %	0.03 %
NCM.AX	Newcrest Mining Limited	100.00	20.890000	2,089.00	40.56	4,056.00	(1,967.00)	(48.50) %	0.23 %
RIO.AX	RIO Tinto Limited	179.00	102.700000	18,383.30	82.34	14,738.81	3,644.49	24.73 %	2.02 %
TLS.AX	Telstra Corporation Ltd	500.00	3.850000	1,925.00	3.04	1,520.00	405.00	26.64 %	0.21 %
WDS.AX	Woodside Energy Group Ltd	159.00	31.840000	5,062.56	29.76	4,731.84	330.72	6.99 %	0.56 %
				106,471.91		92,504.24	13,967.67	15.10 %	11.67 %
Units in Lis	sted Unit Trusts (Australia	n)							
NML0001AU	J AMP Capital Wholesale Australian Property Fund	72,489.23	1.408690	102,114.85	1.31	95,000.00	7,114.85	7.49 %	11.20 %
AMP1180AU	J AMP Capital Core Infrastructure Fund - Off- platform Class H	49,140.75	1.350050	66,342.47	1.32	65,000.00	1,342.47	2.07 %	7.27 %
BFL0004AU	Bennelong Ex-20 Australian Equities	25,704.30	2.279100	58,582.67	1.95	50,000.00	8,582.67	17.17 %	6.42 %
AMP1285AL	J Macquarie Corporate Bond Fund - Class H	50,039.81	0.937200	46,897.31	1.00	50,000.00	(3,102.69)	(6.21) %	5.14 %
MAQ0277AL	J Macquarie Income Opp Fund	30,269.40	0.908600	27,502.78	0.99	30,000.00	(2,497.22)	(8.32) %	3.02 %
MGF.AX	Magellan Global Fund (Closed Class Units)	13,239.00	1.340000	17,740.26	1.62	21,408.00	(3,667.74)	(17.13) %	1.95 %
MGE0001A	Magellan Global Fund	35,363.49	2.327900	82,322.67	2.12	75,000.00	7,322.67	9.76 %	9.03 %

F & A TRUEMAN FAMILY SUPERANNUATION FUND Investment Summary Report

Investment	Units	Market Price	Market Value	Average Cost	Accounting Cost	Unrealised Gain/(Loss)	Gain/ (Loss)%	Portfolio Weight%
U (Open Class Units)								
PER0260AU Perpetual Wholesale Diversified Income Fund	102,075.48	0.941380	96,091.82	0.98	99,615.16	(3,523.34)	(3.54) %	10.54 %
ETL0016AU PIMCO Div Fixed Int Fd - Ws Class	98,736.18	0.882300	87,114.93	1.01	100,000.00	(12,885.07)	(12.89) %	9.55 %
PLA0002AU Platinum International Fund - C Class Units	20,520.77	2.028400	41,624.33	2.35	48,310.00	(6,685.67)	(13.84) %	4.56 %
FHT0030AU The Montgomery Fund	34,623.64	1.428800	49,470.26	1.44	50,000.00	(529.74)	(1.06) %	5.42 %
			675,804.35		684,333.16	(8,528.81)	(1.25) %	74.10 %
			912,071.75		906,632.89	5,438.86	0.60 %	100.00 %

F & A TRUEMAN FAMILY SUPERANNUATION FUND Investment Income Report

Investmen	t	Total Income	Franked	Unfranked	Interest/ Other	Franking Credits	Foreign Income	A Foreign Credits * 1	ssessable Income (Excl. Capital Gains) * 2	Othe TFN Deduction Credits		Non- Assessable Payments
Bank Acco	ounts											
	Macquarie Cash Management Accelerator 7581	39.56			39.56	0.00	0.00	0.00	39.56		0.00	0.00
	Maquarie Cash Management Account 1280	29.95			29.95	0.00	0.00	0.00	29.95		0.00	0.00
		69.51			69.51	0.00	0.00	0.00	69.51		0.00	0.00
Shares in	Listed Companies (Australia	an)										
AMC.AX	AMCOR Limited	454.36	0.00	454.36		0.00			454.36	0.00)	
ANN.AX	Ansell Ltd	288.64	0.00	288.64		0.00			288.64	0.00)	
ANZ.AX	Australia And New Zealand Banking Group Limited	1,483.90	1,483.90	0.00		635.96			2,119.86	0.00)	
BHP.AX	BHP Group Limited	8,956.96	8,956.96	0.00		3,838.70			12,795.66	0.00)	
NCM.AX	Newcrest Mining Limited	65.64	65.64	0.00		28.13			93.77	0.00)	
RIO.AX	RIO Tinto Limited	2,546.99	2,546.99	0.00		1,091.57			3,638.56	0.00)	
TLS.AX	Telstra Corporation Ltd	80.00	80.00	0.00		34.28			114.28	0.00)	
		13,876.49	13,133.49	743.00		5,628.64			19,505.13	0.00)	
Units in Li	sted Unit Trusts (Australian))										
NML0001AU	AMP Capital Wholesale Australian Property Fund	5,248.43	0.00	0.00	2,456.79	0.19	0.00	0.00	2,456.98	0.00 0.00	0.00	2,791.64
AMP1180AL	J AMP Capital Core Infrastructure Fund - Off-platform Class H	1,804.52	0.00	59.44	32.52	11.59	616.11	27.66	747.32	0.00 0.00	0.00	1,096.45
BFL0004AU	Bennelong Ex-20 Australian Equities	1,415.20	0.00	40.23	0.00	200.84	55.24	7.81	304.12	0.00 0.00	593.12	726.61
AMP1285AU	J Macquarie Corporate Bond Fund - Class H	1,009.37			125.20	0.00	57.22	0.00	182.42	0.00	0.00	826.95
MAQ0277AL	J Macquarie Income Opp Fund	283.25	0.00	0.00	91.12	0.00	192.12	0.20	283.44	0.00 0.00	0.00	0.01
MGF.AX	Magellan Global Fund (Closed Class Units)	969.10	0.00	0.00	0.00	0.00	106.50	50.58	157.08	0.00 0.00	862.60	0.00
MGE0001AL	J Magellan Global Fund (Open Class Units)	3,607.08	0.00	0.00	0.00	0.00	288.59	176.01	464.60	0.00 0.00	3,318.49	0.00
PER0260AU	Perpetual Wholesale Diversified Income Fund	690.94	0.00	0.00	384.15	0.00	77.01	0.00	461.16	0.00 0.00	9.88	219.90
ETL0016AU	PIMCO Div Fixed Int Fd - Ws Class	516.37				0.00	0.00	0.00	0.00	0.00	0.00	516.37

F & A TRUEMAN FAMILY SUPERANNUATION FUND Investment Income Report

As at 30 June 2022

Investment	Total Income	Franked	Unfranked	Interest/ Other	Franking Credits	Foreign Income	As Foreign Credits * 1	ssessable Income (Excl. Capital Gains) * 2		Other Deductions	Distributed Capital Gains	Non- Assessable Payments
PLA0002AU Platinum International Fund - C Class Units	4,669.28	2.40	0.00	36.50	1.15	3,581.92	100.90	3,706.27	0.00	0.00	1,065.06	0.00
FHT0030AU The Montgomery Fund	5,340.29	217.84	96.44	50.48	321.26	45.69	20.43	752.14	0.00	0.00	4,899.16	30.68
	25,553.83	220.24	196.11	3,176.76	535.03	5,020.40	383.59	9,515.53	0.00	0.00	10,748.31	6,208.61
Units in Unlisted Unit Trusts (Austra	lian)											
BTPW.AX BT Private Wrap	3,914.78							3,914.78				
	3,914.78							3,914.78				
	43,414.61	13,353.73	939.11	3,246.27	6,163.67	5,020.40	383.59	33,004.95	0.00	0.00	10,748.31	6,208.61

Assessable Income (Excl. Capital Gains)	33,004.95
Net Capital Gain	5,376.49
Total Assessable Income	38,381.44

* 1 Includes foreign credits from foreign capital gains.

* 2 Assessable Income in the SMSF Annual Return will be different as capital gains and losses from disposals of assets have not been included.

For a breakdown of Distributed Capital Gains and Non-Assessable Payments refer to Distributions Reconciliation Report.

F & A TRUEMAN FAMILY SUPERANNUATION FUND Compilation Report

We have compiled the accompanying special purpose financial statements of the F & A TRUEMAN FAMILY SUPERANNUATION FUND which comprise the statement of financial position as at 30 June 2022, the operating statement for the year then ended, a summary of significant accounting policies and other explanatory notes. The specific purpose for which the special purpose financial statements have been prepared is set out in Note 1 to the financial statements.

The Responsibility of the Trustee(s)

The Trustee(s) of F & A TRUEMAN FAMILY SUPERANNUATION FUND are solely responsible for the information contained in the special purpose financial statements, the reliability, accuracy and completeness of the information and for the determination that the financial reporting framework used is appropriate to meet their needs and for the purpose that the financial statements were prepared.

Our Responsibility

On the basis of information provided by the Trustee(s), we have compiled the accompanying special purpose financial statements in accordance with the financial reporting framework as described in Note 1 to the financial statements and APES 315: Compilation of Financial Information.

We have applied our expertise in accounting and financial reporting to compile these financial statements in accordance with the financial reporting framework described in Note 1 to the financial statements. We have complied with the relevant ethical requirements of APES 110: Code of Ethics for Professional Accountants.

Assurance Disclaimer

Since a compilation engagement is not an assurance engagement, we are not required to verify the reliability, accuracy or completeness of the information provided to us by management to compile these financial statements. Accordingly, we do not express an audit opinion or a review conclusion on these financial statements.

The special purpose financial statements were compiled exclusively for the benefit of the trustees who are responsible for the reliability, accuracy and completeness of the information used to compile them. We do not accept responsibility for the contents of the special purpose financial statements.

Coull & Prior Taxation Consultants

of

285 St Vincent Street, Port Adelaide, South Australia 5015

Signed:

Dated: / /

F & A TRUEMAN FAMILY SUPERANNUATION FUND Yearly Projected Pension Calculation Report

As at 01 July 2022

Member Name	Member Code	Pension Type	Pension Start/ Conversion Date	Age (as at 01/07/2022)	Opening Balance	Minimum Amount *	Maximum Amount	Tax Free %	Min Tax Free Payments	Min Taxable Payments
Trueman, Judith Ann	TRUJUD00002P	Account Based Pension	01/07/2017	70	886,605.01	22,170.00	N/A	81.63	18,097.37	4,072.63
					886,605.01	22,170.00			18,097.37	4,072.63
				_	886,605.01	22,170.00			18,097.37	4,072.63

* COVID-19 50% reduction has been applied to the minimum pension amount