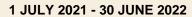
Financial Year Summary

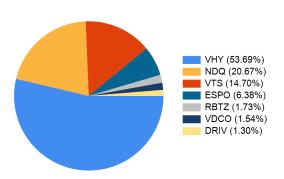




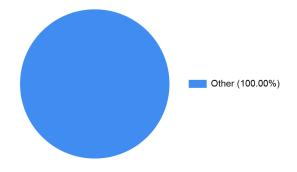
Portfolio Valuation	Account Number	Account Name	Value as at 30 June 2022
Shares	4463988	LEVEL EFFECT PTY LTD <level a="" c="" effect="" sf=""></level>	\$55,826.32
CDIA	29579305	LEVEL EFFECT PTY LTD <level a="" c="" effect="" sf=""></level>	\$14,601.63
TOTAL PORTFOLIO VAL	UE		\$70,427.95

Allocation as at 30 June 2022

Shares in your portfolio



Sectors in your portfolio



Estimated Interest & Dividends	2021-2022 Financial Year
Est. Franked Dividends	\$1,024.29
Est. Unfranked Dividends	\$135.27
Est. Franking Credits	\$438.98
Est. Interest Received from Interest Rate Securities	\$0.00
Interest Received from Cash Account(s)	\$11.49
TOTAL INCOME	\$1.171.05

Fees & Charges	2021-2022 Financial Year
Total Brokerage (inc. GST)	\$379.60
Total Subscriptions (inc. GST)	\$0.00
Other Fees (inc. GST)	\$0.00
TOTAL FEES & CHARGES	\$379.60

Financial Year Summary

1 JULY 2021 - 30 JUNE 2022



This statement only provides information for CDIA accounts that have been designated as the settlement account for your Commonwealth Securities Limited Share Trading account as at 30 June. Please refer to NetBank for interest income from all other CBA accounts.

The interest shown is net of any non-resident or TFN withholding tax (if applicable). Please refer to Netbank for bank fees paid on your designated CDIA settlement account in the financial year.

The total brokerage outlined does not include any rebates you may have received over the financial year. Refer to your transaction statement records for this information.

This report only includes an estimate of dividends paid for holdings held with Commonwealth Securities Limited as at the ex-dividend date. For instance, any dividends paid prior to holdings being transferred to Commonwealth Securities Limited are not included.

This statement is an estimated summary document only and it is not intended to replace any document which contains information that may be required for taxation purposes. You should therefore refer to your CHESS statements, dividend statements, confirmation contract notes and other investment or bank account statements for your records in this regard. This statement may not include information on accounts which have been closed, switched product type, transferred Holder Identification Number (HIN), or switched Participant Identification Number (PID) during the financial year.

This statement is issued by Commonwealth Securities Limited ABN 60 067 254 399 AFSL 238814, a market participant of ASX and Cboe Australia Pty Ltd (formerly Chi-X Australia Pty Limited), a clearing participant of ASX Clear Pty Limited and a settlement participant of ASX Settlement Pty Limited. Commonwealth Securities Limited is a wholly owned but non-guaranteed subsidiary of the Commonwealth Bank of Australia ABN 48 123 123 124 AFSL 234945 ("CBA"). Information contained in this statement is believed to be accurate at the time the statement is generated. CBA and its subsidiaries do not accept any liability for any errors or omissions contained in this statement, or any responsibility for any action taken in reliance on this statement. This document contains general information only and does not take into account your individual objectives, financial and taxation situations or needs. Before acting on the information, consider the appropriateness of your own objectives, needs, financial and taxation situation and, if necessary, seek appropriate independent financial and taxation advice. CBA is not a registered tax (financial) adviser under the Tax Agent Services Act 2009. If there are any errors in this statement, please contact us.

Address: Commonwealth Securities Limited, Locked Bag 22, Australia Square NSW 1215 | Phone: 13 15 19 | Website: www.commsec.com.au

If you are not satisfied with the service or advice you receive from us, you are entitled to complain. We have established procedures to ensure that all enquiries and complaints are properly dealt with. Please refer to our Financial Services Guide for more information. If an issue has not been resolved to your satisfaction, you can lodge a complaint with the Australian Financial Complaints Authority. AFCA provides fair and independent financial services complaint resolution that is free to consumers. Website: www.afca.org.au, Telephone: 1800 931 678 (free call), Email: info@afca.org.au, In writing to: Australian Financial Complaints Authority, GPO Box 3, Melbourne VIC 3001.

Portfolio Valuation





SHARES - 4463988 - HIN 102258002

LEVEL EFFECT PTY LTD < LEVEL EFFECT SF A/C>

Portfolio	Units	Unit Price	Portfolio Value	% of Portfolio
DRIV - BETA ELECTRIC V ETF ETF UNITS (BETASHARES ELECTRIC VEHICLES AND FTR MOBILITY ETF)	85	\$8.5200	\$724.20	1.03%
ESPO - VANECK VIDEO GAMING ETF UNITS (VANECK VIDEO GAMING AND ESPORTS ETF)	412	\$8.6400	\$3,559.68	5.05%
NDQ - BETASHARESNASDAQ100 ETF UNITS (BETASHARES NASDAQ 100 ETF)	432	\$26.7100	\$11,538.72	16.38%
RBTZ - BETA ROBOTICS & AI ETF UNITS (BETASHARES GLOBAL ROBOTICS & ARTIFICIAL INTELL ETF)	107	\$9.0200	\$965.14	1.37%
VDCO - VNGD DIV CONSERV ETF UNITS (VANGUARD DIVERSIFIED CONSERVATIVE INDEX ETF)	18	\$47.9100	\$862.38	1.22%
VHY - VNGD AUS HIGH YIELD ETF UNITS (VANGUARD AUSTRALIAN SHARES HIGH YIELD ETF)	478	\$62.7000	\$29,970.60	42.55%
VTS - VNGD US TOTAL MARKET CDI 1:1 (VANGUARD US TOTAL MARKET SHARES INDEX ETF)	30	\$273.5200	\$8,205.60	11.65%
		Sub Total	\$55,826.32	79.27%
Cash Accounts			Portfolio Value	% of Portfolio
CDIA - 06716729579305			\$14,601.63	20.73%
		TOTAL	\$70,427.95	100.00%

Portfolio Valuation

30 JUNE 2022



This statement only provides information for CDIA accounts that have been designated as the settlement account for your Commonwealth Securities Limited Share Trading account as at 30 June. Please refer to NetBank for interest income from all other CBA accounts.

The interest shown is net of any non-resident or TFN withholding tax (if applicable). Please refer to Netbank for bank fees paid on your designated CDIA settlement account in the financial year.

The total brokerage outlined does not include any rebates you may have received over the financial year. Refer to your transaction statement records for this information.

This report only includes an estimate of dividends paid for holdings held with Commonwealth Securities Limited as at the ex-dividend date. For instance, any dividends paid prior to holdings being transferred to Commonwealth Securities Limited are not included.

This statement is an estimated summary document only and it is not intended to replace any document which contains information that may be required for taxation purposes. You should therefore refer to your CHESS statements, dividend statements, confirmation contract notes and other investment or bank account statements for your records in this regard. This statement may not include information on accounts which have been closed, switched product type, transferred Holder Identification Number (HIN), or switched Participant Identification Number (PID) during the financial year.

This statement is issued by Commonwealth Securities Limited ABN 60 067 254 399 AFSL 238814, a market participant of ASX and Cboe Australia Pty Ltd (formerly Chi-X Australia Pty Limited), a clearing participant of ASX Clear Pty Limited and a settlement participant of ASX Settlement Pty Limited. Commonwealth Securities Limited is a wholly owned but non-guaranteed subsidiary of the Commonwealth Bank of Australia ABN 48 123 123 124 AFSL 234945 ("CBA"). Information contained in this statement is believed to be accurate at the time the statement is generated. CBA and its subsidiaries do not accept any liability for any errors or omissions contained in this statement, or any responsibility for any action taken in reliance on this statement. This document contains general information only and does not take into account your individual objectives, financial and taxation situations or needs. Before acting on the information, consider the appropriateness of your own objectives, needs, financial and taxation situation and, if necessary, seek appropriate independent financial and taxation advice. CBA is not a registered tax (financial) adviser under the Tax Agent Services Act 2009. If there are any errors in this statement, please contact us.

Address: Commonwealth Securities Limited, Locked Bag 22, Australia Square NSW 1215 | Phone: 13 15 19 | Website: www.commsec.com.au

If you are not satisfied with the service or advice you receive from us, you are entitled to complain. We have established procedures to ensure that all enquiries and complaints are properly dealt with. Please refer to our Financial Services Guide for more information. If an issue has not been resolved to your satisfaction, you can lodge a complaint with the Australian Financial Complaints Authority. AFCA provides fair and independent financial services complaint resolution that is free to consumers. Website: www.afca.org.au, Telephone: 1800 931 678 (free call), Email: info@afca.org.au, In writing to: Australian Financial Complaints

Transaction Summary

1 JULY 2021 - 30 JUNE 2022



LEVEL EFFECT PTY LTD <LEVEL EFFECT SF A/C>

Total Buys and Sells	2021 - 2022 Financial Year
Total Buys (inc. Brokerage + GST)	\$61,447.03
Total Sells (inc. Brokerage + GST)	\$0.00

SHARES - 4463988 - HIN 102258002

DRIV - BETA ELECTRIC V ETF ETF UNITS (BETASHARES ELECTRIC VEHICLES AND FTR MOBILITY ETF)										
Date	Туре	Quantity	Unit Price	Trade Value	Brokerage+GST	GST	CNote	Total Value		
17-Dec-2021	Buy	85	\$11.7300	\$997.05	\$10.00	\$0.91	127689632	\$1,007.05		
				Sub Total	\$10.00	\$0.91		\$1,007.05		

ESPO - VA	ESPO - VANECK VIDEO GAMING ETF UNITS (VANECK VIDEO GAMING AND ESPORTS ETF)										
Date	Type	Quantity	Unit Price	Trade Value	Brokerage+GST	GST	CNote	Total Value			
10-May-202	22 Buy	117	\$8.3900	\$981.63	\$10.00	\$0.91	133107397	\$991.63			
07-Mar-202	2 Buy	105	\$9.5000	\$997.50	\$10.00	\$0.91	130738012	\$1,007.50			
24-Feb-202	2 Buy	100	\$10.0000	\$1,000.00	\$10.00	\$0.91	130357700	\$1,010.00			
05-Jan-202	2 Buy	90	\$11.1000	\$999.00	\$10.00	\$0.91	128176937	\$1,009.00			
				Sub Total	\$40.00	\$3.64		\$4,018.13			

NDQ - BETA	NDQ - BETASHARESNASDAQ100 ETF UNITS (BETASHARES NASDAQ 100 ETF)									
Date	Туре	Quantity	Unit Price	Trade Value	Brokerage+GST	GST	CNote	Total Value		
17-Jun-2022	Buy	38	\$25.3200	\$962.16	\$10.00	\$0.91	134435431	\$972.16		
20-May-2022	Buy	36	\$27.0600	\$974.16	\$10.00	\$0.91	133509075	\$984.16		
09-May-2022	Buy	35	\$28.5000	\$997.50	\$10.00	\$0.91	133037681	\$1,007.50		
07-Mar-2022	Buy	34	\$29.1000	\$989.40	\$10.00	\$0.91	130770075	\$999.40		
24-Feb-2022	Buy	33	\$29.7900	\$983.07	\$10.00	\$0.91	130303392	\$993.07		
22-Feb-2022	Buy	32	\$30.5000	\$976.00	\$10.00	\$0.91	130180228	\$986.00		
21-Jan-2022	Buy	30	\$32.5000	\$975.00	\$10.00	\$0.91	128880370	\$985.00		
20-Jan-2022	Buy	30	\$33.3000	\$999.00	\$10.00	\$0.91	128806414	\$1,009.00		
14-Jan-2022	Buy	28	\$34.0700	\$953.96	\$10.00	\$0.91	128519837	\$963.96		
06-Jan-2022	Buy	28	\$34.8900	\$976.92	\$10.00	\$0.91	128181539	\$986.92		
20-Dec-2021	Buy	28	\$35.0000	\$980.00	\$10.00	\$0.91	127775246	\$990.00		
17-Dec-2021	Buy	28	\$35.5000	\$994.00	\$10.00	\$0.91	127689685	\$1,004.00		
02-Dec-2021	Buy	27	\$35.7400	\$964.98	\$10.00	\$0.91	127149097	\$974.98		
01-Dec-2021	Buy	25	\$36.3600	\$909.00	\$10.00	\$0.91	127095704	\$919.00		
				Sub Total	\$140.00	\$12.74		\$13,775.15		

Transaction Summary

1 JULY 2021 - 30 JUNE 2022



RBTZ - BETA ROBOTICS & AI ETF UNITS (BETASHARES GLOBAL ROBOTICS & ARTIFICIAL INTELL ETF)										
Date	Туре	Quantity	Unit Price	Trade Value	Brokerage+GST	GST	CNote	Total Value		
14-Jun-202	2 Buy	107	\$9.2800	\$992.96	\$10.00	\$0.91	134219348	\$1,002.96		
				Sub Total	\$10.00	\$0.91		\$1,002.96		

VDCO - VNGD DIV CONSERV ETF UNITS (VANGUARD DIVERSIFIED CONSERVATIVE INDEX ETF)									
Date	Type	Quantity	Unit Price	Trade Value	Brokerage+GST	GST	CNote	Total Value	
01-Dec-2021	Buy	18	\$53.8500	\$969.30	\$10.00	\$0.91	127113763	\$979.30	
				Sub Total	\$10.00	\$0.91		\$979.30	

VHY - VNGE	VHY - VNGD AUS HIGH YIELD ETF UNITS (VANGUARD AUSTRALIAN SHARES HIGH YIELD ETF)										
Date	Туре	Quantity	Unit Price	Trade Value	Brokerage+GST	GST	CNote	Total Value			
14-Jun-2022	Buy	80	\$62.5000	\$5,000.00	\$19.95	\$1.81	134240096	\$5,019.95			
09-Sep-2021	Buy	75	\$66.0000	\$4,950.00	\$19.95	\$1.81	123173955	\$4,969.95			
19-Aug-2021	Buy	74	\$67.0000	\$4,958.00	\$19.95	\$1.81	122138390	\$4,977.95			
17-Aug-2021	Buy	73	\$68.1200	\$4,972.76	\$19.95	\$1.81	122042785	\$4,992.71			
17-Aug-2021	Buy	145	\$68.8200	\$9,978.90	\$19.95	\$1.81	121999636	\$9,998.85			
05-Aug-2021	Buy	14	\$68.2200	\$955.08	\$10.00	\$0.91	121473599	\$965.08			
				Sub Total	\$109.75	\$9.96		\$30,924.49			

VTS - VNGD US TOTAL MARKET CDI 1:1 (VANGUARD US TOTAL MARKET SHARES INDEX ETF)									
Date	Туре	Quantity	Unit Price	Trade Value	Brokerage+GST	GST	CNote	Total Value	
19-Jan-2022	Buy	10	\$319.5000	\$3,195.00	\$19.95	\$1.81	128780688	\$3,214.95	
14-Jan-2022	Buy	10	\$324.0000	\$3,240.00	\$19.95	\$1.81	128520272	\$3,259.95	
02-Dec-2021	Buy	10	\$324.5100	\$3,245.10	\$19.95	\$1.81	127149091	\$3,265.05	
				Sub Total	\$59.85	\$5.43		\$9,739.95	

Transaction Summary

1 JULY 2021 - 30 JUNE 2022



The transaction summary is only able to display information available to Commonwealth Securities Limited. Certain transactions may not be displayed, including but not limited to transactions made off market such as Initial Public Offerings (IPOs) and Delivery vs Payment Settlements (DvP). Transactions regarding corporate actions or stock transfers are not included and can be found on your statements as issued by the company or the share registry. Transactions for Issuer Sponsored holdings placed outside of this account are not included in this summary. Links to some of the key share registries can be found below:

Computershare (http://www.computershare.com/au/Pages/default.aspx) Link Market Services (https://investorcentre.linkmarketservices.com.au/Login.aspx/Login) Boardroom Limited (https://boardroomlimited.com.au) Security Transfer Registrars (https://www.securitytransfer.com.au) Advanced Share Registry Services (http://www.advancedshare.com.au/Home.aspx)

The total brokerage outlined does not include any rebates you may have received over the financial year. Refer to your transaction statement records for this information.

This report only includes an estimate of dividends paid for holdings held with Commonwealth Securities Limited as at the ex-dividend date. For instance, any dividends paid prior to holdings being transferred to Commonwealth Securities Limited are not included.

This statement is an estimated summary document only and it is not intended to replace any document which contains information that may be required for taxation purposes. You should therefore refer to your CHESS statements, dividend statements, confirmation contract notes and other investment or bank account statements for your records in this regard. This statement may not include information on accounts which have been closed, switched product type, transferred Holder Identification Number (HIN), or switched Participant Identification Number (PID) during the financial year.

This statement is issued by Commonwealth Securities Limited ABN 60 067 254 399 AFSL 238814, a market participant of ASX and Close Australia Ptv Ltd (formerly Chi-X Australia Ptv Limited), a clearing participant of ASX Clear Pty Limited and a settlement participant of ASX Settlement Pty Limited. Commonwealth Securities Limited is a wholly owned but non-guaranteed subsidiary of the Commonwealth Bank of Australia ABN 48 123 124 AFSL 234945 ("CBA"). Information contained in this statement is believed to be accurate at the time the statement is generated. CBA and its subsidiaries do not accept any liability for any errors or omissions contained in this statement, or any responsibility for any action taken in reliance on this statement. This document contains general information only and does not take into account your individual objectives, financial and taxation situations or needs. Before acting on the information, consider the appropriateness of your own objectives, needs, financial and taxation situation and, if necessary, seek appropriate independent financial and taxation advice. CBA is not a registered tax (financial) adviser under the Tax Agent Services Act 2009. If there are any errors in this statement, please contact us.

Address: Commonwealth Securities Limited, Locked Bag 22, Australia Square NSW 1215 | Phone: 13 15 19 | Website: www.commsec.com.au

If you are not satisfied with the service or advice you receive from us, you are entitled to complain. We have established procedures to ensure that all enquiries and complaints are properly dealt with. Please refer to our Financial Services Guide for more information. If an issue has not been resolved to your satisfaction, you can lodge a complaint with the Australian Financial Complaints Authority. AFCA provides fair and independent financial services complaint resolution that is free to consumers. Website: www.afca.org.au, Telephone: 1800 931 678 (free call), Email: info@afca.org.au, In writing to: Australian Financial Complaints Authority, GPO Box 3, Melbourne VIC 3001.

Interest & Estimated Dividend Summary



1 JULY 2021 - 30 JUNE 2022

SHARES - 4463988 - HIN 102258002

LEVEL EFFECT PTY LTD < LEVEL EFFECT SF A/C>

ESTIMATED DIVIDEND SUMMARY								
VDCO - VNGD DIV CONSERV ETF UNITS (VANGUARD DIVERSIFIED CONSERVATIVE INDEX ETF)								
Ex-div date	Payment Date	Туре	Dividend per share	Units	Est. Unfranked Amount	Est. Franked Amount	Est. Total Dividend	Est. Franking Credit
01-Apr-2022	20-Apr-2022	Interim	\$0.2644	18	\$3.78	\$0.98	\$4.76	\$0.42
04-Jan-2022	19-Jan-2022	Interim	\$0.1476	18	\$2.15	\$0.51	\$2.66	\$0.22
				Sub Total	\$5.93	\$1.49	\$7.42	\$0.64

VHY - VNGD AUS HIGH YIELD ETF UNITS (VANGUARD AUSTRALIAN SHARES HIGH YIELD ETF)								
Ex-div date	Payment Date	Туре	Dividend per share	Units	Est. Unfranked Amount	Est. Franked Amount	Est. Total Dividend	Est. Franking Credit
01-Apr-2022	20-Apr-2022	Interim	\$0.8281	393	\$22.85	\$302.61	\$325.46	\$129.69
04-Jan-2022	19-Jan-2022	Interim	\$0.4821	390	\$30.13	\$157.87	\$188.00	\$67.66
01-Oct-2021	18-Oct-2021	Interim	\$1.5857	381	\$41.84	\$562.32	\$604.16	\$240.99
				Sub Total	\$94.82	\$1,022.80	\$1,117.62	\$438.34

VTS - VNGD US TOTAL MARKET CDI 1:1 (VANGUARD US TOTAL MARKET SHARES INDEX ETF)								
Ex-div date	Payment Date	Туре	Dividend per share	Units	Est. Unfranked Amount	Est. Franked Amount	Est. Total Dividend	Est. Franking Credit
24-Mar-2022	26-Apr-2022	Interim	\$0.8149	30	\$24.45	\$0.00	\$24.45	\$0.00
29-Dec-2021	28-Jan-2022	Final	\$1.0069	10	\$10.07	\$0.00	\$10.07	\$0.00
				Sub Total	\$34.52	\$0.00	\$34.52	\$0.00
				TOTAL	\$135.27	\$1,024.29	\$1,159.56	\$438.98

ESTIMATED INTEREST RECEIVED

There are no transactions on this account.

TOTAL \$0.00

INTEREST INCOME SUMMARY	
Account	Interest
CDIA - 29579305	\$11.49
	TOTAL \$11.49

Interest & Estimated Dividend Summary



1 JULY 2021 - 30 JUNE 2022

This statement only provides information for CDIA accounts that have been designated as the settlement account for your Commonwealth Securities Limited Share Trading account as at 30 June. Please refer to NetBank for interest income from all other CBA accounts.

The interest shown is net of any non-resident or TFN withholding tax (if applicable). Please refer to Netbank for bank fees paid on your designated CDIA settlement account in the financial year.

(1) This is an estimate prepared by Commonwealth Securities Limited based upon units that you hold in accordance with our records and may not distinguish between cash dividends or dividends reinvested through any particular company's dividend reinvestment plan. Your actual entitlement will be determined by information recorded in the company's share registry at the relevant record dates. Amounts that may have been withheld for failing to provide your tax file number to your share registries are not disclosed on this report.

Dividends are estimated by CommSec based on the total registered Units held on the Record Date of the dividend. The following fields are estimated in accordance with the calculations outlined below: (a) Units = Total registered units of security held on the Record Date of the dividend

- (b) Est. Unfranked Amount = Units X Dividend per security X Unfranked %
- (c) Est. Franked Amount = Units X Dividend per security X Franked %
 (d) Est. Franking Credit = (Est. Franked Amount X company tax rate)/(100 company tax rate)
- (e) Est. Total Dividend = Units x Dividend per security

(2) In order to be eligible to claim the benefit of a franking credit, you must be a 'qualified person'. You will be a qualified person if you satisfy:

One of the specific concessions in the legislation (for example, you are an individual whose total franking credit entitlement for the income year does not exceed \$5,000); and/or

The 45-day rule

The 45-day rule requires that if you are an Australian tax resident shareholder, you must have held the security 'at risk' for at least 45 consecutive days, not including date of purchase and date of sale. Where the 45 day holding requirement has not been satisfied, the 45-day rule may apply to deny the franking credits attached to the dividend received in respect of the particular security. The 45-day rule is complex. You should obtain your own taxation advice to understand how these provisions apply to you.

Please refer to the statements provided by the Share Registry for tax return purposes. These may include details of any foreign tax credits you may be entitled to and breakdown of any trust distribution you may

For details of the components of your ASX listed trust distributions you will need to refer to the Annual Tax Statement issued by the trust manager.

The total brokerage outlined does not include any rebates you may have received over the financial year. Refer to your transaction statement records for this information

This report only includes an estimate of dividends paid for holdings held with Commonwealth Securities Limited as at the ex-dividend date. For instance, any dividends paid prior to holdings being transferred to Commonwealth Securities Limited are not included.

This statement is an estimated summary document only and it is not intended to replace any document which contains information that may be required for taxation purposes. You should therefore refer to your CHESS statements, dividend statements, confirmation contract notes and other investment or bank account statements for your records in this regard. This statement may not include information on accounts which have been closed, switched product type, transferred Holder Identification Number (HIN), or switched Participant Identification Number (PID) during the financial year

This statement is issued by Commonwealth Securities Limited ABN 60 067 254 399 AFSL 238814, a market participant of ASX and Cloe Australia Pty Ltd (formerly Chi-X Australia Pty Limited), a clearing participant of ASX Clear Pty Limited and a settlement participant of ASX Settlement Pty Limited. Commonwealth Securities Limited is a wholly owned but non-guaranteed subsidiary of the Commonwealth Bank of Australia ABN 48 123 124 AFSL 234945 ("CBA"). Information contained in this statement is believed to be accurate at the time the statement is generated. CBA and its subsidiaries do not accept any liability for any errors or omissions contained in this statement, or any responsibility for any action taken in reliance on this statement. This document contains general information only and does not take into account your individual objectives, financial and taxation situations or needs. Before acting on the information, consider the appropriateness of your own objectives, needs, financial and taxation situation and, if necessary, seek appropriate independent financial and taxation advice. CBA is not a registered tax (financial) adviser under the Tax Agent Services Act 2009. If there are any errors in this statement, please contact us.

Address: Commonwealth Securities Limited, Locked Bag 22, Australia Square NSW 1215 | Phone: 13 15 19 | Website: www.commsec.com.au

If you are not satisfied with the service or advice you receive from us, you are entitled to complain. We have established procedures to ensure that all enquiries and complaints are properly dealt with. Please refer to our Financial Services Guide for more information. If an issue has not been resolved to your satisfaction, you can lodge a complaint with the Australian Financial Complaints Authority. AFCA provides fair and independent financial services complaint resolution that is free to consumers. Website: www.afca.org.au, Telephone: 1800 931 678 (free call), Email: info@afca.org.au, In writing to: Australian Financial Complaints Authority, GPO Box 3, Melbourne VIC 3001.

Interest & Estimated Dividend Summary

CommSec

1 JULY 2021 - 30 JUNE 2022

GLOSSARY

Units The number of registered securities that you own.

Unit Price The Portfolio Valuation 'Unit Price' is calculated using a 'Reference' Price provided by the ASX which takes into account an adjustment to determine value at Close of

Market if the Security does not trade in the Closing Single Price Auction on the Valuation Date.

Brokerage The fee or charge that is paid by you when transacting a buy or sell.

When you are CHESS sponsored with a Broker you will be issued a unique number, called a HIN. Multiple holdings can be registered under the single HIN. A HIN starts Holder Identification Number (HIN)

with the letter X and usually followed by 10 numbers, e.g. X0001234567.

A dividend is a payment made to shareholders from the company. This payment is a portion of the company's profits. ASX listed companies typically pay dividends twice a year, usually as an 'interim' dividend and a 'final dividend'. From time to time, a company may also pay a 'special' dividend.

The ex-dividend date occurs two business days before the company's Record Date. To be entitled to a dividend a shareholder must have purchased the shares before Ex-dividend date

Interim dividend A dividend paid during the year, usually accompanying a company's interim financial statements.

Final dividend A dividend paid at the end of a company's financial year, representing a return based on the previous twelve months' financial performance and the future outlook.

Special dividend A dividend paid by the company outside typical recurring (interim and final) dividend cycle.

Record date The record date is the date the share registries use in determining who is entitled to a dividend or entitlement associated with a security. Those who held the security in

the company and were on the register on the record date are eligible for the entitlement.

Payment date The date on which a declared dividend is scheduled to be paid.

Unfranked dividend Dividends which do not carry a franking credit.

Franked dividend Franked dividends are paid to security holders out of profits on which the company has already paid tax

Franking /Imputation Credit A franking credit is your share of tax paid by a company on the profits from which your dividend is paid. They are also known as Imputation Credits.

Total subscription Total subscription can include, but is not limited to market data and research subscription fees and share trade alerts

Other fees Other fees can include, but are not limited to: Off market transfer fees, conditional trading fees, rejection fees, early and late settlement fees, fail fees, SRN query,

rebooking fees, cheque payment fee or cheque dishonour fees and the printing and posting of contract notes.

Corporate action (CA) Any action initiated by the company or corporation, for the purpose of giving an entitlement to shareholders