Comparative Market Analysis





2/36 Marmoset Circuit Dakabin QLD 4503

Prepared for C & Z LANGTON HOLDING PTY LTD on 10th June 2021



Kristy Vrbnjak Little Real Estate 1455 Anzac Avenue Kallangur QLD 4503 m: 0435888319

kristy.vrbnjak@little.com.au



The Proprietor 2/36 Marmoset Circuit Dakabin QLD 4503

10th June 2021

Dear Reader,

Thank you for the opportunity to appraise your property at 2/36 Marmoset Circuit Dakabin QLD 4503

Careful consideration has been taken to provide you with an appraisal for your property in today's market conditions.

To establish a market value, I have carefully considered the premises, size, location, along with current market conditions and similar properties recently sold or currently on the market.

Should you have any questions relating to the information contained within this appraisal, please do not hesitate to contact me on the details below.

If I can be of any further assistance, please do not hesitate to contact me on the details below. I look forward to working with you to achieve your real estate goals.

Yours Sincerely,

Kristy Vrbnjak Little Real Estate m: 0435888319



Your Property

2/36 Marmoset Circuit Dakabin QLD 4503

 $3 \boxtimes 2 \cong 1 \Longrightarrow 142m^2 \square 115m^2 \square$





Your Property History

15 Jan, 2018 - Listed for rent at \$340 / week

12 Jun, 2016 - Sold for \$363,200

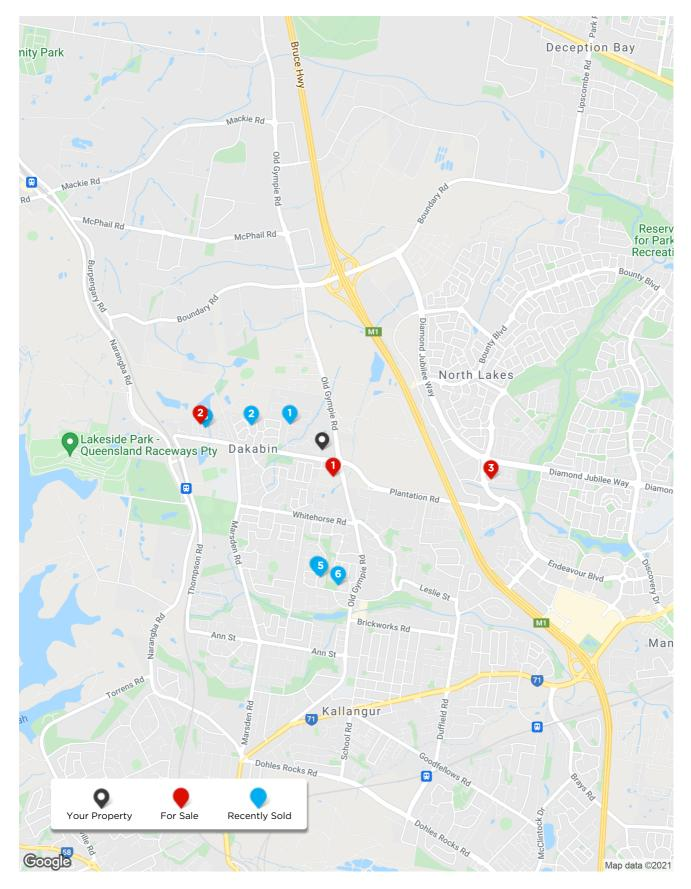
2015 - Property Built



Introducing Kristy Vrbnjak

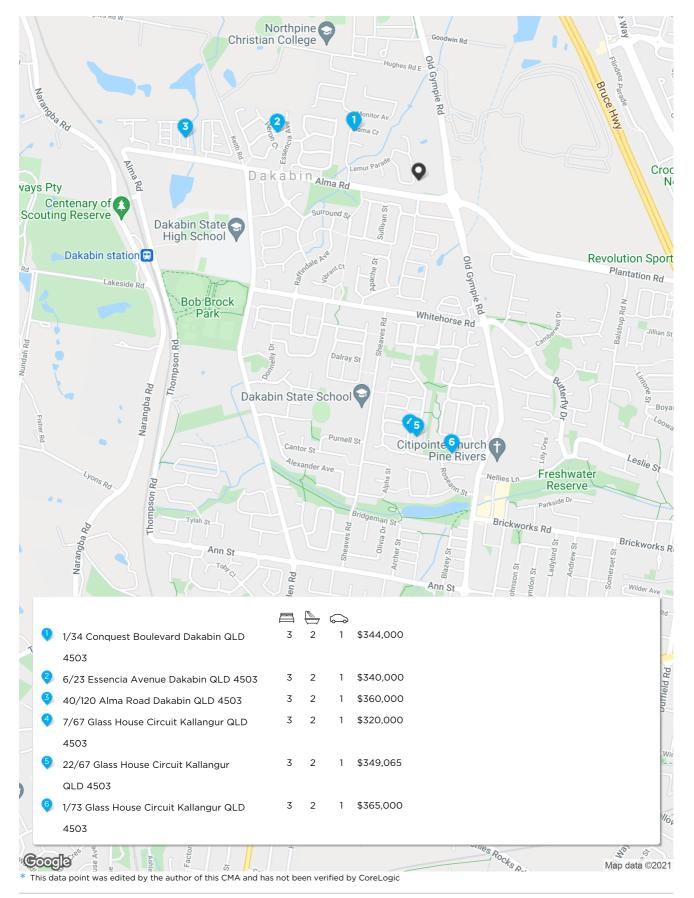


Comparables Map: Sales & Listings





Comparables Map: Sales





Comparable Sales

1/34 Conquest Boulevard Dakabin QLD 4503

Sold Price

\$344,000



□ 3 □ 2 □ 1 □ 155m² 114m² Year Built 2015 DOM Sold Date 02-Mar-21

Distance

First Listing -

Last Listing -



Sold Price

\$340,000



 \equiv 3 \rightleftharpoons 2 \rightleftharpoons 1 \square 206m² ∏ 113m² Sold Date 16-Feb-21 Distance 0.75km

First Listing \$355,000

Last Listing \$355,000

40/120 Alma Road Dakabin QLD 4503

Sold Price

\$360,000



 \blacksquare 3 $\stackrel{\frown}{\blacksquare}$ 2 \hookrightarrow 1 $\stackrel{\frown}{\Box}$ 128m² 105m² Year Built 2016 DOM Sold Date 09-Apr-21 Distance 1.2km

First Listing For Sale

Last Listing Offers Over \$349,000

7/67 Glass House Circuit Kallangur QLD 4503

Sold Price

\$320,000



∏ 125m² \blacksquare 3 $\stackrel{\triangleright}{\blacksquare}$ 2 \bigcirc 1 $\stackrel{\triangleright}{\Box}$ 123m² Year Built 2006 DOM Sold Date 23-Jan-21 Distance 1.29km

First Listing Expressions of Interest

Last Listing Expressions of Interest

22/67 Glass House Circuit Kallangur QLD 4503

Sold Price

\$349.065



 \blacksquare 3 $\stackrel{h}{\rightleftharpoons}$ 2 \rightleftharpoons 1 $\stackrel{L}{\sqsubseteq}$ 201m² ∏ 119m² Year Built 2006 DOM 15 Sold Date 19-May-21 1.31km Distance

First Listing EXPRESSIONS OF INTEREST

Last Listing EXPRESSIONS OF INTEREST

DOM = Days on market RS = Recent sale

UN = Undisclosed Sale

This data point was edited by the author of this CMA and has not been verified by CoreLogic



Comparable Sales

1/73 Glass House Circuit Kallangur QLD 4503

Sold Price

\$365,000

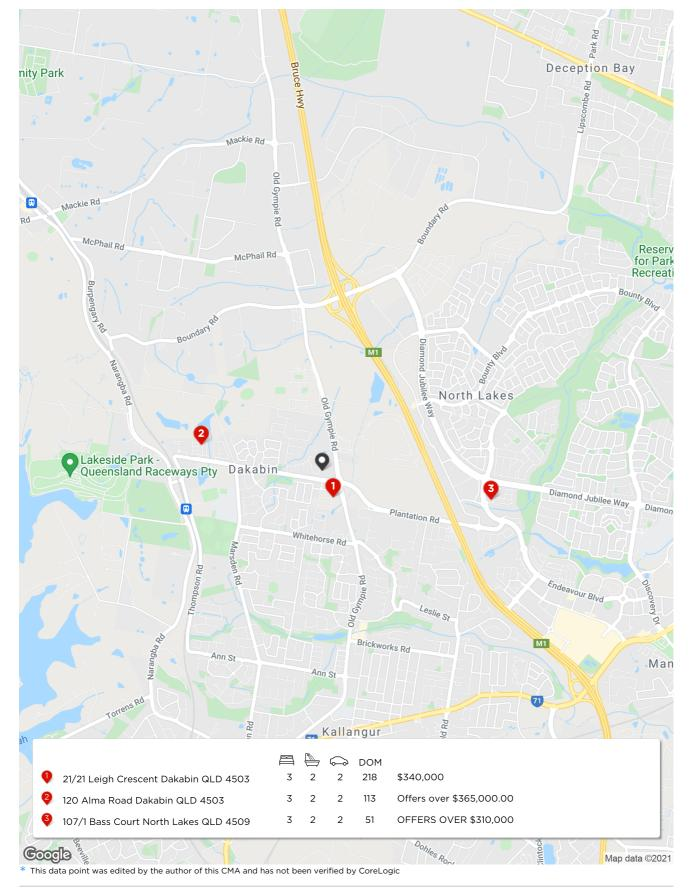


First Listing -

Last Listing -



Comparables Map: Listings



[©] Copyright 2021 RP Data Pty Ltd trading as CoreLogic Asia Pacific (CoreLogic). All rights reserved.



Comparable Listings

🕨 21/21 Leigh Crescent Dakabin QLD 4503



Year Built 2016 DOM 218 days Listing Date 05-Nov-20 Distance 0.32km Listing Price \$340,000

2 120 Alma Road Dakabin QLD 4503



□ 3 □ 2 □ 3.84ha □ 109m² Year Built 2016 DOM 113 days Listing Date 18-Feb-21 Distance 1.25km Listing Price Offers over \$365,000.00

107/1 Bass Court North Lakes QLD 4509

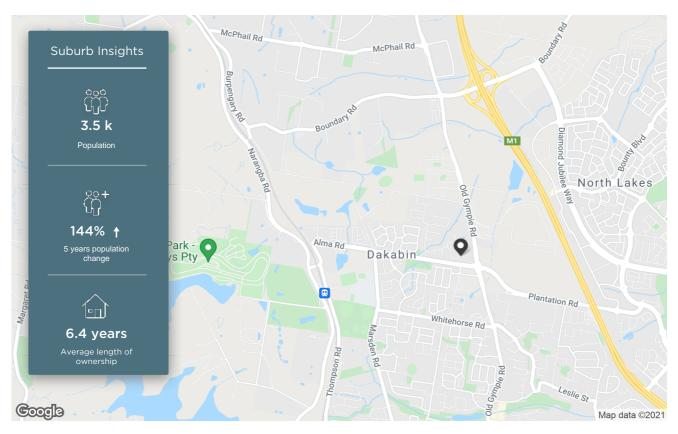


 \blacksquare 3 $\stackrel{\triangle}{=}$ 2 \bigcirc 2 $\boxed{\square}$ 160m² $\boxed{\square}$ 101m² Year Built 2013 DOM
Listing Date 21-Apr-21 Distance Year Built 2013 51 days 1.75km Listing Price OFFERS OVER \$310,000



Dakabin

Demographic

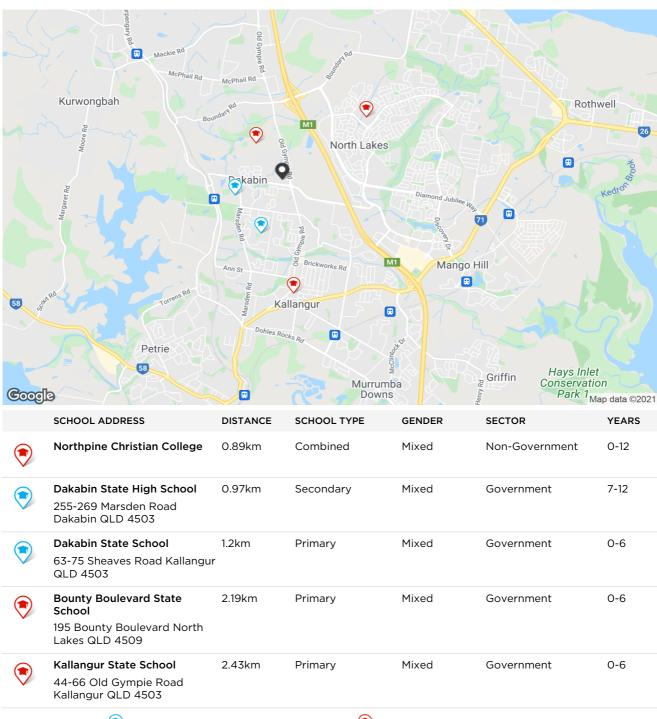


The size of Dakabin is approximately 5.7 square kilometres. It has 11 parks covering nearly 4.5% of total area. The population of Dakabin in 2011 was 1,447 people. By 2016 the population was 3,535 showing a population growth of 144.3% in the area during that time. The predominant age group in Dakabin is 20-29 years. Households in Dakabin are primarily couples with children and are likely to be repaying \$1800 - \$2399 per month on mortgage repayments. In general, people in Dakabin work in a clerical occupation. In 2011, 74.8% of the homes in Dakabin were owner-occupied compared with 49.2% in 2016. Currently the median sales price of houses in the area is \$460,000.

HOUSEHOLD STRUCTURE		HOUSEHOLD OCCUPANCY		HOUSEHOLD INCOME		AGE	
TYPE	%	TYPE	%	TYPE	%	TYPE	%
Childless Couples	34.8	Owns Outright	13.4	0-15.6K	2.6	0-9	18.0
Couples with Children	43.3	Purchaser	35.8	15.6-33.8K	8.9	10-19	12.4
Single Parents	20.9	Renting	48.4	33.8-52K	13.1	20-29	21.3
Other	0.4	Other	0.3	52-78K	18.7	30-39	15.4
		Not Stated	2.3	78-130K	29.5	40-49	12.5
				130-182K	13.4	50-59	10.4
				182K+	4.9	60-69	6.4
						70-79	2.5
						80-89	1.0



Local Schools





Property is within school catchment area

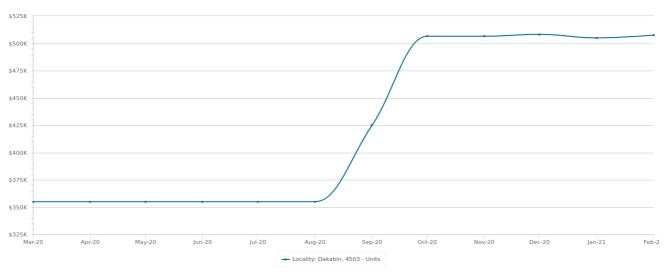


Property is outside school catchment area



Recent Market Trends

Median Sale Price - 12 months (Unit)

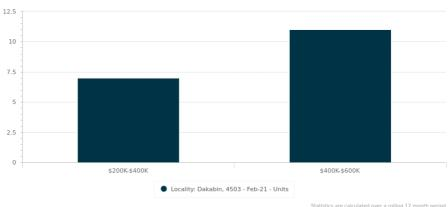


Statistics are calculated over a rolling 12 month period

PERIOD	PROPERTIES SOLD	MEDIAN PRICE	GROWTH	DAYS ON MARKET	LISTINGS	ASKING RENT
Feb 2021	4	\$507,500	0.5% 🔺	130	12	\$340
Jan 2021	2	\$505,000	-0.6% ▼	-	10	\$327
Dec 2020	1	\$508,250	0.3%	-	9	\$325
Nov 2020	2	\$506,500	0.0%	-	10	\$330
Oct 2020	5	\$506,500	19.2% 🔺	-	12	\$340
Sep 2020	2	\$425,000	19.7% 🔺	-	12	\$340
Aug 2020	1	\$355,000	0.0%	-	9	\$350
Jul 2020	-	\$355,000	0.0%	-	10	\$350
Jun 2020	-	\$355,000	0.0%	-	20	\$350
May 2020	-	\$355,000	0.0%	-	17	\$350
Apr 2020	-	\$355,000	0.0%	-	16	\$350
Mar 2020	1	\$355,000	-0.7% ▼	-	19	\$350

Sales by Price - 12 months (Unit)

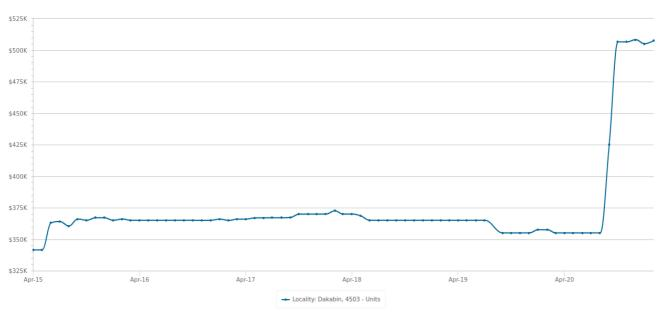
PRICE	NUMBER
<200K	0
\$200K-\$400K	7
\$400K-\$600K	11
600K-800K	0
800K-1M	0
1M-2M	0
>2M	0





Long Term Market Trends

Median Sale Price - 20 years (Unit)




Statistics are calculated over a rolling 12 month period

PERIOD	PROPERTIES SOLD	MEDIAN PRICE	GROWTH	DAYS ON MARKET	LISTINGS	ASKING RENT
2021	18	\$507,500	42.0% 🔺	130	31	\$340
2020	24	\$357,500	-2.1% ▼	75	31	\$350
2019	29	\$365,000	-2.0% ▼	-	22	\$350
2018	31	\$372,500	2.1% 🔺	-	22	\$350
2017	70	\$364,900	-0.3% v	-	9	\$350
2016	156	\$366,000	-	-	9	\$340
2015	4	-	-	-	2	-
2014	5	-	-	-	8	-
2013	0	-	-	-	3	-
2012	0	-	-	-	1	-
2011	0	-	-	-	-	-
2010	0	-	-	-	-	-
2009	0	-	-	-	-	-
2008	0	-	-	-	-	-
2007	0	-	-	-	-	-
2006	0	-	-	-	-	-
2005	0	-	-	-	-	-
2004	0	-	-	-	-	-
2003	0	-	-	-	-	-
2002	0	-	-	-	-	-



Summary

2/36 Marmoset Circuit Dakabin QLD 4503







Appraisal price range \$350,000 - \$370,000

Notes from your agent



Disclaimer

Based on or contains data provided by the State of Queensland (Department of Natural Resources and Mines) 2021. In consideration of the State permitting use of this data you acknowledge and agree that the State gives no warranty in relation to the data (including accuracy, reliability, completeness, currency or suitability) and accepts no liability (including without limitation, liability in negligence) for any loss, damage or costs (including consequential damage) relating to any use of the data. Data must not be used for direct marketing or be used in breach of the privacy laws; more information at www.propertydatacodeofconduct.com.au

The Appraisal Amount contained in the report may have been manually provided by the Agent; or may be based on an automated valuation model estimate provided by CoreLogic ('AVM Estimated Value'). AVM Estimated Values are current at the date of the publication only. It is computer generated and is not a professional appraisal of the subject property and should not be relied upon in lieu of appropriate professional advice. The accuracy of the methodology used to develop the AVM Estimated Value, the existence of the subject property, and the accuracy of the AVM Estimated Value and all rule sets provided are estimates based on available data and are not guaranteed or warranted. CoreLogic excludes all liability for any loss or damage arising in connection with the Appraisal Amount and/or AVM Estimated Value.

Product Data licensed by CoreLogic under a Creative Commons Attribution licence. For details regarding licence, data source, copyright and disclaimers, see

www.corelogic.com.au/aboutus/thirdpartyrestrictions.html

All information relating to Schools provided by CoreLogic is as a courtesy only. CoreLogic does not make any representations regarding the accuracy or completeness of the data. You should contact the School directly to verify this information.

Whilst all reasonable effort is made to ensure the information in this publication is current, CoreLogic does not warrant the accuracy or completeness of the data and information contained in this publication and to the full extent not prohibited by law excludes all for any loss or damage arising in connection with the data and information contained in this publication.