

Financial statements and reports for the year ended 30 June 2022

G & J Parkinson Super Fund

Prepared for: G & J Parkinson Super Pty. Ltd.

Operating Statement





N	ote	2022	2021
		\$	\$
Income			
Investment Income			
Property Income	8	25,480.00	22,120.71
Investment Gains			
Changes in Market Values	9		
Unrealised Movements in Market Value		105,999.51	28,339.61
Other Investment Gains/Losses		0.00	414.88
Contribution Income			
Employer Contributions		0.00	176.88
Personal Concessional		20,003.00	19,773.00
Total Income		151,482.51	70,825.08
Expenses			
Accountancy Fees		2,893.00	2,880.00
ATO Supervisory Levy		259.00	259.00
Amortisation of formation costs		440.00	440.00
Auditor's Remuneration		330.00	330.00
ASIC Fees		276.00	328.00
Bank Charges		285.30	255.17
Depreciation		331.90	414.88
Property Expenses - Advertising		0.00	121.00
Property Expenses - Agents Management Fees		2,101.75	1,841.34
Property Expenses - Agents Commissions		0.00	511.50
Property Expenses - Cleaning		154.00	60.00
Property Expenses - Council Rates		1,941.19	1,752.97
Property Expenses - Interest on Loans		12,002.20	12,566.80
Property Expenses - Land Tax		1,662.50	0.00
Property Expenses - Repairs Maintenance		1,804.00	705.00
Property Expenses - Strata Levy Fees		3,172.00	2,954.00
Property Expenses - Water Rates		982.61	903.24
Property Expenses - Borrowing costs		780.20	780.20
		29,415.65	27,103.10
Total Expenses		29,415.65	27,103.10
Benefits accrued as a result of operations before income tax		122,066.86	43,721.98
Income Tax Expense	10	553.20	0.00
Benefits accrued as a result of operations		121,513.66	43,721.98

DocuSigned by:

903FC3D9828D4C6...

— DocuSigned by:

The accompanying notes form part of these financial statements.

Refer to compilation report

9C3FC3D9828D4C6.

Detailed Statement of Financial Position



As at 30 June 2022

Note	2022	2021
	\$	\$
Assets		
Investments		
Plant and Equipment (at written down value) - Unitised 2		
Air conditioner	1,327.61	1,659.51
Real Estate Properties (Australian - Residential) 3		
Unit 3, 376 Bowen Terrace, New Farm	750,000.00	643,340.49
Total Investments	751,327.61	645,000.00
Other Assets		
Bank Accounts 4		
CBA ***5522	4,091.57	2,351.08
Formation Expenses	0.00	440.00
Borrowing costs	975.25	1,755.45
Total Other Assets	5,066.82	4,546.53
Total Assets	756,394.43	649,546.53
Less:		
Liabilities		
Income Tax Payable	255.20	0.00
Limited Recourse Borrowing Arrangements		
CBA ***5741 - Unit 3, 376 Bowen Terrace, New Farm	283,346.66	298,565.62
CERT CHIRCH CHIRCH TO DESCRIPTION TO ALL		
PAYG Payable	298.00	0.00
	298.00 283,899.86	0.00 298,565.62
PAYG Payable		
PAYG Payable Total Liabilities	283,899.86	298,565.62
PAYG Payable Total Liabilities Net assets available to pay benefits	283,899.86	298,565.62
PAYG Payable Total Liabilities Net assets available to pay benefits Represented By:	283,899.86	298,565.62
PAYG Payable Total Liabilities Net assets available to pay benefits Represented By: Liability for accrued benefits allocated to members' accounts 5, 6	283,899.86 472,494.57	298,565.62 350,980.91

DocuSigned by:

DocuSigned by:

The accompanying notes form part of these financial statements.

Refer to compilation report

9C3FC3D9828D4C6... 08/05/2023 08:35:31 G & J Parkinson Super Fund Compilation Report



We have compiled the accompanying special purpose financial statements of the G & J Parkinson Super Fund which comprise the statement of financial position as at 30 June 2022 the operating statement for the year then ended, a summary of significant accounting policies and other explanatory notes. The specific purpose for which the special purpose financial statements have been prepared is set out in Note 1 to the financial statements.

The Responsibility of the Trustee(s)

The Trustee(s) of G & J Parkinson Super Fund are solely responsible for the information contained in the special purpose financial statements, the reliability, accuracy and completeness of the information and for the determination that the financial reporting framework used is appropriate to meet their needs and for the purpose that the financial statements were prepared.

Our Responsibility

On the basis of information provided by the Trustee(s), we have compiled the accompanying special purpose financial statements in accordance with the financial reporting framework as described in Note 1 to the financial statements and APES 315: Compilation of Financial Information.

We have applied our expertise in accounting and financial reporting to compile these financial statements in accordance with the financial reporting framework described in Note 1 to the financial statements. We have complied with the relevant ethical requirements of APES 110: Code of Ethics for Professional Accountants.

Assurance Disclaimer

Since a compilation engagement is not an assurance engagement, we are not required to verify the reliability, accuracy or completeness of the information provided to us by management to compile these financial statements. Accordingly, we do not express an audit opinion or a review conclusion on these financial statements.

The special purpose financial statements were compiled exclusively for the benefit of the directors of the trustee company who are responsible for the reliability, accuracy and completeness of the information used to compile them. We do not accept responsibility for the contents of the special purpose financial statements.

Simmons Livingstone & Associates

of

PO Box 806, OXENFORD, Queensland 4210

Signed:

Dated: 08/05/2023

Notes to the Financial Statements

For the year ended 30 June 2022



Note 1: Summary of Significant Accounting Policies

The trustees have prepared the financial statements on the basis that the Superannuation Fund is not a reporting entity because it is not publicly accountable and is not required by law or governing document to prepare financial statements that comply with Australian Accounting Standards. The financial statements are therefore special purpose financial statements that have been prepared in order to meet the requirements of the Superannuation Industry (Supervision) Act 1993 and associated Regulations, the trust deed of the Fund and the needs of members.

The financial statements have been prepared on a cash basis and are based on historical costs, except for investments which have been measured at market value.

The following significant accounting policies, which are consistent with the policies applied in the previous period unless otherwise stated, have been adopted in the preparation of the financial statements.

The financial statements were authorised for issue by the Director(s).

a. Measurement of Investments

The Fund initially recognises:

- (i) an investment when it controls the future economic benefits expected to flow from the asset. For financial assets, the
 trade date is considered to be the date on which control of the future economic benefits attributable to the asset
 passes to the Fund; and
- (ii) a financial liability on the date it becomes a party to the contractual provisions of the instrument.

Investments of the Fund have been measured at market value, which refers to the amount that a willing buyer could reasonably be expected to pay to acquire an asset from a willing seller if the following assumptions were made:

- that the buyer and the seller deal with each other at arm's length in relation to the sale;
- that the sale occurred after proper marketing of the asset; and
- that the buyer and the seller acted knowledgeably and prudentially in relation to the sale.

Market value has been determined as follows:

- (i) shares and other securities listed on the Australian Securities Exchange by reference to the relevant market quotations at the end of the reporting period;
- (ii) units in managed funds by reference to the unit redemption price at the end of the reporting period;
- (iii) fixed-interest securities by reference to the redemption price at the end of the reporting period;
- (iv) unlisted investments are stated at trustees' assessment based on estimated market value at balance date or where necessary, an external valuer's opinion; and
- (v) investment properties at the trustees' assessment of the market value or where necessary a qualified independent valuer's opinion at the end of reporting period.

Financial liabilities, such as trade creditors and other payables, are measured at the gross value of the outstanding balance at the end of the reporting period. The trustees have determined that the gross values of the Fund's financial liabilities is equivalent to their market values. Any remeasurement changes in the gross values of non-current financial liabilities (including liabilities for members' accrued benefits) are recognised in the operating statement in the periods in which they occur.

b. Cash and Cash Equivalents

Cash and cash equivalents include cash on hand and at call, deposits with banks and short-term, highly liquid investments that are readily convertible to cash and subject to an insignificant risk of change in value.

c. Revenue

Revenue is recognised to the extent that it is probable that the economic benefits will flow to the Fund and the revenue can be reliably measured. Revenue is recognised at the fair value of the consideration received or receivable.

- DocuSigned by:

9C3FC3D9828D4C6.

9C3FC3D9828D4C6

DocuSigned by

Notes to the Financial Statements

For the year ended 30 June 2022



Interest revenue

Interest revenue is recognised in respect of fixed-interest securities, and cash and cash equivalent balances. Interest revenue is recognised upon receipt.

Dividend revenue

Dividend revenue is recognised when the dividend has been paid or, in the case of dividend reinvestment schemes, when the dividend is credited to the benefit of the fund.

Rental revenue

Rental revenue arising from operating leases on investment properties is recognised upon receipt.

Distribution revenue

Distributions from unit trusts and managed funds are recognised as at the date the unit value is quoted ex-distribution and if not received at the end of the reporting period, are reflected in the statement of financial position as a receivable at market value.

Remeasurement changes in market values

Remeasurement changes in the market values of assets are recognised as income and determined as the difference between the market value at year-end or consideration received (if sold during the year) and the market value as at the prior year-end or cost (if acquired during the period).

Contributions

Contributions and transfers in are recognised when the control and the benefits from the revenue have been attained and are recorded by the Fund, gross of any taxes, in the period to which they relate.

d. Liability for Accrued Benefits

The liability for accrued benefits represents the Fund's present obligation to pay benefits to members and beneficiaries, and has been calculated as the difference between the carrying amount of the assets and the carrying amount of the other payables and income tax liabilities as at the end of the reporting period.

e. Critical Accounting Estimates and Judgements

The preparation of financial statements requires the trustees to make judgements, estimates and assumptions that affect the application of accounting policies and the reported amounts of assets and liabilities, income and expenses. Actual results may differ from these estimates.

Estimates and underlying assumptions are reviewed on an ongoing basis. Revisions to accounting estimates are recognised in the period in which the estimate is revised and in any future period affected.

Note 2. Flant and Equipment (at written down value) - Ontised	2022 \$	2021 \$
Air conditioner	1,327.61	1,659.51
	1,327.61	1,659.51
Note 3: Real Estate Properties (Australian - Residential)	2022 \$	2021 \$
Unit 3, 376 Bowen Terrace, New Farm	750,000.00	643,340.49

DocuSigned by:

9C3FC3D9828D4C6...

DocuSigned by:

9C3FC3D9828D4C6...

Notes to the Financial Statements





	750,000.00	643,340.49
Note 4: Banks and Term Deposits		
	2022 \$	2021 \$
Banks	Ψ	Ψ
CBA ***5522	4,091.57	2,351.08
	4,091.57	2,351.08
Note 5: Liability for Accrued Benefits	2022	2021
	\$	\$
Liability for accrued benefits at beginning of year	350,980.91	307,258.93
Liability for accrued benefits at beginning of year Benefits accrued as a result of operations	350,980.91 121,513.66	307,258.93 43,721.98

Vested benefits are benefits that are not conditional upon continued membership of the fund (or any factor other than resignation from the plan) and include benefits which members were entitled to receive had they terminated their fund membership as at the end of the reporting period.

	2022 \$_	2021 \$_
Vested Benefits	472,494.57	350,980.91

Note 7: Guaranteed Benefits

No guarantees have been made in respect of any part of the liability for accrued benefits.

Note	8:	Rental	Income
------	----	--------	--------

	2022 \$	2021 \$
Unit 3, 376 Bowen Terrace, New Farm	25,480.00	22,120.71
	25,480.00	22,120.71

Note 9: Changes in Market Values

Unrealised Movements in Market Value

2022 2021

9C3FC3D9828D4C6...

Notes to the Financial Statements





	\$	\$
Plant and Equipment (at written down value) - Unitised Air conditioner	(331.90)	(414.88)
-	(331.90)	(414.88)
_	(331.90)	(414.00)
Real Estate Properties (Australian - Residential) Unit 3, 376 Bowen Terrace, New Farm	105,999.51	28,754.49
	105,999.51	28,754.49
Total Unrealised Movement	105,667.61	28,339.61
Realised Movements in Market Value	2022	2021
	\$	\$
Total Realised Movement	0.00	0.00
Changes in Market Values	105,667.61	28,339.61
Note 10: Income Tax Expense		
The components of tax expense comprise	2022 \$	2021 \$
Current Tax	553.20	0.00
Income Tax Expense	553.20	0.00
The prima facie tax on benefits accrued before income tax is reconciled	to the income tax as follows:	
Prima facie tax payable on benefits accrued before income tax at 15%	18,310.03	6,558.30
Less: Tax effect of:		
Increase in MV of Investments	15,899.93	4,313.10
Tax Losses Deducted	1,416.90	(2,610.90)
Tax Adjustment - Management/Admin Expenses (J1)	0.00	66.00
Tax Adjustment - Capital Works Expenditure (D1)	506.25	(506.25)
Add: Tax effect of:		
Add:	66.00	0.00

Docusigned by:

9C3FC3D9828D4C6...

Notes to the Financial Statements





Rounding	0.25	(6,102.30)
Income Tax on Taxable Income or Loss	553.20	0.00
Less credits:		
Current Tax or Refund	553.20	0.00

—DocuSigned by:

9C3FC3D9828D4C6...

9C3FC3D9828D4C6...

G & J Parkinson Super Fund Trustees Declaration

G & J Parkinson Super Pty. Ltd. ACN: 619297960



The directors of the trustee company have determined that the Fund is not a reporting entity and that these special purpose financial statements should be prepared in accordance with the accounting policies described in Note 1 to the financial statements.

The directors of the trustee company declare that:

- (i) the financial statements and notes to the financial statements for the year ended 30 June 2022 present fairly, in all material respects, the financial position of the Superannuation Fund at 30 June 2022 and the results of its operations for the year ended on that date in accordance with the accounting policies described in Note 1 to the financial statements;
- (ii) the financial statements and notes to the financial statements have been prepared in accordance with the requirements of the trust deed; and
- (iii) the operation of the superannuation fund has been carried out in accordance with its trust deed and in compliance with the requirements of the Superannuation Industry (Supervision) Act 1993 and associated Regulations during the year ended 30 June 2022.

Signed in accordance with a resolution of the directors of the trustee company by:

DocuSigned by:

9c3Fc3D9828D4c6...

Graham Thomas Parkinson
G & J Parkinson Super Pty. Ltd.

Director

1 (161)

ocuSigned by:

Joy Ellen Parkinson

G & J Parkinson Super Pty. Ltd.

Director

08 May 2023

Statement of Taxable Income



For the year ended 30 June 2022

<u> </u>	
	2022 \$
Benefits accrued as a result of operations	122,066.86
Less	
Increase in MV of investments	105,999.51
Tax Losses Deducted	9,446.00
Tax Adjustment - Capital Works Expenditure (D1)	3,375.00
	118,820.51
Add	
SMSF non deductible expenses	440.00
	440.00
SMSF Annual Return Rounding	1.65
Taxable Income or Loss	3,688.00
Income Tax on Taxable Income or Loss	553.20
CURRENT TAX OR REFUND	553.20
Supervisory Levy	259.00
Income Tax Instalments Paid	(298.00)
AMOUNT DUE OR REFUNDABLE	514.20

DocuSigned by:

Members Statement



Graham Thomas Parkinson 171 Birdwood Road Carina Heights, Queensland, 4152, Australia

Your Details

Date of Birth: 02/05/1966

Age:

56

Tax File Number:

139289308

Date Joined Fund:

24/05/2017

Service Period Start Date:

21/01/1991

Date Left Fund:

-1/01/100

Member Code:

PARGRA00001A

Account Start Date:

24/05/2017

Account Phase:
Account Description:

Accumulation Phase

Accumulation

Nominated Beneficiaries: N/A

Nomination Type: N/A

Vested Benefits:

401,726.81

Total Death Benefit: 578,403.81

Disability Benefit: 0.00

Your Balance

Total Benefits 401,726.81

Preservation Components

Preserved 401,039.39

Unrestricted Non Preserved 687.42

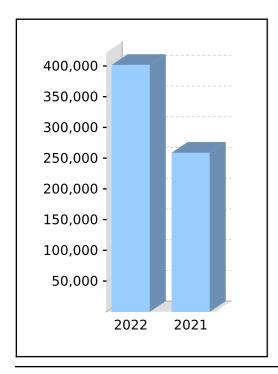
Restricted Non Preserved

Tax Components


Tax Free 17,379.51

Taxable 384,347.30

Investment Earnings Rate 29.19%



Your Detailed Account Summary		
Opening balance at 01/07/2021	This Year 298,937.03	Last Year 258,831.85
Increases to Member account during the period		
Employer Contributions		
Personal Contributions (Concessional)	16,000.00	
Personal Contributions (Non Concessional)		
Government Co-Contributions		
Other Contributions		
Proceeds of Insurance Policies		
Transfers In		
Net Earnings	87,101.30	
Internal Transfer In		
Decreases to Member account during the period		
Pensions Paid		
Contributions Tax	2,400.00	
Income Tax	(2,088.48)	
No TFN Excess Contributions Tax		
Excess Contributions Tax		
Refund Excess Contributions		
Division 293 Tax		
Insurance Policy Premiums Paid		
Management Fees		
Member Expenses		
Benefits Paid/Transfers Out		
Superannuation Surcharge Tax		
Internal Transfer Out		
Closing balance at 30/06/2022	401,726.81	258,831.85





Members Statement



Joy Ellen Parkinson 171 Birdwood Road Carina Heights, Queensland, 4152, Australia

Your Details

Date of Birth: 12/06/1967

Age: 55

 Tax File Number:
 141298559

 Date Joined Fund:
 24/05/2017

 Service Period Start Date:
 24/09/1999

Date Left Fund:

Member Code: PARJOY00001A
Account Start Date: 24/05/2017

Account Phase: Accumulation Phase

Account Description: Accumulation

Nominated Beneficiaries: N/A

Nomination Type: N/A

Vested Benefits: 70,767.76

Total Death Benefit: 583,666.76

Disability Benefit: 512,899.00

Your Balance

Total Benefits 70,767.76

Preservation Components

Preserved 70,722.89

Unrestricted Non Preserved 44.87

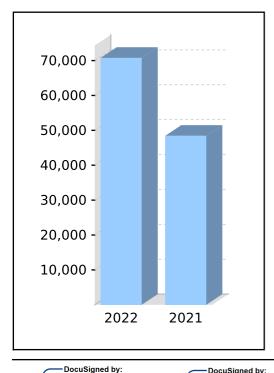
Restricted Non Preserved

Tax Components

 Tax Free
 8,538.87

 Taxable
 62,228.89

Investment Earnings Rate 29.18%



Your Detailed Account Summary									
Opening balance at 01/07/2021	This Year 52,043.88	Last Year 48,427.08							
Increases to Member account during the period									
Employer Contributions									
Personal Contributions (Concessional)	4,003.00								
Personal Contributions (Non Concessional)									
Government Co-Contributions									
Other Contributions									
Proceeds of Insurance Policies									
Transfers In									
Net Earnings	14,962.56								
Internal Transfer In									
Decreases to Member account during the period									
Pensions Paid									
Contributions Tax	600.45								
Income Tax	(358.77)								
No TFN Excess Contributions Tax									
Excess Contributions Tax									
Refund Excess Contributions									
Division 293 Tax									
Insurance Policy Premiums Paid	Insurance Policy Premiums Paid								
Management Fees									
Member Expenses									
Benefits Paid/Transfers Out									
Superannuation Surcharge Tax									
Internal Transfer Out									
Closing balance at 30/06/2022	70,767.76	48,427.08							





Minutes of a meeting of the Director(s)





PRESENT: Graham Thomas Parkinson and Joy Ellen Parkinson **MINUTES:** The Chair reported that the minutes of the previous meeting had been signed as a true record. FINANCIAL STATEMENTS OF It was resolved that the financial statements would be prepared as special purpose financial statements as, in the opinion of the directors of the Trustee **SUPERANNUATION FUND:** Company, the Superannuation Fund is not a reporting entity and therefore is not required to comply with all Australian Accounting Standards. The Chair tabled the financial statements and notes to the financial statements of the Superannuation Fund in respect of the year ended 30 June 2022 and it was resolved that such statements be and are hereby adopted as tabled. TRUSTEE'S DECLARATION: It was resolved that the trustee's declaration of the Superannuation Fund be signed. **ANNUAL RETURN:** Being satisfied that the Fund had complied with the requirements of the Superannuation Industry (Supervision) Act 1993 (SISA) and Regulations during the year ended 30 June 2022, it was resolved that the annual return be approved, signed and lodged with the Australian Taxation Office. **INVESTMENT STRATEGY:** The allocation of the Fund's assets and the Fund's investment performance over the financial year were reviewed and found to be within the acceptable ranges outlined in the investment strategy. After considering the risk, rate of return, diversification and liquidity of the investments and the ability of the Fund to discharge its existing liabilities, it was resolved that the investment strategy continues to reflect the purposes and circumstances of the Fund and its members. Accordingly, no changes in the investment strategy were required. **INSURANCE COVER:** The trustee(s) reviewed the current life and total and permanent disability insurance coverage on offer to the members and resolved that the current insurance arrangements were appropriate for the Fund. **ALLOCATION OF INCOME:** It was resolved that the income of the Fund would be allocated to the members based on their average daily balance (an alternative allocation basis may be percentage of opening balance). **INVESTMENT ACQUISITIONS:** It was resolved to ratify the investment acquisitions throughout the financial year ended 30 June 2022.

INVESTMENT DISPOSALS: It was resolved to ratify the investment disposals throughout the financial year

ended 30 June 2022.

AUDITORS: It was resolved that

Super Audits

of

Box 3376, RUNDLE MALL, South Australia 5000

act as auditors of the Fund for the next financial year.

TAX AGENTS: It was resolved that

Simmons Livingstone & Associates

act as tax agents of the Fund for the next financial year.

TRUSTEE STATUS: Each of the trustee(s) confirmed that they are qualified to act as trustee(s) of the

Minutes of a meeting of the Director(s)





Fund and that they are not disqualified persons as defined by s 120 of the SISA.

CONTRIBUTIONS RECEIVED: It was resolved that the contributions during the year be allocated to members

on the basis of the schedule provided by the principal Fund employer.

CLOSURE: All resolutions for this meeting were made in accordance with the SISA and

Regulations.

There being no further business the meeting then closed.

Signed as a true record –

Docusigned by:

9C3FC3D9828D4C6...

Graham Thomas Parkinson

Chairperson

Investment Summary Report

As at 30 June 2022



Units	Market Price	Market Value	Average Cost	Accounting Cost	Unrealised Gain/(Loss)	Gain/ (Loss)%	Portfolio Weight%
	4,091.570000	4,091.57	4,091.57	4,091.57			0.54 %
		4,091.57		4,091.57			0.54 %
value) - Unitised							
1.00	1,327.610000	1,327.61	2,095.00	2,095.00	(767.39)	(36.63) %	0.18 %
		1,327.61		2,095.00	(767.39)	(36.63) %	0.18 %
esidential)							
1.00	750,000.000000	750,000.00	540,509.41	540,509.41	209,490.59	38.76 %	99.28 %
		750,000.00		540,509.41	209,490.59	38.76 %	99.28 %
		755,419.18		546,695.98	208,723.20	38.18 %	100.00 %
	value) - Unitised 1.00	4,091.570000 value) - Unitised 1.00 1,327.610000	4,091.570000 4,091.57 value) - Unitised 1.00 1,327.610000 1,327.61 esidential) 1.00 750,000.000000 750,000.00 750,000.00	4,091.570000 4,091.57 4,091.57 4,091.57 4,091.57 value) - Unitised 1.00 1,327.610000 1,327.61 2,095.00 1,327.61 esidential) 1.00 750,000.000000 750,000.00 750,000.00	4,091.570000 4,091.57 4,091.57 4,091.57 4,091.57 4,091.57 value) - Unitised 1.00 1,327.610000 1,327.61 2,095.00 2,095.00 1,327.61 2,095.00 residential) 1.00 750,000.000000 750,000.00 540,509.41 540,509.41 750,000.00 540,509.41	Gain/(Loss) 4,091.570000 4,091.57 4,091.57 4,091.57 value) - Unitised 1.00 1,327.610000 1,327.61 2,095.00 2,095.00 (767.39) Lesidential) 1.00 750,000.000000 750,000.00 540,509.41 540,509.41 209,490.59 750,000.00 540,509.41 209,490.59	A,091.570000

DocuSigned by:

-9C3FC3D9828D4C6...

08/05/2023

JE John 9C3FC3D9828D4C6...

DocuSigned by:

Investment Movement Report

As at 30 June 2022



Investment	Opening B	alance	Additions		Disposals			С		
	Units	Cost	Units	Cost	Units	Cost	Accounting Profit/(Loss)	Units	Cost	Market Value
Bank Accounts										
CBA ***5522										
		2,351.08	37,76	60.25		(36,019.76)			4,091.57	4,091.57
		2,351.08	37,76	60.25		(36,019.76)			4,091.57	4,091.57
Plant and Equipm	nent (at written	down value) - Unitis	ed							
PARKGS1_AIF	RCONDITION -	Air conditioner								
	1.00	2,095.00						1.00	2,095.00	1,327.61
		2,095.00							2,095.00	1,327.61
Real Estate Prope	erties (Austral	ian - Residential)								
U3376BOWEN	I - Unit 3, 376 B	owen Terrace, New F	arm							
	1.00	539,849.41	66	80.00				1.00	540,509.41	750,000.00
		539,849.41	66	60.00					540,509.41	750,000.00
		544,295.49	38,42	0.05		(36,019.76)			546,695.98	755,419.18

G & J Parkinson Super Fund Investment Performance



As at 30 June 2022

Investment	Opening Value	Purchases / Additions	Sales / Reductions	Closing Value	Realised Market Gain	Unrealised Market Gain	Net Income	Income and Market Gain	Return %
Bank Accounts									
CBA ***5522	2,351.08	0.00	0.00	4,091.57	0.00	0.00	0.00	0.00	0.00 %
	2,351.08	0.00	0.00	4,091.57	0.00	0.00	0.00	0.00	0.00 %
Plant and Equipment (at written down	n value) - Unitised								
PARKGS1_ Air conditioner	1,659.51	0.00	0.00	1,327.61	0.00	(331.90)	(331.90)	(663.80)	(40.00) %
	1,659.51	0.00	0.00	1,327.61	0.00	(331.90)	(331.90)	(663.80)	(40.00) %
Real Estate Properties (Australian -	Residential)								
U3376BOW Unit 3, 376 Bowen Terrace, New Farm	643,340.49	660.00	0.00	750,000.00	0.00	105,999.51	879.55	106,879.06	16.60 %
	643,340.49	660.00	0.00	750,000.00	0.00	105,999.51	879.55	106,879.06	16.60 %
	647,351.08	660.00	0.00	755,419.18	0.00	105,667.61	547.65	106,215.26	16.39 %

08/05/2023