

Lead Schedule

2022 Financial Year

Code	Workpaper	CY Balance	LY Balance	Change	Status
23800	Distributions Received	(\$12.42)	(\$12.96)	(4.17)%	Completed
23900	Dividends Received	(\$1,469.76)	(\$961.72)	52.83%	Completed
24200	Contributions	(\$4,985.52)	(\$4,929.31)	1.14%	Completed
24700	Changes in Market Values of Investments	\$28,299.67	(\$31,547.01)	(189.71)%	Completed
25000	Interest Received	(\$24.59)	(\$55.93)	(56.03)%	Completed
28500	Transfers In		(\$315.34)	100%	Completed
30100	Accountancy Fees	\$725.00	\$720.00	0.69%	Completed
30400	ATO Supervisory Levy	\$777.00		100%	Completed
30700	Auditor's Remuneration	\$550.00	\$450.00	22.22%	Completed
30800	ASIC Fees	\$56.00	\$55.00	1.82%	Completed
48500	Income Tax Expense	(\$2,343.25)	\$3,053.65	(176.74)%	Completed
49000	Profit/Loss Allocation Account	(\$21,572.13)	\$33,543.62	(164.31)%	Completed
50000	Members	(\$129,349.09)	(\$150,921.22)	(14.29)%	Completed
60400	Bank Accounts	\$41,263.62	\$51,030.10	(19.14)%	Completed
61800	Distributions Receivable	\$3.60	\$2.76	30.43%	Completed
68000	Sundry Debtors	\$300.00	\$500.00	(40)%	Completed
72300	Derivatives (Options, Hybrids, Future Contracts)	\$337.50		100%	Completed

Code	Workpaper	CY Balance	LY Balance	Change	Status
74200	Loans to Associated Entities (In house loans)		\$38,000.00	100%	Completed
77600	Shares in Listed Companies (Australian)	\$79,353.45	\$62,800.53	26.36%	Completed
78000	Stapled Securities	\$619.48	\$779.28	(20.51)%	Completed
78200	Units in Listed Unit Trusts (Australian)	\$2,230.00		100%	Completed
85000	Income Tax Payable /Refundable	\$2,331.41	(\$757.31)	(407.85)%	Completed
86000	PAYG Payable	(\$997.67)	(\$1,688.00)	(40.9)%	Completed
88000	Sundry Creditors		(\$1,170.00)	100%	Completed
89000	Deferred Tax Liability/Asset	\$3,907.70	\$1,423.86	174.44%	Completed
А	Financial Statements				Completed
В	Permanent Documents				Completed
С	Other Documents				Completed
D	Pension Documentation				Completed
E	Estate Planning				Completed

23800 - Distributions Received

2022 Financial Year

Preparer Desiree Y	'utuc	Reviewer Steven Lee	Status	Status Completed				
Account Code	Description		CY Balance	LY Balance	Change			
LLC.AXW	Lendlease Group		(\$12.42)	(\$12.96)	(4.17)%			
		TOTAL	CY Balance	LY Balance				
			(\$12.42)	(\$12.96)				

Supporting Documents

- O Distribution Reconciliation Report Report
- LLC_Issuer_Annual_Tax_Statement_2022_09_21.pdf [LLC.AXW]

Standard Checklist

- ☐ Attach a copy of all Tax Statements
- ☐ Attach a copy of Distribution Reconciliation Report
- ☐ Ensure all Distributions have been reviewed on <u>Distribution Tax Automation</u>

SMART FAMILY SUPER FUND

Distribution Reconciliation Report

For The Period 01 July 2021 - 30 June 2022

		Non	Primary Produ	ction Income (A) * ₁		Distribut	ed Capital Gains	(B) * ₂		Foreign In	come* ₃		Non-Assessa	ble	
Date	Payment Received	Franked	Unfranked	Interest/ Other	Franking Credits		Rate * 5	CGT Concession	Indexed	Other	Foreign Income	Foreign Credits	Tax Exempt	Tax Free	Tax Deferred / AMIT [*] 6	Taxable Income
Stapled Secur	ities															
LLC.AX Lend	ease Group															
15/09/2021	8.16						S								0.00	
16/03/2022	0.66						S								0.00	
30/06/2022	0.00	0.00	5.40	3.28	0.00	0.78	1	0.78	0.00	0.00	1.63	0.17	0.00	0.00	0.55	11.26
30/06/2022	3.60						s								0.00	
	12.42	0.00	5.40	3.28	0.00	0.78		0.78	0.00	0.00	1.63	0.17	0.00	0.00	0.55	11.26
Net Ca	ash Distribution:	12.42														
_	12.42	0.00	5.40	3.28	0.00	0.78		0.78	0.00	0.00	1.63	0.17	0.00	0.00	0.55	11.26

SMART FAMILY SUPER FUND

Distribution Reconciliation Report

For The Period 01 July 2021 - 30 June 2022

		Non	Primary Produ	ction Income (A) * ₁		Distribute	ed Capital Gains	(B) * ₂		Foreign In	come* ₃		Non-Assessable		
Date	Payment Received	Franked	Unfranked	Interest/ Other	Franking Credits	Discounted (After Discount)	Rate * 5	CGT Concession	Indexed	Other	Foreign Income	Foreign Credits	Tax Exempt	Tax Free	Tax Deferred / AMIT* ₆	Taxable Income
TOTAL	12.42	0.00	5.40	3.28	0.00	0.78		0.78	0.00	0.00	1.63	0.17	0.00	0.00	0.55	11.26

Total Distributed Gains

Discount Rate	Discounted	Gross
Superfund 1/3	0.00	0.00
Individual 50%(I)	0.78	1.56
Total	0.78	1.56

^{* 1} Summary of Non Primary Production Income (A)

Tax Label	Franked	Unfranked	Interest/Other	Less Other Deduction	Income Before Credits * 7	Franking Credits	Total Including Credits
11M Gross trust distributions	0.00	5.40	3.28	0.00	8.68	0.00	8.68

^{* 2} Forms part of the Net Capital Gains calculation for Tax Label 11A.

Taxable Income in the SMSF Annual Return will be different due to application of Capital Losses in Net Capital Gain calculation and application of different discount method.

^{*&}lt;sub>3</sub> Forms part of the Foreign Credits calculation for Tax Label 11D, D1, 13C1.

^{* 4} Taxable Income is designed to match Tax Statement provided by Fund Manager.

^{* 5} This is the discount rate selected for the transaction. "S" being Super Funds at 1/3 and "I" being Individual at 50%.

^{*6} AMIT cost base net increase is reflected as negative amount i.e. negative tax deferred and AMIT cost base net decrease is reflected as positive amount i.e. positive tax deferred.

^{*&}lt;sub>7</sub> Sum of Income Before Credits reconciles with Taxable Trust Distributions in Statement of Taxable Income.

Variance between Payment Received and Net Cash Distribution.



Lendlease Corporation Limited ABN 32 000 226 228 and

Lendlease Responsible Entity Limited ABN 72 122 883 185 AFS Licence 308983 as responsible entity for Lendlease Trust ABN 39 944 184 773 ARSN 128 052 595

001832 005 LLC

ARISTA SUPER FUND PTY LTD

<SMART FAMILY SUPER FUND A/C>
UNIT 310 9D TERRY RD

ROUSE HILL NSW 2155

Update your information:

www.investorcentre.com/au/contact

 \searrow

By Mail:

Computershare Investor Services Pty Limited GPO Box 2975 Melbourne VIC 3001 Australia

Enquiries:

(within Australia) 1800 230 300 (international) +61 (03) 9946 4460 lendlease@computershare.com.au

Holder Number: HIN WITHHELD
Statement Date 21 September 2022
TFN/ABN Status Quoted

Lendlease Group Annual Tax Statement For The Year Ended 30 June 2022

This statement has been prepared to assist with the completion of the 2022 Australian Income Tax Return for Individuals. This statement should be read together with the Lendlease Group Tax Return Guide 2022, a copy of which is available on the Lendlease website. This statement should not be read as giving taxation advice. Investors should consult with their professional advisors on all tax related issues.

For Australian taxation purposes, Lendlease Trust is an attribution managed investment trust (AMIT) for the year ended 30 June 2022. This statement is an AMIT member annual statement (AMMA statement), which sets out distributions recognised on an 'attribution' basis. Lendlease Corporation Limited dividends are recognised on a 'payment' basis. As a result, the details set out in this statement include the following dividends and distributions:

- Lendlease Corporation dividend paid on 15 September 2021;
- Lendlease Trust distribution for the six months ended 31 December 2021, paid on 16 March 2022;
- Lendlease Trust distribution for the six months ended 30 June 2022, paid on 21 September 2022.

No dividend was paid by Lendlease Corporation Limited in March 2022. The March 2022 payment was made up entirely of a distribution from Lendlease Trust.

Lendlease Corporation Limited Dividends

	Amount	Tax Return Label
Dividend Income		
Franked dividends	\$0.00	11T
Franking credits	\$0.00	11U
Unfranked dividends ¹	\$5.40	11S
TFN amount withheld ²	\$0.00	11V
Non-resident withholding tax	\$0.00	

Landlessa Trust Distributions

	Amount	Tax Return Label (Supplementary Section)
Non primary production income	\$3.27	13U
Foreign source income	\$1.80	20E & 20M
Total current year capital gains ³	\$1.56	18H
Net capital gains ⁴	\$0.78	18A
AMIT cost base net amount - increase ⁵	\$0.00	
AMIT cost base net amount - decrease ⁶	\$0.55	
Non-assessable amounts ⁷	\$1.17	
Foreign income tax offset	\$0.17	200
TFN amount withheld ²	\$0.00	13R
Non-resident interest withholding tax ⁸	\$0.00	
Non-resident MIT fund payment withholding tax ⁹	\$0.00	
Capital gains tax information – additional information for item 18		
Capital gains – discount method	\$1.56	(grossed up amount)
Capital gains – indexation method	\$0.00	
Capital gains – other	\$0.00	
Total current year capital gains ¹⁰	\$1.56	





Notes to the Lendlease Group Annual Tax Statement

- 1. The whole of the unfranked dividend has been declared to be conduit foreign income.
- 2. For Australian residents, withholding tax has been deducted from your Lendlease Group dividends and distributions at the highest marginal tax rate (including Medicare levy) because you have not provided a tax file number (TFN) (or where relevant Australian Business Number (ABN)) or claimed an exemption.
- 3. Total capital gain distributions for the year ended 30 June 2022 from Lendease Trust, prior to the application of the CGT discount (if any).
- 4. The net capital gain is calculated using the 50% discount method (where available) and assumes you have no capital losses.
- 5. The AMIT cost base net amount increase for the year ended 30 June 2022 increases your CGT cost base in the Lendlease Trust units.
- 6. The AMIT cost base net amount decrease for the year ended 30 June 2022 reduces your CGT cost base in the Lendlease Trust units.
- 7. Non-assessable amounts are not included in your tax return and are not used to adjust the CGT cost base of your securities.
- 8. For non-residents, 10% interest withholding tax has been deducted from that portion of the Lendlease Trust distribution referable to Australian interest income.
- 9. For non-residents, managed investment trust (MIT) non-resident withholding tax has been deducted from that portion of the Lendlease Trust distribution that is a 'Fund Payment' pursuant to Subdivisions 12-H and 12A-B of the Taxation Administration Act 1953 which relates to the income year of Lendlease Trust ended 30 June 2022. MIT non-resident withholding tax is generally deducted at either 15% or 30%, depending on the country recorded as your address. Distributions which are attributable to a fund payment from a clean building managed investment trust are subject to MIT non-resident withholding tax at either 10% or 30% depending on the country recorded as your address.
- 10. Details of the 2022 LLT capital gains in relation to Taxable Australian Property (TAP) is available within the Investor Centre on Lendlease's website (www.lendlease.com).

23900 - Dividends Received

2022 Financial Year

Preparer Desiree Yu	ttuc Reviewer Steven Lee	Status	s Completed	
Account Code	Description	CY Balance	LY Balance	Change
ANZ.AX	Australia And New Zealand Banking Group Limited	(\$350.00)	(\$300.00)	16.67%
СРН.АХ	Creso Pharma Limited			0%
DUN.AX	Dundas Minerals Limited			0%
GEM.AX	G8 Education Limited		(\$95.58)	100%
NEC.AX	Nine Entertainment Co. Holdings Limited	(\$436.00)	(\$146.16)	198.3%
RWC.AX	Reliance Worldwide Corporation Limited	(\$66.43)	(\$65.00)	2.2%
S32.AX	South32 Limited	(\$194.13)	(\$31.78)	510.86%
SIG.AX	Sigma Healthcare Limited	(\$100.00)		100%
TLS.AX	Telstra Corporation Limited.	(\$323.20)	(\$323.20)	0%
	TOTAL	CY Balance	LY Balance	
		(\$1,469.76)	(\$961.72)	

Supporting Documents

- O Investment Income Comparison Report (Report)
- O Dividend Reconciliation Report Report

Standard Checklist

- ☐ Attach copies of all dividend statements
- ☐ Attach copy of Dividend Reconciliation Report
- ☐ Attach copy of Investment Income Comparison Report

SMART FAMILY SUPER FUND Dividend Reconciliation Report

For The Period 01 July 2021 - 30 June 2022

	_	Αι	ustralian Income			Foreign Income		Withh	eld	
Date	Net Payment Received	Unfranked	Franked	Franking Credits	Foreign Income	Foreign Credits	NZ Credits	TFN Withheld	Non-Resident	LIC Deduction
Shares in Listed Comp	anies (Australian)									
ANZ.AX Australia And	New Zealand Banking Group Lin	nited								
01/07/2021	350.00	0.00	350.00	150.00						
	350.00	0.00	350.00	150.00						
CPH.AX Creso Pharma	a Limited									
01/11/2021	0.00	0.00								
	0.00	0.00								
DUN.AX Dundas Miner	rals Limited									
18/02/2022	0.00	0.00								
	0.00	0.00								
NEC.AX Nine Entertain	nment Co. Holdings Limited									
20/10/2021	114.84	0.00	114.84	49.22						
21/04/2022	321.16	0.00	321.16	137.64						
	436.00	0.00	436.00	186.86						
RWC.AX Reliance Wor	ldwide Corporation Limited									
08/10/2021	35.00	28.00	7.00	3.00						
08/04/2022	31.43	25.14	6.29	2.70						
03/03/2023 16:33:43	8									

SMART FAMILY SUPER FUND Dividend Reconciliation Report

For The Period 01 July 2021 - 30 June 2022

	_	A	ustralian Income			Foreign Income		Withh	eld	
Date	Net Payment Received	Unfranked	Franked	Franking Credits	Foreign Income	Foreign Credits	NZ Credits	TFN Withheld	Non-Resident	LIC Deduction
	66.43	53.14	13.29	5.70						
S32.AX South32 Lim	nited									
07/10/2021	74.64	0.00	74.64	31.99						
07/04/2022	119.49	0.00	119.49	51.21						
	194.13	0.00	194.13	83.20						
SIG.AX Sigma Healt	thcare Limited									
22/04/2022	100.00	0.00	100.00	42.86						
	100.00	0.00	100.00	42.86						
TLS.AX Telstra Corp	poration Limited.									
23/09/2021	161.60	0.00	161.60	69.26						
01/04/2022	161.60	0.00	161.60	69.26						
	323.20	0.00	323.20	138.52						
	1,469.76	53.14	1,416.62	607.14						

SMART FAMILY SUPER FUND

Dividend Reconciliation Report

For The Period 01 July 2021 - 30 June 2022

	_	Aı	ustralian Income			Foreign Income		Withheld		
Date	Net Payment Received	Unfranked	Franked	Franking Credits	Foreign Income	Foreign Credits	NZ Credits	TFN Withheld	Non-Resident	LIC Deduction
TOTAL	1,469.76	53.14	1,416.62	607.14						

Tax Return Reconciliation

	Totals	Tax Return Label
Unfranked	53.14	J
Franked Dividends	1,416.62	K
Franking Credits	607.14	L

SMART FAMILY SUPER FUND Investment Income Comparison Report

As at 30 June 2022

			Ledger Data					ASX & UL	JT Data		
Investment		Transaction Date	Income Amount	Franking Credit	Date Payable	e Ex Div/Dist Date	Units On Hand	45 Day Qualified	Amount per share/unit	Estimated Income	Estimated Franking*
Reconciled											
Shares in Liste	d Companies (Australian)										
ANZ.AX	Australia And New Zealand Banking Group Limited	01/07/2021	350.00	150.00	01/07/2021	10/05/2021	500.00	500.00	0.7000	350.00	150.00
NEC.AX	Nine Entertainment Co. Holdings Limited	20/10/2021	114.84	49.22	20/10/2021	09/09/2021	2,088.00	2,088.00	0.0550	114.84	49.22
NEC.AX	Nine Entertainment Co. Holdings Limited	21/04/2022	321.16	137.64	21/04/2022	03/03/2022	4,588.00	4,588.00	0.0700	321.16	137.64
RWC.AX	Reliance Worldwide Corporation Limited	08/10/2021	35.00	3.00	08/10/2021	09/09/2021	500.00	500.00	0.0700	35.00	3.00
RWC.AX	Reliance Worldwide Corporation Limited	08/04/2022	31.43	2.70	08/04/2022	10/03/2022	500.00	500.00	0.0628	31.42	2.69
S32.AX	South32 Limited	07/10/2021	74.64	31.99	07/10/2021	09/09/2021	1,000.00	1,000.00	0.0746	74.64	31.99
S32.AX	South32 Limited	07/04/2022	119.49	51.21	07/04/2022	10/03/2022	1,000.00	1,000.00	0.1195	119.49	51.21
SIG.AX	Sigma Healthcare Limited	22/04/2022	100.00	42.86	22/04/2022	04/04/2022	10,000.00	10,000.00	0.0100	100.00	42.86
TLS.AX	Telstra Corporation Limited.	23/09/2021	161.60	69.26	23/09/2021	25/08/2021	2,020.00	2,020.00	0.0800	161.60	69.26
TLS.AX	Telstra Corporation Limited.	01/04/2022	161.60	69.26	01/04/2022	02/03/2022	2,020.00	2,020.00	0.0800	161.60	69.26
		_	1,469.76	607.14					1.3220	1,469.75	607.13
Unreconciled											
Stapled Securit	ties										
LLC.AX**	Lendlease Group	15/09/2021	8.16		15/09/2021	20/08/2021	68.00	68.00	0.1200	8.16	0.00
LLC.AX**	Lendlease Group	16/03/2022	0.66		16/03/2022	25/02/2022	68.00	68.00	0.0500	3.40	0.00
LLC.AX**	Lendlease Group	30/06/2022	3.60	0.00							
		_	12.42	0.00					0.1700	11.56	0.00

1.4920 1,481.31 607.13
1.4920 1,481.31 6

^{*}Franking credit is estimated using 45 day qualified units. The estimation might not be accurate for preference shares and hedging arrangements.

^{**}For stapled securities, income may be unreconciled due to ASX data including dividend and distribution components that are recognised in different financial years.

24200 - Contributions

2022 Financial Year

Preparer Desiree Yu	tuc Reviewer Steven Lee	Status		
Account Code	Description	CY Balance	LY Balance	Change
PHIFRA00001A	(Contributions) Phillips, Francis - Accumulation (Accumulation)	(\$4,985.52)	(\$4,929.31)	1.14%
	TOTAL	CY Balance	LY Balance	
		(\$4,985.52)	(\$4,929.31)	

Supporting Documents

- O Contributions Breakdown Report Report
- O SuperStream Contribution Data Report (Report)
- ATO remittance advice.pdf PHIFRA00001A

Standard Checklist

- ☐ Attach copies of S290-170 notices (if necessary)
- ☐ Attach copy of Contributions Breakdown Report
- ☐ Attach SuperStream Contribution Data Report
- ☐ Check Fund is registered for SuperStream (if necessary)
- ☐ Ensure all Contributions have been allocated from Bank Accounts
- ☐ Ensure Work Test is satisfied if members are over 65

SMART FAMILY SUPER FUND

Contributions Breakdown Report

For The Period 01 July 2021 - 30 June 2022

Summary

Member	D.O.B	Age (at 30/06/2021)	Total Super Balance (at 30/06/2021) *1	Concessional	Non-Concessional	Other	Reserves	Total
Phillips, Francis	Provided	56	150,921.22	4,985.52	0.00	0.00	0.00	4,985.52
All Members			_	4,985.52	0.00	0.00	0.00	4,985.52

^{*1} TSB can include information external to current fund's transaction records. The amount is per individual across all funds.

Contribution Caps

Member	Contribution Type	Contributions	Сар	Current Position
Phillips, Francis	Concessional	4,985.52	87,927.95	82,942.43 Below Cap
	(5 year carry forward cap available)			
	Non-Concessional	0.00	110,000.00	110,000.00 Below Cap
	COVID-19 Re-contribution	0.00	10,000.00	10,000.00 Below Cap

Carry Forward Unused Concessional Contribution Cap

Member	2017	2018	2019	2020	2021	2022	Current Position
Phillips, Francis							
Concessional Contribution Cap	35,000.00	25,000.00	25,000.00	25,000.00	25,000.00	27,500.00	
Concessional Contribution	6,461.08	5,821.36	3,325.24	6,317.50	4,929.31	4,985.52	
Unused Concessional Contribution	0.00	0.00	21,674.76	18,682.50	20,070.69	22,514.48	
Cumulative Carry Forward Unused	N/A	N/A	0.00	21,674.76	40,357.26	60,427.95	
Maximum Cap Available	35,000.00	25,000.00	25,000.00	46,674.76	65,357.26	87,927.95	82,942.43 Below Cap
Total Super Balance	0.00	108,871.37	136,887.97	136,425.91	117,377.60	150,921.22	

NCC Bring Forward Caps

Member	Bring Forward Cap	2019	2020	2021	2022	Total Current Position
Phillips, Francis	N/A	0.00	0.00	0.00	0.00	N/A Bring Forward Not Triggered

Phillips, Francis

			Ledger [Data				SuperStrea	am Data		
Date	Transaction Description	Contribution Type	Concessional	Non- Concession	Other	Reserves	Contribution	Employer	Concessional	Non- Concess	Other
12/10/2021	Direct Credit 361578 QUICKSUPER	Employer	1,748.95				Employer	AZTRO PTY LIMITED	1,748.95		
18/12/2021	Direct Credit 012721 ATO ATO0070000156501 23	Employer	119.97								
20/01/2022	Direct Credit 012721 ATO ATO0040000157139 55	Employer	411.99								
01/02/2022	Direct Credit 012721 ATO ATO0020000161832 18	Employer	102.99								
17/02/2022	Direct Credit 012721 ATO ATO0030000160911 82	Employer	181.77								
27/02/2022	Direct Credit 012721 ATO ATO0010000164358 83	Employer	58.60								
17/03/2022	Direct Credit 012721 ATO ATO0030000161503 65	Employer	175.79								
27/03/2022	Direct Credit 012721 ATO ATO0020000163051 20	Employer	58.60								
14/04/2022	Direct Credit 012721 ATO ATO0040000159013 98	Employer	348.18								
01/05/2022	Direct Credit 012721 ATO ATO0070000159206 98	Employer	454.19								
19/05/2022	Direct Credit 012721 ATO ATO0011000158131 88	Employer	681.29								
29/05/2022	Direct Credit 012721	Employer	201.34								

03/03/2023 16:33:57

ATO0010000166671

Employer

16/06/2022 Direct Credit 012721

ATO

ATO0040000160743

4,985.52 0.00 0.00 0.00

441.86

1,748.95 0.00 0.00

Total for All Members

Total - Phillips, Francis

SMART FAMILY SUPER FUND

SuperStream Contribution Data Report

For The Period 01 July 2021 - 30 June 2022

Transaction	1						Other Family &		
Date	Reference	Employer Org	Pay Period	Employer	Personal - NCC	Spouse & Child	Friends	Any Other	Total
Phillips, Fra	ncis								
12/10/2021	QUICKSPR3063018979	AZTRO PTY LIMITED	01/10/2020 - 31/12/2020	1,748.95	0.00	0.00	0.00	0.00	1,748.95
				1,748.95	0.00	0.00	0.00	0.00	1,748.95
				1,748.95	0.00	0.00	0.00	0.00	1,748.95

*Data last updated: 17/03/2022





THE TRUSTEE FOR SMART FAMILY SUPER FUND
19 YARRANDALE ST
STANHOPE GARDENS NSW 2768

Our reference: 7126011922416

Phone: 13 10 20

ABN: 43 737 066 533

20 December 2021

Superannuation remittance advice

To whom it may concern

An amount of \$119.97 has been forwarded to you from the super guarantee account for THE TRUSTEE FOR SMART FAMILY SUPER FUND as per the enclosed remittance advice.

More information about the remittance process is provided on the back of this page, but if you have any questions please phone **13 10 20** between 8.00am and 6.00pm, Monday to Friday.

Yours faithfully

Grant Brodie
Deputy Commissioner of Taxation

E00000-S00000-F00000 71879.119406-09-2019

Reading your remittance advice

This remittance advice provides details of super guarantee payments credited to you for one or more of your members.

Payment for and account details

These details are provided so you can reconcile each payment with the correct member account.

Where you have made a claim for payment, the member and account details will match those you reported to us as part of your claim.

Remittance reference number

This is a unique identifier we assign to the remittance of a member's super guarantee payment.

It is important to note this number as it needs to be quoted if you are not accepting a particular payment on this remittance.

Payment

This is the total amount of super guarantee being credited for a member.

What should you do if you will not be accepting one or more payments on the remittance? You will need to complete a *Superannuation payment variation advice* (NAT 8451) statement and lodge it and your repayment with us on or before **25 January 2022**.

The Completing the Superannuation payment variation advice (NAT 8450) statement instructions will help you fill out this form.

Your repayment can be sent electronically to us by BPAY® or direct credit, or by cheque enclosed with the completed form.

If you are paying by cheque, please refer to the 'How to pay' information on the *Superannuation payment variation advice* (NAT 8451) statement. This will help you to complete the repayment details.

HOW TO PAY

Your payment reference number (PRN) is:

BPAY®



Biller code: 75556

Ref:

Telephone & Internet Banking – BPAY®

Contact your bank or financial institution to make this payment from your cheque, savings, debit or credit card account.

More info: www.bpay.com.au

CREDIT OR DEBIT CARD

Pay online with your credit or debit card at www.governmenteasypay.gov.au/PayATO

To pay by phone, call the Government EasyPay service on **1300 898 089**. A card payment fee applies.

OTHER PAYMENT OPTIONS

For other payment options, visit www.ato.gov.au/paymentoptions

Superannuation remittance advice

Provider: THE TRUSTEE FOR SMART FAMILY SUPER FUND

Tax file number: 987 590 637
Remittance type: Super guarantee

Payment for	Account/Other ID	TFN	Date of birth	Remittance reference number	Financial year	Payment
Francis Phillips	SMSF11676709979 9	413 243 163	28/5/1965	7027367975163	2021	\$119.97

	Description	Processed date	Credit
Payment details	Super guarantee remittance	17 December 2021	\$119.97 CR
		Total payment amount	\$119.97 CR

E00000-S00000-F00000 3 of 4

E00000-S00000-F00000 4 of 4



ե<u>վիրկիկիկիսուկիիսիրկիրկիիիիի</u>

THE TRUSTEE FOR SMART FAMILY SUPER FUND
19 YARRANDALE ST
STANHOPE GARDENS NSW 2768

Our reference: 7126576420939

Phone: 13 10 20

ABN: 43 737 066 533

20 January 2022

Superannuation remittance advice

To whom it may concern

An amount of \$411.99 has been forwarded to you from the super guarantee account for THE TRUSTEE FOR SMART FAMILY SUPER FUND as per the enclosed remittance advice.

More information about the remittance process is provided on the back of this page, but if you have any questions please phone **13 10 20** between 8.00am and 6.00pm, Monday to Friday.

Yours faithfully

Grant Brodie
Deputy Commissioner of Taxation

E00000-S00000-F00000 71879.119406-09-2019

Reading your remittance advice

This remittance advice provides details of super guarantee payments credited to you for one or more of your members.

Payment for and account details

These details are provided so you can reconcile each payment with the correct member account.

Where you have made a claim for payment, the member and account details will match those you reported to us as part of your claim.

Remittance reference number

This is a unique identifier we assign to the remittance of a member's super guarantee payment.

It is important to note this number as it needs to be quoted if you are not accepting a particular payment on this remittance.

Payment

This is the total amount of super guarantee being credited for a member.

What should you do if you will not be accepting one or more payments on the remittance? You will need to complete a *Superannuation payment variation advice* (NAT 8451) statement and lodge it and your repayment with us on or before **25 February 2022**.

The Completing the Superannuation payment variation advice (NAT 8450) statement instructions will help you fill out this form.

Your repayment can be sent electronically to us by BPAY® or direct credit, or by cheque enclosed with the completed form.

If you are paying by cheque, please refer to the 'How to pay' information on the *Superannuation payment variation advice* (NAT 8451) statement. This will help you to complete the repayment details.

HOW TO PAY

Your payment reference number (PRN) is:

BPAY®



Biller code: 75556

Ref:

Telephone & Internet Banking – BPAY®

Contact your bank or financial institution to make this payment from your cheque, savings, debit or credit card account.

More info: www.bpay.com.au

CREDIT OR DEBIT CARD

Pay online with your credit or debit card at www.governmenteasypay.gov.au/PayATO

To pay by phone, call the Government EasyPay service on 1300 898 089.

A card payment fee applies.

OTHER PAYMENT OPTIONS

For other payment options, visit www.ato.gov.au/paymentoptions

Superannuation remittance advice

Provider: THE TRUSTEE FOR SMART FAMILY SUPER FUND

Tax file number: 987 590 637
Remittance type: Super guarantee

Payment for	Account/Other ID	TFN	Date of birth	Remittance reference number	Financial year	Payment
Francis Phillips	SMSF11676709979 9	413 243 163	28/5/1965	7027439051337	2021	\$411.99

	Description	Processed date	Credit
Payment details	Super guarantee remittance	19 January 2022	\$411.99 CR
		Total payment amount	\$411.99 CR

E00000-S00000-F00000 3 of 4

E00000-S00000-F00000 4 of 4



ել||_ՄՍՍԱ||Միլլե||Մ||_Մ||Ե||Մ||Ս||_Մ||Ե|||--Ե||-Ել|ՄԱ

THE TRUSTEE FOR SMART FAMILY SUPER FUND UNIT 310 9D TERRY RD ROUSE HILL NSW 2155

Our reference: 7126791140869

Phone: 13 10 20

ABN: 43 737 066 533

1 February 2022

Superannuation remittance advice

To whom it may concern

An amount of \$102.99 has been forwarded to you from the super guarantee account for THE TRUSTEE FOR SMART FAMILY SUPER FUND as per the enclosed remittance advice.

More information about the remittance process is provided on the back of this page, but if you have any questions please phone **13 10 20** between 8.00am and 6.00pm, Monday to Friday.

Yours faithfully

Grant Brodie
Deputy Commissioner of Taxation

E00000-S00000-F00000 71879.119406-09-2019

Reading your remittance advice

This remittance advice provides details of super guarantee payments credited to you for one or more of your members.

Payment for and account details

These details are provided so you can reconcile each payment with the correct member account.

Where you have made a claim for payment, the member and account details will match those you reported to us as part of your claim.

Remittance reference number

This is a unique identifier we assign to the remittance of a member's super guarantee payment.

It is important to note this number as it needs to be quoted if you are not accepting a particular payment on this remittance.

Payment

This is the total amount of super guarantee being credited for a member.

What should you do if you will not be accepting one or more payments on the remittance? You will need to complete a *Superannuation payment variation advice* (NAT 8451) statement and lodge it and your repayment with us on or before **8 March 2022**.

The Completing the Superannuation payment variation advice (NAT 8450) statement instructions will help you fill out this form.

Your repayment can be sent electronically to us by BPAY® or direct credit, or by cheque enclosed with the completed form.

If you are paying by cheque, please refer to the 'How to pay' information on the *Superannuation payment variation advice* (NAT 8451) statement. This will help you to complete the repayment details.

HOW TO PAY

Your payment reference number (PRN) is:

BPAY®



Biller code: 75556

Ref:

Telephone & Internet Banking – BPAY®

Contact your bank or financial institution to make this payment from your cheque, savings, debit or credit card account.

More info: www.bpay.com.au

CREDIT OR DEBIT CARD

Pay online with your credit or debit card at www.governmenteasypay.gov.au/PayATO

To pay by phone, call the Government EasyPay service on 1300 898 089.

A card payment fee applies.

OTHER PAYMENT OPTIONS

For other payment options, visit www.ato.gov.au/paymentoptions

Superannuation remittance advice

Provider: THE TRUSTEE FOR SMART FAMILY SUPER FUND

Tax file number: 987 590 637
Remittance type: Super guarantee

Payment for	Account/Other ID	TFN	Date of birth	Remittance reference number	Financial year	Payment
Francis Phillips	SMSF11676709979 9	413 243 163	28/5/1965	7027463961326	2021	\$102.99

	Description	Processed date	Credit
Payment details	Super guarantee remittance	31 January 2022	\$102.99 CR
		Total payment amount	\$102.99 CR

E00000-S00000-F00000 3 of 4

E00000-S00000-F00000 4 of 4



ել||_Մասը||Կոլե|_ՄԿիլը||ե||կիլը|_Մ

THE TRUSTEE FOR SMART FAMILY SUPER FUND UNIT 310 9D TERRY RD ROUSE HILL NSW 2155 Our reference: 7127193726964

Phone: 13 10 20

ABN: 43 737 066 533

17 February 2022

Superannuation remittance advice

To whom it may concern

An amount of \$181.77 has been forwarded to you from the super guarantee account for THE TRUSTEE FOR SMART FAMILY SUPER FUND as per the enclosed remittance advice.

More information about the remittance process is provided on the back of this page, but if you have any questions please phone **13 10 20** between 8.00am and 6.00pm, Monday to Friday.

Yours faithfully

Grant Brodie
Deputy Commissioner of Taxation

E00000-S00000-F00000 71879.119406-09-2019

Reading your remittance advice

This remittance advice provides details of super guarantee payments credited to you for one or more of your members.

Payment for and account details

These details are provided so you can reconcile each payment with the correct member account.

Where you have made a claim for payment, the member and account details will match those you reported to us as part of your claim.

Remittance reference number

This is a unique identifier we assign to the remittance of a member's super guarantee payment.

It is important to note this number as it needs to be quoted if you are not accepting a particular payment on this remittance.

Payment

This is the total amount of super guarantee being credited for a member.

What should you do if you will not be accepting one or more payments on the remittance? You will need to complete a *Superannuation payment variation advice* (NAT 8451) statement and lodge it and your repayment with us on or before **25 March 2022**.

The Completing the Superannuation payment variation advice (NAT 8450) statement instructions will help you fill out this form.

Your repayment can be sent electronically to us by BPAY® or direct credit, or by cheque enclosed with the completed form.

If you are paying by cheque, please refer to the 'How to pay' information on the *Superannuation payment variation advice* (NAT 8451) statement. This will help you to complete the repayment details.

HOW TO PAY

Your payment reference number (PRN) is:

BPAY®



Biller code: 75556

Ref:

Telephone & Internet Banking – BPAY®

Contact your bank or financial institution to make this payment from your cheque, savings, debit or credit card account.

More info: www.bpay.com.au

CREDIT OR DEBIT CARD

Pay online with your credit or debit card at www.governmenteasypay.gov.au/PayATO

To pay by phone, call the Government EasyPay service on 1300 898 089.

A card payment fee applies.

OTHER PAYMENT OPTIONS

For other payment options, visit www.ato.gov.au/paymentoptions

Superannuation remittance advice

Provider: THE TRUSTEE FOR SMART FAMILY SUPER FUND

Tax file number: 987 590 637
Remittance type: Super guarantee

Payment for	Account/Other ID	TFN	Date of birth	Remittance reference number	Financial year	Payment
Francis Phillips	SMSF11676709979 9	413 243 163	28/5/1965	7027516532978	2021	\$113.70
Francis Phillips	SMSF11676709979 9		28/5/1965	7027516532982	2021	\$68.07
	De	escription		Processed date	•	Credit
Payment details	Super guarantee remit	tance		16 February	2022	\$181.77 CR

Total payment amount

\$181.77 CR

E00000-S00000-F00000 3 of 4

E00000-S00000-F00000 4 of 4



ել||_ՄՈՍլ||Մլլլե||Մ||_ՄՈՍ||-|||ՄՄ|Մ|Մ||Մ|---Մլլ|--||||Մ

THE TRUSTEE FOR SMART FAMILY SUPER FUND UNIT 310 9D TERRY RD ROUSE HILL NSW 2155 Our reference: 7127409271347

Phone: 13 10 20

ABN: 43 737 066 533

28 February 2022

Superannuation remittance advice

To whom it may concern

An amount of \$58.60 has been forwarded to you from the super guarantee account for THE TRUSTEE FOR SMART FAMILY SUPER FUND as per the enclosed remittance advice.

More information about the remittance process is provided on the back of this page, but if you have any questions please phone **13 10 20** between 8.00am and 6.00pm, Monday to Friday.

Yours faithfully

Grant Brodie
Deputy Commissioner of Taxation

E00000-S00000-F00000 71879.119406-09-2019

This remittance advice provides details of super guarantee payments credited to you for one or more of your members.

Payment for and account details

These details are provided so you can reconcile each payment with the correct member account.

Where you have made a claim for payment, the member and account details will match those you reported to us as part of your claim.

Remittance reference number

This is a unique identifier we assign to the remittance of a member's super guarantee payment.

It is important to note this number as it needs to be quoted if you are not accepting a particular payment on this remittance.

Payment

This is the total amount of super guarantee being credited for a member.

What should you do if you will not be accepting one or more payments on the remittance? You will need to complete a *Superannuation payment variation advice* (NAT 8451) statement and lodge it and your repayment with us on or before **5 April 2022**.

The Completing the Superannuation payment variation advice (NAT 8450) statement instructions will help you fill out this form.

Your repayment can be sent electronically to us by BPAY® or direct credit, or by cheque enclosed with the completed form.

If you are paying by cheque, please refer to the 'How to pay' information on the *Superannuation payment variation advice* (NAT 8451) statement. This will help you to complete the repayment details.

HOW TO PAY

Your payment reference number (PRN) is:

BPAY®



Biller code: 75556

Ref:

Telephone & Internet Banking – BPAY®

Contact your bank or financial institution to make this payment from your cheque, savings, debit or credit card account. More info: www.bpay.com.au

CREDIT OR DEBIT CARD

Pay online with your credit or debit card at www.governmenteasypay.gov.au/PayATO

To pay by phone, call the Government EasyPay service on 1300 898 089.

A card payment fee applies.

OTHER PAYMENT OPTIONS

Provider: THE TRUSTEE FOR SMART FAMILY SUPER FUND

Tax file number: 987 590 637
Remittance type: Super guarantee

Payment for	Account/Other ID	TFN	Date of birth	Remittance reference number	Financial year	Payment
Francis Phillips	SMSF11676709979	413 243 163	28/5/1965	7027541934054	2021	\$58.60

	Description	Processed date	Credit
Payment details	Super guarantee remittance	25 February 2022	\$58.60 CR
		Total payment amount	\$58.60 CR



ել||լայլ||կլուե|լայիլուր||կլայ||կլայ||բեն

THE TRUSTEE FOR SMART FAMILY SUPER FUND UNIT 310 9D TERRY RD ROUSE HILL NSW 2155

Our reference: 7127837131647

Phone: 13 10 20

ABN: 43 737 066 533

17 March 2022

Superannuation remittance advice

To whom it may concern

An amount of \$175.79 has been forwarded to you from the super guarantee account for THE TRUSTEE FOR SMART FAMILY SUPER FUND as per the enclosed remittance advice.

More information about the remittance process is provided on the back of this page, but if you have any questions please phone **13 10 20** between 8.00am and 6.00pm, Monday to Friday.

Yours faithfully

Grant Brodie
Deputy Commissioner of Taxation

E00000-S00000-F00000 71879.119406-09-2019

This remittance advice provides details of super guarantee payments credited to you for one or more of your members.

Payment for and account details

These details are provided so you can reconcile each payment with the correct member account.

Where you have made a claim for payment, the member and account details will match those you reported to us as part of your claim.

Remittance reference number

This is a unique identifier we assign to the remittance of a member's super guarantee payment.

It is important to note this number as it needs to be quoted if you are not accepting a particular payment on this remittance.

Payment

This is the total amount of super guarantee being credited for a member.

What should you do if you will not be accepting one or more payments on the remittance? You will need to complete a *Superannuation payment variation advice* (NAT 8451) statement and lodge it and your repayment with us on or before **22 April 2022**.

The Completing the Superannuation payment variation advice (NAT 8450) statement instructions will help you fill out this form.

Your repayment can be sent electronically to us by BPAY® or direct credit, or by cheque enclosed with the completed form.

If you are paying by cheque, please refer to the 'How to pay' information on the *Superannuation payment variation advice* (NAT 8451) statement. This will help you to complete the repayment details.

HOW TO PAY

Your payment reference number (PRN) is:

BPAY®



Biller code: 75556

Ref:

Telephone & Internet Banking – BPAY®

Contact your bank or financial institution to make this payment from your cheque, savings, debit or credit card account.

More info: www.bpay.com.au

CREDIT OR DEBIT CARD

Pay online with your credit or debit card at www.governmenteasypay.gov.au/PayATO

To pay by phone, call the Government EasyPay service on 1300 898 089.

A card payment fee applies.

OTHER PAYMENT OPTIONS

Provider: THE TRUSTEE FOR SMART FAMILY SUPER FUND

Tax file number: 987 590 637
Remittance type: Super guarantee

Payment for	Account/Other ID	TFN	Date of birth	Remittance reference number	Financial year	Payment
Francis Phillips	SMSF11676709979	413 243 163	28/5/1965	7027616911961	2021	\$175.79

	Description	Processed date	Credit
Payment details	Super guarantee remittance	16 March 2022	\$175.79 CR
		Total payment amount	\$175.79 CR



THE TRUSTEE FOR SMART FAMILY SUPER FUND UNIT 310 9D TERRY RD ROUSE HILL NSW 2155

Our reference: 7128076207056

Phone: 13 10 20

ABN: 43 737 066 533

28 March 2022

Superannuation remittance advice

To whom it may concern

An amount of \$58.60 has been forwarded to you from the super guarantee account for THE TRUSTEE FOR SMART FAMILY SUPER FUND as per the enclosed remittance advice.

More information about the remittance process is provided on the back of this page, but if you have any questions please phone **13 10 20** between 8.00am and 6.00pm, Monday to Friday.

Yours faithfully

Grant Brodie Deputy Commissioner of Taxation

E00000-S00000-F00000 71879.119406-09-2019

This remittance advice provides details of super guarantee payments credited to you for one or more of your members.

Payment for and account details

These details are provided so you can reconcile each payment with the correct member account.

Where you have made a claim for payment, the member and account details will match those you reported to us as part of your claim.

Remittance reference number

This is a unique identifier we assign to the remittance of a member's super guarantee payment.

It is important to note this number as it needs to be quoted if you are not accepting a particular payment on this remittance.

Payment

This is the total amount of super guarantee being credited for a member.

What should you do if you will not be accepting one or more payments on the remittance? You will need to complete a *Superannuation payment variation advice* (NAT 8451) statement and lodge it and your repayment with us on or before **3 May 2022**.

The Completing the Superannuation payment variation advice (NAT 8450) statement instructions will help you fill out this form.

Your repayment can be sent electronically to us by BPAY® or direct credit, or by cheque enclosed with the completed form.

If you are paying by cheque, please refer to the 'How to pay' information on the *Superannuation payment variation advice* (NAT 8451) statement. This will help you to complete the repayment details.

HOW TO PAY

Your payment reference number (PRN) is:

BPAY®



Biller code: 75556

Ref:

Telephone & Internet Banking – BPAY®

Contact your bank or financial institution to make this payment from your cheque, savings, debit or credit card account.

More info: www.bpay.com.au

CREDIT OR DEBIT CARD

Pay online with your credit or debit card at www.governmenteasypay.gov.au/PayATO

To pay by phone, call the Government EasyPay service on **1300 898 089**. A card payment fee applies.

OTHER PAYMENT OPTIONS

Provider: THE TRUSTEE FOR SMART FAMILY SUPER FUND

Tax file number: 987 590 637
Remittance type: Super guarantee

Payment for	Account/Other ID	TFN	Date of birth	Remittance reference number	Financial year	Payment
Francis Phillips	SMSF11676709979	413 243 163	28/5/1965	7027640660320	2021	\$58.60

	Description	Processed date	Credit
Payment details	Super guarantee remittance	25 March 2022	\$58.60 CR
		Total payment amount	\$58.60 CR



ել||_ՄՍՍԱ|||Միլլե||Մ||_ՄԱ||-Մ||||Մ||Մ|||-Մ|-Մ-Մ-Մ-Մ

THE TRUSTEE FOR SMART FAMILY SUPER FUND UNIT 310 9D TERRY RD ROUSE HILL NSW 2155

Our reference: 7128469361349

Phone: 13 10 20

ABN: 43 737 066 533

14 April 2022

Superannuation remittance advice

To whom it may concern

An amount of \$348.18 has been forwarded to you from the super guarantee account for THE TRUSTEE FOR SMART FAMILY SUPER FUND as per the enclosed remittance advice.

More information about the remittance process is provided on the back of this page, but if you have any questions please phone **13 10 20** between 8.00am and 6.00pm, Monday to Friday.

Yours faithfully

Grant Brodie Deputy Commissioner of Taxation

E00000-S00000-F00000 71879.119406-09-2019

This remittance advice provides details of super guarantee payments credited to you for one or more of your members.

Payment for and account details

These details are provided so you can reconcile each payment with the correct member account.

Where you have made a claim for payment, the member and account details will match those you reported to us as part of your claim.

Remittance reference number

This is a unique identifier we assign to the remittance of a member's super guarantee payment.

It is important to note this number as it needs to be quoted if you are not accepting a particular payment on this remittance.

Payment

This is the total amount of super guarantee being credited for a member.

What should you do if you will not be accepting one or more payments on the remittance? You will need to complete a *Superannuation payment variation advice* (NAT 8451) statement and lodge it and your repayment with us on or before **20 May 2022**.

The Completing the Superannuation payment variation advice (NAT 8450) statement instructions will help you fill out this form.

Your repayment can be sent electronically to us by BPAY® or direct credit, or by cheque enclosed with the completed form.

If you are paying by cheque, please refer to the 'How to pay' information on the *Superannuation payment variation advice* (NAT 8451) statement. This will help you to complete the repayment details.

HOW TO PAY

Your payment reference number (PRN) is:

BPAY®



Biller code: 75556

Ref:

Telephone & Internet Banking – BPAY®

Contact your bank or financial institution to make this payment from your cheque, savings, debit or credit card account.

More info: www.bpay.com.au

CREDIT OR DEBIT CARD

Pay online with your credit or debit card at www.governmenteasypay.gov.au/PayATO

To pay by phone, call the Government EasyPay service on 1300 898 089.

A card payment fee applies.

OTHER PAYMENT OPTIONS

Provider: THE TRUSTEE FOR SMART FAMILY SUPER FUND

Tax file number: 987 590 637
Remittance type: Super guarantee

Payment for	Account/Other ID	TFN	Date of birth	Remittance reference number	Financial year	Payment
Francis Phillips	SMSF11676709979 9	413 243 163	28/5/1965	7027702545775	2021	\$27.60
Francis Phillips	SMSF11676709979 9	413 243 163	28/5/1965	7027702545782	2021	\$320.58
	De	escription		Processed date	•	Credit
Payment details	Super guarantee remit	tance		13 April	2022	\$348.18 CR

Total payment amount

\$348.18 CR



THE TRUSTEE FOR SMART FAMILY SUPER FUND UNIT 310 9D TERRY RD ROUSE HILL NSW 2155

Our reference: 7128814068919

Phone: 13 10 20

ABN: 43 737 066 533

2 May 2022

Superannuation remittance advice

To whom it may concern

An amount of \$454.19 has been forwarded to you from the super guarantee account for THE TRUSTEE FOR SMART FAMILY SUPER FUND as per the enclosed remittance advice.

More information about the remittance process is provided on the back of this page, but if you have any questions please phone **13 10 20** between 8.00am and 6.00pm, Monday to Friday.

Yours faithfully

Grant Brodie
Deputy Commissioner of Taxation

E00000-S00000-F00000 71879.119406-09-2019

This remittance advice provides details of super guarantee payments credited to you for one or more of your members.

Payment for and account details

These details are provided so you can reconcile each payment with the correct member account.

Where you have made a claim for payment, the member and account details will match those you reported to us as part of your claim.

Remittance reference number

This is a unique identifier we assign to the remittance of a member's super guarantee payment.

It is important to note this number as it needs to be quoted if you are not accepting a particular payment on this remittance.

Payment

This is the total amount of super guarantee being credited for a member.

What should you do if you will not be accepting one or more payments on the remittance? You will need to complete a *Superannuation payment variation advice* (NAT 8451) statement and lodge it and your repayment with us on or before **7 June 2022**.

The Completing the Superannuation payment variation advice (NAT 8450) statement instructions will help you fill out this form.

Your repayment can be sent electronically to us by BPAY® or direct credit, or by cheque enclosed with the completed form.

If you are paying by cheque, please refer to the 'How to pay' information on the *Superannuation payment variation advice* (NAT 8451) statement. This will help you to complete the repayment details.

HOW TO PAY

Your payment reference number (PRN) is:

BPAY®



Biller code: 75556

Ref:

Telephone & Internet Banking – BPAY®

Contact your bank or financial institution to make this payment from your cheque, savings, debit or credit card account. More info: www.bpay.com.au

CREDIT OR DEBIT CARD

Pay online with your credit or debit card at www.governmenteasypay.gov.au/PayATO

To pay by phone, call the Government EasyPay service on **1300 898 089**. A card payment fee applies.

OTHER PAYMENT OPTIONS

Provider: THE TRUSTEE FOR SMART FAMILY SUPER FUND

Tax file number: 987 590 637
Remittance type: Super guarantee

Payment for	Account/Other ID	TFN	Date of birth	Remittance reference number	Financial year	Payment
Francis Phillips	SMSF11676709979	413 243 163	28/5/1965	7027744970960	2021	\$454.19

	Description	Processed date	Credit
Payment details	Super guarantee remittance	29 April 2022	\$454.19 CR
		Total payment amount	\$454.19 CR



THE TRUSTEE FOR SMART FAMILY SUPER FUND UNIT 310 9D TERRY RD ROUSE HILL NSW 2155 Our reference: 7129341910483

Phone: 13 10 20

ABN: 43 737 066 533

19 May 2022

Superannuation remittance advice

To whom it may concern

An amount of \$681.29 has been forwarded to you from the super guarantee account for THE TRUSTEE FOR SMART FAMILY SUPER FUND as per the enclosed remittance advice.

More information about the remittance process is provided on the back of this page, but if you have any questions please phone **13 10 20** between 8.00am and 6.00pm, Monday to Friday.

Yours faithfully

Grant Brodie Deputy Commissioner of Taxation

E00000-S00000-F00000 71879.119406-09-2019

This remittance advice provides details of super guarantee payments credited to you for one or more of your members.

Payment for and account details

These details are provided so you can reconcile each payment with the correct member account.

Where you have made a claim for payment, the member and account details will match those you reported to us as part of your claim.

Remittance reference number

This is a unique identifier we assign to the remittance of a member's super guarantee payment.

It is important to note this number as it needs to be quoted if you are not accepting a particular payment on this remittance.

Payment

This is the total amount of super guarantee being credited for a member.

What should you do if you will not be accepting one or more payments on the remittance? You will need to complete a *Superannuation payment variation advice* (NAT 8451) statement and lodge it and your repayment with us on or before **24 June 2022**.

The Completing the Superannuation payment variation advice (NAT 8450) statement instructions will help you fill out this form.

Your repayment can be sent electronically to us by BPAY® or direct credit, or by cheque enclosed with the completed form.

If you are paying by cheque, please refer to the 'How to pay' information on the *Superannuation payment variation advice* (NAT 8451) statement. This will help you to complete the repayment details.

HOW TO PAY

Your payment reference number (PRN) is:

BPAY®



Biller code: 75556

Ref:

Telephone & Internet Banking – BPAY®

Contact your bank or financial institution to make this payment from your cheque, savings, debit or credit card account. More info: www.bpay.com.au

CREDIT OR DEBIT CARD

Pay online with your credit or debit card at www.governmenteasypay.gov.au/PayATO

To pay by phone, call the Government EasyPay service on **1300 898 089**. A card payment fee applies.

OTHER PAYMENT OPTIONS

Provider: THE TRUSTEE FOR SMART FAMILY SUPER FUND

Tax file number: 987 590 637
Remittance type: Super guarantee

Payment for	Account/Other ID	TFN	Date of birth	Remittance reference number	Financial year	Payment
Francis Phillips	SMSF11676709979	413 243 163	28/5/1965	7027822581911	2021	\$681.29

	Description	Processed date	Credit
Payment details	Super guarantee remittance	18 May 2022	\$681.29 CR
		Total payment amount	\$681.29 CR



THE TRUSTEE FOR SMART FAMILY SUPER FUND UNIT 310 9D TERRY RD ROUSE HILL NSW 2155

Our reference: 7129582823001

Phone: 13 10 20

ABN: 43 737 066 533

30 May 2022

Superannuation remittance advice

To whom it may concern

An amount of \$201.34 has been forwarded to you from the super guarantee account for THE TRUSTEE FOR SMART FAMILY SUPER FUND as per the enclosed remittance advice.

More information about the remittance process is provided on the back of this page, but if you have any questions please phone **13 10 20** between 8.00am and 6.00pm, Monday to Friday.

Yours faithfully

Grant Brodie
Deputy Commissioner of Taxation

E00000-S00000-F00000 71879.119406-09-2019

This remittance advice provides details of super guarantee payments credited to you for one or more of your members.

Payment for and account details

These details are provided so you can reconcile each payment with the correct member account.

Where you have made a claim for payment, the member and account details will match those you reported to us as part of your claim.

Remittance reference number

This is a unique identifier we assign to the remittance of a member's super guarantee payment.

It is important to note this number as it needs to be quoted if you are not accepting a particular payment on this remittance.

Payment

This is the total amount of super guarantee being credited for a member.

What should you do if you will not be accepting one or more payments on the remittance? You will need to complete a *Superannuation payment variation advice* (NAT 8451) statement and lodge it and your repayment with us on or before **5 July 2022**.

The Completing the Superannuation payment variation advice (NAT 8450) statement instructions will help you fill out this form.

Your repayment can be sent electronically to us by BPAY® or direct credit, or by cheque enclosed with the completed form.

If you are paying by cheque, please refer to the 'How to pay' information on the *Superannuation payment variation advice* (NAT 8451) statement. This will help you to complete the repayment details.

HOW TO PAY

Your payment reference number (PRN) is:

BPAY®



Biller code: 75556

Ref:

Telephone & Internet Banking – BPAY®

Contact your bank or financial institution to make this payment from your cheque, savings, debit or credit card account. More info: www.bpay.com.au

CREDIT OR DEBIT CARD

Pay online with your credit or debit card at www.governmenteasypay.gov.au/PayATO

To pay by phone, call the Government EasyPay service on 1300 898 089.

A card payment fee applies.

OTHER PAYMENT OPTIONS

Provider: THE TRUSTEE FOR SMART FAMILY SUPER FUND

Tax file number: 987 590 637
Remittance type: Super guarantee

Payment for	Account/Other ID	TFN	Date of birth	Remittance reference number	Financial year	Payment
Francis Phillips	SMSF11676709979 9	413 243 163	28/5/1965	7027857021239	2021	\$200.67
Francis Phillips	SMSF11676709979 9	413 243 163	28/5/1965	7027857021247	2021	\$0.67
	De	escription		Processed date)	Credit
Payment details	Super quarantee remit	tance		27 May 2	2022	\$201.34 CR

Total payment amount

\$201.34 CR



ելլիադրիրուհի**ր**իթիկուկինիիվիուկիրոր

THE TRUSTEE FOR SMART FAMILY SUPER FUND UNIT 310 9D TERRY RD ROUSE HILL NSW 2155 Our reference: 7129988517997

Phone: 13 10 20

ABN: 43 737 066 533

16 June 2022

Superannuation remittance advice

To whom it may concern

An amount of \$441.86 has been forwarded to you from the super guarantee account for THE TRUSTEE FOR SMART FAMILY SUPER FUND as per the enclosed remittance advice.

More information about the remittance process is provided on the back of this page, but if you have any questions please phone **13 10 20** between 8.00am and 6.00pm, Monday to Friday.

Yours faithfully

Grant Brodie
Deputy Commissioner of Taxation

E00000-S00000-F00000 71879.119406-09-2019

This remittance advice provides details of super guarantee payments credited to you for one or more of your members.

Payment for and account details

These details are provided so you can reconcile each payment with the correct member account.

Where you have made a claim for payment, the member and account details will match those you reported to us as part of your claim.

Remittance reference number

This is a unique identifier we assign to the remittance of a member's super guarantee payment.

It is important to note this number as it needs to be quoted if you are not accepting a particular payment on this remittance.

Payment

This is the total amount of super guarantee being credited for a member.

What should you do if you will not be accepting one or more payments on the remittance? You will need to complete a *Superannuation payment variation advice* (NAT 8451) statement and lodge it and your repayment with us on or before **22 July 2022**.

The Completing the Superannuation payment variation advice (NAT 8450) statement instructions will help you fill out this form.

Your repayment can be sent electronically to us by BPAY® or direct credit, or by cheque enclosed with the completed form.

If you are paying by cheque, please refer to the 'How to pay' information on the *Superannuation payment variation advice* (NAT 8451) statement. This will help you to complete the repayment details.

HOW TO PAY

Your payment reference number (PRN) is:

BPAY®



Biller code: 75556

Ref:

Telephone & Internet Banking – BPAY®

Contact your bank or financial institution to make this payment from your cheque, savings, debit or credit card account.

More info: www.bpay.com.au

CREDIT OR DEBIT CARD

Pay online with your credit or debit card at www.governmenteasypay.gov.au/PayATO

To pay by phone, call the Government EasyPay service on **1300 898 089**. A card payment fee applies.

OTHER PAYMENT OPTIONS

Provider: THE TRUSTEE FOR SMART FAMILY SUPER FUND

Tax file number: 987 590 637
Remittance type: Super guarantee

Payment for	Account/Other ID	TFN	Date of birth	Remittance reference number	Financial year	Payment
Francis Phillips	SMSF11676709979	413 243 163	28/5/1965	7027936226017	2021	\$441.86

	Description	Processed date	Credit
Payment details	Super guarantee remittance	15 June 2022	\$441.86 CR
		Total payment amount	\$441.86 CR

24700 - Changes in Market Values of Investments

2022 Financial Year

Preparer Desiree	Yutuc Reviewer Steven Lee	Status	Status Completed				
Account Code	Description	CY Balance	LY Balance	Change			
24700	Changes in Market Values of Investments	\$28,299.67	(\$31,547.01)	(189.71)%			
	TOTAL	CY Balance	LY Balance				
		\$28,299.67	(\$31,547.01)				

Supporting Documents

- O Realised Capital Gain Report Report
- O Net Capital Gains Reconciliation (Report)
- O Market Movement Report

Standard Checklist

☐ Attach copies of Source Documentation (Contract Notes, Broker Statements, Chess Statements, Contracts of Sale,
Managed Fund Statements etc)
☐ Attach copy of Market Movement report
☐ Attach copy of Net Capital Gains Reconciliation
☐ Attach copy of Realised Capital Gain Report
☐ Ensure all Asset Disposals have been entered
☐ Ensure all Market Values have been entered for June 30
☐ Ensure all Tax Deferred Distributions have been entered

As at 30 June 2022

				Unrealised					Realised	
nvestment	Date	Description	Units	Accounting Cost Movement	Market Movement	Depreciation	Balance	Consideration	Accounting Cost Base	Accounting Profit/(loss)
KE.AX - Allk	em Limited									
	06/12/2021	Code/Class Change	1,593.00	15,165.36	0.00	0.00	15,165.36	0.00	0.00	0.00
	30/06/2022	Revaluation	0.00	0.00	1,258.47	0.00	16,423.83	0.00	0.00	0.00
	30/06/2022		1,593.00	15,165.36	1,258.47	0.00	16,423.83	0.00	0.00	0.00
LG.AX - Ard	lent Leisure Gro	up Limited								
	01/07/2021	Opening Balance	1,172.00	0.00	0.00	0.00	1,148.56	0.00	0.00	0.00
	08/06/2022	Disposal	(1,172.00)	(1,172.00)	0.00	0.00	(23.44)	1,591.76	1,172.00	419.76
	08/06/2022	Writeback	0.00	0.00	23.44	0.00	0.00	0.00	0.00	0.00
	30/06/2022		0.00	(1,172.00)	23.44	0.00	0.00	1,591.76	1,172.00	419.76
NZ.AX - Aus	stralia And New	Zealand Banking Group Limited								
	01/07/2021	Opening Balance	500.00	0.00	0.00	0.00	14,075.00	0.00	0.00	0.00
	29/09/2021	Disposal	(500.00)	(15,324.95)	0.00	0.00	(1,249.95)	13,862.55	15,324.95	(1,462.40)
	29/09/2021	Writeback	0.00	0.00	1,249.95	0.00	0.00	0.00	0.00	0.00
	30/06/2022		0.00	(15,324.95)	1,249.95	0.00	0.00	13,862.55	15,324.95	(1,462.40)
PH.AX - Cre	eso Pharma Lim	ited								, ,
	01/07/2021	Opening Balance	16,111.00	0.00	0.00	0.00	2,255.54	0.00	0.00	0.00
	13/09/2021	Purchase	40,000.00	5,119.95	0.00	0.00	7,375.49	0.00	0.00	0.00
	30/06/2022	Revaluation	0.00	0.00	(5,411.60)	0.00	1,963.89	0.00	0.00	0.00
	30/06/2022		56,111.00	5,119.95	(5,411.60)	0.00	1,963.89	0.00	0.00	0.00
PHO.AX - C	reso Pharma Li	mited - Options @ \$0.80 Exp 21/08/	2020							
	01/07/2021	Opening Balance	0.00	0.00	0.00	0.00	0.00	0.00	0.00	0.00
	01/11/2021	Purchase	18,704.00	0.00	0.00	0.00	0.00	0.00	0.00	0.00
	30/06/2022	Revaluation	0.00	0.00	93.52	0.00	93.52	0.00	0.00	0.00
	30/06/2022		18,704.00	0.00	93.52	0.00	93.52	0.00	0.00	0.00
RYP.AX - B	etashares Crypt	o Innovators Etf								
	18/11/2021	Purchase	1,000.00	11,369.95	0.00	0.00	11,369.95	0.00	0.00	0.00
	30/06/2022	Revaluation	0.00	0.00	(9,139.95)	0.00	2,230.00	0.00	0.00	0.00
	30/06/2022		1,000.00	11,369.95	(9,139.95)	0.00	2,230.00	0.00	0.00	0.00
JN.AX - Du	ndas Minerals L	imited		•	, ,		•			
- v	07/10/2021	Purchase	25,000.00	5,000.00	0.00	0.00	5,000.00	0.00	0.00	0.00
	30/06/2022	Revaluation	0.00	0.00	(2,675.00)	0.00	2,325.00	0.00	0.00	0.00
	30/06/2022		25,000.00	5,000.00	(2,675.00)	0.00	2,325.00	0.00	0.00	0.00

03/03/2023 16:33:43

As at 30 June 2022

					Unrealised				Realised	
Investment	Date	Description	Units	Accounting Cost Movement	Market Movement	Depreciation	Balance	Consideration	Accounting Cost Base	Accounting Profit/(loss)
UNO.AX - D	Dundas Minerals	Limited								
	18/02/2022	Purchase	12,500.00	0.00	0.00	0.00	0.00	0.00	0.00	0.00
	30/06/2022	Revaluation	0.00	0.00	337.50	0.00	337.50	0.00	0.00	0.00
	30/06/2022		12,500.00	0.00	337.50	0.00	337.50	0.00	0.00	0.00
SXY.AX - Ga	laxy Resources	Limited								
	01/07/2021	Opening Balance	2,800.00	0.00	0.00	0.00	10,276.00	0.00	0.00	0.00
	25/08/2021	Merger	(2,800.00)	(7,206.40)	0.00	0.00	3,069.60	15,165.36	7,206.40	7,958.96
	25/08/2021	Writeback	0.00	0.00	(3,069.60)	0.00	0.00	0.00	0.00	0.00
	30/06/2022		0.00	(7,206.40)	(3,069.60)	0.00	0.00	15,165.36	7,206.40	7,958.96
NI.AX - Kun	iko Limited									
	18/11/2021	Purchase	2,500.00	4,244.95	0.00	0.00	4,244.95	0.00	0.00	0.00
	30/06/2022	Revaluation	0.00	0.00	(2,694.95)	0.00	1,550.00	0.00	0.00	0.00
	30/06/2022		2,500.00	4,244.95	(2,694.95)	0.00	1,550.00	0.00	0.00	0.00
LC.AXW - L	endlease Group									
	01/07/2021	Opening Balance	68.00	0.00	0.00	0.00	779.28	0.00	0.00	0.00
	30/06/2022	Revaluation	0.00	0.00	(159.80)	0.00	619.48	0.00	0.00	0.00
	30/06/2022		68.00	0.00	(159.80)	0.00	619.48	0.00	0.00	0.00
CZ.AX - Ne	w Century Reso	urces Limited								
	01/07/2021	Opening Balance	20,000.00	0.00	0.00	0.00	4,300.00	0.00	0.00	0.00
	06/12/2021	Share Consolidation	(18,666.00)	0.00	0.00	0.00	4,300.00	0.00	0.00	0.00
	30/06/2022	Revaluation	0.00	0.00	(2,072.22)	0.00	2,227.78	0.00	0.00	0.00
	30/06/2022		1,334.00	0.00	(2,072.22)	0.00	2,227.78	0.00	0.00	0.00
ICZN.AX - N	lew Century Res	sources Limited								
	26/11/2021	Non-Renounceable Rights Issue	5,000.00	0.00	0.00	0.00	0.00			
	26/11/2021	Non-Renounceable Rights Issue	(5,000.00)	0.00	0.00	0.00	0.00			
	30/06/2022		0.00	0.00	0.00	0.00	0.00	0.00	0.00	0.00
IEC.AX - Nir	ne Entertainmen	t Co. Holdings Limited								
	01/07/2021	Opening Balance	2,088.00	0.00	0.00	0.00	6,076.08	0.00	0.00	0.00
	13/09/2021	Purchase	2,500.00	6,694.95	0.00	0.00	12,771.03	0.00	0.00	0.00
	30/06/2022	Revaluation	0.00	0.00	(4,397.93)	0.00	8,373.10	0.00	0.00	0.00
	30/06/2022		4,588.00	6,694.95	(4,397.93)	0.00	8,373.10	0.00	0.00	0.00

03/03/2023 16:33:43

As at 30 June 2022

				Unrealised					Realised		
Investment	Date	Description	Accounting Cost Market Units Movement Movement Depreciation Balance Consideration	Consideration	Accounting Cost Base	Accounting Profit/(loss)					
ORE.AX - Or	ocobre Limited										
	25/08/2021	Merger	1,593.00	15,165.36	0.00	0.00	15,165.36	0.00	0.00	0.00	
	06/12/2021	Code/Class Change	(1,593.00)	0.00	0.00	0.00	15,165.36	0.00	0.00	0.00	
	06/12/2021	Code/Class Change	0.00	(15,165.36)	0.00	0.00	0.00	15,165.36	15,165.36	0.00	
	30/06/2022		0.00	0.00	0.00	0.00	0.00	15,165.36	15,165.36	0.00	
PLS.AX - Pilb	ara Minerals Lir	nited									
	01/07/2021	Opening Balance	4,527.00	0.00	0.00	0.00	6,564.15	0.00	0.00	0.00	
	30/06/2022	Revaluation	0.00	0.00	3,802.68	0.00	10,366.83	0.00	0.00	0.00	
	30/06/2022		4,527.00	0.00	3,802.68	0.00	10,366.83	0.00	0.00	0.00	
AN.AX - Qa	ntas Airways Lir	mited									
	01/07/2021	Opening Balance	250.00	0.00	0.00	0.00	1,165.00	0.00	0.00	0.00	
	29/09/2021	Purchase	1,500.00	8,779.95	0.00	0.00	9,944.95	0.00	0.00	0.00	
	30/06/2022	Revaluation	0.00	0.00	(2,122.45)	0.00	7,822.50	0.00	0.00	0.00	
	30/06/2022		1,750.00	8,779.95	(2,122.45)	0.00	7,822.50	0.00	0.00	0.00	
WC.AX - Re	eliance Worldwid	de Corporation Limited									
	01/07/2021	Opening Balance	500.00	0.00	0.00	0.00	2,630.00	0.00	0.00	0.00	
	30/06/2022	Revaluation	0.00	0.00	(610.00)	0.00	2,020.00	0.00	0.00	0.00	
	30/06/2022		500.00	0.00	(610.00)	0.00	2,020.00	0.00	0.00	0.00	
32.AX - Sou	th32 Limited				, ,		•				
	01/07/2021	Opening Balance	1,000.00	0.00	0.00	0.00	2,930.00	0.00	0.00	0.00	
	30/06/2022	Revaluation	0.00	0.00	1,010.00	0.00	3,940.00	0.00	0.00	0.00	
	30/06/2022		1,000.00	0.00	1,010.00	0.00	3,940.00	0.00	0.00	0.00	
IG AX - Sign	na Healthcare L	imited	1,00000		,,,,,,,,,,,,,,,,,,,,,,,,,,,,,,,,,,,,,,,		2,2 12122				
	30/09/2021	Purchase	10,000.00	6,044.95	0.00	0.00	6,044.95	0.00	0.00	0.00	
	30/06/2022	Revaluation	0.00	0.00	(244.95)	0.00	5,800.00	0.00	0.00	0.00	
	30/06/2022		10,000.00	6,044.95	(244.95)	0.00	5,800.00	0.00	0.00	0.00	
ام ۲ ـ ۱ ۲ ۱ ۲	stra Corporation	Limited	. 5,555.66	5,556	(= :55)	3.30	0,000.00	3.00	5.50	3.30	
LO.AX - TER	01/07/2021	Opening Balance	2,020.00	0.00	0.00	0.00	7,595.20	0.00	0.00	0.00	
	30/06/2022	Revaluation	0.00	0.00	181.80	0.00	7,777.00	0.00	0.00	0.00	
	30/06/2022		2,020.00	0.00	181.80	0.00	7,777.00	0.00	0.00	0.00	
	30/00/2022		2,020.00	0.00	101.00	0.00	1,111.00	0.00	0.00	0.00	

As at 30 June 2022

					Unrealised				Total		
Investment	Date	Description	Units	Accounting Cost Market Accounting Units Movement Movement Depreciation Balance Consideration Cost Base	Accounting Profit/(loss)						
WEB.AX - We	bjet Limited										
	29/09/2021	Purchase	1,500.00	9,649.95	0.00	0.00	9,649.95	0.00	0.00	0.00	
	30/06/2022	Revaluation	0.00	0.00	(1,639.95)	0.00	8,010.00	0.00	0.00	0.00	
	30/06/2022		1,500.00	9,649.95	(1,639.95)	0.00	8,010.00	0.00	0.00	0.00	
Z1P.AX - Zip (Co Limited.										
	01/07/2021	Opening Balance	500.00	0.00	0.00	0.00	3,785.00	0.00	0.00	0.00	
	18/11/2021	Purchase	1,000.00	5,809.95	0.00	0.00	9,594.95	0.00	0.00	0.00	
	21/04/2022	Code/Class Change	(1,500.00)	0.00	0.00	0.00	9,594.95	0.00	0.00	0.00	
	21/04/2022	Code/Class Change	0.00	(7,306.55)	0.00	0.00	2,288.40	7,306.55	7,306.55	0.00	
	30/06/2022	Revaluation	0.00	0.00	(2,288.40)	0.00	0.00	0.00	0.00	0.00	
	30/06/2022		0.00	(1,496.60)	(2,288.40)	0.00	0.00	7,306.55	7,306.55	0.00	
ZIP.AX - ZIP (Co Limited										
	21/04/2022	Code/Class Change	1,500.00	7,306.55	0.00	0.00	7,306.55	0.00	0.00	0.00	
	30/06/2022	Revaluation	0.00	0.00	(6,646.55)	0.00	660.00	0.00	0.00	0.00	
	30/06/2022		1,500.00	7,306.55	(6,646.55)	0.00	660.00	0.00	0.00	0.00	
Total Market	Movement		_		(35,215.99)					6,916.32	(28,299.67)

Capital Gains Reconciliation Report

For The Period 01 July 2021 - 30 June 2022

9,558.02				
0.00				
1,462.40				
0.00				
11,020.42				
0.00				
8,378.72	8,378.72	0.00	0.00	0.00
0.00	0.00	0.00	0.00	0.00
1.56	1.56	0.00	0.00	0.00
8,380.28	8,380.28	0.00	0.00	0.00
8,380.28	8,380.28	0.00	0.00	0.00
0.00	0.00	0.00	0.00	0.00
0.00	0.00	0.00	0.00	0.00
0.00	0.00	0.00	0.00	0.00
0.00				
0.00				
	0.00 1,462.40 0.00 11,020.42 0.00 8,378.72 0.00 1.56 8,380.28 0.00 0.00	0.00 1,462.40 0.00 11,020.42 0.00 8,378.72 0.00 0.00 1.56 1.56 8,380.28 8,380.28 8,380.28 0.00 0.00 0.00 0.00 0.00 0.00 0.0	0.00 1,462.40 0.00 11,020.42 0.00 0.00 0.00 1.56 1.56 0.00 8,380.28 8,380.28 0.00 0.00 0.00 0.00 0.00 0.00 0.00 0.00 0.00 0.00 0.00 0.00 0.00 0.00 0.00 0.00 0.00 0.00 0.00 0.00 0.00 0.00 0.00 0.00 0.00 0.00 0.00 0.00	0.00 1,462.40 0.00 11,020.42 0.00 1.56 1.56 0.00 0.00 1.56 1.56 0.00 0.00 8,380.28 8,380.28 0.00 0.00 0.00 0.00 0.00 0.00 0.00 0.00 0.00 0.00 0.00 0.00 0.00 0.00 0.00 0.00 0.00 0.00 0.00 0.00 0.00 0.00

Capital Gains Reconciliation Report

For The Period 01 July 2021 - 30 June 2022

	Total	Discounted	Indexed	Other	Notio
Net Capital Gain					
Net capital gain	0.00				
Net capital gain - Collectables	0.00				
Total Net Capital Gain (11A)	0.00				
Net Capital Losses Carried Forward to later income					
Net Capital Losses Carried Forward to later income years	2,640.14				
Net Capital Losses Carried Forward to later income years - Collectables	0.00				
Total Net Capital Losses Carried Forward to later income years (14V)	2,640.14				

<u>Note</u>

Refer to Realised Gains Report for details of Disposals at a Security level

Refer to Distribution Reconciliation Report for Trust Distribution details at a Security level

SMART FAMILY SUPER FUND Realised Capital Gains Report

For The Period 01 July 2021 - 30 June 2022

Investment		Acc	ounting Treatme	nt					Tax Treatme	ent		
Purchase Contract Date	Disposal Contract Date	Units	Cost	Proceeds	Accounting Profit/(Loss)	Adjusted Cost Base	Reduced Cost Base	Indexed Cost Base	Indexed Gains	Discounted Gains (Gross)	Other Gains	Capital Loss
Shares in List	ted Companies (Australian)										
ALG.AX - A	ardent Leisure Gro	up Limited										
24/12/2018	08/06/2022	1,172.00	1,172.00	1,591.76	419.76	1,172.00	1,172.00	0.00	0.00	419.76	0.00	0.00
		1,172.00	1,172.00	1,591.76	419.76	1,172.00	1,172.00	0.00	0.00	419.76	0.00	0.00
ANZ.AX - A	ustralia And New	Zealand Ban	king Group Limit	ed								
05/05/2017	29/09/2021	500.00	15,324.95	13,862.55	(1,462.40)	15,324.95	15,324.95	0.00	0.00	0.00	0.00	(1,462.40)
		500.00	15,324.95	13,862.55	(1,462.40)	15,324.95	15,324.95	0.00	0.00	0.00	0.00	(1,462.40)
GXY.AX - G	Salaxy Resources	Limited										
16/11/2017	25/08/2021	1,300.00	4,966.45	7,041.06	2,074.61	4,966.45	4,966.45	0.00	0.00	2,074.61	0.00	0.00
06/06/2019	25/08/2021	1,500.00	2,239.95	8,124.30	5,884.35	2,239.95	2,239.95	0.00	0.00	5,884.35	0.00	0.00
		2,800.00	7,206.40	15,165.36	7,958.96	7,206.40	7,206.40	0.00	0.00	7,958.96	0.00	0.00
		4,472.00	23,703.35	30,619.67	6,916.32	23,703.35	23,703.35	0.00	0.00	8,378.72	0.00	(1,462.40)
Stapled Secur	rities											
LLC.AXW -	Lendlease Group)										
		0.00	0.00	0.00	0.00	0.00	0.00	0.00	0.00	1.56	0.00	0.00
		0.00	0.00	0.00	0.00	0.00	0.00	0.00	0.00	1.56	0.00	0.00
		0.00	0.00	0.00	0.00	0.00	0.00	0.00	0.00	1.56	0.00	0.00
		4,472.00	23,703.35	30,619.67	6,916.32	23,703.35	23,703.35	0.00	0.00	8,380.28	0.00	(1,462.40)

25000 - Interest Received

2022 Financial Year

Preparer Desiree Yu	utuc	Reviewer Steven Lee	Status	S Completed	
Account Code	Description		CY Balance	LY Balance	Change
CBA10312843	CBA CDIA ***843		(\$24.59)	(\$55.93)	(56.03)%
		TOTAL	CY Balance	LY Balance	
			(\$24.59)	(\$55.93)	

Supporting Documents

○ Interest Reconciliation Report Report

Standard Checklist

- ☐ Attach Interest Reconciliation Report
- ☐ Ensure all interest has been recorded from Bank Statements
- Review Statements to ensure all TFN withheld has been input

SMART FAMILY SUPER FUND Interest Reconciliation Report

For The Period 01 July 2021 - 30 June 2022

Date	Payment Amount	Gross Interest	TFN Withheld	Foreign Income	Foreign Credits	
Bank Accounts						
CBA10312843 CBA CDIA ***843						
01/07/2021	1.71	1.71				
01/08/2021	2.18	2.18				
01/09/2021	2.15	2.15				
06/10/2021	2.51	2.51				
01/11/2021	2.52	2.52				
01/12/2021	2.17	2.17				
01/01/2022	1.67	1.67				
01/02/2022	1.68	1.68				
01/03/2022	1.54	1.54				
01/04/2022	1.71	1.71				
01/05/2022	1.68	1.68				
01/06/2022	3.07	3.07				
	24.59	24.59				
	24.59	24.59				
TOTAL	24.59	24.59				

Tax Return Reconciliation

	Totals	Tax Return Label
Gross Interest	24.59	11C

28500 - Transfers In

2022 Financial Year

Preparer Desiree Yu	utuc Reviewer Steven Lee	Status	s Completed	
Account Code	Description	CY Balance	LY Balance	Change
PHIFRA00001A	(Transfers In) Phillips, Francis - Accumulation (Accumulation)		(\$315.34)	100%
	TOTAL	CY Balance	LY Balance	
			(\$315.34)	

Supporting Documents

O General Ledger (Report)

Standard Checklist

☐ Attached copies of all Transfer Statements and Rollover Benefits Statements

General Ledger

As at 30 June 2022

Transaction Date	Description	Uni	ts De	bit Credit	Balance \$
					0.00 DR

Total Debits: 0.00
Total Credits: 0.00

30100 - Accountancy Fees

2022 Financial Year

Preparer Desiree Y	utuc	Reviewer Steven Lee	Status	C ompleted	
Account Code	Description		CY Balance	LY Balance	Change
30100	Accountancy Fees		\$725.00	\$720.00	0.69%
		TOTAL	CY Balance	LY Balance	
			\$725.00	\$720.00	

Supporting Documents

- O General Ledger Report
- o INV-0793.pdf

Standard Checklist

- ☐ Attach all source documentation
- ☐ Ensure all Transactions have been entered

General Ledger

As at 30 June 2022

Transaction Date	Description	Units	Debit	Credit	Balance \$
Accountancy F	ees (30100)				
Accountancy	Fees (30100)				
31/05/2022	Transfer To Superhelp Australia CommBank App Fee for smart family sup		725.00		725.00 DR
			725.00		725.00 DR

Total Debits: 725.00
Total Credits: 0.00



TAX INVOICE

Smart Family Super Fund

Invoice Date 25 May 2022

Invoice Number INV-0793

ABN 60 061 126 663

SuperHelp Australia PTY LTD PO Box 1906 MACQUARIE

CENTRE NSW 2113 AUSTRALIA

Item	Description	Quantity	Unit Price	GST	Amount AUD
EOY	SMSF Annual Administration	1.00	1,100.00	10%	1,100.00
ADD INV	Additional Investments	7.00	25.00	10%	175.00
			INCLUDES	GST 10%	115.91
			TC	TAL AUD	1,275.00
			Less An	nount Paid	1,275.00
			AMOUNT	DUE AUD	0.00

Due Date: 8 Jun 2022

Please pay the balance of our fees by direct credit into our bank account.

OUR BANK DETAILS (Use your name or your SMSF name as the reference):

Account Name: Superhelp Australia Pty Ltd

Bank: Commonwealth Bank

BSB: 06 2099

Account Number: 1041 7929

PAYMENT ADVICE

To: SuperHelp Australia PTY LTD

PO Box 1906 MACQUARIE CENTRE NSW 2113

AUSTRALIA

Customer Smart Family Super Fund
Invoice INV-0793
Number

Amount Due 0.00
Due Date 8 Jun 2022

Amount Enclosed

Enter the amount you are paying above

30400 - ATO Supervisory Levy

2022 Financial Year

Preparer Desiree	Yutuc Reviewer Steven Lee	Status	s Completed	
Account Code	Description	CY Balance	LY Balance	Change
30400	ATO Supervisory Levy	\$777.00		100%
	TOTAL	CY Balance	LY Balance	_
		\$777.00		

Supporting Documents

O General Ledger Report

Standard Checklist

- ☐ Attach all source documentation
- ☐ Ensure all Transactions have been entered

General Ledger

As at 30 June 2022

Transaction Date	Description	Units	Debit	Credit	Balance \$
ATO Superviso	ry Levy (30400)				
ATO Supervis	sory Levy (30400)				
30/08/2021	TAX OFFICE PAYMENTS CommBank app BPAY 7 002009875906374421 Tax payment to ATO		259.00		259.00 DR
19/04/2022	TAX OFFICE PAYMENTS CommBank app BPAY 75556 4437370665333560 PAYG payment		259.00		518.00 DR
07/06/2022	Credit transfer from ITA to ICA		259.00		777.00 DR
			777.00		777.00 DR

Total Debits: 777.00

Total Credits: 0.00

30700 - Auditor's Remuneration

2022 Financial Year

Preparer Desiree	/utuc Reviewer Steven Lee	Status	s Completed	
Account Code	Description	CY Balance	LY Balance	Change
30700	Auditor's Remuneration	\$550.00	\$450.00	22.22%
	TOTAL	CY Balance	LY Balance	
		\$550.00	\$450.00	

Supporting Documents

- O General Ledger Report
- YML Invoice INV-14663.pdf

Standard Checklist

- ☐ Attach all source documentation
- ☐ Ensure all Transactions have been entered

General Ledger

As at 30 June 2022

Transaction Date	Description	Units	Debit	Credit	Balance \$
Auditor's Remu	neration (30700)				
Auditor's Ren	nuneration (30700)				
31/05/2022	Transfer To Superhelp Australia CommBank App Fee for smart family sup		550.00		550.00 DR
			550.00		550.00 DR

Total Debits: 550.00
Total Credits: 0.00



TAX INVOICE

Smart Family Super Fund

Invoice Date 31 May 2022

Invoice Number INV-14663

ABN

81 523 295 035

YML Super Solutions PO Box 800 BONDI JUNCTION NSW 1355 Ph (02) 8383 4440 www.ymlgroup.com.

au

Description	GST	Amount AUD
Professional charges for Audit Service for the Financial Year ended 30 June 2021.	10%	500.00
	Subtotal	500.00
	TOTAL GST 10%	50.00
	TOTAL AUD	550.00

Due Date: 7 Jun 2022

ACCTPRO Financial Services P/L trading as YML Super Solutions

Account Name: ACCTPRO Financial Services P/L

BSB: 082-140

Account Number: 772982366

Please include the Invoice Number as the Reference

PAYMENT ADVICE

To: YML Super Solutions

PO Box 800 BONDI JUNCTION

NSW 1355

Ph (02) 8383 4440 www.ymlgroup.com.au

Customer Invoice Number	Smart Family Super Fund INV-14663
Amount Due Due Date	550.00 7 Jun 2022
Amount Enclosed	

Enter the amount you are paying above

30800 - ASIC Fees

2022 Financial Year

Preparer Desiree Yu	utuc	Reviewer Steven Lee	Status	Completed	
Account Code	Description		CY Balance	LY Balance	Change
30800	ASIC Fees		\$56.00	\$55.00	1.82%
		TOTAL	CY Balance	LY Balance	
			\$56.00	\$55.00	

Supporting Documents

O General Ledger Report

Standard Checklist

- ☐ Attach all source documentation
- ☐ Ensure all Transactions have been entered

General Ledger

As at 30 June 2022

Transaction Date	Description	Units	Debit	Credit	Balance \$
ASIC Fees (308	00)				
ASIC Fees (3	0800)				
16/07/2021 ASIC CommBank app BPAY 1 2296133955478 ASIC annual fee		56.00		56.00 DR	
			56.00		56.00 DR

Total Debits: 56.00
Total Credits: 0.00

48500 - Income Tax Expense

2022 Financial Year

Preparer Desiree Y	utuc Reviewer Steven Lee	Status	Completed	
Account Code	Description	CY Balance	LY Balance	Change
48500	Income Tax Expense	(\$2,343.25)	\$3,053.65	(176.74)%
	TOTAL	CY Balance	LY Balance	
		(\$2,343.25)	\$3,053.65	

Supporting Documents

No supporting documents

49000 - Profit/Loss Allocation Account

2022 Financial Year

Preparer Desiree Yo	utuc Reviewer Steven Lee	Status	s Completed	
Account Code	Description	CY Balance	LY Balance	Change
49000	Profit/Loss Allocation Account	(\$21,572.13)	\$33,543.62	(164.31)%
	TOTAL	CY Balance	LY Balance	
		(\$21,572.13)	\$33,543.62	

Supporting Documents

No supporting documents

50000 - Members

2022 Financial Year

Preparer Desiree Yutuc Reviewer Steven Lee Status Completed

Account Code	Description	Opening Balance	Contribution Income	Earnings	Member Payments	Tax & Fees	Closing Balance	Change
PHIFRA00001A	Phillips, Francis - Accumulation (Accumulation)	(\$150,921.22)	(\$4,985.52)	\$28,293.59		(\$1,735.94)	(\$129,349.09)	(14.29)%
	TOTAL	Opening	Contribution	Forningo	Member	Tax &	Closing	

TOTAL	Opening Balance	Contribution Income	Earnings	Member Payments	Tax & Fees	Closing Balance
	(\$150,921.22)	(\$4,985.52)	\$28,293.59		(\$1,735.94)	(\$129,349.09)

Supporting Documents

- Members Statements Report
- Members Summary (Report)

Standard Checklist

☐ Attach copies of Members Statements

SMART FAMILY SUPER FUND Members Statement

Francis Xavier Jayakumar Phillips

19 Yarrandale Street

Stanhope Gardens, New South Wales, 2768, Australia

Your Details

Provided

N/A

129,349.09

Date of Birth:

Nomination Type:

Age:

57

N/A

Tax File Number:

Provided

Vested Benefits: 129,349.09

Nominated Beneficiaries:

Total Death Benefit:

Date Joined Fund:

01/07/2016

Service Period Start Date:

01/07/2016

Date Left Fund: Member Code:

PHIFRA00001A

Account Start Date:

01/07/2016

Account Phase:

Accumulation Phase

Account Description:

Accumulation

Your Balance

Total Benefits 129,349.09

Preservation Components

Preserved 129,349.09

Unrestricted Non Preserved

Restricted Non Preserved

Tax Components

Tax Free

Taxable 129,349.09 Your Detailed Account Summary

This Year Last Year Opening balance at 01/07/2021 150,921.22 117,377.60

4,985.52

4,929.31

739.40

2,705.88

Increases to Member account during the period **Employer Contributions**

Personal Contributions (Concessional)

Personal Contributions (Non Concessional)

Government Co-Contributions

Other Contributions

Proceeds of Insurance Policies

Transfers In 315.34

Net Earnings (28, 293.59)31,744.25

Internal Transfer In

Decreases to Member account during the period

Pensions Paid

Contributions Tax 747.84 (2,483.78)

Income Tax

No TFN Excess Contributions Tax **Excess Contributions Tax**

Refund Excess Contributions

Division 293 Tax

Insurance Policy Premiums Paid

Management Fees

Member Expenses

Benefits Paid/Transfers Out Superannuation Surcharge Tax

Internal Transfer Out

Closing balance at 30/06/2022 129,349.09 150,921.22

SMART FAMILY SUPER FUND Members Statement

Trustee's Disclaimer

This statement has been prepared by the Trustee for the member whose name appears at the top of this statement. Every effort has been made by the Trustee to ensure the accuracy and completeness of this Statement. The Trustee does not accept any liability for any error, omission or misprint. All amounts shown in relation to benefits do not take into account any amounts which may be withheld to satisfy the requirements imposed by the Income Tax Assessment Act 1936.

Signed by all the trustees of the fund	
Francis Xavier Jayakumar Phillips Director	

SMART FAMILY SUPER FUND Members Summary As at 30 June 2022

		Increa	ses				Decre	eases			
Opening Balances	Contributions	Transfers In	Net Earnings	Insurance Proceeds	Pensions Paid	Contributions Tax	Taxes Paid	Benefits Paid/ Transfers Out	Insurance Premiums	Member Expenses	Closing Balance
Francis Xavier Ja	ayakumar Phillips (Age: 57)									
PHIFRA00001A -	Accumulation										
150,921.22	4,985.52		(28,293.59)			747.84	(2,483.78)				129,349.09
150,921.22	4,985.52		(28,293.59)			747.84	(2,483.78)				129,349.09
150,921.22	4,985.52		(28,293.59)			747.84	(2,483.78)				129,349.09

60400 - Bank Accounts

2022 Financial Year

Preparer Desiree Yutuc		Reviewer Steven Lee	Status		
Account Code	Description		CY Balance	LY Balance	Change
CBA10312843	CBA CDIA ***843		\$41,263.62	\$51,030.10	(19.14)%
		TOTAL	CY Balance	LY Balance	
			\$41,263.62	\$51,030.10	

Supporting Documents

- O Bank Statement Report Report
- O Bank_stats_CBA_843_opt.pdf CBA10312843

Standard Checklist

- ☐ Attach Copies of Bank Statements
- ☐ Attach copy of Bank Statement Report
- ☐ Ensure all Balances match Statement Balances at June 30
- ☐ Ensure all Transactions have been entered

Bank Statement Report

For The Period 01 July 2021 to 30 June 2022

Chart Code: 60400 / CBA10312843

Account Name: CBA CDIA ***843

BSB and Account Number: 062703 10312843

Opening Balance - Total Debits + Total Credits = Closing Balance

\$51,030.10 \$56,349.69 \$46,583.21 \$41,263.62

\$ \$ 51,030.10 51,031.81 51,381.81 51,325.81	1.71 350.00	\$	Opening Balance Credit Interest	01/07/2021
51,031.81 51,381.81			. •	01/07/2021
51,381.81			Cradit Internat	
·	350.00		Credit interest	01/07/2021
51,325.81			Direct Credit 397204 ANZ DIVIDEND A071/00722157 [System Matched Income Data]	01/07/2021
		56.00	ASIC CommBank app BPAY 1 2296133955478 ASIC annual fee	16/07/2021
51,825.81	500.00		Transfer From FRANCIS PHILLIPS Transfer to SMSF CDIA acc	26/07/2021
51,827.99	2.18		Credit Interest	01/08/2021
50,657.99		1,170.00	Transfer To Superhelp Australia CommBank App	04/08/2021
49,679.35		978.64	TAX OFFICE PAYMENTS CommBank app BPAY 7	30/08/2021
49,379.35		300.00	TAX OFFICE PAYMENTS CommBank app BPAY 7	30/08/2021
49,381.50	2.15		Credit Interest	01/09/2021
69,381.50	20,000.00		Transfer From FRANCIS PHILLIPS Transfer to Smsf	02/09/2021
57,566.60		11,814.90	Direct Debit 062934 COMMSEC SECURITI COMMSEC	13/09/2021
57,574.76	8.16		Direct Credit 000226 LLC DIST [System Matched	15/09/2021
57,736.36	161.60		Direct Credit 088147 TLS FNL DIV [System Matched	23/09/2021
53,169.01		4,567.35	Income Dataj Direct Debit 062934 COMMSEC SECURITI	29/09/2021
47,124.06		6,044.95	Direct Debit 062934 COMMSEC SECURITI	30/09/2021
65,124.06	18,000.00		Transfer From FRANCIS PHILLIPS	06/10/2021
	49,679.35 49,379.35 49,381.50 69,381.50 57,566.60 57,574.76 57,736.36 53,169.01 47,124.06	49,679.35 49,379.35 2.15 49,381.50 20,000.00 69,381.50 57,566.60 8.16 57,574.76 161.60 57,736.36 53,169.01 47,124.06	978.64 49,679.35 300.00 49,379.35 2.15 49,381.50 20,000.00 69,381.50 11,814.90 57,566.60 8.16 57,574.76 161.60 57,736.36 4,567.35 53,169.01 6,044.95 47,124.06	Annual administration fe TAX OFFICE PAYMENTS CommBank app BPAY 7 002009875906374421 Tax payment to ATO TAX OFFICE PAYMENTS CommBank app BPAY 7 300.00 TAX OFFICE PAYMENTS CommBank app BPAY 7 49,379.35 4437370665333560 PAYG payment Credit Interest Transfer From FRANCIS PHILLIPS Transfer to Smsf 20,000.00 Direct Debit 062934 COMMSEC SECURITI COMMSEC 11,814.90 Direct Credit 000226 LLC DIST [System Matched

Data Feed Used

Bank Statement Report

For The Period 01 July 2021 to 30 June 2022

Date	Description	Debit \$	Credit \$	Ledger Balance \$	Statement Balance \$	Variance \$
06/10/2021	Credit interest		2.51	65,126.57		
07/10/2021	Direct Credit 458106 SOUTH32 DIVIDEND [System		74.64	65,201.21		
07/10/2021	Matched Income Data] AUTOMIC PL 166 CommBank app BPAY 3	5,000.00		60,201.21		
08/10/2021	Direct Credit 458106 RWC DIVIDEND [System		35.00	60,236.21		
12/10/2021	Matched Income Data] Direct Credit 361578 QUICKSUPER		1,748.95	61,985.16		
20/10/2021	Direct Credit 302169 NEC FNL DIV 001267786925		114.84	62,100.00		
01/11/2021	[System Matched Income Data] Credit Interest		2.52	62,102.52		
18/11/2021	Direct Debit 062934 COMMSEC SECURITI COMMSEC	21,424.85		40,677.67		
30/11/2021	TAX OFFICE PAYMENTS CommBank app BPAY 7	1,000.00		39,677.67		
30/11/2021	002009875906374421 Tax payment to ATO TAX OFFICE PAYMENTS CommBank app BPAY 7	300.00		39,377.67		
01/12/2021	4437370665333560 payment to PAYG Credit Interest		2.17	39,379.84		
18/12/2021	Direct Credit 012721 ATO ATO007000015650123		119.97	39,499.81		
01/01/2022	Credit Interest		1.67	39,501.48		
20/01/2022	Direct Credit 012721 ATO ATO004000015713955		411.99	39,913.47		
01/02/2022	Direct Credit 012721 ATO ATO002000016183218		102.99	40,016.46		
01/02/2022	Credit Interest		1.68	40,018.14		
17/02/2022	Direct Credit 012721 ATO ATO003000016091182		181.77	40,199.91		
27/02/2022	Direct Credit 012721 ATO ATO001000016435883		58.60	40,258.51		
01/03/2022	Credit Interest		1.54	40,260.05		
16/03/2022	Direct Credit 612445 LLC DIST INT22/00841949		3.42	40,263.47		
17/03/2022	Direct Credit 012721 ATO ATO003000016150365		175.79	40,439.26		

Bank Statement Report

For The Period 01 July 2021 to 30 June 2022

Date	Description	Debit \$	Credit \$	Ledger Balance \$	Statement Balance \$	Variance \$
27/03/2022	Direct Credit 012721 ATO ATO002000016305120		58.60	40,497.86	·	·
01/04/2022	Credit Interest		1.71	40,499.57		
01/04/2022	Direct Credit 088147 TLS ITM DIV 001274656742		161.60	40,661.17		
07/04/2022	[System Matched Income Data] Direct Credit 458106 SOUTH32 DIVIDEND		119.49	40,780.66		
08/04/2022	AI011/01013250 [System Matched Income Data] Direct Credit 458106 RWC DIVIDEND APR22/00806739 [System Matched Income Data]		31.43	40,812.09		
14/04/2022	Direct Credit 012721 ATO ATO004000015901398		348.18	41,160.27		
19/04/2022	TAX OFFICE PAYMENTS CommBank app BPAY	300.00		40,860.27		
19/04/2022	75556 4437370665333560 PAYG payment TAX OFFICE PAYMENTS CommBank app BPAY	300.00		40,560.27		
21/04/2022	75556 002009875906374421 income tax NEC ITM Div		321.16	40,881.43		
22/04/2022	SIG FNL Div		100.00	40,981.43		
26/04/2022	Tax office payments	618.00		40,363.43		
01/05/2022	Direct Credit 012721 ATO ATO007000015920698		454.19	40,817.62		
01/05/2022	Credit Interest		1.68	40,819.30		
16/05/2022	TAX OFFICE PAYMENTS CommBank app BPAY	300.00		40,519.30		
16/05/2022	75556 4437370665333560 PAYG payment TAX OFFICE PAYMENTS CommBank app BPAY	300.00		40,219.30		
19/05/2022	75556 002009875906374421 income tax Direct Credit 012721 ATO ATO001100015813188		681.29	40,900.59		
29/05/2022	Direct Credit 012721 ATO ATO001000016667190		201.34	41,101.93		
31/05/2022	Transfer To Superhelp Australia CommBank App Fee	1,275.00		39,826.93		
01/06/2022	for smart family sup Credit Interest		3.07	39,830.00		
08/06/2022	Direct Credit 062895 COMMONWEALTH SEC		1,591.76	41,421.76		
16/06/2022	COMMSEC Direct Credit 012721 ATO ATO004000016074321		441.86	41,863.62		

Bank Statement Report

For The Period 01 July 2021 to 30 June 2022

Date	Description	Debit \$	Credit \$	Ledger Balance \$	Statement Balance \$	Variance \$
16/06/2022	TAX OFFICE PAYMENTS CommBank app BPAY 75556 4437370665333560 PAYG payment	300.00		41,563.62		
16/06/2022	TAX OFFICE PAYMENTS CommBank app BPAY 75556 002009875906374421 SMSF Tax payment	300.00		41,263.62		
30/06/2022	CLOSING BALANCE			41,263.62		
		56,349.69	46,583.21			



005

THE TRUSTEE 19 YARRANDALE ST STANHOPE GARDENS NSW 2768 Statement 10

(Page 1 of 4)

Account Number

06 2703 10312843

Statement

Period

3 Mar 2021 - 19 Jul 2021

Closing Balance

\$51,325.81 CR

Enquiries

13 1998

(24 hours a day, 7 days a week)



Direct Investment Account

If this account has an attached overdraft limit or facility and we send you a statement every 4 or 6 months, we will update your statement preference to every 3 months as part of changes made to the new Banking Code of Practice from 1 July 2019.

Your SMSF Commonwealth Direct Investment Account specifically designed for your Self Managed Super Fund can grow your savings while you plan your next investment. Earn a competitive rate of interest on balances over \$10,000. You can enjoy instant access to your money through ATMs, NetBank, EFTPOS, telephone banking and bank branches.

Name:

ARISTA SUPER FUND PTY LTD AS TRUSTEES FO


R SMART FAMILY SUPER FUND

Note:

Have you checked your statement today? It's easy to find out more information about each of your transactions by logging on to the CommBank App or NetBank. Should you have any questions on fees or see an error please contact us on the details above. Cheque proceeds are available when cleared.

The date of transactions shown here may be different on your other transaction lists (for example, the transaction list that appears on the CommBank app).

Date	Transaction	Debit Credit	Balance
03 Mar	2021 OPENING BALANCE		\$39,728.99 CR
05 Mar	Transfer To Francis CommBank App Transfer to acc	1,000.00	\$38,728.99 CR
05 Mar	Transfer To Francis CommBank App Transfer to acc	1,000.00	\$37,728.99 CR
06 Mar	Transfer To Francis CommBank App Transfer to acc	1,000.00	\$36,728.99 CR
17 Mar	Direct Credit 000226 LLC DIST 21REC/00843686	10.20	\$36,739.19 CR
18 Mar	Transfer To Francis CommBank App Transfer to acc	1,000.00	\$35,739.19 CR
18 Mar	Transfer To Francis CommBank App Transfer to acc	1,000.00	\$34,739.19 CR
19 Mar	Transfer To Francis CommBank App Transfer to acc	1,000.00	\$33,739.19 CR
22 Mar	Transfer To Francis CommBank App Transfer to acc	1,000.00	\$32,739.19 CR
23 Mar	Transfer To Francis CommBank App Transfer to acc	1,000.00	\$31,739.19 CR
23 Mar	Transfer To Francis CommBank App Transfer to acc	1,000.00	\$30,739.19 CR



Date	Transaction	Debit	Credit	Balance
24 Mar	Transfer To Francis CommBank App Transfer to acc	1,000.00		\$29,739.19 CR
25 Mar	Direct Credit 361578 QUICKSUPER QUICKSPR2921729367		1,441.39	\$31,180.58 CR
25 Mar	Direct Credit 361578 QUICKSUPER QUICKSPR2921729368		1,719.02	\$32,899.60 CR
26 Mar	Transfer To Francis CommBank App Transfer to acc	1,000.00		\$31,899.60 CR
26 Mar	Direct Credit 088147 TLS ITM DIV 001257643275	NONCOMBOUR ON TO THE OWN THE REAL AND AN ARTHROPHY AND AN ARTHROPHY AND A THE ARTHROPH	161.60	\$32,061.20 CR
29 Mar	Transfer To Francis CommBank App Transfer to acc	1,000.00		\$31,061.20 CR
30 Mar	Transfer To Francis CommBank App Transfer to acc	1,000.00		\$30,061.20 CR
01 Apr	Credit Interest		1.49	\$30,062.69 CR
01 Apr	Transfer To Francis CommBank App Transfer to acc	1,000.00		\$29,062.69 CR
03 Apr	Transfer To Francis CommBank App Transfer to acc	1,000.00		\$28,062.69 CR
04 Apr	Transfer To Francis CommBank App Transfer to acc	1,000.00		\$27,062.69 CR
06 Apr	TAX OFFICE PAYMENTS CommBank app BPAY 7 4437370665333560 PAYG payment	770.00		\$26,292.69 CR
08 Apr	Direct Credit 458106 SOUTH32 DIVIDEND Al009/01030177		18.09	\$26,310.78 CR
09 Apr	Direct Credit 458106 RWC DIVIDEND APR21/00807889		30.00	\$26,340.78 CR
20 Apr	Direct Credit 302169 NEC ITM DIV 001259260521		104.40	\$26,445.18 CR
26 Apr	Transfer To Francis CommBank App Transfer to acc	1,000.00		\$25,445.18 CR
27 Apr	Transfer To Francis CommBank App Transfer to acc	1,000.00		\$24,445.18 CR
27 Apr	Transfer To Francis CommBank App Transfer to acc	1,000.00		\$23,445.18 CR
29 Apr	Transfer To Francis CommBank App Transfer to acc	1,000.00		\$22,445.18 CR
01 May	Credit Interest		1.08	\$22,446.26 CR
02 May	Transfer To Francis CommBank App Transfer to acc	1,000.00		\$21,446.26 CR
)2 May	Transfer To Francis CommBank App Transfer to acc	1,000.00		\$20,446.26 CR
03 May	Transfer To Francis CommBank App Transfer to acc	1,000.00		\$19,446.26 CR
				The state of the s

_		
=		=
	-	

Date	Transaction	Debit Credi	t Balance
16 May	Transfer To Francis CommBank App Transfer to acc	500.00	\$18,946.26 CR
16 May	Transfer To Francis CommBank App Transfer to acc	500.00	\$18,446.26 CR
19 May	Transfer To Francis CommBank App Transfer to acc	1,000.00	\$17,446.26 CR
20 May	Transfer To Francis CommBank App Transfer to acc	1,000.00	\$16,446.26 CR
31 May	Transfer To Francis CommBank App Transfer to acc	1,000.00	\$15,446.26 CR
01 Jun	Credit Interest	0.7	· · · · · · · · · · · · · · · · · · ·
01 Jun	Transfer To Francis CommBank App Transfer to acc	1,000.00	\$14,447.03 CR
01 Jun	Transfer To Francis CommBank App Transfer to acc	1,000.00	\$13,447.03 CR
02 Jun	Transfer To Francis CommBank App Transfer to acc	1,000.00	\$12,447.03 CR
03 Jun	Transfer To Francis CommBank App Transfer to acc	1,000.00	\$11,447.03 CR
07 Jun	Transfer To Francis CommBank App Transfer to acc	1,000.00	\$10,447.03 CR
07 Jun	Transfer To Francis CommBank App Transfer to acc	1,000.00	\$9,447.03 CR
08 Jun	Transfer From FRANCIS PHILLIPS Transfer to acc	45,000.0	0 \$54,447.03 CR
16 Jun	Transfer To Francis CommBank App Transfer to acc	1,000.00	\$53,447.03 CR
16 Jun	Transfer To Francis CommBank App Transfer to acc	1,000.00	\$52,447.03 CR
18 Jun	Transfer To Francis CommBank App Transfer to acc	1,000.00	\$51,447.03 CR
21 Jun	Transfer To Francis CommBank App Transfer to acc	1,000.00	\$50,447.03 CR
21 Jun	Transfer To Francis CommBank App Transfer to acc	1,000.00	\$49,447.03 CR
22 Jun	Transfer To Francis CommBank App Transfer to acc	1,000.00	\$48,447.03 CR
23 Jun	Transfer To Francis CommBank App Transfer to acc	1,000.00	\$47,447.03 CR
24 Jun	Transfer To Francis CommBank App Transfer to acc	1,000.00	\$46,447.03 CR
29 Jun	Direct Credit 062895 COMMONWEALTH SEC COMMSEC	4,583.0	
01 Jul	CREDIT INTEREST EARNED on this account to June 30, 2021 is \$55.93	And a second	ingen der ver er efter vertre ett i stil kristige von dien der den en en en krist ver krist ver en den en en e
01 Jul	Credit Interest	1.7	1 \$51,031.81 CR
01 Jul	Direct Credit 397204 ANZ DIVIDEND A071/00722157	350.0	

Date	Transaction		e de la companya de La companya de la co		Debit Cred	lit	Balance
16 Jul	ASIC CommBank app BPAY 1 2296133955478 ASIC annual fee				56.00		\$51,325.81 CR
19 Jul	2021 CLOSING BALANCE						\$51,325.81 CR
	Opening balance	-	Total debits	+	Total credits	=	Closing balance
	\$39,728.99 CR		\$41,826.00		\$53,422.82		\$51,325.81 CR

Date	Balance	Standard Credit Interest Rate (p.a.)
19 Jul	Less than \$10,000.00 \$10,000.00 and over	0.00% 0.05%

Note. Interest rates are effective as at the date shown but are subject to change.

Commonwealth Bank of Australia ABN 48 123 123 124 AFSL and Australian credit licence 234945



եվքիկիկիկիկի_նունդելիկիկին

005

THE TRUSTEE 19 YARRANDALE ST STANHOPE GARDENS NSW 2768

Your Statement

Statement 11

(Page 1 of 2)

Account Number

06 2703 10312843

Statement

Period

20 Jul 2021 - 2 Sep 2021

Closing Balance

\$69,381.50 CR

Enquiries

13 1998

(24 hours a day, 7 days a week)



Direct Investment Account

If this account has an attached overdraft limit or facility and we send you a statement every 4 or 6 months, we will update your statement preference to every 3 months as part of changes made to the new Banking Code of Practice from 1 July 2019.

The Commonwealth Direct Investment Account is the preferred cash account for SMSF customers. You will receive discounted brokerage when you link your CDIA to a CommSec Trading Account, and enjoy the convenience of managing your investments through NetBank and the CommBank app.

Name:

ARISTA SUPER FUND PTY LTD AS TRUSTEES FO

\$51,325.81 CR

R SMART FAMILY SUPER FUND

Note:

Have you checked your statement today? It's easy to find out more information about each of your transactions by logging on to the CommBank App or NetBank. Should you have any questions on fees or see an error please contact us on the details above. Cheque proceeds are available when cleared.

The date of transactions shown here may be different on your other transaction lists (for example, the transaction list that appears on the CommBank app).

Date	Transaction	Debit	Credit	Balance
20 Jul	2021 OPENING BALANCE			\$51,325.81 CR
26 Jul	Transfer From FRANCIS PHILLIPS Transfer to SMSF CDIA acc	3. (1. (1. (1. (1. (1. (1. (1. (1. (1. (1	500.00	\$51,825.81 CR
01 Aug	Credit Interest	70 C C C C C C C C C C C C C C C C C C C	2.18	\$51,827.99 CR
04 Aug	Transfer To Superhelp Australia CommBank App Annual administration fe	1,170.00		\$50,657.99 CR
30 Aug	TAX OFFICE PAYMENTS CommBank app BPAY 7 002009875906374421 Tax payment to ATO	978.64		\$49,679.35 CR
30 Aug	TAX OFFICE PAYMENTS CommBank app BPAY 7 4437370665333560 PAYG payment	300.00	Angusta (Agricular Sun e Commo Calemania di Agricular (Agricular Sun e Calemania (Agricular Sun e Calemania (A	\$49,379.35 CR
01 Sep	Credit Interest		2.15	\$49,381.50 CR
02 Sep	Transfer From FRANCIS PHILLIPS Transfer to Smsf		20,000.00	\$69,381.50 CR
02 Sep	2021 CLOSING BALANCE			\$69,381.50 CR
	Opening balance - Total debits	+ Total o	redits =	Closing balance

\$2,448.64

\$20,504.33

\$69,381.50 CR



ւկդերկիկիկիկեր

005

THE TRUSTEE

19 YARRANDALE ST

STANHOPE GARDENS NSW 2768

Your Statement

Statement 12 (Page 1 of 3)

Account Number 06 2703 10312843

Statement Period 3 Sep 2021 - 1 Feb 2022

Closing Balance \$40,018.14 CR

Enquiries 13 1998

(24 hours a day, 7 days a week)

Direct Investment Account

If this account has an attached overdraft limit or facility and we send you a statement every 4 or 6 months, we will update your statement preference to every 3 months as part of changes made to the new Banking Code of Practice from 1 July 2019.

The Commonwealth Direct Investment Account is the preferred cash account for SMSF customers. You will receive discounted brokerage when you link your CDIA to a CommSec Trading Account, and enjoy the convenience of managing your investments through NetBank and the CommBank app.

Name: ARISTA SUPER FUND PTY LTD AS TRUSTEES FO

R SMART FAMILY SUPER FUND

Note: Have you checked your statement today? It's easy to find out more information about each of your

transactions by logging on to the CommBank App or NetBank. Should you have any questions on fees or see an error please contact us on the details above. Cheque proceeds are available when


cleared.

The date of transactions shown here may be different on your other transaction lists (for example, the transaction list that appears on the CommBank app).

Date	Transaction	Debit	Credit	Balance
03 Sep	2021 OPENING BALANCE			\$69,381.50 CR
13 Sep	Direct Debit 062934 COMMSEC SECURITI COMMSEC	11,814.90		\$57,566.60 CR
15 Sep	Direct Credit 000226 LLC DIST AUD21/00843260		8.16	\$57,574.76 CR
23 Sep	Direct Credit 088147 TLS FNL DIV 001264832538		161.60	\$57,736.36 CR
29 Sep	Direct Debit 062934 COMMSEC SECURITI COMMSEC	4,567.35		\$53,169.01 CR
30 Sep	Direct Debit 062934 COMMSEC SECURITI COMMSEC	6,044.95		\$47,124.06 CR
01 Oct	Credit Interest		2.51	\$47,126.57 CR
06 Oct	Transfer From FRANCIS PHILLIPS Transfer back to CDiA acc		18,000.00	\$65,126.57 CR
07 Oct	Direct Credit 458106 SOUTH32 DIVIDEND RAU21/01019122		74.64	\$65,201.21 CR
07 Oct	AUTOMIC PL 166 CommBank app BPAY 3 6600344303679974 Dundas IPO	5,000.00		\$60,201.21 CR
08 Oct	Direct Credit 458106 RWC DIVIDEND OCT21/00807338		35.00	\$60,236.21 CR
12 Oct	D: + Oradit 261578 OLIICKSUPER	•	1,748.95	\$61,985.16 CR

Account Number

06 2703 10312843



Date	Transaction	Debit	Credit	Balance
20 Oct	Direct Credit 302169 NEC FNL DIV 001267786925		114.84	\$62,100.00 CR
01 Nov	Credit Interest		2.52	\$62,102.52 CR
18 Nov	Direct Debit 062934 COMMSEC SECURITI COMMSEC	21,424.85		\$40,677.67 CR
30 Nov	TAX OFFICE PAYMENTS CommBank app BPAY 7 002009875906374421 Tax payment to ATO	1,000.00		\$39,677.67 CR
	TAX OFFICE PAYMENTS CommBank app BPAY 7 4437370665333560 payment to PAYG	300.00		\$39,377.67 CR
01 Dec	Credit Interest		2.17	\$39,379.84 CR
1	Direct Credit 012721 ATO ATO007000015650123		119.97	\$39,499.81 CR
01 Jan	Credit Interest		1.67	\$39,501.48 CR
	Direct Credit 012721 ATO ATO004000015713955		411.99	\$39,913.47 CR
	Direct Credit 012721 ATO ATO002000016183218		102.99	\$40,016.46 CR
01 Feb	Credit Interest		1.68	\$40,018.14 CR
01 Eab 1	2022 CLOSING BALANCE			\$40,018.14 CR

Opening balance	-	Total debits	+	Total credits	=	Closing balance
\$69,381.50 CR		\$50,152.05		\$20,788.69		\$40,018.14 CR

Your Credit Interest Rate Summary Date Balance Standard

Credit Interest Rate (p.a.)

01 Feb Less than \$10,000.00 \$10,000.00 and over 0.00%

Note. Interest rates are effective as at the date shown but are subject to change.

Commonwealth Bank of Australia ABN 48 123 123 124 AFSL and Australian credit licence 234945

ւ իրել վիրել իրի այլ եր երել եր այլ ա

005

THE TRUSTEE 19 YARRANDALE ST STANHOPE GARDENS NSW 2768

Your Statement

Statement 13	(Page 1 of 2)
Account Number	06 2703 10312843
Statement Period 2 F	eb 2022 - 2 Mar 2022
Closing Balance	\$40,260.05 CR
Enquiries	13 1998
(24 hours	a day, 7 days a week)

Direct Investment Account

If this account has an attached overdraft limit or facility and we send you a statement every 4 or 6 months, we will update your statement preference to every 3 months as part of changes made to the new Banking Code of Practice from 1 July 2019.

The Commonwealth Direct Investment Account is the preferred cash account for SMSF customers. You will receive discounted brokerage when you link your CDIA to a CommSec Trading Account, and enjoy the convenience of managing your investments through NetBank and the CommBank app.

ARISTA SUPER FUND PTY LTD AS TRUSTEES FO Name:

R SMART FAMILY SUPER FUND

Have you checked your statement today? It's easy to find out more information about each of your Note:

transactions by logging on to the CommBank App or NetBank. Should you have any questions on fees or see an error please contact us on the details above. Cheque proceeds are available when

cleared.

The date of transactions shown here may be different on your other transaction lists (for example, the transaction list that appears on the CommBank app).

Date	Transaction				Debit	Cred	it	Balance
02 Feb	2022 OPENING BALANCE							\$40,018.14 CR
17 Feb	Direct Credit 012721 ATO ATO003000016091182					181.7	77	\$40,199.91 CR
27 Feb	Direct Credit 012721 ATO ATO001000016435883					58.0	60	\$40,258.51 CR
01 Mar	Credit Interest					1.	54	\$40,260.05 CR
	2022 CLOSING BALANCE							\$40,260.05 CR
	Opening balance	-	Total debits	+	Total o	redits	=	Closing balance
	\$40.018.14 CR		Nil		\$	241.91		\$40,260.05 CR

Your C	Your Credit Interest Rate Summary					
Date	Balance	Standard Credit Interest Rate (p.a.)				
02 Mar	Less than \$10,000.00 \$10,000.00 and over	0.00%				

\$10,000.00 and over

Note. Interest rates are effective as at the date shown but are subject to change.



Account Number 062703 10312843 Page 1 of 2

ARISTA SUPER FUND PTY LTD AS TRUSTEES FOR SMART FAMILY SUPER FUND UNIT 310 9D TERRY RD ROUSE HILL NSW Australia 2155

02 September 2022

Dear ARISTA SUPER FUND PTY LTD AS TRUSTEES FOR SMART FAMILY SUPER FUND, Here's your account information and a list of transactions from 02/03/22-30/06/22.

Account name

ARISTA SUPER FUND PTY LTD AS TRUSTEES FOR SMART FAMILY SUPER

FUND

BSB

062703

Account number

10312843

Account type

CDIA

Date opened

02/09/2016

Date	Transaction details	Amount	Balance
16 Mar 2022	Direct Credit 612445 LLC DIST INT22/00841949	\$3.42	\$40,263.47
17 Mar 2022	Direct Credit 012721 ATO ATO003000016150365	\$175.79	\$40,439.26
27 Mar 2022	Direct Credit 012721 ATO ATO002000016305120	\$58.60	\$40,497.86
01 Apr 2022	Credit Interest	\$1.71	\$40,499.57
01 Apr 2022	Direct Credit 088147 TLS ITM DIV 001274656742	\$161.60	\$40,661.17
07 Apr 2022	Direct Credit 458106 SOUTH32 DIVIDEND AI011/01013250	\$119.49	\$40,780.66
08 Apr 2022	Direct Credit 458106 RWC DIVIDEND APR22/00806739	\$31.43	\$40,812.09
14 Apr 2022	Direct Credit 012721 ATO ATO004000015901398	\$348.18	\$41,160.27
19 Apr 2022	TAX OFFICE PAYMENTS CommBank app BPAY 75556 4437370665333560 PAYG payment	-\$300.00	\$40,860.27
19 Apr 2022	TAX OFFICE PAYMENTS CommBank app BPAY 75556 002009875906374421 income tax	-\$300.00	\$40,560.27
21 Apr 2022	Direct Credit 302169 NEC ITM DIV 001276548095	\$321.16	\$40,881.43
22 Apr 2022	Direct Credit 253633 SIG FNL DIV 001276821230	\$100.00	\$40,981.43
26 Apr 2022	TAX OFFICE PAYMENTS CommBank app BPAY 75556 4437370665333560 PAYG payment	-\$618.00	\$40,363.43

Account Number 062703 10312843
Page 2 of 2

	the state of the s		
Date	Transaction details	Amount	Balance
01 May 2022	Direct Credit 012721 ATO ATO007000015920698	\$454.19	\$40,817.62
01 May 2022	Credit Interest	\$1.68	\$40,819.30
16 May 2022	TAX OFFICE PAYMENTS CommBank app BPAY 75556 4437370665333560 PAYG payment	-\$300.00	\$40,519.30
16 May 2022	TAX OFFICE PAYMENTS CommBank app BPAY 75556 002009875906374421 income tax	-\$300.00	\$40,219.30
19 May 2022	Direct Credit 012721 ATO ATO001100015813188	\$681.29	\$40,900.59
29 May 2022	Direct Credit 012721 ATO ATO001000016667190	\$201.34	\$41,101.93
31 May 2022	Transfer To Superhelp Australia CommBank App Fee for smart family sup	-\$1,275.00	\$39,826.93
01 Jun 2022	Credit Interest	\$3.07	\$39,830.00
08 Jun 2022	Direct Credit 062895 COMMONWEALTH SEC COMMSEC	\$1,591.76	\$41,421.76
16 Jun 2022	Direct Credit 012721 ATO ATO004000016074321	\$441.86	\$41,863.62
	TAX OFFICE PAYMENTS CommBank app BPAY 75556 4437370665333560 PAYG payment	-\$300.00	\$41,563.62
	TAX OFFICE PAYMENTS CommBank app BPAY 75556 002009875906374421 SMSF Tax payment	-\$300.00	\$41,263.62

Any pending transactions haven't been included in this list. Proceeds of cheques aren't available until cleared.

If you have questions or need more information, go to commbank.com.au/support.

Yours sincerely,

3/hy.

61800 - Distributions Receivable

2022 Financial Year

Preparer Desiree Y	utuc	Reviewer Steven Lee	Status	S Completed	
Account Code	Description		CY Balance	LY Balance	Change
LLC.AXW	Lendlease Group		\$3.60	\$2.76	30.43%
		TOTAL	CY Balance	LY Balance	:
			\$3.60	\$2.76	

Supporting Documents

- O General Ledger Report

Standard Checklist

 $\hfill\square$ Review aging of amounts receivable and comment on any delay in payment

SMART FAMILY SUPER FUND

General Ledger

As at 30 June 2022

Transaction Date	Description	Units	Debit	Credit	Balance \$
Distributions R	eceivable (61800)				
Lendlease Gr	oup (LLC.AXW)				
01/07/2021	Opening Balance				2.76 DR
16/03/2022	Direct Credit 612445 LLC DIST INT22/00841949			2.76	0.00 DR
30/06/2022	LLC.AXW Year End Accrual		3.60		3.60 DR
			3.60	2.76	3.60 DR

Total Debits: 3.60
Total Credits: 2.76



Lendlease Corporation Limited ABN 32 000 226 228 and

Lendlease Responsible Entity Limited ABN 72 122 883 185 AFS Licence 308983 as responsible entity for Lendlease Trust ABN 39 944 184 773 ARSN 128 052 595

→ 001832 005 LLC

ւսրիասիկուհ**յունիանիակիկիի**

ARISTA SUPER FUND PTY LTD <SMART FAMILY SUPER FUND A/C> UNIT 310 9D TERRY RD ROUSE HILL NSW 2155

Update your information:

www.investorcentre.com/au/contact

 \searrow

By Mail:

Computershare Investor Services Pty Limited GPO Box 2975 Melbourne VIC 3001 Australia

Enquiries:

(within Australia) 1800 230 300 (international) +61 3 9946 4460 lendlease@computershare.com.au

Holder Identification Number (HIN)

HIN WITHHELD

ASX Code LLC
TFN/ABN Status* Quoted
Record Date 29 August 2022
Payment Date 21 September 2022
Direct Credit Reference No. 839334

2022 Final Distribution

This distribution statement details your final distribution for the period ended 30 June 2022. This distribution is payable on the securities that were registered in your name as at the Record Date. If you are in any doubt as to your tax position you should seek professional advice.

Class Description	Amount per Security	Number of Securities	Franked Amount	Unfranked Amount	Distribution	Gross Payment
Lendlease Corporation Limited shares	5.704257 cents	68	\$2.91	\$0.97	\$0.00	\$3.88
Lendlease Trust units	5.295743 cents	68	\$0.00	\$0.00	\$3.60	\$3.60
Total - Stapled Securities	11.000000 cents	68	\$2.91	\$0.97	\$3.60	\$7.48
				Less resident withholding	g tax *	\$0.00
The final distribution of \$	S0.11 per Stapled Se	curity is comprised	of a partially		aldia a tass A	<u>фо оо</u>

The final distribution of \$0.11 per Stapled Security is comprised of a partially franked dividend of 5.704257 cents per share paid by Lendlease Corporation Limited and a trust distribution of 5.295743 cents per unit paid by Lendlease Trust. The dividend paid by Lendlease Corporation Limited is 75% franked at the company tax rate of 30%. The unfranked portion of the dividend has been declared to be conduit foreign income. The dividend is not subject to non-resident withholding tax.

\$0.97	\$3.60	\$7.48
Less resident withholding tax *		\$0.00
Less non-resident withholding tax ^		\$0.00
Net Payment		\$7.48
Franking Credit		\$1.25

For the foreseeable future, Lendlease Corporation Limited is currently forecasting to be in a position to partially frank its dividends. Lendlease Corporation Limited's ability to fund unfranked dividends, either fully or partly, from the conduit foreign income account is limited. Non-resident securityholders will be subject to non-resident withholding tax on any future unfranked dividend that is not declared to be conduit foreign income.

Important Information is also contained on the back of this page

Your Payment Instruction

COMMONWEALTH BANK OF AUSTRALIA BSB: 062-703 Account number: XXXXXX43

Amount Deposited

\$7.48

^ Non-Resident Withholding tax

10% non-resident interest withholding tax has been deducted from that portion of the Lendlease Trust distribution referable to Australian interest income, being 1.006672 cents per unit.

The 'Fund Payment' of 2.033386 cents per unit will have MIT non-resident withholding tax deducted depending on the country recorded as your address. The withholding amount is calculated based on 1.299163 cents per unit deducted at either 15% or 30% and the 0.734223 cents per unit that is attributable to a fund payment from a clean building managed investment trust which is deducted at either 10% or 30%.

Fund Payment Notice (relevant for distributions to residents outside of Australia)

For withholding tax purposes, this distribution includes a 'Fund Payment' of 2.033386 cents per unit, pursuant to Subdivisions 12-H and 12A-B of the Taxation Administration Act 1953 in respect of Lendlease Trust's income year ended 30 June 2022. Lendlease Trust declares that it is a withholding MIT for the purpose of Subdivision 12-H of the Taxation Administration Act 1953 in respect of the income year ended 30 June 2022. The 'Fund Payment' includes an amount of 0.734223 cents per unit that is attributable to a fund payment from a clean building managed investment trust.

Australian resident securityholders should not rely on the Fund Payment Notice for the purposes of completing their income tax returns. Details of the Lendlease Trust distribution components for the year ended 30 June 2022 will be provided in a tax statement in September 2022.

Within the fund payment, the amount attributable to non-concessional MIT income (NCMI) is Nil. The amount that is "Excluded from NCMI" as a result of transitional provisions is nil.

Note 1: An annual tax statement will be issued to securityholders for the year ended 30 June 2022. Do not use this statement to complete your 2022 Tax Return.

Note 2: If you require your payment to be re-issued, you may be charged an administration fee which will be deducted from your payment.

Distribution Reinvestment Plan

Please contact Computershare on 1800 230 300 (or +61 3 9946 4460 if you are calling from overseas) if you would like further information on the DRP.

68000 - Sundry Debtors

2022 Financial Year

Preparer Desiree Y	utuc	Reviewer Steven Lee	Status	s Completed	
Account Code	Description		CY Balance	LY Balance	Change
68000	Sundry Debtors		\$300.00	\$500.00	(40)%
		TOTAL	CY Balance	LY Balance	
			\$300.00	\$500.00	

Supporting Documents

- O General Ledger Report
- O ATO Income Tax.pdf 68000
- \$500 repayment by member.pdf 68000

Standard Checklist

☐ Match to Source Documentation

SMART FAMILY SUPER FUND

General Ledger

As at 30 June 2022

Transaction Date	Description	Units	Debit	Credit	Balance \$
Sundry Debtors	s (68000)				
Sundry Debto	ors (68000)				
01/07/2021	Opening Balance				500.00 DR
26/07/2021	Transfer From FRANCIS PHILLIPS Transfer to SMSF CDIA acc			500.00	0.00 DR
16/06/2022	(ITA credit) TAX OFFICE PAYMENTS CommBank app BPAY 75556 002009875906374421 SMSF Tax payment		300.00		300.00 DR
			300.00	500.00	300.00 DR

Total Debits: 300.00
Total Credits: 500.00



Agent SUPERHELP AUSTRALIA PTY LTD Client THE TRUSTEE FOR SMART

FAMILY SUPER FUND

ABN 43 737 066 533 **TFN** 987 590 637

Income tax 002

 Date generated
 24/02/2022

 Overdue
 \$3,000.00 DR

Not yet due \$0.00

Balance \$3,000.00 DR

Transactions

6 results found - from 24 February 2020 to 24 February 2022 sorted by processed date ordered newest to oldest

Processed date	Effective date	Description	Debit (DR)	Credit (CR)	Balance
1 Sep 2021	1 Sep 2021	General interest charge			\$3,000.00 DR
31 Aug 2021	30 Aug 2021	Payment received		\$978.64	\$3,000.00 DR
12 Aug 2021	1 Jul 2021	General interest charge			\$3,978.64 DR
11 Aug 2021	15 Jun 2021	Tax return Self Man Superfund - Income Tax for the period from 01 Jul 19 to 30 Jun 20	\$2,113.00		\$3,978.64 DR
3 Aug 2020	1 Jul 2020	General interest charge			\$1,865.64 DR
13 Jul 2020	30 Jun 2020	Tax return Self Man Superfund - Income Tax for the period from 01 Jul 18 to 30 Jun 19	\$1,865.64		\$1,865.64 DR



Superhelp Support <support@superhelp.com.au>

Fwd: St.George Internet Banking Payment - Copy of receipt

1 message

FRANCIS PHILLIPS <francis_xavier2009@hotmail.com> To: "support@superhelp.com.au" <support@superhelp.com.au> Mon, Jul 26, 2021 at 2:55 PM

Hi Sandra.

Please see the payment transfer to account.

Thanks. **Francis**

Sent from my iPhone

Begin forwarded message:

From: "Internetadmin@stgeorge.com.au" <Internetadmin@stgeorge.com.au>

Date: 26 July 2021 at 2:52:39 pm AEST

To: "francis_xavier2009@hotmail.com" <francis_xavier2009@hotmail.com>

Subject: St.George Internet Banking Payment - Copy of receipt



St.George Bank - Payment

M 0142 4930 **Receipt Number:** Date: 26/07/2021

Time: 02:52 PM Sydney Time **Transfer From:** 112879 #####2330 **Transfer To:** FRANCIS CDIA SFSF

BSB: 062703

Account Number: #####2843

Amount: \$500.00

Transfer Made by: FRANCIS PHILLIPS

Transfer to SMSF CDIA acc **Description:**

Note: Osko payments are typically received in a few seconds but may take longer.

For assistance, please call the St.George Bank Internet Banking Helpdesk on 1300 555 203, 24 hours a day, seven days.

Thank you for using Internet Banking.

Important Information:

St.George Bank will NEVER send an email which includes a link that redirects you to logon to Internet Banking or asks you to verify your account details, PIN, passwords or personal information.

Issued by St.George Bank - A Division of Westpac Banking Corporation ABN 33 007 457 141 AFSL 233714

72300 - Derivatives (Options, Hybrids, Future Contracts)

2022 Financial Year

Preparer Desire	e Yutuc	Reviewer Stev	en Lee	Status Completed			
Account Code	Description	CY Units	CY Balance	LY Units	LY Balance	Change	
DUNO.AX	Dundas Minerals Limited	12500.000000	\$337.50			100%	
	TOTAL	CY Units	CY Balance	LY Units	LY Balance	-	
		12500.000000	\$337.50				

Supporting Documents

O Investment Movement Report Report

Standard Checklist

□.	Attach	Investment	Movement	Report
----	--------	------------	----------	--------

- ☐ Attach relevant Statements and Source Documentation
- \square Ensure all Investments are valued correctly at June 30
- \square Ensure the investment is in accordance with the fund's investment strategy
- ☐ Ensure the investment is in accordance with the SIS Act

SMART FAMILY SUPER FUND

Investment Movement Report

As at 30 June 2022

Investment	Opening Ba	alance	Addition	ns		Disposals		С	losing Balance	
	Units	Cost	Units	Cost	Units	Cost	Accounting Profit/(Loss)	Units	Cost	Market Value
Bank Accounts										
CBA CDIA **	*843									
		51,030.10		46,583.21		(56,349.69)			41,263.62	41,263.62
	_	51,030.10		46,583.21		(56,349.69)			41,263.62	41,263.62
Derivatives (Op	tions, Hybrids, F	uture Contracts)								
DUNO.AX - [Dundas Minerals L	_imited								
			12,500.00	0.00				12,500.00	0.00	337.50
	-			0.00					0.00	337.50
Loans to Assoc	iated Entities (In	house loans)								
LNTOTRSTE	- Loan to Trustee	Э								
		38,000.00				(38,000.00)			0.00	0.00
		38,000.00				(38,000.00)			0.00	0.00
Shares in Listed	d Companies (Au	ıstralian)								
AKE.AX - All	kem Limited									
			1,593.00	15,165.36				1,593.00	15,165.36	16,423.83
ALG.AX - Ard	dent Leisure Grou	p Limited								
	1,172.00	1,172.00			(1,172.00)	(1,172.00)	419.76		0.00	
ANZ.AX - Au	stralia And New Z	ealand Banking Gr	oup Limited							
	500.00	15,324.95			(500.00)	(15,324.95)	(1,462.40)		0.00	
CPH.AX - Cr	eso Pharma Limit	ed								
	16,111.00	10,365.77	40,000.00	5,119.95				56,111.00	15,485.72	1,963.89
CPHO.AX - (Creso Pharma Lim	nited - Options @ \$	0.80 Exp 21/08/202	0						
			18,704.00	0.00				18,704.00	0.00	93.52
										/02/2022 46.22.59

03/03/2023 16:33:58

SMART FAMILY SUPER FUND Investment Movement Report

As at 30 June 2022

Investment	Opening Bal	lance	Additio	ns		Disposals		С	losing Balance	
	Units	Cost	Units	Cost	Units	Cost	Accounting Profit/(Loss)	Units	Cost	Market Value
DUN.AX - D	undas Minerals Lim	nited								
			25,000.00	5,000.00				25,000.00	5,000.00	2,325.00
GXY.AX - G	alaxy Resources Li	mited								
	2,800.00	7,206.40			(2,800.00)	(7,206.40)	7,958.96		0.00	
KNI.AX - Ku	niko Limited									
			2,500.00	4,244.95				2,500.00	4,244.95	1,550.00
NCZ.AX - No	ew Century Resour	ces Limited								
	20,000.00	5,311.40			(18,666.00)			1,334.00	5,311.40	2,227.78
NCZN.AX - I	New Century Resor	urces Limited								
			5,000.00		(5,000.00)	0.00			0.00	
NEC.AX - N	ine Entertainment C	Co. Holdings Limite	ed							
	2,088.00	3,743.85	2,500.00	6,694.95				4,588.00	10,438.80	8,373.10
ORE.AX - O	rocobre Limited									
			1,593.00	15,165.36	(1,593.00)	(15,165.36)	0.00		0.00	
PLS.AX - Pil	lbara Minerals Limit	ted								
	4,527.00	3,389.67						4,527.00	3,389.67	10,366.83
QAN.AX - Q	antas Airways Limi	ted								
	250.00	1,227.48	1,500.00	8,779.95				1,750.00	10,007.43	7,822.50
RWC.AX - R	Reliance Worldwide	Corporation Limite	ed							
	500.00	1,701.65						500.00	1,701.65	2,020.00
SIG.AX - Sig	gma Healthcare Lim	nited								
			10,000.00	6,044.95				10,000.00	6,044.95	5,800.00
S32.AX - So	outh32 Limited									
	1,000.00	2,684.95						1,000.00	2,684.95	3,940.00

03/03/2023 16:33:58

SMART FAMILY SUPER FUND Investment Movement Report

As at 30 June 2022

Investment	Opening Bal	ance	Addition	s		Disposals		Closing Balance		
	Units	Cost	Units	Cost	Units	Cost	Accounting Profit/(Loss)	Units	Cost	Market Value
TLS.AX - Tels	stra Corporation Li	mited.								
	2,020.00	8,992.60						2,020.00	8,992.60	7,777.00
WEB.AX - We	ebjet Limited									
			1,500.00	9,649.95				1,500.00	9,649.95	8,010.00
Z1P.AX - Zip	Co Limited.									
	500.00	1,496.60	1,000.00	5,809.95	(1,500.00)	(7,306.55)			0.00	
ZIP.AX - ZIP	Co Limited									
			1,500.00	7,306.55				1,500.00	7,306.55	660.00
		62,617.32		88,981.92		(46,175.26)	6,916.32		105,423.98	79,353.45
Stapled Securiti	es									
LLC.AXW - L	endlease Group									
	68.00	866.26						68.00	866.26	619.48
		866.26							866.26	619.48
Units in Listed U	Jnit Trusts (Austi	alian)								
CRYP.AX - B	etashares Crypto	Innovators Etf								
			1,000.00	11,369.95				1,000.00	11,369.95	2,230.00
				11,369.95					11,369.95	2,230.00
	_	152,513.68		146,935.08		(140,524.95)	6,916.32		158,923.81	123,804.05

74200 - Loans to Associated Entities (In house loans)

2022 Financial Year

Preparer Desired	e Yutuc	Reviewer Stev	ren Lee	Status Completed		
Account Code	Description	CY Units	CY Balance	LY Units	LY Balance	Change
LNTOTRSTE	Loan to Trustee				\$38,000.00	100%
	TOTAL	CY Units	CY Balance	LY Units	LY Balance	
					\$38,000.00	

Supporting Documents

O Investment Movement Report Report

Standard Checklist

	details	of the	borrower'	s re	lationship	to the	SMSF
∩ ∧#toob	loveoto	nant 1/1	lavamant	Dan	ort		

☐ Attach Investment Movement Report☐ Ensure all Investments are valued correctly at June 30

☐ Ensure the investment is in accordance with the Fund's investment strategy

 $\hfill\square$ Ensure the investment is in accordance with the SIS Act

☐ Sight original Loan Agreement

SMART FAMILY SUPER FUND

Investment Movement Report

As at 30 June 2022

Investment	Opening Ba	alance	Addition	ns		Disposals		С	losing Balance	
	Units	Cost	Units	Cost	Units	Cost	Accounting Profit/(Loss)	Units	Cost	Market Value
Bank Accounts										
CBA CDIA **	*843									
		51,030.10		46,583.21		(56,349.69)			41,263.62	41,263.62
	_	51,030.10		46,583.21		(56,349.69)			41,263.62	41,263.62
Derivatives (Op	tions, Hybrids, F	uture Contracts)								
DUNO.AX - [Dundas Minerals L	_imited								
			12,500.00	0.00				12,500.00	0.00	337.50
	-			0.00					0.00	337.50
Loans to Assoc	iated Entities (In	house loans)								
LNTOTRSTE	- Loan to Trustee	Э								
		38,000.00				(38,000.00)			0.00	0.00
		38,000.00				(38,000.00)			0.00	0.00
Shares in Listed	d Companies (Au	ıstralian)								
AKE.AX - All	kem Limited									
			1,593.00	15,165.36				1,593.00	15,165.36	16,423.83
ALG.AX - Ard	dent Leisure Grou	p Limited								
	1,172.00	1,172.00			(1,172.00)	(1,172.00)	419.76		0.00	
ANZ.AX - Au	stralia And New Z	ealand Banking Gr	oup Limited							
	500.00	15,324.95			(500.00)	(15,324.95)	(1,462.40)		0.00	
CPH.AX - Cr	eso Pharma Limit	ed								
	16,111.00	10,365.77	40,000.00	5,119.95				56,111.00	15,485.72	1,963.89
CPHO.AX - (Creso Pharma Lim	nited - Options @ \$	0.80 Exp 21/08/202	0						
			18,704.00	0.00				18,704.00	0.00	93.52
										/02/2022 46.22.59

03/03/2023 16:33:58

SMART FAMILY SUPER FUND Investment Movement Report

As at 30 June 2022

Investment	Opening Bal	lance	Additio	ns		Disposals		С	losing Balance	
	Units	Cost	Units	Cost	Units	Cost	Accounting Profit/(Loss)	Units	Cost	Market Value
DUN.AX - D	undas Minerals Lim	nited								
			25,000.00	5,000.00				25,000.00	5,000.00	2,325.00
GXY.AX - G	alaxy Resources Li	mited								
	2,800.00	7,206.40			(2,800.00)	(7,206.40)	7,958.96		0.00	
KNI.AX - Ku	niko Limited									
			2,500.00	4,244.95				2,500.00	4,244.95	1,550.00
NCZ.AX - No	ew Century Resour	ces Limited								
	20,000.00	5,311.40			(18,666.00)			1,334.00	5,311.40	2,227.78
NCZN.AX - I	New Century Resor	urces Limited								
			5,000.00		(5,000.00)	0.00			0.00	
NEC.AX - N	ine Entertainment C	Co. Holdings Limite	ed							
	2,088.00	3,743.85	2,500.00	6,694.95				4,588.00	10,438.80	8,373.10
ORE.AX - O	rocobre Limited									
			1,593.00	15,165.36	(1,593.00)	(15,165.36)	0.00		0.00	
PLS.AX - Pil	lbara Minerals Limit	ted								
	4,527.00	3,389.67						4,527.00	3,389.67	10,366.83
QAN.AX - Q	antas Airways Limi	ted								
	250.00	1,227.48	1,500.00	8,779.95				1,750.00	10,007.43	7,822.50
RWC.AX - R	Reliance Worldwide	Corporation Limite	ed							
	500.00	1,701.65						500.00	1,701.65	2,020.00
SIG.AX - Sig	gma Healthcare Lim	nited								
			10,000.00	6,044.95				10,000.00	6,044.95	5,800.00
S32.AX - So	outh32 Limited									
	1,000.00	2,684.95						1,000.00	2,684.95	3,940.00

03/03/2023 16:33:58

SMART FAMILY SUPER FUND Investment Movement Report

As at 30 June 2022

Investment	Opening Bal	ance	Addition	s		Disposals		Closing Balance		
	Units	Cost	Units	Cost	Units	Cost	Accounting Profit/(Loss)	Units	Cost	Market Value
TLS.AX - Tels	stra Corporation Li	mited.								
	2,020.00	8,992.60						2,020.00	8,992.60	7,777.00
WEB.AX - We	ebjet Limited									
			1,500.00	9,649.95				1,500.00	9,649.95	8,010.00
Z1P.AX - Zip	Co Limited.									
	500.00	1,496.60	1,000.00	5,809.95	(1,500.00)	(7,306.55)			0.00	
ZIP.AX - ZIP	Co Limited									
			1,500.00	7,306.55				1,500.00	7,306.55	660.00
		62,617.32		88,981.92		(46,175.26)	6,916.32		105,423.98	79,353.45
Stapled Securiti	es									
LLC.AXW - L	endlease Group									
	68.00	866.26						68.00	866.26	619.48
		866.26							866.26	619.48
Units in Listed U	Jnit Trusts (Austi	alian)								
CRYP.AX - B	etashares Crypto	Innovators Etf								
			1,000.00	11,369.95				1,000.00	11,369.95	2,230.00
				11,369.95					11,369.95	2,230.00
	_	152,513.68		146,935.08		(140,524.95)	6,916.32		158,923.81	123,804.05

77600 - Shares in Listed Companies (Australian)

2022 Financial Year

Preparer Desiree	Yutuc	Reviewer Ste	ven Lee	Status	s Completed	
Account Code	Description	CY Units	CY Balance	LY Units	LY Balance	Change
AKE.AX	Allkem Limited	1593.000000	\$16,423.83			100%
ALG.AX	Ardent Leisure Group Limited	0.000000		1172.000000	\$1,148.56	100%
ANZ.AX	Australia And New Zealand Banking Group Limited	0.000000		500.000000	\$14,075.00	100%
CPH.AX	Creso Pharma Limited	56111.000000	\$1,963.89	16111.000000	\$2,255.54	(12.93)%
СРНО.АХ	Creso Pharma Limited - Options @ \$0.80 Exp 21/08 /2020	18704.000000	\$93.52	0.000000		100%
DUN.AX	Dundas Minerals Limited	25000.000000	\$2,325.00			100%
GXY.AX	Galaxy Resources Limited	0.000000		2800.000000	\$10,276.00	100%
KNI.AX	Kuniko Limited	2500.000000	\$1,550.00			100%
NCZ.AX	New Century Resources Limited	1334.000000	\$2,227.78	20000.000000	\$4,300.00	(48.19)%
NCZN.AX	New Century Resources Limited	0.000000				0%
NEC.AX	Nine Entertainment Co. Holdings Limited	4588.000000	\$8,373.10	2088.000000	\$6,076.08	37.8%
ORE.AX	Orocobre Limited	0.000000				0%
PLS.AX	Pilbara Minerals Limited	4527.000000	\$10,366.83	4527.000000	\$6,564.15	57.93%

Account Code	Description	CY Units	CY Balance	LY Units	LY Balance	Change
QAN.AX	Qantas Airways Limited	1750.000000	\$7,822.50	250.000000	\$1,165.00	571.46%
RWC.AX	Reliance Worldwide Corporation Limited	500.000000	\$2,020.00	500.000000	\$2,630.00	(23.19)%
S32.AX	South32 Limited	1000.000000	\$3,940.00	1000.000000	\$2,930.00	34.47%
SIG.AX	Sigma Healthcare Limited	10000.000000	\$5,800.00			100%
TLS.AX	Telstra Corporation Limited.	2020.000000	\$7,777.00	2020.000000	\$7,595.20	2.39%
WEB.AX	Webjet Limited	1500.000000	\$8,010.00			100%
Z1P.AX	Zip Co Limited.	0.000000		500.000000	\$3,785.00	100%
ZIP.AX	ZIP Co Limited	1500.000000	\$660.00			100%
	TOTAL	CY Units	CY Balance	LY Units	LY Balance	

Supporting Documents

- O Balance Review Report (Report)
- O Investment Movement Report Report
- ° 2821159_2022EOFYMerged.pdf

Standard Checklist

☐ Attach Balance Review Report	
☐ Attach copies of HIN/SRN or Chess Statements, Broker Statements, Contract Notes Corporate Action doc	umentation and
any other relevant Source Documentation	
☐ Attach Investment Movement Report	
☐ Ensure all Investments are valued correctly at June 30	
☐ Ensure the investment is in accordance with the Fund's investment strategy	

\$79,353.45

51468.000000

\$62,800.53

132627.000000

SMART FAMILY SUPER FUND

Balance Review Report

As at 30 June 2022

vestment Code						BGL Ledger	Variance
			Data Feed Provider	Balance Date	Balance Amount	Balance	
0400	Bank Accounts						
BA10312843	CBA CDIA ***843					41,263.62	
2300	Derivatives (Options, Hybrids, Future Contracts)						
UNO.AX	Dundas Minerals Limited					12,500.0000	
7600	Shares in Listed Companies (Australian)						
KE.AX	Allkem Limited				Setup	1,593.0000	1,593.0000
PHO.AX	Creso Pharma Limited - Options @ \$0.80 Exp 21/08/2020					18,704.0000	
PH.AX	Creso Pharma Limited				Verify	56,111.0000	56,111.0000
UN.AX	Dundas Minerals Limited				Verify	25,000.0000	25,000.0000
NI.AX	Kuniko Limited				Verify	2,500.0000	2,500.0000
CZ.AX	New Century Resources Limited				Verify	1,334.0000	1,334.0000
EC.AX	Nine Entertainment Co. Holdings Limited				Setup	4,588.0000	4,588.0000
LS.AX	Pilbara Minerals Limited				Setup	4,527.0000	4,527.0000
AN.AX	Qantas Airways Limited				Setup	1,750.0000	1,750.0000
WC.AX	Reliance Worldwide Corporation Limited				Setup	500.0000	500.0000
IG.AX	Sigma Healthcare Limited				Setup	10,000.0000	10,000.0000
32.AX	South32 Limited				Setup	1,000.0000	1,000.0000
LS.AX	Telstra Corporation Limited.				Setup	2,020.0000	2,020.0000
/EB.AX	Webjet Limited				Setup	1,500.0000	1,500.0000
IP.AX	ZIP Co Limited				Setup	1,500.0000	1,500.0000

SMART FAMILY SUPER FUND Balance Review Report

As at 30 June 2022

Investment Code Investment Name		Holding Reference		Third Party Data		BGL Ledger	Variance
			Data Feed Provider	Balance Date	Balance Amount	Balance	Variatio
78000	Stapled Securities						
LLC.AX	Lendlease Group				Setup	68.0000	68.0000
78200	Units in Listed Unit Trusts (Australian)						
CRYP.AX	Betashares Crypto Innovators Etf				Setup	1,000.0000	1,000.0000

SMART FAMILY SUPER FUND

Investment Movement Report

As at 30 June 2022

Investment	Opening Ba	alance	Addition	ns		Disposals		С	losing Balance	
	Units	Cost	Units	Cost	Units	Cost	Accounting Profit/(Loss)	Units	Cost	Market Value
Bank Accounts										
CBA CDIA **	*843									
		51,030.10		46,583.21		(56,349.69)			41,263.62	41,263.62
	_	51,030.10		46,583.21		(56,349.69)			41,263.62	41,263.62
Derivatives (Op	tions, Hybrids, F	uture Contracts)								
DUNO.AX - [Dundas Minerals L	_imited								
			12,500.00	0.00				12,500.00	0.00	337.50
	-			0.00					0.00	337.50
Loans to Assoc	iated Entities (In	house loans)								
LNTOTRSTE	- Loan to Trustee	Э								
		38,000.00				(38,000.00)			0.00	0.00
		38,000.00				(38,000.00)			0.00	0.00
Shares in Listed	d Companies (Au	ıstralian)								
AKE.AX - All	kem Limited									
			1,593.00	15,165.36				1,593.00	15,165.36	16,423.83
ALG.AX - Ard	dent Leisure Grou	p Limited								
	1,172.00	1,172.00			(1,172.00)	(1,172.00)	419.76		0.00	
ANZ.AX - Au	stralia And New Z	ealand Banking Gr	oup Limited							
	500.00	15,324.95			(500.00)	(15,324.95)	(1,462.40)		0.00	
CPH.AX - Cr	eso Pharma Limit	ed								
	16,111.00	10,365.77	40,000.00	5,119.95				56,111.00	15,485.72	1,963.89
CPHO.AX - (Creso Pharma Lim	nited - Options @ \$	0.80 Exp 21/08/202	0						
			18,704.00	0.00				18,704.00	0.00	93.52
										/02/2022 46.22.59

03/03/2023 16:33:58

SMART FAMILY SUPER FUND Investment Movement Report

As at 30 June 2022

Investment	Opening Bal	lance	Additio	ns		Disposals		С	losing Balance	
	Units	Cost	Units	Cost	Units	Cost	Accounting Profit/(Loss)	Units	Cost	Market Value
DUN.AX - D	undas Minerals Lim	nited								
			25,000.00	5,000.00				25,000.00	5,000.00	2,325.00
GXY.AX - G	alaxy Resources Li	mited								
	2,800.00	7,206.40			(2,800.00)	(7,206.40)	7,958.96		0.00	
KNI.AX - Ku	niko Limited									
			2,500.00	4,244.95				2,500.00	4,244.95	1,550.00
NCZ.AX - No	ew Century Resour	ces Limited								
	20,000.00	5,311.40			(18,666.00)			1,334.00	5,311.40	2,227.78
NCZN.AX - I	New Century Resor	urces Limited								
			5,000.00		(5,000.00)	0.00			0.00	
NEC.AX - N	ine Entertainment C	Co. Holdings Limite	d							
	2,088.00	3,743.85	2,500.00	6,694.95				4,588.00	10,438.80	8,373.10
ORE.AX - O	rocobre Limited									
			1,593.00	15,165.36	(1,593.00)	(15,165.36)	0.00		0.00	
PLS.AX - Pil	lbara Minerals Limit	ted								
	4,527.00	3,389.67						4,527.00	3,389.67	10,366.83
QAN.AX - Q	antas Airways Limi	ted								
	250.00	1,227.48	1,500.00	8,779.95				1,750.00	10,007.43	7,822.50
RWC.AX - R	Reliance Worldwide	Corporation Limite	ed							
	500.00	1,701.65						500.00	1,701.65	2,020.00
SIG.AX - Sig	gma Healthcare Lim	nited								
			10,000.00	6,044.95				10,000.00	6,044.95	5,800.00
S32.AX - So	outh32 Limited									
	1,000.00	2,684.95						1,000.00	2,684.95	3,940.00

03/03/2023 16:33:58

SMART FAMILY SUPER FUND Investment Movement Report

As at 30 June 2022

Investment	Opening Bal	ance	Addition	s		Disposals		С	losing Balance	
	Units	Cost	Units	Cost	Units	Cost	Accounting Profit/(Loss)	Units	Cost	Market Value
TLS.AX - Tels	stra Corporation Li	mited.								
	2,020.00	8,992.60						2,020.00	8,992.60	7,777.00
WEB.AX - We	ebjet Limited									
			1,500.00	9,649.95				1,500.00	9,649.95	8,010.00
Z1P.AX - Zip	Co Limited.									
	500.00	1,496.60	1,000.00	5,809.95	(1,500.00)	(7,306.55)			0.00	
ZIP.AX - ZIP	Co Limited									
			1,500.00	7,306.55				1,500.00	7,306.55	660.00
		62,617.32		88,981.92		(46,175.26)	6,916.32		105,423.98	79,353.45
Stapled Securiti	es									
LLC.AXW - L	endlease Group									
	68.00	866.26						68.00	866.26	619.48
		866.26							866.26	619.48
Units in Listed U	Jnit Trusts (Austi	alian)								
CRYP.AX - B	etashares Crypto	Innovators Etf								
			1,000.00	11,369.95				1,000.00	11,369.95	2,230.00
				11,369.95					11,369.95	2,230.00
	_	152,513.68		146,935.08		(140,524.95)	6,916.32		158,923.81	123,804.05

Financial Year Summary

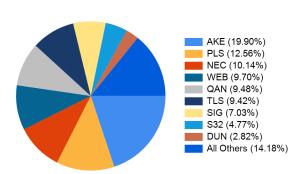
1 JULY 2021 - 30 JUNE 2022



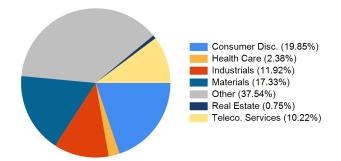
Portfolio Valuation	Account Number	Account Name	Value as at 30 June 2022
Shares	2821159	ARISTA SUPER FUND PTY LTD <smart a="" c="" family="" fund="" super=""></smart>	\$82,540.43
CDIA	10312843	ARISTA SUPER FUND PTY LTD ITF SMART FAMILY SUPER FUND	\$41,263.62
TOTAL PORTFOLIO VALUE			\$123,804.05

Allocation as at 30 June 2022

Shares in your portfolio



Sectors in your portfolio



Estimated Interest & Dividends	2021-2022 Financial Year
Est. Franked Dividends	\$1,416.63
Est. Unfranked Dividends	\$64.69
Est. Franking Credits	\$607.14
Est. Interest Received from Interest Rate Securities	\$0.00
Interest Received from Cash Account(s)	\$24.59
TOTAL INCOME	\$1 505 91

Fees & Charges	2021-2022 Financial Year
Total Brokerage (inc. GST)	\$219.50
Total Subscriptions (inc. GST)	\$0.00
Other Fees (inc. GST)	\$0.00
TOTAL FEES & CHARGES	\$219.50

Financial Year Summary

1 JULY 2021 - 30 JUNE 2022



This statement only provides information for CDIA accounts that have been designated as the settlement account for your Commonwealth Securities Limited Share Trading account as at 30 June. Please refer to NetBank for interest income from all other CBA accounts.

The interest shown is net of any non-resident or TFN withholding tax (if applicable). Please refer to Netbank for bank fees paid on your designated CDIA settlement account in the financial year.

The total brokerage outlined does not include any rebates you may have received over the financial year. Refer to your transaction statement records for this information.

This report only includes an estimate of dividends paid for holdings held with Commonwealth Securities Limited as at the ex-dividend date. For instance, any dividends paid prior to holdings being transferred to Commonwealth Securities Limited are not included.

This statement is an estimated summary document only and it is not intended to replace any document which contains information that may be required for taxation purposes. You should therefore refer to your CHESS statements, dividend statements, confirmation contract notes and other investment or bank account statements for your records in this regard. This statement may not include information on accounts which have been closed, switched product type, transferred Holder Identification Number (HIN), or switched Participant Identification Number (PID) during the financial year.

This statement is issued by Commonwealth Securities Limited ABN 60 067 254 399 AFSL 238814, a market participant of ASX and Cboe Australia Pty Ltd (formerly Chi-X Australia Pty Limited), a clearing participant of ASX Clear Pty Limited and a settlement participant of ASX Settlement Pty Limited. Commonwealth Securities Limited is a wholly owned but non-guaranteed subsidiary of the Commonwealth Bank of Australia ABN 48 123 123 124 AFSL 234945 ("CBA"). Information contained in this statement is believed to be accurate at the time the statement is generated. CBA and its subsidiaries do not accept any liability for any errors or omissions contained in this statement, or any responsibility for any action taken in reliance on this statement. This document contains general information only and does not take into account your individual objectives, financial and taxation situations or needs. Before acting on the information, consider the appropriateness of your own objectives, needs, financial and taxation situations and, if necessary, seek appropriate independent financial and taxation advice. CBA is not a registered tax (financial) adviser under the Tax Agent Services Act 2009. If there are any errors in this statement, please contact us.

Address: Commonwealth Securities Limited, Locked Bag 22, Australia Square NSW 1215 | Phone: 13 15 19 | Website: www.commsec.com.au

If you are not satisfied with the service or advice you receive from us, you are entitled to complain. We have established procedures to ensure that all enquiries and complaints are properly dealt with. Please refer to our Financial Services Guide for more information. If an issue has not been resolved to your satisfaction, you can lodge a complaint with the Australian Financial Complaints Authority. AFCA provides fair and independent financial services complaint resolution that is free to consumers. Website: www.afca.org.au, Telephone: 1800 931 678 (free call), Email: info@afca.org.au, In writing to: Australian Financial Complaints Authority, GPO Box 3, Melbourne VIC 3001.

Portfolio Valuation

30 JUNE 2022



SHARES - 2821159 - HIN 75074310

ARISTA SUPER FUND PTY LTD <SMART FAMILY SUPER FUND A/C>

Portfolio	Units	Unit Price	Portfolio Value	% of Portfolio
AKE - ALLKEM LIMITED FPO (ORDINARY FULLY PAID)	1,593	\$10.3100	\$16,423.83	13.27%
CPH - CRESO PHARMA LTD FPO (ORDINARY FULLY PAID)	56,111	\$0.0350	\$1,963.89	1.59%
CPHO - CRESO PHARMA LTD OPT NOV24 (OPTION EXPIRING 02 -NOV-2024)	18,704	\$0.0050	\$93.52	0.08%
CRYP - BETACRYPTOINNOVETF ETF UNITS (BETASHARES CRYPTO INNOVATORS ETF)	1,000	\$2.2300	\$2,230.00	1.80%
DUN - DUNDASMINERALS FPO (ORDINARY FULLY PAID)	25,000	\$0.0930	\$2,325.00	1.889
DUNO - DUNDASMINERALS OPT FEB24 (OPTION EXPIRING 25- FEB-2024)	12,500	\$0.0270	\$337.50	0.27%
KNI - KUNIKOLIMITED FPO (ORDINARY FULLY PAID)	2,500	\$0.6200	\$1,550.00	1.25%
LLC - LENDLEASE GROUP STAPLED (FULLY PAID ORDINARY/UNITS STAPLED SECURITIES)	68	\$9.1100	\$619.48	0.50%
NCZ - NEW CENTURY RESOURCE FPO (ORDINARY FULLY PAID)	1,334	\$1.6700	\$2,227.78	1.80%
NEC - NINE ENTERTAINMENT FPO (ORDINARY FULLY PAID)	4,588	\$1.8250	\$8,373.10	6.769
PLS - PILBARA MIN LTD FPO (ORDINARY FULLY PAID)	4,527	\$2.2900	\$10,366.83	8.37%
QAN - QANTAS AIRWAYS FPO (ORDINARY FULLY PAID)	1,750	\$4.4700	\$7,822.50	6.32%
RWC - RELIANCE WORLDWIDE FPO (ORDINARY FULLY PAID)	500	\$4.0400	\$2,020.00	1.63%
S32 - SOUTH32 LIMITED FPO (ORDINARY FULLY PAID)	1,000	\$3.9400	\$3,940.00	3.18%
SIG - SIGMA HEALTH LTD FPO (ORDINARY FULLY PAID)	10,000	\$0.5800	\$5,800.00	4.68%
TLS - TELSTRA CORPORATION. FPO (ORDINARY FULLY PAID)	2,020	\$3.8500	\$7,777.00	6.28%
WEB - WEBJET LIMITED FPO (ORDINARY FULLY PAID)	1,500	\$5.3400	\$8,010.00	6.479
ZIP - ZIP CO LTD FPO (ORDINARY FULLY PAID)	1,500	\$0.4400	\$660.00	0.53%
		Sub Total	\$82,540.43	66.67%
Cash Accounts			Portfolio Value	% of Portfolio
CDIA - 06270310312843			\$41,263.62	33.33%
		TOTAL	\$123,804.05	100.00%

Portfolio Valuation





This statement only provides information for CDIA accounts that have been designated as the settlement account for your Commonwealth Securities Limited Share Trading account as at 30 June. Please refer to NetBank for interest income from all other CBA accounts.

The interest shown is net of any non-resident or TFN withholding tax (if applicable). Please refer to Netbank for bank fees paid on your designated CDIA settlement account in the financial year.

The total brokerage outlined does not include any rebates you may have received over the financial year. Refer to your transaction statement records for this information.

This report only includes an estimate of dividends paid for holdings held with Commonwealth Securities Limited as at the ex-dividend date. For instance, any dividends paid prior to holdings being transferred to Commonwealth Securities Limited are not included.

This statement is an estimated summary document only and it is not intended to replace any document which contains information that may be required for taxation purposes. You should therefore refer to your CHESS statements, dividend statements, confirmation contract notes and other investment or bank account statements for your records in this regard. This statement may not include information on accounts which have been closed, switched product type, transferred Holder Identification Number (HIN), or switched Participant Identification Number (PID) during the financial year.

This statement is issued by Commonwealth Securities Limited ABN 60 067 254 399 AFSL 238814, a market participant of ASX and Cboe Australia Pty Ltd (formerly Chi-X Australia Pty Limited), a clearing participant of ASX Clear Pty Limited and a settlement participant of ASX Settlement Pty Limited. Commonwealth Securities Limited is a wholly owned but non-guaranteed subsidiary of the Commonwealth Bank of Australia ABN 48 123 123 124 AFSL 234945 ("CBA"). Information contained in this statement is believed to be accurate at the time the statement is generated. CBA and its subsidiaries do not accept any liability for any errors or omissions contained in this statement, or any responsibility for any action taken in reliance on this statement. This document contains general information only and does not take into account your individual objectives, financial and taxation situations or needs. Before acting on the information, consider the appropriateness of your own objectives, needs, financial and taxation situation and, if necessary, seek appropriate independent financial and taxation advice. CBA is not a registered tax (financial) adviser under the Tax Agent Services Act 2009. If there are any errors in this statement, please contact us.

Address: Commonwealth Securities Limited, Locked Bag 22, Australia Square NSW 1215 | Phone: 13 15 19 | Website: www.commsec.com.au

If you are not satisfied with the service or advice you receive from us, you are entitled to complain. We have established procedures to ensure that all enquiries and complaints are properly dealt with. Please refer to our Financial Services Guide for more information. If an issue has not been resolved to your satisfaction, you can lodge a complaint with the Australian Financial Complaints Authority. AFCA provides fair and independent financial services complaint resolution that is free to consumers. Website: www.afca.org.au, Telephone: 1800 931 678 (free call), Email: info@afca.org.au, In writing to: Australian Financial Complaints

Transaction Summary

1 JULY 2021 - 30 JUNE 2022



ARISTA SUPER FUND PTY LTD <SMART FAMILY SUPER FUND A/C>

QAN - QANTAS AIRWAYS FPO (ORDINARY FULLY PAID)

Quantity Unit Price

\$5.8400

1,500

Date

27-Sep-2021 Buy

Total Buys and Sells	2021 - 2022 Financial Year
Total Buys (inc. Brokerage + GST)	\$57,714.60
Total Sells (inc. Brokerage + GST)	\$15,454.31

SHARES - 2821159 - HIN 75074310

sum(a) = 11,814.9

ALG - ARDE	NTLEISUF	REGRPLTD FPO	(ORDINARY	FULLY PAID)				
Date	Туре	Quantity	Unit Price	Trade Value	Brokerage+GST	GST	CNote	Total Value
06-Jun-2022	Sell	-1,172	\$1.3752	-\$1,611.71	\$19.95	\$1.81	133997989	-\$1,591.70
				Sub Total	\$19.95	\$1.81		-\$1,591.76
ANZ - ANZ E	BANKING (GRP LTD FPO (C	RDINARY F	JLLY PAID)				
Date	Туре	Quantity	Unit Price	Trade Value	Brokerage+GST	GST	CNote	Total Value
27-Sep-2021	Sell	-500	\$27.7850	-\$13,892.50	\$29.95	\$2.72	124092891	-\$13,862.5
				Sub Total	\$29.95	\$2.72		-\$13,862.55
CPH - CRES	O PHARM	A LTD FPO (OR	DINARY FUL	<u> </u>				
Date	Туре	Quantity	Unit Price	Trade Value	Brokerage+GST	GST	CNote	Total Value
09-Sep-2021	Buy	40,000	\$.1275	\$5,100.00	\$19.95	\$1.81	123159968	a \$5,119.9
				Sub Total	\$19.95	\$1.81		\$5,119.95
CRYP - BET	ACRYPTO		•		PTO INNOVATORS E	TF)		
Date	Туре	Quantity	Unit Price	Trade Value	Brokerage+GST	GST	CNote	Total Value
16-Nov-2021	Buy	1,000	\$11.3400	\$11,340.00	\$29.95	\$2.72	126431152	\$11,369.9
				Sub Total	\$29.95	\$2.72		\$11,369.95
KNI - KUNIK	OLIMITED	FPO (ORDINAR		<u> </u>				
Date	Туре	Quantity	Unit Price		Brokerage+GST	GST	CNote	Total Value
16-Nov-2021	Buy	2,500	\$1.6900	\$4,225.00	\$19.95		126432003	\$4,244.95
				Sub Total	\$19.95	\$1.81		\$4,244.95
NEC - NINE		INMENT FPO (O		<u> </u>				
Date	Туре	-	Unit Price	Trade Value	Brokerage+GST	GST	CNote	Total Value
	Ruv	2,500	\$2.6700	\$6,675.00	\$19.95	\$1.81	123158970	a \$6,694.9
09-Sep-2021		·		Sub Total	\$19.95	\$1.81		\$6,694.95

\$8,760.00

Trade Value Brokerage+GST

\$19.95

GST

\$1.81 124091854

CNote

Total Value

\$8,779.95

Transaction Summary

1 JULY 2021 - 30 JUNE 2022



				Sub Total	\$19.95	\$1.81		\$8,779.95	
SIG - SIGM	SIG - SIGMA HEALTH LTD FPO (ORDINARY FULLY PAID)								
Date	Туре	Quantity	Unit Price	Trade Value	Brokerage+GST	GST	CNote	Total Value	
28-Sep-2021	Buy	10,000	\$.6025	\$6,025.00	\$19.95	\$1.81	124172537	\$6,044.95	
				Sub Total	\$19.95	\$1.81		\$6,044.95	
WEB - WEBJET LIMITED FPO (ORDINARY FULLY PAID)									
Date	Туре	Quantity	Unit Price	Trade Value	Brokerage+GST	GST	CNote	Total Value	
27-Sep-2021	Buy	1,500	\$6.4200	\$9,630.00	\$19.95	\$1.81	124092115	\$9,649.95	
				Sub Total	\$19.95	\$1.81		\$9,649.95	
Z1P - ZIP CO LTD. FPO (ORDINARY FULLY PAID)									
Date	Туре	Quantity	Unit Price	Trade Value	Brokerage+GST	GST	CNote	Total Value	
16-Nov-2021	Buy	1,000	\$5.7900	\$5,790.00	\$19.95	\$1.81	126430753	\$5,809.95	
				Sub Total	\$19.95	\$1.81		\$5,809.95	

Transaction Summary

1 JULY 2021 - 30 JUNE 2022



The transaction summary is only able to display information available to Commonwealth Securities Limited. Certain transactions may not be displayed, including but not limited to transactions made off market such as Initial Public Offerings (IPOs) and Delivery vs Payment Settlements (DvP). Transactions regarding corporate actions or stock transfers are not included and can be found on your statements as issued by the company or the share registry. Transactions for Issuer Sponsored holdings placed outside of this account are not included in this summary. Links to some of the key share registries can be found below:

Computershare (http://www.computershare.com/au/Pages/default.aspx) Link Market Services (https://investorcentre.linkmarketservices.com.au/Login.aspx/Login) Boardroom Limited (https://boardroomlimited.com.au) Security Transfer Registrars (https://www.securitytransfer.com.au) Advanced Share Registry Services (http://www.advancedshare.com.au/Home.aspx)

The total brokerage outlined does not include any rebates you may have received over the financial year. Refer to your transaction statement records for this information.

This report only includes an estimate of dividends paid for holdings held with Commonwealth Securities Limited as at the ex-dividend date. For instance, any dividends paid prior to holdings being transferred to Commonwealth Securities Limited are not included.

This statement is an estimated summary document only and it is not intended to replace any document which contains information that may be required for taxation purposes. You should therefore refer to your CHESS statements, dividend statements, confirmation contract notes and other investment or bank account statements for your records in this regard. This statement may not include information on accounts which have been closed, switched product type, transferred Holder Identification Number (HIN), or switched Participant Identification Number (PID) during the financial year.

This statement is issued by Commonwealth Securities Limited ABN 60 067 254 399 AFSL 238814, a market participant of ASX and Close Australia Ptv Ltd (formerly Chi-X Australia Ptv Limited), a clearing participant of ASX Clear Pty Limited and a settlement participant of ASX Settlement Pty Limited. Commonwealth Securities Limited is a wholly owned but non-guaranteed subsidiary of the Commonwealth Bank of Australia ABN 48 123 124 AFSL 234945 ("CBA"). Information contained in this statement is believed to be accurate at the time the statement is generated. CBA and its subsidiaries do not accept any liability for any errors or omissions contained in this statement, or any responsibility for any action taken in reliance on this statement. This document contains general information only and does not take into account your individual objectives, financial and taxation situations or needs. Before acting on the information, consider the appropriateness of your own objectives, needs, financial and taxation situation and, if necessary, seek appropriate independent financial and taxation advice. CBA is not a registered tax (financial) adviser under the Tax Agent Services Act 2009. If there are any errors in this statement, please contact us.

Address: Commonwealth Securities Limited, Locked Bag 22, Australia Square NSW 1215 | Phone: 13 15 19 | Website: www.commsec.com.au

If you are not satisfied with the service or advice you receive from us, you are entitled to complain. We have established procedures to ensure that all enquiries and complaints are properly dealt with. Please refer to our Financial Services Guide for more information. If an issue has not been resolved to your satisfaction, you can lodge a complaint with the Australian Financial Complaints Authority. AFCA provides fair and independent financial services complaint resolution that is free to consumers. Website: www.afca.org.au, Telephone: 1800 931 678 (free call), Email: info@afca.org.au, In writing to: Australian Financial Complaints Authority, GPO Box 3, Melbourne VIC 3001.

Interest & Estimated Dividend Summary



1 JULY 2021 - 30 JUNE 2022

SHARES - 2821159 - HIN 75074310

ARISTA SUF	PER FUND PT	TY LTD <	SMART FAM	ILY SUPER	FUND A/C>			
ESTIMATE	D DIVIDENI	O SUMM	ARY					
ANZ - ANZ BA	NKING GRP L	.TD FPO (C	ORDINARY FU	LLY PAID)				
Ex-div date	Payment Date	Туре	Dividend per share	Units	Est. Unfranked Amount	Est. Franked Amount	Est. Total Dividend	Est. Franking Credit
10-May-2021	01-Jul-2021	Interim	\$0.7000	500	\$0.00	\$350.00	\$350.00	\$150.00
				Sub Total	\$0.00	\$350.00	\$350.00	\$150.00
LLC - LENDLEASE GROUP STAPLED (FULLY PAID ORDINARY/UNITS STAPLED SECURITIES)								
Ex-div date	Payment Date	Type	Dividend per share	Units	Est. Unfranked Amount	Est. Franked Amount	Est. Total Dividend	Est. Franking Credit
25-Feb-2022	16-Mar-2022	Interim	\$0.0500	68	\$3.40	\$0.00	\$3.40	\$0.00
20-Aug-2021	15-Sep-2021	Final	\$0.1200	68	\$8.16	\$0.00	\$8.16	\$0.00
				Sub Total	\$11.56	\$0.00	\$11.56	\$0.00
NEC - NINE E	NTERTAINMEN	NT FPO (O	RDINARY FUI	LLY PAID)				
Ex-div date	Payment Date	Туре	Dividend per share	Units	Est. Unfranked Amount	Est. Franked Amount	Est. Total Dividend	Est. Franking Credit
03-Mar-2022	21-Apr-2022	Interim	\$0.0700	4,588	\$0.00	\$321.16	\$321.16	\$137.64
09-Sep-2021	20-Oct-2021	Final	\$0.0550	2,088	\$0.00	\$114.84	\$114.84	\$49.22
				Sub Total	\$0.00	\$436.00	\$436.00	\$186.86
RWC - RELIA	NCE WORLDW	/IDE FPO (ORDINARY F	ULLY PAID)				
Ex-div date	Payment Date	Туре	Dividend per share	Units	Est. Unfranked Amount	Est. Franked Amount	Est. Total Dividend	Est. Franking Credit
10-Mar-2022	08-Apr-2022	Interim	\$0.0629	500	\$25.13	\$6.30	\$31.43	\$2.70
09-Sep-2021	08-Oct-2021	Final	\$0.0700	500	\$28.00	\$7.00	\$35.00	\$3.00
				Sub Total	\$53.13	\$13.30	\$66.43	\$5.70
S32 - SOUTH	32 LIMITED FP	O (ORDIN	ARY FULLY P	AID)				
Ex-div date	Payment Date	Type	Dividend per share	Units	Est. Unfranked Amount	Est. Franked Amount	Est. Total Dividend	Est. Franking Credit
10-Mar-2022	07-Apr-2022	Interim	\$0.1195	1,000	\$0.00	\$119.49	\$119.49	\$51.21
09-Sep-2021	07-Oct-2021	Final	\$0.0746	1,000	\$0.00	\$74.64	\$74.64	\$31.99
				Sub Total	\$0.00	\$194.13	\$194.13	\$83.20
SIG - SIGMA I	HEALTH LTD F	PO (ORDI	NARY FULLY	PAID)				
Ex-div date	Payment Date	Туре	Dividend per share	Units	Est. Unfranked Amount	Est. Franked Amount	Est. Total Dividend	Est. Franking Credit
04-Apr-2022	22-Apr-2022	Final	\$0.0100	10,000	\$0.00	\$100.00	\$100.00	\$42.86
				Sub Total	\$0.00	\$100.00	\$100.00	\$42.86

Interest & Estimated Dividend Summary



1 JULY 2021 - 30 JUNE 2022

TLS - TELSTRA CORPORATION. FPO (ORDINARY FULLY PAID)								
Ex-div date	Payment Date	Туре	Dividend per share	Units	Est. Unfranked Amount	Est. Franked Amount	Est. Total Dividend	Est. Franking Credit
02-Mar-2022	01-Apr-2022	Interim	\$0.0800	2,020	\$0.00	\$161.60	\$161.60	\$69.26
25-Aug-2021	23-Sep-2021	Final	\$0.0800	2,020	\$0.00	\$161.60	\$161.60	\$69.26
				Sub Total	\$0.00	\$323.20	\$323.20	\$138.52
				TOTAL	\$64.69	\$1,416.63	\$1,481.32	\$607.14

ESTIMATED INTEREST RECEIVED

There are no transactions on this account.

TOTAL \$0.00

INTEREST INCOME SUMMARY		
Account		Interest
CDIA - 10312843		\$24.59
	TOTAL	\$24.59

Interest & Estimated Dividend Summary



1 JULY 2021 - 30 JUNE 2022

This statement only provides information for CDIA accounts that have been designated as the settlement account for your Commonwealth Securities Limited Share Trading account as at 30 June. Please refer to NetBank for interest income from all other CBA accounts.

The interest shown is net of any non-resident or TFN withholding tax (if applicable). Please refer to Netbank for bank fees paid on your designated CDIA settlement account in the financial year.

(1) This is an estimate prepared by Commonwealth Securities Limited based upon units that you hold in accordance with our records and may not distinguish between cash dividends or dividends reinvested through any particular company's dividend reinvestment plan. Your actual entitlement will be determined by information recorded in the company's share registry at the relevant record dates. Amounts that may have been withheld for failing to provide your tax file number to your share registries are not disclosed on this report.

Dividends are estimated by CommSec based on the total registered Units held on the Record Date of the dividend. The following fields are estimated in accordance with the calculations outlined below: (a) Units = Total registered units of security held on the Record Date of the dividend

- (b) Est. Unfranked Amount = Units X Dividend per security X Unfranked %
- (c) Est. Franked Amount = Units X Dividend per security X Franked %
 (d) Est. Franking Credit = (Est. Franked Amount X company tax rate)/(100 company tax rate)
- (e) Est. Total Dividend = Units x Dividend per security

(2) In order to be eligible to claim the benefit of a franking credit, you must be a 'qualified person'. You will be a qualified person if you satisfy:

One of the specific concessions in the legislation (for example, you are an individual whose total franking credit entitlement for the income year does not exceed \$5,000); and/or

The 45-day rule The 45-day rule requires that if you are an Australian tax resident shareholder, you must have held the security 'at risk' for at least 45 consecutive days, not including date of purchase and date of sale. Where the

45 day holding requirement has not been satisfied, the 45-day rule may apply to deny the franking credits attached to the dividend received in respect of the particular security. The 45-day rule is complex. You should obtain your own taxation advice to understand how these provisions apply to you.

Please refer to the statements provided by the Share Registry for tax return purposes. These may include details of any foreign tax credits you may be entitled to and breakdown of any trust distribution you may

For details of the components of your ASX listed trust distributions you will need to refer to the Annual Tax Statement issued by the trust manager.

The total brokerage outlined does not include any rebates you may have received over the financial year. Refer to your transaction statement records for this information

This report only includes an estimate of dividends paid for holdings held with Commonwealth Securities Limited as at the ex-dividend date. For instance, any dividends paid prior to holdings being transferred to Commonwealth Securities Limited are not included.

This statement is an estimated summary document only and it is not intended to replace any document which contains information that may be required for taxation purposes. You should therefore refer to your CHESS statements, dividend statements, confirmation contract notes and other investment or bank account statements for your records in this regard. This statement may not include information on accounts which have been closed, switched product type, transferred Holder Identification Number (HIN), or switched Participant Identification Number (PID) during the financial year

This statement is issued by Commonwealth Securities Limited ABN 60 067 254 399 AFSL 238814, a market participant of ASX and Cloe Australia Pty Ltd (formerly Chi-X Australia Pty Limited), a clearing participant of ASX Clear Pty Limited and a settlement participant of ASX Settlement Pty Limited. Commonwealth Securities Limited is a wholly owned but non-guaranteed subsidiary of the Commonwealth Bank of Australia ABN 48 123 124 AFSL 234945 ("CBA"). Information contained in this statement is believed to be accurate at the time the statement is generated. CBA and its subsidiaries do not accept any liability for any errors or omissions contained in this statement, or any responsibility for any action taken in reliance on this statement. This document contains general information only and does not take into account your individual objectives, financial and taxation situations or needs. Before acting on the information, consider the appropriateness of your own objectives, needs, financial and taxation situation and, if necessary, seek appropriate independent financial and taxation advice. CBA is not a registered tax (financial) adviser under the Tax Agent Services Act 2009. If there are any errors in this statement, please contact us.

Address: Commonwealth Securities Limited, Locked Bag 22, Australia Square NSW 1215 | Phone: 13 15 19 | Website: www.commsec.com.au

If you are not satisfied with the service or advice you receive from us, you are entitled to complain. We have established procedures to ensure that all enquiries and complaints are properly dealt with. Please refer to our Financial Services Guide for more information. If an issue has not been resolved to your satisfaction, you can lodge a complaint with the Australian Financial Complaints Authority. AFCA provides fair and independent financial services complaint resolution that is free to consumers. Website: www.afca.org.au, Telephone: 1800 931 678 (free call), Email: info@afca.org.au, In writing to: Australian Financial Complaints Authority, GPO Box 3, Melbourne VIC 3001.

Interest & Estimated Dividend Summary

CommSec

1 JULY 2021 - 30 JUNE 2022

GLOSSARY

Units The number of registered securities that you own.

Unit Price The Portfolio Valuation 'Unit Price' is calculated using a 'Reference' Price provided by the ASX which takes into account an adjustment to determine value at Close of

Market if the Security does not trade in the Closing Single Price Auction on the Valuation Date.

Brokerage The fee or charge that is paid by you when transacting a buy or sell.

When you are CHESS sponsored with a Broker you will be issued a unique number, called a HIN. Multiple holdings can be registered under the single HIN. A HIN starts Holder Identification Number (HIN)

with the letter X and usually followed by 10 numbers, e.g. X0001234567.

A dividend is a payment made to shareholders from the company. This payment is a portion of the company's profits. ASX listed companies typically pay dividends twice a year, usually as an 'interim' dividend and a 'final dividend'. From time to time, a company may also pay a 'special' dividend.

The ex-dividend date occurs two business days before the company's Record Date. To be entitled to a dividend a shareholder must have purchased the shares before Ex-dividend date

Interim dividend A dividend paid during the year, usually accompanying a company's interim financial statements.

Final dividend A dividend paid at the end of a company's financial year, representing a return based on the previous twelve months' financial performance and the future outlook.

Special dividend A dividend paid by the company outside typical recurring (interim and final) dividend cycle.

Record date The record date is the date the share registries use in determining who is entitled to a dividend or entitlement associated with a security. Those who held the security in

the company and were on the register on the record date are eligible for the entitlement.

Payment date The date on which a declared dividend is scheduled to be paid.

Unfranked dividend Dividends which do not carry a franking credit.

Franked dividend Franked dividends are paid to security holders out of profits on which the company has already paid tax

Franking /Imputation Credit A franking credit is your share of tax paid by a company on the profits from which your dividend is paid. They are also known as Imputation Credits.

Total subscription Total subscription can include, but is not limited to market data and research subscription fees and share trade alerts

Other fees Other fees can include, but are not limited to: Off market transfer fees, conditional trading fees, rejection fees, early and late settlement fees, fail fees, SRN query,

rebooking fees, cheque payment fee or cheque dishonour fees and the printing and posting of contract notes.

Corporate action (CA) Any action initiated by the company or corporation, for the purpose of giving an entitlement to shareholders

78000 - Stapled Securities

2022 Financial Year

Preparer Desired	e Yutuc	Reviewer Stev	en Lee	Status	S Completed	
Account Code	Description	CY Units	CY Balance	LY Units	LY Balance	Change
LLC.AXW	Lendlease Group	68.000000	\$619.48	68.000000	\$779.28	(20.51)%
	TOTAL	CY Units	CY Balance	LY Units	LY Balance	
		68.000000	\$619.48	68.000000	\$779.28	

Supporting Documents

O Investment Movement Report Report

Standard Checklist

- ☐ Attach Investment Movement Report
- ☐ Attach relevant Statements and Source Documentation
- ☐ Ensure all Investments are valued correctly at June 30
- ☐ Ensure the investment is in accordance with the fund's investment strategy
- ☐ Ensure the investment is in accordance with the SIS Act

Investment Movement Report

As at 30 June 2022

nvestment	Opening Ba	lance	Addition	ns		Disposals		С	losing Balance	
	Units	Cost	Units	Cost	Units	Cost	Accounting Profit/(Loss)	Units	Cost	Market Value
Bank Accounts										
CBA CDIA ***	*843									
		51,030.10		46,583.21		(56,349.69)			41,263.62	41,263.62
	_	51,030.10		46,583.21		(56,349.69)			41,263.62	41,263.62
Derivatives (Opt	ions, Hybrids, F	uture Contracts)								
DUNO.AX - D	oundas Minerals L	imited								
			12,500.00	0.00				12,500.00	0.00	337.50
	_			0.00					0.00	337.50
_oans to Associ	ated Entities (In	house loans)								
LNTOTRSTE	- Loan to Trustee	e								
		38,000.00				(38,000.00)			0.00	0.00
	_	38,000.00				(38,000.00)			0.00	0.00
Shares in Listed	Companies (Au	stralian)								
AKE.AX - Allk	cem Limited									
			1,593.00	15,165.36				1,593.00	15,165.36	16,423.83
ALG.AX - Ard	lent Leisure Group	p Limited								
	1,172.00	1,172.00			(1,172.00)	(1,172.00)	419.76		0.00	
ANZ.AX - Aus	stralia And New Z	ealand Banking Gr	oup Limited							
	500.00	15,324.95			(500.00)	(15,324.95)	(1,462.40)		0.00	
CPH.AX - Cre	eso Pharma Limite	ed								
	16,111.00	10,365.77	40,000.00	5,119.95				56,111.00	15,485.72	1,963.89
CPHO.AX - C	reso Pharma Lim	nited - Options @ \$6	0.80 Exp 21/08/202	0						
			18,704.00	0.00				18,704.00	0.00	93.52

SMART FAMILY SUPER FUND Investment Movement Report

As at 30 June 2022

Investment	Opening Bal	lance	Additio	ns		Disposals		С	losing Balance	
	Units	Cost	Units	Cost	Units	Cost	Accounting Profit/(Loss)	Units	Cost	Market Value
DUN.AX - D	undas Minerals Lim	nited								
			25,000.00	5,000.00				25,000.00	5,000.00	2,325.00
GXY.AX - G	alaxy Resources Li	mited								
	2,800.00	7,206.40			(2,800.00)	(7,206.40)	7,958.96		0.00	
KNI.AX - Ku	niko Limited									
			2,500.00	4,244.95				2,500.00	4,244.95	1,550.00
NCZ.AX - No	ew Century Resour	ces Limited								
	20,000.00	5,311.40			(18,666.00)			1,334.00	5,311.40	2,227.78
NCZN.AX - I	New Century Resor	urces Limited								
			5,000.00		(5,000.00)	0.00			0.00	
NEC.AX - N	ine Entertainment C	Co. Holdings Limite	d							
	2,088.00	3,743.85	2,500.00	6,694.95				4,588.00	10,438.80	8,373.10
ORE.AX - O	rocobre Limited									
			1,593.00	15,165.36	(1,593.00)	(15,165.36)	0.00		0.00	
PLS.AX - Pil	lbara Minerals Limit	ted								
	4,527.00	3,389.67						4,527.00	3,389.67	10,366.83
QAN.AX - Q	antas Airways Limi	ted								
	250.00	1,227.48	1,500.00	8,779.95				1,750.00	10,007.43	7,822.50
RWC.AX - R	Reliance Worldwide	Corporation Limite	ed							
	500.00	1,701.65						500.00	1,701.65	2,020.00
SIG.AX - Sig	gma Healthcare Lim	nited								
			10,000.00	6,044.95				10,000.00	6,044.95	5,800.00
S32.AX - So	outh32 Limited									
	1,000.00	2,684.95						1,000.00	2,684.95	3,940.00

03/03/2023 16:33:58

SMART FAMILY SUPER FUND Investment Movement Report

As at 30 June 2022

Investment	Opening Ba	alance	Addition	s		Disposals		C	losing Balance	
	Units	Cost	Units	Cost	Units	Cost	Accounting Profit/(Loss)	Units	Cost	Market Value
TLS.AX - Tels	stra Corporation L	_imited.								
	2,020.00	8,992.60						2,020.00	8,992.60	7,777.00
WEB.AX - We	ebjet Limited									
			1,500.00	9,649.95				1,500.00	9,649.95	8,010.00
Z1P.AX - Zip	Co Limited.									
	500.00	1,496.60	1,000.00	5,809.95	(1,500.00)	(7,306.55)			0.00	
ZIP.AX - ZIP (Co Limited									
			1,500.00	7,306.55				1,500.00	7,306.55	660.00
		62,617.32		88,981.92		(46,175.26)	6,916.32		105,423.98	79,353.45
Stapled Securities	es									
LLC.AXW - Le	endlease Group									
	68.00	866.26						68.00	866.26	619.48
	-	866.26							866.26	619.48
Units in Listed U	Init Trusts (Aust	tralian)								
CRYP.AX - Be	etashares Crypto	Innovators Etf								
			1,000.00	11,369.95				1,000.00	11,369.95	2,230.00
	-			11,369.95					11,369.95	2,230.00
	-	152,513.68		146,935.08		(140,524.95)	6,916.32		158,923.81	123,804.05

78200 - Units in Listed Unit Trusts (Australian)

2022 Financial Year

Preparer Desired	e Yutuc	Reviewer Stev	ven Lee	Status	s Completed	
Account Code	Description	CY Units	CY Balance	LY Units	LY Balance	Change
CRYP.AX	Betashares Crypto Innovators Etf	1000.000000	\$2,230.00			100%
	TOTAL	CY Units	CY Balance	LY Units	LY Balance	_
		1000.000000	\$2,230.00			_

Supporting Documents

• Investment Movement Report Report

Standard Checklist

$\overline{}$	A I					_	_	
IJ	Attach	copies	of State	ements	and S	Source	Docur	nentation

- ☐ Attach Investment Movement Report
- ☐ Ensure all Investments are valued correctly at June 30
- ☐ Ensure the investment is in accordance with the Fund's investment strategy
- ☐ Ensure the investment is in accordance with the SIS Act

Investment Movement Report

As at 30 June 2022

nvestment	Opening Ba	lance	Addition	ns		Disposals		С	losing Balance	
	Units	Cost	Units	Cost	Units	Cost	Accounting Profit/(Loss)	Units	Cost	Market Value
Bank Accounts										
CBA CDIA ***	*843									
		51,030.10		46,583.21		(56,349.69)			41,263.62	41,263.62
	_	51,030.10		46,583.21		(56,349.69)			41,263.62	41,263.62
Derivatives (Opt	ions, Hybrids, F	uture Contracts)								
DUNO.AX - D	oundas Minerals L	imited								
			12,500.00	0.00				12,500.00	0.00	337.50
	_			0.00					0.00	337.50
_oans to Associ	ated Entities (In	house loans)								
LNTOTRSTE	- Loan to Trustee	e								
		38,000.00				(38,000.00)			0.00	0.00
	_	38,000.00				(38,000.00)			0.00	0.00
Shares in Listed	Companies (Au	stralian)								
AKE.AX - Allk	cem Limited									
			1,593.00	15,165.36				1,593.00	15,165.36	16,423.83
ALG.AX - Ard	lent Leisure Group	p Limited								
	1,172.00	1,172.00			(1,172.00)	(1,172.00)	419.76		0.00	
ANZ.AX - Aus	stralia And New Z	ealand Banking Gr	oup Limited							
	500.00	15,324.95			(500.00)	(15,324.95)	(1,462.40)		0.00	
CPH.AX - Cre	eso Pharma Limite	ed								
	16,111.00	10,365.77	40,000.00	5,119.95				56,111.00	15,485.72	1,963.89
CPHO.AX - C	reso Pharma Lim	nited - Options @ \$6	0.80 Exp 21/08/202	0						
			18,704.00	0.00				18,704.00	0.00	93.52

SMART FAMILY SUPER FUND Investment Movement Report

As at 30 June 2022

Investment	Opening Bal	lance	Additio	ns		Disposals		С	losing Balance	
	Units	Cost	Units	Cost	Units	Cost	Accounting Profit/(Loss)	Units	Cost	Market Value
DUN.AX - D	undas Minerals Lim	nited								
			25,000.00	5,000.00				25,000.00	5,000.00	2,325.00
GXY.AX - G	alaxy Resources Li	mited								
	2,800.00	7,206.40			(2,800.00)	(7,206.40)	7,958.96		0.00	
KNI.AX - Ku	niko Limited									
			2,500.00	4,244.95				2,500.00	4,244.95	1,550.00
NCZ.AX - No	ew Century Resour	ces Limited								
	20,000.00	5,311.40			(18,666.00)			1,334.00	5,311.40	2,227.78
NCZN.AX - I	New Century Resor	urces Limited								
			5,000.00		(5,000.00)	0.00			0.00	
NEC.AX - N	ine Entertainment C	Co. Holdings Limite	d							
	2,088.00	3,743.85	2,500.00	6,694.95				4,588.00	10,438.80	8,373.10
ORE.AX - O	rocobre Limited									
			1,593.00	15,165.36	(1,593.00)	(15,165.36)	0.00		0.00	
PLS.AX - Pil	lbara Minerals Limit	ted								
	4,527.00	3,389.67						4,527.00	3,389.67	10,366.83
QAN.AX - Q	antas Airways Limi	ted								
	250.00	1,227.48	1,500.00	8,779.95				1,750.00	10,007.43	7,822.50
RWC.AX - R	Reliance Worldwide	Corporation Limite	ed							
	500.00	1,701.65						500.00	1,701.65	2,020.00
SIG.AX - Sig	gma Healthcare Lim	nited								
			10,000.00	6,044.95				10,000.00	6,044.95	5,800.00
S32.AX - So	outh32 Limited									
	1,000.00	2,684.95						1,000.00	2,684.95	3,940.00

03/03/2023 16:33:58

SMART FAMILY SUPER FUND Investment Movement Report

As at 30 June 2022

Investment	Opening Ba	alance	Addition	s		Disposals		C	losing Balance	
	Units	Cost	Units	Cost	Units	Cost	Accounting Profit/(Loss)	Units	Cost	Market Value
TLS.AX - Tels	stra Corporation L	_imited.								
	2,020.00	8,992.60						2,020.00	8,992.60	7,777.00
WEB.AX - We	ebjet Limited									
			1,500.00	9,649.95				1,500.00	9,649.95	8,010.00
Z1P.AX - Zip	Co Limited.									
	500.00	1,496.60	1,000.00	5,809.95	(1,500.00)	(7,306.55)			0.00	
ZIP.AX - ZIP (Co Limited									
			1,500.00	7,306.55				1,500.00	7,306.55	660.00
		62,617.32		88,981.92		(46,175.26)	6,916.32		105,423.98	79,353.45
Stapled Securities	es									
LLC.AXW - Le	endlease Group									
	68.00	866.26						68.00	866.26	619.48
	-	866.26							866.26	619.48
Units in Listed U	Init Trusts (Aust	tralian)								
CRYP.AX - Be	etashares Crypto	Innovators Etf								
			1,000.00	11,369.95				1,000.00	11,369.95	2,230.00
	-			11,369.95					11,369.95	2,230.00
	-	152,513.68		146,935.08		(140,524.95)	6,916.32		158,923.81	123,804.05

85000 - Income Tax Payable/Refundable

2022 Financial Year

Preparer Desiree Yu	utuc Reviewer Steven Lee	Status	S Completed	
Account Code	Description	CY Balance	LY Balance	Change
85000	Income Tax Payable/Refundable	\$2,331.41	(\$757.31)	(407.85)%
	TOTAL	CY Balance	LY Balance	
		\$2,331.41	(\$757.31)	

Supporting Documents

- O Statement of Taxable Income Report
- O Tax Reconciliation Report Report
- Exempt Pension Reconciliation (Report)
- O Non Deductible Expense Reconciliation Report
- ATO_Income Tax.pdf
- ATO_Integrated.pdf
- o PAYG.pdf

Standard Checklist

Attach Actuarial Certificate (if applicable)
Attach any other Tax reconciliations
Attach copy of Exempt Pension Reconciliation (if applicable)
\square Attach copy of Non Deductible Expense Reconciliation (if applicable
Attach copy of Statement of Taxable Income
Attach copy of Tax Reconciliation Report
☐ Confirm Transactions in ATO Portal

Exempt Current Pension Income Reconciliation

	Date	Account Code	Account Description	Taxable Amount	Actuary/Pool %	Exempt Amount
Segment - 01 July 2021 to 3	0 June 2022					
Label C						
	01/07/2021	25000/CBA10312843	CBA CDIA ***843	1.71		
	01/08/2021	25000/CBA10312843	CBA CDIA ***843	2.18		
	01/09/2021	25000/CBA10312843	CBA CDIA ***843	2.15		
	06/10/2021	25000/CBA10312843	CBA CDIA ***843	2.51		
	01/11/2021	25000/CBA10312843	CBA CDIA ***843	2.52		
	01/12/2021	25000/CBA10312843	CBA CDIA ***843	2.17		
	01/01/2022	25000/CBA10312843	CBA CDIA ***843	1.67		
	01/02/2022	25000/CBA10312843	CBA CDIA ***843	1.68		
	01/03/2022	25000/CBA10312843	CBA CDIA ***843	1.54		
	01/04/2022	25000/CBA10312843	CBA CDIA ***843	1.71		
	01/05/2022	25000/CBA10312843	CBA CDIA ***843	1.68		
	01/06/2022	25000/CBA10312843	CBA CDIA ***843	3.07		
			Tot	tal 24.59	0.000 %	0.00
Label D1						
	30/06/2022	23800/LLC.AXW	Lendlease Group	1.80		
			Tot	tal 1.80	0.000 %	0.00
Label J						
	08/10/2021	23900/RWC.AX	Reliance Worldwide Corporation Limited	28.00		
	08/04/2022	23900/RWC.AX	Reliance Worldwide Corporation Limited	25.14		
			Tot	tal 53.14	0.000 %	0.00
Label K						

Exempt Current Pension Income Reconciliation

	Date	Account Code	Account Description	Taxable Amount	Actuary/Pool %	Exempt Amount
Label K						
	01/07/2021	23900/ANZ.AX	Australia And New Zealand Banking Group	350.00		
	23/09/2021	23900/TLS.AX	Telstra Corporation Limited.	161.60		
	07/10/2021	23900/S32.AX	South32 Limited	74.64		
	08/10/2021	23900/RWC.AX	Reliance Worldwide Corporation Limited	7.00		
	20/10/2021	23900/NEC.AX	Nine Entertainment Co. Holdings Limited	114.84		
	01/04/2022	23900/TLS.AX	Telstra Corporation Limited.	161.60		
	07/04/2022	23900/S32.AX	South32 Limited	119.49		
	08/04/2022	23900/RWC.AX	Reliance Worldwide Corporation Limited	6.29		
	21/04/2022	23900/NEC.AX	Nine Entertainment Co. Holdings Limited	321.16		
	22/04/2022	23900/SIG.AX	Sigma Healthcare Limited	100.00		
			Total	1,416.62	0.000 %	0.00
Label L						
	01/07/2021	23900/ANZ.AX	Australia And New Zealand Banking Group	150.00		
	23/09/2021	23900/TLS.AX	Telstra Corporation Limited.	69.26		
	07/10/2021	23900/S32.AX	South32 Limited	31.99		
	08/10/2021	23900/RWC.AX	Reliance Worldwide Corporation Limited	3.00		
	20/10/2021	23900/NEC.AX	Nine Entertainment Co. Holdings Limited	49.22		
	01/04/2022	23900/TLS.AX	Telstra Corporation Limited.	69.26		
	07/04/2022	23900/S32.AX	South32 Limited	51.21		
	08/04/2022	23900/RWC.AX	Reliance Worldwide Corporation Limited	2.70		
	21/04/2022	23900/NEC.AX	Nine Entertainment Co. Holdings Limited	137.64		
	22/04/2022	23900/SIG.AX	Sigma Healthcare Limited	42.86		

Exempt Current Pension Income Reconciliation

	Date	Account Code	Account Description		Taxable Amount	Actuary/Pool %	Exempt Amount
Label L							
				Total	607.14	0.000 %	0.00
Label M							
	30/06/2022	23800/LLC.AXW	Lendlease Group		8.68		
				Total	8.68	0.000 %	0.00
						Total Segment ECPI*	0.00
					SMSF A	nnual Return Rounding	0.00
						Total ECPI	0.00

^{*} Total Segment ECPI does not include ECPI amounts from Label A. The total ECPI from Label A is shown separately at the start of the report.

Pension Non Deductible Expense Report

	Date	Account Code	Account Description	Amount	Expense %	Deductible	Non Deductible
Segment - 01 July 2021 to 30 June 2	022						
Label H							
	31/05/2022	30700	Auditor's Remuneration	550.00			
			Total	550.00	0.000 %	550.00	0.00
Label J							
	31/05/2022	30100	Accountancy Fees	725.00			
	16/07/2021	30800	ASIC Fees	56.00			
			Total	781.00	0.000 %	781.00	0.00
	19/04/2022	30400	ATO Supervisory Levy	259.00			
	07/06/2022	30400	ATO Supervisory Levy	259.00			
	30/08/2021	30400	ATO Supervisory Levy	259.00			
			Total	777.00	0.000 %	777.00	0.00
					Label Total	1,558.00	0.00
				Total Seç	Total Segment Expenses		0.00
					Total Expenses *	2,108.00	0.00

^{*} General expense percentage - 0.000 %

^{*} Investment expense percentage - 0.000 %

Statement of Taxable Income

2022	
\$ (23,915.38)	ts accrued as a result of operations
(20,010.00)	s decreed as a result of operations
6,916.32	alised Accounting Capital Gains
12.42	counting Trust Distributions
6,928.74	Adming That Distributions
0,020.74	
35,215.99	crease in MV of investments
607.14	Inking Credits
0.17	reign Credits
8.68	cable Trust Distributions
1.63	tributed Foreign income
35,833.61	
(3.49)	SF Annual Return Rounding
4,986.00	le Income or Loss
747.90	e Tax on Taxable Income or Loss
607.14	nking Credits
0.17	reign Credits
140.59	FNT TAX OR REFUND
259.00	
(2,472.00)	
(2,072.41)	NT DUE OR REFUNDABLE
	inking Credits

Tax Reconciliation Report

Tax Return Label	Date	Account Code	Account Name	Amour
C - Income - Gross interest				
	01/07/2021	25000/CBA10312843	CBA CDIA ***843	1.7
	01/08/2021	25000/CBA10312843	CBA CDIA ***843	2.1
	01/09/2021	25000/CBA10312843	CBA CDIA ***843	2.1
	06/10/2021	25000/CBA10312843	CBA CDIA ***843	2.5
	01/11/2021	25000/CBA10312843	CBA CDIA ***843	2.5
	01/12/2021	25000/CBA10312843	CBA CDIA ***843	2.1
	01/01/2022	25000/CBA10312843	CBA CDIA ***843	1.6
	01/02/2022	25000/CBA10312843	CBA CDIA ***843	1.6
	01/03/2022	25000/CBA10312843	CBA CDIA ***843	1.5
	01/04/2022	25000/CBA10312843	CBA CDIA ***843	1.7
	01/05/2022	25000/CBA10312843	CBA CDIA ***843	1.6
	01/06/2022	25000/CBA10312843	CBA CDIA ***843	3.0
Sub-Total				24.5
Ignore Cents				0.5
Total				24.0
O1 - Income - Gross foreign income				
	30/06/2022	23800/LLC.AXW	Lendlease Group	1.8
Sub-Total				1.8
Ignore Cents				0.8
Total				1.0
O - Income - Net foreign income				
	30/06/2022	23800/LLC.AXW	Lendlease Group	1.8
Sub-Total				1.8
Ignore Cents				0.8
Total				1.0
J - Unfranked dividend amount				
	08/10/2021	23900/RWC.AX	Reliance Worldwide Corporation Limited	28.0
	08/04/2022	23900/RWC.AX	Reliance Worldwide Corporation Limited	25.1
Sub-Total				53.1
lgnore Cents				0.1
Total				53.0
K - Franked dividend amount				
	01/07/2021	23900/ANZ.AX	Australia And New Zealand Banking Group Limited	350.0
	23/09/2021	23900/TLS.AX	Telstra Corporation Limited.	161.6
	07/10/2021	23900/S32.AX	South32 Limited	74.6
	08/10/2021	23900/RWC.AX	Reliance Worldwide Corporation Limited	7.0
	20/10/2021	23900/NEC.AX	Nine Entertainment Co. Holdings Limited	114.8
	01/04/2022	23900/TLS.AX	Telstra Corporation Limited.	161.6
	07/04/2022	23900/S32.AX	South32 Limited	119.4

Tax Reconciliation Report

150.00
321.10 100.00 1,416.6 2 0.6 2 1,416.0 0
1,416.60 1,416.00 1,416.00 150.00
1,416.62 0.62 1,416.00 150.00
0.62 1,416.00 150.00 69.26
1,416.0 0 150.00
1,416.00 150.00 69.26 31.99
69.26
69.26
31.99
3.00
49.22
69.26
51.21
2.70
137.64
42.86
607.14
0.14
607.00
8.68
8.68
0.68
8.00
1,748.95
119.97
411.99
102.99
181.77
58.60
175.79
58.60
348.18

Tax Reconciliation Report

Tax Return Label	Date	Account Code	Account Name	Amoun
R1 - Assessable employer contributio	ns			
	01/05/2022	24200/PHIFRA00001A	(Contributions) Phillips, Francis - Accumulation (Accumulation)	454.1
	19/05/2022	24200/PHIFRA00001A	(Contributions) Phillips, Francis - Accumulation (Accumulation)	681.2
	29/05/2022	24200/PHIFRA00001A	(Contributions) Phillips, Francis - Accumulation (Accumulation)	201.3
	16/06/2022	24200/PHIFRA00001A	(Contributions) Phillips, Francis - Accumulation (Accumulation)	441.8
Sub-Total			(,	4,985.5
Ignore Cents				0.5
Total				4,985.0
R - Assessable contributions (R1 plus	R2 plus R3 less F	R6)		
Assessable employer contributions	·	•		4,985.5
Sub-Total				4,985.5
Ignore Cents				0.5
Total				4,985.0
W - GROSS INCOME (Sum of labels A	to U)			
(,			7,094.0
Sub-Total				7,094.0
Ignore Cents				0.0
Total				7,094.0
V - TOTAL ASSESSABLE INCOME (W	less Y)			<u> </u>
(101712710020071222111001112 (11	1000 17			7,094.0
Sub-Total				7,094.0
Ignore Cents				0.0
Total				7,094.0
				.,
H1 - Expenses - SMSF auditor fee	31/05/2022	30700	Auditor's Remuneration	550.0
Sub-Total	31/03/2022	30700	Addition of Normalion	550.0
Ignore Cents				0.0
Total				550.0
				330.0
J1 - Expenses - Management and adm			ACIO 5	50.0
	16/07/2021 31/05/2022	30800 30100	ASIC Fees Accountancy Fees	56.0 725.0
	30/08/2021	30400	ACCOUNTAINCY Fees ATO Supervisory Levy	725.0 259.0
	19/04/2022	30400	ATO Supervisory Levy	259.0
	07/06/2022	30400	ATO Supervisory Levy	259.0
Sub-Total			, , , , ,	1,558.0
Ignore Cents				0.0
Total				1,558.0
				.,550.0
N - TOTAL DEDUCTIONS				2,108
				•

Tax Reconciliation Report

			0.00
			0.00 2,108.00
			2,108.00
			4,986.00
			4,986.00
			0.00
			4,986.00
			2,108.00
			2,108.00
			0.00
			2,108.00
			4,986.00
			4,986.00
			0.00
			4,986.00
			747.90
			747.90
			0.00
			747.90
			747.90
			747.90
			0.00
			747.90
30/06/2022	23800/LLC.AXW	Lendlease Group	0.17
			0.17
			0.00
			0.17
offsets			
			0.17
			0.17
			0.00
			0.17

Tax Reconciliation Report

Tax Return Label	Date	Account Code	Account Name	Amount \$
T2 - SUBTOTAL				
0.1.7.1				747.73
Sub-Total				747.73
Ignore Cents				0.00 747.73
Talcuptotal a				747.73
T3 - SUBTOTAL 2				747.73
Sub-Total				747.73
Ignore Cents				0.00
Total				747.73
E1 - Complying fund's franking cr	edits tax offset			
	01/07/2021	23900/ANZ.AX	Australia And New Zealand Banking Group Limited	150.00
	23/09/2021	23900/TLS.AX	Telstra Corporation Limited.	69.26
	07/10/2021	23900/S32.AX	South32 Limited	31.99
	08/10/2021	23900/RWC.AX	Reliance Worldwide Corporation Limited	3.00
	20/10/2021	23900/NEC.AX	Nine Entertainment Co. Holdings Limited	49.22
	01/04/2022	23900/TLS.AX	Telstra Corporation Limited.	69.26
	07/04/2022	23900/S32.AX	South32 Limited	51.2
	08/04/2022	23900/RWC.AX	Reliance Worldwide Corporation Limited	2.70
	21/04/2022	23900/NEC.AX	Nine Entertainment Co. Holdings Limited	137.64
	22/04/2022	23900/SIG.AX	Sigma Healthcare Limited	42.86
Sub-Total				607.14
Ignore Cents				0.00
Total				607.14
E - Refundable tax offsets				007.4
Cub Total				607.14
Sub-Total				607.14
Ignore Cents Total				0.00 607.14
T5 - TAX PAYABLE				007.12
13- TAXT ATABLE				140.59
Sub-Total				140.59
Ignore Cents				0.00
Total				140.59
K - PAYG instalments raised				
	16/05/2022	85000	Income Tax Payable/Refundable	130.00
	07/06/2022	85000	Income Tax Payable/Refundable	1,044.33
	16/06/2022	85000	Income Tax Payable/Refundable	300.00
	30/06/2022	85000	Income Tax Payable/Refundable	997.67

Tax Reconciliation Report

Tax Return Label	Date	Account Code	Account Name	Amount
K - PAYG instalments raised				\$
Sub-Total				2,472.00
Ignore Cents				0.00
Total				2,472.00
L - Supervisory levy				
				259.00
Sub-Total				259.00
Ignore Cents				0.00
Total				259.00
S - AMOUNT DUE OR REFUNDA	BLE			
				(2,072.41)
Sub-Total				(2,072.41)
Ignore Cents				0.00
Total				(2,072.41)



Agent SUPERHELP AUSTRALIA PTY LTD Client THE TRUSTEE FOR SMART

FAMILY SUPER FUND

ABN 43 737 066 533 **TFN** 987 590 637

Income tax 002

Date generated08 December 2022Overdue\$0.00Not yet due\$0.00Balance\$0.00

Transactions

17 results found - from 08 December 2020 to 08 December 2022 sorted by processed date ordered newest to oldest

Processed date	Effective date	Description	Debit (DR)	Credit (CR)	Balance
6 Jul 2022	6 Jul 2022	Credit transferred to Integrated Client Account PAYG Instalments	\$300.00		\$0.00
17 Jun 2022	16 Jun 2022	Payment received		√ \$300.00	\$300.00 CR
7 Jun 2022	7 Jun 2022	Credit transferred to Integrated Client Account	\$556.33		\$0.00
7 Jun 2022	7 Jun 2022	Credit transferred to Integrated Client Account	\$488.00		\$556.33 CR
7 Jun 2022	7 Jun 2022	General interest charge			\$1,044.33 CR
7 Jun 2022	7 Jun 2022	Tax return Self Man Superfund - Income Tax for the period from 01 Jul 20 to 30 Jun 21		\$2,444.33	\$1,044.33 CR
1 Jun 2022	1 Jun 2022	General interest charge			\$1,400.00 DR
17 May 2022	16 May 2022	Payment received	1	\$300.00	\$1,400.00 DR
2 May 2022	2 May 2022	General interest charge			\$1,700.00 DR
20 Apr 2022	19 Apr 2022	Payment received	,	\$300.00	\$1,700.00 DR
1 Apr 2022	1 Dec 2021	General interest charge			\$2,000.00 DR
18 Mar 2022	30 Nov 2021	Payment received	•	\$1,000.00	\$2,000.00 DR
1 Sep 2021	1 Sep 2021	General interest charge			\$3,000.00 DR

about:blank 1/2

Processed date	Effective date	Description	Debit (DR)	Credit (CR)	Balance
31 Aug 2021	30 Aug 2021	Payment received		\$978.64	\$3,000.00 DR
12 Aug 2021	1 Jul 2021	General interest charge			\$3,978.64 DR
11 Aug 2021	15 Jun 2021	Tax return Self Man Superfund - Income Tax for the period from 01 Jul 19 to 30 Jun 20	\$2,113.00		\$3,978.64 DR
4 Jan 2021	4 Jan 2021	General interest charge			\$1,865.64 DR

about:blank 2/2



Agent SUPERHELP AUSTRALIA PTY LTD Client THE TRUSTEE FOR SMART

FAMILY SUPER FUND

ABN 43 737 066 533 **TFN** 987 590 637

Activity statement 004

Date generated 08 December 2022

Overdue \$224.00 DR

Not yet due \$0.00

Balance \$224.00 DR

Transactions

34 results found - from 08 December 2020 to 08 December 2022 sorted by processed date ordered newest to oldest

Processed date	Effective date	Description	Debit (DR)	Credit (CR)	Balance
1 Dec 2022	1 Dec 2022	General interest charge			\$224.00 DR
16 Nov 2022	15 Nov 2022	Payment received		\$394.00	\$224.00 DR
1 Aug 2022	1 Aug 2022	General interest charge			\$618.00 DR
31 Jul 2022	28 Jul 2022	Original Activity Statement for the period ending 30 Jun 22 - PAYG Instalments	\$618.00	a	\$618.00 DR
26 Jul 2022	26 Jul 2022	General interest charge			\$0.00
26 Jul 2022	25 Jul 2022	Payment received		\$79.67	\$0.00
6 Jul 2022	6 Jul 2022	General interest charge			\$79.67 DR
6 Jul 2022	6 Jul 2022	Credit transferred in from Income Tax Account Income Tax		\$300.00	\$79.67 DR sum(a) = 997.67
1 Jul 2022	1 Jul 2022	General interest charge			\$379.67 DR
17 Jun 2022	16 Jun 2022	Payment received		\$300.00	\$379.67 DR a
7 Jun 2022	7 Jun 2022	Credit transfer received from Income Tax Account		\$556.33	\$679.67 DR
7 Jun 2022	7 Jun 2022	Credit transfer received from Income Tax Account		\$488.00	\$1,236.00 DR
1 Jun 2022	1 Jun 2022	General interest charge			\$1,724.00 DR

about:blank 1/3

170 payg o/s 130 payg cy

Processed date	Effective date	Description	Debit (DR)	redit (CR)	Balance
17 May 2022	16 May 2022	Payment received	✓	\$300.00	\$1,724.00 DR
2 May 2022	2 May 2022	General interest charge			\$2,024.00 DR
1 May 2022	28 Apr 2022	Original Activity Statement for the period ending 31 Mar 22 - PAYG Instalments	\$618.00		\$2,024.00 DR
27 Apr 2022	26 Apr 2022	Payment received	✓	\$618.00	\$1,406.00 DR
21 Apr 2022	19 Apr 2022	Payment received	✓	\$300.00	\$2,024.00 DR
1 Apr 2022	1 Mar 2022	General interest charge			\$2,324.00 DR
7 Mar 2022	28 Feb 2022	Original Activity Statement for the period ending 31 Dec 21 - PAYG Instalments	\$618.00		\$2,324.00 DR
1 Dec 2021	1 Dec 2021	General interest charge			\$1,706.00 DR
1 Dec 2021	30 Nov 2021	Payment received	✓	\$300.00	\$1,706.00 DR
1 Nov 2021	1 Nov 2021	General interest charge			\$2,006.00 DR
31 Oct 2021	28 Oct 2021	Original Activity Statement for the period ending 30 Sep 21 - PAYG Instalments	\$618.00		\$2,006.00 DR
1 Sep 2021	1 Sep 2021	General interest charge			\$1,388.00 DR
31 Aug 2021	30 Aug 2021	Payment received	✓	\$300.00	\$1,388.00 DR
2 Aug 2021	2 Aug 2021	General interest charge			\$1,688.00 DR
1 Aug 2021	28 Jul 2021	Original Activity Statement for the period ending 30 Jun 21 - PAYG Instalments	\$770.00		\$1,688.00 DR
3 May 2021	3 May 2021	General interest charge			\$918.00 DR
2 May 2021	28 Apr 2021	Original Activity Statement for the period ending 31 Mar 21 - PAYG Instalments	\$770.00		\$918.00 DR
7 Apr 2021	6 Apr 2021	Payment received		\$770.00	\$148.00 DR
1 Apr 2021	1 Apr 2021	General interest charge			\$918.00 DR

about:blank

Processed date	Effective date	Description	Debit (DR)	Credit (CR)	Balance
7 Mar 2021	2 Mar 2021	Original Activity Statement for the period ending 31 Dec 20 - PAYG Instalments	\$770.00		\$918.00 DR
4 Jan 2021	4 Jan 2021	General interest charge			\$148.00 DR

about:blank 3/3



PAYG Instalments report 2022

 Tax Agent
 72357001

 Last Updated
 03/12/2022

TFN	Client Name	Quarter 1 (\$)	Quarter 2 (\$)	Quarter 3 (\$)	Quarter 4 (\$)	Total Instalment (\$)
98759063	37 THE TRUSTEE FOR SMART FAMILY SUPER FUND	618.00	618.00	618.00	618.00	2,472.00

Total No of Clients: 1

about:blank 1/1

86000 - PAYG Payable

2022 Financial Year

Preparer Desiree Yu	utuc	Reviewer Steven Lee	Status	S Completed	
Account Code	Description		CY Balance	LY Balance	Change
86000	PAYG Payable		(\$997.67)	(\$1,688.00)	(40.9)%
		TOTAL	CY Balance	LY Balance	
			(\$997.67)	(\$1,688.00)	

Supporting Documents

No supporting documents

Standard Checklist

☐ Attach copy of PAYG Payment Summary

☐ Confirm Transactions in ATO Portal

88000 - Sundry Creditors

2022 Financial Year

Preparer Desiree Yo	utuc	Reviewer Steven Lee	Statu		
Account Code	Description		CY Balance	LY Balance	Change
88000	Sundry Creditors			(\$1,170.00)	100%
		TOTAL	CY Balance	LY Balance	
				(\$1,170.00)	

Supporting Documents

O General Ledger Report

Standard Checklist

☐ Attach all source documentation and confirmations of Liability

General Ledger

As at 30 June 2022

Transaction Date	Description	Units	Debit	Credit	Balance \$
Sundry Creditor	rs (88000)				
Sundry Credit	ors (88000)				
01/07/2021	Opening Balance				1,170.00 CR
04/08/2021	Transfer To Superhelp Australia CommBank App Annual administration fe		1,170.00		0.00 DR
			1,170.00		0.00 DR

Total Debits: 1,170.00

Total Credits: 0.00

89000 - Deferred Tax Liability/Asset

2022 Financial Year

Preparer Desiree	Yutuc Reviewer Steven Lee	Status	s Completed	
Account Code	Description	CY Balance	LY Balance	Change
89000	Deferred Tax Liability/Asset	\$3,907.70	\$1,423.86	174.44%
	TOTAL	CY Balance	LY Balance	
		\$3,907.70	\$1,423.86	

Supporting Documents

O Deferred Tax Reconciliation Report Report

Standard Checklist

- ☐ Attach all source documentation and confirmations of Liability
- \square Attach copy of Deferred Tax Reconciliation Report

Deferred Tax Reconciliation

Investment Code	Investment Name	Revaluation/Tax Deferred	Permanent Difference (Non- Assessable)	Temporary Difference (Assessable)	Temporary Difference (Accumulation Portion)
Revaluations					
AKE.AX	Allkem Limited	1,258.47	419.49	838.98	838.98
CRYP.AX	Betashares Crypto Innovators Etf	(9,139.95)	(3,046.65)	(6,093.30)	(6,093.30)
TLS.AX	Telstra Corporation Limited.	181.80	60.60	121.20	121.20
ANZ.AX	Australia And New Zealand Banking Group Limited	1,249.95	416.65	833.30	833.30
Z1P.AX	Zip Co Limited.	(2,288.40)	(762.80)	(1,525.60)	(1,525.60)
DUNO.AX	Dundas Minerals Limited	337.50	112.50	225.00	225.00
CPHO.AX	Creso Pharma Limited - Options @ \$0.80 Exp 21/08/2020	93.52	31.17	62.35	62.35
WEB.AX	Webjet Limited	(1,639.95)	(546.65)	(1,093.30)	(1,093.30)
RWC.AX	Reliance Worldwide Corporation Limited	(610.00)	(203.33)	(406.67)	(406.67)
ALG.AX	Ardent Leisure Group Limited	23.44	7.81	15.63	15.63
SIG.AX	Sigma Healthcare Limited	(244.95)	(81.65)	(163.30)	(163.30)
NCZ.AX	New Century Resources Limited	(2,072.22)	(690.74)	(1,381.48)	(1,381.48)
DUN.AX	Dundas Minerals Limited	(2,675.00)	(891.67)	(1,783.33)	(1,783.33)
GXY.AX	Galaxy Resources Limited	(3,069.60)	(1,023.20)	(2,046.40)	(2,046.40)
PLS.AX	Pilbara Minerals Limited	3,802.68	1,267.56	2,535.12	2,535.12
QAN.AX	Qantas Airways Limited	(2,122.45)	(707.48)	(1,414.97)	(1,414.97)
CPH.AX	Creso Pharma Limited	(5,411.60)	(1,803.87)	(3,607.73)	(3,607.73)
KNI.AX	Kuniko Limited	(2,694.95)	(898.32)	(1,796.63)	(1,796.63)
ZIP.AX	ZIP Co Limited	(6,646.55)	(2,215.52)	(4,431.03)	(4,431.03)
LLC.AXW	Lendlease Group	(159.80)	(53.27)	(106.53)	(106.53)

Deferred Tax Reconciliation

Investment Code	Investment Name	Revaluation/Tax Deferred	Permanent Difference (Non- Assessable)	Temporary Difference (Assessable)	Temporary Difference (Accumulation Portion)
S32.AX	South32 Limited	1,010.00	336.67	673.33	673.33
NEC.AX	Nine Entertainment Co. Holdings Limited	(4,397.93)	(1,465.98)	(2,931.95)	(2,931.95)
		(35,215.99)	(11,738.68)	(23,477.31)	(23,477.31)
Tax Deferred Distribut	tions				
LLC.AXW	Lendlease Group	0.32	0.00	0.32	0.32
LLC.AXW	Lendlease Group	0.23	0.00	0.23	0.23
		0.55	0.00	0.55	0.55
Total		(35,215.44)	(11,738.68)	(23,476.76)	(23,476.76)
Deferred Tax Liability	(Asset) Summary				
Opening Balance		(1,423.86)			
Current Year Transactions		(3,521.51)			
Total Capital Losses		0.00			
Total Tax Losses		0.00			
Deferred Tax WriteBacks/	Adjustment	0.00			
Capital Loss carried forwa	rd recouped	1,037.68			
Tax Loss carried forward r	recouped	0.00			
Deferred Tax report round	ing	(0.01)			
Closing Balance		(3,907.70)			

A - Financial Statements

2022 Financial Year

Preparer Desiree Yutuc Reviewer Steven Lee Status Completed

Supporting Documents

No supporting documents

Standard Checklist

- ☐ Attach copy of Financial Statements
- ☐ Attach copy of SMSF Annual Return

B - Permanent Documents

2022 Financial Year

Preparer Desiree Yutuc Reviewer Steven Lee Status Completed

Supporting Documents

- Fund Summary Report Report
- o ABN Lookup Smart Family Super Fund.pdf
- o SF Lookup Smart Family Super Fund.pdf

Standard Checklist

Attach latest copy of ASIC annual company statement (if corporate trustee)
☐ Ensure latest copies of ATO Trustee Declarations and ATO confirmation that the fund is a regulated fund is attached
☐ Ensure latest copies of trustee consents, member consents and registers are attached
☐ Ensure latest copy of trust deed (including amendments) are attached
☐ Use <u>Australian Business Register</u> to ensure details are correct
Use Super Fund Lookup to check the eligibility to receive rollovers and contributions

SMART FAMILY SUPER FUND Fund Summary Report

As at 30 June 2022

Fund Details

Date Formed: 01/07/2016 Period: 01/07/2021 - 30/06/2022

Tax File Number: Provided Fund Type: SMSF
ABN: 43737066533 GST Registered: No

Postal Address:

19 Yarrandale Street 19 Yarrandale Street

Stanhope Gardens, New South Wales 2768 Stanhope Gardens, New South Wales 2768

Members

Number of Members: 1

Name	Age	Member Accounts	Pension Accounts	Tax File Number	Beneficiary Details
Phillips, Francis	57	1	0	Provided	Not Provided

Physical Address:

Fund Relationships

Relationship Type	Contact
Accountant	Superhelp Australia Pty Limited
Auditor	Super Audits Pty Ltd
Fund Contact	Phillips, Francis
Tax Agent	Superhelp Australia Pty Limited
Trustee	Arista Super Fund Pty Ltd Phillips, Francis



Current details for ABN 43 737 066 533

ABN details	
Entity name:	The Trustee for Smart Family Super Fund
ABN status:	Active from 01 Jul 2016
Entity type:	Superannuation Fund
Goods & Services Tax (GST):	Not currently registered for GST
Main business location:	NSW 2155

Super Fund Lookup

Use Super Fund Lookup to check the eligibility of The Trustee for Smart Family Super Fund to receive rollovers and contributions

Deductible gift recipient status

Not entitled to receive tax deductible gifts

ABN last updated: 20 Jan 2022 Page 1 of 1 Record extracted: 10 Mar 2022



Super Fund Lookup

The Trustee for Smart Family Super Fund

ABN details	
ABN:	43 737 066 533 View record on ABN Lookup
ABN Status:	Active from 01 Jul 2016
Fund type:	ATO Regulated Self-Managed Superannuation Fund
Contact details:	Unit 310 9d TERRY RD ROUSE HILL NSW 2155 AUSTRALIA
Status:	Complying

What does 'Complying' mean?

A 'Complying' SMSF:

- is a regulated fund
- is a resident of Australia, and
- has been issued with a Notice of compliance

APRA Funds

See the <u>guidance</u> issued by APRA for further assistance in managing transfers and rollovers to SMSFs. Use the <u>ATO Business Portal</u> to verify a person is a member of the SMSF before completing a transfer or rollover.

Superannuation guarantee payments

Contributions made to complying funds can qualify as Superannuation Guarantee (SG) payments. This record extract can be used to confirm this fund has been issued with a Notice of Compliance and is currently entitled to receive employer SG payments.

Tax rates

Complying funds that meet <u>Superannuation Industry (Supervision) Act 1993</u> (SISA) standards qualify for <u>concessional tax</u> rates.

Also refer to <u>frequently asked questions</u>

C - Other Documents

2022 Financial Year

Preparer Desiree Yutuc	Reviewer Steven Lee	Status Completed				
Supporting Documents						
Signed_Investment Strategy_Smart Family.pdf						
Standard Checklist						
☐ Attach copy of any SOAs issued during the Financial Year						
☐ Attach copy of Investment Strategy						
☐ Attach signed Engagement Letter						
☐ Attach signed Trustee Representation Letter						
Attach Trustee Minutes prepared during the year						

Investment Strategy

Overview

The aim of this strategy is to provide the Members with an income on retirement.

Investment Objectives

The Trustee(s) will at all times ensure the funds assets are invested in accordance with the trust deed and comply with the applicable legislative requirements.

The Trustee(s) will act prudently to maximise the rate of return, subject to acceptable risk parameters whilst maintaining an appropriate diversification across a broad range of assets whilst assessing the risks where it is determined the fund's portfolio lacks diversification and / or has elected to implement a sector bias.

Having considered the risk profile of the fund and the member's needs and circumstances, the trustee has adopted the following objectives for the investment of assets of the fund;

- to achieve an investment return (based on market values and net of tax and charges) that exceeds the CPI by at least 3% per annum when measured over a rolling 5 year period.
- to have a probability of zero or negative returns in any 12 Month period of less than one in five years; and
- have sufficient liquidity to meet liabilities as and when they fall due.
- to consider the need to hold a policy of insurance for one or more members of the fund.

Investment Strategy

The fund will invest in a portfolio of assets according to market conditions and within the ranges specified below:

Asset Allocation

The targeted asset allocation will be in the following ranges:

Target Range	Benchmark
0 - 66 %	66 %
0-0%	0 %
0 - 33 %	33 %
0-0%	0 %
0-0%	0 %
0-0%	0 %
0-0%	0 %
0-0%	0%
0-1%	1 %
	0 - 66 % 0 - 0 % 0 - 0 % 0 - 0 % 0 - 0 % 0 - 0 % 0 - 0 %

Quality companies and trusts as supported by research and fundamental analysis will be selected. Direct investments in property, artwork and lease equipment may form part of the strategy provided there is sufficient basis for the decision.

Insurance

The Trustees have considered and consulted Professional Advice where necessary to ensure that all fund members have the correct type and level of insurance. Insurance may be held within or outside the SMSF.

Review and Monitoring

The trustees will monitor and review the fund's investment activities on a regular basis and to communicate with the members should they feel that any change in strategy is necessary in order to achieve the fund's objective.

SMART FAMILY SUPER FUND Investment Strategy

Date: [7/01/2023

Francis Phillips

D - Pension Documentation

2022	Financial	Year
------	-----------	------

Status Completed							
Transfer Balance Account Summary Report							
Attach documentation supporting any pensions commenced during the financial year							
☐ Ensure correct Transfer Balance Account Reports have been lodged with the ATO							

Transfer Balance Account Summary

For The Period 01 July 2021 - 30 June 2022

			Lodgment		Event				
Member	Pension Type	Date	Date	Transaction Type	Туре	Debit	Credit	Balance	Cap Limit Remaining Cap

Francis Phillips

E - Estate Planning

2022 Financial Year

Preparer Desiree Yutuc	Reviewer Steven Lee	Status Completed			
Supporting Documents					
No supporting documents					
Standard Checklist					
Attach Death Benefit Nominations (if applicable)					
Attach Life Insurance Policies (if applicable)					
Attach Reversionary Pension documentation (if applicable)					
Attach SMSF Will (if applicable)					
Review current Estate planning to ensure it matches wishes of members					