

Prepared for: Dianne Jakins, Kevin Jakins and Paul Jakins

Reports Index

Trustees Declaration

Tradicoo Dosiarano.	
Statement of Taxable Income	
Operating Statement	
Detailed Operating Statement	
Statement of Financial Position	
Detailed Statement of Financial Position	
Notes to the Financial Statements	
Members Statement	
Investment Summary	
Investment Performance	
Investment Movement	
Detailed Schedule of Fund Assets	

Trustees Declaration

The trustees have determined that the Fund is not a reporting entity and that these special purpose financial statements should be prepared in accordance with the accounting policies described in Note 1 to the financial statements.

The trustees declare that:

30 June 2019

- (i) the financial statements and notes to the financial statements for the year ended 30 June 2019 present fairly, in all material respects, the financial position of the Superannuation Fund at 30 June 2019 and the results of its operations for the year ended on that date in accordance with the accounting policies described in Note 1 to the financial statements;
- (ii) the financial statements and notes to the financial statements have been prepared in accordance with the requirements of the trust deed; and
- (iii) the operation of the superannuation fund has been carried out in accordance with its trust deed and in compliance with the requirements of the Superannuation Industry (Supervision) Act 1993 and associated Regulations during the year ended 30 June 2019.

Specifically, the trustees declare that:

Signed in accordance with a resolution of the trustees by:

- in accordance with s120 of the Superannuation Industry (Supervision) Act 1993, no individual trustee has been or is a disqualified person;
- the Fund has satisfactory title to all assets, all assets are unencumbered and free from charge as prescribed by s50 of the Superannuation Industry (Supervision) Act 1993 and reg13.14 of the Superannuation Industry (Supervision) Act 1994; and
- to the knowledge of the trustees, there have been no events or transactions subsequent to the balance date which could have a material impact on the Fund. Where such events have occurred, the effect of such events has been accounted and noted in the Fund's financial statements.

Dianne Jakins
T
Trustee
Kevin Jakins
Reviii Jakiiis
Trustee
Paul Jakins
Trustee

Statement of Taxable Income

	2019 \$
Benefits accrued as a result of operations	57,244.23
Less	
Non Taxable Transfer In	12,735.29
Other Non Taxable Income	1,858.69
Increase in MV of investments	15,183.41
Realised Accounting Capital Gains	(14,229.86)
Accounting Trust Distributions	422.46
	15,969.99
Add	
Franking Credits	9,516.70
Foreign Credits	0.22
Taxable Trust Distributions	105.21
Distributed Foreign income	0.96
	9,623.09
SMSF Annual Return Rounding	(3.33)
Taxable Income or Loss	50,894.00
Income Tax on Taxable Income or Loss	7,634.10
Less	
Franking Credits	9,516.70
Foreign Credits	0.22
CURRENT TAX OR REFUND	(1,882.82)
Supervisory Levy	259.00
Income Tax Instalments Paid	(706.00)
AMOUNT DUE OR REFUNDABLE	(2,329.82)

Operating Statement

	Note	2019	2018
		\$	\$
Income			
Investment Income			
Trust Distributions	9	422.46	75.00
Dividends Received	8	22,597.50	15,467.00
Interest Received		470.73	410.00
Investment Gains			
Changes in Market Values	10	953.55	13,030.00
Contribution Income			
Employer Contributions		25,384.74	19,085.26
Personal Concessional		0.00	9,532.26
Proceeds from Insurance Policies		1,858.69	0.00
Transfers In		12,735.29	0.00
Total Income		64,422.96	57,599.52
Expenses			
Accountancy Fees		1,430.00	1,540.02
ATO Supervisory Levy		0.00	259.00
Auditor's Remuneration		330.00	330.00
Member Payments			
Life Insurance Premiums		5,418.73	5,144.00
Total Expenses		7,178.73	7,273.02
Benefits accrued as a result of operations before income tax		57,244.23	50,326.50
Income Tax Expense	11	(1,882.82)	706.80
Benefits accrued as a result of operations		59,127.05	49,619.70

Detailed Operating Statement

	2019	2018
	\$	\$
Income		
Investment Income		
Trust Distributions		
Buy and Sell in Same Year	0.00	75.00
Lendlease Group	204.96	0.00
Shopping Centres Australasia Property Group	217.50	0.00
	422.46	75.00
Dividends Received		
Australia And New Zealand Banking Group Limited	1,600.00	0.00
Bank Of Queensland Limited.	1,650.00	0.00
Bega Cheese Limited	110.00	0.00
Bendigo And Adelaide Bank Limited	525.00	0.00
BHP Group Limited	3,079.00	0.00
Bluescope Steel Limited	230.00	0.00
Brickworks Limited	749.00	0.00
Buy and Sell in Same Year	0.00 900.00	15,467.00
Cedar Woods Properties Limited		0.00
Cimic Group Limited Data#3 Limited	750.00 1.020.00	0.00 0.00
Flight Centre Travel Group Limited	1,020.00 2,090.00	0.00
Greencross Limited	165.00	0.00
Mcmillan Shakespeare Limited	940.00	0.00
Monadelphous Group Limited	890.00	0.00
National Australia Bank Limited	4,158.00	0.00
Origin Energy Limited	200.00	0.00
Paragon Care Limited	200.00	0.00
QBE Insurance Group Limited	220.00	0.00
Reliance Worldwide Corporation Limited	175.00	0.00
Seven Group Holdings Limited	210.00	0.00
Suncorp Group Limited	1,640.00	0.00
Tamawood Limited	825.00	0.00
Technology One Limited	31.50	0.00
Washington H Soul Pattinson & Company Limited	240.00	0.00
	22,597.50	15,467.00
Interest Received		
Jakins Superannuation Fund	470.73	410.00
Califfic Caporalification Faire	470.73	410.00
	470.73	410.00
Contribution Income		
Employer Contributions - Concessional		
Kevin Jakins	6,816.25	15,000.00
Paul Jakins	18,568.49	4,085.26
	25,384.74	19,085.26
Personal Contributions - Concessional		
Dianne Jakins	0.00	9,532.26
Diamile Janiis		
	0.00	9,532.26
Proceeds from Insurance Policies		
Jakins, Kevin - Accumulation (Accumulation)	1,858.69	0.00
-,	1,858.69	0.00
	1,000.09	0.00
Transfers In		
Jakins, Dianne - Accumulation (Accumulation)	12,655.19	0.00

Detailed Operating Statement

	2019	2018
	\$	\$
Jakins, Kevin - Accumulation (Accumulation)	11.97	0.00
Jakins, Paul - Accumulation (Accumulation)	68.13	0.00
	12,735.29	0.00
nvestment Gains		
Realised Movements in Market Value		
Shares in Listed Companies (Australian)		
Australia And New Zealand Banking Group Limited	(2,036.75)	0.00
Bank Of Queensland Limited.	(6,614.80)	0.00
Bendigo And Adelaide Bank Limited	45.10	0.00
BHP Group Limited	4,676.15	0.00
Brickworks Limited	2,026.53 12,468.82	0.00 3,285.00
Buy and Sell in Same Year Cedar Woods Properties Limited	(2,639.90)	3,265.00 0.00
Cimic Group Limited	5,639.30	0.00
Flight Centre Travel Group Limited	(6,599.01)	0.00
Greencross Limited	(2,309.90)	0.00
Hills Limited	(639.90)	0.00
Mayne Pharma Group Limited	(22,499.75)	0.00
Mcmillan Shakespeare Limited	3,088.64	0.00
Monadelphous Group Limited	2,320.20	0.00
National Australia Bank Limited	(4,478.48)	0.00
Paragon Care Limited	(3,339.90)	0.00
QBE Insurance Group Limited	(1,497.30)	0.00
Quickstep Holdings Limited	460.10	0.00
Seven Group Holdings Limited	3,210.10	0.00
Suncorp Group Limited	1,431.72	0.00
Tamawood Limited	960.10 3,766.83	0.00 0.00
Washington H Soul Pattinson & Company Limited	(12,562.10)	3,285.00
	(12,302.10)	3,203.00
Units in Listed Unit Trusts (Australian)		
Lendlease Group	(1,687.85)	0.00
Shopping Centres Australasia Property Group	20.10	0.00
	(1,667.75)	0.00
Jnrealised Movements in Market Value		
Shares in Listed Companies (Australian)		
Australia And New Zealand Banking Group Limited	2,797.20	(2,797.20)
Bega Cheese Limited	(2,469.95)	0.00
Bluescope Steel Limited	(11,704.90)	0.00
Boral Limited.	240.05	0.00
Brambles Limited	360.05	0.00
Brickworks Limited	69.05	0.00
Cedar Woods Properties Limited	2,850.00	(749.95)
Cimic Group Limited Data#3 Limited	1,001.90 5,200.00	(1,001.90) (1,429.95)
Greencross Limited	5,189.95	(5,189.95)
Hills Limited	(130.05)	130.05
Mayne Pharma Group Limited	19,989.85	(19,989.85)
Mcmillan Shakespeare Limited	(3,789.95)	0.00
Mcpherson's Limited	55.05	0.00
Monadelphous Group Limited	1,699.90	(1,699.90)
National Australia Bank Limited	4,350.87	(8,321.67)
Now Hope Corporation Limited	20.05	0.00
New Hope Corporation Limited		
Origin Energy Limited	(2,169.95)	
	(2,169.95) (230.05) 5,828.40	0.00 230.05 (5,828.40)

Detailed Operating Statement

	2019	2018
	\$	\$
Quickstep Holdings Limited	1,947.96	(13,059.80)
Reliance Worldwide Corporation Limited	(5,979.95)	0.00
Rpmglobal Holdings Limited	(299.95)	0.00
Suncorp Group Limited	(2,340.12)	1,446.76
Tamawood Limited Technology One Limited	(990.00)	870.05
Washington H Soul Pattinson & Company Limited	(589.95) (4,792.10)	0.00 0.00
Washington 11 Soul Fattinson & Company Limited	16,113.36	(57,391.66)
Units in Listed Unit Trusts (Australian)	,	(==,====,
Lendlease Group	(929.95)	0.00
Lendicase Group	(929.95)	0.00
	(929.95)	0.00
Other Revaluations	0.00	67,136.66
	0.00	67,136.66
Changes in Market Values	953.55	13,030.00
Total Income	64,422.97	57,599.52
Expenses		
Accountancy Fees	1,430.00	1,540.02
ATO Supervisory Levy	0.00	259.00
Auditor's Remuneration	330.00	330.00
	1,760.00	2,129.02
Member Payments		
Life Insurance Premiums	0.040.74	0.000.00
Jakins, Kevin - Accumulation (Accumulation) Jakins, Paul - Accumulation (Accumulation)	2,943.71 2,475.02	2,898.00 2,246.00
Jakins, Faui - Accumulation (Accumulation)	5,418.73	5,144.00
	0,410.70	0,144.00
Total Expenses	7,178.73	7,273.02
Benefits accrued as a result of operations before income tax	57,244.24	50,326.50
Income Tax Expense		
Income Tax Expense	(1,882.82)	706.80
Total Income Tax	(1,882.82)	706.80

Statement of Financial Position

	Note	2019	2018
		\$	\$
Assets			
Investments			
Shares in Listed Companies (Australian)	2	286,252.00	350,127.00
Units in Listed Unit Trusts (Australian)	3	13,000.00	0.00
Total Investments	_	299,252.00	350,127.00
Other Assets			
Sundry Debtors		3.00	3.00
Jakins Superannuation Fund		225,930.46	132,971.90
Distributions Receivable		204.96	0.00
Income Tax Refundable		2,588.82	0.00
Total Other Assets	_	228,727.24	132,974.90
Total Assets	_	527,979.24	483,101.90
Less:			
Liabilities			
Income Tax Payable		0.00	706.80
PAYG Payable		1,310.07	0.00
Sundry Creditors	_	0.00	259.00
Total Liabilities		1,310.07	965.80
Net assets available to pay benefits	_	526,669.17	482,136.10
Represented by:			
Liability for accrued benefits allocated to members' accounts	5, 6		
Jakins, Paul - Accumulation		266,004.50	247,876.48
Jakins, Dianne - Accumulation		204,763.68	181,229.74
Jakins, Kevin - Accumulation		55,900.99	53,029.88

Detailed Statement of Financial Position

	Note	2019	2018
		\$	\$
Assets			
Investments			
Shares in Listed Companies (Australian)	2		
Australia And New Zealand Banking Group Limited		0.00	28,240.00
Bega Cheese Limited		9,560.00	0.00
Bluescope Steel Limited		30,125.00	0.00
Boral Limited.		10,240.00	0.00
Brambles Limited		12,880.00	0.00
Brickworks Limited		17,919.00	0.00
Cedar Woods Properties Limited		11,400.00	17,280.00
Cimic Group Limited		0.00	42,300.00
Data#3 Limited		21,200.00	16,000.00
Greencross Limited		0.00	13,440.00
Hills Limited		0.00	3,450.00
Mayne Pharma Group Limited		0.00	26,100.00
Mcmillan Shakespeare Limited		12,210.00	0.0
Mcpherson's Limited		6,025.00	0.0
Monadelphous Group Limited		0.00	30,120.0
National Australia Bank Limited		40,080.00	74,007.0
New Hope Corporation Limited		13,550.00	0.0
Origin Energy Limited		14,620.00	0.0
Paragon Care Limited		0.00	8,250.0
QBE Insurance Group Limited		0.00	38,960.0
Quickstep Holdings Limited		3,828.00	10,800.0
Reliance Worldwide Corporation Limited		8,800.00	0.0
Rpmglobal Holdings Limited		7,980.00	0.0
Suncorp Group Limited		26,940.00	29,180.00
Tamawood Limited		9,025.00	12,000.00
Technology One Limited		7,880.00	0.00
Washington H Soul Pattinson & Company Limited		21,990.00	0.00
Units in Listed Unit Trusts (Australian)	3		
Lendlease Group		13,000.00	0.00
Total Investments		299,252.00	350,127.00
Other Assets			
Bank Accounts	4		
Jakins Superannuation Fund	·	225,930.46	132,971.90
Distributions Receivable			
Lendlease Group		204.96	0.00
Sundry Debtors		3.00	3.00

Detailed Statement of Financial Position

	Note	2019	2018
		\$	\$
Other Assets			
Income Tax Refundable		2,588.82	0.00
Total Other Assets		228,727.24	132,974.90
Total Assets		527,979.24	483,101.90
Less:			
Liabilities			
Income Tax Payable		0.00	706.80
PAYG Payable		1,310.07	0.00
Sundry Creditors		0.00	259.00
Total Liabilities		1,310.07	965.80
Net assets available to pay benefits		526,669.17	482,136.10
Represented By:			
Liability for accrued benefits allocated to members' accounts	5, 6		
Jakins, Paul - Accumulation		266,004.50	247,876.48
Jakins, Dianne - Accumulation		204,763.68	181,229.74
Jakins, Kevin - Accumulation		55,900.99	53,029.88
Total Liability for accrued benefits allocated to members' accounts		526,669.17	482,136.10

Notes to the Financial Statements

For the year ended 30 June 2019

Note 1: Summary of Significant Accounting Policies

The trustees have prepared the financial statements on the basis that the Superannuation Fund is a non-reporting entity because there are no users dependent on general purpose financial statements. The financial statements are therefore special purpose financial statements that have been prepared in order to meet the requirements of the Superannuation Industry (Supervision) Act 1993 and associated Regulations, the trust deed of the Fund and the needs of members.

The financial statements have been prepared on a cash basis and are based on historical costs, except for investments which have been measured at market value.

The following significant accounting policies, which are consistent with the policies applied in the previous period unless otherwise stated, have been adopted in the preparation of the financial statements.

The financial statements were authorised for issue by the Trustee(s).

a. Measurement of Investments

The Fund initially recognises:

- (i) an investment when it controls the future economic benefits expected to flow from the asset. For financial assets, the trade date is considered to be the date on which control of the future economic benefits attributable to the asset passes to the Fund; and
- (ii) a financial liability on the date it becomes a party to the contractual provisions of the instrument.

Investments of the Fund have been measured at market value, which refers to the amount that a willing buyer could reasonably be expected to pay to acquire an asset from a willing seller if the following assumptions were made:

- that the buyer and the seller deal with each other at arm's length in relation to the sale;
- that the sale occurred after proper marketing of the asset; and
- that the buyer and the seller acted knowledgeably and prudentially in relation to the sale.

Market value has been determined as follows:

- (i) shares and other securities listed on the Australian Securities Exchange by reference to the relevant market quotations at the end of the reporting period;
- (ii) units in managed funds by reference to the unit redemption price at the end of the reporting period;
- (iii) fixed-interest securities by reference to the redemption price at the end of the reporting period;
- (iv) unlisted investments are stated at trustees' assessment based on estimated market value at balance date or where necessary, an external valuer's opinion; and
- (v) investment properties at the trustees' assessment of the market value or where necessary a qualified independent valuer's opinion at the end of reporting period.

Financial liabilities, such as trade creditors and other payables, are measured at the gross value of the outstanding balance at the end of the reporting period. The trustees have determined that the gross values of the Fund's financial liabilities is equivalent to their market values. Any remeasurement changes in the gross values of non-current financial liabilities (including liabilities for members' accrued benefits) are recognised in the operating statement in the periods in which they occur.

b. Cash and Cash Equivalents

Cash and cash equivalents include cash on hand and at call, deposits with banks and short-term, highly liquid investments that are readily convertible to cash and subject to an insignificant risk of change in value.

c. Revenue

Revenue is recognised to the extent that it is probable that the economic benefits will flow to the Fund and the revenue can be reliably measured. Revenue is recognised at the fair value of the consideration received or receivable.

Notes to the Financial Statements

For the year ended 30 June 2019

Interest revenue

Interest revenue is recognised in respect of fixed-interest securities, and cash and cash equivalent balances. Interest revenue is recognised upon receipt.

Dividend revenue

Dividend revenue is recognised when the dividend has been paid or, in the case of dividend reinvestment schemes, when the dividend is credited to the benefit of the fund.

Rental revenue

Rental revenue arising from operating leases on investment properties is recognised upon receipt.

Distribution revenue

Distributions from unit trusts and managed funds are recognised as at the date the unit value is quoted ex-distribution and if not received at the end of the reporting period, are reflected in the statement of financial position as a receivable at market value.

Remeasurement changes in market values

Remeasurement changes in the market values of assets are recognised as income and determined as the difference between the market value at year-end or consideration received (if sold during the year) and the market value as at the prior year-end or cost (if acquired during the period).

Contributions

Contributions and transfers in are recognised when the control and the benefits from the revenue have been attained and are recorded by the Fund, gross of any taxes, in the period to which they relate.

d. Liability for Accrued Benefits

The liability for accrued benefits represents the Fund's present obligation to pay benefits to members and beneficiaries, and has been calculated as the difference between the carrying amount of the assets and the carrying amount of the other payables and income tax liabilities as at the end of the reporting period.

e. Critical Accounting Estimates and Judgements

The preparation of financial statements requires the trustees to make judgements, estimates and assumptions that affect the application of accounting policies and the reported amounts of assets and liabilities, income and expenses. Actual results may differ from these estimates.

Estimates and underlying assumptions are reviewed on an ongoing basis. Revisions to accounting estimates are recognised in the period in which the estimate is revised and in any future period affected.

Note 2: Shares in Listed Companies (Australian)

Note 2. Shares in Listed Companies (Australian)	2019 \$	2018 \$
Australia And New Zealand Banking Group Limited	0.00	28,240.00
Bega Cheese Limited	9,560.00	0.00
Brickworks Limited	17,919.00	0.00
Boral Limited.	10,240.00	0.00
Bluescope Steel Limited	30,125.00	0.00
Brambles Limited	12,880.00	0.00

Notes to the Financial Statements

For the year ended 30 June 2019

Jakins Superannuation Fund

Cimic Group Limited	0.00	42,300.00
Cedar Woods Properties Limited	11,400.00	17,280.00
Data#3 Limited	21,200.00	16,000.00
Greencross Limited	0.00	13,440.00
Hills Limited	0.00	3,450.00
Mcpherson's Limited	6,025.00	0.00
Mcmillan Shakespeare Limited	12,210.00	0.0
Monadelphous Group Limited	0.00	30,120.00
Mayne Pharma Group Limited	0.00	26,100.00
National Australia Bank Limited	40,080.00	74,007.00
New Hope Corporation Limited	13,550.00	0.00
Origin Energy Limited	14,620.00	0.00
Paragon Care Limited	0.00	8,250.00
QBE Insurance Group Limited	0.00	38,960.0
Quickstep Holdings Limited	3,828.00	10,800.0
Rpmglobal Holdings Limited	7,980.00	0.00
Reliance Worldwide Corporation Limited	8,800.00	0.00
Washington H Soul Pattinson & Company Limited	21,990.00	0.00
Suncorp Group Limited	26,940.00	29,180.0
Technology One Limited	7,880.00	0.00
Tamawood Limited	9,025.00	12,000.00
	286,252.00	350,127.00
ote 3: Units in Listed Unit Trusts (Australian)		
	2019 \$	2018
Lendlease Group	13,000.00	0.0
	13,000.00	0.0
ote 4: Banks and Term Deposits		
	2019 \$	201
anks	•	

225,930.46

132,971.90

Notes to the Financial Statements

For the year ended 30 June 2019

225,930.46	132,971.90
2019 \$	2018 \$
482,136.10	0.00
59,127.05	49,619.70
(14,593.98)	432,516.40
526,669.17	482,136.10
	2019 \$ 482,136.10 59,127.05 (14,593.98)

Note 6: Vested Benefits

Vested benefits are benefits that are not conditional upon continued membership of the fund (or any factor other than resignation from the plan) and include benefits which members were entitled to receive had they terminated their fund membership as at the end of the reporting period.

	2019 \$_	2018 \$_
Vested Benefits	526,669.17	482,136.10

Note 7: Guaranteed Benefits

No guarantees have been made in respect of any part of the liability for accrued benefits.

Note 8: Dividends

ote o. Dividends	2019 \$	2018 \$
Australia And New Zealand Banking Group Limited	1,600.00	0.00
BHP Group Limited	3,079.00	0.00
Bank Of Queensland Limited.	1,650.00	0.00
Bega Cheese Limited	110.00	0.00
Bendigo And Adelaide Bank Limited	525.00	0.00
Bluescope Steel Limited	230.00	0.00
Brickworks Limited	749.00	0.00
Buy and Sell in Same Year	0.00	15,467.00
Cedar Woods Properties Limited	900.00	0.00
Cimic Group Limited	750.00	0.00
Data#3 Limited	1,020.00	0.00
Flight Centre Travel Group Limited	2,090.00	0.00
Greencross Limited	165.00	0.00

Notes to the Financial Statements

Mcmillan Shakespeare Limited	940.00	0.00
Monadelphous Group Limited	890.00	0.00
National Australia Bank Limited	4,158.00	0.00
Origin Energy Limited	200.00	0.00
Paragon Care Limited	200.00	0.00
QBE Insurance Group Limited	220.00	0.00
Reliance Worldwide Corporation Limited	175.00	0.00
Seven Group Holdings Limited	210.00	0.00
Suncorp Group Limited	1,640.00	0.00
Tamawood Limited	825.00	0.00
Technology One Limited	31.50	0.00
Washington H Soul Pattinson & Company Limited	240.00	0.00
	22,597.50	15,467.00
Note 9: Trust Distributions		
	2019 \$	2018 \$
Lendlease Group	204.96	0.00
Shopping Centres Australasia Property Group	217.50	0.00
Buy and Sell in Same Year	0.00	75.00
	422.46	75.00
Note 10:Unrealised Movements in Market Value	2019	2018
· · ·	\$	\$
Other Revaluations		
Other Revaluations	0.00	67,136.66
	0.00	67,136.66
Shares in Listed Companies (Australian)		
Australia And New Zealand Banking Group Limited	2,797.20	(2,797.20)
Bega Cheese Limited	(2,469.95)	0.00
Bluescope Steel Limited	(11,704.90)	0.00
Boral Limited.	240.05	0.00
Brambles Limited	360.05	0.00

Notes to the Financial Statements

Brickworks Limited	69.05	0.00
Cedar Woods Properties Limited	2,850.00	(749.95
Cimic Group Limited	1,001.90	(1,001.90
Data#3 Limited	5,200.00	(1,429.95
Greencross Limited	5,189.95	(5,189.95
Hills Limited	(130.05)	130.08
Mayne Pharma Group Limited	19,989.85	(19,989.85
Mcmillan Shakespeare Limited	(3,789.95)	0.00
Mcpherson's Limited	55.05	0.00
Monadelphous Group Limited	1,699.90	(1,699.90
National Australia Bank Limited	4,350.87	(8,321.67
New Hope Corporation Limited	20.05	0.00
Origin Energy Limited	(2,169.95)	0.00
Paragon Care Limited	(230.05)	230.0
QBE Insurance Group Limited	5,828.40	(5,828.40
Quickstep Holdings Limited	1,947.96	(13,059.80
Reliance Worldwide Corporation Limited	(5,979.95)	0.0
Rpmglobal Holdings Limited	(299.95)	0.0
Suncorp Group Limited	(2,340.12)	1,446.7
Tamawood Limited	(990.00)	870.09
Technology One Limited	(589.95)	0.00
Washington H Soul Pattinson & Company Limited	(4,792.10)	0.00
	16,113.36	(57,391.66
its in Listed Unit Trusts (Australian)		
Lendlease Group	(929.95)	0.00
	(929.95)	0.00
Il Unrealised Movement	15,183.41	9,745.0
alised Movements in Market Value		
	2019 \$	201

Notes to the Financial Statements

Limited BHP Group Limited Bank Of Queensland Limited. Bendigo And Adelaide Bank Limited Brickworks Limited	4,676.15 (6,614.80) 45.10	0.00
Bendigo And Adelaide Bank Limited		
·	45.10	0.00
Brickworks Limited		0.00
	2,026.53	0.00
Buy and Sell in Same Year	12,468.82	3,285.00
Cedar Woods Properties Limited	(2,639.90)	0.00
Cimic Group Limited	5,639.30	0.00
Flight Centre Travel Group Limited	(6,599.01)	0.00
Greencross Limited	(2,309.90)	0.00
Hills Limited	(639.90)	0.00
Mayne Pharma Group Limited	(22,499.75)	0.00
Mcmillan Shakespeare Limited	3,088.64	0.00
Monadelphous Group Limited	2,320.20	0.00
National Australia Bank Limited	(4,478.48)	0.00
Paragon Care Limited	(3,339.90)	0.00
QBE Insurance Group Limited	(1,497.30)	0.00
Quickstep Holdings Limited	460.10	0.00
Seven Group Holdings Limited	3,210.10	0.00
Suncorp Group Limited	1,431.72	0.00
Tamawood Limited	960.10	0.00
Washington H Soul Pattinson & Company Limited	3,766.83	0.00
	(12,562.10)	3,285.00
its in Listed Unit Trusts (Australian)		
Lendlease Group	(1,687.85)	0.00
Shopping Centres Australasia Property Group	20.10	0.00
	(1,667.75)	0.00
al Realised Movement	(14,229.85)	3,285.00

Notes to the Financial Statements

anges in Market Values	953.56	13,030.00
e 11: Income Tax Expense The components of tax expense comprise	2019 \$	2018 \$
Current Tax	(1,882.82)	706.80
Income Tax Expense	(1,882.82)	706.80
The prima facie tax on benefits accrued before income tax is reconcile	ed to the income tax as follows:	
Prima facie tax payable on benefits accrued before income tax at 15%	8,586.63	7,548.98
Less: Tax effect of:		
Non Taxable Transfer In	1,910.29	0.00
Increase in MV of Investments	2,277.51	1,461.75
Realised Accounting Capital Gains	(2,134.48)	492.75
Accounting Trust Distributions	63.37	11.25
Other Non-Taxable Income	278.80	0.00
Add: Tax effect of:		
Franking Credits	1,427.51	860.76
Foreign Credits	0.03	0.00
Taxable Trust Distributions	15.78	1.20
Distributed Foreign Income	0.14	0.15
Rounding	(0.50)	(0.14
Income Tax on Taxable Income or Loss	7,634.10	6,445.20
Less credits:		
Franking Credits	9,516.70	5,738.40
Foreign Credits	0.22	0.00
Current Tax or Refund	(1,882.82)	706.80

Members Statement

Paul Douglas Jakins

9 Hayes Street

Bunbury, Western Australia, 6230, Australia

Your Details

Date of Birth: 22/11/1961

Age: 57

Tax File Number: Provided

Date Joined Fund: 01/04/2004

Service Period Start Date: 01/07/2018

Date Left Fund:

Member Code: JAKPAU00002A
Account Start Date 01/04/2004

Account Phase: Accumulation Phase

Account Description: Accumulation

Nominated Beneficiaries

Total Death Benefit

N/A

Vested Benefits 266,004.50

266,004.50

Your	Bal	lance
------	-----	-------

Total Benefits 266,004.50

Preservation Components

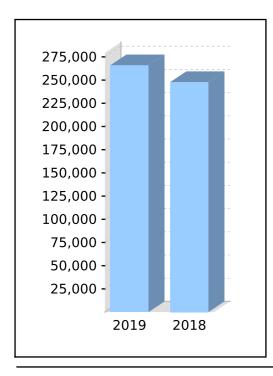
Preserved 266,004.50

Unrestricted Non Preserved Restricted Non Preserved

Tax Components

Tax Free

Taxable 266,004.50
Investment Earnings Rate 5.76%



Your Detailed Account Summary				
	This Year	Last Year		
Opening balance at 01/07/2018	247,876.48	240,418.00		
Increases to Mambar account during the paried				
Increases to Member account during the period	10 500 40	4 005 06		
Employer Contributions	18,568.49	4,085.26		
Personal Contributions (Concessional)				
Personal Contributions (Non Concessional)				
Government Co-Contributions Other Contributions				
Proceeds of Insurance Policies				
Transfers In	68.13			
Net Earnings	16,055.50	7,330.01		
Internal Transfer In	·			
Decreases to Member account during the period				
Pensions Paid				
Contributions Tax	2,785.27	612.79		
Income Tax	1,941.81	1,098.00		
No TFN Excess Contributions Tax				
Excess Contributions Tax				
Refund Excess Contributions				
Division 293 Tax				
Insurance Policy Premiums Paid	2,475.02	2,246.00		
Management Fees				
Member Expenses				
Benefits Paid/Transfers Out	9,362.00			
Superannuation Surcharge Tax				
Internal Transfer Out				
Closing balance at 30/06/2019	266,004.50	247,876.48		

Members Statement

Trustee's Disclaimer

This statement has been prepared by the Trustee for the member whose name appears at the top of this statement. Every effort has been made by the Trustee to ensure the accuracy and completeness of this Statement. The Trustee does not accept any liability for any error, omission or misprint. All amounts shown in relation to benefits do not take into account any amounts which may be withheld to satisfy the requirements imposed by the Income Tax Assessment Act 1936.

Signed by all the trustees of the fund	
	_
Dianne Elizabeth Jakins	
Trustee	
Kevin Robert Jakins	-
Trustee	
David Davides, Jakins	-
Paul Douglas Jakins	
Trustee	

Members Statement

Dianne Elizabeth Jakins

9 Hayes Street

Bunbury, Western Australia, 6230, Australia

Your Details

03/01/1961

Date of Birth:

Age:

03/01/1961

Tax File Number:

58 Provided

Date Joined Fund:

01/04/2004

Service Period Start Date:

01/07/2018

Date Left Fund: Member Code:

JAKDIA00001A

Account Start Date

01/04/2004

Account Phase:

Accumulation Phase

Account Description:

Accumulation

Your Balance

Total Benefits

204,763.68

Preservation Components

Preserved

204,763.68

Unrestricted Non Preserved

Restricted Non Preserved

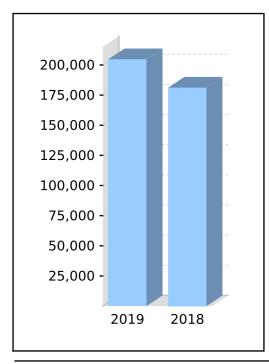
Tax Components

Tax Free

Tax TTCC

Taxable 204,763.68

Investment Earnings Rate 5.61%



Nominated	Beneficiaries	N/A

Vested Benefits 204,763.68

Total Death Benefit 204,763.68

Your Detailed Account Summary			
		This Year	Last Year
Opening balance at	01/07/2018	181,229.74	149,161.79
Increases to Member	account during the period		
Employer Contribution	S		
Personal Contributions	s (Concessional)		9,532.26
Personal Contributions	s (Non Concessional)		
Government Co-Contr	ibutions		
Other Contributions			
Proceeds of Insurance	Policies		
Transfers In		12,655.19	
Net Earnings		12,709.80	24,765.37
Internal Transfer In			
Decreases to Member	account during the period		
Pensions Paid			
Contributions Tax			1,429.84
Income Tax		1,831.05	799.84
No TFN Excess Contr	ibutions Tax		
Excess Contributions	Tax		
Refund Excess Contri	butions		
Division 293 Tax			
Insurance Policy Prem	niums Paid		
Management Fees			
Member Expenses			
Benefits Paid/Transfer	s Out		
Superannuation Surch	arge Tax		
Internal Transfer Out			
Closing balance at	30/06/2019	204,763.68	181,229.74

Members Statement

Trustee's Disclaimer

This statement has been prepared by the Trustee for the member whose name appears at the top of this statement. Every effort has been made by the Trustee to ensure the accuracy and completeness of this Statement. The Trustee does not accept any liability for any error, omission or misprint. All amounts shown in relation to benefits do not take into account any amounts which may be withheld to satisfy the requirements imposed by the Income Tax Assessment Act 1936.

Signed by all the trustees of the fund	
	_
Dianne Elizabeth Jakins	
Trustee	
Kevin Robert Jakins	-
Trustee	
David Davides, Jakins	-
Paul Douglas Jakins	
Trustee	

Members Statement

Kevin Robert Jakins 9 Hayes Street

Bunbury, Western Australia, 6230, Australia

Your Details

Date of Birth: 16/09/1986

Age: 32

Tax File Number: Provided

Date Joined Fund: 01/04/2004

Service Period Start Date: 01/07/2018

Date Left Fund:

Member Code: JAKKEV00001A
Account Start Date 01/04/2004

Account Phase: Accumulation Phase

Account Description: Accumulation

Nominated Beneficiaries

Total Death Benefit

N/A

Vested Benefits 55,900.99

55,900.99

Your	Bal	ance
------	-----	------

Total Benefits 55,900.99

Preservation Components

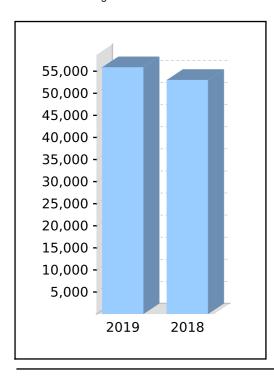
Preserved 55,900.99

Unrestricted Non Preserved Restricted Non Preserved

Tax Components

Tax Free

Taxable 55,900.99
Investment Earnings Rate 6.45%



Your Detailed Account Summary									
	This Year	Last Year							
Opening balance at 01/07/2018	53,029.88	42,936.61							
Increases to Member account during the period									
Employer Contributions	6,816.25	15,000.00							
Personal Contributions (Concessional)									
Personal Contributions (Non Concessional)									
Government Co-Contributions									
Other Contributions									
Proceeds of Insurance Policies	1,858.69								
Transfers In	11.97								
Net Earnings	3,435.86	496.00							
Internal Transfer In									
Decreases to Member account during the period									
Pensions Paid									
Contributions Tax	1,022.54	2,250.00							
Income Tax	53.43	254.73							
No TFN Excess Contributions Tax									
Excess Contributions Tax									
Refund Excess Contributions									
Division 293 Tax									
Insurance Policy Premiums Paid	2,943.71	2,898.00							
Management Fees									
Member Expenses									
Benefits Paid/Transfers Out	5,231.98								
Superannuation Surcharge Tax									
Internal Transfer Out									
Closing balance at 30/06/2019	55,900.99	53,029.88							

Members Statement

Trustee's Disclaimer

This statement has been prepared by the Trustee for the member whose name appears at the top of this statement. Every effort has been made by the Trustee to ensure the accuracy and completeness of this Statement. The Trustee does not accept any liability for any error, omission or misprint. All amounts shown in relation to benefits do not take into account any amounts which may be withheld to satisfy the requirements imposed by the Income Tax Assessment Act 1936.

Signed by all the trustees of the fund	
	_
Dianne Elizabeth Jakins	
Trustee	
Kevin Robert Jakins	-
Trustee	
David Davides, Jakins	-
Paul Douglas Jakins	
Trustee	

Investment Summary Report

Investme	nt	Units	Market Price	Market Value	Average Cost	Accounting Cost	Unrealised Gain/(Loss)	Gain/ (Loss)%	Portfolio Weight%
Cash/Ban	k Accounts								
	Jakins Superannuation Fund		225,930.460000	225,930.46	225,930.46	225,930.46			43.02 %
				225,930.46		225,930.46		0.00 %	43.02 %
Shares in	Listed Companies (Australia	an)							
BGA.AX	Bega Cheese Limited	2,000.00	4.780000	9,560.00	6.01	12,029.95	(2,469.95)	(20.53) %	1.82 %
BSL.AX	Bluescope Steel Limited	2,500.00	12.050000	30,125.00	16.73	41,829.90	(11,704.90)	(27.98) %	5.74 %
BLD.AX	Boral Limited.	2,000.00	5.120000	10,240.00	5.00	9,999.95	240.05	2.40 %	1.95 %
BXB.AX	Brambles Limited	1,000.00	12.880000	12,880.00	12.52	12,519.95	360.05	2.88 %	2.45 %
BKW.AX	Brickworks Limited	1,100.00	16.290000	17,919.00	16.23	17,849.95	69.05	0.39 %	3.41 %
CWP.AX	Cedar Woods Properties Limited	2,000.00	5.700000	11,400.00	4.65	9,299.95	2,100.05	22.58 %	2.17 %
DTL.AX	Data#3 Limited	10,000.00	2.120000	21,200.00	1.74	17,429.95	3,770.05	21.63 %	4.04 %
MMS.AX	Mcmillan Shakespeare Limited	1,000.00	12.210000	12,210.00	16.00	15,999.95	(3,789.95)	(23.69) %	2.32 %
MCP.AX	Mcpherson's Limited	5,000.00	1.205000	6,025.00	1.19	5,969.95	55.05	0.92 %	1.15 %
NAB.AX	National Australia Bank Limited	1,500.00	26.720000	40,080.00	29.37	44,050.80	(3,970.80)	(9.01) %	7.63 %
NHC.AX	New Hope Corporation Limited	5,000.00	2.710000	13,550.00	2.71	13,529.95	20.05	0.15 %	2.58 %
ORG.AX	Origin Energy Limited	2,000.00	7.310000	14,620.00	8.39	16,789.95	(2,169.95)	(12.92) %	2.78 %
QHL.AX	Quickstep Holdings Limited	44,000.00	0.087000	3,828.00	0.34	14,939.84	(11,111.84)	(74.38) %	0.73 %
RWC.AX	Reliance Worldwide Corporation Limited	2,500.00	3.520000	8,800.00	5.91	14,779.95	(5,979.95)	(40.46) %	1.68 %
RUL.AX	Rpmglobal Holdings Limited	14,000.00	0.570000	7,980.00	0.59	8,279.95	(299.95)	(3.62) %	1.52 %
SUN.AX	Suncorp Group Limited	2,000.00	13.470000	26,940.00	13.92	27,833.36	(893.36)	(3.21) %	5.13 %
TWD.AX	Tamawood Limited	2,500.00	3.610000	9,025.00	3.66	9,144.95	(119.95)	(1.31) %	1.72 %
TNE.AX	Technology One Limited	1,000.00	7.880000	7,880.00	8.47	8,469.95	(589.95)	(6.97) %	1.50 %
SOL.AX	Washington H Soul Pattinson & Company Limited	1,000.00	21.990000	21,990.00	26.78	26,782.10	(4,792.10)	(17.89) %	4.19 %
			_	286,252.00		327,530.30	(41,278.30)	(12.60) %	54.51 %
Units in L	isted Unit Trusts (Australian)							
LLC.AX	Lendlease Group	1,000.00	13.000000	13,000.00	13.93	13,929.95	(929.95)	(6.68) %	2.48 %

Investment Summary Report

Investment	Units	Market Price	Market Value	Average Cost	Accounting Cost	Unrealised Gain/(Loss)	Gain/ (Loss)%	Portfolio Weight%
			13,000.00		13,929.95	(929.95)	(6.68) %	2.48 %
			525,182.46		567,390.71	(42,208.25)	(7.44) %	100.00 %

Investment Performance

As at 30 June 2019

Investme	nt	Opening Value	Purchases / Additions	Sales / Reductions	Closing Value	Realised Market Gain	Unrealised Market Gain	Net Income	Income and Market Gain	Return %
Bank Acco	ounts									
	Jakins Superannuation Fund	132,971.90	0.00	0.00	225,930.46	0.00	0.00	470.73	470.73	0.35 %
Ol !	Listed Communication (Assets	132,971.90	0.00	0.00	225,930.46	0.00	0.00	470.73	470.73	0.35 %
	Listed Companies (Australi	•								
ANZ.AX	Australia And New Zealand Banking Group Limited	28,240.00	60,292.27	91,329.47	0.00	(2,036.75)	2,797.20	2,285.72	3,046.17	(108.90) %
BOQ.AX	Bank Of Queensland Limited.	0.00	33,989.90	33,989.90	0.00	(6,614.80)	0.00	2,357.14	(4,257.66)	0.00 %
BGA.AX	Bega Cheese Limited	0.00	12,029.95	0.00	9,560.00	0.00	(2,469.95)	157.14	(2,312.81)	(19.23) %
BEN.AX	Bendigo And Adelaide Bank Limited	0.00	16,874.95	16,874.95	0.00	45.10	0.00	750.00	795.10	0.00 %
BHP.AX	BHP Group Limited	0.00	65,929.02	65,929.02	0.00	4,676.15	0.00	4,398.57	9,074.72	0.00 %
BSL.AX	Bluescope Steel Limited	0.00	41,829.90	0.00	30,125.00	0.00	(11,704.90)	230.00	(11,474.90)	(27.43) %
BLD.AX	Boral Limited.	0.00	9,999.95	0.00	10,240.00	0.00	240.05	0.00	240.05	2.40 %
BXB.AX	Brambles Limited	0.00	12,519.95	0.00	12,880.00	0.00	360.05	0.00	360.05	2.88 %
BKW.AX	Brickworks Limited	0.00	41,143.00	23,293.05	17,919.00	2,026.53	69.05	1,070.00	3,165.58	17.73 %
BuyandSell	Buy and Sell in Same Year	0.00	365,386.41	365,386.41	0.00	12,468.82	0.00	0.00	12,468.82	0.00 %
CWP.AX	Cedar Woods Properties Limited	17,280.00	9,299.95	18,029.95	11,400.00	(2,639.90)	2,850.00	1,285.72	1,495.82	17.49 %
CIM.AX	Cimic Group Limited	42,300.00	0.00	43,301.90	0.00	5,639.30	1,001.90	1,071.43	7,712.63	(769.80) %
DTL.AX	Data#3 Limited	16,000.00	0.00	0.00	21,200.00	0.00	5,200.00	1,457.15	6,657.15	41.61 %
FLT.AX	Flight Centre Travel Group Limited	0.00	44,553.41	44,553.41	0.00	(6,599.01)	0.00	2,985.71	(3,613.30)	0.00 %
GXL.AX	Greencross Limited	13,440.00	0.00	18,629.95	0.00	(2,309.90)	5,189.95	235.71	3,115.76	(60.03) %
HIL.AX	Hills Limited	3,450.00	0.00	3,319.95	0.00	(639.90)	(130.05)	0.00	(769.95)	(592.04) %
MYX.AX	Mayne Pharma Group Limited	26,100.00	0.00	46,089.85	0.00	(22,499.75)	19,989.85	0.00	(2,509.90)	12.56 %
MMS.AX	Mcmillan Shakespeare Limited	0.00	39,054.90	23,054.95	12,210.00	3,088.64	(3,789.95)	1,342.85	641.54	4.01 %
MCP.AX	Mcpherson's Limited	0.00	5,969.95	0.00	6,025.00	0.00	55.05	0.00	55.05	0.92 %
MND.AX	Monadelphous Group Limited	30,120.00	0.00	31,819.90	0.00	2,320.20	1,699.90	1,271.43	5,291.53	(311.28) %

30/07/2020 18:47:24

Investment Performance

Investme	ent	Opening Value	Purchases / Additions	Sales / Reductions	Closing Value	Realised Market Gain	Unrealised Market Gain	Net Income	Income and Market Gain	Return %
NAB.AX	National Australia Bank Limited	74,007.00	0.00	38,277.87	40,080.00	(4,478.48)	4,350.87	5,940.00	5,812.39	16.27 %
NHC.AX	New Hope Corporation Limited	0.00	13,529.95	0.00	13,550.00	0.00	20.05	0.00	20.05	0.15 %
ORG.AX	Origin Energy Limited	0.00	16,789.95	0.00	14,620.00	0.00	(2,169.95)	285.71	(1,884.24)	(11.22) %
PGC.AX	Paragon Care Limited	8,250.00	0.00	8,019.95	0.00	(3,339.90)	(230.05)	285.71	(3,284.24)	(1,427.62) %
QBE.AX	QBE Insurance Group Limited	38,960.00	0.00	44,788.40	0.00	(1,497.30)	5,828.40	248.29	4,579.39	(78.57) %
QHL.AX	Quickstep Holdings Limited	10,800.00	0.00	8,919.96	3,828.00	460.10	1,947.96	0.00	2,408.06	128.09 %
RWC.AX	Reliance Worldwide Corporation Limited	0.00	14,779.95	0.00	8,800.00	0.00	(5,979.95)	250.00	(5,729.95)	(38.77) %
RUL.AX	Rpmglobal Holdings Limited	0.00	8,279.95	0.00	7,980.00	0.00	(299.95)	0.00	(299.95)	(3.62) %
SVW.AX	Seven Group Holdings Limited	0.00	15,279.95	15,279.95	0.00	3,210.10	0.00	300.00	3,510.10	0.00 %
SUN.AX	Suncorp Group Limited	29,180.00	27,833.36	27,733.24	26,940.00	1,431.72	(2,340.12)	2,342.86	1,434.46	4.90 %
TWD.AX	Tamawood Limited	12,000.00	9,144.95	11,129.95	9,025.00	960.10	(990.00)	1,178.57	1,148.67	11.47 %
TNE.AX	Technology One Limited	0.00	8,469.95	0.00	7,880.00	0.00	(589.95)	41.63	(548.32)	(6.47) %
SOL.AX	Washington H Soul Pattinson & Company Limited	0.00	55,376.38	28,594.28	21,990.00	3,766.83	(4,792.10)	342.86	(682.41)	(2.55) %
		350,127.00	928,357.90	1,008,346.2	286,252.00	(12,562.10)	16,113.36	32,114.20	35,665.46	13.20 %
Units in L	isted Unit Trusts (Australian))								
LLC.AX	Lendlease Group	0.00	52,997.85	39,067.90	13,000.00	(1,687.85)	(929.95)	204.96	(2,412.84)	(17.32) %
SCP.AX	Shopping Centres Australasia Property Group	0.00	7,819.95	7,819.95	0.00	20.10	0.00	217.50	237.60	0.00 %
		0.00	60,817.80	46,887.85	13,000.00	(1,667.75)	(929.95)	422.46	(2,175.24)	(15.62) %
		483,098.90	989,175.70	1,055,234.1	525,182.46	(14,229.85)	15,183.41	33,007.39	33,960.95	8.14 %

Investment Movement Report

Investment	Opening Ba	lance	Additio	ns		Disposals		C	losing Balance	
	Units	Cost	Units	Cost	Units	Cost	Accounting Profit/(Loss)	Units	Cost	Market Value
Bank Accounts										
Jakins Supera	annuation Fund									
		132,971.90		762,208.36		(669,249.80)			225,930.46	225,930.46
	_	132,971.90		762,208.36		(669,249.80)			225,930.46	225,930.46
Shares in Listed	l Companies (Au	stralian)								
Australia And	New Zealand Ba	nking Group Limited	d							
	1,000.00	31,037.20	2,200.00	60,292.27	(3,200.00)	(91,329.47)	(2,036.75)		0.00	
Bank Of Quee	ensland Limited.									
			3,000.00	33,989.90	(3,000.00)	(33,989.90)	(6,614.80)		0.00	
Bega Cheese	Limited									
			2,000.00	12,029.95				2,000.00	12,029.95	9,560.00
Bendigo And	Adelaide Bank Li	mited								
			1,500.00	16,874.95	(1,500.00)	(16,874.95)	45.10		0.00	
BHP Group L	imited									
			2,000.00	65,929.02	(2,000.00)	(65,929.02)	4,676.15		0.00	
Bluescope Sto	eel Limited									
			2,500.00	41,829.90				2,500.00	41,829.90	30,125.00
Boral Limited.										
			2,000.00	9,999.95				2,000.00	9,999.95	10,240.00
Brambles Lim	nited									
			1,000.00	12,519.95				1,000.00	12,519.95	12,880.00
Brickworks Li	mited									
			2,600.00	41,143.00	(1,500.00)	(23,293.05)	2,026.53	1,100.00	17,849.95	17,919.00
Buy and Sell i	in Same Year									

Investment Movement Report

Cost	Units 55,950.00	Cost	Units	Cost	Accounting Profit/(Loss)	Units	Cost	Market Value
mited	55,950.00				Profit/(Loss)			
mited		365,386.41	(55,950.00)	(365,386.41)	12,468.82		0.00	
18,029.95	2,000.00	9,299.95	(3,000.00)	(18,029.95)	(2,639.90)	2,000.00	9,299.95	11,400.00
43,301.90			(1,000.00)	(43,301.90)	5,639.30		0.00	
17,429.95						10,000.00	17,429.95	21,200.00
Limited								
	1,000.00	44,553.41	(1,000.00)	(44,553.41)	(6,599.01)		0.00	
18,629.95			(3,000.00)	(18,629.95)	(2,309.90)		0.00	
3,319.95			(15,000.00)	(3,319.95)	(639.90)		0.00	
ed								
46,089.85			(30,000.00)	(46,089.85)	(22,499.75)		0.00	
ted								
	2,500.00	39,054.90	(1,500.00)	(23,054.95)	3,088.64	1,000.00	15,999.95	12,210.00
	5,000.00	5,969.95				5,000.00	5,969.95	6,025.00
ed								
31,819.90			(2,000.00)	(31,819.90)	2,320.20		0.00	
iited								
82,328.67			(1,200.00)	(38,277.87)	(4,478.48)	1,500.00	44,050.80	40,080.00
ited								
t	17,429.95 Limited 18,629.95 3,319.95 ted 46,089.85 ited ed 31,819.90 nited	17,429.95 Limited 1,000.00 18,629.95 3,319.95 ted 46,089.85 ited 2,500.00 5,000.00 ed 31,819.90 nited 82,328.67	17,429.95 Limited 1,000.00 44,553.41 18,629.95 3,319.95 ted 46,089.85 iited 2,500.00 39,054.90 5,000.00 5,969.95 ed 31,819.90 nited 82,328.67	17,429.95 Limited 1,000.00 44,553.41 (1,000.00) 18,629.95 (3,000.00) 18dd 46,089.85 (30,000.00) ited 2,500.00 39,054.90 (1,500.00) ed 31,819.90 (2,000.00) nited 82,328.67 (1,200.00)	17,429.95 Limited 1,000.00 44,553.41 (1,000.00) (44,553.41) 18,629.95 (3,000.00) (18,629.95) 13,319.95 (15,000.00) (3,319.95) ted 46,089.85 (30,000.00) (46,089.85) ited 2,500.00 39,054.90 (1,500.00) (23,054.95) ed 31,819.90 (2,000.00) (31,819.90) nited 82,328.67 (1,200.00) (38,277.87)	Limited 1,000.00 44,553.41 (1,000.00) (44,553.41) (6,599.01) 18,629.95 (3,000.00) (18,629.95) (2,309.90) 18,629.95 (15,000.00) (3,319.95) (639.90) 18,629.95 (30,000.00) (46,089.85) (22,499.75) 18,629.95 (15,000.00) (3,319.95) (639.90) 18,629.95 (2,309.90) 18,629.95 (2,309.90) 18,629.95 (22,499.75) 28,700.00 (23,054.95) 28,700.00 (23	17,429.95 Limited 1,000.00 44,553.41 (1,000.00) (44,553.41) (6,599.01) 18,629.95 (2,309.90) 18,629.95 (15,000.00) (33,319.95) (639.90) (46,089.85) (22,499.75) (16dd) 46,089.85 (22,499.75) (16dd) 46,089.85 (22,499.75) (16dd) 46,089.85 (22,499.75) (1,500.00) (23,054.95) 3,088.64 1,000.00 (24,000.00) (25,000.00) (26,000.00) (27,000.00) (28,000.00) (28,000.00) (29,000.00) (20,000.00) (2	17,429.95 Limited 1,000.00 44,553.41 (1,000.00) (18,629.95) (3,000.00) (18,629.95) (2,309.90) (3,319.95) (3,319.95) (4,089.85) (30,000.00) (46,089.85) (22,499.75) (30,000.00) (46,089.85) (30,000.00) (46,089.85) (22,499.75) (30,000.00) (31,819.90) (31,819.90) (31,819.90) (4,478.48) (4,478.48) (4,478.48) (4,000.00) (44,050.80) (44,080.80) (

Investment Movement Report

rvestment	Opening Bala	ance	Additio	ns		Disposals		C	Closing Balance		
	Units	Cost	Units	Cost	Units	Cost	Accounting Profit/(Loss)	Units	Cost	Market Value	
			5,000.00	13,529.95				5,000.00	13,529.95	13,550.00	
Origin Energ	gy Limited										
			2,000.00	16,789.95				2,000.00	16,789.95	14,620.00	
Paragon Ca	are Limited										
	10,000.00	8,019.95			(10,000.00)	(8,019.95)	(3,339.90)		0.00		
QBE Insura	nce Group Limited										
	4,000.00	44,788.40			(4,000.00)	(44,788.40)	(1,497.30)		0.00		
Quickstep H	Holdings Limited										
	144,000.00	23,859.80			(100,000.00)	(8,919.96)	460.10	44,000.00	14,939.84	3,828.00	
Reliance We	orldwide Corporation	n Limited									
			2,500.00	14,779.95				2,500.00	14,779.95	8,800.00	
Rpmglobal I	Holdings Limited										
			14,000.00	8,279.95				14,000.00	8,279.95	7,980.00	
Seven Grou	ıp Holdings Limited										
			1,000.00	15,279.95	(1,000.00)	(15,279.95)	3,210.10		0.00		
Suncorp Gro	oup Limited										
	2,000.00	27,733.24	2,000.00	27,833.36	(2,000.00)	(27,733.24)	1,431.72	2,000.00	27,833.36	26,940.00	
Tamawood	Limited										
	3,000.00	11,129.95	2,500.00	9,144.95	(3,000.00)	(11,129.95)	960.10	2,500.00	9,144.95	9,025.00	
Technology	One Limited										
			1,000.00	8,469.95				1,000.00	8,469.95	7,880.00	
Washington	n H Soul Pattinson &	Company Limited									
			2,200.00	55,376.38	(1,200.00)	(28,594.28)	3,766.83	1,000.00	26,782.10	21,990.00	
		407,518.66		928,357.90		(1,008,346.26)	(12,562.10)		327,530.30	286,252.00	

Investment Movement Report

Investment	Opening Balar	nce	Addition	ıs		Disposals		Closing Balance		
	Units	Cost	Units	Cost	Units	Cost	Accounting Profit/(Loss)	Units	Cost	Market Value
Units in Listed	Unit Trusts (Austra	ian)								
Lendlease G	Group									
			3,200.00	52,997.85	(2,200.00)	(39,067.90)	(1,687.85)	1,000.00	13,929.95	13,000.00
Shopping Ce	entres Australasia Pro	perty Group								
			3,000.00	7,819.95	(3,000.00)	(7,819.95)	20.10		0.00	
				60,817.80		(46,887.85)	(1,667.75)		13,929.95	13,000.00
		540,490.56		1,751,384.06		(1,724,483.91)	(14,229.85)		567,390.71	525,182.46

Detailed Schedule of Fund Assets

Transaction Date	Description	Units	Amou
hares in Liste	d Companies (Australian) (77600)		
Australia And I	New Zealand Banking Group Limited (ANZ.AX)		
01/07/2017	Shares	1,000.00	31,037.2
30/06/2018	Revaluation - 29/06/2018 @ \$28.240000 (System Price) - 1,000.000000 Units on hand		(2,797.2)
16/08/2018	commsec	(1,000.00)	(31,037.2
16/08/2018	Unrealised Gain writeback as at 16/08/2018		2,797.
21/09/2018	commsec	1,200.00	34,120.
28/09/2018	commsec	(1,200.00)	(34,120.9
09/11/2018	commsec	1,000.00	26,171.
13/11/2018	commsec	(1,000.00)	(26,171.3
		0.00	0.
Bendigo And A	Adelaide Bank Limited (BEN.AX)		
19/07/2018	commsec	1,500.00	16,874.9
04/09/2018	commsec	(1,500.00)	(16,874.9
0 1, 00, 20 10		0.00	0.0
Dana Ohaasa	I insite of (DOA AV)	0.00	0.
•	Limited (BGA.AX)	0.000.00	40.000
05/11/2018	commsec	2,000.00	12,029.
30/06/2019	Revaluation - 28/06/2019 @ \$4.780000 (System Price) - 2,000.000000 Units on hand		(2,469.9
		2,000.00	9,560.
BHP Group Lir	nited (BHP.AX)		
24/08/2018	commsec	1,000.00	32,639.
21/09/2018	commsec	(1,000.00)	(32,639.1
09/11/2018	commsec	1,000.00	33,289.
24/04/2019	commsec	(1,000.00)	(33,289.9
2 1/0 1/2010	Commodo	0.00	0.
Drielauerlee Lie	sited (DIAM AV)	0.00	0.
	nited (BKW.AX)	040.00	4.040
01/08/2018	commsec	319.00	4,942.
02/08/2018	commsec	412.00	6,408.
03/08/2018	commsec	769.00	11,942.
09/11/2018	commsec	(1,500.00)	(23,293.0
05/02/2019	commsec	1,100.00	17,849.
30/06/2019	Revaluation - 28/06/2019 @ \$16.290000 (System Price) - 1,100.000000 Units on hand		69.
	Gillo Giriand	1,100.00	17,919.
Boral Limited.	(BLD.AX)		
09/05/2019	commsec	2,000.00	9,999.
30/06/2019	Revaluation - 28/06/2019 @ \$5.120000 (System Price) - 2,000.000000	2,000.00	240.
30/00/2019	Units on hand		
		2,000.00	10,240.
Bank Of Quee	nsland Limited. (BOQ.AX)		
07/09/2018	commsec	1,500.00	17,099.
25/09/2018	commsec	1,500.00	16,889.
02/05/2019	commsec	(1,500.00)	(17,099.9
00/05/0040	commsec	(1,500.00)	(16,889.9
09/05/2019			

Detailed Schedule of Fund Assets

Amour	Units	Description	Transaction Date
17,349.9	1,000.00	commsec	04/09/2018
24,479.9	1,500.00	commsec	10/10/2018
(11,704.90	2,500.00	Revaluation - 28/06/2019 @ \$12.050000 (System Price) - 2,500.000000 Units on hand	30/06/2019
30,123.0	2,500.00	ad (RVR AV)	Brambles Limi
40.540.0	4 000 00		Brambles Limi
12,519.9 360.0	1,000.00	commsec Revaluation - 28/06/2019 @ \$12.880000 (System Price) - 1,000.000000 Units on hand	22/05/2019 30/06/2019
12,880.0	1,000.00	Sama Voor (Duyand Sall)	Dury and Call in
0.0	4.00	Same Year (BuyandSell)	•
0.0	1.00	profit on sale of assets	01/07/2017
0.0	(1.00)	profit on sale of assets	30/06/2018
215.8	173.00	Commsec	09/07/2018
11,714.0	9,827.00	Commsec	10/07/2018
(11,929.95	(10,000.00)	commsec	10/08/2018
14,849.9	2,000.00	commsec	16/08/2018
23,409.9	1,000.00	commsec	16/08/2018
26,481.7	1,000.00	commsec	20/08/2018
17,709.9	1,000.00	commsec	20/08/2018
(23,409.95	(1,000.00)	commsec	24/08/2018
(17,709.95	(1,000.00)	commsec (Auto reprocessed due to distribution entered / deleted on 30/06/2019)	29/08/2018
8,769.9	5,000.00	commsec	31/08/2018
18,292.4	1,250.00	commsec	04/09/2018
13,708.1	5,000.00	commsec	04/09/2018
13,913.9	1,200.00	commsec	06/09/2018
(26,481.74	(1,000.00)	commsec	13/09/2018
(18,292.45	(1,250.00)	commsec	02/10/2018
(13,913.95	(1,200.00)	commsec	10/10/2018
(13,708.19	(5,000.00)	commsec	29/10/2018
2,983.9	2,964.00	commsec	05/11/2018
4,575.0	4,575.00	commsec	09/11/2018
(14,849.95	(2,000.00)	commsec	09/11/2018
23,279.9	1,000.00	commsec (Auto reprocessed due to distribution entered / deleted on 30/06/2019)	16/11/2018
14,829.9	2,000.00	commsec (Auto reprocessed due to distribution entered / deleted on 30/06/2019)	16/11/2018
11,902.1	1,000.00	commsec (Auto reprocessed due to distribution entered / deleted on 30/06/2019)	16/11/2018
11,949.9	1,000.00	commsec (Auto reprocessed due to distribution entered / deleted on 30/06/2019)	16/11/2018
2,461.0	2,461.00	commsec	19/11/2018
27,032.4	1,200.00	commsec	22/11/2018
(14,829.95	(2,000.00)	commsec	26/11/2018
(10,019.95	(10,000.00)	commsec	04/12/2018
(11,902.17	(1,000.00)	commsec	07/12/2018
17,729.9	1,500.00	commsec	12/12/2018
14,419.9	1,000.00	commsec	20/12/2018
15,029.9	1,000.00	commsec	04/01/2019
(8,769.95	(5,000.00)	commsec	15/01/2019

Detailed Schedule of Fund Assets

Transaction Date	Description	Units	Amoun \$
15/01/2019	commsec	(1,000.00)	(14,419.95)
17/01/2019	commsec	800.00	16,886.26
22/01/2019	commsec	2,000.00	10,429.95
3/02/2019	commsec	(1,500.00)	(17,729.95)
20/02/2019	commsec	(1,000.00)	(23,279.95)
21/02/2019	commsec	(1,000.00)	(11,949.95)
22/02/2019	commsec	(2,000.00)	(43,918.66)
01/03/2019	commsec	(2,000.00)	(10,429.95)
18/03/2019	commsec	(1,000.00)	(15,029.95)
09/04/2019	commsec	1,000.00	24,529.95
22/05/2019	commsec	5,000.00	18,279.95
13/06/2019	commsec	(1,000.00)	(24,529.95)
20/06/2019	commsec	(5,000.00)	(18,279.95)
		0.00	0.00
Cimic Group Li	imited (CIM.AX)		
17/04/2018	shares	1,000.00	43,301.90
30/06/2018	Revaluation - 29/06/2018 @ \$42.300000 (System Price) - 1,000.000000 Units on hand	,	(1,001.90)
23/07/2018	commsec	(1,000.00)	(43,301.90)
23/07/2018	Unrealised Gain writeback as at 23/07/2018		1,001.90
		0.00	0.00
Cedar Woods	Properties Limited (CWP.AX)		
08/06/2018	Shares	3,000.00	18,029.95
30/06/2018	Revaluation - 29/06/2018 @ \$5.760000 (System Price) - 3,000.000000 Units on hand		(749.95)
31/10/2018	commsec	(3,000.00)	(18,029.95)
31/10/2018	Unrealised Gain writeback as at 31/10/2018		749.95
24/01/2019	commsec	2,000.00	9,299.95
30/06/2019	Revaluation - 28/06/2019 @ \$5.700000 (System Price) - 2,000.000000 Units on hand		2,100.05
		2,000.00	11,400.00
Data#3 Limited	H (DTL.AX)		
05/01/2018	Shares	10,000.00	17,429.95
30/06/2018	Revaluation - 29/06/2018 @ \$1.600000 (System Price) - 10,000.000000 Units on hand		(1,429.95)
30/06/2019	Revaluation - 28/06/2019 @ \$2.120000 (System Price) - 10,000.000000 Units on hand		5,200.00
		10,000.00	21,200.00
Flight Centre T	ravel Group Limited (FLT.AX)		
07/03/2019	commsec	1,000.00	44,553.41
10/05/2019	commsec	(1,000.00)	(44,553.41)
		0.00	0.00
Greencross Lir	nited (GXL.AX)		
18/01/2018	Shares	3,000.00	18,629.95
30/06/2018	Revaluation - 29/06/2018 @ \$4.480000 (System Price) - 3,000.000000	0,000.00	(5,189.95)
05/12/2018	Units on hand commsec	(3,000.00)	(18,629.95)
05/12/2018	Unrealised Gain writeback as at 05/12/2018	· · · · · · · · · · · · · · · · · · ·	5,189.95
		0.00	0.00
		2.00	3.00

Detailed Schedule of Fund Assets

Amour S	Units	Description	Transaction Date
3,319.9	15,000.00	Shares	21/11/2017
130.0		Revaluation - 29/06/2018 @ \$0.230000 (System Price) - 15,000.000000 Units on hand	30/06/2018
(3,319.95	(15,000.00)	commsec	09/11/2018
(130.05		Unrealised Gain writeback as at 09/11/2018	09/11/2018
0.0	0.00		
		imited (MCP.AX)	Mcpherson's L
5,969.9	5,000.00	commsec	06/05/2019
55.0		Revaluation - 28/06/2019 @ \$1.205000 (System Price) - 5,000.000000	30/06/2019
6,025.0	5,000.00	Units on hand	
-,	-,	espeare Limited (MMS.AX)	Mcmillan Shak
23,054.9	1,500.00	commsec	10/08/2018
(23,054.95	(1,500.00)	commsec	18/09/2018
15,999.9	1,000.00	commsec	13/11/2018
(3,789.95	.,	Revaluation - 28/06/2019 @ \$12.210000 (System Price) - 1,000.000000	30/06/2019
12,210.0	1,000.00	Units on hand	
12,210.0	1,000.00	Croundimited (MND AV)	Manadalahaya
46 220 0	1 000 00	Group Limited (MND.AX)	·
16,329.9	1,000.00	Shares	17/05/2018
15,489.9	1,000.00	Shares Payallystian 20/05/2018 @ \$15 050000 (System Price) 2 000 000000	22/05/2018
(1,699.90		Revaluation - 29/06/2018 @ \$15.060000 (System Price) - 2,000.000000 Units on hand	30/06/2018
(16,329.95	(1,000.00)	commsec	04/10/2018
849.9		Unrealised Gain writeback as at 04/10/2018	04/10/2018
(15,489.95	(1,000.00)	commsec	10/05/2019
849.9		Unrealised Gain writeback as at 10/05/2019	10/05/2019
0.0	0.00		
		a Group Limited (MYX.AX)	Mayne Pharma
20,429.9	10,000.00	Shares	01/07/2017
13,179.9	10,000.00	shares	01/07/2017
12,479.9	10,000.00	shares	21/12/2017
(19,989.85		Revaluation - 29/06/2018 @ \$0.870000 (System Price) - 30,000.000000 Units on hand	30/06/2018
(20,429.95	(10,000.00)	commsec	21/09/2018
6,663.2		Unrealised Gain writeback as at 21/09/2018	21/09/2018
(25,659.90	(20,000.00)	commsec	15/05/2019
13,326.5		Unrealised Gain writeback as at 15/05/2019	15/05/2019
0.0	0.00		
		alia Bank Limited (NAB.AX)	National Austra
47,847.3	1,500.00	shares	02/11/2017
34,481.3	1,200.00	shares	26/03/2018
(8,321.67		Revaluation - 29/06/2018 @ \$27.410000 (System Price) - 2,700.000000 Units on hand	30/06/2018
(38,277.87	(1,200.00)	commsec	16/08/2018
3,698.5		Unrealised Gain writeback as at 16/08/2018	16/08/2018
652.3		Revaluation - 28/06/2019 @ \$26.720000 (System Price) - 1,500.000000	30/06/2019
40,080.0	1,500.00	Units on hand	
13,000.0	.,	poration Limited (NHC.AX)	N

Detailed Schedule of Fund Assets

Transaction Date	Description	Units	Amoun \$
02/05/2019	commsec	5,000.00	13,529.9
30/06/2019	Revaluation - 28/06/2019 @ \$2.710000 (System Price) - 5,000.000000		20.0
	Units on hand	5,000.00	13,550.00
Origin Energy	Limited (ORG.AX)		
04/10/2018	commsec	2,000.00	16,789.9
30/06/2019	Revaluation - 28/06/2019 @ \$7.310000 (System Price) - 2,000.000000		(2,169.95
	Units on hand	2,000.00	14,620.00
Paragon Care	Limited (PGC.AX)		
11/01/2018	shares	10,000.00	8,019.95
30/06/2018	Revaluation - 29/06/2018 @ \$0.825000 (System Price) - 10,000.000000 Units on hand		230.05
19/02/2019	commsec	(10,000.00)	(8,019.95
19/02/2019	Unrealised Gain writeback as at 19/02/2019	, ,	(230.05
		0.00	0.00
QBE Insurance	e Group Limited (QBE.AX)		
01/07/2017	shares	1,000.00	12,709.95
01/12/2017	shares	3,000.00	32,078.45
30/06/2018	Revaluation - 29/06/2018 @ \$9.740000 (System Price) - 4,000.000000 Units on hand		(5,828.40)
24/08/2018	commsec	(3,000.00)	(34,095.58)
24/08/2018	Unrealised Gain writeback as at 24/08/2018		4,371.30
19/09/2018	commsec	(1,000.00)	(10,692.82)
19/09/2018	Unrealised Gain writeback as at 19/09/2018		1,457.10
		0.00	0.00
Quickstep Hole	dings Limited (QHL.AX)		
01/07/2017	shares	10,000.00	3,119.95
01/07/2017	shares	4,000.00	2,080.00
01/07/2017	shares	10,000.00	3,619.95
01/07/2017	shares	20,000.00	6,119.95
27/09/2017	shares	100,000.00	8,919.95
30/06/2018	Revaluation - 29/06/2018 @ \$0.075000 (System Price) - 144,000.000000 Units on hand		(13,059.80)
01/08/2018	commsec	(9,349.00)	(833.93)
01/08/2018	Unrealised Gain writeback as at 01/08/2018		847.89
08/08/2018	commsec	(47,934.00)	(4,275.69)
08/08/2018	Unrealised Gain writeback as at 08/08/2018		4,347.28
27/08/2018	commsec	(42,717.00)	(3,810.34)
27/08/2018	Unrealised Gain writeback as at 27/08/2018		3,874.14
30/06/2019	Revaluation - 28/06/2019 @ \$0.087000 (System Price) - 44,000.000000 Units on hand		(7,121.35
		44,000.00	3,828.00
Rpmglobal Ho	dings Limited (RUL.AX)		
22/05/2019	commsec	13,881.00	8,209.74
23/05/2019	commsec	119.00	70.21
30/06/2019	Revaluation - 27/06/2019 @ \$0.570000 (System Price) - 14,000.000000 Units on hand		(299.95)
	onio on nana	14,000.00	7,980.00
	dwide Corporation Limited (RWC.AX)		

Detailed Schedule of Fund Assets

As at 30 June 2019

Transaction Date	Description	Units	Amoun
02/08/2018	commsec	2,500.00	14,779.95
30/06/2019	Revaluation - 28/06/2019 @ \$3.520000 (System Price) - 2,500.000000 Units on hand		(5,979.95)
		2,500.00	8,800.00
Washington H	Soul Pattinson & Company Limited (SOL.AX)		
11/09/2018	commsec	1,200.00	28,594.28
18/10/2018	commsec	(1,200.00)	(28,594.28
04/04/2019	commsec	1,000.00	26,782.10
30/06/2019	Revaluation - 28/06/2019 @ \$21.990000 (System Price) - 1,000.000000 Units on hand		(4,792.10
		1,000.00	21,990.00
Suncorp Group	p Limited (SUN.AX)		
18/05/2018	shares	2,000.00	27,733.24
30/06/2018	Revaluation - 29/06/2018 @ \$14.590000 (System Price) - 2,000.000000 Units on hand		1,446.76
21/09/2018	commsec	(2,000.00)	(27,733.24)
21/09/2018	Unrealised Gain writeback as at 21/09/2018		(1,446.76)
12/10/2018	commsec	2,000.00	27,833.36
30/06/2019	Revaluation - 28/06/2019 @ \$13.470000 (System Price) - 2,000.000000 Units on hand		(893.36)
		2,000.00	26,940.00
Seven Group I	Holdings Limited (SVW.AX)		
07/12/2018	commsec	1,000.00	15,279.95
10/05/2019	commsec	(1,000.00)	(15,279.95)
Technology O	ne Limited (TNE.AX)	0.00	0.00
23/05/2019	commsec	1,000.00	8,469.95
30/06/2019	Revaluation - 28/06/2019 @ \$7.880000 (System Price) - 1,000.000000	1,000.00	(589.95)
30/00/2013	Units on hand	1,000.00	7,880.00
Tanana ad Liu	with all (TIMD AV)	1,000.00	7,000.00
	nited (TWD.AX)	000.00	4 400 05
01/07/2017	shares	300.00	1,129.95
01/07/2017	shares	2,700.00	10,000.00
30/06/2018	Revaluation - 29/06/2018 @ \$4.000000 (System Price) - 3,000.000000 Units on hand		870.05
16/11/2018	commsec (Auto reprocessed due to distribution entered / deleted on 30/06/2019)	(3,000.00)	(11,129.95)
16/11/2018	Unrealised Gain writeback as at 16/11/2018		(870.05)
18/12/2018	commsec	2,500.00	9,144.95
30/06/2019	Revaluation - 28/06/2019 @ \$3.610000 (System Price) - 2,500.000000 Units on hand		(119.95)
luito in Liotod	Linit Tructo (Australian) (70200)	2,500.00	9,025.00
Lendlease Gro	Unit Trusts (Australian) (78200)		
24/08/2018	commsec	1,200.00	24,857.95
29/08/2018	commsec (Auto reprocessed due to distribution entered / deleted on 30/06/2019)	(1,200.00)	(24,857.95)
13/11/2018	commsec	1,000.00	14,209.95
16/11/2018	commsec (Auto reprocessed due to distribution entered / deleted on 30/06/2019)	(1,000.00)	(14,209.95)
15/05/2019	commsec	1,000.00	13,929.95
			(929.95)

Detailed Schedule of Fund Assets

Transaction Date	Description	Units	Amount
	1,000.000000 Units on hand		
		1,000.00	13,000.00
Shopping Cen	tres Australasia Property Group (SCP.AX1)		
16/11/2018	commsec (Auto reprocessed due to distribution entered / deleted on 30/06/2019)	3,000.00	7,819.95
02/01/2019	commsec (Auto reprocessed due to distribution entered / deleted on 29/01/2019)	(3,000.00)	(7,819.95)
		0.00	0.00