Last Year	Code	Account Name	Units	Debits \$	Credits
	23800	Distributions Received		φ	\$
(32,875.24)	23800/ALPHAUNITTR UST	Alpha Bit Unit Trust			278,779.69
	23800/VDHG.AX	Vanguard Diversified High Growth Index Etf			704.31
	23900	Dividends Received			
(57.00)	23900/ALU.AX	Altium Limited			
(160.00)	23900/AX1.AX	Accent Group Limited			
(17.00)	23900/BOQ.AX	Bank Of Queensland Limited.			
(134.30)	23900/CBA.AX	Commonwealth Bank Of Australia.			357.00
(57.60)	23900/CCP.AX	Credit Corp Group Limited			
(1,176.00)	23900/FMG.AX	Fortescue Metals Group Ltd			
	23900/IGO.AX	IGO Limited			200.00
	23900/IJH.AX	Ishares S&p Mid-cap Etf			50.57
	23900/IOO.AX	Ishares Global 100 Etf			55.76
	23900/IVV.AX2	Ishares S&p 500 Etf			51.27
	23900/MIN.AX	Mineral Resources Limited			122.50
	23900/SPY.AX	Spdr S&p 500 Etf Trust			43.99
	23900/VTS.AX1	Vanguard Us Total Market Shares Index Etf			45.02
(203.00)	23900/WBC.AX	Westpac Banking Corporation			
	23900/WTC.AX	Wisetech Global Limited			13.86
	24200	Contributions			
(125,000.00)	24200/SCHFRA00001 A	(Contributions) Schuffelen, Frank - Accumulation			300,000.00
(125,000.00)	24200/SCHGIL00001A	(Contributions) Schuffelen, Gillian - Accumulation			300,000.00
(282,454.27)	24700	Changes in Market Values of Investments		314,293.99	
	25000	Interest Received			
(1,624.32)	25000/863596	HB TD No. 863596			
	25000/BQL23282669	Bank of Queensland 23282669			2,151.18
(0.17)	25000/CUA51092144	CUA 51092144			0.02
(5.78)	25000/CUA51094929	CUA 51094929			27.64
(946.77)	25000/CUA51096274	CUA 51096274			588.33

Last Year	Code	Account Name	Units	Debits	Credits
				\$	\$
(3,741.46)	25000/HBS14764105S 12	Heritage Bank 14764105 S12			704.67
(20.30)	25000/HBS14764105S 121	Heritage Bank 14764105 S12.1			641.66
(19.57)	25000/HBS14764105S 122	Heritage Bank 14764105 S12.2			96.52
(0.02)	25000/HBS14764105S 13	Heritage Bank 14764105 S13			2.12
(821.33)	25000/HBS14764105S 26	Heritage Bank 14764105 S26			62.62
(39.93)	25000/HBS14764105S 261	Heritage Bank 14764105 S26.1			14.99
(29.08)	25000/HBS14764105S 262	Heritage Bank 14764105 S26.2			24.23
2,200.00	30100	Accountancy Fees		2,500.00	
259.00	30400	ATO Supervisory Levy		259.00	
	30700	Auditor's Remuneration		770.00	
	31500	Bank Charges		44.77	
	37500	Investment expenses			
	37500/SelfWealth	SelfWealth Cash A/C		418.00	
	41600	Pensions Paid			
10,020.00	41600/SCHFRA00002 P	(Pensions Paid) Schuffelen, Frank - Pension (Account Based Pension)			
5,670.00	41600/SCHFRA00032 P	(Pensions Paid) Schuffelen, Frank - Pension (Account Based Pension 2)			
3,575.00	41600/SCHFRA00118 P	(Pensions Paid) Schuffelen, Frank - Pension (Account Based Pension 3)			
	41600/SCHFRA00274 P	(Pensions Paid) Schuffelen, Frank - Pension (Account Based Pension 5)		30,220.00	
	41600/SCHFRA00279 P	(Pensions Paid) Schuffelen, Frank - Pension (Account Based Pension 6)		3,100.00	
11,970.00	41600/SCHGIL00002P	(Pensions Paid) Schuffelen, Gillian - Pension (Account Based Pension)			
5,190.00	41600/SCHGIL00035P	(Pensions Paid) Schuffelen, Gillian - Pension (Account Based Pension 2)			
3,575.00	41600/SCHGIL00122P	(Pensions Paid) Schuffelen, Gillian - Pension (Account Based Pension 3)			
	41600/SCHGIL00278P	(Pensions Paid) Schuffelen, Gillian - Pension (Account Based Pension 5)		26,880.00	
	41600/SCHGIL00283P	(Pensions Paid) Schuffelen, Gillian - Pension (Account Based Pension 6)		2,717.48	
	46000	Benefits Paid/Transfers Out			
	46000/SCHFRA00274	(Benefits Paid/Transfers Out)		960,000.00	

Credit	s Debits	Units	Account Name	Code	ast Year
	\$				
			(Account Based Pension 5)		
	294,000.00		(Benefits Paid/Transfers Out) Schuffelen, Frank - Pension (Account Based Pension 6)	46000/SCHFRA00279 P	
	1,030,000.00		(Benefits Paid/Transfers Out) Schuffelen, Gillian - Pension (Account Based Pension 5)	46000/SCHGIL00278P	
	294,000.00		(Benefits Paid/Transfers Out) Schuffelen, Gillian - Pension (Account Based Pension 6)	46000/SCHGIL00283P	
297.1			Income Tax Expense	48500	6,430.04
2,074,168.1			Profit/Loss Allocation Account	49000	525,494.10
			Opening Balance	50010	
462,874.1			(Opening Balance) Schuffelen, Frank - Pension (Account Based Pension)	50010/SCHFRA00002 P	(400,916.58)
262,017.6			(Opening Balance) Schuffelen, Frank - Pension (Account Based Pension 2)	50010/SCHFRA00032 P	(226,949.94)
139,512.8			(Opening Balance) Schuffelen, Frank - Pension (Account Based Pension 3)	50010/SCHFRA00118 P	(121,313.65)
142,991.7			(Opening Balance) Schuffelen, Frank - Pension (Account Based Pension 4)	50010/SCHFRA00166 P	
552,659.1			(Opening Balance) Schuffelen, Gillian - Pension (Account Based Pension)	50010/SCHGIL00002P	(478,663.22)
239,840.0			(Opening Balance) Schuffelen, Gillian - Pension (Account Based Pension 2)	50010/SCHGIL00035P	(207,749.04)
139,512.8			(Opening Balance) Schuffelen, Gillian - Pension (Account Based Pension 3)	50010/SCHGIL00122P	(121,313.63)
142,991.7			(Opening Balance) Schuffelen, Gillian - Pension (Account Based Pension 4)	50010/SCHGIL00170P	
			Contributions	52420	
300,000.0			(Contributions) Schuffelen, Frank - Accumulation	52420/SCHFRA00001 A	(125,000.00)
300,000.0			(Contributions) Schuffelen, Gillian - Accumulation	52420/SCHGIL00001A	(125,000.00)
			Share of Profit/(Loss)	53100	
0.0			(Share of Profit/(Loss)) Schuffelen, Frank - Pension (Account Based Pension)	53100/SCHFRA00002 P	(71,906.04)
0.0			(Share of Profit/(Loss)) Schuffelen, Frank - Pension (Account Based Pension 2)	53100/SCHFRA00032 P	(40,697.29)

Last Year	Code	Account Name	Units	Debits	Credits
				\$	\$
(21,752.55)	53100/SCHFRA00118 P	(Share of Profit/(Loss)) Schuffelen, Frank - Pension (Account Based Pension 3)			0.00
(21,720.14)	53100/SCHFRA00166 P	(Share of Profit/(Loss)) Schuffelen, Frank - Pension (Account Based Pension 4)			0.00
	53100/SCHFRA00274 P	(Share of Profit/(Loss)) Schuffelen, Frank - Pension (Account Based Pension 5)		15,423.74	
	53100/SCHFRA00279 P	(Share of Profit/(Loss)) Schuffelen, Frank - Pension (Account Based Pension 6)		683.40	
(85,880.56)	53100/SCHGIL00002P	(Share of Profit/(Loss)) Schuffelen, Gillian - Pension (Account Based Pension)			0.00
(37,243.98)	53100/SCHGIL00035P	(Share of Profit/(Loss)) Schuffelen, Gillian - Pension (Account Based Pension 2)			0.00
(21,752.55)	53100/SCHGIL00122P	(Share of Profit/(Loss)) Schuffelen, Gillian - Pension (Account Based Pension 3)			0.00
(21,720.14)	53100/SCHGIL00170P	(Share of Profit/(Loss)) Schuffelen, Gillian - Pension (Account Based Pension 4)			0.00
	53100/SCHGIL00278P	(Share of Profit/(Loss)) Schuffelen, Gillian - Pension (Account Based Pension 5)		16,460.12	
	53100/SCHGIL00283P	(Share of Profit/(Loss)) Schuffelen, Gillian - Pension (Account Based Pension 6)		683.40	
	53330	Income Tax			
(71.49)	53330/SCHFRA00002 P	(Income Tax) Schuffelen, Frank - Pension (Account Based Pension)			0.00
(40.46)	53330/SCHFRA00032 P	(Income Tax) Schuffelen, Frank - Pension (Account Based Pension 2)			0.00
(21.63)	53330/SCHFRA00118 P	(Income Tax) Schuffelen, Frank - Pension (Account Based Pension 3)			0.00
(21.63)	53330/SCHFRA00166 P	(Income Tax) Schuffelen, Frank - Pension (Account Based Pension 4)			0.00
(85.35)	53330/SCHGIL00002P	(Income Tax) Schuffelen, Gillian - Pension (Account Based Pension)			0.00
(37.03)	53330/SCHGIL00035P	(Income Tax) Schuffelen, Gillian - Pension (Account Based Pension 2)			0.00
(21.63)	53330/SCHGIL00122P	(Income Tax) Schuffelen, Gillian - Pension (Account Based Pension 3)			0.00
(21.63)	53330/SCHGIL00170P	(Income Tax) Schuffelen, Gillian - Pension (Account Based Pension 4)			0.00
	53800	Contributions Tax			
3,750.00	53800/SCHFRA00001 A	(Contributions Tax) Schuffelen, Frank - Accumulation			0.00
3,750.00	53800/SCHGIL00001A	(Contributions Tax) Schuffelen, Gillian - Accumulation			0.00

st Year	Code	Account Name	Units Debits	Credits
			\$	\$
	54160	Pensions Paid		
10,020.00	54160/SCHFRA00002 P	(Pensions Paid) Schuffelen, Frank - Pension (Account Based Pension)		0.00
5,670.00	54160/SCHFRA00032 P	(Pensions Paid) Schuffelen, Frank - Pension (Account Based Pension 2)		0.00
3,575.00	54160/SCHFRA00118 P	(Pensions Paid) Schuffelen, Frank - Pension (Account Based Pension 3)		0.00
	54160/SCHFRA00274 P	(Pensions Paid) Schuffelen, Frank - Pension (Account Based Pension 5)	30,220.00	
	54160/SCHFRA00279 P	(Pensions Paid) Schuffelen, Frank - Pension (Account Based Pension 6)	3,100.00	
11,970.00	54160/SCHGIL00002P	(Pensions Paid) Schuffelen, Gillian - Pension (Account Based Pension)		0.00
5,190.00	54160/SCHGIL00035P	(Pensions Paid) Schuffelen, Gillian - Pension (Account Based Pension 2)		0.00
3,575.00	54160/SCHGIL00122P	(Pensions Paid) Schuffelen, Gillian - Pension (Account Based Pension 3)		0.00
	54160/SCHGIL00278P	(Pensions Paid) Schuffelen, Gillian - Pension (Account Based Pension 5)	26,880.00	
	54160/SCHGIL00283P	(Pensions Paid) Schuffelen, Gillian - Pension (Account Based Pension 6)	2,717.48	
	54500	Benefits Paid/Transfers Out		
	54500/SCHFRA00274 P	(Benefits Paid/Transfers Out) Schuffelen, Frank - Pension (Account Based Pension 5)	960,000.00	
	54500/SCHFRA00279 P	(Benefits Paid/Transfers Out) Schuffelen, Frank - Pension (Account Based Pension 6)	294,000.00	
	54500/SCHGIL00278P	(Benefits Paid/Transfers Out) Schuffelen, Gillian - Pension (Account Based Pension 5)	1,030,000.00	
	54500/SCHGIL00283P	(Benefits Paid/Transfers Out) Schuffelen, Gillian - Pension (Account Based Pension 6)	294,000.00	
	56100	Internal Transfers In		
	56100/SCHFRA00001 A	(Internal Transfers In) Schuffelen, Frank - Accumulation		1,007,396.40
(121,250.00)	56100/SCHFRA00166 P	(Internal Transfers In) Schuffelen, Frank - Pension (Account Based Pension 4)		0.00
	56100/SCHFRA00274	(Internal Transfers In) Schuffelen,		1,007,396.40
	Ρ	Frank - Pension (Account Based Pension 5)		
	P 56100/SCHFRA00279 P			300,000.00

Last Year	Code	Account Name	Units	Debits	Credits
				\$	\$
(121,250.00)	56100/SCHGIL00170P	(Internal Transfers In) Schuffelen, Gillian - Pension (Account Based Pension 4)			0.00
	56100/SCHGIL00278P	(Internal Transfers In) Schuffelen, Gillian - Pension (Account Based Pension 5)			1,075,003.76
	56100/SCHGIL00283P	(Internal Transfers In) Schuffelen, Gillian - Pension (Account Based Pension 6)			300,000.00
	57100	Internal Transfers Out			
121,250.00	57100/SCHFRA00001 A	(Internal Transfers Out) Schuffelen, Frank - Accumulation		1,307,396.40	
	57100/SCHFRA00002 P	(Internal Transfers Out) Schuffelen, Frank - Pension (Account Based Pension)		462,874.11	
	57100/SCHFRA00032 P	(Internal Transfers Out) Schuffelen, Frank - Pension (Account Based Pension 2)		262,017.69	
	57100/SCHFRA00118 P	(Internal Transfers Out) Schuffelen, Frank - Pension (Account Based Pension 3)		139,512.83	
	57100/SCHFRA00166 P	(Internal Transfers Out) Schuffelen, Frank - Pension (Account Based Pension 4)		142,991.77	
121,250.00	57100/SCHGIL00001A	(Internal Transfers Out) Schuffelen, Gillian - Accumulation		1,375,003.76	
	57100/SCHGIL00002P	(Internal Transfers Out) Schuffelen, Gillian - Pension (Account Based Pension)		552,659.13	
	57100/SCHGIL00035P	(Internal Transfers Out) Schuffelen, Gillian - Pension (Account Based Pension 2)		239,840.05	
	57100/SCHGIL00122P	(Internal Transfers Out) Schuffelen, Gillian - Pension (Account Based Pension 3)		139,512.81	
	57100/SCHGIL00170P	(Internal Transfers Out) Schuffelen, Gillian - Pension (Account Based Pension 4)		142,991.77	
	60400	Bank Accounts			
	60400/BQL23282669	Bank of Queensland 23282669		2,415.01	
1,000.79	60400/CUA51092144	CUA 51092144			0.00
5,505.24	60400/CUA51094929	CUA 51094929			0.00
100,004.11	60400/CUA51096274	CUA 51096274			0.00
9.42	60400/HBS14764105S 12	Heritage Bank 14764105 S12			0.00
2.30	60400/HBS14764105S 121	Heritage Bank 14764105 S12.1			0.00
40,043.57	60400/HBS14764105S 122	Heritage Bank 14764105 S12.2			0.00

Credit	Debits	Units	Account Name	Code	.ast Year
:	\$				
0.00			Heritage Bank 14764105 S13	60400/HBS14764105S 13	1.05
0.00			Heritage Bank 14764105 S26	60400/HBS14764105S 26	96,799.61
0.00			Heritage Bank 14764105 S26.1	60400/HBS14764105S 261	250,026.37
0.00			Heritage Bank 14764105 S26.2	60400/HBS14764105S 262	250,026.37
0.00			Saxo Capital Markets Cash A/C	60400/SaxoCapital	1,357.84
0.00			SelfWealth Cash A/C	60400/SelfWealth	1,982.00
			Distributions Receivable	61800	
0.00			Alpha Bit Unit Trust	61800/ALPHAUNITTR UST	600.26
	188.86		Sundry Debtors	68000	0.00
			Shares in Listed Companies (Australian)	77600	
0.00		0.0000	Boral Limited.	77600/BLD.AX	3,675.00
0.00		0.0000	Bank Of Queensland Limited.	77600/BOQ.AX	911.00
0.00		0.0000	Commonwealth Bank Of Australia.	77600/CBA.AX	9,088.17
0.00		0.0000	Dusk Group Limited	77600/DSK.AX	14,600.00
0.00		0.0000	Hammer Metals Limited	77600/HMX.AX	736.00
0.00		0.0000	Mineral Resources Limited	77600/MIN.AX	3,761.10
0.00		0.0000	Matador Mining Limited	77600/MZZ.AX	720.00
0.00		0.0000	Nine Entertainment Co. Holdings Limited	77600/NEC.AX	3,201.00
0.00		0.0000	Oz Minerals Limited	77600/OZL.AX	2,248.00
0.00		0.0000	Race Oncology Ltd	77600/RAC.AX	14,680.00
0.00		0.0000	Reece Limited	77600/REH.AX	3,541.50
0.00		0.0000	Westpac Banking Corporation	77600/WBC.AX	9,033.50
			Units in Listed Unit Trusts (Australian)	78200	
0.00		0.0000	Vanguard Diversified High Growth Index Etf	78200/VDHG.AX	10,694.25
			Units in Unlisted Unit Trusts (Australian)	78400	
0.00		0.0000	Alpha Bit Unit Trust	78400/ALPHAUNITTR UST	1,264,999.68
	5,628.15		Income Tax Payable/Refundable	85000	(1,502.04)
0.00			PAYG Instalment Payable	86000	(1,232.00)

As at 30 June 2022

Last Year Code		Account Name	Units	Debits	Credits
				\$	\$
(2,200.00)	88000	Sundry Creditors			0.00
(1,653.65)	88010	Creditors - ATO			0.00
(260.28)	88012	Sundry Creditors-F&G			0.00
			10,4	406,403.72	10,406,403.72

Current Year Profit/(Loss): (2,074,465.29)

Alpha Bit Super Fund Interest Reconciliation Report

Date	Payment Amount	Gross Interest	TFN Withheld	Foreign Income	Foreign Credits	
Bank Accounts						
BQL23282669 Bank of Queensland 23282669						
23/06/2022	914.14	914.14				
30/06/2022	1,237.04	1,237.04				
	2,151.18	2,151.18				
CUA51092144 CUA 51092144						
30/06/2022	0.02	0.02				
	0.02	0.02				
CUA51094929 CUA 51094929						
30/06/2022	27.64	27.64				
	27.64	27.64				
CUA51096274 CUA 51096274						
30/06/2022	588.33	588.33				
	588.33	588.33				
HBS14764105S12 Heritage Bank 14764105 S12						
30/06/2022	704.67	704.67				
	704.67	704.67				
HBS14764105S121 Heritage Bank 14764105 S12.1						
30/06/2022	641.66	641.66				
	641.66	641.66				
HBS14764105S122 Heritage Bank 14764105 S12.2						
30/06/2022	96.52	96.52				

Alpha Bit Super Fund Interest Reconciliation Report

For The Period 01 July 2021 - 30 June 2022

Date	Payment Amount	Gross Interest	TFN Withheld	Foreign Income	Foreign Credits	
	96.52	96.52				
HBS14764105S13 Heritage Bank 14764105 S13						
30/06/2022	2.12	2.12				
	2.12	2.12				
HBS14764105S26 Heritage Bank 14764105 S26						
30/06/2022	62.62	62.62				
	62.62	62.62				
HBS14764105S261 Heritage Bank 14764105 S26.1						
30/06/2022	14.99	14.99				
	14.99	14.99				
HBS14764105S262 Heritage Bank 14764105 S26.2						
30/06/2022	24.23	24.23				
	24.23	24.23				
	4,313.98	4,313.98				
TOTAL	4,313.98	4,313.98				

Tax Return Reconciliation

	Totals	Tax Return Label
Gross Interest	4,313.98	11C

Alpha Bit Super Fund Dividend Reconciliation Report

	Aus		ustralian Income		Foreign Income		Withh	eld		
Date	Net Payment Received	Unfranked	Franked	Franking Credits	Foreign Income	Foreign Credits	NZ Credits	TFN Withheld	Non-Resident	LIC Deduction
Shares in Listed Compa	anies (Australian)									
CBA.AX Commonwealt	h Bank Of Australia.									
29/09/2021	182.00	0.00	182.00	78.00						
30/03/2022	175.00	0.00	175.00	75.00						
	357.00	0.00	357.00	153.00						
IGO.AX IGO Limited										
08/09/2021	200.00		200.00	85.71						
	200.00		200.00	85.71						
IJH.AX Ishares S&p Mic	d-cap Etf									
05/01/2022	26.34	26.34								
13/04/2022	24.23	24.23								
	50.57	50.57								
IOO.AX Ishares Global	100 Etf									
05/01/2022	55.76	55.76								
	55.76	55.76								
IVV.AX Ishares S&p 50	0 Etf									
05/01/2022	26.56	26.56								

Alpha Bit Super Fund Dividend Reconciliation Report

	_	Αι	ustralian Income			Foreign Income		Withh	eld	
Date	Net Payment Received	Unfranked	Franked	Franking Credits	Foreign Income	Foreign Credits	NZ Credits	TFN Withheld	Non-Resident	LIC Deduction
13/04/2022	24.71	24.71								
	51.27	51.27								
MIN.AX Mineral Resour	rces Limited									
27/09/2021	122.50	0.00	122.50	52.50						
	122.50	0.00	122.50	52.50						
SPY.AX Spdr S&p 500	Etf Trust									
14/02/2022	23.94				23.94					
12/05/2022	20.05				20.05					
	43.99				43.99					
VTS.AX Vanguard Us T	otal Market Shares Index Etf									
23/06/2022	24.89				24.89					
23/06/2022	20.13				20.13					
	45.02				45.02					
WTC.AX Wisetech Glob	pal Limited									
08/10/2021	13.86	0.00	13.86	5.94						
	13.86	0.00	13.86	5.94						
_	939.97	157.60	693.36	297.15	89.01					

Alpha Bit Super Fund Dividend Reconciliation Report

For The Period 01 July 2021 - 30 June 2022

	_	Australian Income				Foreign Income		Withh	eld	
Date	Net Payment Received	Unfranked	Franked	Franking Credits	Foreign Income	Foreign Credits	NZ Credits	TFN Withheld	Non-Resident	LIC Deduction
TOTAL	939.97	157.60	693.36	297.15	89.01					

Tax Return Reconciliation

	Totals	Tax Return Label
Unfranked	157.60	J
Franked Dividends	693.36	К
Franking Credits	297.15	L

Alpha Bit Super Fund Distribution Reconciliation Report

		Nor	n Primary Produ	iction Income (A) * ₁		Distribut	ed Capital Gains	(B) * ₂		Foreign In	come* ₃	M	Ion-Assessa	ble	
Date	Payment Received	Franked	Unfranked	Interest/ Other	Franking Credits	Discounted (After Discount)	Rate [*] ₅	CGT Concession	Indexed	Other	Foreign Income	Foreign Credits	Tax Exempt	Tax Free	Tax Deferred / AMIT [*] ₆	Taxable Income
Units in Listed	d Unit Trusts (Aus	tralian)														
VDHG.AX Va	nguard Diversified	High Growth I	ndex Etf													
01/07/2021	340.72		340.72				S								0.00	340.72
16/07/2021	294.12		294.12				S								0.00	294.12
19/10/2021	69.47		69.47				S								0.00	69.47
	704.31		704.31												0.00	704.31
Net C	ash Distribution:	704.31														
_	704.31		704.31												0.00	704.31
Units in Unlis	ted Unit Trusts (A	ustralian)														
ALPHAUNITT	RUST Alpha Bit U	nit Trust														
06/05/2022	278,779.69			24,807.10		253,972.59	S								0.00	278,779.69
	278,779.69			24,807.10		253,972.59									0.00	278,779.69
Net C	ash Distribution:	278,779.69														
_	278,779.69			24,807.10		253,972.59									0.00	278,779.69

Alpha Bit Super Fund Distribution Reconciliation Report

For The Period 01 July 2021 - 30 June 2022

		Nor	Non Primary Production Income (A) * ₁				Distribut	ed Capital Gains	(B) * ₂		Foreign Income * 3		Non-Assessable			
Date	Payment Received	Franked	Unfranked	Interest/ Other	Franking Credits	Discounted (After Discount)	Rate [*] 5	CGT Concession	Indexed	Other	Foreign Income	Foreign Credits	Tax Exempt	Tax Free	Tax Deferred / AMIT* ₆	Taxable 5 Income
TOTAL	279,484.00		704.31	24,807.10		253,972.59									0.00	279,484.00
Total Distribute	d Gains															
Discount Rate	Dis	counted	Gross													
Superfund 1/3	25	3,972.59	380,958.88													
Individual 50%(I))	0.00	0.00													
Total	25	3,972.59	380,958.88													

* 1 Summary of Non Primary Production Income (A)

Tax Label	Franked	Unfranked	Interest/Other	Less Other Deduction	Income Before Credits [*] 7	Franking Credits	Total Including Credits
11M Gross trust distributions		704.31	24,807.10		25,511.41		25,511.41

* 2 Forms part of the Net Capital Gains calculation for Tax Label 11A.

* 3 Forms part of the Foreign Credits calculation for Tax Label 11D, D1, 13C1.

* 4 Taxable Income is designed to match Tax Statement provided by Fund Manager.

Taxable Income in the SMSF Annual Return will be different due to application of Capital Losses in Net Capital Gain calculation and application of different discount method.

* 5 This is the discount rate selected for the transaction. "S" being Super Funds at 1/3 and "I" being Individual at 50%.

* 6 AMIT cost base net increase is reflected as negative amount i.e. negative tax deferred and AMIT cost base net decrease is reflected as positive amount i.e. positive tax deferred.

*7 Sum of Income Before Credits reconciles with Taxable Trust Distributions in Statement of Taxable Income.

^{*} Variance between Payment Received and Net Cash Distribution.

Alpha Bit Super Fund Contributions Breakdown Report

For The Period 01 July 2021 - 30 June 2022

Summary

Member	D.O.B	Age (at 30/06/2021)	Total Super Balance (at 30/06/2021) *1	Concessional	Non-Concessional	Other	Reserves	Total
Schuffelen, Frank	Provided	75 *4	1,007,396.40	0.00	0.00	300,000.00	0.00	300,000.00
Schuffelen, Gillian	Provided	72 *3	1,075,003.76	0.00	0.00	300,000.00	0.00	300,000.00
All Members				0.00	0.00	600,000.00	0.00	600,000.00

*1 TSB can include information external to current fund's transaction records. The amount is per individual across all funds.

*3 Members aged 67 to 74 must satisfy work test or meet work test exemption criteria (applies from 1 July 2019) for your fund to accept non-mandated contributions (e.g. salary sacrifice, personal super contributions). NCC bring-forward arrangement is not available.

*4 Members aged 75 or over generally can't accept non-mandated contributions. Only mandated employer contribution can be accepted.

Contribution Caps

Member	Contribution Type	Contributions	Сар	Current Position	
Schuffelen, Frank	Concessional	0.00	27,500.00	27,500.00	Below Cap
	Non-Concessional	0.00	0.00		Age 75 Or Above
	Downsizer (to date)	300,000.00	300,000.00	0.00	At Limit
Schuffelen, Gillian	Concessional	0.00	27,500.00	27,500.00	Below Cap
	Non-Concessional	0.00	110,000.00	110,000.00	Below Cap
	Downsizer (to date)	300,000.00	300,000.00	0.00	At Limit

Carry Forward Unused Concessional Contribution Cap

Member	2017	2018	2019	2020	2021	2022	Current Position
Schuffelen, Frank							
Concessional Contribution Cap	35,000.00	25,000.00	25,000.00	25,000.00	25,000.00	27,500.00	
Concessional Contribution	35,000.00	25,000.00	23,817.25	25,000.00	25,000.00	0.00	
Unused Concessional Contribution	0.00	0.00	1,182.75	0.00	0.00	27,500.00	
Cumulative Carry Forward Unused	N/A	N/A	0.00	0.00	0.00	0.00	
Maximum Cap Available	35,000.00	25,000.00	25,000.00	25,000.00	25,000.00	27,500.00	27,500.00 Below Cap
Total Super Balance	0.00	302,511.27	432,275.67	646,744.31	749,180.17	1,007,396.40	

Schuffelen, Gillian

Concessional Contribution Cap	35,000.00	25,000.00	25,000.00	25,000.00	25,000.00	27,500.00	
Concessional Contribution	35,000.00	25,000.00	1,182.75	25,000.00	25,000.00	0.00	
Unused Concessional Contribution	0.00	0.00	23,817.25	0.00	0.00	27,500.00	
Cumulative Carry Forward Unused	N/A	N/A	0.00	0.00	0.00	0.00	
Maximum Cap Available	35,000.00	25,000.00	25,000.00	25,000.00	25,000.00	27,500.00	27,500.00 Below Cap
Total Super Balance	0.00	379,207.41	511,119.60	703,972.07	807,725.89	1,075,003.76	

NCC Bring Forward Caps

Member	Bring Forward Cap	2019	2020	2021	2022	Total	Current Position
Schuffelen, Frank	N/A	0.00	100,000.00	100,000.00	0.00	N/A	Bring Forward Not Triggered
Schuffelen, Gillian	N/A	0.00	100,000.00	100,000.00	0.00	N/A	Bring Forward Not Triggered

Schuffelen, Frank

				SuperS				tream Data			
Date	Transaction	Contribution Type	Concessional	Non-	Other	Reserves	Contribution	Employer	Concessional	Non-	Other
	Description		Co	ncession						Concess	
08/03/2022		Downsizer			300,000.00						
Total - Schu	ffelen, Frank		0.00	0.00	300,000.00	0.00			0.00	0.00	0.00

Schuffelen, Gillian

			Ledger Data			SuperStream Data					
Date	Transaction	Contribution Type	Concessional	Non-	Other	Reserves	Contribution	Employer	Concessional	Non-	Other
	Description		Ce	oncession					(Concess	
08/03/2022		Downsizer			300,000.00						
Total - Schu	ffelen, Gillian		0.00	0.00	300,000.00	0.00			0.00	0.00	0.00

Total for All Members	0.00

0.00 600,000.00 0.00

Alpha Bit Super Fund Contributions Summary Report

For The Period 01 July 2021 - 30 June 2022

Frank Schuffelen

Date of Birth:	Provided
Age:	76 (at year end)
Member Code:	SCHFRA00001A
Total Super Balance ^{*1} as at 30/06/2021:	1,007,396.40

Contributions Summary

2022

300,000.00

300,000.00

Total Contributions

Other Contribution

Downsizer

300,000.00

*1 TSB can include information external to current fund's transaction records. The amount is per individual across all funds.

Alpha Bit Super Fund Contributions Summary Report

For The Period 01 July 2021 - 30 June 2022

Gillian Schuffelen

Date of Birth:	Provided
Age:	73 (at year end)
Member Code:	SCHGIL00001A
Total Super Balance ^{*1} as at 30/06/2021:	1,075,003.76

Contributions Summary

2022

300,000.00

300,000.00

Total Contributions

Other Contribution

Downsizer

300,000.00

*1 TSB can include information external to current fund's transaction records. The amount is per individual across all funds.

Alpha Bit Super Fund Investment Summary Report

Investment	Units	Market Price	Market Value	Average Cost	Accounting Cost	Unrealised Gain/(Loss)	Gain/ (Loss)%	Portfolio Weight%
Cash/Bank Accounts Bank of Queensland 23282669		2,415.010000	2,415.01	2,415.01	2,415.01			100.00 %
			2,415.01		2,415.01			100.00 %
			2,415.01		2,415.01		0.00 %	100.00 %

Alpha Bit Super Fund Investment Summary with Market Movement

Investmen	nt	Units	Market	Market	Average	Accounting		Unrealised	Realised
			Price	Value	Cost	Cost	Overall	Current Year	Movement
Cash/Ban	k Accounts								
	Bank of Queensland 23282669		2,415.010000	2,415.01	2,415.01	2,415.01			
				2,415.01		2,415.01			
Shares in	Listed Companies (Australian)								
ALQ.AX	Als Limited	0.00	10.680000	0.00	0.00	0.00	0.00	0.00	(853.33)
BOQ.AX	Bank Of Queensland Limited.	0.00	6.670000	0.00	0.00	0.00	0.00	(50.31)	50.12
GGUS.AX	Betashares Geared Us Equity Fund Currency Hedged (hedgefund)	0.00	22.050000	0.00	0.00	0.00	0.00	0.00	(2,482.50)
ETHI.AX	Betashares Global Sustainability Leaders Etf	0.00	10.570000	0.00	0.00	0.00	0.00	0.00	(888.80)
NDQ.AX	Betashares Nasdaq 100 Etf	0.00	26.710000	0.00	0.00	0.00	0.00	0.00	(1,734.20)
BSL.AX	Bluescope Steel Limited	0.00	15.900000	0.00	0.00	0.00	0.00	0.00	1,182.50
BLD.AX	Boral Limited.	0.00	2.590000	0.00	0.00	0.00	0.00	(200.50)	(54.50)
CBA.AX	Commonwealth Bank Of Australia.	0.00	90.380000	0.00	0.00	0.00	0.00	(1,326.65)	1,708.21
DOM.L	Domino`s Pizza Group Plc	0.00	4.923300	0.00	0.00	0.00	0.00	0.00	(3,783.85)
DSK.AX	Dusk Group Limited	0.00	1.670000	0.00	0.00	0.00	0.00	(644.81)	(1,366.76)
HMX.AX	Hammer Metals Limited	0.00	0.045000	0.00	0.00	0.00	0.00	173.50	(541.50)
IGO.AX	IGO Limited	0.00	9.940000	0.00	0.00	0.00	0.00	0.00	(2,340.50)
IEL.AX	Idp Education Limited	0.00	23.820000	0.00	0.00	0.00	0.00	0.00	138.00
IOO.AX	Ishares Global 100 Etf	0.00	94.220000	0.00	0.00	0.00	0.00	0.00	(883.80)
IVV.AX	Ishares S&p 500 Etf	0.00	550.930000	0.00	0.00	0.00	0.00	0.00	(1,048.65)
IJH.AX	Ishares S&p Mid-cap Etf	0.00	330.090000	0.00	0.00	0.00	0.00	0.00	(817.00)
LYC.AX	Lynas Rare Earths Limited	0.00	8.730000	0.00	0.00	0.00	0.00	0.00	3,463.01
MZZ.AX	Matador Mining Limited	0.00	0.135000	0.00	0.00	0.00	0.00	185.50	(337.50)
MIN.AX	Mineral Resources Limited	0.00	48.270000	0.00	0.00	0.00	0.00	(321.60)	313.20
MYS.AX	Mystate Limited	0.00	4.080000	0.00	0.00	0.00	0.00	0.00	(5.08)
NEC.AX	Nine Entertainment Co. Holdings Limited	0.00	1.825000	0.00	0.00	0.00	0.00	108.50	(141.50)
OZL.AX	Oz Minerals Limited	0.00	17.760000	0.00	0.00	0.00	0.00	302.00	(343.94)
RAC.AX	Race Oncology Ltd	0.00	1.950000	0.00	0.00	0.00	0.00	(1,622.93)	(3,567.07)
REH.AX	Reece Limited	0.00	13.780000	0.00	0.00	0.00	0.00	(112.00)	(2,274.50)
RWC.AX	Reliance Worldwide Corporation Limited	0.00	4.040000	0.00	0.00	0.00	0.00	0.00	(385.00)

Alpha Bit Super Fund Investment Summary with Market Movement

Investmen	t	Units	Market	Market	Average	Accounting		Unrealised	Realised
			Price	Value	Cost	Cost	Overall	Current Year	Movement
RMD.AX	Resmed Inc	0.00	30.690000	0.00	0.00	0.00	0.00	0.00	(1,587.24)
SPY.AX	Spdr S&p 500 Etf Trust	0.00	547.380000	0.00	0.00	0.00	0.00	0.00	(1,058.25)
CNEW.AX	Vaneck China New Economy Etf	0.00	8.420000	0.00	0.00	0.00	0.00	0.00	(2,850.00)
QUAL.AX	Vaneck Msci International Quality Etf	0.00	35.220000	0.00	0.00	0.00	0.00	0.00	(1,483.50)
VTS.AX	Vanguard Us Total Market Shares Index Etf	0.00	273.520000	0.00	0.00	0.00	0.00	0.00	(1,174.20)
VUK.AX	Virgin Money Uk Plc	0.00	2.210000	0.00	0.00	0.00	0.00	0.00	(3,055.00)
WBC.AX	Westpac Banking Corporation	0.00	19.500000	0.00	0.00	0.00	0.00	(1,922.44)	2,124.97
WTC.AX	Wisetech Global Limited	0.00	37.850000	0.00	0.00	0.00	0.00	0.00	1,974.01
				0.00		0.00	0.00	(5,431.74)	(24,104.15)
Units in Li	sted Unit Trusts (Australian)								
VDHG.AX	Vanguard Diversified High Growth Index Etf	0.00	52.900000	0.00	0.00	0.00	0.00	(708.27)	949.85
				0.00		0.00	0.00	(708.27)	949.85
Units in Ur	nlisted Unit Trusts (Australian)								
ALPHAUNIT TRUST	Alpha Bit Unit Trust	0.00	1.290816	0.00	0.00	0.00	0.00	(282,879.23)	(2,120.45)
				0.00		0.00	0.00	(282,879.23)	(2,120.45)
				2,415.01		2,415.01	0.00	(289,019.24)	(25,274.75)

Investment	Opening Bala	ince	Additions	Disposals		Closing Balance	
	Units	Cost	Units Cost	Units Cost	Accounting Profit/(Loss)	Units Cost	Market Value
Bank Accounts							
Bank of Que	ensland 23282669						
			2,666,667.84	(2,664,252.83)		2,415.01	2,415.01
CUA 510921	44						
		1,000.79	9,122.52	(10,123.31)		0.00	0.00
CUA 510949	29						
		5,505.24	180,488.36	(185,993.60)		0.00	0.00
CUA 510962	74						
		100,004.11	2,458.86	(102,462.97)		0.00	0.00
Heritage Bar	nk 14764105 S12						
		9.42	250,715.67	(250,725.09)		0.00	0.00
Heritage Bar	nk 14764105 S12.1						
		2.30	250,652.66	(250,654.96)		0.00	0.00
Heritage Bar	nk 14764105 S12.2						
		40,043.57	264,029.83	(304,073.40)		0.00	0.00
Heritage Bar	nk 14764105 S13						
		1.05	2,597,912.84	(2,597,913.89)		0.00	0.00
Heritage Bar	nk 14764105 S26						
		96,799.61	42,822.99	(139,622.60)		0.00	0.00
Heritage Bar	nk 14764105 S26.1						
		250,026.37	170,924.73	(420,951.10)		0.00	0.00
Heritage Bar	nk 14764105 S26.2						
		250,026.37	680,012.42	(930,038.79)		0.00	0.00
Saxo Capital	Markets Cash A/C						
·							

Investment	Opening B	alance	Additio	ns		Disposals		Closing Balance		
	Units	Cost	Units	Cost	Units	Cost	Accounting Profit/(Loss)	Units	Cost	Market Value
		1,357.84		88,258.70		(89,616.54)			0.00	0.00
SelfWealth C	ash A/C									
		1,982.00		395,619.21		(397,601.21)			0.00	0.00
		746,758.67		7,599,686.63		(8,344,030.29)		2,4	15.01	2,415.01
Shares in Listed	d Companies (A	ustralian)								
ALQ.AX - Als	Limited									
			1,450.00	18,966.00	(1,450.00)	(18,966.00)	(853.33)		0.00	
BOQ.AX - Ba	ank Of Queenslar	nd Limited.								
	100.00	860.69			(100.00)	(860.69)	50.12		0.00	
GGUS.AX - E	Betashares Geare	ed Us Equity Fund Co	urrency Hedged (ł	nedgefund)						
			250.00	9,727.50	(250.00)	(9,727.50)	(2,482.50)		0.00	
ETHI.AX - Be	etashares Global	Sustainability Leader	rs Etf							
			440.00	5,878.40	(440.00)	(5,878.40)	(888.80)		0.00	
NDQ.AX - Be	etashares Nasdao	q 100 Etf								
			260.00	9,391.20	(260.00)	(9,391.20)	(1,734.20)		0.00	
BSL.AX - Blu	lescope Steel Lim	nited								
			860.00	18,894.20	(860.00)	(18,894.20)	1,182.50		0.00	
BLD.AX - Boi	ral Limited.									
	500.00	3,474.50			(500.00)	(3,474.50)	(54.50)		0.00	
CBA.AX - Co	mmonwealth Bar	nk Of Australia.								
	91.00	7,761.52	100.00	9,775.00	(191.00)	(17,536.52)	1,708.21		0.00	
DOM.L - Don	nino`s Pizza Grou	up Plc								
			130.00	19,832.49	(130.00)	(19,832.49)	(3,783.85)		0.00	
DSK.AX - Du	isk Group Limited	1								

Investment	Opening Bala	ince	Addition	าร		Disposals		Closing Balance		
-	Units	Cost	Units	Cost	Units	Cost	Accounting Profit/(Loss)	Units	Cost	Market Value
	4,000.00	13,955.19			(4,000.00)	(13,955.19)	(1,366.76)		0.00	
HMX.AX -	Hammer Metals Limite	ed								
	8,000.00	909.50			(8,000.00)	(909.50)	(541.50)		0.00	
IEL.AX - Io	dp Education Limited									
			460.00	16,532.40	(460.00)	(16,532.40)	138.00		0.00	
IGO.AX - I	IGO Limited									
			2,000.00	19,587.42	(2,000.00)	(19,587.42)	(2,340.50)		0.00	
IOO.AX - I	Ishares Global 100 Etf									
			90.00	9,787.50	(90.00)	(9,787.50)	(883.80)		0.00	
IVV.AX2 -	Ishares S&p 500 Etf									
			15.00	9,879.90	(15.00)	(9,879.90)	(1,048.65)		0.00	
IJH.AX - Is	shares S&p Mid-cap Et	tf								
			25.00	9,729.25	(25.00)	(9,729.25)	(817.00)		0.00	
LYC.AX -	Lynas Rare Earths Lim	nited								
			2,500.00	18,987.00	(2,500.00)	(18,987.00)	3,463.01		0.00	
MZZ.AX -	Matador Mining Limite	d								
	1,600.00	905.50			(1,600.00)	(905.50)	(337.50)		0.00	
MIN.AX - I	Mineral Resources Lim	nited								
	70.00	3,439.50			(70.00)	(3,439.50)	313.20		0.00	
MYS.AX -	Mystate Limited									
			900.00	4,705.69	(900.00)	(4,705.69)	(5.08)		0.00	
NEC.AX -	Nine Entertainment Co	o. Holdings Limited	d							
	1,100.00	3,309.50			(1,100.00)	(3,309.50)	(141.50)		0.00	
OZL.AX -	Oz Minerals Limited									

nvestment	Opening Balance		Additio	ns		Disposals		Closing Balance		
	Units	Cost	Units	Cost	Units	Cost	Accounting Profit/(Loss)	Units	Cost	Market Value
	100.00	2,550.00			(100.00)	(2,550.00)	(343.94)		0.00	
RAC.AX	- Race Oncology Ltd									
	4,000.00	13,057.07	3,000.00	10,290.00	(7,000.00)	(23,347.07)	(3,567.07)		0.00	
REH.AX	- Reece Limited									
	150.00	3,429.50	450.00	10,935.00	(600.00)	(14,364.50)	(2,274.50)		0.00	
RWC.AX	- Reliance Worldwid	e Corporation Limite	d							
			3,500.00	19,950.00	(3,500.00)	(19,950.00)	(385.00)		0.00	
RMD.AX	- Resmed Inc									
			440.00	17,461.40	(440.00)	(17,461.40)	(1,587.24)		0.00	
SPY.AX ·	- Spdr S&p 500 Etf Ti	rust								
			15.00	9,856.35	(15.00)	(9,856.35)	(1,058.25)		0.00	
CNEW.A	X - Vaneck China Ne	w Economy Etf								
			1,000.00	9,930.00	(1,000.00)	(9,930.00)	(2,850.00)		0.00	
QUAL.A>	K - Vaneck Msci Inter	national Quality Etf								
			230.00	10,191.30	(230.00)	(10,191.30)	(1,483.50)		0.00	
VTS.AX1	- Vanguard Us Total	Market Shares Inde	x Etf							
			30.00	10,024.50	(30.00)	(10,024.50)	(1,174.20)		0.00	
VUK.AX	- Virgin Money Uk Plo	C								
			4,700.00	17,249.00	(4,700.00)	(17,249.00)	(3,055.00)		0.00	
WBC.AX	- Westpac Banking (Corporation								
	350.00	7,111.06	400.00	10,289.31	(750.00)	(17,400.37)	2,124.97		0.00	
WTC.AX	- Wisetech Global Li	mited								
			360.00	17,545.58	(360.00)	(17,545.58)	1,974.01		0.00	
		60,763.53		325,396.39		(386,159.92)	(24,104.15)		0.00	

Investment	Opening E	Balance	Additio	าร		Disposals		Closing Balance	
	Units	Cost	Units	Cost	Units	Cost	Accounting Profit/(Loss)	Units Cost	Market Value
Units in Listed U	nit Trusts (Au	stralian)							
VDHG.AX - Va	anguard Divers	ified High Growth Index	< Etf						
	175.00	9,985.98	6.00	340.72	(181.00)	(10,326.70)	949.85	0.00	
		9,985.98		340.72		(10,326.70)	949.85	0.00	
Units in Unlisted	Unit Trusts (A	ustralian)							
ALPHAUNITT	RUST - Alpha B	Bit Unit Trust							
	980,000.00	982,120.45			(980,000.00)	(982,120.45)	(2,120.45)	0.00	
		982,120.45				(982,120.45)	(2,120.45)	0.00	
		1,799,628.63		7,925,423.74		(9,722,637.36)	(25,274.75)	2,415.01	2,415.01

vestment		Acc	ounting Treatme	nt					Tax Treatme	ent		
urchase ontract Date	Disposal Contract Date	Units	Cost	Proceeds	Accounting Profit/(Loss)	Adjusted Cost Base	Reduced Cost Base	Indexed Cost Base	Indexed Gains	Discounted Gains (Gross)	Other Gains	Capital Loss
hares in List	ted Companies (Australian)										
ALQ.AX - A	ls Limited											
05/07/2021	03/08/2021	1,450.00	18,966.00	18,112.67	(853.33)	18,966.00	18,966.00	0.00	0.00	0.00	0.00	(853.33
		1,450.00	18,966.00	18,112.67	(853.33)	18,966.00	18,966.00	0.00	0.00	0.00	0.00	(853.33)
BLD.AX - B	oral Limited.											
07/06/2021	03/08/2021	500.00	3,474.50	3,420.00	(54.50)	3,474.50	3,474.50	0.00	0.00	0.00	0.00	(54.50)
		500.00	3,474.50	3,420.00	(54.50)	3,474.50	3,474.50	0.00	0.00	0.00	0.00	(54.50)
BOQ.AX - E	Bank Of Queensla	and Limited.										
19/03/2021	01/09/2021	100.00	860.69	910.81	50.12	860.69	860.69	0.00	0.00	0.00	50.12	0.00
		100.00	860.69	910.81	50.12	860.69	860.69	0.00	0.00	0.00	50.12	0.00
BSL.AX - BI	luescope Steel Li	mited										
05/07/2021	03/08/2021	860.00	18,894.20	20,076.70	1,182.50	18,894.20	18,894.20	0.00	0.00	0.00	1,182.50	0.00
		860.00	18,894.20	20,076.70	1,182.50	18,894.20	18,894.20	0.00	0.00	0.00	1,182.50	0.00
CBA.AX - C	commonwealth Ba	ank Of Australi	a.									
09/04/2021	13/12/2021	1.00	85.25	98.27	13.02	85.25	85.25	0.00	0.00	0.00	13.02	0.00
11/01/2021	13/12/2021	90.00	7,676.27	8,844.46	1,168.19	7,676.27	7,676.27	0.00	0.00	0.00	1,168.19	0.00
14/12/2021	04/05/2022	100.00	9,775.00	10,302.00	527.00	9,775.00	9,775.00	0.00	0.00	0.00	527.00	0.00
		191.00	17,536.52	19,244.73	1,708.21	17,536.52	17,536.52	0.00	0.00	0.00	1,708.21	0.00
CNEW.AX -	- Vaneck China N	ew Economy I	∃tf									
14/12/2021	04/05/2022	1,000.00	9,930.00	7,080.00	(2,850.00)	9,930.00	9,930.00	0.00	0.00	0.00	0.00	(2,850.00)
		1,000.00	9,930.00	7,080.00	(2,850.00)	9,930.00	9,930.00	0.00	0.00	0.00	0.00	(2,850.00)

nvestment		Acc	counting Treatme	nt					Tax Treatme	ent		
urchase Contract Date	Disposal Contract Date	Units	Cost	Proceeds	Accounting Profit/(Loss)	Adjusted Cost Base	Reduced Cost Base	Indexed Cost Base	Indexed Gains	Discounted Gains (Gross)	Other Gains	Capita Los
hares in Lis	ted Companies (Australian)										
DOM.L - D	omino`s Pizza Gro	oup Plc										
12/08/2021	13/12/2021	130.00	19,832.49	16,048.64	(3,783.85)	19,832.49	19,832.49	0.00	0.00	0.00	0.00	(3,783.85
		130.00	19,832.49	16,048.64	(3,783.85)	19,832.49	19,832.49	0.00	0.00	0.00	0.00	(3,783.85
DSK.AX - [Dusk Group Limite	ed										
19/04/2021	01/09/2021	4,000.00	13,955.19	12,588.43	(1,366.76)	13,955.19	13,955.19	0.00	0.00	0.00	0.00	(1,366.76
		4,000.00	13,955.19	12,588.43	(1,366.76)	13,955.19	13,955.19	0.00	0.00	0.00	0.00	(1,366.76
ETHI.AX -	Betashares Globa	I Sustainabilit	y Leaders Etf									
14/12/2021	04/05/2022	440.00	5,878.40	4,989.60	(888.80)	5,878.40	5,878.40	0.00	0.00	0.00	0.00	(888.80
		440.00	5,878.40	4,989.60	(888.80)	5,878.40	5,878.40	0.00	0.00	0.00	0.00	(888.80
GGUS.AX	- Betashares Gea	red Us Equity	Fund Currency	Hedged (hedge	efund)							
14/12/2021	04/05/2022	250.00	9,727.50	7,245.00	(2,482.50)	9,727.50	9,727.50	0.00	0.00	0.00	0.00	(2,482.50
		250.00	9,727.50	7,245.00	(2,482.50)	9,727.50	9,727.50	0.00	0.00	0.00	0.00	(2,482.50
HMX.AX -	Hammer Metals L	imited										
07/06/2021	13/12/2021	8,000.00	909.50	368.00	(541.50)	909.50	909.50	0.00	0.00	0.00	0.00	(541.50
		8,000.00	909.50	368.00	(541.50)	909.50	909.50	0.00	0.00	0.00	0.00	(541.50
IEL.AX - Id	p Education Limite	ed										
04/10/2021	13/12/2021	460.00	16,532.40	16,670.40	138.00	16,532.40	16,532.40	0.00	0.00	0.00	138.00	0.0
		460.00	16,532.40	16,670.40	138.00	16,532.40	16,532.40	0.00	0.00	0.00	138.00	0.0
IGO.AX - I	GO Limited											
03/08/2021	04/10/2021	500.00	4,752.50	4,311.73	(440.77)	4,752.50	4,752.50	0.00	0.00	0.00	0.00	(440.77

Investment		Acc	counting Treatme	nt					Tax Treatme	ent		
Purchase Contract Date	Disposal Contract Date	Units	Cost	Proceeds	Accounting Profit/(Loss)	Adjusted Cost Base	Reduced Cost Base	Indexed Cost Base	Indexed Gains	Discounted Gains (Gross)	Other Gains	Capita Loss
Shares in Lis	ted Companies (Australian)										
03/08/2021	04/10/2021	1,500.00	14,834.92	12,935.19	(1,899.73)	14,834.92	14,834.92	0.00	0.00	0.00	0.00	(1,899.73
		2,000.00	19,587.42	17,246.92	(2,340.50)	19,587.42	19,587.42	0.00	0.00	0.00	0.00	(2,340.50
IJH.AX - Is	hares S&p Mid-ca	p Etf										
14/12/2021	04/05/2022	25.00	9,729.25	8,912.25	(817.00)	9,729.25	9,729.25	0.00	0.00	0.00	0.00	(817.00
		25.00	9,729.25	8,912.25	(817.00)	9,729.25	9,729.25	0.00	0.00	0.00	0.00	(817.00)
100.AX - Is	shares Global 100	Etf										
14/12/2021	04/05/2022	90.00	9,787.50	8,903.70	(883.80)	9,787.50	9,787.50	0.00	0.00	0.00	0.00	(883.80)
		90.00	9,787.50	8,903.70	(883.80)	9,787.50	9,787.50	0.00	0.00	0.00	0.00	(883.80)
IVV.AX2 - I	lshares S&p 500 E	Etf										
14/12/2021	04/05/2022	15.00	9,879.90	8,831.25	(1,048.65)	9,879.90	9,879.90	0.00	0.00	0.00	0.00	(1,048.65)
		15.00	9,879.90	8,831.25	(1,048.65)	9,879.90	9,879.90	0.00	0.00	0.00	0.00	(1,048.65)
LYC.AX - L	ynas Rare Earths	Limited										
03/08/2021	13/12/2021	1,900.00	14,421.00	17,062.01	2,641.01	14,421.00	14,421.00	0.00	0.00	0.00	2,641.01	0.00
03/08/2021	13/12/2021	600.00	4,566.00	5,388.00	822.00	4,566.00	4,566.00	0.00	0.00	0.00	822.00	0.00
		2,500.00	18,987.00	22,450.01	3,463.01	18,987.00	18,987.00	0.00	0.00	0.00	3,463.01	0.00
MIN.AX - M	lineral Resources	Limited										
07/06/2021	01/09/2021	70.00	3,439.50	3,752.70	313.20	3,439.50	3,439.50	0.00	0.00	0.00	313.20	0.00
		70.00	3,439.50	3,752.70	313.20	3,439.50	3,439.50	0.00	0.00	0.00	313.20	0.00
MYS.AX - I	Mystate Limited											
12/08/2021	01/09/2021	900.00	4,705.69	4,700.61	(5.08)	4,705.69	4,705.69	0.00	0.00	0.00	0.00	(5.08)

vestment		Acc	ounting Treatme	nt					Tax Treatme	ent		
urchase ontract Date	Disposal Contract Date	Units	Cost	Proceeds	Accounting Profit/(Loss)	Adjusted Cost Base	Reduced Cost Base	Indexed Cost Base	Indexed Gains	Discounted Gains (Gross)	Other Gains	Capita Loss
hares in List	ed Companies (Australian)										
		900.00	4,705.69	4,700.61	(5.08)	4,705.69	4,705.69	0.00	0.00	0.00	0.00	(5.08
MZZ.AX - N	latador Mining Lir	nited										
07/06/2021	13/12/2021	1,600.00	905.50	568.00	(337.50)	905.50	905.50	0.00	0.00	0.00	0.00	(337.50
		1,600.00	905.50	568.00	(337.50)	905.50	905.50	0.00	0.00	0.00	0.00	(337.50
NDQ.AX - E	Betashares Nasda	iq 100 Etf										
14/12/2021	04/05/2022	260.00	9,391.20	7,657.00	(1,734.20)	9,391.20	9,391.20	0.00	0.00	0.00	0.00	(1,734.20)
		260.00	9,391.20	7,657.00	(1,734.20)	9,391.20	9,391.20	0.00	0.00	0.00	0.00	(1,734.20)
NEC.AX - N	line Entertainmen	t Co. Holdings	s Limited									
07/06/2021	02/07/2021	1,100.00	3,309.50	3,168.00	(141.50)	3,309.50	3,309.50	0.00	0.00	0.00	0.00	(141.50)
		1,100.00	3,309.50	3,168.00	(141.50)	3,309.50	3,309.50	0.00	0.00	0.00	0.00	(141.50)
OZL.AX - O	z Minerals Limite	d										
07/06/2021	02/07/2021	100.00	2,550.00	2,206.06	(343.94)	2,550.00	2,550.00	0.00	0.00	0.00	0.00	(343.94)
		100.00	2,550.00	2,206.06	(343.94)	2,550.00	2,550.00	0.00	0.00	0.00	0.00	(343.94)
QUAL.AX -	Vaneck Msci Inte	rnational Qual	lity Etf									
14/12/2021	04/05/2022	230.00	10,191.30	8,707.80	(1,483.50)	10,191.30	10,191.30	0.00	0.00	0.00	0.00	(1,483.50)
		230.00	10,191.30	8,707.80	(1,483.50)	10,191.30	10,191.30	0.00	0.00	0.00	0.00	(1,483.50)
RAC.AX - R	Race Oncology Lto	t										
19/04/2021	13/12/2021	4,000.00	13,057.07	13,720.00	662.93	13,057.07	13,057.07	0.00	0.00	0.00	662.93	0.00
14/12/2021	04/05/2022	3,000.00	10,290.00	6,060.00	(4,230.00)	10,290.00	10,290.00	0.00	0.00	0.00	0.00	(4,230.00)
		7,000.00	23,347.07	19,780.00	(3,567.07)	23,347.07	23,347.07	0.00	0.00	0.00	662.93	(4,230.00)

			ounting Treatme				ent					
urchase ontract Date	Disposal Contract Date	Units	Cost	Proceeds	Accounting Profit/(Loss)	Adjusted Cost Base	Reduced Cost Base	Indexed Cost Base	Indexed Gains	Discounted Gains (Gross)	Other Gains	Capita Loss
hares in List	ted Companies (Australian)										
REH.AX - R	Reece Limited											
03/08/2021	01/09/2021	450.00	10,935.00	9,067.50	(1,867.50)	10,935.00	10,935.00	0.00	0.00	0.00	0.00	(1,867.50
07/06/2021	01/09/2021	150.00	3,429.50	3,022.50	(407.00)	3,429.50	3,429.50	0.00	0.00	0.00	0.00	(407.00
		600.00	14,364.50	12,090.00	(2,274.50)	14,364.50	14,364.50	0.00	0.00	0.00	0.00	(2,274.50
RMD.AX - F	Resmed Inc											
01/09/2021	04/10/2021	220.00	8,718.60	7,937.08	(781.52)	8,718.60	8,718.60	0.00	0.00	0.00	0.00	(781.52
01/09/2021	04/10/2021	220.00	8,742.80	7,937.08	(805.72)	8,742.80	8,742.80	0.00	0.00	0.00	0.00	(805.72
		440.00	17,461.40	15,874.16	(1,587.24)	17,461.40	17,461.40	0.00	0.00	0.00	0.00	(1,587.24
RWC.AX - F	Reliance Worldwi	de Corporation	n Limited									
03/08/2021	01/09/2021	3,500.00	19,950.00	19,565.00	(385.00)	19,950.00	19,950.00	0.00	0.00	0.00	0.00	(385.00
		3,500.00	19,950.00	19,565.00	(385.00)	19,950.00	19,950.00	0.00	0.00	0.00	0.00	(385.00
SPY.AX - S	pdr S&p 500 Etf ⁻	Trust										
14/12/2021	04/05/2022	15.00	9,856.35	8,798.10	(1,058.25)	9,856.35	9,856.35	0.00	0.00	0.00	0.00	(1,058.25
		15.00	9,856.35	8,798.10	(1,058.25)	9,856.35	9,856.35	0.00	0.00	0.00	0.00	(1,058.25
۲S.AX1 - ۲	Vanguard Us Tota	al Market Sha	res Index Etf									
14/12/2021	04/05/2022	30.00	10,024.50	8,850.30	(1,174.20)	10,024.50	10,024.50	0.00	0.00	0.00	0.00	(1,174.20
		30.00	10,024.50	8,850.30	(1,174.20)	10,024.50	10,024.50	0.00	0.00	0.00	0.00	(1,174.20
VUK.AX - V	/irgin Money Uk P	lc										
04/10/2021	13/12/2021	4,700.00	17,249.00	14,194.00	(3,055.00)	17,249.00	17,249.00	0.00	0.00	0.00	0.00	(3,055.00
		4,700.00	17,249.00	14,194.00	(3,055.00)	17,249.00	17,249.00	0.00	0.00	0.00	0.00	(3,055.00

Investment		Aco	counting Treatme	ent					Tax Treatme	ent		
Purchase Contract Date	Disposal Contract Date	Units	Cost	Proceeds	Accounting Profit/(Loss)	Adjusted Cost Base	Reduced Cost Base	Indexed Cost Base	Indexed Gains	Discounted Gains (Gross)	Other Gains	Capita Loss
Shares in Lis	ted Companies	(Australian)										
WBC.AX -	Westpac Banking	g Corporation										
12/08/2021	01/09/2021	400.00	10,289.31	10,413.51	124.20	10,289.31	10,289.31	0.00	0.00	0.00	124.20	0.00
11/01/2021	01/09/2021	350.00	7,111.06	9,111.83	2,000.77	7,111.06	7,111.06	0.00	0.00	0.00	2,000.77	0.00
		750.00	17,400.37	19,525.34	2,124.97	17,400.37	17,400.37	0.00	0.00	0.00	2,124.97	0.00
WTC.AX - V	Wisetech Global	Limited										
01/09/2021	13/12/2021	180.00	8,820.00	9,759.80	939.80	8,820.00	8,820.00	0.00	0.00	0.00	939.80	0.00
01/09/2021	13/12/2021	180.00	8,725.58	9,759.80	1,034.22	8,725.58	8,725.58	0.00	0.00	0.00	1,034.22	0.00
		360.00	17,545.58	19,519.60	1,974.02	17,545.58	17,545.58	0.00	0.00	0.00	1,974.02	0.00
		43,666.00	386,159.92	362,055.78	(24,104.14)	386,159.92	386,159.92	0.00	0.00	0.00	11,616.96	(35,721.10)
Units in Liste	d Unit Trusts (A	ustralian)										
VDHG.AX -	· Vanguard Diver	sified High Gro	owth Index Etf									
01/07/2021	13/12/2021	6.00	340.72	373.81	33.09	340.72	340.72	0.00	0.00	0.00	33.09	0.00
04/01/2021	13/12/2021	175.00	9,985.98	10,902.74	916.76	9,985.98	9,985.98	0.00	0.00	0.00	916.76	0.00
		181.00	10,326.70	11,276.55	949.85	10,326.70	10,326.70	0.00	0.00	0.00	949.85	0.00
		181.00	10,326.70	11,276.55	949.85	10,326.70	10,326.70	0.00	0.00	0.00	949.85	0.00
Units in Unlis	ted Unit Trusts	(Australian)										
ALPHAUNI	TTRUST - Alpha	Bit Unit Trust										
15/11/2018	06/05/2022	490,000.00	475,000.00	490,000.00	15,000.00	475,000.00	475,000.00	0.00	0.00	15,000.00	0.00	0.00
28/07/2017	06/05/2022	392,000.00	392,316.20	392,000.00	(316.20)	392,316.20	392,316.20	0.00	0.00	0.00	0.00	(316.20)
06/05/2016	06/05/2022	98,000.00	114,804.25	98,000.00	(16,804.25)	114,804.25	114,804.25	0.00	0.00	0.00	0.00	(16,804.25)
		0.00	0.00	0.00	0.00	0.00	0.00	0.00	0.00	380,958.88	0.00	0.00

Investment		Ac	counting Treatm	ent		Tax Treatment							
Purchase Contract Date	Disposal Contract Date	Units	Cost	Proceeds	Accounting Profit/(Loss)	Adjusted Cost Base	Reduced Cost Base	Indexed Cost Base	Indexed Gains	Discounted Gains (Gross)	Other Gains	Capital Loss	
Units in Unlis	sted Unit Trusts (Aus	stralian)											
	980	0,000.00	982,120.45	980,000.00	(2,120.45)	982,120.45	982,120.45	0.00	0.00	395,958.88	0.00	(17,120.45)	
	980	0,000.00	982,120.45	980,000.00	(2,120.45)	982,120.45	982,120.45	0.00	0.00	395,958.88	0.00	(17,120.45)	
	1,023	3,847.00	1,378,607.07	1,353,332.33	(25,274.74)	1,378,607.07	1,378,607.07	0.00	0.00	395,958.88	12,566.81	(52,841.55)	

Alpha Bit Super Fund Capital Gains Reconciliation Report

	Total	Discounted	Indexed	Other	Notional
Losses available to offset					
Carried forward from prior losses Carried forward from prior losses - Collectables Current year capital losses Current year capital losses - Collectables Total Losses Available Total Losses Available - Collectables	0.00 0.00 0.00 0.00 0.00 0.00				
Capital Gains					
Capital gains from disposal of assets Capital gains from disposal of assets - Collectables Capital gains from trust distributions	0.00 0.00 0.00	0.00 0.00 0.00	0.00 0.00 0.00	0.00 0.00 0.00	0.00 0.00 0.00
Capital Gains Before Losses applied	0.00	0.00	0.00	0.00	0.00
Losses and discount applied					
Losses applied Losses applied - Collectables Capital gains after losses applied Capital gains after losses applied - Collectables	0.00 0.00 0.00 0.00	0.00 0.00 0.00 0.00	0.00 0.00 0.00 0.00	0.00 0.00 0.00 0.00	0.00 0.00 0.00 0.00
CGT Discount applied CGT Discount applied - Collectables	0.00 0.00				

Alpha Bit Super Fund Capital Gains Reconciliation Report

For The Period 01 July 2021 - 30 June 2022

	Total	Discounted	Indexed	Other	Notional
Net Capital Gain					
Net capital gain	0.00				
Net capital gain - Collectables	0.00				
Total Net Capital Gain (11A)	0.00				
Net Capital Losses Carried Forward to later income					
Net Capital Losses Carried Forward to later income years	0.00				
Net Capital Losses Carried Forward to later income years - Collectables	0.00				
Total Net Capital Losses Carried Forward to later income years (14V)	0.00				

<u>Note</u>

Refer to Realised Gains Report for details of Disposals at a Security level

Refer to Distribution Reconciliation Report for Trust Distribution details at a Security level

Alpha Bit Super Fund Investment Income Comparison Report

As at 30 June 2022

			Ledger Data					ASX & Ul	JT Data		
Investment		Transaction Date	Income Amount	Franking Credit	Date Payable	e Ex Div/Dist Date	Units On Hand	45 Day Qualified	Amount per share/unit	Estimated Income	Estimated Franking*
Reconciled											
Shares in List	ed Companies (Australian)										
CBA.AX	Commonwealth Bank Of Australia.	29/09/2021	182.00	78.00	29/09/2021	17/08/2021	91.00	91.00	2.0000	182.00	78.00
CBA.AX	Commonwealth Bank Of Australia.	30/03/2022	175.00	75.00 \$	30/03/2022	16/02/2022	100.00	100.00	1.7500	175.00	75.00
IGO.AX	IGO Limited	08/09/2021	200.00	85.71							
IGO.AX	IGO Limited			:	23/09/2021	07/09/2021	2,000.00	2,000.00	0.1000	200.00	85.71
IJH.AX	Ishares S&p Mid-cap Etf	05/01/2022	26.34	0.00 (05/01/2022	21/12/2021	25.00	25.00	1.0536	26.34	0.00
IJH.AX	Ishares S&p Mid-cap Etf	13/04/2022	24.23	0.00	13/04/2022	01/04/2022	25.00	25.00	0.9693	24.23	0.00
IOO.AX	Ishares Global 100 Etf	05/01/2022	55.76	0.00 (05/01/2022	21/12/2021	90.00	90.00	0.6195	55.76	0.00
IVV.AX	Ishares S&p 500 Etf	05/01/2022	26.56	0.00 (05/01/2022	21/12/2021	15.00	15.00	1.7708	26.56	0.00
IVV.AX	Ishares S&p 500 Etf	13/04/2022	24.71	0.00	13/04/2022	01/04/2022	15.00	15.00	1.6472	24.71	0.00
MIN.AX	Mineral Resources Limited			(07/09/2021	17/08/2021	70.00	70.00	1.7500	122.50	52.50
MIN.AX	Mineral Resources Limited	27/09/2021	122.50	52.50							
NDQ.AX^	Betashares Nasdaq 100 Etf				19/01/2022	04/01/2022	260.00	260.00	0.0000	0.00	
WTC.AX	Wisetech Global Limited	08/10/2021	13.86	5.94 (08/10/2021	10/09/2021	360.00	360.00	0.0385	13.86	5.94
		_	850.96	297.15					11.6990	850.96	297.15
Unreconciled	d										
Shares in List	ed Companies (Australian)										
ETHI.AX	Betashares Global Sustainability Leaders Etf				19/01/2022	04/01/2022	440.00	440.00	0.0187	8.23	0.00
MYS.AX	Mystate Limited			:	21/09/2021	25/08/2021	900.00	0.00	0.1300	117.00	0.00
SPY.AX	Spdr S&p 500 Etf Trust	14/02/2022	23.94	0.00	14/02/2022	17/12/2021	15.00	15.00	1.9381	29.07	0.00
SPY.AX	Spdr S&p 500 Etf Trust	12/05/2022	20.05	0.00	12/05/2022	18/03/2022	15.00	15.00	1.6235	24.35	0.00

Alpha Bit Super Fund Investment Income Comparison Report

As at 30 June 2022

			Ledger Data					ASX & UL	JT Data		
Investment		Transaction Date	Income Amount	Franking Credit	Date Payable	e Ex Div/Dist Date	Units On Hand	45 Day Qualified	Amount per share/unit	Estimated Income	Estimated Franking*
VTS.AX	Vanguard Us Total Market Shares Index Etf				28/01/2022	29/12/2021	30.00	30.00	1.0069	30.21	0.00
VTS.AX	Vanguard Us Total Market Shares Index Etf				26/04/2022	24/03/2022	30.00	30.00	0.8149	24.45	0.00
VTS.AX	Vanguard Us Total Market Shares Index Etf	23/06/2022	45.02	0.00							
			89.01	0.00					5.5321	233.31	0.00
Units in Listed U	nit Trusts (Australian)										
VDHG.AX	Vanguard Diversified High Growth Index Etf	01/07/2021	340.72								
VDHG.AX	Vanguard Diversified High Growth Index Etf	16/07/2021	294.12		16/07/2021	01/07/2021	175.00	175.00	1.6250	284.37	4.68
VDHG.AX	Vanguard Diversified High Growth Index Etf	19/10/2021	69.47		18/10/2021	01/10/2021	181.00	181.00	0.3838	69.47	20.07
		-	704.31						2.0088	353.84	24.75
Units in Unlisted	Unit Trusts (Australian)										
ALPHAUNITTRUS T	Alpha Bit Unit Trust	06/05/2022	278,779.69								
		-	278,779.69								
		=	280,423.97	297.15					19.2398	1,438.10	321.90

*Franking credit is estimated using 45 day qualified units. The estimation might not be accurate for preference shares and hedging arrangements.

^Cancelled dividend

Alpha Bit Super Fund Members Summary As at 30 June 2022

Increases			Decreases								
Opening Balances	Contributions	Transfers In	Net Earnings	Insurance Proceeds	Pensions Paid	Contributions Tax	Taxes Paid	Benefits Paid/ Transfers Out	Insurance Premiums	Member Expenses	Closing Balance
Frank Herbert Sc	chuffelen (Age: 76	3)									
SCHFRA00001A	- Accumulation										
	300,000.00	1,007,396.40						1,307,396.40			
SCHFRA00002P	- Account Based F	Pension - Tax Free: 7	70.56%								
462,874.11								462,874.11			
SCHFRA00032P	- Account Based F	Pension 2 - Tax Free	: 87.95%								
262,017.69								262,017.69			
SCHFRA00118P	- Account Based F	Pension 3 - Tax Free	: 82.47%								
139,512.83								139,512.83			
CHFRA00166P	- Account Based F	Pension 4 - Tax Free	: 82.47%								
142,991.77								142,991.77			
SCHFRA00274P	- Account Based F	Pension 5 - Tax Free	: 78.42%								
		1,007,396.40	(15,423.74)		30,220.00			960,000.00			1,752.6
CHFRA00279P	- Account Based F	Pension 6 - Tax Free	: 100.00%								
		300,000.00	(683.40)		3,100.00			294,000.00			2,216.6
1,007,396.40	300,000.00	2,314,792.80	(16,107.14)		33,320.00			3,568,792.80			3,969.2

Gillian Mary Schuffelen (Age: 73)

Alpha Bit Super Fund Members Summary As at 30 June 2022

		Increa	ases				Decre	eases			
Opening Balances	Contributions	Transfers In	Net Earnings	Insurance Proceeds	Pensions Paid	Contributions Tax	Taxes Paid	Benefits Paid/ Transfers Out	Insurance Premiums	Member Expenses	Closing Balance
SCHGIL00001A -	Accumulation										
	300,000.00	1,075,003.76						1,375,003.76			
SCHGIL00002P -	Account Based Pe	ension - Tax Free: 7	4.35%								
552,659.13								552,659.13			
SCHGIL00035P -	Account Based Pe	ension 2 - Tax Free	: 96.08%								
239,840.05								239,840.05			
SCHGIL00122P -	Account Based Pe	ension 3 - Tax Free	: 82.47%								
139,512.81								139,512.81			
SCHGIL00170P -	Account Based Pe	ension 4 - Tax Free	: 82.47%								
142,991.77								142,991.77			
SCHGIL00278P -	Account Based Pe	ension 5 - Tax Free	: 81.33%								
		1,075,003.76	(16,460.12)		26,880.00			1,030,000.00			1,663.64
SCHGIL00283P -	Account Based Pe	ension 6 - Tax Free	: 100.00%								
		300,000.00	(683.40)		2,717.48			294,000.00			2,599.12
1,075,003.76	300,000.00	2,450,007.52	(17,143.52)		29,597.48			3,774,007.52			4,262.76
2,082,400.16	600,000.00	4,764,800.32	(33,250.66)		62,917.48			7,342,800.32			8,232.02

Frank Herbert Schuffelen 111 49 Creek Road Burpengary, Queensland, 4505, Australia

Your Details

Date of Birth :	Provided
Age:	76
Tax File Number:	Provided
Date Joined Fund:	10/11/2015
Service Period Start Date:	10/11/2015
Date Left Fund:	
Member Code:	SCHFRA00001A
Account Start Date:	10/11/2015
Account Phase:	Accumulation Phase
Account Description:	Accumulation

Nominated Beneficiaries: Nomination Type: Vested Benefits: Total Death Benefit:

N/A N/A

Your Balance Total Benefits

Preservation Components Preserved Unrestricted Non Preserved Restricted Non Preserved

Tax Components Tax Free Taxable

2.0 -			
1.9 -	/	 	
1.8 -	/	 	
1.7 -	/	 	
1.6 -	/	 	
1.5 -	/	 	
1.4 -	/	 	
1.3 -	/	 	
1.2 -	/	 	
1.1 -	/	 	
1.0 -	2022	2021	
	2022	2021	

Your Detailed Account Summary	
	This Year
Opening balance at 01/07/2021	
Increases to Member account during the period	
Employer Contributions	
Personal Contributions (Concessional)	
Personal Contributions (Non Concessional)	
Government Co-Contributions	
Other Contributions	300,000.00
Proceeds of Insurance Policies	
Transfers In	
Net Earnings	
Internal Transfer In	1,007,396.40
Decreases to Member account during the period	
Pensions Paid	
Contributions Tax	
Income Tax	
No TFN Excess Contributions Tax	
Excess Contributions Tax	
Refund Excess Contributions	
Division 293 Tax	
Insurance Policy Premiums Paid	
Management Fees	
Member Expenses	
Benefits Paid/Transfers Out	
Superannuation Surcharge Tax	
Internal Transfer Out	1,307,396.40
Closing balance at 30/06/2022	0.00

Frank Herbert Schuffelen 111 49 Creek Road Burpengary, Queensland, 4505, Australia

Your Details

Date of Birth :	Provided
Age:	76
Tax File Number:	Provided
Date Joined Fund:	10/11/2015
Service Period Start Date:	
Date Left Fund:	01/07/2021
Member Code:	SCHFRA00002P
Account Start Date:	01/07/2018
Account Phase:	Retirement Phase
Account Description:	Account Based Pension

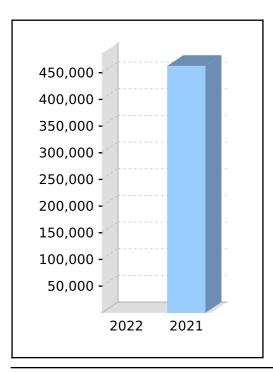
Nominated Beneficiaries: Nomination Type: Vested Benefits: Total Death Benefit:

Gillian Mary Schuffelen N/A

Your Balance Total Benefits

Preservation Components Preserved Unrestricted Non Preserved Restricted Non Preserved

Tax Components Tax Free (70.56%) Taxable



Your Detailed Account Summary This Year Opening balance at 01/07/2021 462,874.11 Increases to Member account during the period **Employer Contributions** Personal Contributions (Concessional) Personal Contributions (Non Concessional) **Government Co-Contributions** Other Contributions Proceeds of Insurance Policies Transfers In Net Earnings Internal Transfer In Decreases to Member account during the period Pensions Paid **Contributions Tax** Income Tax No TFN Excess Contributions Tax **Excess Contributions Tax Refund Excess Contributions** Division 293 Tax Insurance Policy Premiums Paid Management Fees Member Expenses Benefits Paid/Transfers Out Superannuation Surcharge Tax Internal Transfer Out 462,874.11 Closing balance at 30/06/2022 0.00

Frank Herbert Schuffelen 111 49 Creek Road Burpengary, Queensland, 4505, Australia

Your Details

Date of Birth :	Provided
Age:	76
Tax File Number:	Provided
Date Joined Fund:	10/11/2015
Service Period Start Date:	
Date Left Fund:	01/07/2021
Member Code:	SCHFRA00032P
Account Start Date:	01/07/2019
Account Phase:	Retirement Phase
Account Description:	Account Based Pension 2

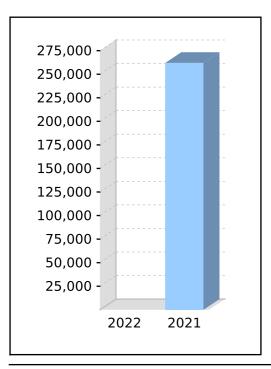
Nominated Beneficiaries: Nomination Type: Vested Benefits: Total Death Benefit:

Gillian Mary Schuffelen N/A

Your Balance Total Benefits

Preservation Components Preserved Unrestricted Non Preserved Restricted Non Preserved

Tax Components Tax Free (87.95%) Taxable



Your Detailed Account Summary This Year Opening balance at 01/07/2021 262,017.69 Increases to Member account during the period **Employer Contributions** Personal Contributions (Concessional) Personal Contributions (Non Concessional) **Government Co-Contributions** Other Contributions Proceeds of Insurance Policies Transfers In Net Earnings Internal Transfer In Decreases to Member account during the period Pensions Paid **Contributions Tax** Income Tax No TFN Excess Contributions Tax **Excess Contributions Tax Refund Excess Contributions** Division 293 Tax Insurance Policy Premiums Paid Management Fees Member Expenses Benefits Paid/Transfers Out Superannuation Surcharge Tax Internal Transfer Out 262,017.69 Closing balance at 30/06/2022 0.00

Frank Herbert Schuffelen 111 49 Creek Road Burpengary, Queensland, 4505, Australia

Your Details

Date of Birth :	Provided
Age:	76
Tax File Number:	Provided
Date Joined Fund:	10/11/2015
Service Period Start Date:	
Date Left Fund:	01/07/2021
Member Code:	SCHFRA00118P
Account Start Date:	26/06/2020
Account Phase:	Retirement Phase
Account Description:	Account Based Pension 3

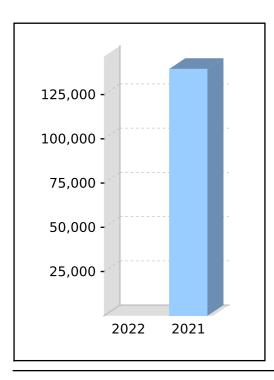
Nominated Beneficiaries: Nomination Type: Vested Benefits: Total Death Benefit:

Gillian Mary Schuffelen N/A

Your Balance Total Benefits

Preservation Components Preserved Unrestricted Non Preserved Restricted Non Preserved

Tax Components Tax Free (82.47%) Taxable



Your Detailed Account Summary This Year Opening balance at 01/07/2021 139,512.83 Increases to Member account during the period **Employer Contributions** Personal Contributions (Concessional) Personal Contributions (Non Concessional) **Government Co-Contributions** Other Contributions Proceeds of Insurance Policies Transfers In Net Earnings Internal Transfer In Decreases to Member account during the period Pensions Paid **Contributions Tax** Income Tax No TFN Excess Contributions Tax **Excess Contributions Tax Refund Excess Contributions** Division 293 Tax Insurance Policy Premiums Paid Management Fees Member Expenses Benefits Paid/Transfers Out Superannuation Surcharge Tax Internal Transfer Out 139,512.83 Closing balance at 30/06/2022 0.00

Frank Herbert Schuffelen 111 49 Creek Road Burpengary, Queensland, 4505, Australia

Your Details

Date of Birth :	Provided
Age:	76
Tax File Number:	Provided
Date Joined Fund:	10/11/2015
Service Period Start Date:	
Date Left Fund:	01/07/2021
Member Code:	SCHFRA00166P
Account Start Date:	30/08/2020
Account Phase:	Retirement Phase
Account Description:	Account Based Pension 4

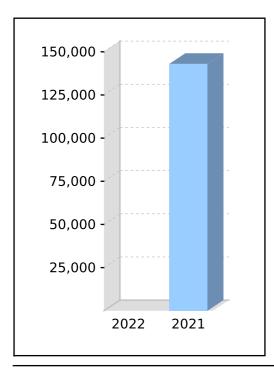
Nominated Beneficiaries: Nomination Type: Vested Benefits: Total Death Benefit:

Gillian Mary Schuffelen N/A

Your Balance Total Benefits

Preservation Components Preserved Unrestricted Non Preserved Restricted Non Preserved

Tax Components Tax Free (82.47%) Taxable



Your Detailed Account Summary This Year Opening balance at 01/07/2021 142,991.77 Increases to Member account during the period **Employer Contributions** Personal Contributions (Concessional) Personal Contributions (Non Concessional) **Government Co-Contributions** Other Contributions Proceeds of Insurance Policies Transfers In Net Earnings Internal Transfer In Decreases to Member account during the period Pensions Paid **Contributions Tax** Income Tax No TFN Excess Contributions Tax **Excess Contributions Tax Refund Excess Contributions** Division 293 Tax Insurance Policy Premiums Paid Management Fees Member Expenses Benefits Paid/Transfers Out Superannuation Surcharge Tax Internal Transfer Out 142,991.77 Closing balance at 30/06/2022 0.00

2022

2021

Frank Herbert Schuffelen 111 49 Creek Road Burpengary, Queensland, 4505, Australia

Your Details

Your Details		Nominated Beneficiaries:	N/A
Date of Birth :	Provided	Nomination Type:	N/A
Age:	76	Vested Benefits:	1,752.66
Tax File Number:	Provided	Total Death Benefit:	1,752.66
Date Joined Fund:	10/11/2015		
Service Period Start Date:	10/11/2015		
Date Left Fund:			
Member Code:	SCHFRA00274P		
Account Start Date:	01/07/2021		
Account Phase:	Retirement Phase		
Account Description:	Account Based Pension 5		

Your Balance		Your Detailed Account Summary
	1,752.66	
Total Benefits	1,752.00	This Year
Preservation Components		Opening balance at 01/07/2021
Preserved		Increases to Member account during the period
Unrestricted Non Preserved	1,752.66	Employer Contributions
Restricted Non Preserved		Personal Contributions (Concessional)
Tax Components		Personal Contributions (Non Concessional)
Tax Free (78.42%)	1,374.63	Government Co-Contributions
Taxable	378.03	Other Contributions
Taxable	576.05	Proceeds of Insurance Policies
		Transfers In
		Net Earnings (15,423.74)
		Internal Transfer In 1,007,396.40
1,750 -		Decreases to Member account during the period
		Pensions Paid 30,220.00
1,500 -		Contributions Tax
		Income Tax
1,250 -		No TFN Excess Contributions Tax
		Excess Contributions Tax
1,000 -		Refund Excess Contributions
		Division 293 Tax
750 -		Insurance Policy Premiums Paid
		Management Fees
500 -		Member Expenses
		Benefits Paid/Transfers Out 960,000.00
250 -		Superannuation Surcharge Tax

Superannuation Surcharge Tax

Closing balance at 30/06/2022

1,752.66

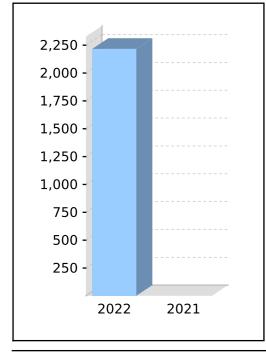
Internal Transfer Out

Frank Herbert Schuffelen 111 49 Creek Road Burpengary, Queensland, 4505, Australia

Your Details

Your Details		Nominated Beneficiaries:	N/A
Date of Birth :	Provided	Nomination Type:	N/A
Age:	76	Vested Benefits:	2,216.60
Tax File Number:	Provided	Total Death Benefit:	2,216.60
Date Joined Fund:	10/11/2015		
Service Period Start Date:	10/11/2015		
Date Left Fund:			
Member Code:	SCHFRA00279P		
Account Start Date:	08/03/2022		
Account Phase:	Retirement Phase		
Account Description:	Account Based Pension 6		

Your Balance		Your Detailed Account Summary	
Total Benefits	2,216.60		This Year
		Opening balance at 01/07/2021	
Preservation Components			
Preserved		Increases to Member account during the period	
Unrestricted Non Preserved	2,216.60	Employer Contributions	
Restricted Non Preserved		Personal Contributions (Concessional)	
Tax Components		Personal Contributions (Non Concessional)	
Tax Free (100.00%)	2,216.60	Government Co-Contributions	
Taxable	2,210.00	Other Contributions	
Iaxable		Proceeds of Insurance Policies	
		Transfers In	
		Net Earnings	(683.40)



Opening balance at 01/07/2021		
Increases to Member account during the period		
Employer Contributions		
Personal Contributions (Concessional)		
Personal Contributions (Non Concessional)		
Government Co-Contributions		
Other Contributions		
Proceeds of Insurance Policies		
Transfers In		
Net Earnings	(683.40)	
Internal Transfer In	300,000.00	
Decreases to Member account during the period		
Pensions Paid	3,100.00	
Contributions Tax	0,100100	
Income Tax		
No TFN Excess Contributions Tax		
Excess Contributions Tax		
Refund Excess Contributions		
Division 293 Tax		
Insurance Policy Premiums Paid		
Management Fees		
Member Expenses		
Benefits Paid/Transfers Out	294,000.00	
Superannuation Surcharge Tax		
Internal Transfer Out		
Closing balance at 30/06/2022	2,216.60	

Gillian Mary Schuffelen 111 49 Creek Road Burpengary, Queensland, 4505, Australia

Your Details

Date of Birth :	Provided
Age:	73
Tax File Number:	Provided
Date Joined Fund:	10/11/2015
Service Period Start Date:	10/11/2015
Date Left Fund:	
Member Code:	SCHGIL00001A
Account Start Date:	10/11/2015
Account Phase:	Accumulation Phase
Account Description:	Accumulation

Nominated Beneficiaries: Nomination Type: Vested Benefits: Total Death Benefit:

N/A N/A

Your Balance Total Benefits

Preservation Components Preserved Unrestricted Non Preserved Restricted Non Preserved

Tax Components Tax Free Taxable

2.0 -			
1.9 -			
1.8 -			
1.7 -			
1.6 -	,		
1.5 -	/		
1.4 -			
1.3 -			
1.2 -	/		
1.1 -	/		
1.0 -			
	2022	2021	

Your Detailed Account Summary This Year Opening balance at 01/07/2021 Increases to Member account during the period **Employer Contributions** Personal Contributions (Concessional) Personal Contributions (Non Concessional) **Government Co-Contributions** Other Contributions 300,000.00 Proceeds of Insurance Policies Transfers In Net Earnings Internal Transfer In 1,075,003.76 Decreases to Member account during the period Pensions Paid **Contributions Tax** Income Tax No TFN Excess Contributions Tax **Excess Contributions Tax Refund Excess Contributions** Division 293 Tax Insurance Policy Premiums Paid Management Fees Member Expenses Benefits Paid/Transfers Out Superannuation Surcharge Tax Internal Transfer Out 1,375,003.76 Closing balance at 30/06/2022 0.00

Gillian Mary Schuffelen 111 49 Creek Road Burpengary, Queensland, 4505, Australia

Your Details

Date of Birth :	Provided
Age:	73
Tax File Number:	Provided
Date Joined Fund:	10/11/2015
Service Period Start Date:	
Date Left Fund:	01/07/2021
Member Code:	SCHGIL00002P
Account Start Date:	01/07/2018
Account Phase:	Retirement Phase
Account Description:	Account Based Pension

Nominated Beneficiaries: Nomination Type: Vested Benefits: Total Death Benefit:

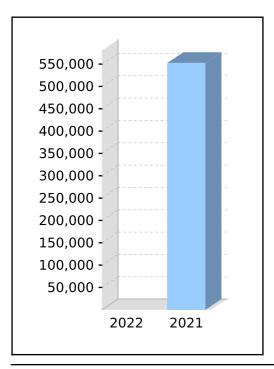
Frank Herbert Schuffelen

N/A

Your Balance Total Benefits

Preservation Components Preserved Unrestricted Non Preserved Restricted Non Preserved

Tax Components Tax Free (74.35%) Taxable



Your Detailed Account Summary This Year Opening balance at 01/07/2021 552,659.13 Increases to Member account during the period **Employer Contributions** Personal Contributions (Concessional) Personal Contributions (Non Concessional) **Government Co-Contributions** Other Contributions Proceeds of Insurance Policies Transfers In Net Earnings Internal Transfer In Decreases to Member account during the period Pensions Paid **Contributions Tax** Income Tax No TFN Excess Contributions Tax **Excess Contributions Tax Refund Excess Contributions** Division 293 Tax Insurance Policy Premiums Paid Management Fees Member Expenses Benefits Paid/Transfers Out Superannuation Surcharge Tax Internal Transfer Out 552,659.13 Closing balance at 30/06/2022 0.00

Gillian Mary Schuffelen 111 49 Creek Road Burpengary, Queensland, 4505, Australia

Your Details

Date of Birth :	Provided
Age:	73
Tax File Number:	Provided
Date Joined Fund:	10/11/2015
Service Period Start Date:	
Date Left Fund:	01/07/2021
Member Code:	SCHGIL00035P
Account Start Date:	01/07/2019
Account Phase:	Retirement Phase
Account Description:	Account Based Pension 2

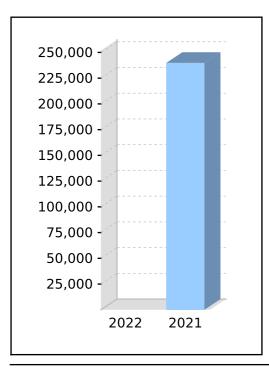
Nominated Beneficiaries: Nomination Type: Vested Benefits: Total Death Benefit:

Frank Herbert Schuffelen N/A

Your Balance Total Benefits

Preservation Components Preserved Unrestricted Non Preserved Restricted Non Preserved

Tax Components Tax Free (96.08%) Taxable



Your Detailed Account Summary	
	This Year
Opening balance at 01/07/2021	239,840.05
Increases to Member account during the period Employer Contributions	
Personal Contributions (Concessional)	
Personal Contributions (Non Concessional)	
Government Co-Contributions Other Contributions	
Proceeds of Insurance Policies	
Transfers In	
Net Earnings	
Internal Transfer In	
Decreases to Member account during the period	
Pensions Paid	
Contributions Tax	
Income Tax	
No TFN Excess Contributions Tax	
Excess Contributions Tax	
Refund Excess Contributions	
Division 293 Tax	
Insurance Policy Premiums Paid	
Management Fees	
Member Expenses	
Benefits Paid/Transfers Out	
Superannuation Surcharge Tax	
Internal Transfer Out	239,840.05
Closing balance at 30/06/2022	0.00
-	

Gillian Mary Schuffelen 111 49 Creek Road Burpengary, Queensland, 4505, Australia

Your Details

Date of Birth :	Provided
Age:	73
Tax File Number:	Provided
Date Joined Fund:	10/11/2015
Service Period Start Date:	
Date Left Fund:	01/07/2021
Member Code:	SCHGIL00122P
Account Start Date:	26/06/2020
Account Phase:	Retirement Phase
Account Description:	Account Based Pension 3


Nominated Beneficiaries: Nomination Type: Vested Benefits: Total Death Benefit:

Frank Herbert Schuffelen N/A

Your Balance Total Benefits

Preservation Components Preserved Unrestricted Non Preserved Restricted Non Preserved

Tax Components Tax Free (82.47%) Taxable



Your Detailed Account Summary This Year Opening balance at 01/07/2021 139,512.81 Increases to Member account during the period **Employer Contributions** Personal Contributions (Concessional) Personal Contributions (Non Concessional) **Government Co-Contributions** Other Contributions Proceeds of Insurance Policies Transfers In Net Earnings Internal Transfer In Decreases to Member account during the period Pensions Paid **Contributions Tax** Income Tax No TFN Excess Contributions Tax **Excess Contributions Tax Refund Excess Contributions** Division 293 Tax Insurance Policy Premiums Paid Management Fees Member Expenses Benefits Paid/Transfers Out Superannuation Surcharge Tax Internal Transfer Out 139,512.81 Closing balance at 30/06/2022 0.00

Gillian Mary Schuffelen 111 49 Creek Road Burpengary, Queensland, 4505, Australia

Your Details

Date of Birth :	Provided
Age:	73
Tax File Number:	Provided
Date Joined Fund:	10/11/2015
Service Period Start Date:	
Date Left Fund:	01/07/2021
Member Code:	SCHGIL00170P
Account Start Date:	30/08/2020
Account Phase:	Retirement Phase
Account Description:	Account Based Pension 4

Nominated Beneficiaries: Nomination Type: Vested Benefits: Total Death Benefit:


Frank Herbert Schuffelen

N/A

Your Balance Total Benefits

Preservation Components Preserved Unrestricted Non Preserved Restricted Non Preserved

Tax Components Tax Free (82.47%) Taxable



Your Detailed Account Summary This Year Opening balance at 01/07/2021 142,991.77 Increases to Member account during the period **Employer Contributions** Personal Contributions (Concessional) Personal Contributions (Non Concessional) **Government Co-Contributions** Other Contributions Proceeds of Insurance Policies Transfers In Net Earnings Internal Transfer In Decreases to Member account during the period Pensions Paid **Contributions Tax** Income Tax No TFN Excess Contributions Tax **Excess Contributions Tax Refund Excess Contributions** Division 293 Tax Insurance Policy Premiums Paid Management Fees Member Expenses Benefits Paid/Transfers Out Superannuation Surcharge Tax Internal Transfer Out 142,991.77 Closing balance at 30/06/2022 0.00

Gillian Mary Schuffelen 111 49 Creek Road Burpengary, Queensland, 4505, Australia

Your Details

Your Details		Nominated Beneficiaries:	N/A
Date of Birth :	Provided	Nomination Type:	N/A
Age:	73	Vested Benefits:	1,663.64
Tax File Number:	Provided	Total Death Benefit:	1,663.64
Date Joined Fund:	10/11/2015		
Service Period Start Date:	10/11/2015		
Date Left Fund:			
Member Code:	SCHGIL00278P		
Account Start Date:	01/07/2021		
Account Phase:	Retirement Phase		
Account Description:	Account Based Pension 5		

Your Balance		Your Detailed Account Summary
Total Benefits	1,663.64	This Year
		Opening balance at 01/07/2021
Preservation Components		
Preserved		Increases to Member account during the period
Unrestricted Non Preserved	1,663.64	Employer Contributions
Restricted Non Preserved		Personal Contributions (Concessional)
Tax Components		Personal Contributions (Non Concessional)
Tax Free (81.33%)	1,353.11	Government Co-Contributions
Taxable	310.53	Other Contributions
Taxable	510.55	Proceeds of Insurance Policies
		Transfers In
		Net Earnings (16,460.12)
		Internal Transfer In 1,075,003.76
		Decreases to Member account during the period
1 500		Pensions Paid 26,880.00
1,500 -		Contributions Tax
1.250		Income Tax
1,250 -		No TFN Excess Contributions Tax
1 000		Excess Contributions Tax
1,000 -		Refund Excess Contributions
750		Division 293 Tax
750 -		Insurance Policy Premiums Paid

Management Fees

Member Expenses

Internal Transfer Out

Benefits Paid/Transfers Out

Superannuation Surcharge Tax

Closing balance at 30/06/2022

1,030,000.00

1,663.64

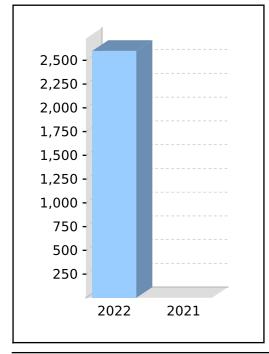
500 -250 -2022 2021

Gillian Mary Schuffelen 111 49 Creek Road Burpengary, Queensland, 4505, Australia

Your Details

Your Details		Nominated Beneficiaries:	N/A
Date of Birth :	Provided	Nomination Type:	N/A
Age:	73	Vested Benefits:	2,599.12
Tax File Number:	Provided	Total Death Benefit:	2,599.12
Date Joined Fund:	10/11/2015		
Service Period Start Date:	10/11/2015		
Date Left Fund:			
Member Code:	SCHGIL00283P		
Account Start Date:	08/03/2022		
Account Phase:	Retirement Phase		
Account Description:	Account Based Pension 6		

Your Balance		Your Detailed Account Summary	
Total Benefits	2,599.12	Т	his Year
Preservation Components		Opening balance at 01/07/2021	
Preserved		Increases to Member account during the period	
Unrestricted Non Preserved	2,599.12	Employer Contributions	
Restricted Non Preserved		Personal Contributions (Concessional)	
Tax Components		Personal Contributions (Non Concessional)	
Tax Free (100.00%)	2,599.12	Government Co-Contributions	
Taxable	2,000.12	Other Contributions	
Taxable		Proceeds of Insurance Policies	
		Transfers In	
		Net Comingo	(692.40)



Increases to Member account during the period		
Employer Contributions		
Personal Contributions (Concessional)		
Personal Contributions (Non Concessional)		
Government Co-Contributions		
Other Contributions		
Proceeds of Insurance Policies		
Transfers In		
Net Earnings	(683.40)	
Internal Transfer In	300,000.00	
Decreases to Member account during the period		
Pensions Paid	2,717.48	
Contributions Tax		
Income Tax		
No TFN Excess Contributions Tax		
Excess Contributions Tax		
Refund Excess Contributions		
Division 293 Tax		
Insurance Policy Premiums Paid		
Management Fees		
Member Expenses		
Benefits Paid/Transfers Out	294,000.00	
Superannuation Surcharge Tax		
Internal Transfer Out		
Closing balance at 30/06/2022	2,599.12	

Alpha Bit Super Fund Pension Summary

As at 30 June 2022

Member Name : Schuffelen, Frank

Member Age : 76* (Date of Birth : Provided)

Member Code	Pension Type	Pension Start Date	Tax Free	Min / PF	Minimum	Maximum	Gross Pension Payments	PAYG	Net Pension Payment	Amount to reach Minimum
SCHFRA 00002P	Account Based Pension	01/07/2018	70.56%	3.00%	\$40.00*	N/A	\$0.00	\$0.00	\$0.00	\$40.00

*COVID-19 50% reduction has been applied to the minimum pension amount.

SCHFRA	Account	01/07/2019	87.95%	3.00%	\$20.00*	N/A	\$0.00	\$0.00	\$0.00	\$20.00
00032P	Based									
	Pension									

*COVID-19 50% reduction has been applied to the minimum pension amount.

SCHFRA	Account	26/06/2020	82.47%	3.00%	\$10.00*	N/A	\$0.00	\$0.00	\$0.00	\$10.00
00118P	Based									
	Pension									

*COVID-19 50% reduction has been applied to the minimum pension amount.

SCHFRA	Account	30/08/2020	82.47%	3.00%	\$10.00*	N/A	\$0.00	\$0.00	\$0.00	\$10.00
00166P	Based									
	Pension									

*COVID-19 50% reduction has been applied to the minimum pension amount.

SCHFRA	Account	01/07/2021	78.42%	3.00%	\$30,220.00*	N/A	\$30,220.00	\$0.00	\$30,220.00	\$0.00
00274P	Based									
	Pension									

*COVID-19 50% reduction has been applied to the minimum pension amount.

SCHFRA	Account	08/03/2022	100.00	3.00%	\$2,840.00*	N/A	\$3,100.00	\$0.00	\$3,100.00	NIL
00279P	Based		%							
	Pension									

*COVID-19 50% reduction has been applied to the minimum pension amount.

	\$33,140.00	\$0.00	\$33,320.00	\$0.00	\$33,320.00	\$80.00
--	-------------	--------	-------------	--------	-------------	---------

Alpha Bit Super Fund Pension Summary

As at 30 June 2022

Member Name : Schuffelen, Gillian

Member Age : 73* (Date of Birth : Provided)

Member Code	Pension Type	Pension Start Date	Tax Free	Min / PF	Minimum	Maximum	Gross Pension Payments	PAYG	Net Pension Payment	Amount to reach Minimum
SCHGIL0 0002P	Account Based Pension	01/07/2018	74.35%	2.50%	\$40.00*	N/A	\$0.00	\$0.00	\$0.00	\$40.00

*COVID-19 50% reduction has been applied to the minimum pension amount.

SCHGIL0	Account	01/07/2019	96.08%	2.50%	\$20.00*	N/A	\$0.00	\$0.00	\$0.00	\$20.00
0035P	Based									
	Pension									

*COVID-19 50% reduction has been applied to the minimum pension amount.

SCHGIL0	Account	26/06/2020	82.47%	2.50%	\$10.00*	N/A	\$0.00	\$0.00	\$0.00	\$10.00
0122P	Based									
	Pension									

*COVID-19 50% reduction has been applied to the minimum pension amount.

SCHGIL0	Account	30/08/2020	82.47%	2.50%	\$10.00*	N/A	\$0.00	\$0.00	\$0.00	\$10.00
0170P	Based									
	Pension									

*COVID-19 50% reduction has been applied to the minimum pension amount.

SCHGIL0	Account	01/07/2021	81.33%	2.50%	\$26,880.00*	N/A	\$26,880.00	\$0.00	\$26,880.00	\$0.00
0278P	Based									
	Pension									

*COVID-19 50% reduction has been applied to the minimum pension amount.

SCHGIL0	Account	08/03/2022	100.00	2.50%	\$2,360.00*	N/A	\$2,717.48	\$0.00	\$2,717.48	NIL
0283P	Based		%							
	Pension									

*COVID-19 50% reduction has been applied to the minimum pension amount.

	\$29,320.00	\$0.00	\$29,597.48	\$0.00	\$29,597.48	\$80.00
--	-------------	--------	-------------	--------	-------------	---------

Alpha Bit Super Fund Pension Summary As at 30 June 2022

Total :

			\$00 400 00	\$0.00	\$00.017.40	\$0.00	000 017 40	64 00 00
			\$62.460.00	\$0.00	\$62,917.48	\$0.00	\$62.917.48	\$160.00
			+	+	+,	+	+,	+
* A+ 04/07/00	 at a set of a tar factor of a second							

*Age as at 01/07/2021 or pension start date for new pensions.

Alpha Bit Super Fund Statement of Taxable Income

For the year ended 30 June 2022

	2022 \$
Benefits accrued as a result of operations	۹ (2,074,465.29)
Less	(2,01,1,00,20)
Exempt current pension income	31,060.00
Realised Accounting Capital Gains	(25,274.75)
Accounting Trust Distributions	279,484.00
Non Taxable Contributions	600,000.00
Add	
Decrease in MV of investments	289,019.24
SMSF non deductible expenses	3,991.00
Pension Payments	62,917.48
Franking Credits	297.15
Taxable Trust Distributions	25,511.41
Benefits Paid/Transfers Out	2,578,000.00
	2,959,736.28
SMSF Annual Return Rounding	(1.74)
Taxable Income or Loss	0.00
Income Tax on Taxable Income or Loss	0.00
Less	
Franking Credits	297.15
CURRENT TAX OR REFUND	(297.15)
Supervisory Levy	259.00
Income Tax Instalments Paid	(5,331.00)
AMOUNT DUE OR REFUNDABLE	(5,369.15)

* Distribution tax components review process has not been completed for the financial year.

Alpha Bit Super Fund Create Entries Report

For the period 01 July 2021 to 30 June 2022

ate Entries Financial Year Summary 01 July 2021 - 30 June 2022	
Total Profit	Amour
	570,443.9
Less Expense	2,644,909.2
Total Profit	(2,074,465.29
Tax Summary	Amour
Fund Tax Rate	15.00 9
Total Profit	(2,074,465.29
Less Permanent Differences	(289,019.24
Less Timing Differences	0.0
Less Exempt Pension Income	31,060.0
Less Other Non Taxable Income	537,082.5
Less LIC Deductions	0.0
Add SMSF Non Deductible Expenses	3,991.0
Add Other Non Deductible Expenses	0.0
Add Total Franking/Foreign/TFN/FRW Credits	297.1
Less Realised Accounting Capital Gains	(25,274.75
Less Accounting Trust Distributions	279,484.0
Add Taxable Trust Distributions	25,511.4
Add Benefits Paid/Transfers Out	2,578,000.0
Less Tax Losses Deducted	0.0
Add SMSF Annual Return Rounding	(1.74
Taxable Income	0.0
Income Tax on Taxable Income or Loss	0.0
Profit/(Loss) Available for Allocation	Amour
Total Available Profit	(33,547.87
Franking Credits	297.1
TFN Credits	0.0
Foreign Credits	0.0
FRW Credits	0.0
Total	(33,250.6
Income Tax Expense Available for Allocation	Amou
Total Income Tax Expense Allocation	0.0

Segment 1 from 01 July 2021 to 01 July 2021

Pool Name Deemed Segregation		
Total Profit		Amount
Income		(7.38)
Less Expense		259.00
Total Profit		(266.38)
Create Entries Summary		Amount
Fund Tax Rate		15.00 %
Total Profit		(266.38)
Less Permanent Differences		(348.10)
Less Timing Differences		0.00
Less Exempt Pension Income	340.72	
Less Other Non Taxable Income	0.00	
Add SMSF Non Deductible Expenses	259.00	
Add Other Non Deductible Expenses		0.00
Add Total Franking/Foreign/TFN/FRW Credits		0.00
Less Realised Accounting Capital Gains		0.00
Less Accounting Trust Distributions		340.72
Add Taxable Trust Distributions		340.72
Less Tax Losses Deducted		0.00
Taxable Income		0.00
Income Tax on Taxable Income or Loss		0.00
Member Weighted Balance Summary	Weighting%	Amount
Frank Schuffelen(SCHFRA00001A)	0.00	0.00
Frank Schuffelen(SCHFRA00002P)	0.00	0.00
Frank Schuffelen(SCHFRA00032P)	0.00	0.00
Frank Schuffelen(SCHFRA00118P)	0.00	0.00
Frank Schuffelen(SCHFRA00166P)	0.00	0.00

1,007,396.40	48.38	Frank Schuffelen(SCHFRA00274P)	
0.00	0.00	Gillian Schuffelen(SCHGIL00001A)	
0.00	0.00	Gillian Schuffelen(SCHGIL00002P)	
0.00	0.00	Gillian Schuffelen(SCHGIL00035P)	
0.00	0.00	Gillian Schuffelen(SCHGIL00122P)	
0.00	0.00	Gillian Schuffelen(SCHGIL00170P)	
1,075,003.76	51.62	Gillian Schuffelen(SCHGIL00278P)	

Profit/(Loss) Available for Allocation					
Total Available Profit		(266.38)			
Franking Credits		0.00			
TFN Credits		0.00			
FRW Credits		0.00			
Total		(266.38)			
Allocation to Members	Weighting%	Amount			
Frank Schuffelen(SCHFRA00001A)	0.00	0.00			

Allocation to Members	Weighting%	Amount
Frank Schuffelen(SCHFRA00002P)	0.00	0.00
Frank Schuffelen(SCHFRA00032P)	0.00	0.00
Frank Schuffelen(SCHFRA00118P)	0.00	0.00
Frank Schuffelen(SCHFRA00166P)	0.00	0.00
Frank Schuffelen(SCHFRA00274P)	48.38	(128.87)
Gillian Schuffelen(SCHGIL00001A)	0.00	0.00
Gillian Schuffelen(SCHGIL00002P)	0.00	0.00
Gillian Schuffelen(SCHGIL00035P)	0.00	0.00
Gillian Schuffelen(SCHGIL00122P)	0.00	0.00
Gillian Schuffelen(SCHGIL00170P)	0.00	0.00
Gillian Schuffelen(SCHGIL00278P)	51.62	(137.51)
Accumulation Weighted Balance Summary	Weighting%	6 Amount
Frank Schuffelen(SCHFRA00001A)	0.00	0.00
Frank Schuffelen(SCHFRA00002P)	0.00	0.00
Frank Schuffelen(SCHFRA00032P)	0.00	0.00
Frank Schuffelen(SCHFRA00118P)	0.00	0.00
Frank Schuffelen(SCHFRA00166P)	0.00	0.00
Frank Schuffelen(SCHFRA00274P)	48.38	1,007,396.40
Gillian Schuffelen(SCHGIL00001A)	0.00	0.00
Gillian Schuffelen(SCHGIL00002P)	0.00	0.00
Gillian Schuffelen(SCHGIL00035P)	0.00	0.00
Gillian Schuffelen(SCHGIL00122P)	0.00	0.00
Gillian Schuffelen(SCHGIL00170P)	0.00	0.00
Gillian Schuffelen(SCHGIL00278P)	51.62	1,075,003.76
Income Tax Expense Available for Allocation		Amount

Total Income Tax Expense Allocation

Allocation to Members	Weighting%	Amount
Frank Schuffelen(SCHFRA00001A)	0.00	0.00
Frank Schuffelen(SCHFRA00002P)	0.00	0.00
Frank Schuffelen(SCHFRA00032P)	0.00	0.00
Frank Schuffelen(SCHFRA00118P)	0.00	0.00
Frank Schuffelen(SCHFRA00166P)	0.00	0.00
Frank Schuffelen(SCHFRA00274P)	48.38	0.00
Gillian Schuffelen(SCHGIL00001A)	0.00	0.00
Gillian Schuffelen(SCHGIL00002P)	0.00	0.00
Gillian Schuffelen(SCHGIL00035P)	0.00	0.00
Gillian Schuffelen(SCHGIL00122P)	0.00	0.00
Gillian Schuffelen(SCHGIL00170P)	0.00	0.00
Gillian Schuffelen(SCHGIL00278P)	51.62	0.00

0.00

Calculation of daily member weighted balances

Calculation of daily member weighted balances

Frank Schuffelen (SCHFRA00001A)

Member Balance

01/07/2021	50010	Opening Balance	0.00	0.00
01/07/2021	56100	Internal Transfers In	462,874.11	462,874.11
01/07/2021	56100	Internal Transfers In	262,017.69	262,017.69
01/07/2021	56100	Internal Transfers In	139,512.83	139,512.83
01/07/2021	56100	Internal Transfers In	142,991.77	142,991.77
01/07/2021	57100	Internal Transfers Out	(1,007,396.40)	(1,007,396.40)
		Total Amount (Weighted)		0.00

Frank Schuffelen (SCHFRA00002P)

Member Balance				
01/07/2021	50010	Opening Balance	462,874.11	462,874.11
01/07/2021	57100	Internal Transfers Out	(462,874.11)	(462,874.11)
		Total Amount (Weighted)		0.00

Frank Schuffelen (SCHFRA00032P)

Member Balance				
01/07/2021	50010	Opening Balance	262,017.69	262,017.69
01/07/2021	57100	Internal Transfers Out	(262,017.69)	(262,017.69)
		Total Amount (Weighted)		0.00

Frank Schuffelen (SCHFRA00118P)

Member Balance

		Total Amount (Weighted)		0.00
01/07/2021	57100	Internal Transfers Out	(139,512.83)	(139,512.83)
01/07/2021	50010	Opening Balance	139,512.83	139,512.83

Frank Schuffelen (SCHFRA00166P)

Member Balance				
01/07/2021	50010	Opening Balance	142,991.77	142,991.77
01/07/2021	57100	Internal Transfers Out	(142,991.77)	(142,991.77)
		Total Amount (Weighted)		0.00

Frank Schuffelen (SCHFRA00274P)

Member Balance				
01/07/2021	50010	Opening Balance	0.00	0.00
01/07/2021	56100	Internal Transfers In	1,007,396.40	1,007,396.40
		Total Amount (Weighted)		1,007,396.40

Gillian Schuffelen (SCHGIL00001A)

Member Balance				
01/07/2021	50010	Opening Balance	0.00	0.00
01/07/2021	56100	Internal Transfers In	552,659.13	552,659.13
01/07/2021	56100	Internal Transfers In	239,840.05	239,840.05

Calculation of daily member weighted balances

01/07/2021	56100	Internal Transfers In	139,512.81	139,512.81
01/07/2021	56100	Internal Transfers In	142,991.77	142,991.77
01/07/2021	57100	Internal Transfers Out	(1,075,003.76)	(1,075,003.76)
		Total Amount (Weighted)		0.00

Gillian Schuffelen (SCHGIL00002P)

		Total Amount (Weighted)		0.00
01/07/2021	57100	Internal Transfers Out	(552,659.13)	(552,659.13)
01/07/2021	50010	Opening Balance	552,659.13	552,659.13

Gillian Schuffelen (SCHGIL00035P)

Member Balance				
01/07/2021	50010	Opening Balance	239,840.05	239,840.05
01/07/2021	57100	Internal Transfers Out	(239,840.05)	(239,840.05)
		Total Amount (Weighted)		0.00

Gillian Schuffelen (SCHGIL00122P)

Member Balance				
01/07/2021	50010	Opening Balance	139,512.81	139,512.81
01/07/2021	57100	Internal Transfers Out	(139,512.81)	(139,512.81)
		Total Amount (Weighted)		0.00

Gillian Schuffelen (SCHGIL00170P)

Member Balance				
01/07/2021	50010	Opening Balance	142,991.77	142,991.77
01/07/2021	57100	Internal Transfers Out	(142,991.77)	(142,991.77)
		Total Amount (Weighted)		0.00

Gillian Schuffelen (SCHGIL00278P)

Member Balance				
01/07/2021	50010	Opening Balance	0.00	0.00
01/07/2021	56100	Internal Transfers In	1,075,003.76	1,075,003.76
		Total Amount (Weighted)		1,075,003.76

Calculation of Net Capital Gains

Capital gains from Unsegregated Pool	0.00
Capital gains from Unsegregated Pool - Collectables	0.00
Capital Gain Adjustment from prior segments	0.00
Realised Notional gains	0.00
Carried forward losses from prior years	0.00
Current year capital losses from Unsegregated Pool	0.00
Current year capital losses from Unsegregated Pool - Collectables	0.00

Capital Gain /(Losses carried forward)	0.00
CGT allocated in prior segments	0.00
Allocations of Net Capital Gains to Pools	
Capital Gain Proportion - Unsegregated Pool (0/0)=100.00%	0.00

Segment 2 from 02 July 2021 to 07 March 2022

Total Profit		Αποι
Income		(26,768.3
Less Expense	417.	
Total Profit		(27,185.3
Create Entries Summary		Amou
Fund Tax Rate		15.00
Total Profit		(27,185.3
Less Permanent Differences		(22,752.4
Less Timing Differences		0.
Less Exempt Pension Income		1,236.
Less Other Non Taxable Income		0.
Add SMSF Non Deductible Expenses		417.
Add Other Non Deductible Expenses		0.
Add Total Franking/Foreign/TFN/FRW Cre	edits	222.
Less Realised Accounting Capital Gains		(5,030.4
Less Accounting Trust Distributions		363.
Add Taxable Trust Distributions		363.
Less Tax Losses Deducted		0.
Taxable Income		0.
Income Tax on Taxable Income or Loss	i	0.
Member Weighted Balance Summary	Weighting%	Αποι
Frank Schuffelen(SCHFRA00001A)	0.00	0.
Frank Schuffelen(SCHFRA00274P)	48.38	1,007,267.
Gillian Schuffelen(SCHGIL00001A)	0.00	0.
Gillian Schuffelen(SCHGIL00278P)	51.62	1,074,866.
Profit/(Loss) Available for Allocation		(
Total Available Profit		(27,185.)
Franking Credits		222
TFN Credits		0.
FRW Credits Total		0.
		(26,963.
Allocation to Members	Weighting%	Amou
Frank Schuffelen(SCHFRA00001A)	0.00	0
Frank Schuffelen(SCHFRA00274P)	48.38	(13,044.7
	0.00 51.62	0. (13,918.3
Gillian Schuffelen(SCHGIL00001A)	01.02	(10,010.
Gillian Schuffelen(SCHGIL00278P)		·
Gillian Schuffelen(SCHGIL00278P) Accumulation Weighted Balance Summary	Weighting%	
Gillian Schuffelen(SCHGIL00278P) Accumulation Weighted Balance Summary Frank Schuffelen(SCHFRA00001A)	0.00	0.
Gillian Schuffelen(SCHGIL00278P) Accumulation Weighted Balance Summary		Αποι 0. 1,007,267. 0.

Income T	ax Expense A	vailable for Allocation			Amount
	Total Income	Tax Expense Allocatio	n		0.00
Alloc	ation to Memb	ers	Weighting%		Amount
	Frank Schuffe	elen(SCHFRA00001A)	0.00		0.00
	Frank Schuffe	elen(SCHFRA00274P)	48.38		0.00
	Gillian Schuff	elen(SCHGIL00001A)	0.00		0.00
	Gillian Schuff	elen(SCHGIL00278P)	51.62		0.00
Calculatio	on of daily me	nber weighted balances	5		
Frank Scl	huffelen (SCHI	RA00001A)			
Member E					
01/07/202	1 5001) Opening Balanc	e	0.0	0 0.00
		Total Amount (0.00
Frank Scl	huffelen (SCHI	FRA00274P)			
Member E	<u>Balance</u>				
01/07/202	1 5001	O Opening Balanc	e	1,007,267.5	3 1,007,267.53
		Total Amount (Weighted)		1,007,267.53
Gillian Sc	huffelen (SCH	GIL00001A)			
Member E	<u>Balance</u>				
01/07/202	1 5001	O Opening Balanc	e	0.0	
		Total Amount (Weighted)		0.00
Gillian Sc	huffelen (SCH	GII 00278P)			
Member E					
01/07/202		O Opening Balanc	e	1,074,866.2	5 1,074,866.25
		Total Amount (Weighted)		1,074,866.25
		-			
Calculatio	on of Net Capit	al Gains			
	Capital gains	from Unsegregated Pool			0.00
	Capital gains	from Unsegregated Pool	- Collectables		0.00
	Capital Gain A	Adjustment from prior seg	ments		0.00
	Realised Notic	onal gains			0.00
	Carried forwa	rd losses from prior years			0.00
	Current year of	apital losses from Unseg	regated Pool		0.00
	Current year o	apital losses from Unseg	regated Pool - Collectables		0.00
	Capital Gain	(Losses carried forwar	d)		0.00
	CGT allocate	d in prior segments			0.00
	Allocations of	f Net Capital Gains to F	Pools		
	Capital Gain F	Proportion - Unsegregate	d Pool (0/0)=100.00%		0.00

Final Segment 3 from 08 March 2022 to 30 June 2022

Total Profit		Amount		
Income	597,219.65			
Less Expense	2,644,233.25			
Total Profit	Total Profit			
Create Entries Summary		Amount		
Fund Tax Rate		15.00 %		
Total Profit		(2,047,013.60)		
Less Permanent Differences		(265,918.68)		
Less Timing Differences		0.00		
Less Exempt Pension Income		29,485.09		
Less Other Non Taxable Income		537,082.52		
Add SMSF Non Deductible Expenses		3,315.77		
Add Other Non Deductible Expenses		0.00		
Add Total Franking/Foreign/TFN/FRW Cre	dits	75.00		
Less Realised Accounting Capital Gains		(20,244.35)		
Less Accounting Trust Distributions		278,779.69		
Add Taxable Trust Distributions		24,807.10		
Add Benefits Paid/Transfers Out		2,578,000.00		
Less Tax Losses Deducted		0.00		
Taxable Income		0.00		
Income Tax on Taxable Income or Loss		0.00		
Member Weighted Balance Summary	Weighting%	Amount		
Member Weighted Balance Summary Frank Schuffelen(SCHFRA00001A)	Weighting% 0.00	Amount 0.00		
Frank Schuffelen(SCHFRA00001A)	0.00	0.00		
Frank Schuffelen(SCHFRA00001A) Frank Schuffelen(SCHFRA00274P)	0.00 37.37	0.00 899,970.40		
Frank Schuffelen(SCHFRA00001A) Frank Schuffelen(SCHFRA00274P) Frank Schuffelen(SCHFRA00279P)	0.00 37.37 11.35	0.00 899,970.40 273,329.56		
Frank Schuffelen(SCHFRA00001A) Frank Schuffelen(SCHFRA00274P) Frank Schuffelen(SCHFRA00279P) Gillian Schuffelen(SCHGIL00001A)	0.00 37.37 11.35 0.00	0.00 899,970.40 273,329.56 0.00		
Frank Schuffelen(SCHFRA00001A) Frank Schuffelen(SCHFRA00274P) Frank Schuffelen(SCHFRA00279P) Gillian Schuffelen(SCHGIL00001A) Gillian Schuffelen(SCHGIL00278P)	0.00 37.37 11.35 0.00 39.93	0.00 899,970.40 273,329.56 0.00 961,799.35		
Frank Schuffelen(SCHFRA00001A) Frank Schuffelen(SCHFRA00274P) Frank Schuffelen(SCHFRA00279P) Gillian Schuffelen(SCHGIL00001A) Gillian Schuffelen(SCHGIL00278P) Gillian Schuffelen(SCHGIL00283P)	0.00 37.37 11.35 0.00 39.93	0.00 899,970.40 273,329.56 0.00 961,799.35		
Frank Schuffelen(SCHFRA00001A) Frank Schuffelen(SCHFRA00274P) Frank Schuffelen(SCHFRA00279P) Gillian Schuffelen(SCHGIL00001A) Gillian Schuffelen(SCHGIL00278P) Gillian Schuffelen(SCHGIL00283P) Profit/(Loss) Available for Allocation	0.00 37.37 11.35 0.00 39.93	0.00 899,970.40 273,329.56 0.00 961,799.35 273,465.94		
Frank Schuffelen(SCHFRA00001A) Frank Schuffelen(SCHFRA00274P) Frank Schuffelen(SCHFRA00279P) Gillian Schuffelen(SCHGIL00001A) Gillian Schuffelen(SCHGIL00278P) Gillian Schuffelen(SCHGIL00283P) Profit/(Loss) Available for Allocation Total Available Profit	0.00 37.37 11.35 0.00 39.93	0.00 899,970.40 273,329.56 0.00 961,799.35 273,465.94 (6,096.12)		
Frank Schuffelen(SCHFRA00001A) Frank Schuffelen(SCHFRA00274P) Frank Schuffelen(SCHFRA00279P) Gillian Schuffelen(SCHGIL00001A) Gillian Schuffelen(SCHGIL00278P) Gillian Schuffelen(SCHGIL00283P) Profit/(Loss) Available for Allocation Total Available Profit Franking Credits	0.00 37.37 11.35 0.00 39.93	0.00 899,970.40 273,329.56 0.00 961,799.35 273,465.94 (6,096.12) 75.00		
Frank Schuffelen(SCHFRA00001A) Frank Schuffelen(SCHFRA00274P) Frank Schuffelen(SCHFRA00279P) Gillian Schuffelen(SCHGIL00001A) Gillian Schuffelen(SCHGIL00278P) Gillian Schuffelen(SCHGIL00283P) Profit/(Loss) Available for Allocation Total Available Profit Franking Credits TFN Credits	0.00 37.37 11.35 0.00 39.93	0.00 899,970.40 273,329.56 0.00 961,799.35 273,465.94 (6,096.12) 75.00 0.00		
Frank Schuffelen(SCHFRA00001A) Frank Schuffelen(SCHFRA00274P) Frank Schuffelen(SCHFRA00279P) Gillian Schuffelen(SCHGIL00001A) Gillian Schuffelen(SCHGIL00278P) Gillian Schuffelen(SCHGIL00283P) Profit/(Loss) Available for Allocation Total Available Profit Franking Credits TFN Credits FRW Credits	0.00 37.37 11.35 0.00 39.93	0.00 899,970.40 273,329.56 0.00 961,799.35 273,465.94 (6,096.12) 75.00 0.00 0.00		
Frank Schuffelen(SCHFRA00001A) Frank Schuffelen(SCHFRA00274P) Frank Schuffelen(SCHFRA00279P) Gillian Schuffelen(SCHGIL00001A) Gillian Schuffelen(SCHGIL00283P) Gillian Schuffelen(SCHGIL00283P) Profit/(Loss) Available for Allocation Total Available Profit Franking Credits TFN Credits FRW Credits Total	0.00 37.37 11.35 0.00 39.93 11.35	0.00 899,970.40 273,329.56 0.00 961,799.35 273,465.94 (6,096.12) 75.00 0.00 0.00 (6,021.12)		
Frank Schuffelen(SCHFRA00001A) Frank Schuffelen(SCHFRA00274P) Frank Schuffelen(SCHFRA00279P) Gillian Schuffelen(SCHGIL00001A) Gillian Schuffelen(SCHGIL000278P) Gillian Schuffelen(SCHGIL00283P) Profit/(Loss) Available for Allocation Total Available Profit Franking Credits TFN Credits FRW Credits Total	0.00 37.37 11.35 0.00 39.93 11.35 Weighting%	0.00 899,970.40 273,329.56 0.00 961,799.35 273,465.94 (6,096.12) 75.00 0.00 0.00 (6,021.12) Amount		
Frank Schuffelen(SCHFRA00001A) Frank Schuffelen(SCHFRA00274P) Frank Schuffelen(SCHFRA00279P) Gillian Schuffelen(SCHGIL00001A) Gillian Schuffelen(SCHGIL00278P) Gillian Schuffelen(SCHGIL00278P) Gillian Schuffelen(SCHGIL00283P) Profit/(Loss) Available for Allocation Total Available Profit Franking Credits TFN Credits FRW Credits Total Allocation to Members Frank Schuffelen(SCHFRA00001A)	0.00 37.37 11.35 0.00 39.93 11.35 11.35 Weighting% 0.00	0.00 899,970.40 273,329.56 0.00 961,799.35 273,465.94 (6,096.12) 75.00 0.00 0.00 (6,021.12) Amount 0.00		
Frank Schuffelen(SCHFRA00001A) Frank Schuffelen(SCHFRA00274P) Frank Schuffelen(SCHFRA00279P) Gillian Schuffelen(SCHGIL00001A) Gillian Schuffelen(SCHGIL00278P) Gillian Schuffelen(SCHGIL00283P) Profit/(Loss) Available for Allocation Total Available Profit Franking Credits TFN Credits FRW Credits Total	0.00 37.37 11.35 0.00 39.93 11.35 Weighting% 0.00 37.37	0.00 899,970.40 273,329.56 0.00 961,799.35 273,465.94 (6,096.12) 75.00 0.00 0.00 (6,021.12) Amount 0.00 (2,250.09)		
Frank Schuffelen(SCHFRA00001A) Frank Schuffelen(SCHFRA00274P) Frank Schuffelen(SCHFRA00279P) Gillian Schuffelen(SCHGIL00001A) Gillian Schuffelen(SCHGIL00278P) Gillian Schuffelen(SCHGIL00283P) Billian Schuffelen(SCHGIL00283P) Gillian Schuffelen(SCHFRA00014A) Frank Schuffelen(SCHFRA00274P) Frank Schuffelen(SCHFRA00274P) Frank Schuffelen(SCHFRA00274P)	0.00 37.37 11.35 0.00 39.93 11.35 Weighting% 0.00 37.37 11.35	0.00 899,970.40 273,329.56 0.00 961,799.35 273,465.94 (6,096.12) 75.00 0.00 0.00 (6,021.12) Amount 0.00 (2,250.09) (683.40)		

Accumulation Weighted Balance Summary	Weighting%	Amount
Frank Schuffelen(SCHFRA00001A)	0.00	0.00
Frank Schuffelen(SCHFRA00274P)	37.37	899,970.40
Frank Schuffelen(SCHFRA00279P)	11.35	273,329.56
Gillian Schuffelen(SCHGIL00001A)	0.00	0.00
Gillian Schuffelen(SCHGIL00278P)	39.93	961,799.35
Gillian Schuffelen(SCHGIL00283P)	11.35	273,465.94
Income Tax Expense Available for Allocation		Amount
Income Tax Expense Available for Allocation Total Income Tax Expense Allocation		Amount 0.00
	Weighting%	
Total Income Tax Expense Allocation	Weighting% 0.00	0.00
Total Income Tax Expense Allocation Allocation to Members		0.00 Amount

0.00

39.93

11.35

0.00

0.00

0.00

Calculation of daily member weighted balances

Gillian Schuffelen(SCHGIL00001A)

Gillian Schuffelen(SCHGIL00278P)

Gillian Schuffelen(SCHGIL00283P)

Frank Schuffelen (SCHFRA00001A)

Member Balance				
01/07/2021	50010	Opening Balance	0.00	0.00
08/03/2022	52420	Contributions	300,000.00	300,000.00
08/03/2022	57100	Internal Transfers Out	(300,000.00)	(300,000.00)
		Total Amount (Weighted)		0.00

Frank Schuffelen (SCHFRA00274P)

Member Balance				
01/07/2021	50010	Opening Balance	994,222.75	994,222.75
21/05/2022	54160	Pensions Paid	(30,220.00)	(10,774.09)
21/06/2022	54500	Benefits Paid/Transfers Out	(960,000.00)	(83,478.26)
		Total Amount (Weighted)		899,970.40

Frank Schuffelen (SCHFRA00279P)

		Total Amount (Weighted)		273,329.56
21/06/2022	54500	Benefits Paid/Transfers Out	(294,000.00)	(25,565.22)
21/05/2022	54160	Pensions Paid	(3,100.00)	(1,105.22)
08/03/2022	56100	Internal Transfers In	300,000.00	300,000.00
01/07/2021	50010	Opening Balance	0.00	0.00
Member Balance	<u>ce</u>			

Gillian Schuffelen (SCHGIL00001A)

Member Balance			
01/07/2021 50010	Opening Balance	0.00	0.00
08/03/2022 52420	Contributions	300,000.00	300,000.00
08/03/2022 57100	Internal Transfers Out	(300,000.00)	(300,000.00)

Total Amount (Weighted)

Gillian Schuffelen (SCHGIL00278P)

Member Balance

01/07/2021	50010	Opening Balance	1,060,947.87	1,060,947.87
21/05/2022	54160	Pensions Paid	(26,880.00)	(9,583.30)
21/06/2022	54500	Benefits Paid/Transfers Out	(1,030,000.00)	(89,565.22)
		Total Amount (Weighted)		961,799.35

Gillian Schuffelen (SCHGIL00283P)

Member Balance	2			
01/07/2021	50010	Opening Balance	0.00	0.00
08/03/2022	56100	Internal Transfers In	300,000.00	300,000.00
21/05/2022	54160	Pensions Paid	(2,717.48)	(968.84)
21/06/2022	54500	Benefits Paid/Transfers Out	(294,000.00)	(25,565.22)
		Total Amount (Weighted)		273,465.94

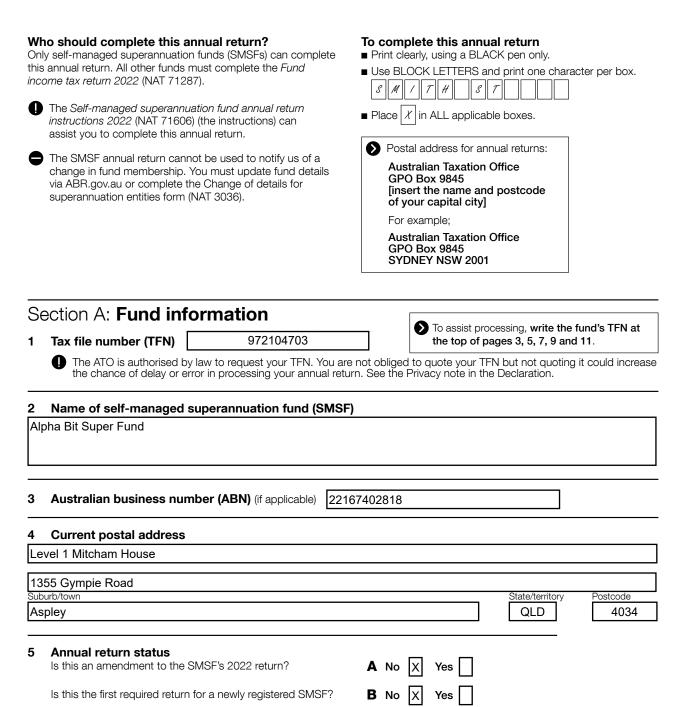
Calculation of Net Capital Gains

	Capital gains from Unsegregated Pool	0.00	
	Capital gains from Unsegregated Pool - Collectables	0.00	
	Capital Gain Adjustment from prior segments	0.00	
	Realised Notional gains	0.00	
	Carried forward losses from prior years	0.00	
	Current year capital losses from Unsegregated Pool	0.00	
	Current year capital losses from Unsegregated Pool - Collectables	0.00	
	Total CGT Discount Applied	0.00	
	Capital Gain /(Losses carried forward)	0.00	
	CGT allocated in prior segments	0.00	
	Allocations of Net Capital Gains to Pools		
	Capital Gain Proportion - Unsegregated Pool (0/0)=100.00%	0.00	
Foreign Tax Offset Calculations			

Segment 01 July 2021 to 01 July 2021	
Claimable FTO - Deemed Segregation	0.00
Claimable FTO	0.00
Segment 02 July 2021 to 07 March 2022	
Claimable FTO - Deemed Segregation	0.00
Claimable FTO	0.00
Segment 08 March 2022 to 30 June 2022	
Claimable FTO - Deemed Segregation	0.00
Claimable FTO	0.00

Total Claimable Foreign Credits for the Year	
Foreign Tax Offset (Label C1)	0.00
Applied/Claimed FTO	0.00
Allocations of Foreign Tax Offset to Members	
Frank Schuffelen(SCHFRA00001A) - 0.00 %	0.00
Frank Schuffelen(SCHFRA00274P) - 100.00 %	0.00
Frank Schuffelen(SCHFRA00279P) - 0.00 %	0.00
Gillian Schuffelen(SCHGIL00001A) - 0.00 %	0.00
Gillian Schuffelen(SCHGIL00278P) - 0.00 %	0.00
Gillian Schuffelen(SCHGIL00283P) - 0.00 %	0.00
Total Foreign Tax Offset Allocated to Members	0.00

Self-managed superannuation **2022** fund annual return



Tax File Number 972104703

6 SMSF auditor

Auditor's name	
Title: Mr X Mrs Miss Ms	Other
Family name	
Boys	
First given name	Other given names
Anthony	
SMSF Auditor Number	Auditor's phone number
100014140	0410712708
Postal address	
Po Box 3376	
F	
Suburb/town	State/territory Postcode
Rundle Mall	SA 5000
Date audit was completed A	Month Year
Was Part A of the audit report qualifie	ed? B No X Yes
Was Part B of the audit report qualifie	ed? C No X Yes
If Part B of the audit report was qualified have the reported issues been rectified	

7 Electronic funds transfer (EFT)

We need your self-managed super fund's financial institution details to pay any super payments and tax refunds owing to you.

A Fund's financial institution account details

This account is used for super contributions and rollovers. Do not provide a tax agent account here.

Fund BSB number	814282	Fund account number	51092144
Fund account name			
Alpha Bit Super Fu	Ind		

I would like my tax refunds made to this account. \mathbf{X} Go to C.

B Financial institution account details for tax refunds

This account is used for tax refunds. You can provide a tax agent account here.

BSB number Account name

Account number

C Electronic service address alias

Provide the electronic service address alias (ESA) issued by your SMSF messaging provider. (For example, SMSFdataESAAlias). See instructions for more information.

BGLSF360

				Тах	File Number 97	210470	3
8	Status of SMSF	Australian superannuation fund	A No	Yes X	Fund benefit str	ucture	B A Code
		e fund trust deed allow acceptance of /ernment's Super Co-contribution and Low Income Super Amounts?	C No	Yes X			
9	Was the fund wo	ound up during the income year	?				
	No X Yes)	If yes, provide the date on / which the fund was wound up /	Month	Year	Have all tax lodgme and payme obligations been me	ent No L	Yes
10	Exempt current	pension income					
	Did the fund pay ret	irement phase superannuation income	stream benefi	ts to one or	more members in the	e income y	year?
		exemption for current pension income, ot current pension income at Label A .	you must pay	/ at least the	minimum benefit pay	/ment unc	der the law.
	No D Go to Sec	tion B: Income.					
	Yes X Exempt cu	urrent pension income amount A\$	31	,060			
	Which me	thod did you use to calculate your exer	mpt current pe	ension incom	le?		
		Segregated assets method $\mathbf{B}[X]$					
		Unsegregated assets method C	Was an actu	arial certifica	te obtained? D Y	es 🗌	
	Did the fund have a	ny other income that was assessable?					
	E Yes Go to	Section B: Income.					
	No X Go to	sing 'No' means that you do not have a Section C: Deductions and non-deduc	ny assessable tible expenses	e income, inc s. (Do not co	luding no-TFN quote mplete Section B: In	d contribu come.)	utions.
		tled to claim any tax offsets, you can lis on D: Income tax calculation statement					

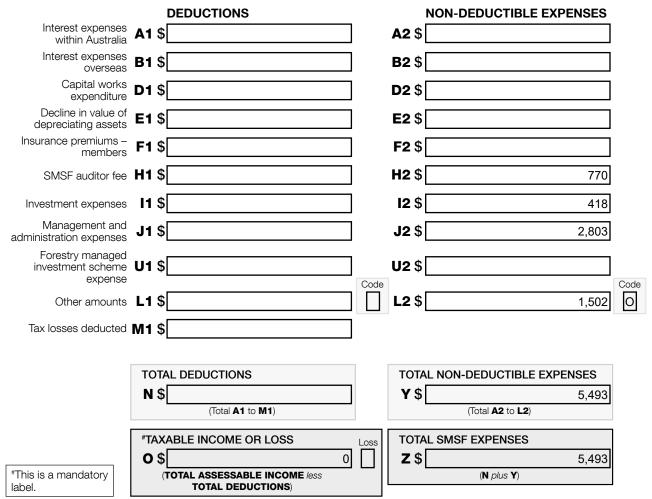
	Section B: Inco	ome			
•	the retirement phase for the	entire year, there was	no other incom	e that w	were supporting superannuation income streams in vas assessable, and you have not realised a deferred ese at Section D: Income tax calculation statement.
11	Income Did you have a capi (CGT) event durin		Yes)	\$10,000 2017 ar	tal capital loss or total capital gain is greater than O or you elected to use the transitional CGT relief in nd the deferred notional gain has been realised, te and attach a <i>Capital gains tax (CGT) schedule 2022.</i>
		or rollover? M No	Yes	Code	
		١	Net capital gain	A \$[
	Gross rei	nt and other leasing and	d hiring income	в\$[
			Gross interest	c \$[
		Forestry manag s	ged investment cheme income	X \$[
	Gross foreign inc	ome		_	Loss
C	01 \$	Net	foreign income	D \$[
	Australian franking	credits from a New Zea	aland company	E\$[Number
			Transfers from foreign funds	F \$[
_		Â	ayments where BN not quoted	н\$[· ·
	Calculation of assessable Assessable employer c	contributions Gro	oss distribution m partnerships	I\$[
F	81 \$		anked dividend	J \$[
Ľ	lus Assessable personal co		amount anked dividend	· L	
	82 \$		amount	K \$[
	/us #*No-TFN-quoted cor	tributions *Div	vidend franking credit	L\$[
	(an amount must be include	ed even if it is zero)	*Gross trust	м \$[Code
le	ss Transfer of liability to life		distributions	ΨΨ	
	company or PS		Assessable contributions	R \$[
			(R1 plus R2 plus R3 less R6)	ן אים	
Γ	Calculation of non-arm's le	0			Code
	let non-arm's length private cc	mpany dividends	*Other income	S \$[
	ען אן us *Net non-arm's length trus		essable income	— + [
Ľ	12 \$	due	to changed tax status of fund	т \$[
	μs *Net other non-arm's ler		Net non-arm's		
Ľ	J3 \$	(subjec	ength income t to 45% tax rate) plus U2 plus U3	U \$[
	#This is a many but				Loss
	[#] This is a mandatory label.		OSS INCOME of labels A to U)	w \$[
	*If an amount is entered at this label,	Exempt current p	ension income	Y \$[
	check the instructions to ensure the correct	TOTAL ASSESS			
	tax treatment has been applied.	INCOME (W	less ¥) ♥ ⊅ [

Page 4

Section C: Deductions and non-deductible expenses

12 Deductions and non-deductible expenses

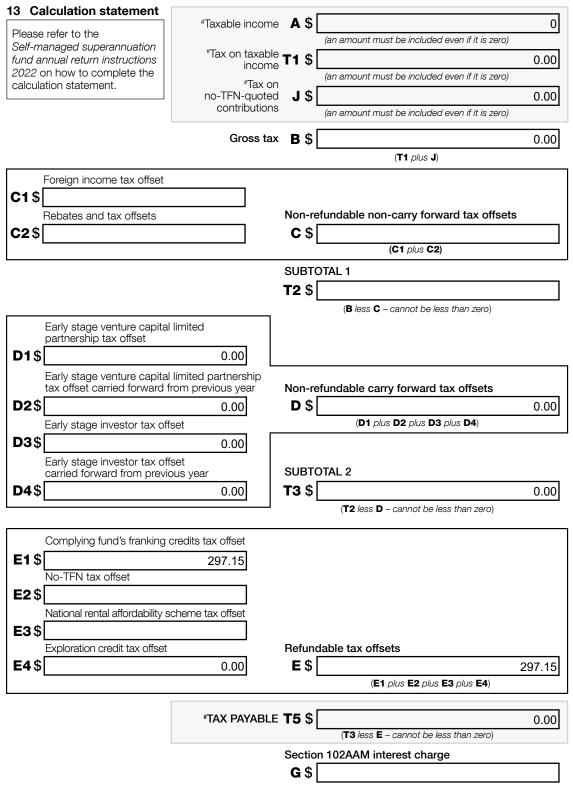
Under 'Deductions' list all expenses and allowances you are entitled to claim a deduction for. Under 'Non-deductible expenses', list all other expenses or normally allowable deductions that you cannot claim as a deduction (for example, all expenses related to exempt current pension income should be recorded in the 'Non-deductible expenses' column).



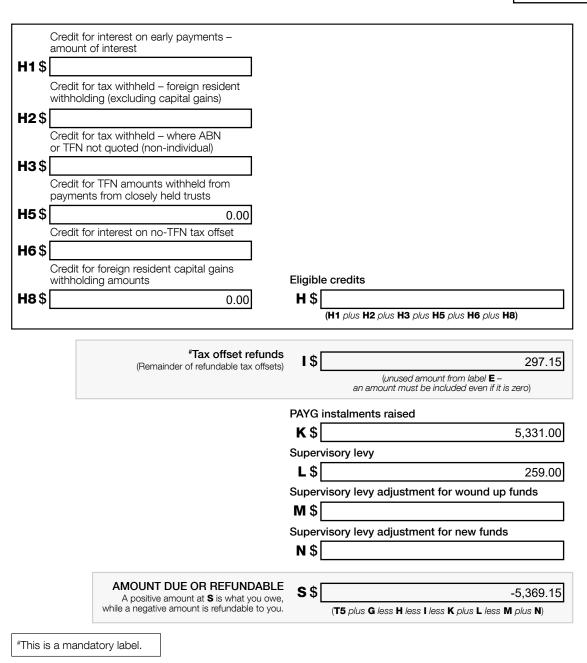
Section D: Income tax calculation statement

#Important:

Section B label R3, Section C label O and Section D labels A,T1, J, T5 and I are mandatory. If you leave these labels blank, you will have specified a zero amount.



Tax File Number 972104703




Section E: Losses

14 Losses

If total loss is greater than \$100,000, complete and attach a Losses schedule 2022. Tax losses carried forward to later income years

Net capital losses carried forward to later income years



MEMBER 1						
Fitle: Mr X Mrs	Miss Ms Other					
amily name						
Schuffelen						
First given name	Other	r given name	es			
Frank	Her	rbert				
Member's TFN				Day	Month	Year
See the Privacy note in	the Declaration. 324732134		Date of b	irth	14/09/1945	
Contributions	OPENING ACCOUNT BALANCE	\$		1,007,39	3 40	
		*		1,001,00		
Refer to instruction	ons for completing these labels.		oceeds from primary r	-		
•		Н\$_		300,00	0.00	
Employer cont				Month	Year	
			eceipt date 08 /	03 /	2022	
ABN of princip			ssessable foreign supe	rannuation fui	id amount	
Personal contr	ributiono	I \$				
B \$			on-assessable foreign	superannuati	on fund amount	
		J\$				
CGT smail bus	siness retirement exemption		ansfer from reserve: as	ssessable am	ount	
		К\$_				
D \$	siness 15-year exemption amount		ansfer from reserve: no	on-assessabl	e amount	
		L \$				
Personal injury	/ election		ontributions from non- Id previously non-com		ıds	
	hild contributions	Т \$		10.7.1.9.10.1010		
F \$	hild contributions		ny other contributions]	
	rty contributions	(in	cluding Super Co-cor Id Low Income Super	tributions		
G \$	rty contributions	M \$	iu Low income Super	Amounts		
αψ]	
	TOTAL CONTRIBUTIONS	N \$		300,00	2.00	
		ΠΨL	(Sum of labels A to		5.00	
		AII	located earnings or los	Ses		
Other transactions		o \$		16,10		
		· 🖵	ward rollovers and trar			
Accumulation	phase account balance	P \$		131613		
S1 \$	0.00	· 🖵	it word rollovers and tr	anafara		
Retirement ph	ase account balance	Q \$	utward rollovers and tr			
– Non CDBIS				1,254,00		
S2 \$	3,969.26		imp Sum payments			
	ase account balance	кт⊅_				
- CDBIS			come stream payment	S	Code	
S3 \$	0.00	R2 \$		33,32	D.00 M	
	L					
0 TRIS Count	CLOSING ACCOUNT BALANCE	S \$		3,96	9.26	
- CDBIS	ase account balance 0.00	R1 \$	imp Sum payments come stream payment (S1 plus S2 plus s	33,32	0.00 M	

Section F: Member information

OFFICIAL: Sensitive (when completed)

Y\$

Accumulation phase value X1 \$

Outstanding limited recourse borrowing arrangement amount

Retirement phase value X2 \$

Tax File Number 972104703 **MEMBER 2** Mrs X Miss Ms Other Title: Mr Family name Schuffelen First given name Other given names Gillian Mary Day Month Year Member's TFN See the Privacy note in the Declaration. 325667567 Date of birth 04/02/1949 Contributions OPENING ACCOUNT BALANCE \$ 1,075,003.76 Proceeds from primary residence disposal Refer to instructions for completing these labels. **H**\$ 300.000.00 Employer contributions Dav Month Yea **A** \$ H1 Receipt date 80 03 2022 ABN of principal employer Assessable foreign superannuation fund amount A1 1\$ Personal contributions Non-assessable foreign superannuation fund amount В\$ **J**\$ CGT small business retirement exemption Transfer from reserve: assessable amount **C** \$ **K**\$ CGT small business 15-year exemption amount Transfer from reserve: non-assessable amount **D** \$ L \$ Personal injury election Contributions from non-complying funds and previously non-complying funds **E** \$ Т\$ Spouse and child contributions Any other contributions **F** \$ (including Super Co-contributions Other third party contributions and Low Income Super Amounts) **G** \$ **M** \$ TOTAL CONTRIBUTIONS 300,000.00 N \$ (Sum of labels A to M) Allocated earnings or losses Loss Other transactions **O**\$ 17,143.52 L Inward rollovers and transfers Accumulation phase account balance Р\$ **S1** \$ 0.00 Outward rollovers and transfers Retirement phase account balance **Q** \$ 1,324,000.00 - Non CDBIS Lump Sum payments Code **S2** \$ 4,262.76 **R1**\$ Retirement phase account balance CDBIS Income stream payments Code **S3**\$ 0.00 **R2** \$ 29,597.48 M 0 TRIS Count CLOSING ACCOUNT BALANCE **S** \$ 4,262.76 (S1 plus S2 plus S3) Accumulation phase value X1 \$ Retirement phase value X2 \$ Outstanding limited recourse **Y** \$ borrowing arrangement amount

a	ASSETS Australian managed investments	Listed trusts	A \$	
	Ū	Unlisted trusts	B \$	
		Insurance policy		
	(Other managed investments	D \$	
b	Australian direct investments	Cash and term deposits	E \$	2,415
	Limited recourse borrowing arrangemen	Debt securities	F \$	
	Australian residential real property	Loans	G \$	
	Australian non-residential real property	Listed shares		
	J2 \$		- +	
	Overseas real property	Unlisted shares	I\$	
	J3 \$	Limited recourse borrowing arrangements	J \$	
	Australian shares	Non-residential		
	Overseas shares	real property	κ.φ	
	J5 \$	Residential real property	L \$	
	Other	Collectables and personal use assets	М\$	
	J6 \$	Other assets		5,817
	Property count J7			
;	Other investments	Crypto-Currency	N \$	
ł	Overseas direct investments	Overseas shares	Р\$	
	Overseas	non-residential real property	Q \$	
	Overs	eas residential real property	R \$	
	Over	S \$		
		т \$		
		AND OVERSEAS ASSETS abels A to T)	U \$	8,232

				т	ax File Number	972104703	
15f	Limited recourse borrowing arrangements If the fund had an LRBA were the LRBA borrowings from a licensed financial institution? Did the members or related parties of the fund use personal guarantees or other security for the LRBA?	A No Yes B No Yes					
16	LIABILITIES						
	Borrowings for limited recourse borrowing arrangements						
	V1 \$						
	Permissible temporary borrowings						
	V2 \$						
	Other borrowings						
	V3 \$	Borrowings	V	\$			
	Total member clos (total of all CLOSING ACCOUNT BALANCEs fro	ing account balances om Sections F and G)	w	\$		8,232	
		Reserve accounts	Χ	\$			
		Other liabilities	Y	\$			
		TOTAL LIABILITIES	Z	\$		8,232	

Section I: Taxation of financial arrangements 17 Taxation of financial arrangements (TOFA) Total TOFA gains H \$ Total TOFA losses I \$ Section J: Other information Family trust election status If the trust or fund has made, or is making, a family trust election, write the four-digit income year

Family trust election status		
	making, a family trust election, write the four-digit income year lection (for example, for the 2021–22 income year, write 2022).	A
If revoking or varying and complete ar	a family trust election, print R for revoke or print V for variation, and attach the <i>Family trust election, revocation or variation 2022.</i>	в
Interposed entity election status		
or fund is making one	ting election, write the earliest income year specified. If the trust or more elections this year, write the earliest income year being <i>Interposed entity election or revocation 2022</i> for each election.	c
	If revoking an interposed entity election, print R , and complete and attach the <i>Interposed entity election or revocation 2022</i> .	D 🗌

Section K: Declarations



Penalties may be imposed for false or misleading information in addition to penalties relating to any tax shortfalls.

Important

Before making this declaration check to ensure that all income has been disclosed and the annual return, all attached schedules and any additional documents are true and correct in every detail. If you leave labels blank, you will have specified a zero amount or the label was not applicable to you. If you are in doubt about any aspect of the annual return, place all the facts before the ATO.

Privacy

The ATO is authorised by the *Taxation Administration Act 1953* to request the provision of tax file numbers (TFNs). We will use the TFN to identify the entity in our records. It is not an offence not to provide the TFN. However if you do not provide the TFN, the processing of this form may be delayed.

Taxation law authorises the ATO to collect information and disclose it to other government agencies. For information about your privacy go to **ato.gov.au/privacy**

TRUSTEE'S OR DIRECTOR'S DECLARATION:

I declare that, the current trustees and directors have authorised this annual return and it is documented as such in the SMSF's records. I have received a copy of the audit report and are aware of any matters raised therein. The information on this annual return, including any attached schedules and additional documentation is true and correct.

/	Authorised	trustee's,	director's	s or public	officer's	signature
I						

		Day Month Year
Preferred trustee or director contact details:		
Title: Mr X Mrs Miss Ms Other		
Family name		
Schuffelen		
First given name	Other given names	
Frank	Herbert	
Phone number 0732845655 Email address		
frank@unipay.com.au		
Non-individual trustee name (if applicable)		
ABN of non-individual trustee	nd complete this annual return	Hrs
The Commissioner of Taxation, as Registrar of the A provide on this annual return to maintain the integrit		
TAX AGENT'S DECLARATION: I declare that the <i>Self-managed superannuation fund a</i> provided by the trustees, that the trustees have given r correct, and that the trustees have authorised me to lo	ne a declaration stating that the info	ed in accordance with information prmation provided to me is true and
Tax agent's signature		
		Day Month Year
Tax agent's contact details		
Title: Mr X Mrs Miss Ms Other		
Greco		
First given name	Other given names	
Sam		
Tax agent's practice		
Sam Greco & Co		
Tax agent's phone number R	eference number	Tax agent number
	LPH0006	74856004

100017996BP

2022

Losses schedule

Companies and trusts that do not join consolidated groups should complete and attach this schedule to their 2022 tax return. Superannuation funds should complete and attach this schedule to their 2022 tax return. Print neatly in BLOCK LETTERS with a black or blue ballpoint pen only. Print one letter or number in each box. Do not use correction fluid or tape. Place χ in all applicable boxes. Refer to *Losses schedule instructions 2022*, available on our website **ato.gov.au** for instructions on how to complete this schedule. Tax file number (TFN) <u>972104703</u> Name of entity Alpha Bit Super Fund

Australian business number

22167402818

Part A - Losses carried forward to the 2022-23 income year - excludes film losses

1	Tax losses carried forward to later income years			
	Year of loss	6		
	@21-23	2 E	3 [
	2020–G		;[
	2019–20) [
	2018–19		=[
	2017–11	3	=[
	2016–17 and earlie income years) (
	Tota	l	ן [
	Transfer the amount at U to the Tax losses carrie	d for	wa	rd to later income years label on your tax return.

2 Net capital losses carried forward to later income years

Year of loss	
2021–22	н
2020–21	I
2019–20	J
2018–19	К
2017–18	L
2016–17 and earlier income years	Μ
Total	v
Transfer the amount at V to the Net capital losses carried for	prward to later income years label on your tax return

...

Tax File Number 972104703

Part B – Ownership and business continuity test – company and listed widely held trust only

Complete item **3** of **Part B** if a loss is being carried forward to later income years and the business continuity test has to be satis ied in relation to that loss.

Do not complete items **1** or **2** of **Part B** if, in the 2021–22 income year, no loss has been claimed as a deduction, applied against a net capital gain or, in the case of companies, losses have not been transferred in or out.

1 Whether continuity of majority ownership test passed Note: If the entity has deducted, applied,

transferred in or transferred out (as applicable) in the 2021–22 income year a loss incurred in any of the listed years, print **X** in the **Yes** or **No** box to indicate whether the entity has satis ied the continuity of majority ownership test in respect of that loss.

- 2 Amount of losses deducted/applied for which the continuity of majority ownership test is not passed but the business continuity test is satisfied excludes film losses
 - Tax losses **G**

Tax losses

2016-17 and earlier

income vears

Year of loss

2021–22 🗛

2020–21 **B**

2019–20 **C**

2018–19 **D**

2017–18 **E**

F

- 3 Losses carried forward for which the business continuity test must be satisfied before they can be deducted/ applied in later years - excludes film losses
 - Net capital losses
-
- Is the company required to calculate its taxable income or tax loss for the year under Subdivision 165-B or its net capital gain or net capital loss for the year under Subdivision 165-CB of the *Income Tax Assessment Act*

4 Do current year loss provisions apply?

1997 (IŤAA 1997)?

Part C - Unrealised losses - company only

Note: These questions relate to the operation of Subdivision 165-CC of ITAA 199	17.
Has a changeover time occurred in relation to the company after 1.00pm by legal time in the Australian Capital Territory on 11 November 1999?	
If you printed X in the No box at L , do not complete M , N or O .	
At the changeover time did the company satisfy the maximum net asset value test under section 152-15 of ITAA 1997?	M Yes No
If you printed ${\bf X}$ in the No box at M, has the company determined it had an unrealised net loss at the changeover time?	
If you printed X in the Yes box at N , what was the amount of unrealised net loss calculated under section 165-115E of ITAA 1997?	0

	Тах	File Number 972104703
Part D – Life insurance companies		
Complying superannuation class tax losses carried forward to later income years	Р[
Complying superannuation net capital losses carried forward to later income years	Q[
Part E – Controlled foreign company losses		
Current year CFC losses	м	
CFC losses deducted	N [
CFC losses carried forward	o [
Part F – Tax losses reconciliation statement		
Balance of tax losses brought forward from the prior income year	A [
ADD Uplift of tax losses of designated infrastructure project entities	в[
SUBTRACT Net forgiven amount of debt	c [
ADD Tax loss incurred (if any) during current year	D	
ADD Tax loss amount from conversion of excess franking offsets	E	
SUBTRACT Net exempt income	F	
SUBTRACT Tax losses forgone	G	
SUBTRACT Tax losses deducted	н[
SUBTRACT Tax losses transferred out under Subdivision 170-A (only for transfers involving a foreign bank branch or a PE of a foreign financial entity)	ן י	
Total tax losses carried forward to later income years	J [
Transfer the amount at J to the Tax losses carried for	ward	to later income years label on your tax return.

Tax File Number	972104703
If the schedule is not lodged with the income tax return you are required to sign and date the sched	dule.

Important

Before making this declaration check to ensure that all the information required has been provided on this form and any attachments to this form, and that the information provided is true and correct in every detail. If you are in doubt about any aspect of the tax return, place all the facts before the ATO. The income tax law imposes heavy penalties for false or misleading statements.

Privacy

Taxation law authorises the ATO to collect information and disclose it to other government agencies. This includes personal information of the person authorised to sign the declaration. For information about your privacy go to **ato.gov.au/privacy**

Taxpayer's declaration

I declare that the information on this form is true and correct.

Signature

Frank Herbert Schuffelen	0732845655				
Contact person	Daytime contact nu	mber (ind	clude ar	ea cod	le)
	Date	/		/	
		Day	Month		Year

Balance	Credit	Debit	Units	Description	Transaction Date
				eceived (23800)	Distributions Re
				Trust (ALPHAUNITTRUST)	Alpha Bit Unit
278,779.69 C	278,779.69			TAKING UP DIST AND SALE OF UNITS FROM ALPHA BIT UNIT TRUST	06/05/2022
278,779.69 C	278,779.69				
				ersified High Growth Index Etf (VDHG.AX)	Vanguard Dive
340.72 C	340.72			DIV REINVESTMENT	01/07/2021
634.84 C	294.12			DIST PAID	16/07/2021
704.31 C	69.47			DIST PAID	19/10/2021
704.31 C	704.31			-	
					Dividends Rece
				h Bank Of Australia. (CBA.AX)	Commonwealt
182.00 C	182.00			DIV PAID	29/09/2021
357.00 C	175.00			DIVIDEND PAID BUT NOT RECEIVED	30/03/2022
357.00 C	357.00			-	
					IGO Limited (I
200.00 C	200.00			DIV PAID IGO	08/09/2021
200.00 C	200.00			-	
				lid-cap Etf (IJH.AX)	Ishares S&p N
26.34 C	26.34			DIV PAID	05/01/2022
50.57 C	24.23			DIV PAID	13/04/2022
50.57 C	50.57			-	
				100 Etf (IOO.AX)	Ishares Globa
55.76 C	55.76			DIV PAID	05/01/2022
55.76 C	55.76			-	
				00 Etf (IVV.AX2)	Ishares S&p 5
26.56 C	26.56			DIV PAID	05/01/2022
51.27 C	24.71			DIV PAID	13/04/2022
51.27 C	51.27				
				Irces Limited (MIN.AX)	Mineral Resou
122.50 C	122.50			DIV PAID	27/09/2021
122.50 C	122.50			_	
				<u>Etf Trust (SPY.AX)</u>	<u>Spdr S&p 500</u>
23.94 C	23.94			DIV PAID	14/02/2022
43.99 C	20.05			DIV PAID	12/05/2022
43.99 C	43.99				
				Total Market Shares Index Etf (VTS.AX1)	Vanguard Us
24.89 C	24.89			entries 23/06/2022 to 30/06/2022 from bank	23/06/2022
45.02 C	20.13			statement entries 23/06/2022 to 30/06/2022 from bank statement	23/06/2022
45.02 C	45.02				
				al Limited (WTC.AX)	Wisetech Glob
13.86 C	13.86			DIV PAID BUT NOT YET RECEIVED	08/10/2021
13.86 C	13.86			-	

Transaction Date	Description	Units	Debit	Credit	Balance \$
Contributions (2	24200)				
(Contributions	s) Schuffelen, Frank - Accumulation (SCHFRA00001A)				
08/03/2022				300,000.00	300,000.00 CR
				300,000.00	300,000.00 CR
(Contributions	s) Schuffelen, Gillian - Accumulation (SCHGIL00001A)				
08/03/2022				300,000.00	300,000.00 CR
				300,000.00	300,000.00 CR
Changes in Mar	ket Values of Investments (24700)				
Changes in M	larket Values of Investments (24700)				
01/07/2021	Revaluation - 01/07/2021 @ \$22.900000		106.50		106.50 DR
	(System Price) - 150.000000 Units on hand (REH.AX)				
01/07/2021	Revaluation - 01/07/2021 @ \$0.460000 (System Price) - 1,600.000000 Units on hand (MZZ.AX)			16.00	90.50 DR
01/07/2021	Revaluation - 01/07/2021 @ \$3.690000 (System Price) - 4,000.000000 Units on hand			80.00	10.50 DR
01/07/2021	(RAC.AX) Revaluation - 01/07/2021 @ \$53.360000 (System Price) - 70.000000 Units on hand		25.90		36.40 DR
01/07/2021	(MIN.AX) Revaluation - 01/07/2021 @ \$8.980000 (System Price) - 100.000000 Units on hand		13.00		49.40 DR
01/07/2021	(BOQ.AX) Revaluation - 01/07/2021 @ \$3.700000 (System Price) - 4,000.000000 Units on hand			200.00	150.60 CR
01/07/2021	(DSK.AX) Revaluation - 01/07/2021 @ \$98.700000 (System Price) - 91.000000 Units on hand		106.47		44.13 CR
01/07/2021	(CBA.AX) Revaluation - 01/07/2021 @ \$0.090000 (System Price) - 8,000.000000 Units on hand (HMX.AX)		16.00		28.13 CR
01/07/2021	(INIXCA) Revaluation - 01/07/2021 @ \$25.650000 (System Price) - 350.000000 Units on hand (WBC.AX)		56.00		27.87 DR
01/07/2021	(WDC.RM) Revaluation - 01/07/2021 @ \$22.140000 (System Price) - 100.000000 Units on hand (OZL.AX)		34.00		61.87 DR
01/07/2021	Revaluation - 01/07/2021 @ \$7.360000 (System Price) - 500.000000 Units on hand (BLD.AX)			5.00	56.87 DR
01/07/2021	Revaluation - 01/07/2021 @ \$59.540000 (System Price) - 181.000000 Units on hand (VDHG.AX)		258.23		315.10 DR
01/07/2021	Revaluation - 01/07/2021 @ \$2.880000 (System Price) - 1,100.000000 Units on hand (NEC.AX)		33.00		348.10 DR
02/07/2021	SALE OF SHARES (NEC.AX)		485.44		833.54 DR
02/07/2021	Unrealised Gain writeback as at 02/07/2021			302.00	531.54 DR
02/07/2021	(OZL.AX) Unrealised Gain writeback as at 02/07/2021			108.50	423.04 DR
03/08/2021	(NEC.AX) SALE OF SHARES (ALQ.AX)			274.67	148.37 DR
03/08/2021	Unrealised Gain writeback as at 03/08/2021 (BLD.AX)		200.50	-	348.87 DR
01/09/2021	SALE OF SHARES (RWC.AX)		2,346.30		2,695.17 DR
01/09/2021	Unrealised Gain writeback as at 01/09/2021 (REH.AX)		112.00		2,807.17 DR
01/09/2021	Unrealised Gain writeback as at 01/09/2021		321.60		3,128.77 DR
01/09/2021	(MIN.AX) SALE OF SHARES (DSK.AX)			803.25	2,325.52 DR

Balance	Credit	Debit	Units	Description	Transaction Date
4,247.96 D		1,922.44		Unrealised Gain writeback as at 01/09/2021	01/09/2021
4,892.77 D		644.81		(WBC.AX) Unrealised Gain writeback as at 01/09/2021 (DSK.AX)	01/09/2021
4,943.08 D		50.31		Unrealised Gain writeback as at 01/09/2021 (BOQ.AX)	01/09/2021
8,870.82 D		3,927.74		SALE OF SHARES (IGO.AX)	04/10/2021
7,229.80 D	1,641.02			SALE OF SHARES (LYC.AX)	13/12/2021
7,044.30 D	185.50			Unrealised Gain writeback as at 13/12/2021 (MZZ.AX)	13/12/2021
6,870.80 D	173.50			Unrealised Gain writeback as at 13/12/2021 (HMX.AX)	13/12/2021
7,860.66 D		989.86		SALE OF SHARES (VDHG.AX)	13/12/2021
9,483.59 D		1,622.93		Unrealised Gain writeback as at 13/12/2021 (RAC.AX)	13/12/2021
10,191.86 D		708.27		Unrealised Gain writeback as at 13/12/2021 (VDHG.AX)	13/12/2021
11,518.51 D		1,326.65		Unrealised Gain writeback as at 13/12/2021 (CBA.AX)	13/12/2021
13,503.51 D		1,985.00		Revaluation - 07/03/2022 @ \$30.970000 (System Price) - 250.000000 Units on hand (GGUS.AX)	07/03/2022
13,397.01 D	106.50			Revaluation - 07/03/2022 @ \$0.000000 - 0.000000 Units on hand (REH.AX)	07/03/2022
14,601.51 D		1,204.50		Revaluation - 07/03/2022 @ \$578.360000 (System Price) - 15.000000 Units on hand (IVV.AX))7/03/2022
14,617.51 D		16.00		Revaluation - 07/03/2022 @ \$0.000000 - 0.000000 Units on hand (MZZ.AX)	07/03/2022
14,591.61 D	25.90			Revaluation - 07/03/2022 @ \$0.000000 - 0.000000 Units on hand (MIN.AX)	07/03/2022
15,586.01 D		994.40		Revaluation - 07/03/2022 @ \$11.100000 (System Price) - 440.000000 Units on hand (ETHI.AX)	07/03/2022
15,573.01 D	13.00			Revaluation - 07/03/2022 @ \$0.000000 - 0.000000 Units on hand (BOQ.AX)	07/03/2022
15,773.01 D		200.00		Revaluation - 07/03/2022 @ \$0.000000 - 0.000000 Units on hand (DSK.AX)	07/03/2022
15,977.54 D		204.53		Revaluation - 07/03/2022 @ \$94.640000 (System Price) - 100.000000 Units on hand (CBA.AX))7/03/2022
15,982.54 D		5.00		Revaluation - 07/03/2022 @ \$0.000000 - 0.000000 Units on hand (BLD.AX)	07/03/2022
15,724.31 D	258.23			Revaluation - 07/03/2022 @ \$0.000000 - 0.000000 Units on hand (VDHG.AX)	07/03/2022
15,691.31 D	33.00			Revaluation - 07/03/2022 @ \$0.000000 - 0.000000 Units on hand (NEC.AX)	07/03/2022
16,909.91 D		1,218.60		Revaluation - 07/03/2022 @ \$95.210000 (System Price) - 90.000000 Units on hand (IOO.AX)	07/03/2022
18,409.91 D		1,500.00		Revaluation - 07/03/2022 @ \$8.430000 (System Price) - 1,000.000000 Units on hand (CNEW.AX)	07/03/2022
19,467.91 D		1,058.00		Revaluation - 07/03/2022 @ \$346.850000 (System Price) - 25.000000 Units on hand (IJH.AX)	07/03/2022
21,222.81 D		1,754.90		Revaluation - 07/03/2022 @ \$36.680000 (System Price) - 230.000000 Units on hand (QUAL.AX)	07/03/2022
22,439.16 D		1,216.35		Revaluation - 07/03/2022 @ \$576.000000 (System Price) - 15.000000 Units on hand (SPY.AX)	07/03/2022
24,207.16 D		1,768.00		Revaluation - 07/03/2022 @ \$29.320000 (System Price) - 260.000000 Units on hand (NDQ.AX)	07/03/2022
26,927.16 D		2,720.00		Revaluation - 07/03/2022 @ \$2.550000 (System Price) - 3,000.000000 Units on hand (RAC.AX)	07/03/2022
26,911.16 D	16.00			Revaluation - 07/03/2022 @ \$0.000000 -	07/03/2022

Balance	Credit	Debit	Units	Description	Transaction Date
				0.000000 Units on hand (HMX.AX)	
26,855.16 DF	56.00			Revaluation - 07/03/2022 @ \$0.000000 - 0.000000 Units on hand (WBC.AX)	07/03/2022
26,821.16 DF	34.00			Revaluation - 07/03/2022 @ \$0.000000 - 0.000000 Units on hand (OZL.AX)	07/03/2022
28,130.96 DF		1,309.80		Revaluation - 07/03/2022 @ \$290.490000 (System Price) - 30.000000 Units on hand (VTS.AX)	07/03/2022
46,254.86 DF		18,123.90		SALE OF SHARES (IVV.AX)	04/05/2022
48,375.31 DF		2,120.45		TAKING UP DIST AND SALE OF UNITS FROM ALPHA BIT UNIT TRUST (ALPHAUNITTRUST)	06/05/2022
331,254.54 DF		282,879.23		Unrealised Gain writeback as at 06/05/2022 (ALPHAUNITTRUST)	06/05/2022
329,269.54 DF	1,985.00			Revaluation - 20/06/2022 @ \$0.000000 - 0.000000 Units on hand (GGUS.AX)	20/06/2022
328,065.04 DF	1,204.50			Revaluation - 20/06/2022 @ \$0.000000 - 0.000000 Units on hand (IVV.AX)	20/06/2022
327,070.64 DF	994.40			Revaluation - 20/06/2022 @ \$0.000000 - 0.000000 Units on hand (ETHLAX)	20/06/2022
326,759.64 DF	311.00			Revaluation - 20/06/2022 @ \$0.000000 - 0.000000 Units on hand (CBA.AX)	20/06/2022
325,541.04 DF	1,218.60			Revaluation - 20/06/2022 @ \$0.000000 - 0.000000 Units on hand (IOO.AX)	20/06/2022
324,041.04 DF	1,500.00			Revaluation - 20/06/2022 @ \$0.000000 - 0.000000 Units on hand (CNEW.AX)	20/06/2022
322,983.04 DF	1,058.00			Revaluation - 20/06/2022 @ \$0.000000 -	20/06/2022
321,228.14 DF	1,754.90			0.000000 Units on hand (IJH.AX) Revaluation - 20/06/2022 @ \$0.000000 -	20/06/2022
320,011.79 DF	1,216.35			0.000000 Units on hand (QUAL.AX) Revaluation - 20/06/2022 @ \$0.000000 - 0.000000 Units on hand (SPY.AX)	20/06/2022
318,243.79 DF	1,768.00			Revaluation - 20/06/2022 @ \$0.000000 -	20/06/2022
315,603.79 DF	2,640.00			0.000000 Units on hand (NDQ.AX) Revaluation - 20/06/2022 @ \$0.000000 -	20/06/2022
314,293.99 DF	1,309.80			0.000000 Units on hand (RAC.AX) Revaluation - 20/06/2022 @ \$0.000000 - 0.000000 Units on hand (VTS.AX)	20/06/2022
314,293.99 DF	21,292.62	335,586.61			
				ed (25000)	terest Receive
				nsland 23282669 (BQL23282669)	Bank of Queer
914.14 CF	914.14			entries 23/06/2022 to 30/06/2022 from bank statement	23/06/2022
2,151.18 CF	1,237.04			POSTING CASHBOOK - BOQ 2669	30/06/2022
2,151.18 CF	2,151.18				
				<u>4 (CUA51092144)</u>	CUA 5109214
0.02 CF	0.02			POSTING CASHBOOK CUA 2144	30/06/2022
0.02 CF	0.02			0 (011451004020)	CUA 5100402
27.64 CF	27.64			<u>9 (CUA51094929)</u> POST CASHBOOK CUA 4929	<u>20A 5109492</u> 30/06/2022
27.64 CF 27.64 CF	27.64 27.64				30/06/2022
				4 (CUA51096274)	CUA 5109627
588.33 CF	588.33			POSTING CASHBOOK CUA 6274	30/06/2022
588.33 CF	588.33				
					Heritage Bank
704.67 CF	704.67			POSTING CASHBOOK S12	30/06/2022
704.67 CF	704.67				

As at 30 June 2022

Transaction Date	Description	Units	Debit	Credit	Balance \$
Heritage Banl	<u>k 14764105 S12.1 (HBS14764105S121)</u>				
30/06/2022	POSTING CASHBOOK S12.1			641.66	641.66 CR
				641.66	641.66 CR
Heritage Bank	<u> </u>				
30/06/2022	POSTING CASHBOOK S12.2			96.52	96.52 CR
				96.52	96.52 CR
Heritage Bank	<u>k 14764105 S13 (HBS14764105S13)</u>				
30/06/2022	POSTING CASHBOOK S13			2.12	2.12 CR
				2.12	2.12 CR
Heritage Bank	<u>k 14764105 S26 (HBS14764105S26)</u>				
30/06/2022	POSTING CASHBOOK S26			62.62	62.62 CR
				62.62	62.62 CR
Heritage Bank	<u>k 14764105 S26.1 (HBS14764105S261)</u>				
30/06/2022	POSTING CASHBOOK S26.1			14.99	14.99 CR
				14.99	14.99 CR
Heritage Bank	<u>k 14764105 S26.2 (HBS14764105S262)</u>				
30/06/2022	POSTING CASHBOOK S26.2			24.23	24.23 CR
				24.23	24.23 CR
Accountancy Fo	<u>ees (30100)</u>				
Accountancy	Fees (30100)				
30/06/2022	POSTING CASHBOOK - BOQ 2669		2,500.00		2,500.00 DR
			2,500.00		2,500.00 DR
ATO Superviso	<u></u>		· · · · · · · · · · · · · · · · · · ·		
-	sory Levy (30400)				
01/07/2021	<u>sory Levy (30+00)</u>		259.00		259.00 DR
01/01/2021			259.00		259.00 DR
Auditor's Remu					
	nuneration (30700)				
30/06/2022	POSTING CASHBOOK - BOQ 2669		385.00		385.00 DR
30/06/2022	POSTING CASHBOOK S13		385.00		770.00 DR
			770.00		770.00 DR
<u> Bank Charges (</u>	<u>(31500)</u>				
Bank Charges					
31/12/2021	CLEARING \$1			1.00	1.00 CR
23/06/2022	entries from 23/06/2022 to 30/06/2022 from bank statement		4.40		3.40 DR
30/06/2022	POSTING CASHBOOK CUA 2144		25.00		28.40 DR
30/06/2022	POSTING CASHBOOK - BOQ 2669		12.30		40.70 DR
30/06/2022	POSTING CASHBOOK S13		4.00		44.70 DR
30/06/2022	clearing account		0.07		44.77 DR
			45.77	1.00	44.77 DR

Investment expenses (37500)

SelfWealth Cash A/C (SelfWealth)

Transaction Date	Description	Units Debit	Credit	Balance \$
31/12/2021	BROKAGE FEES ON BUYS AND SELLS OF SHARES	418.00		418.00 DR
	SHARES	418.00		418.00 DR
Pensions Paid (<u>41600)</u>			
(Pensions Pai	d) Schuffelen, Frank - Pension (Account Based I	Pension 5) (SCHFRA00274P)		
21/05/2022	PENSION PAID	30,220.00		30,220.00 DR
		30,220.00		30,220.00 DR
(Pensions Pai	d) Schuffelen, Frank - Pension (Account Based I	Pension 6) (SCHFRA00279P)		
21/05/2022	PENSION PAYMENTS	3,100.00		3,100.00 DR
		3,100.00		3,100.00 DR
(Pensions Pai	d) Schuffelen, Gillian - Pension (Account Based	Pension 5) (SCHGIL00278P)		
21/05/2022	PENSION PAID	26,880.00		26,880.00 DR
		26,880.00		26,880.00 DR
(Pensions Pai	d) Schuffelen, Gillian - Pension (Account Based	Pension 6) (SCHGIL00283P)		
21/05/2022	PENSION PAYMENTS	2,717.48		2,717.48 DR
		2,717.48		2,717.48 DR
Benefits Paid/Tr	ransfers Out (46000)			
(Benefits Paid	/Transfers Out) Schuffelen, Frank - Pension (Acc	count Based Pension 5) (SCHFRA00274P)		
21/06/2022	SuperStream roll out at 21/06/2022 -	960,000.00		960,000.00 DR
	PRN:221674028180621001	960.000.00		960,000.00 DR
(Bonofite Paid	/Transfers Out) Schuffelen, Frank - Pension (Act	,		
<u>(Denents 1 ald</u>) 21/06/2022	SuperStream roll out at 21/06/2022 -	294,000.00		294,000.00 DR
21/00/2022	PRN:221674028180621002			294,000.00 DR
(Benefits Paid	/Transfers Out) Schuffelen, Gillian - Pension (Ac			20 1,000100 211
21/06/2022	SuperStream roll out at 21/06/2022 -	1,030,000.00		1,030,000.00 DR
21/00/2022	PRN:221674028180621003	1,030,000.00		1,030,000.00 DR
		i		1,030,000.00 DR
•	/Transfers Out) Schuffelen, Gillian - Pension (Ac			
21/06/2022	SuperStream roll out at 21/06/2022 - PRN:221674028180621004	294,000.00		294,000.00 DR
		294,000.00		294,000.00 DR
Income Tax Exp	<u>ense (48500)</u>			
Income Tax E	<u>xpense (48500)</u>			
07/03/2022	Create Entries - Franking Credits Adjustment - 07/03/2022		222.15	222.15 CR
30/06/2022	Create Entries - Franking Credits Adjustment - 30/06/2022		75.00	297.15 CR
	00,00,2022		297.15	297.15 CR
Profit/Loss Allo	<u>cation Account (49000)</u>			
Profit/Loss All	ocation Account (49000)			
01/07/2021	Create Entries - Profit/Loss Allocation -		128.87	128.87 CR
01/07/2021	01/07/2021 Create Entries - Profit/Loss Allocation - 01/07/2021		137.51	266.38 CR
			13,044.78	13,311.16 CR
07/03/2022	Create Entries - Profit/Loss Allocation -		10,044.70	10,011.10 01
	Create Entries - Profit/Loss Allocation - 07/03/2022 Create Entries - Profit/Loss Allocation - 07/03/2022		13,918.38	27,229.54 CR

Balance	Credit	Debit	Units	Description	Transaction Date
572,770.46 [300,000.00		System Member Journals	08/03/2022
542,550.46	30,220.00			System Member Journals	21/05/2022
515,670.46 [26,880.00			System Member Journals	21/05/2022
512,570.46 [3,100.00			System Member Journals	21/05/2022
509,852.98 I	2,717.48			System Member Journals	21/05/2022
509,849.50	3.48			Profit/Loss Allocation - 15/06/2022	15/06/2022
496,876.60 [12,972.90			Profit/Loss Allocation - 15/06/2022	15/06/2022
482,961.16	13,915.44			Profit/Loss Allocation - 15/06/2022	15/06/2022
479,020.60 [3,940.56			Profit/Loss Allocation - 15/06/2022	15/06/2022
475,073.08	3,947.52			Profit/Loss Allocation - 15/06/2022	15/06/2022
484,926.92 (960,000.00			System Member Journals	21/06/2022
778,926.92 (294,000.00			System Member Journals	21/06/2022
1,072,926.92(294,000.00			System Member Journals	21/06/2022
2,102,926.92 (1,030,000.00			System Member Journals	21/06/2022
2,102,923.44 (3.48		Create Entries - Profit/Loss Allocation - 30/06/2022	30/06/2022
2,092,200.63		10,722.81		Create Entries - Profit/Loss Allocation - 30/06/2022	30/06/2022
2,088,943.47 (3,257.16 11,511.21		Create Entries - Profit/Loss Allocation - 30/06/2022 Create Entries - Profit/Loss Allocation -	30/06/2022 30/06/2022
2,074,168.14 (3,264.12		30/06/2022 Create Entries - Profit/Loss Allocation -	30/06/2022
_,,	2 702 020 02	628,758.78		30/06/2022	
2,074,168.14 (2,702,926.92		ed Pension) (SCHFRA00002	ance) Schuffelen, Frank - Pension (Account B	(Opening Bala
400,916.58 (ed Pension) (SCHFRA00002	ance) Schuffelen, Frank - Pension (Account B Opening Balance	(<u>Opening Bala</u> 01/07/2021
400,916.58 (462,874.11 (61,957.53		ed Pension) (SCHFRA00002	ance) Schuffelen, Frank - Pension (Account B	(<u>Opening Bala</u> 01/07/2021
400,916.58 (<u>P)</u>		ance) Schuffelen, Frank - Pension (Account B Opening Balance Close Period Journal	(Opening Bala 01/07/2021 01/07/2021
400,916.58 (462,874.11 (462,874.11 (61,957.53	<u>P)</u>		ance) Schuffelen, Frank - Pension (Account B Opening Balance Close Period Journal ance) Schuffelen, Frank - Pension (Account B	(Opening Bala 01/07/2021 01/07/2021 (Opening Bala
400,916.58 (462,874.11 (462,874.11 (226,949.94 (61,957.53 61,957.53	<u>P)</u>		ance) Schuffelen, Frank - Pension (Account B Opening Balance Close Period Journal ance) Schuffelen, Frank - Pension (Account B Opening Balance	(<u>Opening Bala</u> 01/07/2021 01/07/2021 (<u>Opening Bala</u> 01/07/2021
400,916.58 (462,874.11 (462,874.11 (61,957.53	<u>P)</u>		ance) Schuffelen, Frank - Pension (Account B Opening Balance Close Period Journal ance) Schuffelen, Frank - Pension (Account B	(<u>Opening Bala</u> 01/07/2021 01/07/2021 (<u>Opening Bala</u> 01/07/2021
400,916.58 (462,874.11 (462,874.11 (226,949.94 (262,017.69 (61,957.53 61,957.53 35,067.75	<u>P)</u> 32P)	ed Pension 2) (SCHFRA0003	ance) Schuffelen, Frank - Pension (Account B Opening Balance Close Period Journal ance) Schuffelen, Frank - Pension (Account B Opening Balance	(Opening Bala 01/07/2021 01/07/2021 (Opening Bala 01/07/2021 01/07/2021
400,916.58 (462,874.11 (462,874.11 (226,949.94 (262,017.69 (262,017.69 (61,957.53 61,957.53 35,067.75	<u>P)</u> 32P)	ed Pension 2) (SCHFRA0003	ance) Schuffelen, Frank - Pension (Account B Opening Balance Close Period Journal ance) Schuffelen, Frank - Pension (Account B Opening Balance Close Period Journal	(Opening Bala 01/07/2021 01/07/2021 (Opening Bala 01/07/2021 01/07/2021 (Opening Bala
400,916.58 (462,874.11 (462,874.11 (226,949.94 (262,017.69 (262,017.69 (121,313.65 (61,957.53 61,957.53 35,067.75 35,067.75	<u>P)</u> 32P)	ed Pension 2) (SCHFRA0003	ance) Schuffelen, Frank - Pension (Account B Opening Balance Close Period Journal ance) Schuffelen, Frank - Pension (Account B Opening Balance Close Period Journal ance) Schuffelen, Frank - Pension (Account B Opening Balance	(Opening Bala 01/07/2021 01/07/2021 (Opening Bala 01/07/2021 01/07/2021 (Opening Bala 01/07/2021
400,916.58 (462,874.11 (462,874.11 (226,949.94 (262,017.69 (262,017.69 (61,957.53 61,957.53 35,067.75	<u>P)</u> 32P)	ed Pension 2) (SCHFRA0003	ance) Schuffelen, Frank - Pension (Account B Opening Balance Close Period Journal ance) Schuffelen, Frank - Pension (Account B Opening Balance Close Period Journal	(Opening Bala 01/07/2021 01/07/2021 (Opening Bala 01/07/2021 01/07/2021 (Opening Bala 01/07/2021
400,916.58 (462,874.11 (462,874.11 (226,949.94 (262,017.69 (262,017.69 (121,313.65 (139,512.83 (61,957.53 61,957.53 35,067.75 35,067.75 18,199.18	P) 32P) 8P)	ed Pension 2) (SCHFRA0003	ance) Schuffelen, Frank - Pension (Account B Opening Balance Close Period Journal ance) Schuffelen, Frank - Pension (Account B Opening Balance Close Period Journal ance) Schuffelen, Frank - Pension (Account B Opening Balance	(Opening Bala 01/07/2021 01/07/2021 (Opening Bala 01/07/2021 01/07/2021 (Opening Bala 01/07/2021 01/07/2021
400,916.58 (462,874.11 (226,949.94 (262,017.69 (262,017.69 (121,313.65 (139,512.83 (139,512.83 (61,957.53 61,957.53 35,067.75 35,067.75 18,199.18	P) 32P) 8P)	ed Pension 2) (SCHFRA0003	ance) Schuffelen, Frank - Pension (Account B Opening Balance Close Period Journal ance) Schuffelen, Frank - Pension (Account B Opening Balance Close Period Journal ance) Schuffelen, Frank - Pension (Account B Opening Balance Close Period Journal	01/07/2021 01/07/2021 (Opening Bala 01/07/2021 01/07/2021 (Opening Bala 01/07/2021 01/07/2021
400,916.58 (462,874.11 (462,874.11 (226,949.94 (262,017.69 (262,017.69 (121,313.65 (139,512.83 (61,957.53 61,957.53 35,067.75 35,067.75 18,199.18 18,199.18	P) 32P) 8P)	ed Pension 2) (SCHFRA0003	ance) Schuffelen, Frank - Pension (Account B Opening Balance Close Period Journal ance) Schuffelen, Frank - Pension (Account B Opening Balance Close Period Journal ance) Schuffelen, Frank - Pension (Account B Opening Balance Close Period Journal	(Opening Bala 01/07/2021 01/07/2021 (Opening Bala 01/07/2021 01/07/2021 01/07/2021 01/07/2021 01/07/2021
400,916.58 (462,874.11 (462,874.11 (226,949.94 (262,017.69 (262,017.69 (121,313.65 (139,512.83 (139,512.83 (142,991.77 (61,957.53 61,957.53 35,067.75 35,067.75 18,199.18 18,199.18 18,199.18 142,991.77	P) 32P) 8P) 56P)	ed Pension 2) (SCHFRA0003	ance) Schuffelen, Frank - Pension (Account B Opening Balance Close Period Journal ance) Schuffelen, Frank - Pension (Account B Opening Balance Close Period Journal ance) Schuffelen, Frank - Pension (Account B Opening Balance Close Period Journal ance) Schuffelen, Frank - Pension (Account B Close Period Journal	(Opening Bala 01/07/2021 01/07/2021 (Opening Bala 01/07/2021 01/07/2021 01/07/2021 01/07/2021 (Opening Bala 01/07/2021 (Opening Bala 01/07/2021
400,916.58 (462,874.11 (226,949.94 (262,017.69 (262,017.69 (121,313.65 (139,512.83 (139,512.83 (139,512.83 (142,991.77 (142,991.77 (61,957.53 61,957.53 35,067.75 35,067.75 18,199.18 18,199.18 18,199.18 142,991.77	P) 32P) 8P) 56P)	ed Pension 2) (SCHFRA0003	ance) Schuffelen, Frank - Pension (Account B Opening Balance Close Period Journal ance) Schuffelen, Frank - Pension (Account B Opening Balance Close Period Journal ance) Schuffelen, Frank - Pension (Account B Opening Balance Close Period Journal ance) Schuffelen, Frank - Pension (Account B Close Period Journal	(Opening Bala 01/07/2021 01/07/2021 (Opening Bala 01/07/2021 01/07/2021 01/07/2021 01/07/2021 01/07/2021 (Opening Bala 01/07/2021 (Opening Bala
400,916.58 (462,874.11 (462,874.11 (226,949.94 (262,017.69 (262,017.69 (121,313.65 (139,512.83 (139,512.83 (142,991.77 (478,663.22 (61,957.53 61,957.53 35,067.75 35,067.75 18,199.18 18,199.18 18,199.18 142,991.77 142,991.77	P) 32P) 8P) 56P)	ed Pension 2) (SCHFRA0003	ance) Schuffelen, Frank - Pension (Account B Opening Balance Close Period Journal ance) Schuffelen, Frank - Pension (Account B Opening Balance Close Period Journal ance) Schuffelen, Frank - Pension (Account B Opening Balance Close Period Journal ance) Schuffelen, Frank - Pension (Account B Close Period Journal ance) Schuffelen, Frank - Pension (Account B Close Period Journal	(Opening Bala 01/07/2021 01/07/2021 (Opening Bala 01/07/2021 01/07/2021 01/07/2021 01/07/2021 (Opening Bala 01/07/2021 (Opening Bala 01/07/2021
400,916.58 (462,874.11 (226,949.94 (262,017.69 (262,017.69 (121,313.65 (139,512.83 (139,512.83 (139,512.83 (142,991.77 (142,991.77 (61,957.53 61,957.53 35,067.75 35,067.75 18,199.18 18,199.18 18,199.18 142,991.77	P) 32P) 8P) 56P)	ed Pension 2) (SCHFRA0003	ance) Schuffelen, Frank - Pension (Account B Opening Balance Close Period Journal ance) Schuffelen, Frank - Pension (Account B Opening Balance Close Period Journal ance) Schuffelen, Frank - Pension (Account B Opening Balance Close Period Journal ance) Schuffelen, Frank - Pension (Account B Close Period Journal	(Opening Bala 01/07/2021 01/07/2021 (Opening Bala 01/07/2021 (Opening Bala 01/07/2021 01/07/2021 (Opening Bala 01/07/2021
400,916.58 (462,874.11 (226,949.94 (262,017.69 (262,017.69 (121,313.65 (139,512.83 (139,512.83 (139,512.83 (142,991.77 (478,663.22 (552,659.13 (61,957.53 61,957.53 35,067.75 35,067.75 18,199.18 18,199.18 142,991.77 142,991.77 142,991.77	P) 32P) 8P) 56P) 2)	sed Pension 2) (SCHFRA0003 	ance) Schuffelen, Frank - Pension (Account B Opening Balance Close Period Journal ance) Schuffelen, Frank - Pension (Account B Opening Balance Close Period Journal ance) Schuffelen, Frank - Pension (Account B Opening Balance Close Period Journal ance) Schuffelen, Frank - Pension (Account B Close Period Journal ance) Schuffelen, Frank - Pension (Account B Close Period Journal	(Opening Bala 01/07/2021 01/07/2021 (Opening Bala 01/07/2021 01/07/2021 01/07/2021 01/07/2021 (Opening Bala 01/07/2021 (Opening Bala 01/07/2021 (Opening Bala 01/07/2021
400,916.58 (462,874.11 (226,949.94 (262,017.69 (262,017.69 (121,313.65 (139,512.83 (139,512.83 (139,512.83 (142,991.77 (478,663.22 (552,659.13 (61,957.53 61,957.53 35,067.75 35,067.75 18,199.18 18,199.18 142,991.77 142,991.77 142,991.77	P) 32P) 8P) 56P) 2)	sed Pension 2) (SCHFRA0003 	ance) Schuffelen, Frank - Pension (Account B Opening Balance Close Period Journal ance) Schuffelen, Frank - Pension (Account B Opening Balance Close Period Journal ance) Schuffelen, Frank - Pension (Account B Opening Balance Close Period Journal ance) Schuffelen, Frank - Pension (Account B Close Period Journal ance) Schuffelen, Frank - Pension (Account B Close Period Journal ance) Schuffelen, Gillian - Pension (Account E Opening Balance Close Period Journal	(Opening Bala 01/07/2021 01/07/2021 (Opening Bala 01/07/2021 01/07/2021 01/07/2021 01/07/2021 (Opening Bala 01/07/2021 (Opening Bala 01/07/2021 01/07/2021 01/07/2021
400,916.58 (462,874.11 (226,949.94 (262,017.69 (262,017.69 (121,313.65 (139,512.83 (139,512.83 (139,512.83 (142,991.77 (478,663.22 (552,659.13 (552,659.13 (61,957.53 61,957.53 35,067.75 35,067.75 18,199.18 18,199.18 142,991.77 142,991.77 142,991.77	P) 32P) 8P) 56P) 2)	sed Pension 2) (SCHFRA0003 	ance) Schuffelen, Frank - Pension (Account B Opening Balance Close Period Journal ance) Schuffelen, Frank - Pension (Account B Opening Balance Close Period Journal ance) Schuffelen, Frank - Pension (Account B Opening Balance Close Period Journal ance) Schuffelen, Frank - Pension (Account B Close Period Journal ance) Schuffelen, Frank - Pension (Account B Close Period Journal ance) Schuffelen, Gillian - Pension (Account E Opening Balance Close Period Journal	(Opening Bala 01/07/2021 01/07/2021 (Opening Bala 01/07/2021 01/07/2021 01/07/2021 01/07/2021 (Opening Bala 01/07/2021 (Opening Bala 01/07/2021 (Opening Bala 01/07/2021

Transaction Date	Description	Units Debit	Credit	Balance
(Opening Bala	ance) Schuffelen, Gillian - Pension (Account Based I	Pension 3) (SCHGIL00122P)		
01/07/2021	Opening Balance			121,313.63 CR
01/07/2021	Close Period Journal		18,199.18	139,512.81 CR
	—		18,199.18	139,512.81 CR
(Opening Bala	ance) Schuffelen, Gillian - Pension (Account Based I	Pension 4) (SCHGIL00170P)		
01/07/2021	Close Period Journal		142,991.77	142,991.77 CR
	—		142,991.77	142,991.77 CR
Contributions (
(Contributions) Schuffelen, Frank - Accumulation (SCHFRA00001	A)		
01/07/2021	Opening Balance	-		125,000.00 CR
01/07/2021	Close Period Journal	125,000.00		0.00 DR
08/03/2022	System Member Journals		300,000.00	300,000.00 CR
		125,000.00	300,000.00	300,000.00 CR
(Contributions		A)		
01/07/2021	Opening Balance	-		125,000.00 CR
01/07/2021	Close Period Journal	125,000.00		0.00 DR
08/03/2022	System Member Journals		300,000.00	300,000.00 CR
		125,000.00	300,000.00	300,000.00 CR
Share of Profit/((Loss) (53100)			
	it/(Loss)) Schuffelen, Frank - Accumulation (SCHFR	2000014)		
15/06/2022	Profit/Loss Allocation - 15/06/2022	3.48		3.48 DR
30/06/2022	Create Entries - Profit/Loss Allocation -	0.40	3.48	0.00 DR
00/00/2022	30/06/2022			
		3.48	3.48	0.00 DR
	iit/(Loss)) Schuffelen, Frank - Pension (Account Bas	ed Pension) (SCHFRA00002P)		
01/07/2021	Opening Balance			71,906.04 CR
01/07/2021	Close Period Journal	71,906.04		0.00 DR
		71,906.04		0.00 DR
(Share of Prof	iit/(Loss)) Schuffelen, Frank - Pension (Account Bas	ed Pension 2) (SCHFRA00032P)		
01/07/2021	Opening Balance			40,697.29 CR
01/07/2021	Close Period Journal	40,697.29		0.00 DR
	_	40,697.29		0.00 DR
(Share of Prof	iit/(Loss)) Schuffelen, Frank - Pension (Account Bas	ed Pension 3) (SCHFRA00118P)		
01/07/2021	Opening Balance			21,752.55 CR
01/07/2021	Close Period Journal	21,752.55		0.00 DR
		21,752.55		0.00 DR
(Share of Prof	iit/(Loss)) Schuffelen, Frank - Pension (Account Bas	ed Pension 4) (SCHFRA00166P)		
01/07/2021	Opening Balance			21,720.14 CR
01/07/2021	Close Period Journal	21,720.14		0.00 DR
	_	21,720.14		0.00 DR
<u>(Share of Prof</u>	iit/(Loss)) Schuffelen, Frank - Pension (Account Bas	ed Pension 5) (SCHFRA00274P)		
01/07/2021	Create Entries - Profit/Loss Allocation - 01/07/2021	128.87		128.87 DR
07/03/2022	Create Entries - Profit/Loss Allocation - 07/03/2022	13,044.78		13,173.65 DR
15/06/2022	Profit/Loss Allocation - 15/06/2022	12,972.90		26,146.55 DR
30/06/2022	Create Entries - Profit/Loss Allocation -		10,722.81	15,423.74 DR

Date	Description	Units Debit	Credit	Balance
	30/06/2022			
	_	26,146.55	10,722.81	15,423.74 D
(Share of Prof	<pre>fit/(Loss)) Schuffelen, Frank - Pension (Account Base)</pre>	sed Pension 6) (SCHFRA00279P)		
15/06/2022	Profit/Loss Allocation - 15/06/2022	3,940.56		3,940.56 D
30/06/2022	Create Entries - Profit/Loss Allocation - 30/06/2022	3,940.56	3,257.16 3,257.16	683.40 D
(Share of Prof	 it/(Loss)) Schuffelen, Gillian - Pension (Account Ba	sed Pension) (SCHGIL00002P)		
01/07/2021	Opening Balance			85,880.56 C
01/07/2021	Close Period Journal	85,880.56		0.00 DI
	-	85,880.56		0.00 D
(Share of Prof	 it/(Loss)) Schuffelen, Gillian - Pension (Account Ba	sed Pension 2) (SCHGIL00035P)		
01/07/2021	Opening Balance			37,243.98 C
01/07/2021	Close Period Journal	37,243.98		0.00 DI
	-	37,243.98		0.00 D
(Share of Prof	 it/(Loss)) Schuffelen, Gillian - Pension (Account Ba	sed Pension 3) (SCHGIL00122P)		
01/07/2021	Opening Balance			21,752.55 CI
01/07/2021	Close Period Journal	21,752.55		0.00 DI
	-	21,752.55		0.00 D
(Share of Prof	 it/(Loss)) Schuffelen, Gillian - Pension (Account Ba	sed Pension 4) (SCHGIL00170P)		
01/07/2021	Opening Balance			21,720.14 C
01/07/2021	Close Period Journal	21,720.14		0.00 DI
	-	21,720.14		0.00 DI
(Share of Prof	 fit/(Loss)) Schuffelen, Gillian - Pension (Account Ba	sed Pension 5) (SCHGIL00278P)		
01/07/2021	Create Entries - Profit/Loss Allocation -	137.51		137.51 DF
07/02/2022	01/07/2021 Create Entries - Profit/Loss Allocation -	13,918.38		
07/03/2022	07/03/2022	13,910.30		14,055.89 DF
15/06/2022	Profit/Loss Allocation - 15/06/2022	13,915.44		27,971.33 DI
30/06/2022	Create Entries - Profit/Loss Allocation - 30/06/2022		11,511.21	16,460.12 DI
		27,971.33	11,511.21	16,460.12 DF
	(Assourt Pa			
(Share of Prof	nt/(Loss)) Schuffelen, Gillian - Pension (Account Ba	<u>sed Pension 6) (SCHGIL00283P)</u>		
(Share of Prof 15/06/2022	Profit/Loss Allocation - 15/06/2022	<u>sed Pension 6) (SCHGIL00283P)</u> 3,947.52		3,947.52 DI
	Profit/Loss Allocation - 15/06/2022 Create Entries - Profit/Loss Allocation -		3,264.12	-
15/06/2022	Profit/Loss Allocation - 15/06/2022		3,264.12 3,264.12	683.40 DI
15/06/2022 30/06/2022	Profit/Loss Allocation - 15/06/2022 Create Entries - Profit/Loss Allocation - 30/06/2022	3,947.52		683.40 DI
15/06/2022 30/06/2022 come Tax (53:	Profit/Loss Allocation - 15/06/2022 Create Entries - Profit/Loss Allocation - 30/06/2022	3,947.52 3,947.52		683.40 DI
15/06/2022 30/06/2022 come Tax (53:	Profit/Loss Allocation - 15/06/2022 Create Entries - Profit/Loss Allocation - 30/06/2022	3,947.52 3,947.52		683.40 DI 683.40 DI
15/06/2022 30/06/2022 come Tax (53: (Income Tax) 01/07/2021	Profit/Loss Allocation - 15/06/2022 Create Entries - Profit/Loss Allocation - 30/06/2022	3,947.52 3,947.52 on) (SCHFRA00002P)		683.40 DF 683.40 DF 71.49 CF
15/06/2022 30/06/2022 come Tax (53: (Income Tax)	Profit/Loss Allocation - 15/06/2022 Create Entries - Profit/Loss Allocation - 30/06/2022	3,947.52 3,947.52		683.40 DI 683.40 DI 71.49 CI 0.00 DI
15/06/2022 30/06/2022 come Tax (53: (Income Tax) 01/07/2021 01/07/2021	Profit/Loss Allocation - 15/06/2022 Create Entries - Profit/Loss Allocation - 30/06/2022	3,947.52 3,947.52 on) (SCHFRA00002P) 71.49 71.49		683.40 D 683.40 D 71.49 C 0.00 D
15/06/2022 30/06/2022 come Tax (53: (Income Tax) 01/07/2021 01/07/2021	Profit/Loss Allocation - 15/06/2022 Create Entries - Profit/Loss Allocation - 30/06/2022	3,947.52 3,947.52 on) (SCHFRA00002P) 71.49 71.49		683.40 D 683.40 D 71.49 C 0.00 D 0.00 D
15/06/2022 30/06/2022 come Tax (53: (Income Tax) 01/07/2021 01/07/2021 (Income Tax)	Profit/Loss Allocation - 15/06/2022 Create Entries - Profit/Loss Allocation - 30/06/2022	3,947.52 3,947.52 on) (SCHFRA00002P) 71.49 71.49		683.40 DF 683.40 DF 71.49 CF 0.00 DF 0.00 DF 40.46 CF
15/06/2022 30/06/2022 come Tax (53: (Income Tax) 01/07/2021 (Income Tax) 01/07/2021	Profit/Loss Allocation - 15/06/2022 Create Entries - Profit/Loss Allocation - 30/06/2022	3,947.52 3,947.52 on) (SCHFRA00002P) 71.49 71.49 0n 2) (SCHFRA00032P)		683.40 DF 683.40 DF 71.49 CF 0.00 DF 0.00 DF 40.46 CF 0.00 DF
15/06/2022 30/06/2022 come Tax (53: (Income Tax) 01/07/2021 01/07/2021 01/07/2021 01/07/2021 01/07/2021	Profit/Loss Allocation - 15/06/2022 Create Entries - Profit/Loss Allocation - 30/06/2022	3,947.52 3,947.52 on) (SCHFRA00002P) 71.49 71.49 0n 2) (SCHFRA00032P) 40.46 40.46		3,947.52 DF 683.40 DF 683.40 DF 71.49 CF 0.00 DF 0.00 DF 40.46 CF 0.00 DF 0.00 DF

Transaction Date	Description	Units	Debit	Credit	Balance
01/07/2021	Close Period Journal		21.63		0.00 DI
			21.63		0.00 DI
(Income Tax)	Schuffelen, Frank - Pension (Account Based Pensi	ion 4) (SCHFRA00166P)			
01/07/2021	Opening Balance				21.63 C
01/07/2021	Close Period Journal		21.63		0.00 DI
	_		21.63		0.00 DI
(Income Tax)	Schuffelen, Gillian - Pension (Account Based Pens	ion) (SCHGIL00002P)			
01/07/2021	Opening Balance				85.35 C
01/07/2021	Close Period Journal		85.35		0.00 DI
	_		85.35		0.00 DI
(Income Tax)	Schuffelen, Gillian - Pension (Account Based Pens	ion 2) (SCHGIL00035P)			
01/07/2021	Opening Balance				37.03 CI
01/07/2021	Close Period Journal		37.03		0.00 DI
	_		37.03		0.00 DI
(Income Tax)	Schuffelen, Gillian - Pension (Account Based Pens	ion 3) (SCHGIL00122P)			
01/07/2021	Opening Balance				21.63 CI
01/07/2021	Close Period Journal		21.63		0.00 DI
	_		21.63		0.00 DI
(Income Tax)	Schuffelen, Gillian - Pension (Account Based Pens	ion 4) (SCHGIL00170P)			
01/07/2021	Opening Balance				21.63 CI
01/07/2021	Close Period Journal		21.63		0.00 DF
	(50000)		21.63		0.00 DF
ontributions T					
	Tax) Schuffelen, Frank - Accumulation (SCHFRAC	<u>00001A)</u>			
01/07/2021	Opening Balance			0.750.00	3,750.00 DI
01/07/2021	Close Period Journal			3,750.00	0.00 DF
	-			3,750.00	0.00 DI
	Tax) Schuffelen, Gillian - Accumulation (SCHGIL0	<u>0001A)</u>			
01/07/2021	Opening Balance			0 750 00	3,750.00 DF
01/07/2021	Close Period Journal			3,750.00 3,750.00	0.00 DF
				3,750.00	0.00 DI
ensions Paid (
(Pensions Pai	d) Schuffelen, Frank - Pension (Account Based Pe	nsion) (SCHFRA00002P)			
01/07/2021	Opening Balance				10,020.00 DI
01/07/2021	Close Period Journal			10,020.00	0.00 DI
	_			10,020.00	0.00 DI
(Pensions Pai	d) Schuffelen, Frank - Pension (Account Based Pe	nsion 2) (SCHFRA00032P)			
01/07/2021	Opening Balance				5,670.00 DI
01/07/2021	Close Period Journal			5,670.00	0.00 DI
	_			5,670.00	0.00 DI
	d) Schuffelen, Frank - Pension (Account Based Pe	nsion 3) (SCHFRA00118P)			
01/07/2021	Opening Balance				3,575.00 DI
01/07/2021	Close Period Journal			3,575.00	0.00 DF
	_			3,575.00	0.00 DF

As at 30 June 2022

Transaction Date	Description	Units Debit	Credit	Balance
(Pensions Pai	id) Schuffelen, Frank - Pension (Account Ba	sed Pension 5) (SCHFRA00274P)		
21/05/2022	System Member Journals	30,220.00		30,220.00 DI
		30,220.00		30,220.00 DI
(Pensions Pai	id) Schuffelen, Frank - Pension (Account Ba	sed Pension 6) (SCHFRA00279P)		
21/05/2022	System Member Journals	3,100.00		3,100.00 DF
		3,100.00		3,100.00 DF
(Pensions Pai	d) Schuffelen, Gillian - Pension (Account Ba	ased Pension) (SCHGIL00002P)		
01/07/2021	Opening Balance			11,970.00 DF
01/07/2021	Close Period Journal		11,970.00	0.00 DF
			11,970.00	0.00 DF
(Pensions Pai	d) Schuffelen, Gillian - Pension (Account Ba	ased Pension 2) (SCHGIL00035P)		
01/07/2021	Opening Balance			5,190.00 DF
01/07/2021	Close Period Journal		5,190.00	0.00 DF
			5,190.00	0.00 DF
(Pensions Pai	d) Schuffelen, Gillian - Pension (Account Ba	ased Pension 3) (SCHGIL00122P)		
01/07/2021	Opening Balance			3,575.00 DF
01/07/2021	Close Period Journal		3,575.00	0.00 DF
			3,575.00	0.00 DF
Pensions Pai	d) Schuffelen, Gillian - Pension (Account Ba	ased Pension 5) (SCHGIL00278P)		
21/05/2022	System Member Journals	26,880.00		26,880.00 DF
		26,880.00		26,880.00 DF
(Pensions Pai	d) Schuffelen, Gillian - Pension (Account Ba	ased Pension 6) (SCHGIL00283P)		
21/05/2022	System Member Journals	2,717.48		2,717.48 DF
		2,717.48		2,717.48 DI
nefits Paid/Tr	ransfers Out (54500)			
		(Account Based Pension 5) (SCHFRA00274P)		
•				
21/06/2022	System Member Journals			960.000.00 DF
21/06/2022	System Member Journals	960,000.00		
21/06/2022 (Benefits Paid		960,000.00 960,000.00		
(Benefits Paid	/Transfers Out) Schuffelen, Frank - Pension	960,000.00 960,000.00 (Account Based Pension 6) (SCHFRA00279P)		960,000.00 DF
		960,000.00 960,000.00 h (Account Based Pension 6) (SCHFRA00279P) 294,000.00		960,000.00 DF 294,000.00 DF
(<u>Benefits Paid</u> 21/06/2022	/ <u>/Transfers Out) Schuffelen, Frank - Pension</u> System Member Journals	960,000.00 960,000.00 (Account Based Pension 6) (SCHFRA00279P) 294,000.00 294,000.00		960,000.00 DF 294,000.00 DF
(<u>Benefits Paid</u> 21/06/2022 (Benefits Paid	/Transfers Out) Schuffelen, Frank - Pension System Member Journals //Transfers Out) Schuffelen, Gillian - Pensior	960,000.00 960,000.00 960,000.00 960,000.00 960,000.00 294,000.00 294,000.00 n (Account Based Pension 5) (SCHGIL00278P)		960,000.00 DF 294,000.00 DF 294,000.00 DF
(<u>Benefits Paid</u> 21/06/2022 (Benefits Paid	/ <u>/Transfers Out) Schuffelen, Frank - Pension</u> System Member Journals	960,000.00 960,000.00 n (Account Based Pension 6) (SCHFRA00279P) 294,000.00 294,000.00 n (Account Based Pension 5) (SCHGIL00278P) 1,030,000.00		960,000.00 DF 294,000.00 DF 294,000.00 DF 1,030,000.00 DF
(<u>Benefits Paid</u> 21/06/2022 (<u>Benefits Paid</u> 21/06/2022	/ <u>Transfers Out) Schuffelen, Frank - Pension</u> System Member Journals / <u>/Transfers Out) Schuffelen, Gillian - Pensior</u> System Member Journals	960,000.00 960,000.00 960,000.00 960,000.00 294,000.00 294,000.00 n (Account Based Pension 5) (SCHGIL00278P) 1,030,000.00 1,030,000.00		960,000.00 DF 294,000.00 DF 294,000.00 DF 1,030,000.00 DF
(Benefits Paid 21/06/2022 (Benefits Paid 21/06/2022 (Benefits Paid	/ <u>Transfers Out) Schuffelen, Frank - Pension</u> System Member Journals / <u>Transfers Out) Schuffelen, Gillian - Pensior</u> System Member Journals / <u>Transfers Out) Schuffelen, Gillian - Pensior</u>	960,000.00 960,000.00 960,000.00 1 (Account Based Pension 6) (SCHFRA00279P) 294,000.00 294,000.00 1,030,000.00 1,030,000.00 n (Account Based Pension 6) (SCHGIL00283P)		960,000.00 DF 294,000.00 DF 294,000.00 DF 1,030,000.00 DF 1,030,000.00 DF
(<u>Benefits Paid</u> 21/06/2022 (<u>Benefits Paid</u> 21/06/2022	/ <u>Transfers Out) Schuffelen, Frank - Pension</u> System Member Journals / <u>/Transfers Out) Schuffelen, Gillian - Pensior</u> System Member Journals	960,000.00 960,000.00 960,000.00 (Account Based Pension 6) (SCHFRA00279P) 294,000.00 294,000.00 n (Account Based Pension 5) (SCHGIL00278P) 1,030,000.00 n (Account Based Pension 6) (SCHGIL00283P) 294,000.00		960,000.00 DF 294,000.00 DF 294,000.00 DF 1,030,000.00 DF 1,030,000.00 DF 294,000.00 DF
(Benefits Paid 21/06/2022 (Benefits Paid 21/06/2022 (Benefits Paid 21/06/2022	/ <u>Transfers Out</u>) Schuffelen, Frank - Pension System Member Journals / <u>Transfers Out</u>) Schuffelen, Gillian - Pension System Member Journals / <u>Transfers Out</u>) Schuffelen, Gillian - Pension System Member Journals	960,000.00 960,000.00 960,000.00 1 (Account Based Pension 6) (SCHFRA00279P) 294,000.00 294,000.00 1,030,000.00 1,030,000.00 n (Account Based Pension 6) (SCHGIL00283P)		960,000.00 DF 294,000.00 DF 294,000.00 DF 1,030,000.00 DF 1,030,000.00 DF 294,000.00 DF
(Benefits Paid 21/06/2022 (Benefits Paid 21/06/2022 (Benefits Paid 21/06/2022 ernal Transfe	//Transfers Out) Schuffelen, Frank - Pension System Member Journals //Transfers Out) Schuffelen, Gillian - Pension System Member Journals //Transfers Out) Schuffelen, Gillian - Pension System Member Journals	960,000.00 960,000.00 960,000.00 n (Account Based Pension 6) (SCHFRA00279P) 294,000.00 294,000.00 n (Account Based Pension 5) (SCHGIL00278P) 1,030,000.00 1,030,000.00 n (Account Based Pension 6) (SCHGIL00283P) 294,000.00 294,000.00		960,000.00 DF 294,000.00 DF 294,000.00 DF 1,030,000.00 DF 1,030,000.00 DF 294,000.00 DF
(Benefits Paid 21/06/2022 (Benefits Paid 21/06/2022 (Benefits Paid 21/06/2022 ernal Transfe (Internal Trans	VTransfers Out) Schuffelen, Frank - Pension System Member Journals VTransfers Out) Schuffelen, Gillian - Pension System Member Journals VTransfers Out) Schuffelen, Gillian - Pension System Member Journals	960,000.00 960,000.00 960,000.00 n (Account Based Pension 6) (SCHFRA00279P) 294,000.00 294,000.00 n (Account Based Pension 5) (SCHGIL00278P) 1,030,000.00 1,030,000.00 n (Account Based Pension 6) (SCHGIL00283P) 294,000.00 294,000.00	462 874 11	960,000.00 DF 294,000.00 DF 294,000.00 DF 1,030,000.00 DF 294,000.00 DF 294,000.00 DF
(Benefits Paid 21/06/2022 (Benefits Paid 21/06/2022 (Benefits Paid 21/06/2022 ernal Transfe (Internal Trans 01/07/2021	VTransfers Out) Schuffelen, Frank - Pension System Member Journals VTransfers Out) Schuffelen, Gillian - Pension System Member Journals VTransfers Out) Schuffelen, Gillian - Pension System Member Journals ers In (56100) sfers In) Schuffelen, Frank - Accumulation (S Commutation	960,000.00 960,000.00 960,000.00 n (Account Based Pension 6) (SCHFRA00279P) 294,000.00 294,000.00 n (Account Based Pension 5) (SCHGIL00278P) 1,030,000.00 1,030,000.00 n (Account Based Pension 6) (SCHGIL00283P) 294,000.00 294,000.00	462,874.11	960,000.00 DF 294,000.00 DF 294,000.00 DF 1,030,000.00 DF 294,000.00 DF 294,000.00 DF 294,000.00 DF 294,000.00 DF
(Benefits Paid 21/06/2022 (Benefits Paid 21/06/2022 (Benefits Paid 21/06/2022 ernal Transfe (Internal Trans	VTransfers Out) Schuffelen, Frank - Pension System Member Journals VTransfers Out) Schuffelen, Gillian - Pension System Member Journals VTransfers Out) Schuffelen, Gillian - Pension System Member Journals	960,000.00 960,000.00 960,000.00 n (Account Based Pension 6) (SCHFRA00279P) 294,000.00 294,000.00 n (Account Based Pension 5) (SCHGIL00278P) 1,030,000.00 1,030,000.00 n (Account Based Pension 6) (SCHGIL00283P) 294,000.00 294,000.00	462,874.11 262,017.69 139,512.83	960,000.00 DF 960,000.00 DF 294,000.00 DF 294,000.00 DF 1,030,000.00 DF 294,000.00 DF 294,000.00 DF 294,000.00 DF 294,000.00 DF 294,000.00 DF 864,404.63 CF

1,007,396.40

1,007,396.40 CR

Transaction Date	Description	Units Debit	Credit	Balance
(Internal Trans	sfers In) Schuffelen, Frank - Pension (Account I	Based Pension 4) (SCHFRA00166P)		
01/07/2021	Opening Balance			121,250.00 CF
01/07/2021	Close Period Journal	121,250.00		0.00 DF
		121,250.00		0.00 DF
(Internal Trans	sfers In) Schuffelen, Frank - Pension (Account I	Based Pension 5) (SCHFRA00274P)		
01/07/2021	New Pension Member		1,007,396.40	1,007,396.40 CF
			1,007,396.40	1,007,396.40 CF
(Internal Trans	sfers In) Schuffelen, Frank - Pension (Account I	Based Pension 6) (SCHFRA00279P)		
08/03/2022	New Pension Member		300,000.00	300,000.00 CF
			300,000.00	300,000.00 CF
(Internal Trans	sfers In) Schuffelen, Gillian - Accumulation (SC	HGIL00001A)		
01/07/2021	Commutation		552,659.13	552,659.13 CF
01/07/2021	Commutation		239,840.05	792,499.18 CF
01/07/2021	Commutation		139,512.81	932,011.99 CF
01/07/2021	Commutation		142,991.77	1,075,003.76 CF
			1,075,003.76	1,075,003.76 CF
(Internal Trans	sfers In) Schuffelen, Gillian - Pension (Account	Based Pension 4) (SCHGIL00170P)		
01/07/2021	Opening Balance			121,250.00 CF
01/07/2021	Close Period Journal	121,250.00		0.00 DF
		121,250.00		0.00 DF
(Internal Trans	sfers In) Schuffelen, Gillian - Pension (Account	Based Pension 5) (SCHGIL00278P)		
01/07/2021	New Pension Member		1,075,003.76	1,075,003.76 CF
			1,075,003.76	1,075,003.76 CF
(Internal Trans	sfers In) Schuffelen, Gillian - Pension (Account	Based Pension 6) (SCHGIL00283P)		
08/03/2022	New Pension Member		300,000.00	300,000.00 CF
			300,000.00	300,000.00 CF
ernal Transfe	ers Out (57100)			
	sfers Out) Schuffelen, Frank - Accumulation (S0			
01/07/2021	Opening Balance			121,250.00 DF
01/07/2021	Close Period Journal		121,250.00	0.00 DF
01/07/2021	New Pension Member	1,007,396.40	121,200.00	1,007,396.40 DF
08/03/2022	New Pension Member	300,000.00		1,307,396.40 DF
00,00,2022		1,307,396.40	121,250.00	1,307,396.40 DF
(Internal Trans	sfers Out) Schuffelen, Frank - Pension (Accoun			.,
01/07/2021	Commutation	462,874.11		462,874.11 DF
01/01/2021	Commutation	462,874.11		462,874.11 DF
(Internal Trans	ofers ()t) Schuffelen Frank Dancian (Account			402,074.11 D
	sfers Out) Schuffelen, Frank - Pension (Accoun			000.047.00 D
01/07/2021	Commutation	262,017.69		262,017.69 DF
<i></i>		262,017.69		262,017.69 DF
(Internal Trans	sfers Out) Schuffelen, Frank - Pension (Accoun			
	Commutation	139,512.83		139,512.83 DF
01/07/2021				430 E43 03 DE
		139,512.83		139,512.83 DR
	sfers Out) Schuffelen, Frank - Pension (Accoun			139,512.63 DF

Transaction Date	Description	Units Debit	Credit	Balance
		142,991.77		142,991.77 D
(Internal Trans	fers Out) Schuffelen, Gillian - Accumulation (SCHG	IL00001A)		
01/07/2021	Opening Balance			121,250.00 D
01/07/2021	Close Period Journal		121,250.00	0.00 D
01/07/2021	New Pension Member	1,075,003.76		1,075,003.76 D
08/03/2022	New Pension Member	300,000.00		1,375,003.76 D
		1,375,003.76	121,250.00	1,375,003.76 D
(Internal Trans	fers Out) Schuffelen, Gillian - Pension (Account Ba	sed Pension) (SCHGIL00002P)		
01/07/2021	Commutation	552,659.13		552,659.13 DI
		552,659.13		552,659.13 DI
(Internal Trans		sed Pension 2) (SCHGIL00035P)		
01/07/2021	Commutation	239,840.05		239,840.05 DI
	—	239,840.05		239,840.05 DI
(Internal Trans		sed Pension 3) (SCHGIL00122P)		· · · · · · · · · · · · · · · · · · ·
)1/07/2021 (Commutation	139,512.81		139,512.81 DI
		139,512.81		139,512.81 DI
(Internal Trans		sed Pension 4) (SCHGIL00170P)		· · ·
01/07/2021	Commutation	142,991.77		142,991.77 D
		142,991.77		142,991.77 D
	(69,199)	,		,
nk Accounts				
	nsland 23282669 (BQL23282669)			
23/06/2022	entries 23/06/2022 to 30/06/2022 from bank statement	963.16		963.16 D
23/06/2022	entries from 23/06/2022 to 30/06/2022 from		2,579,765.44	2,578,802.28 C
30/06/2022	bank statement POSTING CASHBOOK - BOQ 2669	2,665,704.68		86,902.40 D
		_,,		·
30/06/2022	POSTING CASHBOOK - BOQ 2669		84,487.39	2,415.01 DI
		2,666,667.84	2,664,252.83	2,415.01 DI
CUA 5109214	4 (CUA51092144)			
01/07/2021	Opening Balance			1,000.79 DF
30/06/2022	POSTING CASHBOOK CUA 2144	9,122.52		10,123.31 DI
30/06/2022	POSTING CASHBOOK CUA 2144		10,123.31	0.00 D
	—	9,122.52	10,123.31	0.00 D
CUA 5109492				
	Opening Balance			5,505.24 DI
01/07/2021		180,488.36		185,993.60 D
01/07/2021 30/06/2022	POST CASHBOOK CUA 4929	100,400.00		
	POST CASHBOOK CUA 4929 POST CASHBOOK CUA 4929	100,400.00	185,993.53	0.07 D
30/06/2022		100,100,000	185,993.53 0.07	
30/06/2022 30/06/2022	POST CASHBOOK CUA 4929	180,488.36	,	0.00 DI
30/06/2022 30/06/2022 30/06/2022	POST CASHBOOK CUA 4929		0.07	0.00 DI
30/06/2022 30/06/2022 30/06/2022	POST CASHBOOK CUA 4929 clearing account 		0.07	0.00 D 0.00 D
30/06/2022 30/06/2022 30/06/2022 <u>CUA 5109627</u> 01/07/2021	POST CASHBOOK CUA 4929 clearing account <u>4 (CUA51096274)</u> Opening Balance		0.07	0.00 DI 0.00 DI 100,004.11 DI
30/06/2022 30/06/2022 30/06/2022 <u>CUA 5109627</u> 01/07/2021 30/06/2022	POST CASHBOOK CUA 4929 clearing account <u>4 (CUA51096274)</u> Opening Balance POSTING CASHBOOK CUA 6274	180,488.36	0.07 185,993.60	0.00 DF 0.00 DF 100,004.11 DF 102,462.97 DF
30/06/2022 30/06/2022 30/06/2022 <u>CUA 5109627</u> 01/07/2021	POST CASHBOOK CUA 4929 clearing account <u>4 (CUA51096274)</u> Opening Balance	180,488.36	0.07	0.07 DF 0.00 DF 0.00 DF 100,004.11 DF 102,462.97 DF 0.00 DF 0.00 DF

Balance	Credit	Debit	Units	Description	Transaction Date
9.42 D				Opening Balance	01/07/2021
8.42 D	1.00			entries 23/06/2022 to 30/06/2022 from bank statement	23/06/2022
250,724.09 D		250,715.67		POSTING CASHBOOK S12	30/06/2022
0.00 D	250,724.09			POSTING CASHBOOK S12	80/06/2022 POST
0.00 D	250,725.09	250,715.67			
				<u>: 14764105 S12.1 (HBS14764105S121)</u>	Heritage Bank
2.30 D				Opening Balance	01/07/2021
1.30 D	1.00			entries 23/06/2022 to 30/06/2022 from bank statement	23/06/2022
250,653.96 D		250,652.66		POSTING CASHBOOK S12.1	30/06/2022
0.00 D	250,653.96			0/06/2022 POSTING CASHBOOK S12.1	
0.00 D	250,654.96	250,652.66			
				<u> </u>	Heritage Bank
40,043.57 D				Opening Balance	01/07/2021
40,042.57 D	1.00			entries 23/06/2022 to 30/06/2022 from bank	23/06/2022
304,072.40 D		264,029.83		statement POSTING CASHBOOK S12.2	30/06/2022
0.00 D	304,072.40			POSTING CASHBOOK S12.2	30/06/2022
0.00 D	304,073.40	264,029.83		—	
				<u></u>	Heritage Bank
1.05 D				Opening Balance	01/07/2021
0.05 D	1.00			entries 23/06/2022 to 30/06/2022 from bank	23/06/2022
2 507 012 80 0		2 507 012 94		statement POSTING CASHBOOK S13	30/06/2022
2,597,912.89 D 0.00 D	2,597,912.89	2,597,912.84		POSTING CASHBOOK S13	30/06/2022
0.00 D	2,597,913.89	2,597,912.84			50/00/2022
				<u>(14764105 S26 (HBS14764105S26)</u>	Heritage Bank
96,799.61 D				Opening Balance	01/07/2021
139,622.60 D		42,822.99		POSTING CASHBOOK S26	30/06/2022
0.00 D	139,622.60	·		POSTING CASHBOOK S26	30/06/2022
0.00 D	139,622.60	42,822.99		—	
					Heritage Bank
250,026.37 D				Opening Balance	01/07/2021
420,951.10 D		170,924.73		POSTING CASHBOOK S26.1	30/06/2022
0.00 D	420,951.10			POSTING CASHBOOK S26.1	30/06/2022
0.00 D	420,951.10	170,924.73			
				<u>14764105 S26.2 (HBS14764105S262)</u>	Heritage Bank
250,026.37 D				Opening Balance	01/07/2021
930,038.79 D		680,012.42		POSTING CASHBOOK S26.2	30/06/2022
0.00 D	930,038.79			POSTING CASHBOOK S26.2	30/06/2022
0.00 D	930,038.79	680,012.42			
				<u>Markets Cash A/C (SaxoCapital)</u>	Saxo Capital N
1,357.84 D				Opening Balance	01/07/2021
1,651.96 D		294.12		DIST PAID	16/07/2021
87,964.58 C	89,616.54			SHARE PURCHASE	12/08/2021
50,239.39 C		37,725.19		SALE OF SHARES	01/09/2021
50,057.39 C		182.00		DIV PAID	29/09/2021

Transaction Date	Description	Units	Debit	Credit	Balance \$
19/10/2021	DIST PAID		69.47		49,987.92 CR
13/12/2021	SALE OF SHARES		49,987.92		0.00 DR
	—		88,258.70	89,616.54	0.00 DR
SelfWealth Ca	ash A/C (SelfWealth)				
01/07/2021	Opening Balance				1,982.00 DR
02/07/2021	SALE OF SHARES		5,374.06		7,356.06 DR
05/07/2021	share purchase			37,860.20	30,504.14 CR
03/08/2021	share purchase			69,459.42	99,963.56 CR
03/08/2021	SALE OF SHARES		41,609.37		58,354.19 CR
01/09/2021	SHARE PURCHASE			35,006.98	93,361.17 CR
01/09/2021	SALE OF SHARES		35,407.70		57,953.47 CR
04/10/2021	SHARE PURCHASE			33,781.40	91,734.87 CR
04/10/2021	SALE OF SHARES		33,121.08		58,613.79 CR
13/12/2021	SALE OF SHARES		73,770.00		15,156.21 DR
14/12/2021	SHARE PURCHASE			114,460.90	99,304.69 CR
04/05/2022	SALE OF SHARES		96,337.00		2,967.69 CR
30/06/2022	BROKAGE FEES AND TRANSFERS			107,032.31	110,000.00 CR
30/06/2022	TRANSFER		110,000.00		0.00 DR
	—		395,619.21	397,601.21	0.00 DR
Distributions Re	eceivable (61800)				
Alpha Bit Unit	Trust (ALPHAUNITTRUST)				
01/07/2021	Opening Balance				600.26 DR
06/05/2022	TAKING UP DIST AND SALE OF UNITS FROM ALPHA BIT UNIT TRUST			600.26	0.00 DR
Cum days Dalataana				600.26	0.00 DR
Sundry Debtors					
Sundry Debto					
08/10/2021	DIV PAID BUT NOT YET RECEIVED		13.86		13.86 DR
30/03/2022	DIVIDEND PAID BUT NOT RECEIVED		175.00		188.86 DR
			188.86		188.86 DR
	<u>l Companies (Australian) (77600)</u>				
Als Limited (A	LQ.AX)				
05/07/2021	share purchase	1,450.00	18,966.00		18,966.00 DR
03/08/2021	SALE OF SHARES	(1,450.00)		18,966.00	0.00 DR
		0.00	18,966.00	18,966.00	0.00 DR
Boral Limited.	(BLD.AX)				
01/07/2021	Opening Balance	500.00			3,675.00 DR
01/07/2021	Revaluation - 01/07/2021 @ \$7.360000 (System Price) - 500.000000 Units on hand		5.00		3,680.00 DR
03/08/2021	SALE OF SHARES	(500.00)		3,474.50	205.50 DR
03/08/2021	Unrealised Gain writeback as at 03/08/2021			200.50	5.00 DR
07/03/2022	Revaluation - 07/03/2022 @ \$0.000000 - 0.000000 Units on hand			5.00	0.00 DR
		0.00	5.00	3,680.00	0.00 DR
Bank Of Quee	ensland Limited. (BOQ.AX)				
01/07/2021	Opening Balance	100.00			911.00 DR

Transaction Date	Description	Units	Debit	Credit	Balance
01/07/2021	Revaluation - 01/07/2021 @ \$8.980000 (System Price) - 100.000000 Units on hand			13.00	898.00 DF
01/09/2021	SALE OF SHARES	(100.00)		860.69	37.31 DF
01/09/2021	Unrealised Gain writeback as at 01/09/2021			50.31	13.00 CF
07/03/2022	Revaluation - 07/03/2022 @ \$0.000000 - 0.000000 Units on hand		13.00	004.00	0.00 DF
Diverse Cto		0.00	13.00	924.00	0.00 DF
•	el Limited (BSLAX)	000.00	10.004.00		
05/07/2021 03/08/2021	share purchase SALE OF SHARES	860.00 (860.00)	18,894.20	18,894.20	18,894.20 DF 0.00 DF
03/00/2021	SALE OF SHARES	0.00	18,894.20	18,894.20	0.00 DF
Commonwealt	th Bank Of Australia. (CBA.AX)		10,00 1120	10,00 1120	
01/07/2021	Opening Balance	91.00			9,088.17 DF
01/07/2021	Revaluation - 01/07/2021 @ \$98.700000 (System Price) - 91.000000 Units on hand	01.00		106.47	8,981.70 DF
13/12/2021	SALE OF SHARES	(91.00)		7,761.52	1,220.18 DF
13/12/2021	Unrealised Gain writeback as at 13/12/2021	· · · ·		1,326.65	106.47 CF
14/12/2021	SHARE PURCHASE	100.00	9,775.00		9,668.53 DF
07/03/2022	Revaluation - 07/03/2022 @ \$94.640000 (System Price) - 100.000000 Units on hand		-,	204.53	9,464.00 DF
04/05/2022	SALE OF SHARES	(100.00)		9,775.00	311.00 CF
20/06/2022	Revaluation - 20/06/2022 @ \$0.000000 -		311.00		0.00 DF
	0.000000 Units on hand	0.00	10,086.00	19,174.17	0.00 DF
Vaneck China	New Economy Etf (CNEW.AX)		· · · · ·		
14/12/2021	SHARE PURCHASE	1,000.00	9,930.00		9,930.00 DF
07/03/2022	Revaluation - 07/03/2022 @ \$8.430000 (System Price) - 1,000.000000 Units on hand			1,500.00	8,430.00 DF
04/05/2022	SALE OF SHARES	(1,000.00)		9,930.00	1,500.00 CF
20/06/2022	Revaluation - 20/06/2022 @ \$0.000000 -		1,500.00		0.00 DF
	0.000000 Units on hand	0.00	11,430.00	11,430.00	0.00 DR
Domino`s Pizz	a Group Plc (DOM.L)				
12/08/2021	SHARE PURCHASE	130.00	19,832.49		19,832.49 DF
13/12/2021	SALE OF SHARES	(130.00)	-,	19,832.49	0.00 DF
		0.00	19,832.49	19,832.49	0.00 DF
Dusk Group Li	imited (DSK.AX)				
01/07/2021	Opening Balance	4,000.00			14,600.00 DF
01/07/2021	Revaluation - 01/07/2021 @ \$3.700000 (System Price) - 4,000.000000 Units on hand		200.00		14,800.00 DF
01/09/2021	SALE OF SHARES	(4,000.00)		13,955.19	844.81 DF
01/09/2021	Unrealised Gain writeback as at 01/09/2021			644.81	200.00 DF
07/03/2022	Revaluation - 07/03/2022 @ \$0.000000 - 0.000000 Units on hand			200.00	0.00 DF
		0.00	200.00	14,800.00	0.00 DF
Betashares Gl	obal Sustainability Leaders Etf (ETHI.AX)				
14/12/2021	SHARE PURCHASE	440.00	5,878.40		5,878.40 DF

Balance	Credit	Debit	Units	Description	Transaction Date
4,884.00 D	994.40			Revaluation - 07/03/2022 @ \$11.100000 (System Price) - 440.000000 Units on hand	07/03/2022
994.40 C	5,878.40		(440.00)	SALE OF SHARES	04/05/2022
0.00 D		994.40		Revaluation - 20/06/2022 @ \$0.000000 - 0.000000 Units on hand	20/06/2022
0.00 D	6,872.80	6,872.80	0.00		
			<u>(GGUS.AX)</u>	eared Us Equity Fund Currency Hedged (hedgefund	Betashares Ge
9,727.50 D		9,727.50	250.00	SHARE PURCHASE	14/12/2021
7,742.50 D	1,985.00			Revaluation - 07/03/2022 @ \$30.970000 (System Price) - 250.000000 Units on hand	07/03/2022
1,985.00 C	9,727.50		(250.00)	SALE OF SHARES	04/05/2022
0.00 D	11 710 50	1,985.00	0.00	Revaluation - 20/06/2022 @ \$0.000000 - 0.000000 Units on hand	20/06/2022
0.00 D	11,712.50	11,712.50	0.00		
			6 6 6 7 7	Ils Limited (HMX.AX)	
736.00 D	40.00		8,000.00	Opening Balance	01/07/2021
720.00 D	16.00			Revaluation - 01/07/2021 @ \$0.090000 (System Price) - 8,000.000000 Units on hand	01/07/2021
189.50 C	909.50		(8,000.00)	SALE OF SHARES	13/12/2021
16.00 C		173.50		Unrealised Gain writeback as at 13/12/2021	13/12/2021
0.00 D		16.00		Revaluation - 07/03/2022 @ \$0.000000 - 0.000000 Units on hand	07/03/2022
0.00 D	925.50	189.50	0.00		
				Limited (IEL.AX)	Idp Education
16,532.40 D		16,532.40	460.00	SHARE PURCHASE	04/10/2021
0.00 D	16,532.40		(460.00)	SALE OF SHARES	13/12/2021
0.00 D	16,532.40	16,532.40	0.00		
				<i>F</i>	IGO Limited (I
4,752.50 D		4,752.50	500.00	share purchase	03/08/2021
19,587.42 D		14,834.92	1,500.00	share purchase	03/08/2021
0.00 D	19,587.42		(2,000.00)	SALE OF SHARES	04/10/2021
0.00 D	19,587.42	19,587.42	0.00		
				/lid-cap Etf (IJH.AX)	Ishares S&p N
9,729.25 D		9,729.25	25.00	SHARE PURCHASE	14/12/2021
8,671.25 D	1,058.00			Revaluation - 07/03/2022 @ \$346.850000 (System Price) - 25.000000 Units on hand	07/03/2022
1,058.00 C	9,729.25		(25.00)	SALE OF SHARES	04/05/2022
0.00 D		1,058.00		Revaluation - 20/06/2022 @ \$0.000000 - 0.000000 Units on hand	20/06/2022
0.00 D	10,787.25	10,787.25	0.00		
				<u>I 100 Etf (IOO.AX)</u>	Ishares Global
9,787.50 D		9,787.50	90.00	SHARE PURCHASE	14/12/2021
8,568.90 D	1,218.60			Revaluation - 07/03/2022 @ \$95.210000 (System Price) - 90.000000 Units on hand	07/03/2022
1,218.60 C	9,787.50		(90.00)	SALE OF SHARES	04/05/2022
0.00 D		1,218.60		Revaluation - 20/06/2022 @ \$0.000000 - 0.000000 Units on hand	20/06/2022

Balance	Credit	Debit	Units	Description	Transaction Date
				00 Etf (IVV.AX2)	Ishares S&p 5
9,879.90 I		9,879.90	15.00	SHARE PURCHASE	14/12/2021
8,675.40 [1,204.50			Revaluation - 07/03/2022 @ \$578.360000 (System Price) - 15.000000 Units on hand	07/03/2022
1,204.50 (9,879.90		(15.00)	SALE OF SHARES	04/05/2022
0.00 [1,204.50		Revaluation - 20/06/2022 @ \$0.000000 -	20/06/2022
0.00	11,084.40	11,084.40	0.00	0.000000 Units on hand	
		,		arths Limited (LYC.AX)	l vnas Rare F:
4,566.00 [4,566.00	600.00	share purchase	03/08/2021
18,987.00 [14,421.00	1,900.00	share purchase	03/08/2021
		14,421.00	·		
0.00 [18,987.00	40.007.00	(2,500.00)	SALE OF SHARES	13/12/2021
0.00	18,987.00	18,987.00	0.00	—	
				urces Limited (MIN.AX)	
3,761.10			70.00	Opening Balance	01/07/2021
3,735.20 [25.90			Revaluation - 01/07/2021 @ \$53.360000 (System Price) - 70.000000 Units on hand	01/07/2021
295.70 [3,439.50		(70.00)	SALE OF SHARES	01/09/2021
25.90 (321.60			Unrealised Gain writeback as at 01/09/2021	01/09/2021
0.00 [25.90		Revaluation - 07/03/2022 @ \$0.000000 - 0.000000 Units on hand	07/03/2022
0.00	3,787.00	25.90	0.00		
				ed (MYS.AX)	Mystate Limite
4,705.69 [4,705.69	900.00	SHARE PURCHASE	12/08/2021
0.00 [4,705.69		(900.00)	SALE OF SHARES	01/09/2021
0.00 [4,705.69	4,705.69	0.00		
				ng Limited (MZZ.AX)	Matador Minin
720.00 [1,600.00	Opening Balance	01/07/2021
736.00 [16.00		Revaluation - 01/07/2021 @ \$0.460000 (System Price) - 1,600.000000 Units on hand	01/07/2021
169.50 (905.50		(1,600.00)	SALE OF SHARES	13/12/2021
16.00 [185.50		Unrealised Gain writeback as at 13/12/2021	13/12/2021
0.00 [16.00			Revaluation - 07/03/2022 @ \$0.000000 - 0.000000 Units on hand	07/03/2022
0.00	921.50	201.50	0.00		
				asdaq 100 Etf (NDQ.AX)	Betashares Na
9,391.20 [9,391.20	260.00	SHARE PURCHASE	14/12/2021
7,623.20 [1,768.00			Revaluation - 07/03/2022 @ \$29.320000 (System Price) - 260.000000 Units on hand	07/03/2022
1,768.00 (9,391.20		(260.00)	SALE OF SHARES	04/05/2022
0.00 [1,768.00		Revaluation - 20/06/2022 @ \$0.000000 -	20/06/2022
0.00	11,159.20	11,159.20	0.00	0.000000 Units on hand	
	,	,		ment Co. Holdings Limited (NEC.AX)	Nine Entertain
3,201.00 [1,100.00	Opening Balance	01/07/2021
3,168.00 [33.00		1,100.00	Revaluation - 01/07/2021 @ \$2.880000 (System Price) - 1,100.000000 Units on hand	01/07/2021

Transaction Date	Description	Units	Debit	Credit	Balance
02/07/2021	SALE OF SHARES	(1,100.00)		3,309.50	141.50 CI
02/07/2021	Unrealised Gain writeback as at 02/07/2021		108.50		33.00 CI
07/03/2022	Revaluation - 07/03/2022 @ \$0.000000 - 0.000000 Units on hand		33.00		0.00 DF
		0.00	141.50	3,342.50	0.00 DF
<u>Oz Minerals Li</u>	imited (OZL.AX)				
01/07/2021	Opening Balance	100.00			2,248.00 DF
01/07/2021	Revaluation - 01/07/2021 @ \$22.140000 (System Price) - 100.000000 Units on hand			34.00	2,214.00 DF
02/07/2021	SALE OF SHARES	(100.00)		2,550.00	336.00 CF
02/07/2021	Unrealised Gain writeback as at 02/07/2021		302.00		34.00 CF
07/03/2022	Revaluation - 07/03/2022 @ \$0.000000 - 0.000000 Units on hand		34.00		0.00 DF
		0.00	336.00	2,584.00	0.00 DF
Vaneck Msci I	nternational Quality Etf (QUAL.AX)				
14/12/2021	SHARE PURCHASE	230.00	10,191.30		10,191.30 DF
07/03/2022	Revaluation - 07/03/2022 @ \$36.680000 (System Price) - 230.000000 Units on hand			1,754.90	8,436.40 DF
04/05/2022	SALE OF SHARES	(230.00)		10,191.30	1,754.90 CF
20/06/2022	Revaluation - 20/06/2022 @ \$0.000000 - 0.000000 Units on hand		1,754.90		0.00 DF
		0.00	11,946.20	11,946.20	0.00 DF
Race Oncolog	y Ltd (RAC.AX)				
01/07/2021	Opening Balance	4,000.00			14,680.00 DF
01/07/2021	Revaluation - 01/07/2021 @ \$3.690000 (System Price) - 4,000.000000 Units on hand		80.00		14,760.00 DF
13/12/2021	SALE OF SHARES	(4,000.00)		13,057.07	1,702.93 DF
13/12/2021	Unrealised Gain writeback as at 13/12/2021			1,622.93	80.00 DF
14/12/2021	SHARE PURCHASE	3,000.00	10,290.00		10,370.00 DF
07/03/2022	Revaluation - 07/03/2022 @ \$2.550000 (System Price) - 3,000.000000 Units on hand			2,720.00	7,650.00 DF
04/05/2022	SALE OF SHARES	(3,000.00)		10,290.00	2,640.00 CF
20/06/2022	Revaluation - 20/06/2022 @ \$0.000000 - 0.000000 Units on hand		2,640.00		0.00 DF
		0.00	13,010.00	27,690.00	0.00 DF
Reece Limited					
01/07/2021	Opening Balance	150.00			3,541.50 DF
01/07/2021	Revaluation - 01/07/2021 @ \$22.900000 (System Price) - 150.000000 Units on hand			106.50	3,435.00 DF
03/08/2021	share purchase	450.00	10,935.00		14,370.00 DF
01/09/2021	SALE OF SHARES	(600.00)		14,364.50	5.50 DF
01/09/2021	Unrealised Gain writeback as at 01/09/2021			112.00	106.50 CF
07/03/2022	Revaluation - 07/03/2022 @ \$0.000000 - 0.000000 Units on hand		106.50		0.00 DF
		0.00	11,041.50	14,583.00	0.00 DF
Resmed Inc (F	RMD.AX)				
01/09/2021	SHARE PURCHASE	220.00	8,718.60		8,718.60 DF
01/09/2021	SHARE PURCHASE	220.00	8,742.80		17,461.40 DF

Transaction Date	Description	Units	Debit	Credit	Balance
04/10/2021	SALE OF SHARES	(440.00)		17,461.40	0.00 DF
	—	0.00	17,461.40	17,461.40	0.00 DR
Reliance Worl	dwide Corporation Limited (RWC.AX)				
03/08/2021	share purchase	3,500.00	19,950.00		19,950.00 DR
01/09/2021	SALE OF SHARES	(3,500.00)		19,950.00	0.00 DR
		0.00	19,950.00	19,950.00	0.00 DR
Spdr S&p 500	Etf Trust (SPY.AX)				
14/12/2021	SHARE PURCHASE	15.00	9,856.35		9,856.35 DR
07/03/2022	Revaluation - 07/03/2022 @ \$576.000000 (System Price) - 15.000000 Units on hand			1,216.35	8,640.00 DR
04/05/2022	SALE OF SHARES	(15.00)		9,856.35	1,216.35 CR
20/06/2022	Revaluation - 20/06/2022 @ \$0.000000 - 0.000000 Units on hand		1,216.35		0.00 DR
		0.00	11,072.70	11,072.70	0.00 DR
Vanguard Us	Total Market Shares Index Etf (VTS.AX1)				
14/12/2021	SHARE PURCHASE	30.00	10,024.50		10,024.50 DR
07/03/2022	Revaluation - 07/03/2022 @ \$290.490000 (System Price) - 30.000000 Units on hand			1,309.80	8,714.70 DR
04/05/2022	SALE OF SHARES	(30.00)		10,024.50	1,309.80 CR
20/06/2022	Revaluation - 20/06/2022 @ \$0.000000 - 0.000000 Units on hand		1,309.80		0.00 DR
		0.00	11,334.30	11,334.30	0.00 DR
Virgin Money	<u>Uk Pic (VUK.AX)</u>				
04/10/2021	SHARE PURCHASE	4,700.00	17,249.00		17,249.00 DR
13/12/2021	SALE OF SHARES	(4,700.00)		17,249.00	0.00 DR
		0.00	17,249.00	17,249.00	0.00 DR
Westpac Bank	king Corporation (WBC.AX)				
01/07/2021	Opening Balance	350.00			9,033.50 DR
01/07/2021	Revaluation - 01/07/2021 @ \$25.650000 (System Price) - 350.000000 Units on hand			56.00	8,977.50 DR
12/08/2021	SHARE PURCHASE	400.00	10,289.31		19,266.81 DR
01/09/2021	SALE OF SHARES	(750.00)		17,400.37	1,866.44 DR
01/09/2021	Unrealised Gain writeback as at 01/09/2021			1,922.44	56.00 CR
07/03/2022	Revaluation - 07/03/2022 @ \$0.000000 - 0.000000 Units on hand		56.00		0.00 DR
		0.00	10,345.31	19,378.81	0.00 DR
Wisetech Glob	bal Limited (WTC.AX)				
01/09/2021	SHARE PURCHASE	180.00	8,820.00		8,820.00 DR
01/09/2021	SHARE PURCHASE	180.00	8,725.58		17,545.58 DR
13/12/2021	SALE OF SHARES	(360.00)		17,545.58	0.00 DR
		0.00	17,545.58	17,545.58	0.00 DR
nits in Listed L					
Vanguard Dive	ersified High Growth Index Etf (VDHG.AX)				
01/07/2021	Opening Balance	175.00			10,694.25 DR
01/07/2021	DIV REINVESTMENT	6.00	340.72		11,034.97 DR

Transaction Date	Description	Units	Debit	Credit	Balance \$
	(System Price) - 181.000000 Units on hand				
13/12/2021	SALE OF SHARES	(181.00)		10,326.70	450.04 DR
13/12/2021	Unrealised Gain writeback as at 13/12/2021	· · · ·		708.27	258.23 CR
07/03/2022	Revaluation - 07/03/2022 @ \$0.000000 - 0.000000 Units on hand		258.23		0.00 DR
		0.00	598.95	11,293.20	0.00 DR
Units in Unliste	d Unit Trusts (Australian) (78400)				
<u>Alpha Bit Unit</u>	Trust (ALPHAUNITTRUST)				
01/07/2021	Opening Balance	980,000.00			1,264,999.68 DR
06/05/2022	TAKING UP DIST AND SALE OF UNITS	(980,000.00)		982,120.45	282,879.23 DR
06/05/2022	FROM ALPHA BIT UNIT TRUST Unrealised Gain writeback as at 06/05/2022			282,879.23	0.00 DR
		0.00		1,264,999.68	0.00 DR
Income Tax Pay	able/Refundable (85000)				
Income Tax P	ayable/Refundable (85000)				
01/07/2021	Opening Balance				1,502.04 CR
01/07/2021			1,502.04		0.00 DR
07/03/2022	Create Entries - Franking Credits Adjustment -		222.15		222.15 DR
30/06/2022	07/03/2022 POSTING CASHBOOK S13		5,331.00		5,553.15 DR
30/06/2022	Create Entries - Franking Credits Adjustment - 30/06/2022		75.00		5,628.15 DR
			7,130.19		5,628.15 DR
PAYG Instalmer	nt Payable (86000)				
PAYG Instalm	ent Payable (86000)				
01/07/2021	Opening Balance				1,232.00 CR
30/06/2022	POSTING CASHBOOK S13		1,232.00		0.00 DR
			1,232.00		0.00 DR
Sundry Creditor	rs <u>(88000)</u>				
Sundry Credit	<u>ors (88000)</u>				
01/07/2021	Opening Balance				2,200.00 CR
30/06/2022	POSTING CASHBOOK S26		2,200.00		0.00 DR
			2,200.00		0.00 DR
Creditors - ATO					
Creditors - AT	O (88010)				
01/07/2021	Opening Balance				1,653.65 CR
01/07/2021				1,761.04	3,414.69 CR
23/06/2022	entries from 23/06/2022 to 30/06/2022 from		1,761.04		1,653.65 CR
30/06/2022	bank statement POSTING CASHBOOK S13		1,653.65		0.00 DR
30/00/2022			3,414.69	1,761.04	0.00 DR
Sundry Creditor	rs-F&G (88012)		-,		
-	ors-F&G (88012)				
01/07/2021	Opening Balance				260.28 CR
30/06/2022	POSTING CASHBOOK - BOQ 2669		260.28		0.00 DR
22.00,2022					
			260.28		0.00 DR

Transaction Date	Description	Units Deb	it Credit	Balance \$
Member Data C	learing Account (94920)			
Member Data	Clearing Account (94920)			
21/06/2022	SuperStream roll out at 21/06/2022 - PRN:221674028180621001		960,000.00	960,000.00 CR
21/06/2022	SuperStream roll out at 21/06/2022 -		294,000.00	1,254,000.00 CR
21/06/2022	PRN:221674028180621002 SuperStream roll out at 21/06/2022 -		294,000.00	1,548,000.00 CR
21/06/2022	PRN:221674028180621004 SuperStream roll out at 21/06/2022 - PRN:221674028180621003		1,030,000.00	2,578,000.00 CR
23/06/2022	entries from 23/06/2022 to 30/06/2022 from	960,000.0	0	1,618,000.00 CR
23/06/2022	bank statement entries from 23/06/2022 to 30/06/2022 from	294,000.0	0	1,324,000.00 CR
23/06/2022	bank statement entries from 23/06/2022 to 30/06/2022 from	294,000.0	0	1,030,000.00 CR
23/06/2022	bank statement entries from 23/06/2022 to 30/06/2022 from	1,030,000.0	0	0.00 DR
	bank statement	2,578,000.0	0 2,578,000.00	0.00 DR
Manual Suspen	se Account (99900)			
Manual Suspe	ense Account (99900)			
12/08/2021	SHARE PURCHASE	54,789.0	5	54,789.05 DR
31/12/2021	CLEARING \$1	1.0	0	54,790.05 DR
30/06/2022	BROKAGE FEES AND TRANSFERS	106,614.3	1	161,404.36 DR
30/06/2022	TRANSFER		110,000.00	51,404.36 DR
30/06/2022	POSTING CASHBOOK S26		2,760.37	48,643.99 DR
30/06/2022	POSTING CASHBOOK S26	72,212.6	5	120,856.64 DR
30/06/2022	POSTING CASHBOOK S26	797.0	0	121,653.64 DR
30/06/2022	POSTING CASHBOOK S26	64,412.9	5	186,066.59 DR
30/06/2022	POSTING CASHBOOK S12		250,011.00	63,944.41 CR
30/06/2022	POSTING CASHBOOK S12	250,724.0	9	186,779.68 DR
30/06/2022	POSTING CASHBOOK S26.2		679,988.19	493,208.51 CR
30/06/2022	POSTING CASHBOOK S26.2	200,030.0	0	293,178.51 CR
30/06/2022	POSTING CASHBOOK S26.2	230,000.0	0	63,178.51 CR
30/06/2022	POSTING CASHBOOK S26.2	500,000.0	0	436,821.49 DR
30/06/2022	POSTING CASHBOOK S26.2	8.7	9	436,830.28 DR
30/06/2022	POSTING CASHBOOK S26.1		170,909.74	265,920.54 DR
30/06/2022	POSTING CASHBOOK S26.1	420,951.1	0	686,871.64 DR
30/06/2022	POSTING CASHBOOK S12.2		263,933.31	422,938.33 DR
30/06/2022	POSTING CASHBOOK S12.2	304,072.4	0	727,010.73 DR
30/06/2022	POSTING CASHBOOK S12.1		250,011.00	476,999.73 DR
30/06/2022	POSTING CASHBOOK S12.1	250,653.9	6	727,653.69 DR
30/06/2022	POST CASHBOOK CUA 4929		107,561.28	620,092.41 DR
30/06/2022	POST CASHBOOK CUA 4929	185,993.5	3	806,085.94 DR
30/06/2022	POSTING CASHBOOK CUA 2144	10,098.3	1	816,184.25 DR
30/06/2022	POSTING CASHBOOK CUA 2144		9,000.00	807,184.25 DR
30/06/2022	POSTING CASHBOOK CUA 6274		1,870.53	805,313.72 DR
30/06/2022	POSTING CASHBOOK CUA 6274	102,462.9	7	907,776.69 DR
30/06/2022	POSTING CASHBOOK - BOQ 2669		809,000.00	98,776.69 DR
30/06/2022	POSTING CASHBOOK - BOQ 2669		1,525,185.03	1,426,408.34 CR

Balance	Credit	Debit	Units	Description	Transaction Date
1,417,087.04 CF		9,321.30		POSTING CASHBOOK - BOQ 2669	30/06/2022
1,540,808.17 CF	123,721.13			POSTING CASHBOOK S13	30/06/2022
2,022,808.17 CF	482,000.00			POSTING CASHBOOK S13	30/06/2022
2,577,568.46 CF	554,760.29			POSTING CASHBOOK S13	30/06/2022
2,586,889.76 CF	9,321.30			POSTING CASHBOOK S13	30/06/2022
2,161,893.72 CF		424,996.04		POSTING CASHBOOK S13	30/06/2022
1,601,893.72 CF		560,000.00		POSTING CASHBOOK S13	30/06/2022
0.00 DF		1,601,893.72		POSTING CASHBOOK S13	30/06/2022
0.00 DF	5,350,033.17	5,350,033.17		_	
					ispense (9990
					Suspense (999
200.00 DF		200.00		DIV PAID IGO	08/09/2021
322.50 DF		122.50		DIV PAID	27/09/2021
95.50 CF	418.00			BROKAGE FEES ON BUYS AND SELLS OF SHARES	31/12/2021
68.94 CF		26.56		DIV PAID	05/01/2022
13.18 CF		55.76		DIV PAID	05/01/2022
13.16 DF		26.34		DIV PAID	05/01/2022
37.10 DF		23.94		DIV PAID	14/02/2022
600,037.10 DF		600,000.00			08/03/2022
600,061.81 DF		24.71		DIV PAID	13/04/2022
600,086.04 DF		24.23		DIV PAID	13/04/2022
1,859,465.99 DF		1,259,379.95		TAKING UP DIST AND SALE OF UNITS FROM ALPHA BIT UNIT TRUST	06/05/2022
1,859,486.04 DF		20.05			12/05/2022
1,802,386.04 DF	57,100.00				21/05/2022
1,796,568.56 DF	5,817.48	418.00		PENSION PAYMENTS	21/05/2022
1,796,986.56 DF		418.00		BROKAGE FEES AND TRANSFERS	30/06/2022
1,756,986.56 DF	40,000.00			POSTING CASHBOOK S26	30/06/2022
1,684,087.12 DF	72,899.44			POST CASHBOOK CUA 4929	30/06/2022
1,683,964.62 DF	122.50			POSTING CASHBOOK CUA 2144	30/06/2022
1,383,964.62 DF	300,000.00			POSTING CASHBOOK - BOQ 2669	30/06/2022
1,353,964.62 DF	30,000.00			POSTING CASHBOOK - BOQ 2669	30/06/2022
1,365,473.13 DF		11,508.51		POSTING CASHBOOK - BOQ 2669	30/06/2022
1,417,973.13 DF		52,500.00		POSTING CASHBOOK - BOQ 2669	30/06/2022
1,425,973.13 DF		8,000.00		POSTING CASHBOOK - BOQ 2669	30/06/2022
1,425,892.11 DF	81.02			POSTING CASHBOOK - BOQ 2669	30/06/2022
1,425,868.17 DF	23.94			POSTING CASHBOOK - BOQ 2669	30/06/2022
1,425,848.12 DF	20.05			POSTING CASHBOOK - BOQ 2669	30/06/2022
1,425,823.41 DF	24.71			POSTING CASHBOOK - BOQ 2669	30/06/2022
1,425,796.85 DF	26.56			POSTING CASHBOOK - BOQ 2669	30/06/2022
1,425,741.09 DF	55.76			POSTING CASHBOOK - BOQ 2669	30/06/2022

Balance \$	Credit	Debit	Units	Description	Transaction Date
1,425,690.52 DR	26.34			POSTING CASHBOOK - BOQ 2669	30/06/2022
1,125,690.52 DR	300,000.00			POSTING CASHBOOK S13	30/06/2022
2,217.48 CR	1,127,908.00			POSTING CASHBOOK S13	0/06/2022
2,417.48 CR	200.00			POSTING CASHBOOK S13	0/06/2022
0.00 DR		2,417.48		POSTING CASHBOOK S13	0/06/2022
0.00 DR	1,934,748.03	1,934,748.03			

Total Debits:	29,713,681.62
Total Credits:	29,713,681.62

Alpha Bit Super Fund Statement of Financial Position

As at 30 June 2022

Note	2022	2021
	\$	\$
Assets		
Investments		
Shares in Listed Companies (Australian)2	0.00	66,195.27
Units in Listed Unit Trusts (Australian) 3	0.00	10,694.25
Units in Unlisted Unit Trusts (Australian) 4	0.00	1,264,999.68
Total Investments	0.00	1,341,889.20
Other Assets		
Sundry Debtors	188.86	0.00
Distributions Receivable	0.00	600.26
Heritage Bank 14764105 S13	0.00	1.05
Heritage Bank 14764105 S26	0.00	96,799.61
CUA 51092144	0.00	1,000.79
CUA 51096274	0.00	100,004.11
Saxo Capital Markets Cash A/C	0.00	1,357.84
Heritage Bank 14764105 S12	0.00	9.42
Heritage Bank 14764105 S12.1	0.00	2.30
Heritage Bank 14764105 S12.2	0.00	40,043.57
Heritage Bank 14764105 S26.1	0.00	250,026.37
Heritage Bank 14764105 S26.2	0.00	250,026.37
CUA 51094929	0.00	5,505.24
SelfWealth Cash A/C	0.00	1,982.00
Bank of Queensland 23282669	2,415.01	0.00
Income Tax Refundable	5,628.15	0.00
Total Other Assets	8,232.02	747,358.93
Total Assets	8,232.02	2,089,248.13
Less:		
Liabilities		
Income Tax Payable	0.00	1,502.04
PAYG Instalment Payable	0.00	1,232.00
Sundry Creditors	0.00	2,200.00
Creditors - ATO	0.00	1,653.65
Sundry Creditors-F&G	0.00	260.28
Total Liabilities	0.00	6,847.97
Net assets available to pay benefits	8,232.02	2,082,400.16

The accompanying notes form part of these financial statements.

Alpha Bit Super Fund Statement of Financial Position

	Note	2022	2021
		\$	\$
Represented by:			
Liability for accrued benefits allocated to members' accounts	6, 7		
Schuffelen, Frank - Pension (Account Based Pension)		0.00	462,874.11
Schuffelen, Frank - Pension (Account Based Pension 2)		0.00	262,017.69
Schuffelen, Frank - Pension (Account Based Pension 3)		0.00	139,512.83
Schuffelen, Frank - Pension (Account Based Pension 4)		0.00	142,991.77
Schuffelen, Frank - Pension (Account Based Pension 5)		1,752.66	0.00
Schuffelen, Frank - Pension (Account Based Pension 6)		2,216.60	0.00
Schuffelen, Gillian - Pension (Account Based Pension)		0.00	552,659.13
Schuffelen, Gillian - Pension (Account Based Pension 2)		0.00	239,840.05
Schuffelen, Gillian - Pension (Account Based Pension 3)		0.00	139,512.81
Schuffelen, Gillian - Pension (Account Based Pension 4)		0.00	142,991.77
Schuffelen, Gillian - Pension (Account Based Pension 5)		1,663.64	0.00
Schuffelen, Gillian - Pension (Account Based Pension 6)		2,599.12	0.00
Total Liability for accrued benefits allocated to members' accounts		8,232.02	2,082,400.16

Alpha Bit Super Fund Operating Statement

For the year ended 30 June 2022

	Note	2022	2021
		\$	\$
Income			
Investment Income			
Trust Distributions	10	279,484.00	32,875.24
Dividends Received	9	939.97	1,804.90
Interest Received		4,313.98	7,248.73
Contribution Income			
Employer Contributions		0.00	260.28
Personal Concessional		0.00	49,739.72
Personal Non Concessional		0.00	200,000.00
Other Contributions		600,000.00	0.00
Total Income		884,737.95	291,928.87
Expenses			
Accountancy Fees		2,500.00	2,200.00
ATO Supervisory Levy		259.00	259.00
Auditor's Remuneration		770.00	0.00
Bank Charges		44.77	0.00
Investment expenses		418.00	0.00
		3,991.77	2,459.00
Member Payments			
Pensions Paid		62,917.48	40,000.00
Benefits Paid/Transfers Out		2,578,000.00	0.00
Investment Losses			
Changes in Market Values	11	314,293.99	(282,454.27)
Total Expenses		2,959,203.24	(239,995.27)
Benefits accrued as a result of operations before income tax		(2,074,465.29)	531,924.14
Income Tax Expense	12	(297.15)	6,430.04
Benefits accrued as a result of operations		(2,074,168.14)	525,494.10

Alpha Bit Super Fund Fund Summary Report

As at 30 June 2022

Fund Details

Date Formed: 10/11/2015 Tax File Number: Provided ABN: 22167402818

Postal Address:

PO Box 1019 Burpengary East, Queensland 4505 Period: 01/07/2021 - 30/06/2022 Fund Type: SMSF GST Registered: No

Physical Address:

Unit 111 49 Creek Road Burpengary East, Queensland 4505

Members

Number of Members: 2

Name	Age	Member Accounts	Pension Accounts	Tax File Number	Beneficiary Details
Schuffelen, Frank	76	3	2	Provided	Provided
Schuffelen, Gillian	73	3	2	Provided	Provided

Fund Relationships

Relationship Type	Contact
Accountant	Sam Greco & Co Chartered Accountants
Auditor	Super Audits Pty Ltd
Auditor	Boys, Anthony
Bookkeeper	Sam Greco & Co Chartered Accountants
Fund Contact	Schuffelen, Frank
Tax Agent	Sam Greco & Co Chartered Accountants
Trustee	Schuffelen, Frank
Trustee	Schuffelen, Gillian

Cannot generate Depreciation Schedule report. ERROR - There is no data. Depreciation Schedule Report cannot be displayed.