Workpapers - 2022 Financial Year A & F GRAY SUPERANNUATION FUND Preparer: Shelley Lian Reviewer: Steven Lee Printed: 19 June 2023

Lead Schedule

2022 Financial Year

Code	Workpaper	CY Balance	LY Balance	Change	Status
23900	Dividends Received	(\$8,842.24)	(\$430.43)	1954.28%	Ready for Review
24200	Contributions	(\$32,873.16)	(\$24,958.72)	31.71%	Ready for Review
24700	Changes in Market Values of Investments	\$378.51	(\$12,258.90)	(103.09)%	Ready for Review
24800	Changes in Market Values of Other Assets	(\$1.07)		100%	Ready for Review
25000	Interest Received	(\$706.12)	(\$208.05)	239.4%	Ready for Review
28000	Property Income	(\$826.00)	(\$4,953.00)	(83.32)%	Ready for Review
30100	Accountancy Fees	\$750.00	\$880.00	(14.77)%	Ready for Review
30400	ATO Supervisory Levy	\$259.00	\$518.00	(50)%	Ready for Review
30700	Auditor's Remuneration	\$550.00	\$450.00	22.22%	Ready for Review
30800	ASIC Fees	\$56.00	\$55.00	1.82%	Ready for Review
41930	Property Expenses - Agents Management Fees	\$82.00	\$381.00	(78.48)%	Ready for Review
41960	Property Expenses - Council Rates	\$235.25	\$363.00	(35.19)%	Ready for Review
41980	Property Expenses - Insurance Premium		\$64.00	100%	Ready for Review
42020	Property Expenses - Land Tax	\$215.50	\$149.00	44.63%	Ready for Review
42060	Property Expenses - Repairs Maintenance		\$664.00	100%	Ready for Review

Code	Workpaper	CY Balance	LY Balance	Change	Status
42100	Property Expenses - Strata Levy Fees	\$124.25	\$325.00	(61.77)%	Ready for Review
42150	Property Expenses - Water Rates	\$119.58	\$180.00	(33.57)%	Ready for Review
44000	Excess Contributions Tax	\$2,405.45		100%	Ready for Review
48500	Income Tax Expense	\$2,866.50	\$5,098.26	(43.77)%	Ready for Review
49000	Profit/Loss Allocation Account	\$35,206.55	\$33,681.84	4.53%	Ready for Review
50000	Members	(\$662,569.94)	(\$627,363.39)	5.61%	Ready for Review
60400	Bank Accounts	\$518,871.58	\$425,886.38	21.83%	Ready for Review
68000	Sundry Debtors			0%	Ready for Review
77200	Real Estate Properties (Australian - Residential)		\$183,750.00	100%	Ready for Review
77600	Shares in Listed Companies (Australian)	\$145,729.48	\$27,477.60	430.36%	Ready for Review
85000	Income Tax Payable /Refundable	(\$2,002.82)	(\$1,217.97)	64.44%	Ready for Review
86000	PAYG Payable		(\$1,120.00)	100%	Ready for Review
88000	Sundry Creditors		(\$364.00)	100%	Ready for Review
89000	Deferred Tax Liability/Asset	(\$28.30)	(\$7,048.62)	(99.6)%	Ready for Review
А	Financial Statements				Ready for Review
В	Permanent Documents				Ready for Review
С	Other Documents				Ready for Review
D	Pension Documentation				Ready for Review

Code	Workpaper	CY Balance	LY Balance	Change	Status
E	Estate Planning				Ready for Review

23900 - Dividends Received

2022 Financial Year

Preparer Shelley Lian	Reviewer Steven Lee	Status Ready for Review				
Account Code	Description	CY Balance	LY Balance	Change		
BHP.AX	BHP Group Limited	(\$6,482.41)		100%		
CBA.AXW	Commonwealth Bank Of Australia.	(\$37.50)	(\$24.80)	51.21%		
CSL.AX	CSL Limited	(\$150.63)	(\$140.93)	6.88%		
FMG.AX	Fortescue Metals Group Ltd	(\$1,663.70)	(\$24.70)	6635.63%		
NAB.AX	National Australia Bank Limited	(\$508.00)	(\$240.00)	111.67%		
=	TOTAL	CY Balance	LY Balance			

(\$8,842.24)

(\$430.43)

Supporting Documents

- Investment Income Comparison Report Report
- O Dividend Reconciliation Report Report

Standard Checklist

- ☐ Attach copies of all dividend statements
- ☐ Attach copy of Dividend Reconciliation Report
- ☐ Attach copy of Investment Income Comparison Report

A & F GRAY SUPERANNUATION FUND **Dividend Reconciliation Report**

For The Period 01 July 2021 - 30 June 2022

	_	A	ustralian Income		Foreign Income			Withh	eld	
Date	Net Payment Received	Unfranked	Franked	Franking Credits	Foreign Income	Foreign Credits	NZ Credits	TFN Withheld	Non-Resident	LIC Deduction
Shares in Listed Compa	nies (Australian)									
BHP.AX BHP Group Lin	nited									
28/03/2022	1,810.09	0.00	1,810.09	775.75						
01/06/2022	4,672.32	0.00	4,672.32	2,002.42						
	6,482.41	0.00	6,482.41	2,778.17						
CBA.AX Commonwealth	n Bank Of Australia.									
29/09/2021	20.00	0.00	20.00	8.57						
30/03/2022	17.50	0.00	17.50	7.50						
	37.50	0.00	37.50	16.07						
CSL.AX CSL Limited										
30/09/2021	79.48	71.53	7.95	3.41						
06/04/2022	71.15	71.15	0.00	0.00						
	150.63	142.68	7.95	3.41						
FMG.AX Fortescue Meta	als Group Ltd									
30/09/2021	21.10	0.00	21.10	9.04						
30/03/2022	1,642.60	0.00	1,642.60	703.97						
	1,663.70	0.00	1,663.70	713.01						

A & F GRAY SUPERANNUATION FUND Dividend Reconciliation Report

For The Period 01 July 2021 - 30 June 2022

			Australian Income		Foreign Income		Withheld			
Date	Net Payment Received	Unfranked	Franked	Franking Credits	Foreign Income	Foreign Credits	NZ Credits	TFN Withheld	Non-Resident	LIC Deduction
NAB.AX National Au	ustralia Bank Limited									
02/07/2021	240.00	0.00	240.00	102.86						
15/12/2021	268.00	0.00	268.00	114.86						
	508.00	0.00	508.00	217.72						
	8,842.24	142.68	8,699.56	3,728.38						
TOTAL	8,842.24	142.68	8,699.56	3,728.38						

Tax Return Reconciliation

	Totals	Tax Return Label
Unfranked	142.68	J
Franked Dividends	8,699.56	K
Franking Credits	3,728.38	L

A & F GRAY SUPERANNUATION FUND Investment Income Comparison Report

As at 30 June 2022

		Ledger Data			ASX & UUT Data						
Investment		Transaction Date	Income Amount	Franking Credit	Date Payable	e Ex Div/Dist Date	Units On Hand	45 Day Qualified	Amount per share/unit	Estimated Income	Estimated Franking*
Reconciled											
Shares in Liste	ed Companies (Australian)										
CBA.AX	Commonwealth Bank Of Australia.	29/09/2021	20.00	8.57	29/09/2021	17/08/2021	10.00	10.00	2.0000	20.00	8.57
CBA.AX	Commonwealth Bank Of Australia.	30/03/2022	17.50	7.50	30/03/2022	16/02/2022	10.00	10.00	1.7500	17.50	7.50
CSL.AX	CSL Limited	30/09/2021	79.48	3.41	30/09/2021	02/09/2021	50.00	50.00	1.5897	79.48	3.41
CSL.AX	CSL Limited	06/04/2022	71.15	0.00	06/04/2022	07/03/2022	50.00	50.00	1.4229	71.15	0.00
FMG.AX	Fortescue Metals Group Ltd	30/09/2021	21.10	9.04	30/09/2021	06/09/2021	10.00	10.00	2.1100	21.10	9.04
FMG.AX	Fortescue Metals Group Ltd	30/03/2022	1,642.60	703.97	30/03/2022	28/02/2022	1,910.00	1,910.00	0.8600	1,642.60	703.97
NAB.AX	National Australia Bank Limited	02/07/2021	240.00	102.86	02/07/2021	13/05/2021	400.00	400.00	0.6000	240.00	102.86
NAB.AX	National Australia Bank Limited	15/12/2021	268.00	114.86	15/12/2021	15/11/2021	400.00	400.00	0.6700	268.00	114.86
			2,359.83	950.21					11.0026	2,359.83	950.21
Unreconciled											
Shares in Liste	ed Companies (Australian)										
AGL.AX	AGL Energy Limited.			;	30/03/2022	23/02/2022	5,400.00	5,400.00	0.1600	864.00	0.00
BHP.AX	BHP Group Limited	28/03/2022	1,810.09	775.75	28/03/2022	24/02/2022	870.00	870.00	2.0806	1,810.09	775.75
BHP.AX	BHP Group Limited	01/06/2022	4,672.32	2,002.42							
			6,482.41	2,778.17					2.2406	2,674.09	775.75
		=	8,842.24	3,728.38					13.2431	5,033.91	1,725.96

^{*}Franking credit is estimated using 45 day qualified units. The estimation might not be accurate for preference shares and hedging arrangements.

24200 - Contributions

2022 Financial Year

Preparer Shelley Lia	n Reviewer Steven Lee	Status Ready for Review				
Account Code	Description	CY Balance	LY Balance	Change		
GRAAND00001A	(Contributions) Gray, Andrew Mark - Accumulation (Accumulation)	(\$14,118.28)	(\$17,105.73)	(17.46)%		
GRAFIO00001A	(Contributions) Gray, Fiona Jayne - Accumulation (Accumulation)	(\$18,754.88)	(\$7,852.99)	138.82%		
	TOTAL	CY Balance	LY Balance			

(\$32,873.16)

(\$24,958.72)

Supporting Documents

- O Contributions Breakdown Report (Report)
- o 3 A F Gray Super Fund All Account Transactions 30 June 2022.pdf
- ° 11.5.1 Deductions Notice Letter FJG Contributions 2022.pdf GRAFIO00001A
- $^{\circ}~$ 11.5.2 Notice of Intent to Claim FJG Contributions 2022.pdf $_{\tt GRAFIO00001A}$

Standard Checklist

☐ Attach copies of S290-170 notices (if necessary)
☐ Attach copy of Contributions Breakdown Report
☐ Attach SuperStream Contribution Data Report
☐ Check Fund is registered for SuperStream (if necessary)
☐ Ensure all Contributions have been allocated from Bank Accounts
☐ Ensure Work Test is satisfied if members are over 65

Contributions Breakdown Report

For The Period 01 July 2021 - 30 June 2022

Summary

Member	D.O.B	Age (at 30/06/2021)	Total Super Balance (at 30/06/2021) *1	Concessional	Non-Concessional	Other	Reserves	Total
Gray, Andrew Mark	Provided	57	420,348.65	14,118.28	0.00	0.00	0.00	14,118.28
Gray, Fiona Jayne	Provided	55	207,014.74	18,390.88	364.00	0.00	0.00	18,754.88
All Members			-	32,509.16	364.00	0.00	0.00	32,873.16

^{*1} TSB can include information external to current fund's transaction records. The amount is per individual across all funds.

Contribution Caps

Member	Contribution Type	Contributions	Сар	Current Position
Gray, Andrew Mark	Concessional	14,118.28	72,988.34	58,870.06 Below Cap
	(5 year carry forward cap available)			
	Non-Concessional	0.00	110,000.00	110,000.00 Below Cap
Gray, Fiona Jayne	Concessional	18,390.88	67,016.27	48,625.39 Below Cap
	(5 year carry forward cap available)			
	Non-Concessional	364.00	110,000.00	109,636.00 Below Cap

Carry Forward Unused Concessional Contribution Cap

Member	2017	2018	2019	2020	2021	2022	Current Position
Gray, Andrew Mark							
Concessional Contribution Cap	35,000.00	25,000.00	25,000.00	25,000.00	25,000.00	27,500.00	
Concessional Contribution	5,200.00	2,200.00	0.00	12,405.93	17,105.73	14,118.28	
Unused Concessional Contribution	0.00	0.00	25,000.00	12,594.07	7,894.27	13,381.72	
Cumulative Carry Forward Unused	N/A	N/A	0.00	25,000.00	37,594.07	45,488.34	
Maximum Cap Available	35,000.00	25,000.00	25,000.00	50,000.00	62,594.07	72,988.34	58,870.06 Below Cap
Total Super Balance	0.00	312,748.07	320,848.01	392,592.08	397,443.47	420,348.65	
Gray, Fiona Jayne							
Concessional Contribution Cap	35,000.00	25,000.00	25,000.00	25,000.00	25,000.00	27,500.00	
Concessional Contribution	4,906.09	16,203.05	19,969.87	7,660.87	7,852.99	18,390.88	
Unused Concessional Contribution	0.00	0.00	5,030.13	17,339.13	17,147.01	9,109.12	
Cumulative Carry Forward Unused	N/A	N/A	0.00	5,030.13	22,369.26	39,516.27	
Maximum Cap Available	35,000.00	25,000.00	25,000.00	30,030.13	47,369.26	67,016.27	48,625.39 Below Cap
Total Super Balance	0.00	125,487.16	141,811.80	192,530.67	196,238.08	207,014.74	

NCC Bring Forward Caps

Member	Bring Forward Cap	2019	2020	2021	2022	Total	Current Position
Gray, Andrew Mark	N/A	0.00	0.00	0.00	0.00	N/A	Bring Forward Not Triggered
Gray, Fiona Jayne	N/A	0.00	0.00	0.00	364.00	N/A	Bring Forward Not Triggered

Gray, Andrew Mark

		Ledger Data					SuperStream Data				
Date	Transaction Description	Contribution Type	Concessional	Non- Concession	Other	Reserves	Contribution	Employer	Concessional	Non- Concess	Other
27/07/2021	QUICKSUPER QUICKSPR3013327 045	Employer	584.61								
23/08/2021	QUICKSUPER QUICKSPR3030696 445	Employer	738.47								
28/09/2021	QUICKSUPER QUICKSPR3053832 150	Employer	1,230.78								
29/10/2021	QUICKSUPER QUICKSPR3074416 029	Employer	1,230.77								
25/11/2021	QUICKSUPER QUICKSPR3092300 905	Employer	1,230.78								
29/12/2021	QUICKSUPER QUICKSPR3113865 796	Employer	1,230.78								
31/01/2022	QUICKSUPER QUICKSPR3134278 147	Employer	615.39								
01/02/2022	PRECISION CH PASCH2201310004 373	Employer	1,321.69								
21/03/2022	PRECISION CH PASCH2203180000 802	Employer	1,230.77								
26/04/2022	PRECISION CH PASCH2204220011 329	Employer	1,230.78								
28/04/2022	PRECISION CH PASCH2204270003 850	Employer	1,230.78								
30/05/2022	PRECISION CH	Employer	1,011.91								

0794

24/06/2022 PRECISION CH

PASCH2206230005

896

Employer

1,230.77

Total - Gray, Andrew Mark

14,118.28 0.00 0.00 0.00

0.00 0.00 0.00

Gray, Fiona Jayne

•	•		Ledger I	Data				SuperSi	tream Data		
Date	Transaction Description	Contribution Type	Concessional	Non- Concession	Other	Reserves	Contribution	Employer	Concessional	Non- Concess	Other
25/10/2021	SuperChoice P/L PC221021- 192436548	Employer	2,097.72								
28/01/2022	SuperChoice P/L PC270122- 139379364	Employer	2,097.72								
29/04/2022	SuperChoice P/L PC220422- 183791606	Employer	2,097.72								
23/06/2022	SuperChoice P/L PC170622- 109577477	Employer	2,097.72								
29/06/2022	FJG FJG Super	Personal - Concessional	10,000.00								
30/06/2022		Personal - Non- Concessional		364.00							
Total - Gray,	, Fiona Jayne		18,390.88	364.00	0.00	0.00			0.00	0.00	0.00
Total for All	Members		32,509.16	364.00	0.00	0.00	- -				

Account Transactions [Accrual]

1/07/2021 To 30/06/2022

ID#	Src	Date	Memo/Payee	Debit	Credit	Job No.
1-1106 St Ge	orge	- Portfolio Ca	sh Mat			
EFt	CD		Australian Taxation Office		\$1,825.60	
CR000743	CR		NAB Dividend	\$240.00	, ,	
12	CD	27/07/2021	Australian Taxation Office		\$1,120.00	
CR000723	CR		Kermon Administration Service	\$584.61		
CR000701	CR		St George Bank - Cash Mgt Ac	\$17.98		
CR000724	CR		Family Doctor Pty Ltd	\$738.47		
CR000702	CR		St George Bank - Cash Mgt Ac	\$17.98	A	
eft	CD		Australian Taxation Office	04 000 70	\$2,405.45	
CR000725	CR		Family Doctor Pty Ltd	\$1,230.78	\$2,620,00	
eft CR000714	CD CR		Australian Taxation Office Commonwealth Bank - Dividen	\$20.00	\$2,628.00	
CR000714	CR		St George Bank - Cash Mgt Ac	\$20.00 \$17.33		
CR000705	CR		Fortescue Metals Group - Divi	\$21.10		
CR000716	CR		CSL Dividend	\$79.48		
eft	CD		Super Help	ψ.σσ	\$550.00	
CR000736	CR		Gorman Commercial - Super C	\$2,097.72	•	
CR000726	CR		Family Doctor Pty Ltd	\$1,230.77		
CR000704	CR		St George Bank - Cash Mgt Ac	\$17.85		
CR000727	CR		Family Doctor Pty Ltd	\$1,230.78		
CR000705	CR		St George Bank - Cash Mgt Ac	\$17.39		
CR000717	CR		NAB Dividend	\$268.00		
CR000728	CR		Family Doctor Pty Ltd	\$1,230.78		
CR000706	CR		St George Bank - Cash Mgt Ac	\$61.64	400.070.74	
eft	CD		Direct Shares		\$39,370.71	
eft	CD		Direct Shares		\$40,133.70	
eft eft	CD CD	20/01/2022	Direct Shares		\$40,112.08 \$56.00	
CR000737	CR		Gorman Commercial - Super C	\$2,097.72	φ30.00	
CR000737	CR	31/01/2022	St George Bank - Cash Mgt Ac	\$59.71		
CR000729	CR	31/01/2022	Family Doctor Pty Ltd	\$615.39		
CR000730	CR	1/02/2022	Family Doctor Pty Ltd	\$1,321.69		
CR000740	CR		Talbot Sale Settlement	\$175,782.74		
eft	CD	21/02/2022	Australian Taxation Office		\$2,628.00	
CR000708	CR	28/02/2022	St George Bank - Cash Mgt Ac	\$50.86		
CR000731	CR	21/03/2022	Family Doctor Pty Ltd	\$1,230.77		
eft	CD		Super Help		\$750.00	
CR000718	CR		BHP Billiton Ltd - Dividend	\$1,810.09		
CR000719	CR		Commonwealth Bank - Dividen	\$17.50		
CR000720	CR		Fortescue Metals Group - Divi	\$1,642.60		
CR000709 CR000741	CR CR		St George Bank - Cash Mgt Ac Australian Taxation Office - ref	\$68.83 \$348.63		
eft	CD		Australian Taxation Office - rei		\$2,628.00	
CR000721	CR		CSL Dividend	\$71.15	Ψ2,020.00	
CR000721	CR		Talbot Sale Settlement and Ne	\$13,676.17		
CR000732	CR		Family Doctor Pty Ltd	\$1,230.78		
CR000733	CR		Family Doctor Pty Ltd	\$1,230.78		
CR000738	CR		Gorman Commercial - Super C	\$2,097.72		
CR000710	CR		St George Bank - Cash Mgt Ac	\$68.83		
CR000734	CR	30/05/2022	Family Doctor Pty Ltd	\$1,011.91		
CR000711	CR	31/05/2022	St George Bank - Cash Mgt Ac	\$124.74		
CR000739	CR		Gorman Commercial - Super C	\$2,097.72		
CR000735	CR		Family Doctor Pty Ltd	\$1,230.77		
CR000722	CR		Fiona Gray Deductible Contrib	\$10,000.00		
CR000712	CR	30/06/2022	St George Bank - Cash Mgt Ac	\$182.70		
				\$227,192.46	\$134,207.54	
1 1110 64 0-		Dragon Direc				
1-1110 St Ge CR000688	corge	Dragon Direct	St George Bank - Direct Saver	\$0.02		
CR000689	CR		St George Bank - Direct Saver	\$0.02 \$0.02		
CR000690	CR		St George Bank - Direct Saver	\$0.02 \$0.02		
CR000691	CR		St George Bank - Direct Saver	\$0.02		
CR000692	CR		St George Bank - Direct Saver	\$0.02		
			•	*		

Account Transactions [Accrual]

1/07/2021 To 30/06/2022

	ID#	Src	Date	Memo/Payee	Debit	Credit	Job No.
1-1110	St Ge	orge I	Dragon Direc	t Acct			
CR CR	000693 000694 000695	CR CR CR	15/12/2021 31/12/2021	St George Bank - Direct Saver St George Bank - Direct Saver St George Bank - Direct Saver	\$0.01 \$0.02 \$0.02		
CR	.000696 .000697 .000698	CR CR CR	31/03/2022	St George Bank - Direct Saver St George Bank - Direct Saver St George Bank - Direct Saver	\$0.02 \$0.02 \$0.02		
_	.000699 .000700	CR CR	31/05/2022	St George Bank - Direct Saver St George Bank - Direct Saver	\$0.03 \$0.04		
					\$0.28	\$0.00	
1-3105 eft		es - AC		Direct Shares	\$40,112.08		
				•	\$40,112.08	\$0.00	
1-3200 eft			HP Billiton Lto 19/01/2022	d Direct Shares	\$40,133.70		
		0.2	. 0, 0 ., 2022		\$40,133.70	\$0.00	
1-3215 eft			ortescue Meta 19/01/2022	als Grp Direct Shares	\$39,370.71		
				,	\$39,370.71	\$0.00	
1-3293 GJ			oodside 1/06/2022	BHP Dividend - Woodside Sha	\$4,672.32		
				•	\$4,672.32	\$0.00	
1-3990 GJ	Share 000142	es, Ma GJ	rket Value Ac 30/06/2022	dj Listed Shares Market Value Ad		\$6,037.00	
				,	\$0.00	\$6,037.00	
1-5100 GJ	1/40 7 000143	Falbot GJ	Ave Balwyn 30/06/2022	(25%) Profit on Sale 1/40 Talbot Ave		\$118,521.48	
				,	\$0.00	\$118,521.48	
1-5110 GJ	1/40 7 000143	Falbot GJ	Ave - Addition 30/06/2022	ons Profit on Sale 1/40 Talbot Ave		\$1,063.00	
				•	\$0.00	\$1,063.00	
1-5990 GJ	Prop e	erty, M GJ	larket Value / 30/06/2022	Adj Profit on Sale 1/40 Talbot Ave		\$64,165.52	
					\$0.00	\$64,165.52	
2-1000 GJ	Sund 000136	ry Cre	ditors 1/07/2021	Record Reversal Talbot Rent	\$364.00		1/40 Talbot
					\$364.00	\$0.00	
2-6100	Provi	sion f	or Income Ta	x			
EF ¹ 12 eft eft	t	CD CD CD CD	1/07/2021 27/07/2021 29/09/2021 21/02/2022	Australian Taxation Office Australian Taxation Office Australian Taxation Office Australian Taxation Office	\$1,825.60 \$1,120.00 \$2,628.00 \$2,628.00		
CR eft	.000741	CR CD		Australian Taxation Office - ref Australian Taxation Office	\$2,628.00	\$348.63	

Account Transactions [Accrual]

1/07/2021 To 30/06/2022

	ID#	Src	Date	Memo/Payee	Debit	Credit	Job No.
2-6100	Provi	ision fo	or Income Ta	ах			
				•	\$10,829.60	\$348.63	
3-5115 eft	AMG	- T'fer CD	s Out - Div 2 4/09/2021	93 Australian Taxation Office	\$2,405.45		
				•	\$2,405.45	\$0.00	
4-1100	Empl	loyer C	Contributions	s - AMG			
	000723	CR	27/07/2021	Kermon Administration Service		\$584.61	
	000724	CR		Family Doctor Pty Ltd		\$738.47	
	000725	CR		Family Doctor Pty Ltd		\$1,230.78	
	000726	CR		Family Doctor Pty Ltd		\$1,230.77	
	000727 000728	CR CR		Family Doctor Pty Ltd Family Doctor Pty Ltd		\$1,230.78 \$1,230.78	
	000728	CR		Family Doctor Pty Ltd		\$1,230.78 \$615.39	
	000729	CR		Family Doctor Pty Ltd		\$1,321.69	
	000730	CR		Family Doctor Pty Ltd		\$1,230.77	
	000731	CR		Family Doctor Pty Ltd		\$1,230.78	
	000733	CR		Family Doctor Pty Ltd		\$1,230.78	
	000734	CR		Family Doctor Pty Ltd		\$1,011.91	
	000735	CR		Family Doctor Pty Ltd		\$1,230.77	
				•	\$0.00	\$14,118.28	
4-1200	Fmnl	lover C	Contributions	: - F.IG			
	000736	CR		Gorman Commercial - Super C		\$2,097.72	
	000737	CR		Gorman Commercial - Super C		\$2,097.72	
	000738	CR		Gorman Commercial - Super C		\$2,097.72	
CR	000739	CR	23/06/2022	Gorman Commercial - Super C		\$2,097.72	
		0.1	_0,00,_0			Ψ2,001.12	
		0.1	_0/00/_0		\$0.00	\$8,390.88	
					\$0.00		
4-2320	Empl	loyee [Deductble Co		\$0.00		
 4-2320	Empl	loyee [Deductble Co	ontrib FJG	\$0.00	\$8,390.88	
4-2320 CR	Empl 000722	loyee I	Deductble Co 29/06/2022	ontrib FJG Fiona Gray Deductible Contrib		\$8,390.88	
4-2320 CR	Empl 000722	loyee I	Deductble Co 29/06/2022 ceived - St G 31/07/2021	ontrib FJG Fiona Gray Deductible Contrib eorge St George Bank - Direct Saver		\$8,390.88	
4-2320 CR 4-3100 CR CR	Empl 000722 Intere 000688 000701	cR CR est Rec CR CR	Deductble Co 29/06/2022 ceived - St G 31/07/2021 31/07/2021	pontrib FJG Fiona Gray Deductible Contrib eeorge St George Bank - Direct Saver St George Bank - Cash Mgt Ac		\$8,390.88 \$10,000.00 \$10,000.00 \$0.02 \$17.98	
4-2320 CR 4-3100 CR CR CR	Empl 000722 Intere 000688 000701 000689	cst Rec CR	Deductble Co 29/06/2022 Ceived - St G 31/07/2021 31/07/2021 31/08/2021	eorge St George Bank - Direct Saver St George Bank - Cash Mgt Ac St George Bank - Direct Saver		\$8,390.88 \$10,000.00 \$10,000.00 \$0.02 \$17.98 \$0.02	
4-2320 CR 4-3100 CR CR CR CR	Empl 000722 Intere 000688 000701 000689 000702	cst Rec CR CR CR CR CR CR CR	Deductble Co 29/06/2022 Ceived - St G 31/07/2021 31/07/2021 31/08/2021 31/08/2021	eorge St George Bank - Direct Saver St George Bank - Cash Mgt Ac St George Bank - Direct Saver St George Bank - Cash Mgt Ac St George Bank - Cash Mgt Ac		\$8,390.88 \$10,000.00 \$10,000.00 \$0.02 \$17.98 \$0.02 \$17.98	
4-2320 CR 4-3100 CR CR CR CR	Empl 000722 Intere 000688 000701 000689 000702 000690	loyee I CR CR CR CR CR CR CR CR	Deductble Co 29/06/2022 Ceived - St G 31/07/2021 31/08/2021 31/08/2021 30/09/2021	eorge St George Bank - Direct Saver St George Bank - Direct Saver St George Bank - Cash Mgt Ac		\$8,390.88 \$10,000.00 \$10,000.00 \$0.02 \$17.98 \$0.02 \$17.98 \$0.02	
4-2320 CR 4-3100 CR CR CR CR CR	Empl 000722 Intere 000688 000701 000689 000702 000690 000703	est Rec CR CR CR CR CR CR CR CR	Deductble Co 29/06/2022 Ceived - St G 31/07/2021 31/08/2021 31/08/2021 30/09/2021 30/09/2021	eorge St George Bank - Direct Saver St George Bank - Direct Saver St George Bank - Cash Mgt Ac		\$8,390.88 \$10,000.00 \$10,000.00 \$0.02 \$17.98 \$0.02 \$17.98 \$0.02 \$17.33	
4-2320 CR 4-3100 CR CR CR CR CR	Empl 000722 Intere 000688 000701 000689 000702 000690 000703 000691	est Rec CR CR CR CR CR CR CR CR CR	Deductble Co 29/06/2022 Ceived - St G 31/07/2021 31/08/2021 31/08/2021 30/09/2021 30/09/2021 31/10/2021	eorge St George Bank - Direct Saver St George Bank - Direct Saver St George Bank - Cash Mgt Ac St George Bank - Direct Saver St George Bank - Direct Saver St George Bank - Cash Mgt Ac St George Bank - Cash Mgt Ac		\$8,390.88 \$10,000.00 \$10,000.00 \$0.02 \$17.98 \$0.02 \$17.98 \$0.02 \$17.33 \$0.02	
4-2320 CR 4-3100 CR CR CR CR CR CR	Empl 000722 Intere 000688 000701 000689 000702 000690 000703 000691 000704	est Rec CR CR CR CR CR CR CR CR CR	Deductble Co 29/06/2022 Seeived - St G 31/07/2021 31/08/2021 31/08/2021 30/09/2021 30/09/2021 31/10/2021 31/10/2021	eorge St George Bank - Direct Saver St George Bank - Direct Saver St George Bank - Direct Saver St George Bank - Cash Mgt Ac St George Bank - Direct Saver St George Bank - Cash Mgt Ac St George Bank - Cash Mgt Ac St George Bank - Cash Mgt Ac		\$8,390.88 \$10,000.00 \$10,000.00 \$0.02 \$17.98 \$0.02 \$17.98 \$0.02 \$17.33 \$0.02 \$17.33	
4-2320 CR 4-3100 CR CR CR CR CR CR	Empl 000722 Intere 000688 000701 000689 000702 000690 000703 000691 000704 000692	est Rec CR CR CR CR CR CR CR CR CR CR	Deductble Co 29/06/2022 Ceived - St G 31/07/2021 31/08/2021 31/08/2021 30/09/2021 30/09/2021 31/10/2021 31/10/2021 30/11/2021	eorge St George Bank - Direct Saver St George Bank - Direct Saver St George Bank - Cash Mgt Ac St George Bank - Direct Saver St George Bank - Cash Mgt Ac		\$8,390.88 \$10,000.00 \$10,000.00 \$0.02 \$17.98 \$0.02 \$17.98 \$0.02 \$17.33 \$0.02 \$17.85 \$0.02	
4-2320 CR CR 4-3100 CR CR CR CR CR CR CR	Intere 000688 000701 000689 000702 000691 000704 000692 000705	est Rec CR CR CR CR CR CR CR CR CR CR CR	Deductble Co 29/06/2022 Ceived - St G 31/07/2021 31/08/2021 31/08/2021 30/09/2021 30/09/2021 31/10/2021 31/10/2021 30/11/2021 30/11/2021	contrib FJG Fiona Gray Deductible Contrib Fiona Gray Bank - Cash Mgt Ac Fiona Gray Deductible Contrib Fiona Gray Deductib		\$8,390.88 \$10,000.00 \$10,000.00 \$0.02 \$17.98 \$0.02 \$17.98 \$0.02 \$17.33 \$0.02 \$17.85 \$0.02 \$17.85	
I-2320 CR CR I-3100 CR CR CR CR CR CR CR	Intere 000688 000701 000689 000703 000691 000704 000692 000705 000693	est Rec CR CR CR CR CR CR CR CR CR CR CR CR	Deductble Co 29/06/2022 Ceived - St G 31/07/2021 31/08/2021 31/08/2021 30/09/2021 30/09/2021 31/10/2021 31/10/2021 30/11/2021 30/11/2021 15/12/2021	eorge St George Bank - Direct Saver St George Bank - Direct Saver St George Bank - Cash Mgt Ac St George Bank - Direct Saver St George Bank - Direct Saver St George Bank - Cash Mgt Ac St George Bank - Direct Saver St George Bank - Cash Mgt Ac St George Bank - Cash Mgt Ac		\$8,390.88 \$10,000.00 \$10,000.00 \$0.02 \$17.98 \$0.02 \$17.98 \$0.02 \$17.33 \$0.02 \$17.85 \$0.02 \$17.85 \$0.02	
4-2320 CR CR 4-3100 CR CR CR CR CR CR CR CR	Intere 000688 000701 000689 000702 000691 000704 000692 000705	est Rec CR CR CR CR CR CR CR CR CR CR CR	Deductble Co 29/06/2022 Ceived - St G 31/07/2021 31/08/2021 31/08/2021 30/09/2021 30/09/2021 31/10/2021 30/11/2021 30/11/2021 30/11/2021 31/12/2021	eorge St George Bank - Direct Saver St George Bank - Direct Saver St George Bank - Cash Mgt Ac St George Bank - Direct Saver St George Bank - Cash Mgt Ac St George Bank - Cash Mgt Ac St George Bank - Direct Saver St George Bank - Cash Mgt Ac St George Bank - Direct Saver		\$8,390.88 \$10,000.00 \$10,000.00 \$0.02 \$17.98 \$0.02 \$17.98 \$0.02 \$17.33 \$0.02 \$17.85 \$0.02 \$17.85	
4-2320 CR CR 4-3100 CR CR CR CR CR CR CR CR	Intere 000688 000701 000689 000703 000691 000704 000692 000705 000693 000694	est Rec CR CR CR CR CR CR CR CR CR CR CR CR CR	Deductble Co 29/06/2022 Ceived - St G 31/07/2021 31/08/2021 31/08/2021 30/09/2021 30/09/2021 31/10/2021 30/11/2021 30/11/2021 31/12/2021 31/12/2021 31/12/2021	eorge St George Bank - Direct Saver St George Bank - Direct Saver St George Bank - Cash Mgt Ac St George Bank - Direct Saver St George Bank - Direct Saver St George Bank - Cash Mgt Ac St George Bank - Direct Saver St George Bank - Cash Mgt Ac St George Bank - Cash Mgt Ac		\$8,390.88 \$10,000.00 \$10,000.00 \$0.02 \$17.98 \$0.02 \$17.98 \$0.02 \$17.33 \$0.02 \$17.35 \$0.02 \$17.85 \$0.02 \$17.39 \$0.01 \$0.01	
4-2320 CR CR 4-3100 CR CR CR CR CR CR CR CR CR	Intere 000688 000701 000689 000703 000691 000705 000693 000694 000706 000695 000707	est Rec CR CR CR CR CR CR CR CR CR CR CR CR CR	Deductble Co 29/06/2022 Ceived - St G 31/07/2021 31/08/2021 31/08/2021 30/09/2021 30/09/2021 31/10/2021 30/11/2021 30/11/2021 31/12/2021 31/12/2021 31/12/2021 31/01/2022 31/01/2022	contrib FJG Fiona Gray Deductible Contrib Fiona Gray Bank - Direct Saver St George Bank - Cash Mgt Ac St George Bank - Cash Mgt Ac St George Bank - Direct Saver St George Bank - Cash Mgt Ac		\$8,390.88 \$10,000.00 \$10,000.00 \$0.02 \$17.98 \$0.02 \$17.98 \$0.02 \$17.33 \$0.02 \$17.85 \$0.02 \$17.39 \$0.01 \$0.02 \$17.39 \$0.01 \$0.02 \$17.39	
4-2320 CR CR 4-3100 CR C	Intere 000688 000701 000689 000703 000691 000705 000693 000694 000706 000695 000707 000696	est Rec CR CR CR CR CR CR CR CR CR CR CR CR CR	Deductble Co 29/06/2022 Ceived - St G 31/07/2021 31/08/2021 31/08/2021 30/09/2021 30/09/2021 31/10/2021 30/11/2021 30/11/2021 31/12/2021 31/12/2021 31/12/2021 31/01/2022 31/01/2022 28/02/2022	contrib FJG Fiona Gray Deductible Contrib Fiona Gray Bank - Direct Saver St George Bank - Cash Mgt Ac St George Bank - Cash Mgt Ac St George Bank - Direct Saver St George Bank - Cash Mgt Ac St George Bank - Direct Saver		\$8,390.88 \$10,000.00 \$10,000.00 \$10,000.00 \$0.02 \$17.98 \$0.02 \$17.33 \$0.02 \$17.85 \$0.02 \$17.39 \$0.01 \$0.02 \$17.39 \$0.01 \$0.02 \$17.39 \$0.01 \$0.02 \$17.39 \$0.01 \$0.02	
4-2320 CR C	Intere 000688 000701 000689 000703 000691 000705 000693 000694 000706 000695 000707 000696 000708	est Rec CR CR CR CR CR CR CR CR CR CR CR CR CR	Deductble Co 29/06/2022 Ceived - St G 31/07/2021 31/08/2021 31/08/2021 30/09/2021 30/09/2021 31/10/2021 30/11/2021 30/11/2021 31/12/2021 31/12/2021 31/12/2021 31/01/2022 31/01/2022 28/02/2022 28/02/2022	contrib FJG Fiona Gray Deductible Contrib Fiona Gray Bank - Direct Saver St George Bank - Cash Mgt Ac St George Bank - Cash Mgt Ac St George Bank - Cash Mgt Ac St George Bank - Direct Saver St George Bank - Cash Mgt Ac		\$8,390.88 \$10,000.00 \$10,000.00 \$10,000.00 \$0.02 \$17.98 \$0.02 \$17.33 \$0.02 \$17.85 \$0.02 \$17.39 \$0.01 \$0.02 \$17.39 \$0.01 \$0.02 \$17.39 \$0.01 \$0.02 \$17.39	
4-2320 CR C	Intere 000688 000701 000689 000703 000691 000705 000693 000695 000707 000696 000708 000697	est Rec CR CR CR CR CR CR CR CR CR CR CR CR CR	Deductble Co 29/06/2022 Seeived - St G 31/07/2021 31/08/2021 31/08/2021 30/09/2021 30/09/2021 31/10/2021 30/11/2021 30/11/2021 31/12/2021 31/12/2021 31/12/2021 31/01/2022 31/01/2022 28/02/2022 28/02/2022 31/03/2022	eorge St George Bank - Direct Saver St George Bank - Direct Saver St George Bank - Direct Saver St George Bank - Cash Mgt Ac St George Bank - Direct Saver St George Bank - Cash Mgt Ac		\$8,390.88 \$10,000.00 \$10,000.00 \$10,000.00 \$0.02 \$17.98 \$0.02 \$17.33 \$0.02 \$17.35 \$0.02 \$17.39 \$0.01 \$0.02 \$17.39 \$0.01 \$0.02 \$59.71 \$0.02 \$59.71 \$0.02	
4-2320 CR C	Intere 000688 000702 000689 000703 000691 000705 000693 000695 000707 000696 000708 000697 000709	est Rec CR CR CR CR CR CR CR CR CR CR CR CR CR	Deductble Co 29/06/2022 31/07/2021 31/07/2021 31/08/2021 31/08/2021 30/09/2021 30/09/2021 31/10/2021 30/11/2021 30/11/2021 31/12/2021 31/12/2021 31/12/2021 31/01/2022 31/01/2022 28/02/2022 28/02/2022 31/03/2022 31/03/2022	contrib FJG Fiona Gray Deductible Contrib Fiona Gray Bank - Direct Saver St George Bank - Cash Mgt Ac St George Bank - Cash Mgt Ac St George Bank - Direct Saver St George Bank - Cash Mgt Ac St George Bank - Direct Saver St George Bank - Cash Mgt Ac		\$8,390.88 \$10,000.00 \$10,000.00 \$0.02 \$17.98 \$0.02 \$17.98 \$0.02 \$17.33 \$0.02 \$17.35 \$0.02 \$17.39 \$0.01 \$0.02 \$17.39 \$0.01 \$0.02 \$61.64 \$0.02 \$59.71 \$0.02 \$59.71 \$0.02 \$59.86 \$0.02 \$68.83	
4-2320 CR C	Intere 000688 000701 000689 000703 000691 000705 000693 000695 000707 000696 000708 000697 000698	est Rec CR CR CR CR CR CR CR CR CR CR CR CR CR	Deductble Co 29/06/2022 Seeived - St G 31/07/2021 31/08/2021 31/08/2021 30/09/2021 30/09/2021 31/10/2021 30/11/2021 30/11/2021 31/12/2021 31/12/2021 31/12/2021 31/01/2022 31/01/2022 28/02/2022 28/02/2022 31/03/2022 31/03/2022 30/04/2022	contrib FJG Fiona Gray Deductible Contrib Fiona Gray Bank - Direct Saver St George Bank - Cash Mgt Ac St George Bank - Cash Mgt Ac St George Bank - Direct Saver St George Bank - Cash Mgt Ac St George Bank - Cash Mgt Ac St George Bank - Cash Mgt Ac St George Bank - Direct Saver St George Bank - Cash Mgt Ac St George Bank - Direct Saver		\$8,390.88 \$10,000.00 \$10,000.00 \$10,000.00 \$0.02 \$17.98 \$0.02 \$17.33 \$0.02 \$17.35 \$0.02 \$17.39 \$0.01 \$0.02 \$61.64 \$0.02 \$59.71 \$0.02 \$59.71 \$0.02 \$59.71 \$0.02 \$50.86 \$0.02 \$68.83 \$0.02	
4-2320 CR C	Intere 000688 000701 000689 000703 000691 000705 000693 000695 000707 000696 000708 000697 000698 000710	est Rec CR CR CR CR CR CR CR CR CR CR CR CR CR	Deductble Co 29/06/2022 31/07/2021 31/07/2021 31/08/2021 31/08/2021 30/09/2021 30/09/2021 31/10/2021 30/11/2021 30/11/2021 31/12/2021 31/12/2021 31/12/2021 31/01/2022 31/01/2022 28/02/2022 28/02/2022 31/03/2022 31/03/2022 30/04/2022	contrib FJG Fiona Gray Deductible Contrib Fiona Gray Bank - Direct Saver St George Bank - Cash Mgt Ac St George Bank - Cash Mgt Ac St George Bank - Direct Saver St George Bank - Cash Mgt Ac		\$8,390.88 \$10,000.00 \$10,000.00 \$10,000.00 \$0.02 \$17.98 \$0.02 \$17.33 \$0.02 \$17.85 \$0.02 \$17.39 \$0.01 \$0.02 \$61.64 \$0.02 \$59.71 \$0.02 \$59.71 \$0.02 \$68.83 \$0.02 \$68.83	
4-2320 CR C	Intere 000688 000701 000689 000703 000691 000705 000693 000695 000707 000696 000708 000697 000698	est Rec CR CR CR CR CR CR CR CR CR CR CR CR CR	Deductble Co 29/06/2022 31/07/2021 31/07/2021 31/08/2021 31/08/2021 30/09/2021 30/09/2021 31/10/2021 30/11/2021 30/11/2021 31/12/2021 31/12/2021 31/12/2021 31/01/2022 31/01/2022 28/02/2022 28/02/2022 31/03/2022 31/03/2022 30/04/2022 31/05/2022	contrib FJG Fiona Gray Deductible Contrib Fiona Gray Bank - Direct Saver St George Bank - Cash Mgt Ac St George Bank - Cash Mgt Ac St George Bank - Direct Saver St George Bank - Cash Mgt Ac St George Bank - Cash Mgt Ac St George Bank - Cash Mgt Ac St George Bank - Direct Saver St George Bank - Cash Mgt Ac St George Bank - Direct Saver		\$8,390.88 \$10,000.00 \$10,000.00 \$10,000.00 \$0.02 \$17.98 \$0.02 \$17.33 \$0.02 \$17.35 \$0.02 \$17.39 \$0.01 \$0.02 \$61.64 \$0.02 \$59.71 \$0.02 \$59.71 \$0.02 \$59.71 \$0.02 \$50.86 \$0.02 \$68.83 \$0.02	

Account Transactions [Accrual]

1/07/2021 To 30/06/2022

	ID#	Src	Date	Memo/Payee	Debit	Credit	Job No.
I-3100			ceived - St G			.	
CF	R000712	CR	30/06/2022	St George Bank - Cash Mgt Ac		\$182.70	
					\$0.00	\$706.12	
-4105			- CBA Ltd				
	R000714 R000719			Commonwealth Bank - Dividen Commonwealth Bank - Dividen		\$20.00 \$17.50	
0.	10007 10	0.1	00/00/2022	Commonwodian Bank Biridon			
					\$0.00	\$37.50	
4-4107 CF	Divid R000716	ends - CR		CSL Dividend		\$79.48	
_	R000721	CR		CSL Dividend		\$71.15	
					\$0.00	\$150.63	
 4-4110	Divid	ends .	BHP Billitor				
CF	R000718	CR	28/03/2022	BHP Billiton Ltd - Dividend		\$1,810.09	
G	1000141	GJ	1/06/2022	BHP Dividend - Woodside Sha		\$4,672.32	
					\$0.00	\$6,482.41	
 4-4116	Divid	ends -	· Fortescue N	letals			
_	R000715 R000720	CR CR		Fortescue Metals Group - Divi Fortescue Metals Group - Divi		\$21.10 \$1,642.60	
Cr	(000720	CK	30/03/2022	Fortescue Metals Group - DIVI			
					\$0.00	\$1,663.70	
4-4117		ends -		NAD Dividend		#040.00	
_	R000743	CR CR		NAB Dividend NAB Dividend		\$240.00 \$268.00	
					\$0.00	\$508.00	
					φυ.συ	φ308.00	
4-6100 G.	Rent 1000136	- 1/40 GJ	Talbot Av Ba	ılwyn Record Reversal Talbot Rent	\$413.00		1/40 Talbot
	R000742	CR		Talbot Sale Settlement and Ne	ψ110.00	\$826.00	17 10 141501
					\$413.00	\$826.00	
4-9100	Sala	of Pro	norty				
CF	R000740		16/02/2022	Talbot Sale Settlement		\$175,782.74	
CF	R000742	CR	11/04/2022	Talbot Sale Settlement and Ne		\$13,568.17	1/40 Talbot
					\$0.00	\$189,350.91	
4-9200	Cost		es - Property				
GJ	1000143	GJ	30/06/2022	Profit on Sale 1/40 Talbot Ave	\$119,584.48		
					\$119,584.48	\$0.00	
 5-1100	Shar	es, Ma	rket Value A	dj			
				Listed Shares Market Value Ad	\$6,037.00		
					\$6,037.00	\$0.00	
 5-1200	Prop	erty. N	larket Value	 Adj•			
				Profit on Sale 1/40 Talbot Ave	\$64,165.52		
					\$64,165.52	\$0.00	
 6-7110	Rody	Corn	orate Expens				
	1000136			Record Reversal Talbot Rent		\$81.00	1/40 Talbot

Account Transactions [Accrual]

1/07/2021 To 30/06/2022

ID#	Src	Date	Memo/Payee	Debit	Credit	Job No.
6-7110 Bo	dy Corp	orate Expens	es			
CR00074	2 CR	11/04/2022	Talbot Sale Settlement and Ne	\$163.00		
			- -	\$163.00	\$81.00	
	uncil Ra					
CR00074	2 CR	11/04/2022	Talbot Sale Settlement and Ne	\$186.00 		
				\$186.00	\$0.00	
	nd Tax					
CR00074	2 CR	11/04/2022	Talbot Sale Settlement and Ne	\$188.00		
				\$188.00	\$0.00	
		es and GST				
GJ00013 CR00074			Record Reversal Talbot Rent Talbot Sale Settlement and Ne	\$64.00	\$32.00	1/40 Talbot
CR00072			Talbot Sale Settlement and Ne	\$18.00 \$18.00		
			-	\$82.00	\$32.00	
6-7150 Re	pairs an	d Maintenanc	:e			
GJ00013			Record Reversal Talbot Rent		\$664.00	1/40 Talbot
			- -	\$0.00	\$664.00	
	ter Rate					
CR00074	2 CR	11/04/2022	Talbot Sale Settlement and Ne	\$99.00		
				\$99.00	\$0.00	
6-8300 Au		Accounting F				
eft eft	CD CD	2/10/2021 28/03/2022	Super Help	\$550.00 \$750.00		
GIL	CD	20/03/2022	- Super Help			
				\$1,300.00	\$0.00	
	IC and L	Legal Fees 20/01/2022	ACIC	\$ 56.00		
eft	CD	20/01/2022	ASIC -	\$56.00 		
				\$56.00	\$0.00	

A & F GRAY SUPERANNUATION FUND **Deductions Notice Letter**

Canterbury Links Pty Ltd as trustee for A & F GRAY SUPERANNUATION FUND acknowledges that

Fiona Jayne Gray

has advised in writing in accordance with Section 290-170 of the Income Tax Assessment Act 1997 the intention to claim a tax deduction of

\$10000.00

for contributions paid in the year ended 30 June 2022. The Trustee has taken action to deduct the appropriate level of tax from the contributions claimed.

J.S. Symp

Fiona Jayne Gray

Date: 14/6/23

DATE HERE

** IMPORTANT INFORMATION - PLEASE READ THE FOLLOWING CAREFULLY **

If your records confirm the above amount claimed no action on your behalf is required. Retain this acknowledgement with your taxation records as it may be requested by the Australian Taxation Office to substantiate your tax deduction for Superannuation Contributions.

Otherwise: Complete the details below and return this form to the Trustee if:

- 1. The amount shown above is not the amount that will be claimed, or
- 2. The Australian Taxation Office disallows/reduces the amount you claim.

In terms of Section 290-170 of the Income Tax Assessment Act 1997 I advise that the amount I intend to claim as a tax deduction for the period 01 July 2021 to 30 June 2022 is: \$

Fiona Jayne Gray

Date: / /

Notice of intent to claim or vary a deduction for personal super contributions

Section A: Your details

1	Tax file number (TFN)		
	PROVIDED		
	The ATO does not collect this information provided on this form. This form is to assist super fund. Your super fund is authorised to request your personal details, including you <i>Industry (Supervision) Act 1993</i> , the <i>Income Tax Assessment Act 1997</i> and the <i>Taxation</i> offence not to provide your TFN. However, if you do not provide your TFN, and your superthey will not be permitted to accept the contribution(s) covered by this notice. For more is contact the entity you are providing this form to.	r TFN, under the <i>Supe</i> <i>Administration Act 19</i> er fund doesn't alread	erannuation 153. It is not an ly hold your TFN,
2	Name		
Title	MRS		
Fam	nily name		
GF	RAY		
First	t given name Other given names		
FIG	DNA JAYNE		
Sub	Date of birth PROVIDED Current postal address BO DELLAS AVE Durb/town/locality EMPLESTOWE Intry if outside of Australia	State/territory VIC (Australia only)	Postcode 3106 (Australia only)
5	Daytime phone number (include area code) 0998427967		
S	ection B: Super fund's details		
6	Fund name		
A	& F GRAY SUPERANNUATION FUND		
7	Fund Australian business number (ABN) 43302106959		
8	Member account number GRAFIO00001A		
9	Unique Superannuation Identifier (USI) (if known)		

Section C: Contribution details								
10 Personal contribution details								
Is this notice varying an earlier notice?	Yes							
If you answered 'No' complete the Original Notice to Claim a Tax Deduction section below. If you answered 'Yes' complete the Variation of previous valid notice of intent section below. ORIGINAL NOTICE TO CLAIM A TAX DEDUCTION								
12 My personal contributions to this fund in the	e above financial year	\$ 10000.00						
13 The amount of these personal contributions a tax deduction	I will be claiming as	\$ 10000.00						
Section D: Declaration								
This form has a declaration where you say the information sign the declaration. If you provide false or misleading inforpenalties imposed by taxation law.								
INTENTION TO CLAIM A TAX DEDUCTION		<u> </u>						
Complete this declaration if you have not previo	usly lodged a valid notice with y	our super fund for these contributions.						
 I declare that at the time of lodging this notice: I intend to claim the personal contributions stated at tax deduction I am a current member of the identified super fund the identified super fund currently holds these contrand has not begun to pay a superannuation income based in whole or part on these contributions I have not included any of the contributions in an ear valid notice. 	s a before the end of return for the inco-contributions were before the end of in which the contributions I declare that the initial declared the initial declared that the initial declared the initial declared the initial declared that the initial declared the initial declared that the initial declared the ini	odging this notice at the earlier of either: I the day that I lodged my income tax I the year in which the personal I the income year following the year following the year I the income year following the						
Name (Print in BLOCK LETTERS)								
FIONA JAYNE GRAY								
Signature & . > - & - W	SIGN HE	Date 14/6/23 DATE						
Send your completed notice to your super fund. Do super fund. We don't collect this information; we only pro-	not send it to us. The informati	on on this notice is for you and your the information to your super fund.						
VARIATION OF PREVIOUS VALID NOTICE O	FINTENT							
14 Financial year ended 30 June 20								
15 My personal contributions to this fund in the	e above financial year	\$						
16 The amount of these personal contributions of intent	claimed in my original no	stice \$						
17 The amount of these personal contributions deduction	I will now be claiming as	a tax \$						

Declaration

This form has a declaration where you sign to indicate that the information in it is correct and complete. Please review the information before you sign the declaration. If you provide false or misleading information, or fail to take reasonable care, you may be liable to administrative penalties imposed by taxation law.

① Complete this declaration if you have already lodged a valid notice with your fund for these contributions and you wish to reduce the amount stated in that notice.

VARIATION OF PREVIOUS VALID NOTICE OF INTENT

I declare that at the time of lodging this notice:

- I intend to claim the personal contributions stated as a tax deduction
- I am a current member of the identified super fund
- the identified super fund currently holds these contributions and has not begun to pay a superannuation income stream based in whole or part on these contributions.

I declare that I wish to vary my previous valid notice for these contributions by **reducing** the amount I advised in my previous notice and I confirm that either:

■ I have lodged my income tax return for the year in which the contribution was made, prior to the end of the following income year, and this variation notice is being lodged before the end of the day on which the return was lodged, or

- I have not yet lodged my income tax return for the relevant year and this variation notice is being lodged on or before 30 June in the financial year following the year in which the personal contributions were made, or
- the ATO has disallowed my claim for a deduction for the relevant year and this notice reduces the amount stated in my previous valid notice by the amount that has been disallowed.

I declare that the information given on this notice is correct and complete.

Name (Print in BLOCK LETTERS)	
Signature	
	Date

Send your completed variation notice to your super fund. **Do not send it to us**. The information on this notice is for you and your super fund. We don't collect this information; we only provide a format for you to provide the information to your super fund.

24700 - Changes in Market Values of Investments

2022 Financial Year

Preparer Shelley Lia	n Reviewer Steven Lee	Status	Ready for Revie	èW
Account Code	Description	CY Balance	LY Balance	Change
24700	Changes in Market Values of Investments	\$378.51	(\$12,258.90)	(103.09)%
	TOTAL	CY Balance	LY Balance	
		\$378.51	(\$12,258.90)	

Supporting Documents

- O Net Capital Gains Reconciliation Report
- O Market Movement Report
- O Realised Capital Gain Report Report
- o 6.4.1 A F Gray Super Fund Talbot Avenue Sale Expenses 1.pdf
- o 6.0 A F Gray Super Fund Talbot Avenue Sale Proceeds Allocation Reconciliation.pdf
- o 6.4.2 A F Gray Super Fund Talbot Avenue Sale Expenses 2.pdf
- o 6.4.4 A F Gray Super Fund Talbot Avenue Sale Expenses 4.pdf
- $^{\circ}~$ 6.1 A F Gray Super Fund Talbot Avenue Settlement Adjustments.pdf
- o 6.3 A F Gray Super Fund Talbot Avenue Agent Commission and Advertising Statement.pdf
- o 6.4.3 A F Gray Super Fund Talbot Avenue Sale Expenses 3.pdf

Standard Checklist

☐ Attach copies of Source Documentation (Contract Notes, Broker Statements, Chess Statements, Contracts of Sale,
Managed Fund Statements etc)
☐ Attach copy of Market Movement report
☐ Attach copy of Net Capital Gains Reconciliation
☐ Attach copy of Realised Capital Gain Report
☐ Ensure all Asset Disposals have been entered
☐ Ensure all Market Values have been entered for June 30
☐ Ensure all Tax Deferred Distributions have been entered

A & F GRAY SUPERANNUATION FUND **Market Movement Report**

As at 30 June 2022

					Unrealised				Realised		Т
Investment	Date	Description	Units	Accounting Cost Movement	Market Movement	Depreciation	Balance	Consideration	Accounting Cost Base	Accounting Profit/(loss)	
FGRM001_	1/40TALBOTA -	1/40 Talbot Avenue, Balwyn VIC	ΓORIA 3103 (25% own))							
	01/07/2021	Opening Balance	0.25	0.00	0.00	0.00	183,750.00	0.00	0.00	0.00	
	11/04/2022	Instalment	0.00	6,056.83	0.00	0.00	189,806.83	0.00	0.00	0.00	
	11/04/2022	Instalment	0.00	784.75	0.00	0.00	190,591.58	0.00	0.00	0.00	
	11/04/2022	Disposal	(0.25)	(126,425.28)	0.00	0.00	64,166.30	196,250.00	126,425.28	69,824.72	
	11/04/2022	Writeback	0.00	0.00	(64,166.30)	0.00	0.00	0.00	0.00	0.00	
	30/06/2022		0.00	(119,583.70)	(64,166.30)	0.00	0.00	196,250.00	126,425.28	69,824.72	
GL.AX - AG	L Energy Limite	d.									
	19/01/2022	Purchase	5,400.00	40,112.08	0.00	0.00	40,112.08	0.00	0.00	0.00	
	30/06/2022	Revaluation	0.00	0.00	4,437.92	0.00	44,550.00	0.00	0.00	0.00	
	30/06/2022		5,400.00	40,112.08	4,437.92	0.00	44,550.00	0.00	0.00	0.00	
3HP.AX - BH	P Group Limited	i									
	01/07/2021	Opening Balance	0.00	0.00	0.00	0.00	0.00	0.00	0.00	0.00	
	19/01/2022	Purchase	870.00	40,133.70	0.00	0.00	40,133.70	0.00	0.00	0.00	
	30/06/2022	Revaluation	0.00	0.00	(4,246.20)	0.00	35,887.50	0.00	0.00	0.00	
	30/06/2022		870.00	40,133.70	(4,246.20)	0.00	35,887.50	0.00	0.00	0.00	
CBA.AXW - C	Commonwealth I	Bank Of Australia.									
	01/07/2021	Opening Balance	10.00	0.00	0.00	0.00	998.70	0.00	0.00	0.00	
	30/06/2022	Revaluation	0.00	0.00	(94.90)	0.00	903.80	0.00	0.00	0.00	
	30/06/2022		10.00	0.00	(94.90)	0.00	903.80	0.00	0.00	0.00	
SL.AX - CSI	L Limited										
	01/07/2021	Opening Balance	50.00	0.00	0.00	0.00	14,259.50	0.00	0.00	0.00	
	30/06/2022	Revaluation	0.00	0.00	(806.50)	0.00	13,453.00	0.00	0.00	0.00	
	30/06/2022		50.00	0.00	(806.50)	0.00	13,453.00	0.00	0.00	0.00	
FMG.AX - Foi	rtescue Metals (Group Ltd									
	01/07/2021	Opening Balance	10.00	0.00	0.00	0.00	233.40	0.00	0.00	0.00	
	19/01/2022	Purchase	1,900.00	39,370.71	0.00	0.00	39,604.11	0.00	0.00	0.00	
	30/06/2022	Revaluation	0.00	0.00	(6,121.81)	0.00	33,482.30	0.00	0.00	0.00	
	30/06/2022		1,910.00	39,370.71	(6,121.81)	0.00	33,482.30	0.00	0.00	0.00	
SX.AX - Isigr	nthis Ltd			-							
- 3	01/07/2021	Opening Balance	1,400.00	0.00	0.00	0.00	1,498.00	0.00	0.00	0.00	
	25/05/2022	Code/Class Change	(1,400.00)	0.00	0.00	0.00	1,498.00	0.00	0.00	0.00	
	25/05/2022	Code/Class Change	0.00	(994.51)	0.00	0.00	503.49	994.51	994.51	0.00	

19/06/2023 11:48:49

A & F GRAY SUPERANNUATION FUND **Market Movement Report**

As at 30 June 2022

	Unrealised Realised			Total							
Investment Date Description	Description	Units	Accounting Cost Movement	Market Movement	Depreciation	Balance	Consideration	Accounting Cost Base	Accounting Profit/(loss)		
	30/06/2022	Revaluation	0.00	0.00	(503.49)	0.00	0.00	0.00	0.00	0.00	
	30/06/2022		0.00	(994.51)	(503.49)	0.00	0.00	994.51	994.51	0.00	
NAB.AX - Nati	ional Australia E	Bank Limited									
	01/07/2021	Opening Balance	400.00	0.00	0.00	0.00	10,488.00	0.00	0.00	0.00	
	30/06/2022	Revaluation	0.00	0.00	468.00	0.00	10,956.00	0.00	0.00	0.00	
	30/06/2022		400.00	0.00	468.00	0.00	10,956.00	0.00	0.00	0.00	
SP1.AX - Sout	thern Cross Pay	yments Ltd									
	25/05/2022	Code/Class Change	1,400.00	994.51	0.00	0.00	994.51	0.00	0.00	0.00	
	30/06/2022	Revaluation	0.00	0.00	503.49	0.00	1,498.00	0.00	0.00	0.00	
	30/06/2022		1,400.00	994.51	503.49	0.00	1,498.00	0.00	0.00	0.00	
WDS.AX - Wo	odside Energy	Group Ltd									
	01/06/2022	Purchase	157.00	4,672.32	0.00	0.00	4,672.32	0.00	0.00	0.00	
	30/06/2022	Revaluation	0.00	0.00	326.56	0.00	4,998.88	0.00	0.00	0.00	
	30/06/2022		157.00	4,672.32	326.56	0.00	4,998.88	0.00	0.00	0.00	
Total Market	Movement				(70,203.23)					69,824.72	(378.51)

Capital Gains Reconciliation Report

For The Period 01 July 2021 - 30 June 2022

	Total	Discounted	Indexed	Other	Notional
Losses available to offset					
Carried forward from prior losses	0.00				
Carried forward from prior losses - Collectables	0.00				
Current year capital losses	0.00				
Current year capital losses - Collectables	0.00				
Total Losses Available	0.00				
Total Losses Available - Collectables	0.00				
Capital Gains					
Capital gains from disposal of assets	69,824.72	69,824.72	0.00	0.00	0.00
Capital gains from disposal of assets - Collectables	0.00	0.00	0.00	0.00	0.00
Capital gains from trust distributions	0.00	0.00	0.00	0.00	0.00
Capital Gains Before Losses applied	69,824.72	69,824.72	0.00	0.00	0.00
Losses and discount applied					
Losses applied	0.00	0.00	0.00	0.00	0.00
Losses applied - Collectables	0.00	0.00	0.00	0.00	0.00
Capital gains after losses applied	69,824.72	69,824.72	0.00	0.00	0.00
Capital gains after losses applied - Collectables	0.00	0.00	0.00	0.00	0.00
CGT Discount applied	23,274.91				
CGT Discount applied - Collectables	,				
***	0.00				

Capital Gains Reconciliation Report

For The Period 01 July 2021 - 30 June 2022

	Total	Discounted	Indexed	Other	Notional
Net Capital Gain					
Net capital gain Net capital gain - Collectables	46,549.81 0.00				
Total Net Capital Gain (11A)	46,549.81				
Net Capital Losses Carried Forward to later income					
Net Capital Losses Carried Forward to later income years Net Capital Losses Carried Forward to later income years - Collectables	0.00 0.00				
Total Net Capital Losses Carried Forward to later income years (14V)	0.00				

<u>Note</u>

Refer to Realised Gains Report for details of Disposals at a Security level

Refer to Distribution Reconciliation Report for Trust Distribution details at a Security level

Realised Capital Gains Report

For The Period 01 July 2021 - 30 June 2022

Investment		Acc	ounting Treatme	ent					Tax Treatm	ent		
Purchase Contract Date	Disposal Contract Date	Units	Cost	Proceeds	Accounting Profit/(Loss)	Adjusted Cost Base	Reduced Cost Base	Indexed Cost Base	Indexed Gains	Discounted Gains (Gross)	Other Gains	Capital Loss
Real Estate P	roperties (Austral	an - Reside	ential)									
AFGRM001	1_1/40TALBOTA - ′	1/40 Talbot A	Avenue, Balwyn	VICTORIA 310	3 (25% own)							
20/06/2008	11/04/2022	0.25	126,425.28	196,250.00	69,824.72	126,425.28	126,425.28	0.00	0.00	69,824.72	0.00	0.00
		0.25	126,425.28	196,250.00	69,824.72	126,425.28	126,425.28	0.00	0.00	69,824.72	0.00	0.00
		0.25	126,425.28	196,250.00	69,824.72	126,425.28	126,425.28	0.00	0.00	69,824.72	0.00	0.00
		0.25	126,425.28	196,250.00	69,824.72	126,425.28	126,425.28	0.00	0.00	69,824.72	0.00	0.00

1/40 Talbot Avenue, Balwyn, Vic, 3103

18 November 2021

		AG 65%	FT 10%	Super Fund 25%		Reference
Sale Price - Gross Proceeds	785,000	510,250	78,500	196,250		6
Legals etc	450,000 6% 22,070 2,013	292,500 14,346 1,308	45,000 2,207 201 39	112,500 5,518 503		
Adjs Landscaping - Aug 2019	4,250 AG	6 incl FT 3,188	39	1,063	119,583 Cost of Sale	
Sale Commission 1 Marketing	.4% 10,990 6,789	7,144 4,413	1,099 679	2,748 1,697		
Total Cost	496,112	322,898	49,225	124,028		
Capital Gain	288,888	187,352	29,275	72,222		
Final Actual Sale Net Proceeds Allocation						
Sale Price	785,000					6
Deposit	78,500					6
Balance	706,500					
Deposit Allocation Deposit Less Adjustments	78,500	51,025	7,850	19,625	Deposit	6
Agents Commission	-10,990	-7,144	-1,099	-2,748	Agent Commission	6.3
Net Deposit Cash Received	67,510 Transferrred to Chq Acct	43,882	6,751	16,877.50	Net Deposit	
Out of Pocket Sale Expenses Advertising Advertising Tip Fees - Blinds etc Gardening FJG POI Sale Maint Costs Nov Styling Electricity Electricity Light Globes Front Blind Repairs Painting Roof Leak Repair Net Rental - 2022 (refer schedule	- 6,411.62 - 377.00 -6, -20 -190 -49 -770 -3,300 -100 -58 -30 -500 -1,200 -231 -13,236	-6,448 -8,323	-1,281	-3,309.08 108 13,676.17 AG to SF 10/04/2022	Sale Expenses Net Rental 2022	6.3 6.4.1 6.4.1 6.4.1 6.4.2 6.4.2 6.4.3 6.4.3 6.4.4 6.4.4 6.4.4 6.4.4
Sale Price after Deposit Allocation Balance, after Deposit Less Adjustments Rates Adjs City of Boroondara Yarra Valley Water Land Tax - SRO City of Boroondara Yarra Valley Water Land Tax - SRO Body Corporate PEXA Legal Fees	706,500 -742 -186 -825 -545 103.70 -719 1,523 -155 -118 -3,021 -3,369 -703,130.95	AG 65% 457,034	FT 10% 70,314	Super Fund 25% 175,782.74	Net Sale Proceeds	6.1 6.1 6.1 6.1 6.1 6.1 6.1 6.1 6.1
not Settlement Hansier	703,130.95	407,004	70,314	16/02/2022	Net Sale Fluceeds	U. I



Conveyancing, Wills & Probate Services

Member of the Law Institute of Victoria

2 March 2022

Our ref: Lisa Brunker

Mr A & Mrs F Gray Canterbury Links Pty Ltd Wrap Links Pty Ltd PO Box 724 TEMPLESTOWE VIC 3106 Via Email

Dear Andrew & Fiona,

Re: Your sale to Zhao

Property: Unit 1/40 Talbot Avenue, Balwyn, Victoria 3103

We are pleased to confirm that settlement of the sale of your property was effected on Wednesday, 16 February 2022 and we enclose the Statement of Adjustments, Sale Statement and our Statement of Account (which has been paid).

The position in relation to the adjustment of the rates and charges on the property is as follows:-

- The City of Boroondara rate was adjusted as fully paid by you for the year ending 30th June, 2022, and the Purchaser's share of the rate was added to the sale price at settlement. The rate owing was then deducted from the sale proceeds and paid following settlement. The Purchaser's legal representative will notify the Council of the change of ownership, and all future rates and charges will be the Purchaser's responsibility.
- Yarra Valley Water requires all tariffs and charges, including water usage, to be adjusted and paid at settlement. Accordingly, the Yarra Valley Water charges were adjusted as follows:-
 - The quarterly Drainage Charge was adjusted as paid, and the Purchaser's share was added to the sale price at settlement.
 - The annual Parks Charge was adjusted as paid, and the Purchaser's share was added to the sale price at settlement.
 - The quarterly Service Charges (sewer & water) were adjusted as paid, and the Purchaser's share was added to the purchase price at settlement.



- Your estimated share of the water usage to the date of settlement namely, \$5.40 was also deducted from the sale proceeds. (This amount is not adjusted, but is included in the amount payable to Yarra Valley Water.)
- Your estimated share of the sewerage disposal charge to the date of settlement namely, \$1.80 was deducted from the sale proceeds. (This amount is not adjusted, but is included in the amount payable to Yarra Valley Water.)

The total amount owing to Yarra Valley Water (\$186.21) was then deducted from the sale proceeds and paid following settlement. The Purchaser's legal representative will now notify Yarra Valley Water that you no longer own the property.

- The Owners Corporation fee was paid by you for the quarter ending 31st March, 2022, and the Purchaser's share of the fee was added to the sale price at settlement. The Purchaser's legal representative will notify the Owners Corporation Manager that you no longer own the property.
- <u>Land Tax</u> for the year ending 31st December, 2022 was adjusted as paid by you, and the Purchaser's share of the Tax, namely \$718.77 was added to the sale price at settlement. The Land Tax owing (\$825.00) was then deducted from the sale proceeds and paid at settlement. A copy of the Land Tax Certificate is enclosed for your information.
- The PEXA electronic settlement fee of \$117.92 was deducted by PEXA at settlement.
- We confirm that the net settlement proceeds were transferred into the following nominated accounts at settlement, as per your instructions:-

Wrap Links Pty Ltd - \$ 70,313.95 Canterbury Links Pty Ltd - \$175,782.74 A & F Gray - \$457,034.26

You will see from the Statement of Adjustments that the balance of monies payable by the Purchaser at settlement was \$708,022.59. This amount, together with the deposit monies, was paid as shown on the attached sale statement.

We advise that your file will be scanned and held in electronic format, and all paper documents will be securely destroyed after they are scanned. We also advise that we do not hold an original Contract of Sale, and so no original Contract will be destroyed.

Thank you Andrew & Fiona for requesting us to act for you in relation to the sale of your property, it is always a pleasure dealing with you. Please do not hesitate to contact us at any time should you have any queries at all.

Kind regards,

SALLY NICOLAZZO & ASSOCIATES



Conveyancing, Wills & Probate Services

Member of the Law Institute of Victoria

SALE STATEMENT

Gray, Wrap Links Pty Ltd and Canterbury Links Pty Ltd sale to Zhao Property: Unit 1/40 Talbot Avenue, Balwyn, Victoria 3103

Settlement as at 16/02/2022

Sale Price				\$785,000.00
To Estate Agents Commission 8 as per attached copy accoun		\$	10,990.00	
Allowance on rate adjustment				\$ 1,522.59
To rate payments from sale prod City of Boroondara Yarra Valley Water State Revenue Office	\$742.00 \$186.21 \$825.00	\$	1,753.21	
To our costs of acting in connect matter - see attached statement		\$	3,020.51	
To PEXA fee		\$	117.92	
Balance: A.M. Gray - per Estate Agent Wrap Links – per our office (via I Canterbury Links – per our office A.M. Gray - per our office (via Pt	e (via PEXA)	\$ \$1	67,510.00 70,313.95 75,782.74 57,034.26	
	·	\$7	86,522.59	\$786,522.59

SALLY NICOLAZZO. LL.B.

ACCOUNT SUMMARY



COMPANY NAME

Jellis Craig & Company Pty Ltd

COMPANY ADDRESS 248 Burwood Road, Hawthorn, VIC 3122,

Australia

PRINCIPAL NAME

PHONE

EMAIL

Steven Abbott (03) 9810 5000

accounts-hawthorn@jelliscraig.com.au 35054440827

ABN ACN

054440827

VENDOR

AM Gray & Canterbury Links Pty Ltd & Wrap

Links Pty Ltd

LISTING ADDRESS 1/40 Talbot Avenue, Balwyn, VIC 3103,

Australia

PURCHASE PRICE \$785,000.00

18 Nov 2021

SALE DATE

SETTLE DATE

16 Feb 2022

FUNDS RECEIVED/PAID Ledger: TALB/1/40/1 (Jellis Craig & Co Pty Ltd Sales Trust)

RECEIVED FROM / PAID TO	DESCRIPTION	RECEIVED	PAID	BALANCE
Campaign Agent Pty Ltd	Advertising paid by Campaign Agent	\$6,788.62	\$0.00	\$6,788.62
Jellis Craig & Company Pty Ltd	Drawing of Advertising	\$0.00	\$6,411.62	\$377.00
Zhenquan Zhao	Full Deposit	\$78,500.00	\$0.00	\$78,877.00
Jellis Craig & Company Pty Ltd	Drawing of Advertising	\$0.00	\$377.00	\$78,500.00
Jellis Craig & Company Pty Ltd	Commission	\$0.00	\$10,990.00	\$67,510.00
AM Gray & Canterbury Links Pty Ltd & Wrap Links Pty Ltd	Account Sale Vendor	\$0.00	\$67,510.00	\$0.00
	Campaign Agent Pfy Ltd Jellis Craig & Company Pfy Ltd Zhenquan Zhao Jellis Craig & Company Pfy Ltd Jellis Craig & Company Pfy Ltd AM Gray & Canterbury Links Pfy Ltd & Wrap Links	Campaign Agent Pty Ltd Advertising paid by Campaign Agent Agent Agent Agent Drawing of Advertising Drawing of Advertising Allis Craig & Company Pty Ltd Drawing of Advertising Drawing of Advertising Drawing of Advertising Drawing of Advertising Allis Craig & Company Pty Ltd Cammission AM Gray & Canterbury Links Pty Ltd & Wrap Links Account Sale Vendor	Campaign Agent Pty Ltd Advertising paid by Campaign \$6,788.62 Agent Jellis Craig & Company Pty Ltd Drawing of Advertising \$0.00 Zhenquan Zhao Full Deposit \$78,500.00 Jellis Craig & Company Pty Ltd Drawing of Advertising \$0.00 Jellis Craig & Company Pty Ltd Commission \$0.00 AM Gray & Canterbury Links Pty Ltd & Wrap Links Account Sale Vendor \$0.00	Campaign Agent Pfy Ltd Advertising paid by Campaign \$6,788.62 \$0.00 Agent Jellis Craig & Company Pfy Ltd Drawing of Advertising \$0.00 \$6,411.62 Zhenquan Zhao Full Deposit \$78,500.00 \$0.00 Jellis Craig & Company Pfy Ltd Drawing of Advertising \$0.00 \$377.00 Jellis Craig & Company Pfy Ltd Commission \$0.00 \$10,990.00 AM Gray & Canterbury Links Pfy Ltd & Wrap Links Account Sale Vendor \$0.00 \$67,510.00

INVOICE SUMMARY

haw-7901 Advertising 12 Oct 2021 \$6,788.62 \$6,788.62 \$0,00 haw-8163 Commission 18 Nov.2021 \$10,990,00 \$10,990.00 \$0,00	INV.# DESCRIPTION	ON ISSUED AMOUNT PAID AMOUNT DU	E
	haw-2901 Advertising	12 Oct 2021 \$6 788 62 \$6 788 62 \$0.0	00
一事类是基础的思想和超越的基础是特殊的。	nav root naveliang		

PAID TO CLIENT

Paid to

AM Gray & Canterbury Links Pty Ltd & Wrap Links
Pty Ltd \$67,510.00

17 Dec 2021

Account Name: A & F Gray Account No: 693515807 BSB: 083230

NO PAYMENT DUE

All Invoices have been settled

PRINTED BY Jacqueline Huang
PRINTED 17 Dec 2021

ZHAO FROM GRAY, WRAP LINKS PTY LTD AND CANTERBURY LINKS PTY LTD PROPERTY: UNIT 1/40 TALBOT AVENUE, BALWYN

STATEMENT OF ADJUSTMENTS

DATE OF SETTLEMENT: 16/02/2022

	VENDOR	PURCHASER
City of Boroondara - Rates, Charges & Levies \$1,484.07 Annually Paid to 30/06/2022		
Purchaser allows 134 days		544.84
Yarra Valley Water - Drainage \$26.03 Quarterly Paid to 31/03/2022 Purchaser allows 43 days		12.44
Yarra Valley Water - Parks & Gardens \$80.20 Annually Paid to 30/06/2022 Purchaser allows 134 days		29.44
Yarra Valley Water - Water Service Charge \$19.28 Quarterly Paid to 31/03/2022 Purchaser allows 43 days		9.21
Yarra Valley Water - Sewerage Service Charge \$110.12 Quarterly Paid to 31/03/2022		
Purchaser allows 43 days		52.61
Yarra Valley Water - Water Usage Charge from 18/01/2022 to 16/02/2022 at \$0.18 per day charge 30 days = \$5.40		
Yarra Valley Water - Sewerage Disposal Charge from 18/01/2022 to 16/02/2022 at \$0.06 per day charge 30 days = \$1.80		
State Revenue Office - Land Tax \$825.00 Annually Paid to 31/12/2022		
Purchaser allows 318 days		718.77
Owners Corporation Management Specialists Pty Ltd - Owners Corporation Fees \$325.00 Quarterly Paid to 31/03/2022		
Purchaser allows 43 days		155.28
Loss Vandarie Branartian	\$0.00	\$1,522.59 0.00
Less Vendor's Proportion PURCHASER TO PAY VENDOR		\$1,522.59
	egosen en la cominitation de la color	Jagano Jakova i Karo Joseph i i

SERVER HAR SEEDE OF THE STREET CONTROL OF THE SERVER SEEDE SEEDERS		Albertal (Millionia) (September 1981) (Albertal (Million) (Section)
"혹기는" 농기 가는 사용적을 기능하는데 하면데 나는 보이다. 하는 경우님은데 가는데무대로하는데하다는 사용되어보는 근처모하다는		The state of the s
dator i Jesas Pest ad adalekter i seden i Priditaki	SETTLE	MENT OTATEMENT
atteración de la completa de la comp		MENTOLATEMENT
is chiqual necessilate a combine di illi.		- Giller Brant Archall glad Cortinal Badalla All Mill
		en en 1925 de la companya de la comp

Purchase Price:	785,000.00
Less Deposit Paid:	78,500.00
Balance:	706,500.00
Plus adjustments:	1,522.59
BALANCE DUE TO VENDOR:	\$708,022.59

ZHAO FROM GRAY, WRAP LINKS PTY LTD AND CANTERBURY LINKS PTY LTD PROPERTY: UNIT 1/40 TALBOT AVENUE, BALWYN

SETTLEMENT CHEQUES 742.00 City of Boroondara 186.21 Yarra Valley Water 825.00 State Revenue Office 117.92 Vendors PEXA Settlement fee 3,020.51 Sally Nicolazzo & Associates Wrap Links Pty Ltd - net settlement proceeds of the company's 10% interest 70,313.95 175,782.74 Canterbury Links Pty Ltd - net settlement proceeds of the company's 25% interest A & F Gray - net settlement proceeds of you 65% interest 457,034.26 \$708,022.59 **TOTAL CHEQUES:**

Prepared on: 9 February 2022

By: SALLY NICOLAZZO & ASSOCIATES

Our Ref: LM:21/445

E. & O. E.

Property Clearance Certificate

Taxation Administration Act 1997



INFOTRACK / M A LEGAL AUSTRALIA PTY LTD

Your Reference: 3947: PURCHASE OF UNIT 1,

Certificate No: 51416476

Issue Date: 09 FEB 2022

Enquiries: ESYSPROD

Land Address: UNIT 1, 40 TALBOT AVENUE BALWYN VIC 3103

 Land Id
 Lot
 Plan
 Volume
 Folio
 Tax Payable

 5512907
 1
 4382
 9018
 699
 \$825.00

Vendor:

WRAP LINKS PTY LTD, CANTERBRURY LINKS PTY LTD & 1 OTHER(S)

Purchaser: FOR INF

FOR INFORMATION PURPOSES

Current Land Tax Penalty/Interest Total

CANTERBURY LINKS PTY LTD 2022 \$525,000 \$825.00 \$0.00 \$825.00

Comments: Land Tax will be payable but is not yet due - please see note 6 on reverse.

Current Vacant Residential Land Tax Year Taxable Value Proportional Tax Penalty/Interest Total

Comments:

Arrears of Land Tax Year Proportional Tax Penalty/Interest Total

This certificate is subject to the notes that appear on the reverse. The applicant should read these notes carefully.

Paul Broderick

Commissioner of State Revenue

CAPITAL IMP VALUE: \$775,000
SITE VALUE: \$525,000

AMOUNT PAYABLE: \$825.00



Notes to Certificates Under Section 95AA of the *Taxation Administration Act 1997*

Certificate No: 51416476

Power to issue Certificate

 The Commissioner of State Revenue can issue a Property Clearance Certificate (Certificate) to an owner, mortgagee or bona fide purchaser of land who makes an application specifying the land for which the Certificate is sought and pays the application fee.

Amount shown on Certificate

- The Certificate shows any land tax (including Vacant Residential Land Tax, interest and penalty tax) that is due and unpaid on the land described in the Certificate at the date of issue. In addition, it may show:
 - Land tax that has been assessed but is not yet due,
 - Land tax for the current tax year that has not yet been assessed, and
 - Any other information that the Commissioner sees fit to include, such as the amount of land tax applicable to the land on a single holding basis and other debts with respect to the property payable to the Commissioner.

Land tax is a first charge on land

3. Unpaid land tax (including Vacant Residential Land Tax, interest and penalty tax) is a first charge on the land to which it relates. This means it has priority over any other encumbrances on the land, such as a mortgage, and will continue as a charge even if ownership of the land is transferred. Therefore, a purchaser may become liable for any such unpaid land tax.

Information for the purchaser

4. If a purchaser of the land described in the Certificate has applied for and obtained a Certificate, the amount recoverable from the purchaser cannot exceed the 'amount payable' shown. A purchaser cannot rely on a Certificate obtained by the vendor.

Information for the vendor

 Despite the issue of a Certificate, the Commissioner may recover a land tax liability from a vendor, including any amount identified on this Certificate

General information

- A Certificate showing no liability for the land does not mean that the land is exempt from land tax. It means that there is nothing to pay at the date of the Certificate.
- An updated Certificate may be requested free of charge via our website, if:
 - The request is within 90 days of the original Certificate's issue date, and
 - There is no change to the parties involved in the transaction for which the Certificate was originally requested.

For Information Only

LAND TAX CALCULATION BASED ON SINGLE OWNERSHIP Land Tax = \$825.00

Taxable Value = \$525,000

Calculated as \$375 plus (\$525,000 - \$300,000) multiplied by 0.200 cents.

Property Clearance Certificate - Payment Options


ВРАУ

Biller Code: 5249 Ref: 51416476

Telephone & Internet Banking - BPAY®

Contact your bank or financial institution to make this payment from your cheque, savings, debit or transaction account.

www.bpay.com.au





Conveyancing, Wills & Probate Services

Member of the Law Institute of Victoria

TAX INVOICE/STATEMENT OF ACCOUNT ABN 57 126 126 919

Mr A & Mrs F Gray Canterbury Links Pty Ltd Wrap Links Pty Ltd PO Box 724 TEMPLESTOWE VIC 3106

16 February 2022

Our Ref:

21/445

Invoice No:

6419

Re: Your sale to Zhao

Property: Unit 1/40 Talbot Avenue, Balwyn, Victoria 3103

Professional Fees

To our costs of acting in connection with your sale including receiving instructions from you, advising you of the Land Titles Office Verification of Identity requirements, arranging your Client Authorisation, arranging search of Certificate of Title, applying for and obtaining Planning, Water rate and encumbrance certificates with sewerage location plan, Land Tax and Building search certificates required for your section 32 Statement, obtaining information about your property from you to enable us to prepare your section 32 Statement, preparation of multiple copies of the section 32 Statement and the Contract of Sale, receiving advice that the property had been sold and obtaining the Purchaser's and their legal representative's details, preparation of the section 27 Certificate and arranging for the service of same upon the Purchaser's legal representative, arranging for the deposit monies to be released by the Estate Agent, arranging the GST Withholding Tax notification and serving same on the Purchaser's legal representative, perusal of the Transfer of Land documentation prepared by the Purchaser's legal representative, preparing the Duties on Line Statements and the Settlement Statements required by the State Revenue Office on their electronic platform, having all documents signed, making all settlement arrangements with the Purchaser's legal representative through the PEXA electronic platform and checking the adjustment statement, advising the Purchaser's legal representative of the payments required for settlement to take place, arranging all settlement details via the PEXA electronic workspace on your behalf, notifying your Estate Agent that settlement had been effected and authorising the release of the keys to the Purchaser, all other attendances and



correspondence not otherwise provided for, skill, care and attention	¢4 005 00
generally, as quoted	\$1,895.00
	\$1,895.00
	7 .,
To disbursements incurred as Agent on your behalf:	
	Amount
	(Excl. GST)
Property Certificate fees including City of Boroondara Council and	,
Land Information Certificate, Council Planning Certificate, Yarra	
Valley Water and Encumbrance Certificate, State Revenue Office,	
Council Building Certificate and Vic Roads Certificate fees &	
	\$669.56
Owners Corporation certificate fee	•
Secure Retention & Destruction Service fee	\$64.00
Land Titles Office search fees and Title Alert fees	\$122.73
	\$856.29
	\$
Total Professional Fees	\$1,895.00
Total Disbursements	\$856.29
Total GST	\$269.22
Balance payable to Sally Nicolazzo & Associates	\$3,020.51
The property of the property o	

SALLY NICOLAZZO. LL.B





COMPANY NAME Jellis Craig & Company Pty Ltd

COMPANY ADDRESS 248 Burwood Road, Hawthorn, VIC 3122,

Australia

PRINCIPAL NAME Steven Abbott
PHONE (03) 9810 5000

EMAIL accounts-hawthorn@jelliscraig.com.au

ABN 35054440827 **ACN** 054440827

VENDOR AM Gray & Canterbury Links Pty Ltd & Wrap

Links Pty Ltd

LISTING ADDRESS 1/40 Talbot Avenue, Balwyn, VIC 3103,

Australia

 PURCHASE PRICE
 \$785,000.00

 SALE DATE
 18 Nov 2021

 SETTLE DATE
 16 Feb 2022

FUNDS RECEIVED/PAID Ledger: TALB/1/40/1 (Jellis Craig & Co Pty Ltd Sales Trust)

DATE	RECEIVED FROM / PAID TO	DESCRIPTION	RECEIVED	PAID	BALANCE
05 Nov 2021	Campaign Agent Pty Ltd	Advertising paid by Campaign Agent	\$6,788.62	\$0.00	\$6,788.62
08 Nov 2021	Jellis Craig & Company Pty Ltd	Drawing of Advertising	\$0.00	\$6,411.62	\$377.00
19 Nov 2021	Zhenquan Zhao	Full Deposit	\$78,500.00	\$0.00	\$78,877.00
25 Nov 2021	Jellis Craig & Company Pty Ltd	Drawing of Advertising	\$0.00	\$377.00	\$78,500.00
17 Dec 2021	Jellis Craig & Company Pty Ltd	Commission	\$0.00	\$10,990.00	\$67,510.00
17 Dec 2021	AM Gray & Canterbury Links Pty Ltd & Wrap Links Pty Ltd	Account Sale Vendor	\$0.00	\$67,510.00	\$0.00

INVOICE SUMMARY

INV.#	DESCRIPTION	ISSUED	AMOUNT	PAID	AMOUNT DUE
haw-7901	Advertising	12 Oct 2021	\$6,788.62	\$6,788.62	\$0.00
haw-8163	Commission	18 Nov 2021	\$10,990.00	\$10,990.00	\$0.00

PAID TO CLIENT

Paid to

AM Gray & Canterbury Links Pty Ltd & Wrap Links
Pty Ltd \$67,510.00

17 Dec 2021

Account Name: A & F Gray
Account No: 693515807
BSB: 083230

NO PAYMENT DUE

All Invoices have been settled

PRINTED BY Jacqueline Huang **PRINTED** 17 Dec 2021

TAX INVOICE



TO:

AM Gray & Canterbury Links Pty Ltd & Wrap Links Pty Ltd 3/30 Dellas Avenue **TEMPLESTOWE VIC 3106**

INVOICE NO haw-7901 INVOICE DATE 12 Oct 2021

LISTING ADDRESS 1/40 Talbot Avenue, Balwyn, VIC

3103, Australia

VENDOR AM Gray & Canterbury Links Pty Ltd & Wrap Links Pty Ltd

Jellis Craig & Company Pty Ltd

248 Burwood Road **HAWTHORN VIC 3122**

AUSTRALIA

EMAIL accounts-hawthorn@jelliscraig.com.au

PHONE (03) 9810 5000 FAX +61 3 9819 2511 ABN 35054440827 ACN 054440827

ITEM	SUPPLIER	cos
SUNDRIES		
JC Weekly Listing Guide	Neo	\$159.00
Copywriting	Copywriting By Libby	\$220.0
Digital Contract Fee	Custom	\$38.5
Marketing & Administration Fee	Custom	\$495.0
Auctioneer Fee	Custom	\$300.0
Realestateview.com.au	Custom	\$379.5
Services - Digital Brochure	Custom	\$25.0
Digital Marketing - Market View eBulletin	Custom	\$51.7
Digital Marketing - Internet Fee (Premiere/Silver fixed rate) - REMOVE WORDING FROM SCHEDULE	Custom	\$490.9
Domain.com.au - Silver Listing (45 Days)	Custom	\$570.00
Realestate.com.au - Premiere Listing (60 days)	Custom	\$2,999.0
SIGNBOARD		
Auction Day Services	The Pointer People VIC	\$77.0
4x8 Signboard (E3 Prestige)	Briner	\$583.0
FLOORPLAN		
Re-Draw Floor plan	Design4 Floorplans	\$105.0
PHOTOGRAPH		
Day Photography	ARC Studio	\$295.00
	TOTAL	\$6,788.62
	Invoice Total	\$6,788.62
	Includes GST of	\$617.15
	Total Paid	\$6,788.62
	Invoice Due	\$0.00

TAX INVOICE



TO:

AM Gray & Canterbury Links Pty Ltd & Wrap Links Pty Ltd 3/30 Dellas Avenue
TEMPLESTOWE VIC 3106

INVOICE NO haw-8163
INVOICE DATE 18 Nov 2021
LISTING ADDRESS 1/40 Talba

LISTING ADDRESS 1/40 Talbot Avenue, Balwyn, VIC 3103, Australia

VENDOR AM Gray & Canterbury Links Pty Ltd & Wrap Links Pty Ltd

Jellis Craig & Company Pty Ltd

248 Burwood Road HAWTHORN VIC 3122 AUSTRALIA

EMAIL accounts-hawthorn@jelliscraig.com.au

PHONE (03) 9810 5000 FAX +61 3 9819 2511 ABN 35054440827 ACN 054440827

ITEM	SUPPLIER	cos
COMMISSION		
.4000% of sale price inc. GST (Commission Expense)		\$10,990.0
	TOTAL	\$10,990.00
	Invoice Total	\$10,990.00
	Includes GST of	\$999.09
	Total Paid	\$10,990.00
	Invoice Due	\$0.00

All prices inclusive of GST

ConmonwealthBank



BANYULE CITY COUNCI BELLFIELD VIC

TERMINAL

14662900

REFERENCE

011333

MERCHANT COPY

CARD NO: 4557-4185(c)

EXPIRY DATE:

NAB Visa Credit

CREDIT

PURCHASE

7,p \$20.00 AUD \$20.00

APPROVED

00

AUTH NO:

306307

AID: A000000031010 ATC:32 TVR:0000000000

CSN:00 99BF929C216096A0

21 NOV 2021

THANK YOU

Bendigo Bank

EFTPOS FROM BENDIGO

Aumanns Building Garde 95 103 HEIDELBERG WARRAN

TEMPLESTOWE VIC

MID: 61100016315NBR0

TID: 18964601

Version: 0.8.38A

-----OCT 16, 21

14:00

BATCH:

000241

17463

INV: STAN: 068835 ACCOUNT TYPE CREDIT

RRN: 002329122141

VISA

A0000000031010

NAB Visa Credit

SALE AUD \$190.00

APPROVED 00
APPROVAL CODE 316801

ARQC: 42109B266C9B5986

APSN:00 ATC:0006

CUSTOMER COPY

Thank You W/

PLEASE RETAIN RECEIPT FOR YOUR RECORDS

AUSTRALĮA POST 3103 DEEPDENE

Verification of Identity Check 49.00 * Sally Nicolazzo & Associates

Reference No:

000000000000000052355

FIS Ref: 4720AC0284140258581 Unique Seg No: 3310370063686

Surname: GRAY First Name: FIONA

ID Check Australian Passport Aus Driver Licence/Learner Permit

Client Authorisation Form Response: Have you been instructed to present a Client Authorisation Form for witnessing and certification in conjunction with this identity check? No

\$49.00 TOTAL

Payment Tendered Details :

EFTPOS * LPO supplied, price includes GST. GST on LPO Taxable Supply: 4.45

ABN:64 591 836 775

TAX INVOICE

12/10/21 00/80656 off/a 331037 11:16

PROVIDE FEEDBACK ON TODAY'S VISIT AT AUSPOST.COM.AU/MYVISIT

EFTPOS CREDIT ACCOUNT 455701######5175 (T) 49.00 EFTPOS Tender AUD\$49.00 TOTAL EFTPOS APPROVED 00 NAB Visa Credit AID A0000000031010 CAIC 320000013310373 PSN 00 ATC 00384 RRN 022681111616 12/10/21 11:16:16 331037 00/022681 off

Australia Post collect-



JTF Building and Plumbing Pty Ltd

Unit 4/10 Fuller St
Diamond Creek VIC 3089
admin@jtfbuildingandplumbing.com.au
ABN 27 641 038 315



Tax Invoice

INVOICE TO

Mr Fiona Gray

INVOICE NO. 1161

DATE 01/11/2021

DUE DATE 08/11/2021

TERMS Net 7

DATE	ACTIVITY	DESCRIPTION		GST	QTY	RATE	AMOUNT
	Services	RE:1/40 Talb Balwyn For the suppl installation of bathroom and	y and vinyl to both	GST	1	700.00	700.00
Thank you f	or choosing JTF Building	and Plumbing.	SUBTOT	AL			700.00
Thank you fo	or choosing JTF Building a	and Plumbing.	SUBTOT GST TOT				700.00 70.00
Thank you fo	or choosing JTF Building a	and Plumbing.					

Paid + fulz1



1/40 Talbot Ave Balwyn Invoice # 48 7/10/2021

TAX INVOICE

CB & EW Consulting Pty Ltd (Trading As Sable Interiors) ABN 66 125 033 249

To:

Fiona Gray

andfiona@bigpond.com

From:

elissa walsh

0418524745 sableinteriors@bigpond.com

10 Marconi Crt Research, Vic 3095 Australia

Notes:

On acceptance of this quote you will receive a copy of our terms and conditions which you will need to accept (electronic signature required) together with a Tax Invoice.

Please note that either full payment or a deposit (half of the invoice) is required within 48hrs of Acceptance of our Quotation to secure your installation date as we cannot guarantee availability after 48hrs without payment. The balance needs to be paid within 48 hrs of installation unless otherwise agreed prior.

Item

Qty/Hrs Tax

Price

Subtotal

Home Staging

- Entry/Hall: Artwork
- Living: 3 Seater sofa, armchair, rug, floor lamp, coffee table, all cushions/throws, accessories, plants and artwork.
- Dining: 4 seater dining table with 2 chairs and a stool as I will have this nestled by the front window to ensure that while we are creating 2 zones (dining and Living) in the one room, it doesn't feel crowded.
- Kitchen: Kitchen bench top accessories and artwork.
- Bathroom: Towels, faux pot plant and bench top accessories.
- Bedroom 1: Queen ensemble, all bed linen, cushions, bedside tables, lamps, accessories and artwork.
- Bedroom 2: Double ensemble, all bed linen, cushions, bedside tables lamps, accessories and artwork. A double bed will fit in here so I think it will show the room off in it's best light and buyers can easily see that it will also work for a home office.
- · Courtyard: Cafe setting
- · Removalist delivery and removal.
- · Customised styling and furniture selection for 6 weeks

\$3,000.00 \$3.000.00

Pd 12/10/21 58886454246

Subtotal: \$3,000.00

Tax: \$300.00 Total: \$3,300.00

Remainder: \$3,300.00

Bank: ANZ

Account Name: CB & EW Consulting P/L

BSB: 013-040

Account #: 484628987

Please note that unless otherwise agreed, full payment is required at least 2 business days prior to your installation date or we cannot guarantee installation will still be available on that date. Your date will not be locked in without payment.



AGL electricity account

<u>Եվիտատրկիկիկիկիսարկարկինի</u>սի-իսկիրոյե

030/50812 Fiona Gray PO Box 724 BALWYN VIC 3103 Pd 13/1/22 k1129946555

15/2/22 \$40.27 disconnection

Proudly Australian since 1837.

Important numbers.

Enquiries:

agl.com.au or 131 245

Faults and

emergencies:

131 280 (Citipower)

Your account details.

Name:

Fiona Gray

Account number:

7083 246 376

Supply address: 1/40 Talbot Avenue

BALWYN VIC 3103

How much energy are you using?

Bill period: 20 Sep 2021 to 21 Dec 2021 (93 days)

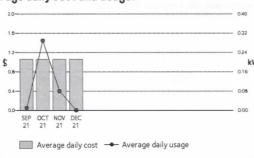
Compare with other homes in your area.

2 people 1 person Your home 11kWh 678kWh 1,134kWh

Average usage data supplied by Australian Energy Regulator based on homes in your area during spring.
Visit energymadeeasy.gov.au for more information.

Average daily cost and usage.

003444039883/061503E-50812 S-61503 I-112317



Tax Invoice Issued: 29 Dec 2021 AGL Sales Pty Limited ABN 88 090 538 337

Snapshot.

Average daily cost: \$1.06

Average daily usage:

0.12kWh

Your bill overview. \$0.00 Balance brought forward \$98.71 New charges \$98.71 Total due 18 Jan 2022 Due date

Thank you.

The above figures include GST.

Understanding your bill

Learn more about how to read and understand your usage, meter readings and any applicable credits or discounts in the AGL Bill Explainer.

agl.com.au/billexplainer



Could you save money on another plan?

Based on your past usage, our Value Saver plan may cost you up to \$67 less per year (GST incl.) than your current plan.* To switch plans, simply visit

agl.com.au/compareplans or contact us.

The Victorian Default Offer is a reasonably priced electricity offer set by Victoria's independent regulator. Contact us on 131 245 to discuss the suitability of this plan for you.

The above message is required by Victorian energy regulations.





AGL electricity account

130/56775 Fiona Gray PO Box 724 TEMPLESTOW VIC 3103

Important numbers.

Enquiries:

agl.com.au or 131 245

Faults and

emergencies:

131 280 (Citipower)

Your account details.

Your bill overview.

Name:

Fiona Gray

Account number:

7083 246 376

Supply address:

1/40 Talbot Avenue BALWYN VIC 3103

How much energy are you using?

Bill period: 22 Dec 2021 to 15 Feb 2022 (56 days)

Compare with other homes in your area.

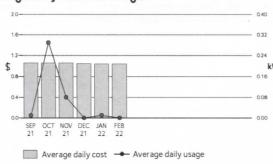
Your home
1 person
0kWh 420kWh 694kWh

Average usage data supplied by Australian Energy Regulator based on homes in your area during summer.

Visit energymadeeasy.gov.au for more information.

Average daily cost and usage.

000121336860/067989E-56775 S-67989 I-124765



Final Tax Invoice Issued: 17 Feb 2022 AGL Sales Pty Limited ABN 88 090 538 337

Snapshot.

Average daily cost:

\$1.04

Average daily usage:

0.00kWh

Pd 27/2/22

Thank you.

The above figures include GST.

Understanding your bill

Learn more about how to read and understand your usage, meter readings and any applicable credits or discounts in the AGL Bill Explainer.

agl.com.au/billexplainer



Useful information

We're always here to help

Have some questions, feedback or just need a bit of help?

Find the answers you're looking for from common topics or options to contact us.

Visit agl.com.au/contact-us

The Victorian Default Offer is a reasonably priced electricity offer set by Victoria's independent regulator. Contact us on 131 245 to discuss the suitability of this plan for you.

Woolworths 6

3155 Templestowe PH: 03 8347 6575 Cnr Manningham Road and High Street, TAX INVOICE - ABN 88 000 014 675

DUPLICATE RECEIPT

#Olsent CFL BC 2PK 23W 16001m WW Qty 3 @ \$10.00 each #Lynx Roll On Africa 50ml

Qty 2 @ \$4.00 each

Talbot

30.00

5 SUBTOTAL TOTAL

\$38.00

8.00

WOOL WORT	HS	3155	TEMPLESTOWE	VIC
MERCH ID	:6110006	03003155	TERM ID:	W3155002
NAB Visa	Credit		CARD:	4185 T
AID	A00000	00031010	PURCHASE	\$38.00
TVR	00	00000000		
ARQC	861D6321	6C77C98B	TOTAL	\$38.00
09/10/2	1 14:08	005493	APPROVED	00

Change

\$38.00

#Taxable Items TOTAL includes GST

EFT

\$3.45

- EVERYDAY REWARDS

You could have collected at least 38 points
Save money on your shopping!
Join Everyday Rewards FREE
at everydayrewards.com.au

COLLECT 1500 REWARDS POINTS
Join Everyday Rewards today!



Scan to join or visit edrewards.com.au/join For T&Cs visit everydayrewards.com.au/terms

Thank you for shopping with us STORE 3155 POS 002 TRANS 5493 14:08 09/10/2021



Property Expenses 2022

Blinds Repoirs \$ 500.00

Painting \$ 1,200.00



TAX INVOICE

Fiona Gray

Invoice Date 11 Oct 2021

Invoice Number INV-0607

Reference 1/40 Talbot St, Balwyn

ABN 32 626 822 044

The Plumbing Don Pty Ltd

0406 280 512 Licence No. 114486 Unit 27 23 Coate Ave ALPHINGTON VIC 3078

AUSTRALIA

Description	Quantity	Unit Price	GST	Amount AUD
- Locate where roof leak is coming from.	1.00	210.00	10%	210.00
- Fix roof leak.				
- Minimum charge (call out +1 Hour)				
			Subtotal	210.00
		TOTAL	GST 10%	21.00
		тс	TAL AUD	231.00

Due Date: 18 Oct 2021ABN - 32626822044
BSB - 063 157
ACC NO. - 1074 7017

Pd 12/10/21 D 5576238546

PAYMENT ADVICE

 Customer
 Fiona Gray

 Invoice Number
 INV-0607

 Amount Due
 231.00

 Due Date
 18 Oct 2021

 Amount Enclosed

To:

The Plumbing Don Pty Ltd 0406 280 512 Licence No. 114486 Unit 27 23 Coate Ave

ALPHINGTON VIC 3078 AUSTRALIA Enter the amount you are paying above

24800 - Changes in Market Values of Other Assets

2022 Financial Year

Preparer Shelley Lia	Reviewer Steven Lee	Status	Ready for Revie	∌W
Account Code	Description	CY Balance	LY Balance	Change
24800	Changes in Market Values of Other Assets	(\$1.07)		100%
	TOTAL	CY Balance	LY Balance	
		(\$1.07)		

Supporting Documents

O General Ledger Report

- ☐ Attach all supporting Documentation
- $\hfill\square$ Has the Fund received any non-arm's length income? If so, it may be taxed at 47%

A & F GRAY SUPERANNUATION FUND

General Ledger

As at 30 June 2022

Transaction Description Date	Units	Debit	Credit	Balance \$
Changes in Market Values of Other Assets (24800)				
Changes in Market Values of Other Assets (24800)				
30/06/2022			1.07	1.07 CR
			1.07	1.07 CR

Total Debits: 0.00
Total Credits: 1.07

25000 - Interest Received

2022 Financial Year

Preparer Shelley Lia	n Reviewer Steven Lee	Status	Ready for Revie	èw.
Account Code	Description	CY Balance	LY Balance	Change
BOM029190696	Bank of Melbourne Portfolio Cash Management 029190696	(\$705.84)	(\$207.81)	239.66%
BOM155445426	Bank of Melbourne DIY Super Direct Saver 155445426	(\$0.28)	(\$0.24)	16.67%
	TOTAL	CY Balance	LY Balance	
		(\$706.12)	(\$208.05)	

Supporting Documents

○ Interest Reconciliation Report Report

- ☐ Attach Interest Reconciliation Report
- \square Ensure all interest has been recorded from Bank Statements
- ☐ Review Statements to ensure all TFN withheld has been input

A & F GRAY SUPERANNUATION FUND Interest Reconciliation Report

For The Period 01 July 2021 - 30 June 2022

Date	Payment Amount	Gross Interest	TFN Withheld	Foreign Income	Foreign Credits	
Bank Accounts						
BOM029190696 Bank of Melbourne Portfolio Cash Manageme	ent 029190696					
31/07/2021	17.98	17.98				
31/08/2021	17.98	17.98				
30/09/2021	17.33	17.33				
30/10/2021	17.85	17.85				
30/11/2021	17.39	17.39				
31/12/2021	61.64	61.64				
31/01/2022	59.71	59.71				
28/02/2022	50.86	50.86				
31/03/2022	68.83	68.83				
30/04/2022	68.83	68.83				
31/05/2022	124.74	124.74				
30/06/2022	182.70	182.70				
	705.84	705.84				
BOM155445426 Bank of Melbourne DIY Super Direct Saver 1	55445426					
31/07/2021	0.02	0.02				
31/08/2021	0.02	0.02				
30/09/2021	0.02	0.02				
30/10/2021	0.02	0.02				
30/11/2021	0.02	0.02				
10/06/2023 12:02:38						

A & F GRAY SUPERANNUATION FUND Interest Reconciliation Report

For The Period 01 July 2021 - 30 June 2022

Date	Payment Amount	Gross Interest	TFN Withheld	Foreign Income	Foreign Credits	
15/12/2021	0.01	0.01				
31/12/2021	0.02	0.02				
31/01/2022	0.02	0.02				
28/02/2022	0.02	0.02				
31/03/2022	0.02	0.02				
30/04/2022	0.02	0.02				
31/05/2022	0.03	0.03				
30/06/2022	0.04	0.04				
	0.28	0.28				
	706.12	706.12				
TOTAL	706.12	706.12				

Tax Return Reconciliation

	lotals	Tax Return Label
Gross Interest	706.12	11C

28000 - Property Income

2022 Financial Year

Preparer Shelley Lia	n Reviewer Steven Lee	Status Ready for Review				
Account Code	Description	CY Balance	LY Balance	Change		
AFGRM001_1 /40TALBOTA	1/40 Talbot Avenue, Balwyn VICTORIA 3103 (25% own)	(\$826.00)	(\$4,953.00)	(83.32)%		
	TOTAL	CY Balance	LY Balance			
		(\$826.00)	(\$4,953.00)			

Supporting Documents

- O General Ledger Report
- $^{\circ}~$ 5 A F Gray Super Fund 1 40 Talbot Balwyn Rental Summary 30 June 2022.pdf

- $\hfill \square$ Attach all source documentation e.g. Rental Statements, Lease Statements
- ☐ Attach Rental Property Statement Report

A & F GRAY SUPERANNUATION FUND

General Ledger

As at 30 June 2022

Transaction Date	Description	Units	Debit	Credit	Balance \$
Property Incom	ne (28000 <u>)</u>				
1/40 Talbot A	venue, Balwyn VICTORIA 3103 (25% own) (AFG	RM001_1/40TALBOTA)			
31/12/2021	Gross up rent			826.00	826.00 CR
				826.00	826.00 CR

Total Debits: 0.00

Total Credits: 826.00

1/40 Talbot Avenue, Balwyn, Vic, 3103

Property Rental Summary Settled 30 July 2008

A word Statement	Jul-21	Aug-21 Te	Sep-21 enant Vacate	Oct-21	Nov-21	Dec-21	Jan-22	Feb-22	Mar-22	Apr-22	May-22	J	Jun-22	Total	Super Fund 25%	F Trust - 10%	AG - 65% S	uper Fund 25%
Agent Statement Rent Received	1,651	1,651	0											3,302 0 0 0	826 0 0 0	0	2,146 0 0 0	0
Agent Fees and GST Repairs Leasing Fee Advertising	(127)	(127)		(72)										0 (254) 0 (72) 0	0 (64) 0 (18) 0	(25) 0 (7) 0	0 (165) 0 (46) 0	0
Net Rental	1,524	1,524	0	(72)	0	0	0	0	0	0	0	0	0	2,976	744		1,935	0
Other Expenses Repairs Boroondara Council Rates Water Rates Body Corporate Land Tax Other - Landlord Insurance Electricity	(239)	(755) (755)	(371) (325) 0 (696)	(159)	(371)	(325)	0	0	0	0	0	0	0	0 0 (742) (398) (650) (755) 0 0 0 (2,545)		0 (74) (40) (65) (76) 0	0 0 (482) (259) (423) (491) 0 0 0 (1,654)	0
Net Income	1,285	769	(696)	(230)	(371)	(325)	0	0	0	0	0	0	0	431	108	43	280	0
Ownership 25% A & F Gray Super Fund 10% A & F Gray Family Trust 65% Andrew Gray Cumulative	321 128 835	500	(70) (452)	(58) (23) (150)	(93) (37) (241)	(81) (33) (211)	0 0 0	0 0 0	0 0 0	0	0	0 0 0	0 0 0	108 43 280			٠	0
A & F Gray Super Fund A & F Gray Family Trust Andrew Gray	321 128 835		136	282 113 733	189 76 492	108 43 280	108 43 280	108 43 280	108 43 280	108 43 280	43	108 43 280	108 43 280					
Funds Transferred A & F Gray Super Fund A & F Gray Family Trust Andrew Gray														0 0 0				
Interest 0% A & F Gray Super Fund 0% A & F Gray Family Trust 100% Andrew Gray Bank Fees Interest - Fixed Interest Variable	0 0 0	0		0 0 0	0 0 0	0 0 0	0 0 0	0 0 0	0 0 0	0 0 0	0	0 0 0	0 0 0	0 0 0 0 0	0		0 0 0	

30100 - Accountancy Fees

2022 Financial Year

Preparer Shelley Li	an Reviewe	r Steven Lee	Status Ready for Review				
Account Code	Description		CY Balance	LY Balance	Change		
30100	Accountancy Fees		\$750.00	\$880.00	(14.77)%		
	TOTAL		CY Balance	LY Balance			
			\$750.00	\$880.00			

Supporting Documents

- O General Ledger Report
- o INV-0499.pdf

- ☐ Attach all source documentation
- ☐ Ensure all Transactions have been entered

A & F GRAY SUPERANNUATION FUND

General Ledger

As at 30 June 2022

Transaction Date	Description	Units	Debit	Credit	Balance \$
Accountancy F	ees (30100)				
Accountancy	Fees (30100)				
28/03/2022	OSKO WITHDRAWAL 27MAR 14:34 Inv 0499 Super Help Inv 0499 SuperHelp A		750.00		750.00 DR
			750.00		750.00 DR

Total Debits: 750.00 Total Credits: 0.00



TAX INVOICE

A & F Gray

Invoice Date 10 Mar 2022

Invoice Number INV-0499

ABN 60 061 126 663

SuperHelp Australia PTY LTD PO Box 1906 MACQUARIE CENTRE NSW 2113 AUSTRALIA

Item	Description	Quantity	Unit Price	GST	Amount AUD
EOY	SMSF Annual Administration	1.00	1,100.00	10%	1,100.00
ADD INV	Additional Investments	8.00	25.00	10%	200.00
DEPO	Deposit	1.00	(550.00)	10%	(550.00)
			INCLUDES	GST 10%	68.18
			TC	TAL AUD	750.00
			Less An	nount Paid	750.00
			AMOUNT	DUE AUD	0.00

Due Date: 24 Mar 2022

Please pay the balance of our fees by direct credit into our bank account.

OUR BANK DETAILS (Use your name or your SMSF name as the reference):

Account Name: Superhelp Australia Pty Ltd

Bank: Commonwealth Bank

BSB: 06 2099

Account Number: 1041 7929

PAYMENT ADVICE

SuperHelp Australia PTY LTD To:

PO Box 1906

MACQUARIE CENTRE NSW 2113

AUSTRALIA

Customer Invoice Number

A & F Gray INV-0499

Amount Due

0.00

Due Date

24 Mar 2022

Amount **Enclosed**

Enter the amount you are paying above

30400 - ATO Supervisory Levy

2022 Financial Year

Preparer Shelley Lia	an Reviewer Steven Lee	Status	Ready for Revie	ew.
Account Code	Description	CY Balance	LY Balance	Change
30400	ATO Supervisory Levy	\$259.00	\$518.00	(50)%
	TOTAL	CY Balance	LY Balance	
		\$259.00	\$518.00	

Supporting Documents

O General Ledger Report

- ☐ Attach all source documentation
- ☐ Ensure all Transactions have been entered

A & F GRAY SUPERANNUATION FUND

General Ledger

As at 30 June 2022

Transaction Description Date	Units	Debit	Credit	Balance \$
ATO Supervisory Levy (30400)				
ATO Supervisory Levy (30400)				
31/03/2022 ATO ATO001000016514002		259.00		259.00 DR
		259.00		259.00 DR

Total Debits: 259.00
Total Credits: 0.00

30700 - Auditor's Remuneration

2022 Financial Year

Preparer Shelley Lia	an Reviewer Steven Lee	Status	Ready for Revie	ew.
Account Code	Description	CY Balance	LY Balance	Change
30700	Auditor's Remuneration	\$550.00	\$450.00	22.22%
	TOTAL	CY Balance	LY Balance	:
		\$550.00	\$450.00	

Supporting Documents

- O General Ledger Report
- ° 2021 invoice A & F Gray Superannuation Fund.pdf

- ☐ Attach all source documentation
- ☐ Ensure all Transactions have been entered

A & F GRAY SUPERANNUATION FUND

General Ledger

As at 30 June 2022

Transaction Date	Description	Units	Debit	Credit	Balance \$
Auditor's Remu	neration (30700)				
Auditor's Rem	nuneration (30700)				
02/10/2021	INTERNET WITHDRAWAL 02OCT 16:23 A F Gray SF Audit 2021		550.00		550.00 DR
			550.00		550.00 DR

Total Debits: 550.00



TAX INVOICE

A & F Gray Superannuation Fund 3/30 Dellas Avenue TEMPLESTOWE VIC 3106

Invoice Date 09 Mar 2022

Account Number

Pinnacle Super Pty Ltd PO Box 49 PENRITH NSW 2751 ABN 34 644 503 980

Invoice Number INV-0664

Reference

Description	Quantity	Unit Price	GST	Amount AUD
Provision of the statutory audit of the abovenamed Fund for the year ended 30 June 2021				
Issue of audit report for the Fund	1.00	500.00	10%	500.00
			Subtotal	500.00
		Tot	al GST 10%	50.00
		Invoice Total AUD		550.00
		Total Net Payı	ments AUD	0.00
		Amoun	t Due AUD	550.00

Due Date: 23 Mar 2022

Methods of payment:

- * Electronic Funds Transfer (EFT): Acc Name: Pinnacle Super Pty Ltd, BSB: 032-278 , Acc: 818524 please quote invoice number
- * Cheque please attach the payment advice
- * Mastercard / Visa / Bankcard:

Card Number......

Expiry Date..... Signature

30800 - ASIC Fees

2022 Financial Year

Preparer Shelley Lian		Reviewer Steven Lee	Status Ready for Review		
Account Code	Description		CY Balance	LY Balance	Change
30800	ASIC Fees		\$56.00	\$55.00	1.82%
		TOTAL	CY Balance	LY Balance	
			\$56.00	\$55.00	

Supporting Documents

- O General Ledger Report
- ° 10.1 A F Gray Super Fund ASIC Invoice 2022.pdf

- ☐ Attach all source documentation
- ☐ Ensure all Transactions have been entered

A & F GRAY SUPERANNUATION FUND

General Ledger

As at 30 June 2022

Transaction Date	Description	Units	Debit	Credit	Balance \$
ASIC Fees (308	00)				
ASIC Fees (3	0800)				
20/01/2022 TFR WDL BPAY INTERNET20JAN 20:5 ASIC 2291172714043	TFR WDL BPAY INTERNET20JAN 20:57 TO ASIC 2291172714043		56.00		56.00 DR
	-		56.00		56.00 DR

Total Debits: 56.00
Total Credits: 0.00





ABN 86 768 265 615

Inquiries

www.asic.gov.au/invoices 1300 300 630

CANTERBURY LINKS PTY. LTD. U 3 30 DELLAS AVE TEMPLESTOWE VIC 3106

INVOICE STATEMENT

Issue date 23 Nov 21

CANTERBURY LINKS PTY. LTD.

ACN 117 271 404

Account No. 22 117271404

Summary

Opening Balance	\$0.00
New items	\$56.00
Payments & credits	\$0.00
TOTAL DUE	\$56.00

- Amounts are not subject to GST. (Treasurer's determination - exempt taxes, fees and charges).
- Payment of your annual review fee will maintain your registration as an Australian company.

Transaction details are listed on the back of this page

Please pay

Immediately	\$0.00
By 23 Jan 22	\$56.00

If you have already paid please ignore this invoice statement.

- · Late fees will apply if you do NOT
 - tell us about a change during the period that the law allows
 - bring your company or scheme details up to date within 28 days of the date of issue of the annual statement, or
 - pay your review fee within 2 months of the annual review date.
- Information on late fee amounts can be found on the ASIC website.





ASIC

Australian Securities & Investments Commission

PAYMENT SLIP

CANTERBURY LINKS PTY. LTD.

ACN 117 271 404

Account No: 22 117271404



22 117271404

TOTAL DUE

\$56.00

Immediately

\$0.00

By 23 Jan 22

\$56.00

Payment options are listed on the back of this payment slip



Biller Code:17301 Ref: 2291172714043 \$56





*814 129 0002291172714043 76

41930 - Property Expenses - Agents Management Fees

2022 Financial Year

Preparer Shelley Lia	Reviewer Steven Lee	Status	Ready for Revie	ew.
Account Code	Description	CY Balance	LY Balance	Change
AFGRM001_1 /40TALBOTA	1/40 Talbot Avenue, Balwyn VICTORIA 3103 (25% own)	\$82.00	\$381.00	(78.48)%
	TOTAL	CY Balance	LY Balance	
		\$82.00	\$381.00	

Supporting Documents

O General Ledger Report

- ☐ Attach Agent statements (either monthly or annual)
- $\hfill \square$ Attach any other statements, notices or invoices

General Ledger

As at 30 June 2022

Transaction Date	Description	Units	Debit	Credit	Balance \$
Property Exper	nses - Agents Management Fees (41930)				
1/40 Talbot A	venue, Balwyn VICTORIA 3103 (25% own) (AFG	RM001_1/40TALBOTA)			
31/12/2021	Gross up rent		82.00		82.00 DR
			82.00		82.00 DR

Total Debits: 82.00
Total Credits: 0.00

41960 - Property Expenses - Council Rates

2022 Financial Year

Preparer Shelley Lia	Reviewer Steven Lee	Status	Ready for Revie	ew.
Account Code	Description	CY Balance	LY Balance	Change
AFGRM001_1 /40TALBOTA	1/40 Talbot Avenue, Balwyn VICTORIA 3103 (25% own)	\$235.25	\$363.00	(35.19)%
	TOTAL	CY Balance	LY Balance	
		\$235.25	\$363.00	

Supporting Documents

- O General Ledger Report
- $^{\circ}~$ 10.3.4 A F Gray Super Fund Talbot Expense Invoices 30 June 2022.pdf

- ☐ Attach Agent statements (either monthly or annual)
- ☐ Attach any other statements, notices or invoices

General Ledger

As at 30 June 2022

Transaction Date	Description	Units Debi	t Credit	Balance \$
Property Expen	ses - Council Rates (41960)			
1/40 Talbot A	venue, Balwyn VICTORIA 3103 (25% own) (AFGI	RM001_1/40TALBOTA)		
31/12/2021	Gross up rent	186.00)	186.00 DR
11/04/2022		49.25	5	235.25 DR
		235.25	5	235.25 DR

Total Debits: 235.25
Total Credits: 0.00

ABN 83 441 314 965 1 July 2021 to 30 June 2022 Bill enquiries

Fax

Phone 9278 4444 Email boroondara@boroondara.vic.gov.au 9278 4466 Website www.boroondara.vic.gov.au

Instalment reminder notice Rates and Charges 2021-2022

հվիկվոյիլիկվորիկիիիլիկոնիսի

Mr AM Gray & Canterbury Links Pty Ltd & Wrap Links Ptv Ltd Po Box 724 **TEMPLESTOWE VIC 3106**



Issue date 20/10/2021 Property number 163230 Reference number 00102715 Date rates declared 28/06/2021 Capital improved value \$775,000 \$525,000 Site value \$38,750 Net annual value Level of value date 01/01/2021 Value effective date 01/07/2021

2nd INSTALMENT due 30th November, 2021

Property location 1/40 Talbot Avenue, BALWYN VIC 3103



To have your notices emailed Register at boroondara.enotices.com.au

Reference No: F1A5A5FE6C

Methods of payment



Secure online payments can be made at www.boroondara.vic.gov.au/pay-vour-rates

Note: credit card surcharge will apply.



Telephone

Call City of Boroondara on 1300 722 151 and follow the prompts to make secure

Note: credit card surcharge will apply.



Australia Post

Pay in-store at Australia Post. Payment may be made in cash or by credit card (Visa, Mastercard or Amex) Quote the Billpay Code and Reference number shown on the front of the notice

Note: credit card surcharge will apply.



Cash payment

Payments can be made at any Australia Post Outlet.



Detach the perforated section of this notice and mail with your cheque or money order made payable to City of Boroondara and crossed not negotiable to: City of Boroondara

PO Box 14608 Melbourne VIC 8001



Contact your participating financial institution to make a payment through BPAY®. Quote Biller Code and your reference number. Payment may be made from your savings account, cheque account or credit card More information: www.bpay.com.au

In person: Visit the customer service counter at our council offices at 8 Inglesby Road, Camberwell Victoria 3124. Opening hours are Monday to Friday, 8am to 5:15pm. Please note, this is not a preferred method of payment due to the continuing disruptions of COVID-19.

Penalty interest Please refer to the back of this notice for information.

Postal delays Please ensure that payments are posted in time as postal delays will not be accepted as a reason for late payment.



Ratepayer Property address Mr AM Gray & Canterbury Links Pty Ltd & 1/40 Talbot Avenue, BALWYN VIC 3103

Property number 163230

Reference number 00102715

CREDIT

30 11 21



Biller Code: 93633

Reference No: 00102715

BPAY this payment via Internet or phone banking.
BPAY View & View and pay this bill using internet banking.
BPAY View Registration No.: 00102715



Billpay Code: 0386 Ref: 1027 15

Pay in person at any Post Office

For Credit: Boroondara City Council Customer reference number Transcode User code

831 066680 00000000102715



\$ 371 - M

OC 4382 - 40 Talbot Ave, Balwyn 3103

c/- OCMS Pty Ltd P.O. Box 287 Surrey Hills, VIC 3127 Phone # 03 9878 5990

Fax#

03 9877 4955

Date of Notice	Invoice No.
6/09/2021	124

Owner Mr Andrew Gray PO Box 724 Templestowe Vic 3106 Re: Unit 1

		Due Date
Owners Corporation Fee Not	ice	1/10/2021
Description	TAX AMT	Amount
Owners Corporation Quarterly Fee - 1st October to 31st December Parall 24 18325		325.00
	Total	\$325.00

Payment is due within 28 days of the date of this Notice or by the Due Date. Interest will be charged on any overdue fees / charges at the Annual interest rate of 10%. The rate of interest has been calculated in accordance with the current rate under the Penalty Interest Rates Act 1983(Vic). This rate is subject to change.

\$0.00 Payments/Credits Bendigo Bank Name: OC 4382 BSB: 633-000 Acct: 153 119 342 Reference: Surname & Invocie Number. **Balance Due** \$325.00

OC 4382 - 40 Talbot Ave, Balwyn 3103

ABN

Owner

Re: Unit 1

Mr Andrew Gray PO Box 724

Templestowe Vic 3106

c/- OCMS Pty Ltd P.O. Box 287 Surrey Hills, VIC 3127 Phone # 03 9878 5990

Fax#

03 9877 4955



Date of Notice	Invoice No.
1/12/2021	128

Due Date

Owners Corporation Fee Notice	ce	1/01/2022
Description	TAX AMT	Amount
Owners Corporation Quarterly Fee - 1st January to 31st March		325.00
	Total	\$325.00

Payment is due within 28 days of the date of this Notice or by the Due Date. Interest will be charged on any overdue fees / charges at the Annual interest rate of 10%. The rate of interest has been calculated in accordance with the current rate under the Penalty Interest Rates Act 1983(Vic). This rate is subject to change.

	Payments/Credits	-\$325.00
Bendigo Bank Name: OC 4382 BSB: 633-000 Acct: 153 119 342 Ref Number.	ference: Surname & Invoc	ie
	Balance Due	\$0.00

41980 - Property Expenses - Insurance Premium

2022 Financial Year

Preparer Shelley Lia	n Reviewer Steven Lee	Status	Ready for Revie	9 W
Account Code	Description	CY Balance	LY Balance	Change
AFGRM001_1 /40TALBOTA	1/40 Talbot Avenue, Balwyn VICTORIA 3103 (25% own)		\$64.00	100%
	TOTAL	CY Balance	LY Balance	
			\$64.00	

Supporting Documents

O General Ledger Report

[☐] Attach any other statements, notices or invoices

General Ledger

As at 30 June 2022

Transaction Date	Description	Uni	ts De	bit Credit	Balance \$
					0.00 DR

Total Debits: 0.00
Total Credits: 0.00

42020 - Property Expenses - Land Tax

2022 Financial Year

Preparer Shelley Lia	n Reviewer Steven Lee	Status	Ready for Revie	ew.
Account Code	Description	CY Balance	LY Balance	Change
AFGRM001_1 /40TALBOTA	1/40 Talbot Avenue, Balwyn VICTORIA 3103 (25% own)	\$215.50	\$149.00	44.63%
	TOTAL	CY Balance	LY Balance	
		\$215.50	\$149.00	

Supporting Documents

O General Ledger Report

- ☐ Attach Agent statements (either monthly or annual)
- $\hfill \square$ Attach any other statements, notices or invoices

General Ledger

As at 30 June 2022

Transaction Date	Description	Units	Debit	Credit	Balance \$
Property Exper	nses - Land Tax (42020)				
1/40 Talbot A	venue, Balwyn VICTORIA 3103 (25% own) (AF	GRM001_1/40TALBOTA)			
31/12/2021	Gross up rent		189.00		189.00 DR
11/04/2022			26.50		215.50 DR
			215.50		215.50 DR

Total Debits: 215.50
Total Credits: 0.00

42060 - Property Expenses - Repairs Maintenance

2022 Financial Year

Preparer Shelley Lia	Reviewer Steven Lee	Statu	s Ready for Revie	9 W
Account Code	Description	CY Balance	LY Balance	Change
AFGRM001_1 /40TALBOTA	1/40 Talbot Avenue, Balwyn VICTORIA 3103 (25% own)		\$664.00	100%
	TOTAL	CY Balance	LY Balance	
			\$664.00	

Supporting Documents

O General Ledger Report

- ☐ Attach Agent statements (either monthly or annual)
- $\hfill \square$ Attach any other statements, notices or invoices

General Ledger

As at 30 June 2022

Transaction Date	Description	Uni	ts De	bit Credit	Balance \$
					0.00 DR

Total Debits: 0.00
Total Credits: 0.00

42100 - Property Expenses - Strata Levy Fees

2022 Financial Year

Preparer Shelley Lia	n Reviewer Steven Lee	Status	Ready for Revie	èW
Account Code	Description	CY Balance	LY Balance	Change
AFGRM001_1 /40TALBOTA	1/40 Talbot Avenue, Balwyn VICTORIA 3103 (25% own)	\$124.25	\$325.00	(61.77)%
	TOTAL	CY Balance	LY Balance	
		\$124.25	\$325.00	

Supporting Documents

O General Ledger Report

☐ Attach Agent statements (either the property of the prop	either monthly or annual)
--	---------------------------

[☐] Attach any other statements, notices or invoices

General Ledger

As at 30 June 2022

Transaction Date	Description	Units	Debit	Credit	Balance \$
Property Expen	ses - Strata Levy Fees (42100)				
1/40 Talbot A	venue, Balwyn VICTORIA 3103 (25% own) (AFG	RM001_1/40TALBOTA)			
31/12/2021	Gross up rent		163.00		163.00 DR
11/04/2022				38.75	124.25 DR
			163.00	38.75	124.25 DR

Total Debits: 163.00
Total Credits: 38.75

42150 - Property Expenses - Water Rates

2022 Financial Year

Preparer Shelley Lia	an Reviewer Steven Lee	Status	Ready for Revie	₽W
Account Code	Description	CY Balance	LY Balance	Change
AFGRM001_1 /40TALBOTA	1/40 Talbot Avenue, Balwyn VICTORIA 3103 (25% own)	\$119.58	\$180.00	(33.57)%
	TOTAL	CY Balance	LY Balance	
		\$119.58	\$180.00	

Supporting Documents

- O General Ledger Report
- $^{\circ}~$ 10.3.3 A F Gray Super Fund Talbot Expense Invoices 30 June 2022.pdf

- ☐ Attach Agent statements (either monthly or annual)
- ☐ Attach any other statements, notices or invoices

General Ledger

As at 30 June 2022

Transaction Date	Description	Units Debit	Credit	Balance \$
Property Expen	ses - Water Rates (42150)			
1/40 Talbot A	venue, Balwyn VICTORIA 3103 (25% own) (AFG	GRM001_1/40TALBOTA <u>)</u>		
31/12/2021	Gross up rent	99.00		99.00 DR
11/04/2022		20.58		119.58 DR
		119.58		119.58 DR

Total Debits: 119.58
Total Credits: 0.00





Quarterly Bill

Enquiries 1300 900 229

Faults

13 2762 (24hrs)

Account Number

33 2521 0000

Invoice Number

3320 9827 55390

Total Due

\$239.09

Due Date

2 August 2021

Need more time to pay? Request online or call 1300 304 688.

MR A GRAY PO BOX 724 TEMPLESTOWE VIC 3106

Tax Invoice emailed to andfiona@bigpond.com 12 Jul 2021

ACCOUNT SUMMARY

UNIT 1 40 TALBOT AVE, BALWYN

Property Number 1106 305, RP 4382

Product/Service	Amount
Water Supply System Charge	\$19.7 1
Sewerage System Charge	\$112.57
Yarra Valley Water Total	\$132.28

Other Authority Charges

TOTAL (GST does not apply)	\$239.09
Annual Parks Charge	\$80.20
Waterways and Drainage Charge on behalf of Melbourne Water	\$26.61

Pd 27/7/21 H4325605264

PAYMENT SUMMARY

Amount Due	\$239.09
Total this Account	+\$239.09
Balance	\$0.00
Paid/Adjusted	-\$159.73
Last Account	\$159.73

WATER USAGE

No Water Usage has been charged on this account.





To claim an automatic concession on your account, update your details at www.com.au/online or call 1800 680 824. Please see reverse for details.

Payment Slip

Account Number

33 2521 0000

Invoice Number

3320 9827 55390

Total Due

\$239.09

Due Date

2 August 2021



YOUR QUARTERLY BILL

Emailed to: andfiona@bigpond.com MR A GRAY PO BOX 724 **TEMPLESTOWE VIC 3106**

Enquiries	1300 304 688	
Faults (24/7)	13 2762	
Payment assistance	1800 994 78	
Account number	33 2521 0000	
Invoice number	3326 4929 83697	
Issue date	14 Oct 2021	
Property address	UNIT 1, 40 TALBOT AVE BALWYN	
Property reference	1106305, RP 4382	

Tax Invoice Yarra Valley Water ABN 93 066 902 501

yvw.com.au

SUMMARY

Previous bill	\$239.09
Payment received thank you	-\$239.09
Balance carried forward	\$0.00
This bill	
Service charges	
Water supply system	\$19.71
Sewerage system	\$112.57
Other authority charges	
Waterways and drainage	\$26.61
Total this bill (GST does not apply)	\$158.89
Total balance	\$158.89



Service chargesOther authority charges

YOUR HOUSEHOLD'S DAILY WATER USE

No water usage has been charged on this account.

YOUR DAILY SPEND





Pd 25/10/21



HOW TO PAY

Need more time to pay? Go to yvw.com.au/moretime or call us on 1300 304 688.



*3042 332649298369 7

Yarra Valley Online Water Manage your account online 24/7 when it suits you. Register or log in at yvw.com.au/online.

Direct debit Set up direct debit payments via your online account or call 1300 304 688.

Credit card Pay online at yvw.com.au/paying, via your online account or call 1300 362 332.

Centrepay Arrange regular deductions from your Centrelink payments – use your myGov account online or contact Centrelink. Ref: 555 054 118T.

BPAY® Make this payment by telephone or internet banking.

Cheque Mail a cheque with this portion of your bill to Yarra Valley Water, GPO Box 2860 Melbourne VIC 3001.



Biller code: 344366 Ref: 332 5210 0009

Post billpay Pay in person at any post office, by phone on 13 18 16 or at postbillpay.com.au.



billpay code: 3042 Ref: 3326 4929 83697

MR A GRAY Account number Invoice number Total due Due date Amount paid

33 2521 0000 3326 4929 83697 \$158.89 4 Nov 2021



ABN 83 441 314 965 1 July 2021 to 30 June 2022 **Bill enquiries**

Phone 9278 4444

9278 4466

Email boroondara@boroondara.vic.gov.au Website www.boroondara.vic.gov.au

Annual valuation and rate notice

եվՈրկյ<u>ի</u>լիարիկիսիկիկոնի

Mr AM Gray & Canterbury Links Pty Ltd & Wrap Links Pty Ltd Po Box 724 **TEMPLESTOWE VIC 3106**



R1 14447

Property number 163230 Issue date 30/07/2021 Reference number 00102715 Date rates declared 28/06/2021 Capital improved value \$775,000 \$525,000 Net annual value \$38,750 Ward Maling



For emailed notices: boroondara.enotices.com.au

Reference No: 6DE1F7B05P

AVPCC - (see reverse for definition) 120-Single Strata Unit/Villa Unit/Townhouse Residential

BALWYN VIC 3103 **Details of Council rates and charges**

\$261.00 80 Ltr Bin Waste Service Charge \$261 per bin .13720849 c/\$ on CIV \$1,063.35 General Rate

Details of State Government Fire Services Property Levy

Fire Service Levy Residential Fixed Charge \$114.00 Fire Service Levy Residential Variable Rate (.000059 X CIV) \$45.72 SUB TOTAL: \$159.72

TOTAL AMOUNT DUE:

Property location

1/40 Talbot Avenue

SUB TOTAL:

OP129/9/21 \$371-07 M0693555875

OR

by 15.02.2022

Payment in four instalments

Total amount due \$1,484.07

by 30.09.2021 F \$371.07 by 30.11.2021 \$371.00 by 28.02.2022 \$371.00 by 31.05.2022 \$371.00

\$1,324.35

\$1,484.07

Payment by direct debit

by 31.08.2021

\$152.07

\$148.00

Thereafter 9 payments payable on the last day of the month of

Prompt Payment Discount

Pay the full amount by 31.08.2021 and the amount of \$26.49 can be deducted from the TOTAL AMOUNT DUE.

If you are unable to pay your rates, please email boroondara@boroondara.vic.gov.au to discuss options. Penalty interest Late payments will be charged at 10% interest per annum. Please refer to the back of this notice for more information. Arrears Any arrears or interest, if shown, are due immediately to avoid further interest and may be subject to legal action without further notice. Payment options shown do not apply to any arrears and interest outstanding.



Ratepave **Property address Property number** Reference number

Mr AM Gray & Canterbury Links Pty Ltd & 1/40 Talbot Avenue, BALWYN VIC 3103 163230

93633

00102715

00102715

CREDIT



Billpay Code: Reference No:

0386 10 2715

Pay in person at any Post Office

Biller Code: Reference No:

BPAY View New View and pay this bill using internet banking.
BPAY View Registration No.: 00102715 BPAY View Registration No.:

*386001027150148407

Date

*386001027150037107 *** Pay in Full by 31.08.2021 and only pay \$1,457.58 ***

For Credit: Boroondara City Council Transcode User code

831 066680

Customer reference number

000000000102715

000000000102715106668011



831

44000 - Excess Contributions Tax

2022 Financial Year

Preparer Shelley Lia	n Reviewer Steven Lee	Status	Ready for Revie	₽W
Account Code	Description	CY Balance	LY Balance	Change
GRAAND00001A	(Excess Contributions Tax) Gray, Andrew Mark - Accumulation (Accumulation)	\$2,405.45		100%
	TOTAL	CY Balance	LY Balance	
		\$2,405.45		

Supporting Documents

- O General Ledger Report
- ° 10.4.3 A F Gray Super Fund ATO Div 293 Payment 2020.pdf GRAAND00001A

Standard Checklist

☐ Attach copy of Assessment Notice by ATO

General Ledger

As at 30 June 2022

Transaction Date	Description	Units	Debit	Credit	Balance \$
Excess Contrib	utions Tax (44000)				
(Excess Cont	ributions Tax) Gray, Andrew Mark - Accumulatio	n (GRAAND00001A)			
04/09/2021	INTERNET WITHDRAWAL 04SEP 09:28 AMG Div 293		2,405.45		2,405.45 DR
			2,405.45		2,405.45 DR

Total Debits: 2,405.45

Total Credits: 0.00



<u>Կվիսկվիկիրիկի</u>կիրիկիրիկիրիկիկիսորհվիագե

MR ANDREW M GRAY PO BOX 724 TEMPLESTOWE VIC 3106 Our reference: 7122976593639

Phone: 13 10 20

Website: ato.gov.au/division293

TFN: 333 065 231 16 July 2021

Additional tax on concessional contributions (Division 293) notice for 2019-20

Dear ANDREW

There is an additional tax on super contributions which reduces the tax concession for individuals whose combined income and contributions are more than the \$250,000 threshold.

Why does the additional tax apply to you

For the 2019-20 financial year, your combined income and super contributions were more than \$250,000. This means you now have to pay an additional tax of 15% on your concessional contributions.

How much additional tax do you need to pay

Your additional tax for this notice is:

Taxable super contributions

\$16,036.50

Additional tax due and payable

\$2,405.45

Pd28/8/21 Z 6577948781

Due date for payment

09 August 2021

Your Payment Reference Number for this amount is:

5510 0333 0652 3129 11

What you need to do now

There are two options for making a payment (your payment can be made using any combination of these).

- 1. Pay with your own money
- 2. Elect to release money from any of your existing super balances by completing a Division 293 election form online, instructions to do this are on the final page of this notice.

Reg 0: 293 Release 12/8/21

HOW TO PAY

Your payment reference number (PRN) is: 551003330652312911

BPAY®



Biller code: 75556 Ref: 551003330652312911

Telephone & Internet Banking - BPAY®

Contact your bank or financial institution to make this payment from your cheque, savings, debit or credit card account.

More info: www.bpay.com.au

CREDIT OR DEBIT CARD

Pay online with your credit or debit card at www.governmenteasypay.gov.au/PayATO

To pay by phone, call the Government EasyPay service on **1300 898 089**.

A card payment fee applies.

For other payment options, visit ato.gov.au/paymentoptions

RELEASE MONEY FROM SUPER

You can ask your fund to pay some or all of the amount from your existing super balance. To do this, access our online services through myGov and complete the Division 293 election form.

48500 - Income Tax Expense

2022 Financial Year

Preparer Shelley Lia	Reviewer Steven Lee	Status	Ready for Revie	ew.
Account Code	Description	CY Balance	LY Balance	Change
48500	Income Tax Expense	\$2,866.50	\$5,098.26	(43.77)%
	TOTAL	CY Balance	LY Balance	
		\$2,866.50	\$5,098.26	

Supporting Documents

No supporting documents

49000 - Profit/Loss Allocation Account

2022 Financial Year

Preparer Shelley Lia	an Reviewer Steven Lee	Status	Ready for Revie	ew .
Account Code	Description	CY Balance	LY Balance	Change
49000	Profit/Loss Allocation Account	\$35,206.55	\$33,681.84	4.53%
	TOTAL	CY Balance	LY Balance	
		\$35,206.55	\$33,681.84	

Supporting Documents

No supporting documents

50000 - Members

2022 Financial Year

Preparer Shelley LianReviewer Steven LeeStatus Ready for Review

Account Code	Description	Opening Balance	Contribution Income	Earnings	Member Payments	Tax & Fees	Closing Balance	Change
GRAAND00001A	Gray, Andrew Mark - Accumulation (Accumulation)	(\$420,348.65)	(\$14,118.28)	(\$7,583.39)		\$5,673.05	(\$436,377.27)	3.81%
GRAFIO00001A	Gray, Fiona Jayne - Accumulation (Accumulation)	(\$207,014.74)	(\$18,754.88)	(\$3,750.33)		\$3,327.28	(\$226,192.67)	9.26%
	TOTAL	Opening Balance	Contribution Income	Earnings	Member Payments	Tax & Fees	Closing Balance	
		(\$627,363.39)	(\$32,873.16)	(\$11,333.72)		\$9,000.33	(\$662,569.94)	

Supporting Documents

- O Members Statements Report
- Members Summary Report

Standard Checklist

☐ Attach copies of Members Statements

A & F GRAY SUPERANNUATION FUND Members Statement

Fiona Jayne Gray 3/30 Dellas Ave Templestowe, Victoria, 3106, Australia

Your Details

Provided

N/A

Date of Birth:

Age:

56

N/A

Vested Benefits: 226,192.67

Your Detailed Account Summary

Nominated Beneficiaries:

Nomination Type:

Total Death Benefit:

Current Salary:

Previous Salary:

Disability Benefit:

Tax File Number:

Provided

226,192.67

Date Joined Fund:

25/11/2005

Service Period Start Date:

Date Left Fund:

25/11/2005

0.00

Member Code:

GRAFIO00001A

Account Start Date:

25/11/2005

Account Phase:

Accumulation Phase

Account Description:

Accumulation

0.00 0.00

Your Balance

Total Benefits

226,192.67

Preservation Components

Preserved

226,192.67

Unrestricted Non Preserved Restricted Non Preserved

Tax Components

Tax Free

Taxable

18,535.10

207,657.57

Todi Botanoa / toobant banniary		
	This Year	
Opening balance at 01/07/2021	207,014.74	196,238.08
Increases to Member account during the period		
Employer Contributions	8,390.88	7,852.99
Personal Contributions (Concessional)	10,000.00	
Personal Contributions (Non Concessional)	364.00	
Government Co-Contributions		
Other Contributions		
Proceeds of Insurance Policies		
Transfers In		
Net Earnings	3,750.33	4,588.06
Internal Transfer In		
Decreases to Member account during the period		

2,758.64

568.64

1,177.95

207,014.74

486.44

Income Tax

No TFN Excess Contributions Tax

Excess Contributions Tax Refund Excess Contributions

Division 293 Tax

Pensions Paid Contributions Tax

Insurance Policy Premiums Paid

Management Fees

Member Expenses

Benefits Paid/Transfers Out Superannuation Surcharge Tax

Internal Transfer Out

Closing balance at 30/06/2022 226,192.67

A & F GRAY SUPERANNUATION FUND **Members Statement**

Trustee's Disclaimer

This statement has been prepared by the Trustee for the member whose name appears at the top of this statement. Every effort has been made by the Trustee to ensure the accuracy and completeness of this Statement. The Trustee does not accept any liability for any error, omission or misprint. All amounts shown in relation to benefits do not take into account any amounts which may be withheld to satisfy the requirements imposed by the Income Tax Assessment Act 1936.

Signed by all the trustees of the fund	
Andrew Mark Gray	
Director	
Fiona Jayne Gray	
Director	

A & F GRAY SUPERANNUATION FUND Members Statement

Andrew Mark Gray 3/30 Dellas Ave Templestowe, Victoria, 3106, Australia

Your Details

Provided

Nominated Beneficiaries:

N/A

Date of Birth:

Age:

58

Nomination Type: N/A

Vested Benefits:

436,377.27

Tax File Number:

Provided 25/11/2005 Total Death Benefit: 436,377.27

Date Joined Fund: Service Period Start Date: Current Salary:

Previous Salary:

Disability Benefit:

0.00 0.00

0.00

Date Left Fund:

Member Code:

GRAAND00001A

Account Start Date:

25/11/2005

Account Phase:

Accumulation Phase

Account Description:

Accumulation

Your Balance

Total Benefits 436,377.27

Preservation Components

Preserved

436,377.27

Unrestricted Non Preserved

Restricted Non Preserved

Tax Components

Tax Free

Taxable

1,644.75 434,732.52 Your Detailed Account Summary

This Year Last Year Opening balance at 01/07/2021 420,348.65 397,443.47

14,118.28

1,149.83

17,105.73

2,565.86

992.09

Increases to Member account during the period **Employer Contributions**

Personal Contributions (Concessional)

Personal Contributions (Non Concessional)

Government Co-Contributions

Other Contributions

Proceeds of Insurance Policies

Transfers In

Net Earnings 7,583.39 9,357.40

Internal Transfer In

Decreases to Member account during the period

Pensions Paid

Contributions Tax 2,117.77

Income Tax No TFN Excess Contributions Tax

Excess Contributions Tax 2,405.45

Refund Excess Contributions

Division 293 Tax

Insurance Policy Premiums Paid

Management Fees

Member Expenses

Benefits Paid/Transfers Out Superannuation Surcharge Tax

Internal Transfer Out

Closing balance at 30/06/2022 436,377.27

420,348.65

A & F GRAY SUPERANNUATION FUND **Members Statement**

Trustee's Disclaimer

This statement has been prepared by the Trustee for the member whose name appears at the top of this statement. Every effort has been made by the Trustee to ensure the accuracy and completeness of this Statement. The Trustee does not accept any liability for any error, omission or misprint. All amounts shown in relation to benefits do not take into account any amounts which may be withheld to satisfy the requirements imposed by the Income Tax Assessment Act 1936.

Signed by all the trustees of the fund	
Andrew Mark Gray	
Director	
Fiona Jayne Gray	
Director	

Members Summary As at 30 June 2022

	Increases				Decreases						
Opening Balances	Contributions	Transfers In	Net Earnings	Insurance Proceeds	Pensions Paid	Contributions Tax	Taxes Paid	Benefits Paid/ Transfers Out	Insurance Premiums	Member Expenses	Closing Balance
Fiona Jayne Gra	y (Age: 56)										
GRAFIO00001A -	Accumulation										
207,014.74	18,754.88		3,750.33			2,758.64	568.64				226,192.67
207,014.74	18,754.88		3,750.33			2,758.64	568.64				226,192.67
Andrew Mark Gra	ay (Age: 58)										
GRAAND00001A	- Accumulation										
420,348.65	14,118.28		7,583.39			4,523.22	1,149.83				436,377.27
420,348.65	14,118.28		7,583.39			4,523.22	1,149.83				436,377.27
627,363.39	32,873.16		11,333.72			7,281.86	1,718.47				662,569.94

60400 - Bank Accounts

2022 Financial Year

Preparer Shelley Lia	n Reviewer Steven Lee	Status Ready for Review			
Account Code	Description	CY Balance	LY Balance	Change	
BOM029190696	Bank of Melbourne Portfolio Cash Management 029190696	\$518,299.69	\$425,314.77	21.86%	
BOM155445426	Bank of Melbourne DIY Super Direct Saver 155445426	\$571.89	\$571.61	0.05%	
	TOTAL	CY Balance	LY Balance		

\$518,871.58

\$425,886.38

Supporting Documents

- O Bank Statement Report Report
- 4.1.3 A F Gray Super Fund Bank Statement Portfolio Cash Management June 2022.pdf BOM029190696
- 4.1.2 A F Gray Super Fund Bank Statement Portfolio Cash Management May 2022.pdf BOM029190696
- 4.1.1 A F Gray Super Fund Bank Statement Portfolio Cash Management 30 June 2021.pdf | BOM029190696 |
- 4.2.3 A F Gray Super Fund Bank Statement Dragon Direct 30 June 2022.pdf BOM155445426
- 4.2.2 A F Gray Super Fund Bank Statement Dragon Direct 8 January 2022.pdf BOM155445426
- 4.2.1 A F Gray Super Fund Bank Statement Dragon Direct 30 June 2021.pdf | BOM155445426 |

☐ Attach Copies of Bank Statements
☐ Attach copy of Bank Statement Report
☐ Ensure all Balances match Statement Balances at June 30
☐ Ensure all Transactions have been entered

Bank Statement Report

For The Period 01 July 2021 to 30 June 2022

Chart Code: 60400 / BOM029190696

Account Name: Bank of Melbourne Portfolio Cash Management 029190696

BSB and Account Number: 193879 029190696

Opening Balance - Total Debits + Total Credits = Closing Balance

\$ 425,314.77 \$ 134,207.54 \$ 227,192.46 \$ 518,299.69

Variance	Statement Balance	Ledger Balance	Credit	Debit	Description	Date
\$	\$	\$	\$	\$		
		425,314.77			Opening Balance	01/07/2021
		423,489.17		1,825.60	TFR WDL BPAY INTERNETO1JUL 19:33 TO TAX OFFICE PAYMENTS 551008366756714821	01/07/2021
		423,729.17	240.00		NAB INTERIM DIV DV221/00989482 [System Matched Income Data]	02/07/2021
		422,609.17		1,120.00	TFR WDL BPAY INTERNET27JUL 20:31 TO TAX OFFICE PAYMENTS 433021069590460	27/07/2021
		423,193.78	584.61		QUICKSUPER QUICKSPR3013327045	27/07/2021
		423,211.76	17.98		CREDIT INTEREST	31/07/2021
		423,950.23	738.47		QUICKSUPER QUICKSPR3030696445	23/08/2021
		423,968.21	17.98		CREDIT INTEREST	31/08/2021
		421,562.76		2,405.45	INTERNET WITHDRAWAL 04SEP 09:28 AMG Div 293	04/09/2021
		422,793.54	1,230.78		QUICKSUPER QUICKSPR3053832150	28/09/2021
		420,165.54		2,628.00	TFR WDL BPAY INTERNET29SEP 20:32 TO TAX	29/09/2021
		420,185.54	20.00		OFFICE PAYMENTS 433021069590460 CBA FNL DIV 001263417784 [System Matched Income	29/09/2021
		420,206.64	21.10		Data] FMG DIVIDEND 001267450921 [System Matched Income Data]	30/09/2021
		420,286.12	79.48		CSL LTD DIVIDEND AUD21/00955382 [System	30/09/2021
		420,303.45	17.33		Matched Income Data] CREDIT INTEREST	30/09/2021
		419,753.45		550.00	INTERNET WITHDRAWAL 02OCT 16:23 A F Gray SF Audit 2021	02/10/2021
		421,851.17	2,097.72		SuperChoice P/L PC221021-192436548	25/10/2021

Data Feed Used

A & F GRAY SUPERANNUATION FUND Bank Statement Report

For The Period 01 July 2021 to 30 June 2022

Date	Description	Debit \$	Credit \$	Ledger Balance \$	Statement Balance \$	Variance \$
29/10/2021	QUICKSUPER QUICKSPR3074416029		1,230.77	423,081.94		
30/10/2021	CREDIT INTEREST		17.85	423,099.79		
25/11/2021	QUICKSUPER QUICKSPR3092300905		1,230.78	424,330.57		
30/11/2021	CREDIT INTEREST		17.39	424,347.96		
15/12/2021	NAB FINAL DIV DV222/00483955 [System Matched		268.00	424,615.96		
29/12/2021	Income Data] QUICKSUPER QUICKSPR3113865796		1,230.78	425,846.74		
31/12/2021	CREDIT INTEREST		61.64	425,908.38		
19/01/2022	DIRECTSHARES 19JAN 08:46 C17668970	40,112.08		385,796.30		
19/01/2022	DIRECTSHARES 19JAN 08:46 C17668949	40,133.70		345,662.60		
19/01/2022	DIRECTSHARES 19JAN 08:46 C17668959	39,370.71		306,291.89		
20/01/2022	TFR WDL BPAY INTERNET20JAN 20:57 TO ASIC	56.00		306,235.89		
28/01/2022	2291172714043 SuperChoice P/L PC270122-139379364		2,097.72	308,333.61		
31/01/2022	QUICKSUPER QUICKSPR3134278147		615.39	308,949.00		
31/01/2022	CREDIT INTEREST		59.71	309,008.71		
01/02/2022	PRECISION CH PASCH2201310004373		1,321.69	310,330.40		
16/02/2022	ECONVEYANCE SETTLEMT CR 21445 Gray ampamp		175,782.74	486,113.14		
21/02/2022	PEXA227329150D06F01 TFR WDL BPAY INTERNET20FEB 15:33 TO TAX	2,628.00		483,485.14		
28/02/2022	OFFICE PAYMENTS 433021069590460 CREDIT INTEREST		50.86	483,536.00		
21/03/2022	PRECISION CH PASCH2203180000802		1,230.77	484,766.77		
28/03/2022	OSKO WITHDRAWAL 27MAR 14:34 Inv 0499 Super	750.00		484,016.77		
28/03/2022	Help Inv 0499 SuperHelp A BHP GROUP DIV AI385/00291910 [System Matched Income Data]		1,810.09	485,826.86		

A & F GRAY SUPERANNUATION FUND Bank Statement Report

For The Period 01 July 2021 to 30 June 2022

Date	Description	Debit \$	Credit \$	Ledger Balance \$	Statement Balance \$	Variance \$
30/03/2022	CBA ITM DIV 001272137035 [System Matched Income		17.50	485,844.36		
30/03/2022	Data] FMG DIVIDEND 001273130512 [System Matched		1,642.60	487,486.96		
31/03/2022	Income Data] ATO ATO001000016514002		348.63	487,835.59		
31/03/2022	CREDIT INTEREST		68.83	487,904.42		
02/04/2022	TFR WDL BPAY INTERNETO2APR 13:37 TO TAX	2,628.00		485,276.42		
06/04/2022	OFFICE PAYMENTS 433021069590460 CSL LTD DIVIDEND 22AUD/00856317 [System		71.15	485,347.57		
11/04/2022	Matched Income Data] SF Net TalbotBal SF Net Talbot Bal		13,676.17	499,023.74		
26/04/2022	PRECISION CH PASCH2204220011329		1,230.78	500,254.52		
28/04/2022	PRECISION CH PASCH2204270003850		1,230.78	501,485.30		
29/04/2022	SuperChoice P/L PC220422-183791606		2,097.72	503,583.02		
30/04/2022	CREDIT INTEREST		68.83	503,651.85		
30/05/2022	PRECISION CH PASCH2205260000794		1,011.91	504,663.76		
31/05/2022	CREDIT INTEREST		124.74	504,788.50		
23/06/2022	SuperChoice P/L PC170622-109577477		2,097.72	506,886.22		
24/06/2022	PRECISION CH PASCH2206230005896		1,230.77	508,116.99		
29/06/2022	FJG FJG Super		10,000.00	518,116.99		
30/06/2022	CREDIT INTEREST		182.70	518,299.69		
30/06/2022	CLOSING BALANCE			518,299.69		
		124 207 54	227 402 46	2.2,=22.00		
	_	134,207.54	227,192.46			

A & F GRAY SUPERANNUATION FUND

Bank Statement Report

For The Period 01 July 2021 to 30 June 2022

Chart Code: 60400 / BOM155445426

Account Name: Bank of Melbourne DIY Super Direct Saver 155445426

BSB and Account Number: 192879 155445426

Opening Balance - Total Debits + Total Credits = Closing Balance

\$ 571.61 \$ 0.28 \$ 571.89

Date	Description	Debit	Credit	Ledger Balance	Statement Balance	Variance
		\$	\$	\$	\$	\$
01/07/2021	Opening Balance			571.61		
31/07/2021	CREDIT INTEREST		0.02	571.63		
31/08/2021	CREDIT INTEREST		0.02	571.65		
30/09/2021	CREDIT INTEREST		0.02	571.67		
30/10/2021	CREDIT INTEREST		0.02	571.69		
30/11/2021	CREDIT INTEREST		0.02	571.71		
15/12/2021	WBC Remediation CR INT ADJ		0.01	571.72		
31/12/2021	CREDIT INTEREST		0.02	571.74		
31/01/2022	CREDIT INTEREST		0.02	571.76		
28/02/2022	CREDIT INTEREST		0.02	571.78		
31/03/2022	CREDIT INTEREST		0.02	571.80		
30/04/2022	CREDIT INTEREST		0.02	571.82		
31/05/2022	CREDIT INTEREST		0.03	571.85		
30/06/2022	CREDIT INTEREST		0.04	571.89		
30/06/2022	CLOSING BALANCE			571.89		
			0.28			

Data Feed Used



RETIREMENT ACCESS PLUS CHEQUE

Customer Enquiries 13 22 66

(24 hours, seven days)

193-879 **BSB Number Account Number** 029190696

Statement Period 07/05/2022 to 07/11/2022

Statement No. 112(page 1 of 4)

CANTERBURY LINKS PTY LTD AS TRUSTEE FOR A & F GRAY SUPERANNUATION FUND

Account Summary						
Opening Balance		Total Credits		Total Debits		Closing Balance
503.651.85	+	29.902.72	_	0.00	=	533.554.57

Date	Transaction Description	Debit	Credit	Balance S
07 MAY	OPENING BALANCE			503,651.85
30 MAY	PRECISION CH		1,011.91	504,663.76
	PASCH2205260000794			
31 MAY	CREDIT INTEREST		124.74	504,788.50
23 JUN	SuperChoice P/L		2,097.72	506,886.22
	PC170622-109577477			
24 JUN	PRECISION CH		1,230.77	508,116.99
	PASCH2206230005896			
29 JUN	FJG		10,000.00	518,116.99
	FJG Super			
30 JUN	CREDIT INTEREST		182.70	518,299.69
05 JUL	NAB INTERIM DIV		292.00	518,591.69
	DV231/00979289			
29 JUL	PRECISION CH		1,846.17	520,437.86
	PASCH2207280003379			
30 JUL	CREDIT INTEREST		276.59	520,714.45
31 AUG	CREDIT INTEREST		427.74	521,142.19
16 SEP	PRECISION CH		1,373.07	522,515.26
	PASCH2209140006447			
23 SEP	BHP GROUP DIV		2,220.10	524,735.36
	AF386/00291684			
29 SEP	CBA FNL DIV		21.00	524,756.36
	001280939377			
29 SEP	PRECISION CH		1,453.84	526,210.20
	PASCH2209280006354			
29 SEP	FMG DIVIDEND		2,311.10	528,521.30
	001283983287			
30 SEP	CREDIT INTEREST		453.26	528,974.56
	SUB TOTAL CARRIED FORWARD TO NEXT PAGE			528,974.56
of Melbourne -	A Division of Westpac Banking Corporation ABN 33 007 457 141 AFSL and Australian credit licence 2	33714.		

029190696 07/05/2022 to 07/11/2022 112(page 2 of 4)

Transact	tion Details continued			
Date	Transaction Description SUB TOTAL CARRIED FORWARD FROM PREVIOUS PAGE	Debit	Credit	Balance \$ 528,974.56
05 OCT	CSL LTD DIVIDEND		87.92	529,062.48
	AUF22/00954842			
06 OCT	WOODSIDE		251.13	529,313.61
	INT22/00745690			
27 OCT	SuperChoice P/L		2,292.42	531,606.03
	PC211022-198260088			
28 OCT	PRECISION CH		1,453.84	533,059.87
	PASCH2210270009954			
31 OCT	CREDIT INTEREST		494.70	533,554.57
07 NOV	CLOSING BALANCE			533,554.57

Interest Details		
	Credit Interest	Debit Interest
Year to Date	\$1,652.29	\$0.00
Previous Year	\$705.84	\$0.00

Information

- Please check all entries on this statement and inform the Bank promptly of any error or unauthorised transaction.
- If your card is lost or stolen, please call us immediately on 1800 772 266.
- This statement should be retained for taxation purposes.
- When enquiring about the "termination value" of your account, you can visit your nearest branch or call 1300 601 266 and say "existing account".
- To contact us to make suggestions, compliments or find out more about our products and services, please call the customer enquiries number on this statement. This service may also be used to address and resolve complaints.



Account Number 0

029190696

Statement Period

07/05/2022 to 07/11/2022

Statement No.

112(page 3 of 4)

Summary of Transaction Fees 01/05/2022 TO 31/05/2022

Transaction Type	Total Trans	Free	Charged	Rate \$	Total \$
Phone Banking	0	0	0	0.00	0.00
Internet/Business Banking Online	0	0	0	0.00	0.00
EFTPOS	0	0	0	0.00	0.00
Cheque	0	0	0	0.00	0.00
Over The Counter	0	0	0	0.00	0.00
St.George/BankSA/BankMelbourne ATM	0	0	0	0.00	0.00
Bank@Post	0	0	0	0.00	0.00
Agency	0	0	0	0.00	0.00
Direct Debits	0	0	0	0.00	0.00
Overseas Withdrawal	0	0	0	5.00	0.00
VISA Debit	0	0	0	0.00	0.00
St.George/BankSA/BankMelb ATM Mini Trans. History	0	0	0	0.00	0.00
Periodical Payments	0	0	0	0.00	0.00
Account-keeping Fee					0.00
SUB TOTAL	0	0	0		0.00
FEE REBATE					0.00
TOTALS	0	0	0		0.00

Summary of Transaction Fees 01/06/2022 TO 30/06/2022 - No transactions carried out

SUB TOTAL	0	0	0	0.00
FEE REBATE				0.00

Summary of Transaction Fees 01/07/2022 TO 31/07/2022 - No transactions carried out

<u> </u>				
SUB TOTAL	0	0	0	0.00
FEE REBATE				0.00

Summary of Transaction Fees 01/08/2022 TO 31/08/2022 - No transactions carried out

SUB TOTAL	0	0	0	0.00
FEE REBATE				0.00

Summary of Transaction Fees 01/09/2022 TO 30/09/2022 - No transactions carried out

summary of framsaction rees of opposite restrictions		· cr arrande	TOTIS CULT	cu out	
SUB TOTAL	0	0	0		0.00
FEE REBATE					0.00

Summary of Transaction Fees 01/10/2022 TO 31/10/2022 - No transactions carried out

<u> </u>	***			
SUB TOTAL	0	0	0	0.00
FEE REBATE				0.00

029190696 07/05/2022 to 07/11/2022 112(page 4 of 4)

Summary of Transaction Fees for O/B ATM Inquiries/Withdrawals transactions MAY - NIL

Summary of Transaction Fees for O/B ATM Inquiries/Withdrawals transactions JUL - NIL

Summary of Transaction Fees for O/B ATM Inquiries/Withdrawals transactions AUG - NIL

Summary of Transaction Fees for O/B ATM Inquiries/Withdrawals transactions SEP - NIL

Summary of Transaction Fees for O/B ATM Inquiries/Withdrawals transactions OCT - NIL

Remember, if you have a card, always keep your passcode (PIN) secret - don't tell anyone or let them see it. Never write your passcode on your card or on anything that could be lost or stolen. If you do need to record a reminder, you must make every effort to disguise it. You may be liable for losses if you don't protect your passcode.

To help you learn how you can protect your card against unauthorised transactions, you can find more information at bankofmelbourne.com.au/dispute

Complaints

If you have a complaint, contact our dedicated Customer Solutions team on 13 22 66 for Personal Banking or 13 82 66 for Business Banking. Alternatively, you can write to us at Bank of Melbourne Customer Solutions, Level 5, 150 Collins Street, Melbourne VIC 3000. If an issue has not been resolved to your satisfaction, you can lodge a complaint with the Australian Financial Complaints Authority (AFCA). AFCA provides fair and independent financial services complaint resolution that is free to consumers.

Online: www.afca.org.au Email: info@afca.org.au Phone: 1800 931 678

Mail: Australian Financial Complaints Authority GPO Box 3 Melbourne VIC 3001



Statement of Account RETIREMENT ACCESS PLUS CHEQUE

13 22 66 **Customer Enquiries**

(24 hours, seven days)

193-879 **BSB Number Account Number** 029190696

Statement Period 08/11/2021 to 06/05/2022

111(page 1 of 5) Statement No.

CANTERBURY LINKS PTY LTD AS TRUSTEE FOR A & F GRAY SUPERANNUATION FUND

Account Summary

Opening Balance Total Credits Total Debits Closing Balance 503,651.85 423,099.79 206,230.55 125,678.49

Date	Transaction Description	Debit	Credit	Balance
08 NOV	OPENING BALANCE			423,099.79
25 NOV	QUICKSUPER		1,230.78	424,330.57
	QUICKSPR3092300905			
30 NOV	CREDIT INTEREST		17.39	424,347.96
15 DEC	NAB FINAL DIV		268.00	424,615.96
	DV222/00483955			
29 DEC	QUICKSUPER		1,230.78	425,846.74
	QUICKSPR3113865796			
31 DEC	CREDIT INTEREST		61.64	425,908.38
19 JAN	DIRECTSHARES 19JAN 08:46	40,112.08		385,796.30
	C17668970			
19 JAN	DIRECTSHARES 19JAN 08:46	40,133.70		345,662.60
	C17668949			
19 JAN	DIRECTSHARES 19JAN 08:46	39,370.71		306,291.89
	C17668959			
20 JAN	TFR WDL BPAY INTERNET20JAN 20:57	56.00		306,235.89
	TO ASIC 2291172714043			
28 JAN	SuperChoice P/L		2,097.72	308,333.61
	PC270122-139379364			
31 JAN	QUICKSUPER		615.39	308,949.00
	QUICKSPR3134278147			
31 JAN	CREDIT INTEREST		59.71	309,008.71
01 FEB	PRECISION CH		1,321.69	310,330.40
	PASCH2201310004373			
16 FEB	ECONVEYANCE SETTLEMT CR		175,782.74	486,113.14
	21445 Gray ampamp PEXA227329150D06F01			
21 FEB	TFR WDL BPAY INTERNET20FEB 15:33	2,628.00		483,485.14
	TO TAX OFFICE PAYMENTS 433021069590460			//
28 FEB	CREDIT INTEREST		50.86	483,536.00
	SUB TOTAL CARRIED FORWARD TO NEXT PAGE			483,536.00
of Malhaur -	- A Division of Westpac Banking Corporation ABN 33 007 457 141 AFSL and Australian c	radit liganga 222714		
or Meidourne	- A DIVISION OF WESTPAC BAIRKING CORPORATION ABIN 35 UU/ 45 / 141 AFSL and Australian C	тешт псепсе 253/14.		

029190696 08/11/2021 to 06/05/2022

111(page 2 of 5)

ate	tion Details continued Transaction Description	Debit	Credit	Balance \$
	SUB TOTAL CARRIED FORWARD FROM PREVIOUS PAGE	20010	010010	483,536.00
l MAR	PRECISION CH		1,230.77	484,766.77
	PASCH2203180000802			
3 MAR	OSKO WITHDRAWAL 27MAR 14:34	750.00		484,016.77
	Inv 0499 Super Help Inv 0499 SuperHelp A			
3 MAR	BHP GROUP DIV		1,810.09	485,826.86
	AI385/00291910			
) MAR	CBA ITM DIV		17.50	485,844.36
	001272137035			
) MAR	FMG DIVIDEND		1,642.60	487,486.96
	001273130512			
l MAR	ATO		348.63	487,835.59
	ATO001000016514002			
l MAR	CREDIT INTEREST		68.83	487,904.42
2 APR	TFR WDL BPAY INTERNET02APR 13:37	2,628.00		485,276.42
	TO TAX OFFICE PAYMENTS 433021069590460			
6 APR	CSL LTD DIVIDEND		71.15	485,347.57
	22AUD/00856317			
I APR	SF Net TalbotBal		13,676.17	499,023.74
	SF Net Talbot Bal			
5 APR	PRECISION CH		1,230.78	500,254.52
	PASCH2204220011329			
3 APR	PRECISION CH		1,230.78	501,485.30
	PASCH2204270003850			
APR	SuperChoice P/L		2,097.72	503,583.02
	PC220422-183791606			
) APR	CREDIT INTEREST		68.83	503,651.85
6 MAY	CLOSING BALANCE			503,651.85

Interest Details		
	Credit Interest	Debit Interest
Year to Date	\$398.40	\$0.00
Previous Year	\$207.81	\$0.00



Account Number 029190696

Statement Period 08/11/2021 to 06/05/2022

Statement No. 111(page 3 of 5)

Information

- Please check all entries on this statement and inform the Bank promptly of any error or unauthorised transaction.
- If your card is lost or stolen, please call us immediately on 1800 772 266.
- This statement should be retained for taxation purposes.
- When enquiring about the "termination value" of your account, you can visit your nearest branch or call 1300 601 266 and say "existing account".
- To contact us to make suggestions, compliments or find out more about our products and services, please call the customer enquiries number on this statement. This service may also be used to address and resolve complaints.

Summary of Transaction Fees 01/11/2021 TO 30/11/2021

Transaction Type	Total Trans	Free	Charged	Rate \$	Total \$
Phone Banking	0	0	0	0.00	0.00
Internet/Business Banking Online	0	0	0	0.00	0.00
EFTPOS	0	0	0	0.00	0.00
Cheque	0	0	0	0.00	0.00
Over The Counter	0	0	0	0.00	0.00
St.George/BankSA/BankMelbourne ATM	0	0	0	0.00	0.00
Bank@Post	0	0	0	0.00	0.00
Agency	0	0	0	0.00	0.00
Direct Debits	0	0	0	0.00	0.00
Overseas Withdrawal	0	0	0	5.00	0.00
VISA Debit	0	0	0	0.00	0.00
St.George/BankSA/BankMelb ATM Mini Trans. History	0	0	0	0.00	0.00
Periodical Payments	0	0	0	0.00	0.00
Account-keeping Fee					0.00
SUB TOTAL	0	0	0		0.00
FEE REBATE					0.00
TOTALS	0	0	0		0.00

Summary of Transaction Fees 07/12/2021 TO 31/12/2021 - No transactions carried out

SUB TOTAL	0	0	0	0.00
FEE REBATE				0.00

Summary of Transaction Fees 01/01/2022 TO 31/01/2022 - No transactions carried out

2 danimon j de 11 dans de 2010 in 1 de 2 de 1 de 2 de 1 de 2 de 2 de 2 de	_,	, 01 00118 00 0 v	TOTES COLL	
SUB TOTAL	1	1	0	0.00
FEE REBATE				0.00

Summary of Transaction Fees 01/02/2022 TO 28/02/2022 - No transactions carried out

SUB TOTAL	1	1	0	0.00
FEE REBATE		S		0.00

029190696 08/11/2021 to 06/05/2022

111(page 4 of 5)

Summary of Transaction Fees 01/03/2022 TO 31/03/2022 - No transactions carried out

SUB TOTAL	1	1	0	0.00
FEE REBATE				0.00

Summary of	f Transaction I	Sees 01/04/2022	TO 30/04/2022	 No transactions carried out
------------	-----------------	-----------------	---------------	---

SUB TOTAL	1	1	0	0.00
FEE REBATE				0.00

Summary of Transaction Fees for O/B ATM Inquiries/Withdrawals transactions NOV - NIL

Summary of Transaction Fees for O/B ATM Inquiries/Withdrawals transactions DEC - NIL

Summary of Transaction Fees for O/B ATM Inquiries/Withdrawals transactions JAN - NIL

Summary of Transaction Fees for O/B ATM Inquiries/Withdrawals transactions FEB - NIL

Summary of Transaction Fees for O/B ATM Inquiries/Withdrawals transactions MAR - NIL

Summary of Transaction Fees for O/B ATM Inquiries/Withdrawals transactions APR - NIL

Remember, if you have a card, always keep your passcode (PIN) secret - don't tell anyone or let them see it. Never write your passcode on your card or on anything that could be lost or stolen. If you do need to record a reminder, you must make every effort to disguise it. You may be liable for losses if you don't protect your passcode.

To help you learn how you can protect your card against unauthorised transactions, you can find more information at bankofmelbourne.com.au/dispute

Complaints

If you have a complaint, contact our dedicated Customer Solutions team on 13 22 66 for Personal Banking or 13 82 66 for Business Banking. Alternatively, you can write to us at Bank of Melbourne Customer Solutions, Level 5, 150 Collins Street, Melbourne VIC 3000. If an issue has not been resolved to your satisfaction, you can lodge a complaint with the Australian Financial Complaints Authority (AFCA). AFCA provides fair and independent financial services complaint resolution that is free to consumers.

Online: www.afca.org.au Email: info@afca.org.au Phone: 1800 931 678

Mail: Australian Financial Complaints Authority GPO Box 3 Melbourne VIC 3001



Account Number

029190696 08/11/2021 to 06/05/2022 **Statement Period**

Statement No.

111(page 5 of 5)



PORTFOLIO CASH MANAGEMENT

Customer Enquiries 13 22 66

(24 hours, seven days)

193-879 **BSB Number** 029190696 **Account Number**

Statement Period 08/05/2021 to 07/11/2021

Statement No. 110(page 1 of 4)

CANTERBURY LINKS PTY LTD AS TRUSTEE FOR A & F GRAY SUPERANNUATION FUND

Account Summary						
Opening Balance		Total Credits		Total Debits		Closing Balance
424.609.99	+	12.838.85	_	14.349.05	=	423,099,79

Date	Transaction Description	Debit	Credit	Balance S
08 MAY	OPENING BALANCE			424,609.99
28 MAY	QUICKSUPER		1,169.22	425,779.21
	QUICKSPR2972696612			
31 MAY	INTERNET WITHDRAWAL 31MAY 14:04	535.00		425,244.21
	A and F Gray Superannuat			
31 MAY	TFR WDL BPAY INTERNET30MAY 19:21	4,500.00		420,744.21
	TO TAX OFFICE PAYMENTS 433021069590460			
31 MAY	TALBOT NET RENT		1,000.00	421,744.21
	TALBOT NET RENT SF			
31 MAY	TALBOT NET RENT		2,191.00	423,935.21
	TALBOT NET RENT SF			
31 MAY	CREDIT INTEREST		18.02	423,953.23
25 JUN	PME PAYMENT		2.10	423,955.33
	001261566493			
25 JUN	SuperChoice P/L		2,127.01	426,082.34
	PC06C002-6063053			
30 JUN	INTERNET WITHDRAWAL 30JUN 20:59	785.00		425,297.34
	Super Help 2020			
30 JUN	CREDIT INTEREST		17.43	425,314.77
01 JUL	TFR WDL BPAY INTERNET01JUL 19:33	1,825.60		423,489.17
	TO TAX OFFICE PAYMENTS 551008366756714821			
02 JUL	NAB INTERIM DIV		240.00	423,729.17
	DV221/00989482			
27 JUL	TFR WDL BPAY INTERNET27JUL 20:31	1,120.00		422,609.17
	TO TAX OFFICE PAYMENTS 433021069590460			
27 JUL	QUICKSUPER		584.61	423,193.78
	QUICKSPR3013327045			
31 JUL	CREDIT INTEREST		17.98	423,211.76
	SUB TOTAL CARRIED FORWARD TO NEXT PAGE			423,211.76
		100		
of Melbourne	 A Division of Westpac Banking Corporation ABN 33 007 457 141 AFSL and Australian cred 	lit licence 233714.		

029190696 08/05/2021 to 07/11/2021 110(page 2 of 4)

'ransac	tion Details continued			
ate	Transaction Description	Debit	Credit	Balance \$
	SUB TOTAL CARRIED FORWARD FROM PREVIOUS PAGE			423,211.76
3 AUG	QUICKSUPER		738.47	423,950.23
	QUICKSPR3030696445			
1 AUG	CREDIT INTEREST		17.98	423,968.21
4 SEP	INTERNET WITHDRAWAL 04SEP 09:28	2,405.45		421,562.76
	AMG Div 293			
8 SEP	QUICKSUPER		1,230.78	422,793.54
	QUICKSPR3053832150			
9 SEP	TFR WDL BPAY INTERNET29SEP 20:32	2,628.00		420,165.54
	TO TAX OFFICE PAYMENTS 433021069590460			
9 SEP	CBA FNL DIV		20.00	420,185.54
	001263417784			
0 SEP	FMG DIVIDEND		21.10	420,206.64
	001267450921			
0 SEP	CSL LTD DIVIDEND		79.48	420,286.12
	AUD21/00955382			
0 SEP	CREDIT INTEREST		17.33	420,303.45
2 OCT	INTERNET WITHDRAWAL 02OCT 16:23	550.00		419,753.45
	A F Gray SF Audit 2021			
5 OCT	SuperChoice P/L		2,097.72	421,851.17
	PC221021-192436548			
9 OCT	QUICKSUPER		1,230.77	423,081.94
	QUICKSPR3074416029			
OCT	CREDIT INTEREST		17.85	423,099.79
7 NOV	CLOSING BALANCE			423,099.79

Interest Details		
	Credit Interest	Debit Interest
Year to Date	\$71.14	\$0.00
Previous Year	\$207.81	\$0.00

Information

- Please check all entries on this statement and inform the Bank promptly of any error or unauthorised transaction.
- If your card is lost or stolen, please call us immediately on 1800 772 266.
- This statement should be retained for taxation purposes.
- When enquiring about the "termination value" of your account, you can visit your nearest branch or call 1300 601 266 and say "existing account".
- To contact us to make suggestions, compliments or find out more about our products and services, please call the customer enquiries number on this statement. This service may also be used to address and resolve complaints.



Account Number

029190696

Statement Period

08/05/2021 to 07/11/2021

Statement No.

110(page 3 of 4)

Summary of Transaction Fees 01/05/2021 TO 31/05/2021

Transaction Type	Total Trans	Free	Charged	Rate \$	Total \$
Phone Banking	0	0	0	0.00	0.00
Internet/Business Banking Online	2	2	0	0.00	0.00
EFTPOS	0	0	0	0.00	0.00
Cheque	0	0	0	0.00	0.00
Over The Counter	0	0	0	0.00	0.00
St.George/BankSA/BankMelbourne ATM	0	0	0	0.00	0.00
Bank@Post	0	0	0	0.00	0.00
Agency	0	0	0	0.00	0.00
Direct Debits	0	0	0	0.00	0.00
Overseas Withdrawal	0	0	0	5.00	0.00
VISA Debit	0	0	0	0.00	0.00
St.George/BankSA/BankMelb ATM Mini Trans. History	0	0	0	0.00	0.00
Periodical Payments	0	0	0	0.00	0.00
Account-keeping Fee					0.00
SUB TOTAL	2	2	0		0.00
FEE REBATE					0.00
TOTALS	2	2	0		0.00

Summary of Transaction Fees 01/06/2021 TO 30/06/2021 - No transactions carried out

SUB TOTAL	1	1	0	0.00
FEE REBATE				0.00

Summary of Transaction Fees 01/07/2021 TO 31/07/2021 - No transactions carried out

<u> </u>				
SUB TOTAL	2	2	0	0.00
FEE REBATE				0.00

Summary of Transaction Fees 01/08/2021 TO 31/08/2021 - No transactions carried out

SUB TOTAL	0	0	0	0.00
FEE REBATE				0.00

Summary of Transaction Fees 01/09/2021 TO 30/09/2021 - No transactions carried out

summary of framsaction rees of ost to end of	//=U=1 11U	· crampac.	none curr	cu out	
SUB TOTAL	2	2	0		0.00
FEE REBATE					0.00

Summary of Transaction Fees 01/10/2021 TO 31/10/2021 - No transactions carried out

<u> </u>				
SUB TOTAL	1	1	0	0.00
FEE REBATE				0.00

029190696 08/05/2021 to 07/11/2021 110(page 4 of 4)

Summary of Transaction Fees for O/B ATM Inquiries/Withdrawals transactions JUN - NIL

Summary of Transaction Fees for O/B ATM Inquiries/Withdrawals transactions JUL - NIL

Summary of Transaction Fees for O/B ATM Inquiries/Withdrawals transactions AUG - NIL

Summary of Transaction Fees for O/B ATM Inquiries/Withdrawals transactions SEP - NIL

Summary of Transaction Fees for O/B ATM Inquiries/Withdrawals transactions OCT - NIL

Summary of Transaction Fees for O/B ATM Inquiries/Withdrawals transactions MAY - NIL

Remember, if you have a card, always keep your passcode (PIN) secret - don't tell anyone or let them see it. Never write your passcode on your card or on anything that could be lost or stolen. If you do need to record a reminder, you must make every effort to disguise it. You may be liable for losses if you don't protect your passcode.

To help you learn how you can protect your card against unauthorised transactions, you can find more information at bankofmelbourne.com.au/dispute

Complaints

If you have a complaint, contact our dedicated Customer Solutions team on 13 22 66 for Personal Banking or 13 82 66 for Business Banking. Alternatively, you can write to us at Bank of Melbourne Customer Solutions, Level 5, 150 Collins Street, Melbourne VIC 3000. If an issue has not been resolved to your satisfaction, you can lodge a complaint with the Australian Financial Complaints Authority (AFCA). AFCA provides fair and independent financial services complaint resolution that is free to consumers.

Online: www.afca.org.au Email: info@afca.org.au Phone: 1800 931 678

Mail: Australian Financial Complaints Authority GPO Box 3 Melbourne VIC 3001



Customer Enquiries 13 82 66

8am-8pm (EST) Mon-Sat

192-879 **BSB Number Account Number** 155445426

Statement Period 09/01/2022 to 08/07/2022

Statement No. 39(page 1 of 3)

CANTERBURY LINKS PTY LTD ATF A & F GRAY SUPERANNUATION

Account	Summary
---------	---------

Opening Balance Total Credits Total Debits Closing Balance 571.74 0.15 0.00 571.89

Transac	ction Details			
Date	Transaction Description	Debit	Credit	Balance \$
09 JAN	OPENING BALANCE			571.74
31 JAN	CREDIT INTEREST		0.02	571.76
28 FEB	CREDIT INTEREST		0.02	571.78
31 MAR	CREDIT INTEREST		0.02	571.80
30 APR	CREDIT INTEREST		0.02	571.82
31 MAY	CREDIT INTEREST		0.03	571.85
30 JUN	CREDIT INTEREST		0.04	571.89
08 JUL	CLOSING BALANCE			571.89

Interest Details					
	Credit Interest		Debit Interest		
Year to Date	\$0.00		\$0.00		
Previous Year	\$0.27		\$0.00		
Credit Interest Rates					
CURRENT RATES APPLICABLE T	O THIS ACCOUNT				
Balances from	\$0.00	to	\$249,999.99	:	0.100%
Balances from	\$250,000.00	to	\$5,000,000.00	:	0.100%
On the portion of the balance over	\$5,000,000.00			:	0.100%

Account Number Statement Period 155445426

09/01/2022 to 08/07/2022

Statement No. 39(page 2 of 3)

Information

- Please check all entries on this statement and inform the Bank promptly of any error or unauthorised transaction.
- If your card is lost or stolen, please call us immediately on 1800 772 266.
- This statement should be retained for taxation purposes.
- When enquiring about the "termination value" of your account, you can visit your nearest branch or call 1300 601 266 and say "existing account".
- To contact us to make suggestions, compliments or find out more about our products and services, please call the customer enquiries number on this statement. This service may also be used to address and resolve complaints.

Summary of Transaction Fees 01/01/2022 TO 31/01/2022

Transaction Type	Total Trans	Free	Charged	Rate \$	Total \$
Phone Banking	0	0	0	0.00	0.00
Internet/Business Banking Online	0	0	0	0.00	0.00
EFTPOS	0	0	0	0.00	0.00
Cheque	0	0	0	0.00	0.00
Over The Counter	0	0	0	0.00	0.00
St.George/BankSA/BankMelbourne ATM	0	0	0	0.00	0.00
Bank@Post	0	0	0	0.00	0.00
Agency	0	0	0	0.00	0.00
Direct Debits	0	0	0	0.00	0.00
Overseas Withdrawal	0	0	0	0.00	0.00
VISA Debit	0	0	0	0.00	0.00
St.George/BankSA/BankMelb ATM Mini Trans. History	0	0	0	0.00	0.00
Periodical Payments	0	0	0	0.00	0.00
Account-keeping Fee					0.00
SUB TOTAL	0	0	0		0.00
FEE REBATE					0.00
TOTALS	0	0	0		0.00

Summary of Transaction Fees 01/02/2022 TO 28/02/2022 - No transactions carried out

SUB TOTAL	0	0	0	0.00
FEE REBATE				0.00

Summary of Transaction Fees 01/03/2022 TO 31/03/2022 - No transactions carried out

SUB TOTAL	0	0	0	0.00
FEE REBATE				0.00

Summary of Transaction Fees 01/04/2022 TO 30/04/2022 - No transactions carried out

<u> </u>	-7			
SUB TOTAL	0	0	0	0.00
FEE REBATE				0.00



Account Number

155445426

Statement Period

09/01/2022 to 08/07/2022

Statement No.

39(page 3 of 3)

Summary of Transaction Fees 01/05/2022 TO 31/05/2022 - No transactions carried out

SUB TOTAL	0	0	0	0.00
FEE REBATE				0.00

Summary of Transaction Fees 01/06/2022 TO 30/06/2022 - No transactions carried out

\boldsymbol{j}				
SUB TOTAL	0	0	0	0.00
FEE REBATE				0.00

Remember, if you have a card, always keep your passcode (PIN) secret - don't tell anyone or let them see it. Never write your passcode on your card or on anything that could be lost or stolen. If you do need to record a reminder, you must make every effort to disguise it. You may be liable for losses if you don't protect your passcode.

To help you learn how you can protect your card against unauthorised transactions, you can find more information at bankofmelbourne.com.au/dispute

Complaints

If you have a complaint, contact our dedicated Customer Solutions team on 13 22 66 for Personal Banking or 13 82 66 for Business Banking. Alternatively, you can write to us at Bank of Melbourne Customer Solutions, Level 5, 150 Collins Street, Melbourne VIC 3000. If an issue has not been resolved to your satisfaction, you can lodge a complaint with the Australian Financial Complaints Authority (AFCA). AFCA provides fair and independent financial services complaint resolution that is free to consumers.

Online: www.afca.org.au Email: info@afca.org.au Phone: 1800 931 678

Mail: Australian Financial Complaints Authority GPO Box 3 Melbourne VIC 3001



Customer Enquiries 13 82 66

8am-8pm (EST) Mon-Sat

192-879 **BSB Number Account Number** 155445426

Statement Period 09/07/2021 to 08/01/2022

Statement No. 38(page 1 of 3)

CANTERBURY LINKS PTY LTD ATF A & F GRAY SUPERANNUATION

Account Summary						
Opening Balance		Total Credits		Total Debits		Closing Balance
571.61	+	0.13	_	0.00	=	571.74

Fransact	tion Details			
Date	Transaction Description	Debit	Credit	Balance \$
)9 JUL	OPENING BALANCE			571.61
B1 JUL	CREDIT INTEREST		0.02	571.63
31 AUG	CREDIT INTEREST		0.02	571.65
80 SEP	CREDIT INTEREST		0.02	571.67
30 OCT	CREDIT INTEREST		0.02	571.69
30 NOV	CREDIT INTEREST		0.02	571.71
5 DEC	WBC Remediation		0.01	571.72
	CR INT ADJ			
31 DEC	CREDIT INTEREST		0.02	571.74
08 JAN	CLOSING BALANCE			571.74

Interest Details						
	Credit Interest		Debit Interest			
Year to Date	\$0.12		\$0.00			
Previous Year	\$0.24		\$0.00			
Credit Interest Rates						
CURRENT RATES APPLICABLE T	O THIS ACCOUNT					
Balances from	\$0.00	to	\$249,999.99	:	0.050%	
Balances from	\$250,000.00	to	\$5,000,000.00	:	0.050%	
On the portion of the balance over	\$5,000,000.00			:	0.050%	

155445426 09/07/2021 to 08/01/2022

38(page 2 of 3)

Information

- Please check all entries on this statement and inform the Bank promptly of any error or unauthorised transaction.
- If your card is lost or stolen, please call us immediately on 1800 772 266.
- This statement should be retained for taxation purposes.
- When enquiring about the "termination value" of your account, you can visit your nearest branch or call 1300 601 266 and say "existing account".
- To contact us to make suggestions, compliments or find out more about our products and services, please call the customer enquiries number on this statement. This service may also be used to address and resolve complaints.

Summary of Transaction Fees 20/10/2021 TO 31/10/2021

Transaction Type	Total Trans	Free	Charged	Rate \$	Total \$
Phone Banking	0	0	0	0.00	0.00
Internet/Business Banking Online	0	0	0	0.00	0.00
EFTPOS	0	0	0	0.00	0.00
Cheque	0	0	0	0.00	0.00
Over The Counter	0	0	0	0.00	0.00
St.George/BankSA/BankMelbourne ATM	0	0	0	0.00	0.00
Bank@Post	0	0	0	0.00	0.00
Agency	0	0	0	0.00	0.00
Direct Debits	0	0	0	0.00	0.00
Overseas Withdrawal	0	0	0	0.00	0.00
VISA Debit	0	0	0	0.00	0.00
St.George/BankSA/BankMelb ATM Mini Trans. History	0	0	0	0.00	0.00
Periodical Payments	0	0	0	0.00	0.00
Account-keeping Fee					0.00
SUB TOTAL	0	0	0		0.00
FEE REBATE					0.00
TOTALS	0	0	0		0.00

Summary of Transaction Fees 01/11/2021 TO 30/11/2021 - No transactions carried out

SUB TOTAL	0	0	0	0.00
FEE REBATE				0.00

Summary of Transaction Fees 01/12/2021 TO 31/12/2021 - No transactions carried out

SUB TOTAL	0	0	0	0.00
FEE REBATE				0.00

Remember, if you have a card, always keep your passcode (PIN) secret - don't tell anyone or let them see it. Never write your passcode on your card or on anything that could be lost or stolen. If you do need to record a reminder, you must make every effort to disguise it. You may be liable for losses if you don't protect your passcode.

To help you learn how you can protect your card against unauthorised transactions, you can find more information at bankofmelbourne.com.au/dispute



Account Number 155445426

Statement Period 09/07/2021 to 08/01/2022

Statement No. 38(page 3 of 3)

Complaints

If you have a complaint, contact our dedicated Customer Solutions team on 13 22 66 for Personal Banking or 13 82 66 for Business Banking. Alternatively, you can write to us at Bank of Melbourne Customer Solutions, Level 5, 150 Collins Street, Melbourne VIC 3000. If an issue has not been resolved to your satisfaction, you can lodge a complaint with the Australian Financial Complaints Authority (AFCA). AFCA provides fair and independent financial services complaint resolution that is free to consumers.

Online: www.afca.org.au Email: info@afca.org.au Phone: 1800 931 678

Mail: Australian Financial Complaints Authority GPO Box 3 Melbourne VIC 3001



Customer Enquiries 13 22 66

(24 hours, seven days)

BSB Number 192-879 **Account Number** 155445426

Statement Period 09/01/2021 to 08/07/2021

Statement No. 37(page 1 of 2)

CANTERBURY LINKS PTY LTD ATF A & F GRAY SUPERANNUATION

Account Summary						
Opening Balance		Total Credits		Total Debits		Closing Balance
571.49	+	0.12	-	0.00	=	571.61

Transac	Transaction Details										
Date 09 JAN 30 JAN 27 FEB 31 MAR 30 APR	Transaction Description	Debit	Credit	Balance \$							
09 JAN	OPENING BALANCE			571.49							
30 JAN	CREDIT INTEREST		0.02	571.51							
27 FEB	CREDIT INTEREST		0.02	571.53							
31 MAR	CREDIT INTEREST		0.02	571.55							
30 APR	CREDIT INTEREST		0.02	571.57							
31 MAY	CREDIT INTEREST		0.02	571.59							
30 JUN	CREDIT INTEREST		0.02	571.61							
08 JUL	CLOSING BALANCE			571.61							

Interest Details		
	Credit Interest	Debit Interest
Year to Date	\$0.00	\$0.00
Previous Year	\$0.24	\$0.00

Information

- Please check all entries on this statement and inform the Bank promptly of any error or unauthorised transaction.
- This statement should be retained for taxation purposes.
- You can find out the termination value of your account by phoning the customer enquiries number on this statement.
- To contact us to make suggestions, compliments or find out more about our products and services, please call the customer enquiries number on this statement. This service may also be used to address and resolve complaints.

155445426 09/01/2021 to 08/07/2021 37(page 2 of 2)

Remember, if you have a card, always keep your passcode (PIN) secret - don't tell anyone or let them see it. Never write your passcode on your card or on anything that could be lost or stolen. If you do need to record a reminder, you must make every effort to disguise it. You may be liable for losses if you don't protect your passcode.

To help you learn how you can protect your card against unauthorised transactions, you can find more information at bankofmelbourne.com.au/dispute

68000 - Sundry Debtors

2022 Financial Year

Preparer Shelley Lia	an	Reviewer Steven Lee	Status	s Ready for Revie	ew
Account Code	Description		CY Balance	LY Balance	Change
68000	Sundry Debtors				0%
		TOTAL	CY Balance	LY Balance	

Supporting Documents

O General Ledger Report

Standard Checklist

☐ Match to Source Documentation

A & F GRAY SUPERANNUATION FUND

General Ledger

As at 30 June 2022

Transaction Date	Description	Units	Debit	Credit	Balance \$
Sundry Debtors	s (68000 <u>)</u>				
Sundry Debto	ors (68000)				
31/12/2021	Gross up rent		107.00		107.00 DR
11/04/2022	SF Net TalbotBal SF Net Talbot Bal			108.00	1.00 CR
30/06/2022			1.00		0.00 DR
			108.00	108.00	0.00 DR

Total Debits: 108.00
Total Credits: 108.00

77200 - Real Estate Properties (Australian - Residential)

2022 Financial Year

Preparer Shelley	Lian	Reviewer Stev	ven Lee	Status	Ready for Revie	ew .
Account Code	Description	CY Units	CY Balance	LY Units	LY Balance	Change
AFGRM001_1 /40TALBOTA	1/40 Talbot Avenue, Balwyn VICTORIA 3103 (25% own)	0.000000		0.250000	\$183,750.00	100%
	TOTAL	CY Units	CY Balance	LY Units	LY Balance	
		0.000000		0.250000	\$183,750.00	

Supporting Documents

Standard Checklist

☐ Attach copies of Purchase or Sale contracts if property was purchased or disposed of during the year
☐ Attach copy of current certificate of title.
Attach current building insurance policy
☐ Attach Declaration of Trust
☐ Ensure all Investments are valued correctly at June 30
☐ Ensure the investment is in accordance with the Fund's investment strategy
☐ Ensure the investment is in accordance with the SIS Act

O Investment Movement Report (Report)

A & F GRAY SUPERANNUATION FUND Investment Movement Report

Investment	Opening Ba	lance	Additio	ns		Disposals		С	losing Balance	
	Units	Cost	Units	Cost	Units	Cost	Accounting Profit/(Loss)	Units	Cost	Market Value
Bank Accounts										
Bank of Melb	ourne DIY Super I	Direct Saver 155445	426							
		571.61		0.28					571.89	571.89
Bank of Melb	ourne Portfolio Ca	sh Management 029	9190696							
		425,314.77		227,192.46		(134,207.54)			518,299.69	518,299.69
	_	425,886.38		227,192.74		(134,207.54)			518,871.58	518,871.58
Real Estate Pro	perties (Australia	n - Residential)								
AFGRM001_	1/40TALBOTA - 1	/40 Talbot Avenue, I	Balwyn VICTORIA	A 3103 (25% own)						
	0.25	119,583.70		6,841.58	(0.25)	(126,425.28)	69,824.72		0.00	
	_	119,583.70		6,841.58		(126,425.28)	69,824.72		0.00	
Shares in Liste	d Companies (Au	stralian)								
AGL.AX - AG	L Energy Limited.									
			5,400.00	40,112.08				5,400.00	40,112.08	44,550.00
BHP.AX - BH	IP Group Limited									
			870.00	40,133.70				870.00	40,133.70	35,887.50
CBA.AXW -	Commonwealth Ba	ınk Of Australia.								
	10.00	410.73						10.00	410.73	903.80
CSL.AX - CS	L Limited									
	50.00	9,637.95						50.00	9,637.95	13,453.00
FMG.AX - Fo	ortescue Metals Gr	oup Ltd								
	10.00	78.63	1,900.00	39,370.71				1,910.00	39,449.34	33,482.30
ISX.AX - Isig	nthis Ltd									
	1,400.00	994.51			(1,400.00)	(994.51)			0.00	

A & F GRAY SUPERANNUATION FUND **Investment Movement Report**

Investment	Opening Balance		Addition	าร		Disposals		C	losing Balance	
	Units	Cost	Units	Cost	Units	Cost	Accounting Profit/(Loss)	Units	Cost	Market Value
NAB.AX - Na	ntional Australia B	ank Limited								
	400.00	10,035.95						400.00	10,035.95	10,956.00
SP1.AX - So	uthern Cross Pay	ments Ltd								
			1,400.00	994.51				1,400.00	994.51	1,498.00
WDS.AX - W	oodside Energy (Group Ltd								
			157.00	4,672.32				157.00	4,672.32	4,998.88
		21,157.77		125,283.32		(994.51)			145,446.58	145,729.48
		566,627.85		359,317.64		(261,627.33)	69,824.72		664,318.16	664,601.06

77600 - Shares in Listed Companies (Australian)

2022 Financial Year

Preparer Shelley	Lian	Reviewer Stev	en Lee	Status Ready for Review				
Account Code	Description	CY Units	CY Balance	LY Units	LY Balance	Change		
AGL.AX	AGL Energy Limited.	5400.000000	\$44,550.00			100%		
BHP.AX	BHP Group Limited	870.000000	\$35,887.50	0.000000		100%		
CBA.AXW	Commonwealth Bank Of Australia.	10.000000	\$903.80	10.000000	\$998.70	(9.5)%		
CSL.AX	CSL Limited	50.000000	\$13,453.00	50.000000	\$14,259.50	(5.66)%		
FMG.AX	Fortescue Metals Group Ltd	1910.000000	\$33,482.30	10.000000	\$233.40	14245.46%		
ISX.AX	Isignthis Ltd	0.00000		1400.000000	\$1,498.00	100%		
NAB.AX	National Australia Bank Limited	400.000000	\$10,956.00	400.000000	\$10,488.00	4.46%		
SP1.AX	Southern Cross Payments Ltd	1400.000000	\$1,498.00			100%		
WDS.AX	Woodside Energy Group Ltd	157.000000	\$4,998.88			100%		
	TOTAL	CY Units	CY Balance	LY Units	LY Balance			
		10197.000000	\$145,729.48	1870.000000	\$27,477.60	=		

Supporting Documents

- O Investment Movement Report Report
- O Balance Review Report (Report)
- o 9.1 A F Gray Super Fund PortfolioReport-4331936- 30 June 2022.pdf
- 9.2.3 BUY 5400 AGL 17668970 Jan 2022.PDF [AGL.AX]
- O 9.2.1 BUY 870 BHP 17668949 Jan 2022.PDF BHP.AX
- 9.2.2 BUY 1900 FMG 17668959 Jan 2022.PDF FMG.AX

Standard Checklist

Attach Balance Review Report Attach copies of HIN/SRN or Chess Statements, Broker Statements, Contract Notes Corporate Action documentation and any other relevant Source Documentation Attach Investment Movement Report Ensure all Investments are valued correctly at June 30 Ensure the investment is in accordance with the Fund's investment strategy

A & F GRAY SUPERANNUATION FUND Balance Review Report

Investment Code	Investment Name	Holding Reference		Third Party Data		BGL Ledger	Variance
			Data Feed Provider	Balance Date	Balance Amount	Balance	variance
60400	Bank Accounts						
BOM155445426	Bank of Melbourne DIY Super Direct Saver 15544542	26				571.89	
BOM029190696	Bank of Melbourne Portfolio Cash Management 029190696					518,299.69	
77600	Shares in Listed Companies (Australian)						
AGL.AX	AGL Energy Limited.				Setup	5,400.0000	5,400.0000
BHP.AX	BHP Group Limited				Setup	870.0000	870.0000
CBA.AX	Commonwealth Bank Of Australia.				Setup	10.0000	10.0000
CSL.AX	CSL Limited				Setup	50.0000	50.0000
FMG.AX	Fortescue Metals Group Ltd				Setup	1,910.0000	1,910.0000
NAB.AX	National Australia Bank Limited				Setup	400.0000	400.0000
SP1.AX	Southern Cross Payments Ltd				Setup	1,400.0000	1,400.0000
WDS.AX	Woodside Energy Group Ltd				Setup	157.0000	157.0000

A & F GRAY SUPERANNUATION FUND Investment Movement Report

Investment	Opening Ba	lance	Additio	ns		Disposals		С	losing Balance	
	Units	Cost	Units	Cost	Units	Cost	Accounting Profit/(Loss)	Units	Cost	Market Value
Bank Accounts										
Bank of Melb	ourne DIY Super I	Direct Saver 155445	426							
		571.61		0.28					571.89	571.89
Bank of Melb	ourne Portfolio Ca	sh Management 029	9190696							
		425,314.77		227,192.46		(134,207.54)			518,299.69	518,299.69
	_	425,886.38		227,192.74		(134,207.54)			518,871.58	518,871.58
Real Estate Pro	perties (Australia	n - Residential)								
AFGRM001_	1/40TALBOTA - 1	/40 Talbot Avenue, I	Balwyn VICTORIA	A 3103 (25% own)						
	0.25	119,583.70		6,841.58	(0.25)	(126,425.28)	69,824.72		0.00	
	_	119,583.70		6,841.58		(126,425.28)	69,824.72		0.00	
Shares in Liste	d Companies (Au	stralian)								
AGL.AX - AG	L Energy Limited.									
			5,400.00	40,112.08				5,400.00	40,112.08	44,550.00
BHP.AX - BH	IP Group Limited									
			870.00	40,133.70				870.00	40,133.70	35,887.50
CBA.AXW -	Commonwealth Ba	ınk Of Australia.								
	10.00	410.73						10.00	410.73	903.80
CSL.AX - CS	L Limited									
	50.00	9,637.95						50.00	9,637.95	13,453.00
FMG.AX - Fo	ortescue Metals Gr	oup Ltd								
	10.00	78.63	1,900.00	39,370.71				1,910.00	39,449.34	33,482.30
ISX.AX - Isig	nthis Ltd									
	1,400.00	994.51			(1,400.00)	(994.51)			0.00	

A & F GRAY SUPERANNUATION FUND **Investment Movement Report**

Investment	Opening B	alance	Addition	ns	Disposals			Closing Balance		
	Units	Cost	Units	Cost	Units	Cost	Accounting Profit/(Loss)	Units	Cost	Market Value
NAB.AX - Na	ntional Australia B	ank Limited								
	400.00	10,035.95						400.00	10,035.95	10,956.00
SP1.AX - So	uthern Cross Pay	ments Ltd								
			1,400.00	994.51				1,400.00	994.51	1,498.00
WDS.AX - W	oodside Energy (Group Ltd								
			157.00	4,672.32				157.00	4,672.32	4,998.88
		21,157.77		125,283.32		(994.51)			145,446.58	145,729.48
		566,627.85		359,317.64		(261,627.33)	69,824.72		664,318.16	664,601.06



CANTERBURY LINKS PTY LTD <A & F GRAY S/F A/C>

PO BOX 724

TEMPLESTOWE VIC 3106

AUSTRALIA

Portfolio Report
At close of business: 30/06/2022

At close of business. 50/00/2022

Trading Account Number: 4331936

Summary

Description	Market Value (AUD)	Income Yield (%)
Australian Shares	145,729.48	5.76
International Shares	0.00	N/A
Total Market Value of Shares	145,729.48	N/A
Bank Balance	508,116.99	N/A
Total	653,846.47	N/A

While every effort has been made to provide you with an accurate transaction summary, we give no warranty of accuracy or reliability and take no responsibility for any errors or omissions including by negligence. You should confirm the information, holdings and valuations contained herein. All prices and values are denominated in AUD unless otherwise indicated. The Directshares service is provided by CMC Markets Stockbroking Limited (ABN 69 081 002 851, AFSL 246381), a Participant of the ASX Group (CMC Markets Stockbroking), SSX (Sydney Stock Exchange) and Cboe (Cboe Australia) at the request of St.George Bank (St.George), a division of Westpac Banking Corporation ABN 33 007 457 141, AFSL 233714.

CANTERBURY LINKS PTY LTD <A & F GRAY S/F A/C>

PO BOX 724

TEMPLESTOWE VIC 3106

AUSTRALIA

Portfolio Report

At close of business: 30/06/2022

Trading Account Number: 4331936

Domestic Equities Report

Security code	Sector	Company name	Quantity	Last Price	Average Cost AUD	Cost Value AUD	Market Value AUD	Gain/loss AUD	Gain/loss (%)	(%) of Holdings	Price to earnings*	Earnings per share*	Current dividends (c)*	Franking (%)*	Dividend yield (%)*	FX Rate
AGL	Utilities	AGL ENERGY LIMITED.	5,400	8.250	7.43	40,112.08	44,550.000	4,437.92	11.06%	30.57%		-1.148	18.00	0.00%	2.18	
BHP	Materials	BHP GROUP LIMITED	870	41.250	46.13	40,133.70	35,887.500	-4,246.20	-10.58%	24.63%	4.878	8.456	391.54	100.00%	9.49	
СВА	Financial	COMMONWEALTH BANK OF AUSTRALIA.	10	90.380	68.67	686.67	903.800	217.13	31.62%	0.62%	15.277	5.916	420.00	100.00%	4.65	
CSL	Health Care	CSL LIMITED	50	269.060	192.76	9,637.95	13,453.000	3,815.05	39.58%	9.23%	40.458	6.650	337.97	0.00%	1.26	
FMG	Materials	FORTESCUE METALS GROUP LTD	1,910	17.530	20.65	39,449.34	33,482.300	-5,967.04	-15.13%	22.98%	6.226	2.816	196.00	100.00%	11.18	
NAB	Financial	NATIONAL AUSTRALIA BANK LIMITED	400	27.390	25.09	10,035.95	10,956.000	920.05	9.17%	7.52%	12.793	2.141	151.00	100.00%	5.51	
SP1			1,400	1.070	0.71	994.51	1,498.000	503.49	50.63%	1.03%		-0.002	0.00	0.00%	0.00	
WDS	Energy	WOODSIDE ENERGY GROUP LTD	157	31.840	0.00	0.00	4,998.880	4,998.88		3.43%	5.017	6.347	375.39	100.00%	11.79	
Total							145,729.48								5.76	

^{*} Fundamental data is current data as at 03/05/2023

International Equities Report

Security	Sector Co	ompany	Quantity	Last	Average	Cost	Market	Gain/loss	Gain/loss	(%) of	Price to	Earnings per	Current	Franking	Dividend	FX
code		ame		Price	Cost AUD	Value	Value AUD	AUD	(%)	Holdings	earnings*	share*	dividends (c)*	(%)*	yield*	Rate
						AUD										

No International Equities

While every effort has been made to provide you with an accurate transaction summary, we give no warranty of accuracy or reliability and take no responsibility for any errors or omissions including by negligence. You should confirm the information, holdings and valuations contained herein. All prices and values are denominated in AUD unless otherwise indicated. The Directshares service is provided by CMC Markets Stockbroking Limited (ABN 69 081 002 851, AFSL 246381), a Participant of the ASX Group (CMC Markets Stockbroking), SSX (Sydney Stock Exchange) and Cboe (Cboe Australia) at the request of St.George Bank (St.George), a division of Westpac Banking Corporation ABN 33 007 457 141, AFSL 233714.

Generated: 03/05/2023 04:30 PM

^{*} Fundamental data is current data as at 03/05/2023

85000 - Income Tax Payable/Refundable

2022 Financial Year

Preparer Shelley Lia	n Reviewer Steven Lee	Status	Ready for Revie	ew .
Account Code	Description	CY Balance	LY Balance	Change
85000	Income Tax Payable/Refundable	(\$2,002.82)	(\$1,217.97)	64.44%
	TOTAL	CY Balance	LY Balance	
		(\$2,002.82)	(\$1,217.97)	

Supporting Documents

- O Non Deductible Expense Reconciliation Report
- Tax Reconciliation Report Report
- O Statement of Taxable Income (Report)
- Exempt Pension Reconciliation (Report)
- ATO_Income_Tax.pdf

Standard Checklist

Attach Actuarial Certificate (if applicable)
Attach any other Tax reconciliations
☐ Attach copy of Exempt Pension Reconciliation (if applicable)
☐ Attach copy of Non Deductible Expense Reconciliation (if applicable)
☐ Attach copy of Statement of Taxable Income
Attach copy of Tax Reconciliation Report
☐ Confirm Transactions in ATO Portal

A & F GRAY SUPERANNUATION FUND

Exempt Current Pension Income Reconciliation

For The Period 01 July 2021 - 30 June 2022

	Date	Account Code	Account Description	Taxable Amount	Actuary/Pool %	Exempt Amount
Label A						
Final calculations 01 July 2021 - 3	30 June 2022		Net Capital Gains	46,549.81	0.00 %	0.00
Segment - 01 July 2021 to 30 June	ne 2022					
<u>Label B</u>						
	31/12/2021	28000/AFGRM001_1/40TAL	1/40 Talbot Avenue, Balwyn VICTORIA	826.00		
			Total	826.00	0.000 %	0.00
<u>Label C</u>						
	31/07/2021	25000/BOM155445426	Bank of Melbourne DIY Super Direct Saver	0.02		
	31/07/2021	25000/BOM029190696	Bank of Melbourne Portfolio Cash	17.98		
	31/08/2021	25000/BOM155445426	Bank of Melbourne DIY Super Direct Saver	0.02		
	31/08/2021	25000/BOM029190696	Bank of Melbourne Portfolio Cash	17.98		
	30/09/2021	25000/BOM029190696	Bank of Melbourne Portfolio Cash	17.33		
	30/09/2021	25000/BOM155445426	Bank of Melbourne DIY Super Direct Saver	0.02		
	30/10/2021	25000/BOM155445426	Bank of Melbourne DIY Super Direct Saver	0.02		
	30/10/2021	25000/BOM029190696	Bank of Melbourne Portfolio Cash	17.85		
	30/11/2021	25000/BOM029190696	Bank of Melbourne Portfolio Cash	17.39		
	30/11/2021	25000/BOM155445426	Bank of Melbourne DIY Super Direct Saver	0.02		
	15/12/2021	25000/BOM155445426	Bank of Melbourne DIY Super Direct Saver	0.01		
	31/12/2021	25000/BOM029190696	Bank of Melbourne Portfolio Cash	61.64		
	31/12/2021	25000/BOM155445426	Bank of Melbourne DIY Super Direct Saver	0.02		
	31/01/2022	25000/BOM029190696	Bank of Melbourne Portfolio Cash	59.71		
	31/01/2022	25000/BOM155445426	Bank of Melbourne DIY Super Direct Saver	0.02		
	28/02/2022	25000/BOM155445426	Bank of Melbourne DIY Super Direct Saver	0.02		

Exempt Current Pension Income Reconciliation

	Date	Account Code	Account Description	Taxable Amount	Actuary/Pool %	Exempt Amount
Label C						
	28/02/2022	25000/BOM029190696	Bank of Melbourne Portfolio Cash	50.86		
	31/03/2022	25000/BOM029190696	Bank of Melbourne Portfolio Cash	68.83		
	31/03/2022	25000/BOM155445426	Bank of Melbourne DIY Super Direct Saver	0.02		
	30/04/2022	25000/BOM155445426	Bank of Melbourne DIY Super Direct Saver	0.02		
	30/04/2022	25000/BOM029190696	Bank of Melbourne Portfolio Cash	68.83		
	31/05/2022	25000/BOM029190696	Bank of Melbourne Portfolio Cash	124.74		
	31/05/2022	25000/BOM155445426	Bank of Melbourne DIY Super Direct Saver	0.03		
	30/06/2022	25000/BOM155445426	Bank of Melbourne DIY Super Direct Saver	0.04		
	30/06/2022	25000/BOM029190696	Bank of Melbourne Portfolio Cash	182.70		
			Total	706.12	0.000 %	0.00
Label J						
	30/09/2021	23900/CSL.AX	CSL Limited	71.53		
	06/04/2022	23900/CSL.AX	CSL Limited	71.15		
			Total	142.68	0.000 %	0.00
Label K						
	02/07/2021	23900/NAB.AX	National Australia Bank Limited	240.00		
	29/09/2021	23900/CBA.AXW	Commonwealth Bank Of Australia.	20.00		
	30/09/2021	23900/CSL.AX	CSL Limited	7.95		
	30/09/2021	23900/FMG.AX	Fortescue Metals Group Ltd	21.10		
	15/12/2021	23900/NAB.AX	National Australia Bank Limited	268.00		
	28/03/2022	23900/BHP.AX	BHP Group Limited	1,810.09		
	30/03/2022	23900/FMG.AX	Fortescue Metals Group Ltd	1,642.60		

Exempt Current Pension Income Reconciliation

	Date	Account Code	Account Description		Taxable Amount	Actuary/Pool %	Exempt Amount
Label K							
	30/03/2022	23900/CBA.AXW	Commonwealth Bank Of Australia.		17.50		
	01/06/2022	23900/BHP.AX	BHP Group Limited		4,672.32		
				Total	8,699.56	0.000 %	0.00
Label L							
	02/07/2021	23900/NAB.AX	National Australia Bank Limited		102.86		
	29/09/2021	23900/CBA.AXW	Commonwealth Bank Of Australia.		8.57		
	30/09/2021	23900/CSL.AX	CSL Limited		3.41		
	30/09/2021	23900/FMG.AX	Fortescue Metals Group Ltd		9.04		
	15/12/2021	23900/NAB.AX	National Australia Bank Limited		114.86		
	28/03/2022	23900/BHP.AX	BHP Group Limited		775.75		
	30/03/2022	23900/FMG.AX	Fortescue Metals Group Ltd		703.97		
	30/03/2022	23900/CBA.AXW	Commonwealth Bank Of Australia.		7.50		
	01/06/2022	23900/BHP.AX	BHP Group Limited		2,002.42		
				Total	3,728.38	0.000 %	0.00
						Total Segment ECPI*	0.00
					SMSF An	nual Return Rounding	0.00
						Total ECPI	0.00

^{*} Total Segment ECPI does not include ECPI amounts from Label A. The total ECPI from Label A is shown separately at the start of the report.

Pension Non Deductible Expense Report

	Date	Account Code	Account Description	Amount	Expense %	Deductible	Non Deductible
Segment - 01 July 2021 to 30 June 202	22						
Label H							
	02/10/2021	30700	Auditor's Remuneration	550.00			
			Total	550.00	0.000 %	550.00	0.0
Label I							
	11/04/2022	42150/AFGRM001_1/40TAL	1/40 Talbot Avenue, Balwyn VICTORIA 3103 (25% own)	20.58			
	11/04/2022	41960/AFGRM001_1/40TAL	1/40 Talbot Avenue, Balwyn VICTORIA 3103 (25% own)	49.25			
	11/04/2022	42020/AFGRM001_1/40TAL	1/40 Talbot Avenue, Balwyn VICTORIA 3103 (25% own)	26.50			
	11/04/2022	42100/AFGRM001_1/40TAL	1/40 Talbot Avenue, Balwyn VICTORIA 3103 (25% own)	(38.75)			
	31/12/2021	42100/AFGRM001_1/40TAL	1/40 Talbot Avenue, Balwyn VICTORIA 3103 (25% own)	163.00			
	31/12/2021	42020/AFGRM001_1/40TAL	1/40 Talbot Avenue, Balwyn VICTORIA 3103 (25% own)	189.00			
	31/12/2021	41960/AFGRM001_1/40TAL	1/40 Talbot Avenue, Balwyn VICTORIA 3103 (25% own)	186.00			
	31/12/2021	42150/AFGRM001_1/40TAL	1/40 Talbot Avenue, Balwyn VICTORIA 3103 (25% own)	99.00			
	31/12/2021	41930/AFGRM001_1/40TAL		82.00			
			Total	776.58	0.000 %	776.58	0.0
<u>Label J</u>							
	28/03/2022	30100	Accountancy Fees	750.00			
	20/01/2022	30800	ASIC Fees	56.00			
			Total	806.00	0.000 %	806.00	0.0

Pension Non Deductible Expense Report

	Date	Account Code	Account Description	Amount	Expense %	Deductible	Non Deductible
Label J							
	31/03/2022	30400	ATO Supervisory Levy	259.00			
			Total	259.00	0.000 %	259.00	0.00
					Label Total	1,065.00	0.00
				Total Se	gment Expenses	2,391.58	0.00
					Total Expenses *	2,391.58	0.00

^{*} General expense percentage - 0.000 %

^{*} Investment expense percentage - 0.000 %

Statement of Taxable Income

	2022
	\$
Benefits accrued as a result of operations	38,073.05
Less	
Other Non Taxable Income	1.07
Realised Accounting Capital Gains	69,824.72
Non Taxable Contributions	364.00
	70,189.79
Add	
Other Non Deductible Expenses	2,405.45
Decrease in MV of investments	70,203.23
Franking Credits	3,728.38
Net Capital Gains	46,550.00
	122,887.06
SMSF Annual Return Rounding	(2.32)
Taxable Income or Loss	90,768.00
Income Tax on Taxable Income or Loss	13,615.20
Less	
Franking Credits	3,728.38
CURRENT TAX OR REFUND	9,886.82
Supervisory Levy	259.00
Income Tax Instalments Paid	(7,884.00)
AMOUNT DUE OR REFUNDABLE	2,261.82

Tax Reconciliation Report

Tax Return Label	Date	Account Code	Account Name	Amount \$
A - Net capital gain				
				46,549.81
Sub-Total				46,549.81 0.81
gnore Cents Fotal				46,549.00
3 - Income - Gross rent and other leas	eing and hiring inc	ome		10,01010
5 - Income - Gross rem and other leas	31/12/2021		1/40 Talbot Avenue, Balwyn VICTORIA	826.00
.		LBOTA	3103 (25% own)	222.24
Sub-Total gnore Cents				826.00 0.00
Fotal				826.00
C - Income - Gross interest				020100
, - income - Gross interest	31/07/2021	25000/BOM029190696	Bank of Melbourne Portfolio Cash Management 029190696	17.98
	31/07/2021	25000/BOM155445426	Bank of Melbourne DIY Super Direct Saver 155445426	0.02
	31/08/2021	25000/BOM029190696	Bank of Melbourne Portfolio Cash Management 029190696	17.98
	31/08/2021	25000/BOM155445426	Bank of Melbourne DIY Super Direct Saver 155445426	0.02
	30/09/2021	25000/BOM029190696	Bank of Melbourne Portfolio Cash Management 029190696	17.33
	30/09/2021	25000/BOM155445426	Bank of Melbourne DIY Super Direct Saver 155445426	0.02
	30/10/2021	25000/BOM029190696	Bank of Melbourne Portfolio Cash Management 029190696	17.85
	30/10/2021	25000/BOM155445426	Bank of Melbourne DIY Super Direct Saver 155445426	0.02
	30/11/2021	25000/BOM029190696	Bank of Melbourne Portfolio Cash Management 029190696	17.39
	30/11/2021	25000/BOM155445426	Bank of Melbourne DIY Super Direct Saver 155445426	0.02
	15/12/2021	25000/BOM155445426	Bank of Melbourne DIY Super Direct Saver 155445426	0.01
	31/12/2021	25000/BOM029190696	Bank of Melbourne Portfolio Cash Management 029190696	61.64
	31/12/2021	25000/BOM155445426	Bank of Melbourne DIY Super Direct Saver 155445426	0.02
	31/01/2022	25000/BOM029190696	Bank of Melbourne Portfolio Cash Management 029190696	59.71
	31/01/2022	25000/BOM155445426	Bank of Melbourne DIY Super Direct Saver 155445426	0.02
	28/02/2022	25000/BOM029190696	Bank of Melbourne Portfolio Cash Management 029190696	50.86
	28/02/2022	25000/BOM155445426	Bank of Melbourne DIY Super Direct Saver 155445426	0.02
	31/03/2022	25000/BOM029190696	Bank of Melbourne Portfolio Cash Management 029190696	68.83
	31/03/2022	25000/BOM155445426	Bank of Melbourne DIY Super Direct Saver 155445426	0.02
	30/04/2022	25000/BOM029190696	Bank of Melbourne Portfolio Cash Management 029190696	68.83
	30/04/2022	25000/BOM155445426	Bank of Melbourne DIY Super Direct Saver 155445426	0.02
	31/05/2022	25000/BOM029190696	Bank of Melbourne Portfolio Cash Management 029190696	124.74
	31/05/2022	25000/BOM155445426	Bank of Melbourne DIY Super Direct Saver 155445426	0.03

Tax Reconciliation Report

Tax Return Label	Date	Account Code	Account Name	Amount \$
C - Income - Gross interest				
	30/06/2022	25000/BOM029190696	Bank of Melbourne Portfolio Cash Management 029190696	182.70
	30/06/2022	25000/BOM155445426	Bank of Melbourne DIY Super Direct Saver 155445426	0.04
Sub-Total				706.12
Ignore Cents				0.12
Total				706.00
J - Unfranked dividend amount				
	30/09/2021	23900/CSL.AX	CSL Limited	71.53
	06/04/2022	23900/CSL.AX	CSL Limited	71.15
Sub-Total				142.68
Ignore Cents				0.68
Total				142.00
K - Franked dividend amount				
	02/07/2021	23900/NAB.AX	National Australia Bank Limited	240.00
	29/09/2021	23900/CBA.AXW	Commonwealth Bank Of Australia.	20.00
	30/09/2021	23900/FMG.AX	Fortescue Metals Group Ltd	21.10
	30/09/2021	23900/CSL.AX	CSL Limited	7.95
	15/12/2021	23900/NAB.AX	National Australia Bank Limited	268.00
	28/03/2022	23900/BHP.AX	BHP Group Limited	1,810.09
	30/03/2022	23900/CBA.AXW	Commonwealth Bank Of Australia.	17.50
	30/03/2022	23900/FMG.AX	Fortescue Metals Group Ltd	1,642.60
	01/06/2022	23900/BHP.AX	BHP Group Limited	4,672.32
Sub-Total				8,699.56
Ignore Cents				0.56
Total				8,699.00
L - Income - Dividend franking credit				
	02/07/2021	23900/NAB.AX	National Australia Bank Limited	102.86
	29/09/2021	23900/CBA.AXW	Commonwealth Bank Of Australia.	8.57
	30/09/2021	23900/FMG.AX	Fortescue Metals Group Ltd	9.04
	30/09/2021	23900/CSL.AX	CSL Limited	3.41
	15/12/2021	23900/NAB.AX	National Australia Bank Limited	114.86
	28/03/2022	23900/BHP.AX	BHP Group Limited	775.75
	30/03/2022	23900/CBA.AXW	Commonwealth Bank Of Australia.	7.50
	30/03/2022	23900/FMG.AX	Fortescue Metals Group Ltd	703.97
	01/06/2022	23900/BHP.AX	BHP Group Limited	2,002.42
Sub-Total				3,728.38
Ignore Cents				0.38
Total				3,728.00
R1 - Assessable employer contributions	07/07/25 - :	0.4000/07 1.117	(0) (1) (1) (2) (1) (1)	
	27/07/2021	24200/GRAAND00001A	(Contributions) Gray, Andrew Mark - Accumulation (Accumulation)	584.61
	23/08/2021	24200/GRAAND00001A	(Contributions) Gray, Andrew Mark -	738.47
19/06/2023 11:48:53			Accumulation (Accumulation)	

Tax Reconciliation Report

Tax Return Label	Date	Account Code	Account Name	Amoun
R1 - Assessable employer contribut	tions			
	28/09/2021	24200/GRAAND00001A	(Contributions) Gray, Andrew Mark - Accumulation (Accumulation)	1,230.7
	25/10/2021	24200/GRAFIO00001A	(Contributions) Gray, Fiona Jayne - Accumulation (Accumulation)	2,097.7
	29/10/2021	24200/GRAAND00001A	(Contributions) Gray, Andrew Mark - Accumulation (Accumulation)	1,230.7
	25/11/2021	24200/GRAAND00001A	(Contributions) Gray, Andrew Mark - Accumulation (Accumulation)	1,230.7
	29/12/2021	24200/GRAAND00001A	(Contributions) Gray, Andrew Mark - Accumulation (Accumulation)	1,230.7
	28/01/2022	24200/GRAFIO00001A	(Contributions) Gray, Fiona Jayne - Accumulation (Accumulation)	2,097.7
	31/01/2022	24200/GRAAND00001A	(Contributions) Gray, Andrew Mark - Accumulation (Accumulation)	615.3
	01/02/2022	24200/GRAAND00001A	(Contributions) Gray, Andrew Mark - Accumulation (Accumulation)	1,321.69
	21/03/2022	24200/GRAAND00001A	(Contributions) Gray, Andrew Mark - Accumulation (Accumulation)	1,230.7
	26/04/2022	24200/GRAAND00001A	(Contributions) Gray, Andrew Mark - Accumulation (Accumulation)	1,230.78
	28/04/2022	24200/GRAAND00001A	(Contributions) Gray, Andrew Mark - Accumulation (Accumulation)	1,230.78
	29/04/2022	24200/GRAFIO00001A	(Contributions) Gray, Fiona Jayne - Accumulation (Accumulation)	2,097.72
	30/05/2022	24200/GRAAND00001A	(Contributions) Gray, Andrew Mark - Accumulation (Accumulation)	1,011.9
	23/06/2022	24200/GRAFIO00001A	(Contributions) Gray, Fiona Jayne - Accumulation (Accumulation)	2,097.7
	24/06/2022	24200/GRAAND00001A	(Contributions) Gray, Andrew Mark - Accumulation (Accumulation)	1,230.7
Sub-Total			,	22,509.10
Ignore Cents				0.10
Total				22,509.0
R2 - Assessable personal contributi	ions			
	29/06/2022	24200/GRAFIO00001A	(Contributions) Gray, Fiona Jayne - Accumulation (Accumulation)	10,000.00
Sub-Total				10,000.00
Ignore Cents				0.00
Total				10,000.0
R - Assessable contributions (R1 pl Assessable employer contributions	•	26)		22,509.10
Assessable personal contributions				10,000.00
Sub-Total				32,509.10
Ignore Cents				0.10
Total				32,509.0
W - GROSS INCOME (Sum of labels	A to U)			
,	•			93,159.00
Sub-Total				93,159.0
Ignore Cents				0.0
				93,159.0

Tax Reconciliation Report

Tax Return Label	Date	Account Code	Account Name	Amoun
V - TOTAL ASSESSABLE INCOME (W	less Y)			
				93,159.0
Sub-Total				93,159.0
Ignore Cents				0.0
Total				93,159.0
H1 - Expenses - SMSF auditor fee				
	02/10/2021	30700	Auditor's Remuneration	550.0
Sub-Total				550.0
Ignore Cents				0.0
Total				550.0
I1 - Expenses - Investment expenses				
	31/12/2021	41930/AFGRM001_1/40 LBOTA	TA 1/40 Talbot Avenue, Balwyn VICTORIA 3103 (25% own)	82.0
	31/12/2021	LBOTA	TA 1/40 Talbot Avenue, Balwyn VICTORIA 3103 (25% own)	186.0
	31/12/2021	LBOTA	TA 1/40 Talbot Avenue, Balwyn VICTORIA 3103 (25% own)	99.0
	31/12/2021	LBOTA	TA 1/40 Talbot Avenue, Balwyn VICTORIA 3103 (25% own)	163.0
	31/12/2021	LBOTA	TA 1/40 Talbot Avenue, Balwyn VICTORIA 3103 (25% own)	189.0
	11/04/2022	LBOTA	TA 1/40 Talbot Avenue, Balwyn VICTORIA 3103 (25% own)	49.2
	11/04/2022	LBOTA	TA 1/40 Talbot Avenue, Balwyn VICTORIA 3103 (25% own)	20.5
	11/04/2022 11/04/2022	LBOTA	TA 1/40 Talbot Avenue, Balwyn VICTORIA 3103 (25% own) TA 1/40 Talbot Avenue, Balwyn VICTORIA	26.5 (38.75
	11/04/2022	LBOTA	3103 (25% own)	(50.76
Sub-Total				776.5
Ignore Cents				0.5
Total				776.0
J1 - Expenses - Management and adm	ninistration expens	ses		
	20/01/2022	30800	ASIC Fees	56.0
	28/03/2022	30100	Accountancy Fees	750.0
	31/03/2022	30400	ATO Supervisory Levy	259.0
Sub-Total				1,065.0
Ignore Cents				0.0
Total				1,065.0
N - TOTAL DEDUCTIONS				
Sub-Total				2,391.0 2,391.0
Ignore Cents				0.0
Total				2,391.0
O - TAXABLE INCOME OR LOSS				2,001.00
O TAXABLE INCOME ON LOGS				90,768.0
				•

Tax Reconciliation Report

Tax Return Label	Date	Account Code	Account Name	Amount \$
O - TAXABLE INCOME OR LOSS				
Sub-Total				90,768.00
Ignore Cents				0.00
Total				90,768.00
Z - TOTAL SMSF EXPENSES				
				2,391.00
Sub-Total				2,391.00
Ignore Cents				0.00
Total				2,391.00
A - Taxable income				00.700.00
Cub Tatal				90,768.00
Sub-Total				90,768.00
Ignore Cents				0.00
Total				90,768.00
T1 - Tax on taxable income				13,615.20
Sub-Total				13,615.20
Ignore Cents				0.00
Total				13,615.20
B - Gross Tax				10,010.20
D - 01033 Tax				13,615.20
Sub-Total				13,615.20
Ignore Cents				0.00
Total				13,615.20
T2 - SUBTOTAL				
				13,615.20
Sub-Total				13,615.20
Ignore Cents				0.00
Total				13,615.20
T3 - SUBTOTAL 2				13,615.20
Sub-Total				13,615.20
Ignore Cents				0.00
Total				13,615.20
	a tay affaat			10,010.20
E1 - Complying fund's franking credit	02/07/2021	23900/NAB.AX	National Australia Bank Limited	102.86
	29/09/2021	23900/CBA.AXW	Commonwealth Bank Of Australia.	8.57
	30/09/2021	23900/FMG.AX	Fortescue Metals Group Ltd	9.04
	30/09/2021	23900/CSL.AX	CSL Limited	3.4
	15/12/2021	23900/NAB.AX	National Australia Bank Limited	114.86

Tax Reconciliation Report

Tax Return Label	Date	Account Code	Account Name	Amount \$
E1 - Complying fund's franking credits	tax offset			·
	30/03/2022	23900/CBA.AXW	Commonwealth Bank Of Australia.	7.50
	30/03/2022	23900/FMG.AX	Fortescue Metals Group Ltd	703.97
	01/06/2022	23900/BHP.AX	BHP Group Limited	2,002.42
Sub-Total				3,728.38
Ignore Cents				0.00
Total				3,728.38
E - Refundable tax offsets				
				3,728.38
Sub-Total				3,728.38
Ignore Cents				0.00
Total				3,728.38
T5 - TAX PAYABLE				0.000.00
Cub Total				9,886.82
Sub-Total				9,886.82
Ignore Cents				0.00
Total				9,886.82
K - PAYG instalments raised	00/00/0004	05000	T D 11/D (111	0.000.00
	29/09/2021	85000	Income Tax Payable/Refundable	2,628.00
	21/02/2022	85000	Income Tax Payable/Refundable	2,628.00
Sub-Total	02/04/2022	85000	Income Tax Payable/Refundable	2,628.00
				7,884.00
Ignore Cents				7.004.00
Total				7,884.00
L - Supervisory levy				259.00
Sub-Total				259.00
Ignore Cents				0.00
Total				259.00
S - AMOUNT DUE OR REFUNDABLE				
				2,261.82
Sub-Total				2,261.82
Ignore Cents				0.00
Total				2,261.82



Agent SUPERHELP AUSTRALIA PTY LTD Client A&F GRAY SUPERANNUATION

FUND

ABN 43 302 106 959 **TFN** 836 675 671

Income tax 551

Date generated14 June 2023Overdue\$0.00Not yet due\$0.00Balance\$0.00

Transactions

6 results found - from 14 June 2021 to 14 June 2023 sorted by processed date ordered newest to oldest

Processed date	Effective date	Description	Debit (DR)	Credit (CR)	Balance
28 Mar 2022	31 Mar 2022	EFT refund for Income Tax for the period from 01 Jul 20 to 30 Jun 21	\$348.63		\$0.00
28 Mar 2022	28 Mar 2022	Tax return Self Man Superfund - Income Tax for the period from 01 Jul 20 to 30 Jun 21		\$348.63	\$348.63 CR
20 Jul 2021	1 Jul 2021	General interest charge			\$0.00
20 Jul 2021	31 May 2021	Payment received		\$4,500.00	\$0.00
5 Jul 2021	2 Jul 2021	Payment received		\$1,825.60	\$4,500.00 DR
1 Jul 2021	15 Jun 2021	Tax return Self Man Superfund - Income Tax for the period from 01 Jul 19 to 30 Jun 20	\$6,325.60		\$6,325.60 DR

1 of 1 14/06/2023, 11:53 am

86000 - PAYG Payable

2022 Financial Year

Preparer Shelley Lia	an	Reviewer Steven Lee	Statu	s Ready for Revie	ew.
Account Code	Description		CY Balance	LY Balance	Change
86000	PAYG Payable			(\$1,120.00)	100%
		TOTAL	CY Balance	LY Balance	
				(\$1,120.00)	

Supporting Documents

- O PAYG Instalments report 2022.pdf
- ATO_Integrated.pdf

Standard Checklist

☐ Attach copy of PAYG Payment Summary

☐ Confirm Transactions in ATO Portal



Agent SUPERHELP AUSTRALIA PTY LTD Client A&F GRAY SUPERANNUATION

FUND

ABN 43 302 106 959 **TFN** 836 675 671

Activity statement 001

Date generated 14 June 2023

 Overdue
 \$0.00

 Not yet due
 \$0.00

 Balance
 \$0.00

Transactions

23 results found - from 14 June 2021 to 14 June 2023 sorted by processed date ordered newest to oldest

Processed date	Effective date	Description	Debit (DR)	Credit (CR)	Balance
31 Mar 2023	28 Apr 2023	Original Activity Statement for the period ending 31 Mar 23 - PAYG Instalments	\$987.00		\$0.00
27 Mar 2023	24 Mar 2023	Payment received		\$987.00	\$987.00 CR
6 Mar 2023	6 Mar 2023	General interest charge			\$0.00
5 Mar 2023	28 Feb 2023	Original Activity Statement for the period ending 31 Dec 22 - PAYG Instalments	\$987.00		\$0.00
2 Mar 2023	1 Mar 2023	Payment received		\$987.00	\$987.00 CR
22 Nov 2022	22 Nov 2022	General interest charge			\$0.00
22 Nov 2022	21 Nov 2022	Payment received		\$987.00	\$0.00
1 Nov 2022	1 Nov 2022	General interest charge			\$987.00 DR
30 Oct 2022	28 Oct 2022	Original Activity Statement for the period ending 30 Sep 22 - PAYG Instalments	\$987.00		\$987.00 DR

1 of 2 14/06/2023, 11:54 am

Processed date	Effective date	Description	Debit (DR)	Credit (CR)	Balance
31 Jul 2022	28 Jul 2022	Original Activity Statement for the period ending 30 Jun 22		\$0.00	\$0.00
1 May 2022	1 May 2022	General interest charge			\$0.00
1 May 2022	28 Apr 2022	Original Activity Statement for the period ending 31 Mar 22 - PAYG Instalments	\$2,628.00		\$0.00
5 Apr 2022	4 Apr 2022	Payment received		\$2,628.00	\$2,628.00 CR
7 Mar 2022	7 Mar 2022	General interest charge			\$0.00
7 Mar 2022	28 Feb 2022	Original Activity Statement for the period ending 31 Dec 21 - PAYG Instalments	\$2,628.00		\$0.00
22 Feb 2022	21 Feb 2022	Payment received		\$2,628.00	\$2,628.00 CR
31 Oct 2021	31 Oct 2021	General interest charge			\$0.00
31 Oct 2021	28 Oct 2021	Original Activity Statement for the period ending 30 Sep 21 - PAYG Instalments	\$2,628.00		\$0.00
1 Oct 2021	30 Sep 2021	Payment received		\$2,628.00	\$2,628.00 CR
2 Aug 2021	2 Aug 2021	General interest charge			\$0.00
1 Aug 2021	28 Jul 2021	Original Activity Statement for the period ending 30 Jun 21 - PAYG Instalments	\$1,120.00		\$0.00
29 Jul 2021	28 Jul 2021	Payment received		\$1,120.00	\$1,120.00 CR
20 Jul 2021	31 May 2021	Transfer out of payment received on 31 May 21	\$4,500.00		\$0.00

2 of 2



PAYG Instalments report 2022

 Tax Agent
 72357001

 Last Updated
 10/06/2023

TFN	Client Name	Quarter 1 (\$)	Quarter 2 (\$)	Quarter 3 (\$)	Quarter 4 (\$)	Total Instalment (\$)
836675671	. A&F GRAY SUPERANNUATION FUND	2,628.00	2,628.00	2,628.00	0.00	7,884.00

Total No of Clients: 1

1 of 1 14/06/2023, 11:54 am

88000 - Sundry Creditors

2022 Financial Year

Preparer Shelley Lia	an	Reviewer Steven Lee	Status	Ready for Revie	•W
Account Code	Description		CY Balance	LY Balance	Change
88000	Sundry Creditors			(\$364.00)	100%
		TOTAL	CY Balance	LY Balance	
				(\$364.00)	

Supporting Documents

O General Ledger Report

Standard Checklist

☐ Attach all source documentation and confirmations of Liability

General Ledger

As at 30 June 2022

Transaction Date	Description	Units	Debit	Credit	Balance \$
Sundry Credito	rs (88000)				
Sundry Credit	ors (88000 <u>)</u>				
01/07/2021	Opening Balance				364.00 CR
30/06/2022			364.00		0.00 DR
			364.00		0.00 DR

Total Debits: 364.00
Total Credits: 0.00

89000 - Deferred Tax Liability/Asset

2022 Financial Year

Preparer Shelley Li	ian Reviewer Steven Lee	Status	Ready for Revie	ew
Account Code	Description	CY Balance	LY Balance	Change
89000	Deferred Tax Liability/Asset	(\$28.30)	(\$7,048.62)	(99.6)%
	TOTAL	CY Balance	LY Balance	-
		(\$28.30)	(\$7,048.62)	

Supporting Documents

O Deferred Tax Reconciliation Report Report

Standard Checklist

- ☐ Attach all source documentation and confirmations of Liability
- \square Attach copy of Deferred Tax Reconciliation Report

Deferred Tax Reconciliation

Investment Code	Investment Name	Revaluation/Tax Deferred	Permanent Difference (Non- Assessable)	Temporary Difference (Assessable)	Temporary Difference (Accumulation Portion)
evaluations					
CSL.AX	CSL Limited	(806.50)	(268.83)	(537.67)	(537.67)
BHP.AX	BHP Group Limited	(4,246.20)	(1,415.40)	(2,830.80)	(2,830.80)
SP1.AX	Southern Cross Payments Ltd	503.49	167.83	335.66	335.66
FMG.AX	Fortescue Metals Group Ltd	(6,121.81)	(2,040.60)	(4,081.21)	(4,081.21)
WDS.AX	Woodside Energy Group Ltd	326.56	108.85	217.71	217.71
AFGRM001_1/40TALBC	TA 1/40 Talbot Avenue, Balwyn VICTORIA 3103 (25% own)	(64,166.30)	(21,388.77)	(42,777.53)	(42,777.53)
AGL.AX	AGL Energy Limited.	4,437.92	1,479.31	2,958.61	2,958.61
NAB.AX	National Australia Bank Limited	468.00	156.00	312.00	312.00
ISX.AX	Isignthis Ltd	(503.49)	(167.83)	(335.66)	(335.66)
CBA.AXW	Commonwealth Bank Of Australia.	(94.90)	(31.63)	(63.27)	(63.27)
		(70,203.23)	(23,401.07)	(46,802.16)	(46,802.16)
otal		(70,203.23)	(23,401.07)	(46,802.16)	(46,802.16)

Deferred Tax Liability (Asset) Summary

Opening Balance	7,048.62
Current Year Transactions	(7,020.32)
Total Capital Losses	0.00
Total Tax Losses	0.00
Deferred Tax WriteBacks/Adjustment	0.00
Capital Loss carried forward recouped	0.00
Tax Loss carried forward recouped	0.00
Closing Balance	28.30

A - Financial Statements

2022 Financial Year

Preparer Shelley Lian Reviewer Steven Lee Status Ready for Review

Supporting Documents

No supporting documents

Standard Checklist

- ☐ Attach copy of Financial Statements
- ☐ Attach copy of SMSF Annual Return

B - Permanent Documents

2022 Financial Year

Preparer Shelley Lian Reviewer Steven Lee Status Ready for Review

Supporting Documents

- Fund Summary Report (Report)
- o Canterbury Links Company Statement Nov 2021.pdf

Stand	lard	Cha	ckl	liet
SIALIO	121101	uane	CIKI	

☐ Attach latest copy of ASIC annual company statement (if corporate trustee)	
☐ Ensure latest copies of ATO Trustee Declarations and ATO confirmation that the fund is a regulated fund is attached	
☐ Ensure latest copies of trustee consents, member consents and registers are attached	
☐ Ensure latest copy of trust deed (including amendments) are attached	
☐ Use <u>Australian Business Register</u> to ensure details are correct	
Use Super Fund Lookup to check the eligibility to receive rollovers and contributions	

A & F GRAY SUPERANNUATION FUND Fund Summary Report

As at 30 June 2022

Fund Details

Date Formed: 25/11/2005 Period: 01/07/2021 - 30/06/2022

Tax File Number: Provided Fund Type: SMSF
ABN: 43302106959 GST Registered: No

Postal Address: Physical Address:

PO Box 724 3/30 Dellas Ave

Templestowe, Victoria 3106 Templestowe, Victoria 3106

Members

Number of Members: 2

Name	Age	Member Accounts	Pension Accounts	Tax File Number	Beneficiary Details
Gray, Fiona Jayne	56	1	0	Provided	Not Provided
Gray, Andrew Mark	58	1	0	Provided	Not Provided

Fund Relationships

Relationship Type	Contact
Accountant	Superhelp Australia Pty Ltd
Auditor	Super Audits Pty Ltd
Fund Contact	Gray, Andrew Mark
Tax Agent	Superhelp Australia Pty Ltd
	Canterbury Links Pty Ltd
Trustee	Gray, Andrew Mark
	Gray, Fiona Jayne

Forms Manager

Company Officeholders

Company: CANTERBURY LINKS PTY. LTD. ACN 117 271 404

Company details

Date company registered 23-11-2005 Company next review 23-11-2021

date

Company type

Australian Proprietary Company

Company status

Registered

Home unit company Superannuation trustee No

company

Yes

Non profit company

No

Registered office

UNIT 3, 30 DELLAS AVENUE, TEMPLESTOWE VIC 3106

Principal place of business

UNIT 3, 30 DELLAS AVENUE, TEMPLESTOWE VIC 3106

Officeholders

GRAY, ANDREW MARK

Born 14-12-1963 at BOX HILL VIC

UNIT 3, 30 DELLAS AVENUE, TEMPLESTOWE VIC 3106

Office(s) held: Director, appointed 23-11-2005

Secretary, appointed 23-11-2005

GRAY, FIONA JAYNE

Born 05-10-1965 at BRIDGE OF ALLAN UNITED KINGDOM UNIT 3, 30 DELLAS AVENUE, TEMPLESTOWE VIC 3106

Office(s) held: Director, appointed 23-11-2005

Company share structure

Share Share description Number issued Total amount paid Total amount unpaid

class

ORD ORDINARY 4 4.00 0.00

Members

GRAY, ANDREW MARK UNIT 3, 30 DELLAS AVENUE, TEMPLESTOWE VIC 3106

Share class Total number held Fully paid Beneficially held ORD 2 Yes Yes

GRAY, FIONA JAYNE UNIT 3, 30 DELLAS AVENUE, TEMPLESTOWE VIC 3106

Total number held Fully paid Beneficially held Share class ORD 2 Yes Yes

1 of 2 17/11/2021, 9:21 pm

Document history

These are the documents most recently received by ASIC from this organisation.

Received	Number	FormDescription	Status
21-03-2020	7EAU97385	484 CHANGE TO COMPANY DETAILS	Processed and imaged
		484 CHANGE TO COMPANY DETAILS	Processed and imaged
23-11-2005	1E1579449	201 APPLICATION FOR INCORPORATION (DIVN 1)	Processed and imaged

<u>ASIC Home | Privacy Statement | Conditions of use | Feedback</u> Copyright 2003 Australian Securities & Investments Commission.

2 of 2

C - Other Documents

2022 Financial Year

Preparer Shelley Lian	Reviewer Steven Lee	Status Ready for Review				
Supporting Documents						
8.1 A F Gray Super Fund Investment Strategy 2022.pdf						
Standard Checklist						
☐ Attach copy of any SOAs issue	d during the Financial Year					
Attach copy of Investment Strategy						
Attach signed Engagement Letter						
Attach signed Trustee Representation Letter						
Attach Trustee Minutes prepared during the year						

Canterbury Links Pty Ltd

A & F Gray Superannuation Fund

Investment Strategy

The Trustees have determined that for the time being, the Fund's Investment Strategy will be:

- To generate a Real Return of 5% greater than movements in the CPI over a 5 year period.

The Trustees have considered their training and experience in Listed Securities – Technical and Fundamental Analysis, and Real Estate when formulating the Fund's Investment Strategies.

The Trustees have considered that there is no short term requirement to pay benefits to members.

Investment composition of Fund's Assets:

- Cash	0%	to	100%
- Fixed Interest Deposits	0%	to	80%
- Listed Australian Securities	0%	to	95%
- Real Residential Property	0%	to	95%
- Real Commercial Property	0%	to	90%

Transactions involving prohibited investments, acquisitions or borrowings will not be conducted.

This Investment Strategy will be reviewed on an annual basis

The Trustees have considered the death and disability insurance needs for each member. Andrew Gray has sufficient cover in a separate superannuation fund. Fiona Gray does not require death and disability insurance cover.

Approved by the Fund Trustees: Canterbury Links Pty Ltd

A M Grav

F J Grav

Dated: 30 May 2022

D - Pension Documentation

2022	Fina	ncial	l Year	
4 044	ГШа	IIIGIA	ııtaı	

Preparer Shelley Lian	Reviewer Steven Lee	Status Ready for Review				
Supporting Documents Transfer Balance Account Summary Report						
Standard Checklist						
☐ Attach Actuarial Certificate						
☐ Attach documentation supporting any pensions commenced during the financial year						
☐ Attach documentation supporting any pensions commuted during the financial year ☐ Ensure correct Transfer Balance Account Reports have been lodged with the ATO						

Transfer Balance Account Summary

For The Period 01 July 2021 - 30 June 2022

			Lodgment		Event				
Member	Pension Type	Date	Date	Transaction Type	Туре	Debit	Credit	Balance	Cap Limit Remaining Cap

Andrew Mark Gray

Fiona Jayne Gray

E - Estate Planning

2022 Financial Year

Preparer Shelley Lian	Reviewer Steven Lee	Status Ready for Review			
Supporting Documents					
No supporting documents					
Standard Checklist					
Attach Death Benefit Nominations (if applicable)					
Attach Life Insurance Policies (if applicable)					
Attach Reversionary Pension documentation (if applicable)					
Attach SMSF Will (if applicable)					
Review current Estate planning to ensure it matches wishes of members					