

# D Y HOLDINGS PTY LTD SUPERANNUATION FUND Reports Index

| Statement of Financial Position   |
|-----------------------------------|
| Operating Statement               |
| Notes to the Financial Statements |
| Trustees Declaration              |
| Statement of Taxable Income       |
| Trustee Minute / Resolution       |
| Members Statement                 |
| Members Summary                   |
| SMSF Audit Report                 |
| Investment Summary                |
| Investment Income                 |
| Compilation Report                |
| Projected Pension Calculation     |
|                                   |
|                                   |

### D Y HOLDINGS PTY LTD SUPERANNUATION FUND

### **Statement of Financial Position**

|   | Note | 2023         | 2022       |
|---|------|--------------|------------|
| A   |      | \$           | \$         |
| Assets  |      |              |            |
| Investments   |      |              |            |
| Shares in Listed Companies (Australian)                             | 2    | 522,433.52   | 473,211.82 |
| Units in Listed Unit Trusts (Australian)                            | 3    | 326,600.28   | 310,880.21 |
| Total Investments   | -    | 849,033.80   | 784,092.03 |
| Other Assets  |      |              |            |
| Asgard eCash Account 0933   |      | 3,652.77     | 2,365.93   |
| Macquarie Bank Account 2825   |      | 28,560.07    | 16,167.57  |
| Distributions Receivable  |      | 5,406.30     | 8,842.08   |
| Macquarie Term Deposit 9289   |      | 150,000.00   | 0.00       |
| Macquarie Term Deposit 8417   |      | 300,000.00   | 0.00       |
| Macquarie Term Deposit 1999   |      | 105,000.00   | 0.00       |
| Income Tax Refundable   |      | 10,360.92    | 21,260.90  |
| Total Other Assets  | -    | 602,980.06   | 48,636.48  |
| Total Assets  | -    | 1,452,013.86 | 832,728.51 |
| Net assets available to pay benefits                                | -    | 1,452,013.86 | 832,728.51 |
| Represented by:   |      |              |            |
| Liability for accrued benefits allocated to members' accounts       | 5, 6 |              |            |
| Stretton, Deryck Frederick - Pension (Account Based Pension 1)      |      | 437,578.51   | 415,665.14 |
| Stretton, Deryck Frederick - Pension (Account Based Pension 2)      |      | 224,448.27   | 0.00       |
| Stretton, Deryck Frederick - Pension (Account Based Pension 3)      |      | 53,004.41    | 0.00       |
| Stretton, Yolande - Pension (Account Based Pension 1)               |      | 344,659.31   | 312,806.77 |
| Stretton, Yolande - Pension (Account Based Pension 2)               |      | 114,870.68   | 104,256.60 |
| Stretton, Yolande - Pension (Account Based Pension 3)               |      | 226,328.57   | 0.00       |
| Stretton, Yolande - Pension (Account Based Pension 4)               |      | 51,124.11    | 0.00       |
| Total Liability for accrued benefits allocated to members' accounts | -    | 1,452,013.86 | 832,728.51 |

### **DY HOLDINGS PTY LTD SUPERANNUATION FUND**

### **Operating Statement**

For the year ended 30 June 2023

|  | Note | 2023         | 2022         |
|--|------|--------------|--------------|
|  |      | \$           | \$           |
| Income   |      |              |              |
| Investment Income  |      |              |              |
| Trust Distributions  | 9    | 10,405.94    | 11,936.42    |
| Dividends Received   | 8    | 26,154.66    | 51,287.86    |
| Interest Received  |      | 1,202.99     | 27.27        |
| Other Investment Income                                      |      | 0.00         | 0.02         |
| Investment Gains   |      |              |              |
| Changes in Market Values                                     | 10   | 64,820.50    | (119,900.57) |
| Contribution Income  |      |              |              |
| Personal Non Concessional                                    |      | 105,519.73   | 0.00         |
| Other Contributions  | _    | 450,403.00   | 0.00         |
| Total Income   |      | 658,506.82   | (56,649.00)  |
| Expenses   |      |              |              |
| Accountancy Fees   |      | 2,970.00     | 2,750.00     |
| Administration Costs   |      | 869.39       | 1,339.06     |
| ATO Supervisory Levy   |      | 259.00       | 259.00       |
| Auditor's Remuneration                                       |      | 484.00       | 440.00       |
| Bank Charges   |      | 0.00         | 22.73        |
|  | •    | 4,582.39     | 4,810.79     |
| Member Payments  |      |              |              |
| Pensions Paid  |      | 45,000.00    | 45,000.00    |
| Total Expenses   |      | 49,582.39    | 49,810.79    |
| Benefits accrued as a result of operations before income tax |      | 608,924.43   | (106,459.79) |
| Income Tax Expense   | 11   | (10,360.92)  | (21,259.96)  |
| Benefits accrued as a result of operations                   | -    | 619,285.35   | (85,199.83)  |
|  |      | <del>-</del> |              |

#### D Y HOLDINGS PTY LTD SUPERANNUATION FUND

### Notes to the Financial Statements

For the year ended 30 June 2023

### Note 1: Summary of Significant Accounting Policies

The trustees have prepared the financial statements on the basis that the Superannuation Fund is not a reporting entity because it is not publicly accountable and is not required by law or governing document to prepare financial statements that comply with Australian Accounting Standards. The financial statements are therefore special purpose financial statements that have been prepared in order to meet the requirements of the Superannuation Industry (Supervision) Act 1993 and associated Regulations, the trust deed of the Fund and the needs of members.

The financial statements have been prepared on a cash basis and are based on historical costs, except for investments which have been measured at market value.

The following significant accounting policies, which are consistent with the policies applied in the previous period unless otherwise stated, have been adopted in the preparation of the financial statements.

The financial statements were authorised for issue by the Trustee(s).

#### a. Measurement of Investments

The Fund initially recognises:

- (i) an investment when it controls the future economic benefits expected to flow from the asset. For financial assets, the trade date is considered to be the date on which control of the future economic benefits attributable to the asset passes to the Fund; and
- (ii) a financial liability on the date it becomes a party to the contractual provisions of the instrument.

Investments of the Fund have been measured at market value, which refers to the amount that a willing buyer could reasonably be expected to pay to acquire an asset from a willing seller if the following assumptions were made:

- that the buyer and the seller deal with each other at arm's length in relation to the sale;
- that the sale occurred after proper marketing of the asset; and
- that the buyer and the seller acted knowledgeably and prudentially in relation to the sale.

Market value has been determined as follows:

- (i) shares and other securities listed on the Australian Securities Exchange by reference to the relevant market quotations at the end of the reporting period;
- (ii) units in managed funds by reference to the unit redemption price at the end of the reporting period;
- (iii) fixed-interest securities by reference to the redemption price at the end of the reporting period;
- (iv) unlisted investments are stated at trustees' assessment based on estimated market value at balance date or where necessary, an external valuer's opinion; and
- (v) investment properties at the trustees' assessment of the market value or where necessary a qualified independent valuer's opinion at the end of reporting period.

#### b. Cash and Cash Equivalents

Cash and cash equivalents include cash on hand and at call, deposits with banks and short-term, highly liquid investments that are readily convertible to cash and subject to an insignificant risk of change in value.

### c. Revenue

### Interest revenue

Interest revenue is recognised in respect of fixed-interest securities, and cash and cash equivalent balances. Interest revenue is recognised upon receipt.

#### Dividend revenue

#### D Y HOLDINGS PTY LTD SUPERANNUATION FUND

### **Notes to the Financial Statements**

For the year ended 30 June 2023

Dividend revenue is recognised when the dividend has been paid or, in the case of dividend reinvestment schemes, when the dividend is credited to the benefit of the fund.

#### Rental revenue

Upon entering into each contract as a lessor, the Fund assesses if the lease is a finance or operating lease. All leases have been assessed as operating leases. Rental revenue arising from operating leases on investment properties is recognised on straight-line basis over the term of the specific lease.

#### Distribution revenue

Distributions from unit trusts and managed funds are recognised as at the date the unit value is quoted ex-distribution and if not received at the end of the reporting period, are reflected in the statement of financial position as a receivable at market value.

### Remeasurement changes in market values

Remeasurement changes in the market values of assets are recognised as income and determined as the difference between the market value at year-end or consideration received (if sold during the year) and the market value as at the prior year-end or cost (if acquired during the period).

#### **Contributions**

Contributions and transfers in are recognised when the control and the benefits from the revenue have been attained and are recorded by the Fund, gross of any taxes, in the period to which they relate.

### d. Liability for Accrued Benefits

The liability for accrued benefits represents the Fund's present obligation to pay benefits to members and beneficiaries, and has been calculated as the difference between the carrying amount of the assets and the carrying amount of the other payables and income tax liabilities as at the end of the reporting period.

### e. Trade and Other Payables

Financial liabilities, such as trade creditors and other payables, are measured at the gross value of the outstanding balance at the end of the reporting period. The trustees have determined that the gross value of the Fund's financial liabilities is equivalent to the market value. Any remeasurement changes in the gross value of non-current financial liabilities (including liabilities for members' accrued benefits) are recognised in the operating statement in the periods in which they occur.

### f. Critical Accounting Estimates and Judgements

The preparation of financial statements requires the trustees to make judgements, estimates and assumptions that affect the application of accounting policies and the reported amounts of assets and liabilities, income and expenses. Actual results may differ from these estimates.

Estimates and underlying assumptions are reviewed on an ongoing basis. Revisions to accounting estimates are recognised in the period in which the estimate is revised and in any future period affected.

### Note 2: Shares in Listed Companies (Australian)

| Total 21 Charles III 210104 Companies (Flacinamian) | <b>2023</b><br>\$ | 2022<br>\$ |
|---|-------------------|------------|
| AGL Energy Limited                                  | 6,172.51          | 4,710.75   |
| AMP Limited   | 6,796.95          | 5,744.33   |
| Australia And New Zealand Banking Group Limited     | 76,986.37         | 71,531.41  |
| BHP Group Limited                                   | 10,977.56         | 10,065.00  |
| Commonwealth Bank Of Australia.                     | 96,058.66         | 86,584.04  |

For the year ended 30 June 2023

| Macquarie Group Limited                          | 120,248.74 | 111,373.27 |
|--|------------|------------|
| National Australia Bank Limited                  | 61,784.91  | 64,174.77  |
| Newcrest Mining Limited                          | 9,960.34   | 7,875.53   |
| Origin Energy Limited - Ordinary Fully Paid      | 11,303.04  | 7,701.12   |
| Washington H Soul Pattinson & Company Limited    | 47,860.68  | 35,451.24  |
| Westpac Banking Corporation                      | 62,953.00  | 57,525.00  |
| Woodside Energy Group Ltd                        | 11,330.76  | 10,475.36  |
|  | 522,433.52 | 473,211.82 |
| Note 3: Units in Listed Unit Trusts (Australian) | 2023<br>\$ | 2022       |
| Amp Cp Cp Bnd Cl A                               | 18,610.00  | 18,472.44  |
| PIMCO WS Pls Diversified Fix Int Fd              | 35,204.58  | 35,462.36  |
| Macq Ws PI Income Opportunities                  | 36,664.01  | 35,984.09  |
| Perpetual W/S Plus Div Inc Fd                    | 40,359.86  | 38,920.43  |
| Fidelity Global Equity Fund                      | 42,322.51  | 34,001.20  |
| Fidelity China Fund                              | 6,833.60   | 7,558.21   |
| Fidelity India Fund                              | 15,978.27  | 15,643.62  |
| Platinum - European Fund                         | 10,652.02  | 10,106.36  |
| Platinum - Japan Fund                            | 8,466.30   | 7,981.03   |
| Platinum Asia Fund                               | 14,307.16  | 14,808.32  |
| Schroder Fix Inc Ws                              | 13,454.44  | 13,731.30  |
| Stockland  | 12,513.15  | 11,209.05  |
| Spdr S&p/Asx 200 Listed Property Fund            | 10,385.10  | 10,424.70  |
| Vanguard Aus Prop Security Index                 | 11,337.04  | 11,248.57  |
| Vanguard Australian Shares High Yield Etf        | 35,843.90  | 33,231.00  |
| Zurich Gbl Them Sh F                             | 13,668.34  | 12,097.53  |
|  | 326,600.28 | 310,880.21 |
| Note 4: Banks and Term Deposits                  |            |            |
|  | 2023<br>\$ | 2022<br>\$ |
| Banks  | Ÿ          | Þ          |
| Asgard eCash Account 0933                        | 3,652.77   | 2,365.93   |

For the year ended 30 June 2023

| Macquarie Bank Account 2825                         | 28,560.07    | 16,167.57   |
|---|--------------|-------------|
|   | 32,212.84    | 18,533.50   |
| Term Deposits                                       | 2023<br>\$   | 2022<br>\$  |
| Macquarie Term Deposit 1999                         | 105,000.00   | 0.00        |
| Macquarie Term Deposit 8417                         | 300,000.00   | 0.00        |
| Macquarie Term Deposit 9289                         | 150,000.00   | 0.00        |
|   | 555,000.00   | 0.00        |
| Note 5: Liability for Accrued Benefits              | 2023<br>\$   | 2022<br>\$  |
| Liability for accrued benefits at beginning of year | 832,728.51   | 917,928.34  |
| Benefits accrued as a result of operations          | 619,285.35   | (85,198.89) |
| Current year member movements                       | 0.00         | (0.94)      |
| Liability for accrued benefits at end of year       | 1,452,013.86 | 832,728.51  |

### **Note 6: Vested Benefits**

Vested benefits are benefits that are not conditional upon continued membership of the fund (or any factor other than resignation from the plan) and include benefits which members were entitled to receive had they terminated their fund membership as at the end of the reporting period.

|                 | 2023<br>\$_  | 2022       |
|-----------------|--------------|------------|
| Vested Benefits | 1,452,013.86 | 832,728.51 |

### **Note 7: Guaranteed Benefits**

No guarantees have been made in respect of any part of the liability for accrued benefits.

### Note 8: Dividends

|   | <b>2023</b><br>\$ | 2022<br>\$ |
|---|-------------------|------------|
| AGL Energy Limited                              | 102.78            | 285.50     |
| AMP Limited                                     | 150.38            | 0.00       |
| Australia And New Zealand Banking Group Limited | 5,630.32          | 4,610.74   |
| BHP Group Limited                               | 955.38            | 2,479.63   |

For the year ended 30 June 2023

| Commonwealth Bank Of Australia.               | 4,023.60   | 27,590.58  |
|---|------------|------------|
| Macquarie Group Limited                       | 4,400.50   | 4,109.39   |
| Milton Corporation Limited                    | 0.00       | 3,638.25   |
| National Australia Bank Limited               | 3,537.93   | 2,975.61   |
| Newcrest Mining Limited                       | 306.56     | 247.46     |
| Origin Energy Limited - Ordinary Fully Paid   | 443.52     | 268.80     |
| Washington H Soul Pattinson & Company Limited | 1,415.64   | 978.90     |
| Westpac Banking Corporation                   | 3,953.00   | 3,569.50   |
| Woodside Energy Group Ltd                     | 1,235.05   | 0.00       |
| Woodside Petroleum Ltd                        | 0.00       | 533.50     |
|   | 26,154.66  | 51,287.86  |
| Note 9: Trust Distributions                   | 2023<br>\$ | 2022<br>\$ |
| District Francis Francis                      | ·          | ·          |
| Platinum - European Fund                      | 146.93     | 1,286.01   |
| Platinum - Japan Fund                         | 311.47     | 823.00     |
| Fidelity China Fund                           | 441.63     | 494.00     |
| Macq Ws PI Income Opportunities               | 1,059.12   | 392.00     |
| Vanguard Aus Prop Security Index              | 522.90     | 803.72     |
| Platinum Asia Fund                            | 160.31     | 794.00     |
| Amp Cp Cp Bnd Cl A                            | 529.47     | 524.74     |
| Fidelity Global Equity Fund                   | 172.61     | 133.00     |
| Spdr S&p/Asx 200 Listed Property Fund         | 771.67     | 804.48     |
| Stockland                                     | 813.51     | 825.93     |
| Vanguard Australian Shares High Yield Etf     | 1,807.36   | 1,355.26   |
| PIMCO WS Pls Diversified Fix Int Fd           | 496.87     | 222.20     |
| Fidelity India Fund                           | 931.32     | 2,229.00   |
| Zurich Gbl Them Sh F                          | 64.89      | 680.00     |
| Perpetual W/S Plus Div Inc Fd                 | 1,724.01   | 301.89     |
| Schroder Fix Inc Ws                           | 451.87     | 267.19     |
|   | 10,405.94  | 11,936.42  |

### Note 10: Changes in Market Values

| Unrealised Movemer | its in Market Value |
|--------------------|---------------------|
|--------------------|---------------------|

2023 \$ 2022

For the year ended 30 June 2023

| Shares in Listed Companies (Australian)            | 1 /61 76   | 28.55       |
|--|------------|-------------|
| AGL Energy Limited                                 | 1,461.76   |             |
| AMP Limited  | 1,052.62   | (1,022.55)  |
| Australia And New Zealand Banking Group<br>Limited | 5,454.96   | (19,871.64) |
| BHP Group Limited                                  | 912.56     | (1,786.08)  |
| Commonwealth Bank Of Australia.                    | 9,474.62   | (32,745.01) |
| Macquarie Group Limited                            | 8,875.47   | 5,470.16    |
| Milton Corporation Limited                         | 0.00       | (17,068.44) |
| National Australia Bank Limited                    | (2,389.86) | 2,741.31    |
| Newcrest Mining Limited                            | 2,084.81   | (1,655.03)  |
| Origin Energy Limited - Ordinary Fully Paid        | 3,601.92   | 1,639.68    |
| Washington H Soul Pattinson & Company Limited      | 12,409.44  | 1,584.18    |
| Westpac Banking Corporation                        | 5,428.00   | (18,614.50) |
| Woodside Energy Group Ltd                          | 855.40     | (3,868.78)  |
| Woodside Petroleum Ltd                             | 0.00       | 6,704.85    |
|  | 49,221.70  | (78,463.30) |
| Units in Listed Unit Trusts (Australian)           |            |             |
| Amp Cp Cp Bnd Cl A                                 | 137.56     | (390.93)    |
| Fidelity China Fund                                | (724.61)   | (608.05)    |
| Fidelity Global Equity Fund                        | 8,321.31   | (5,528.21)  |
| Fidelity India Fund                                | 334.65     | (689.23)    |
| Macq Ws PI Income Opportunities                    | 679.92     | (2,687.88)  |
| PIMCO WS Pls Diversified Fix Int Fd                | (257.78)   | (4,463.99)  |
| Perpetual W/S Plus Div Inc Fd                      | 1,439.43   | (1,763.30)  |
| Platinum - European Fund                           | 545.66     | (2,133.71)  |
| Platinum - Japan Fund                              | 485.27     | (826.06)    |
| Platinum Asia Fund                                 | (501.16)   | (5,927.40)  |
| Schroder Fix Inc Ws                                | (276.86)   | (2,174.54)  |
| Spdr S&p/Asx 200 Listed Property Fund              | (39.60)    | (2,316.60)  |
| Stockland  | 1,304.10   | (3,260.25)  |
| Vanguard Aus Prop Security Index                   | 88.47      | (2,321.01)  |
| Vanguard Australian Shares High Yield Etf          | 2,491.63   | (911.11)    |
| Zurich Gbl Them Sh F                               | 1,570.81   | (1,200.44)  |
|  |            |             |

For the year ended 30 June 2023

|   | 15,598.80                 | (37,202.71)  |
|---|---------------------------|--------------|
| Total Unrealised Movement   | 64,820.50                 | (115,666.01) |
| Realised Movements in Market Value                                      | 2023<br>\$                | 2022         |
| Shares in Listed Companies (Australian) Commonwealth Bank Of Australia. | 0.00                      | (3,563.49)   |
|   | 0.00                      | (3,563.49)   |
| Units in Listed Unit Trusts (Australian)<br>Amp Cp Cp Bnd Cl A          | 0.00                      | (671.07)     |
| Total Realised Movement   | 0.00                      | (4,234.56)   |
| Changes in Market Values  | 64,820.50                 | (119,900.57) |
| Note 11: Income Tax Expense  The components of tax expense comprise     | 2023<br>\$                | 2022<br>\$   |
| Current Tax   | (10,360.92)               | (21,260.90)  |
| Prior Year Over/Under Provision for Income Tax                          | 0.00                      | 0.94         |
| Income Tax Expense  | (10,360.92)               | (21,259.96)  |
| The prima facie tax on benefits accrued before income tax is reconciled | d to the income tax as fo | ollows:      |
| Prima facie tax payable on benefits accrued before income tax at 15%    | 91,338.66                 | (15,968.97)  |
| Less:<br>Tax effect of:   |                           |              |
| Non Taxable Contributions   | 83,388.41                 | 0.00         |
| Increase in MV of Investments   | 9,723.08                  | 0.00         |
| Exempt Pension Income   | 6,649.20                  | 11,661.00    |
| Realised Accounting Capital Gains                                       | 0.00                      | (635.18)     |
| Accounting Trust Distributions  | 1,560.89                  | 1,790.46     |

For the year ended 30 June 2023

| Add:<br>Tax effect of:        |             |             |
|-------------------------------|-------------|-------------|
| Decrease in MV of Investments | 0.00        | 17,349.90   |
| SMSF Non-Deductible Expenses  | 687.30      | 721.50      |
| Pension Payments              | 6,750.00    | 6,750.00    |
| Franking Credits              | 1,554.14    | 3,189.14    |
| Foreign Credits               | 21.80       | 26.11       |
| Taxable Trust Distributions   | 731.10      | 459.85      |
| Distributed Foreign Income    | 239.02      | 289.08      |
| Rounding                      | (0.44)      | (0.33)      |
| Less credits:                 |             |             |
| Franking Credits              | 10,360.92   | 21,260.90   |
| Current Tax or Refund         | (10,360.92) | (21,260.90) |

### Note 12: Subsequent Events

As a result of the 2020 world wide Corona Virus pandemic, the fund's market value of balance date investments has decreased notably, in line with world wide market trends. Due to the volatility of fluctuating investment markets an estimate of this financial effect cannot be made.

### D Y HOLDINGS PTY LTD SUPERANNUATION FUND Trustees Declaration

The trustees have determined that the Fund is not a reporting entity and that these special purpose financial statements should be prepared in accordance with the accounting policies described in Note 1 to the financial statements.

The trustees declare that:

- (i) the financial statements and notes to the financial statements for the year ended 30 June 2023 present fairly, in all material respects, the financial position of the Superannuation Fund at 30 June 2023 and the results of its operations for the year ended on that date in accordance with the accounting policies described in Note 1 to the financial statements;
- (ii) the financial statements and notes to the financial statements have been prepared in accordance with the requirements of the trust deed; and
- (iii) the operation of the superannuation fund has been carried out in accordance with its trust deed and in compliance with the requirements of the Superannuation Industry (Supervision) Act 1993 and associated Regulations during the year ended 30 June 2023.

| Deryck Frederick Stretton |
|---------------------------|
| Trustee                   |
|                           |
|                           |
|                           |
| Yolande Stretton          |
| Trustee                   |
|                           |
| Dated this day of         |

Signed in accordance with a resolution of the trustees by:

### D Y HOLDINGS PTY LTD SUPERANNUATION FUND

### **Statement of Taxable Income**

For the year ended 30 June 2023

| •  |             |
|--|-------------|
|  | 2023        |
|  | \$          |
| Benefits accrued as a result of operations | 608,924.43  |
| Less                                       |             |
| Increase in MV of investments              | 64,820.50   |
| Exempt current pension income              | 44,328.00   |
| Accounting Trust Distributions             | 10,405.94   |
| Non Taxable Contributions                  | 555,922.73  |
|  | 675,477.17  |
| Add  |             |
| SMSF non deductible expenses               | 4,582.00    |
| Pension Payments                           | 45,000.00   |
| Franking Credits                           | 10,360.92   |
| Foreign Credits                            | 145.34      |
| Taxable Trust Distributions                | 4,874.03    |
| Distributed Foreign income                 | 1,593.47    |
|  | 66,555.76   |
| SMSF Annual Return Rounding                | (3.02)      |
| Taxable Income or Loss                     | 0.00        |
| Income Tax on Taxable Income or Loss       | 0.00        |
| Less                                       |             |
| Franking Credits                           | 10,360.92   |
|  |             |
| CURRENT TAX OR REFUND                      | (10,360.92) |
| Supervisory Levy                           | 259.00      |
| AMOUNT DUE OR REFUNDABLE                   | (10,101.92) |

### Memorandum of Resolutions of

Deryck Frederick Stretton and Yolande Stretton ATF D Y HOLDINGS PTY LTD SUPERANNUATION FUND

FINANCIAL STATEMENTS OF SUPERANNUATION FUND:

It was resolved that the financial statements would be prepared as special purpose financial statements as, in the opinion of the trustee(s), the Superannuation Fund is not a reporting entity and therefore is not required to comply with all Australian Accounting Standards.

It was further resolved that the financial statements and notes to the financial statements of the Superannuation Fund in respect of the year ended 30 June 2023 thereon be adopted.

TRUSTEE'S DECLARATION: It was resolved that the trustee's declaration of the Superannuation Fund be

signed.

**ANNUAL RETURN:** Being satisfied that the Fund had complied with the requirements of the

Superannuation Industry (Supervision) Act 1993 (SISA) and Regulations during the year ended 30 June 2023, it was resolved that the annual return be

approved, signed and lodged with the Australian Taxation Office.

TRUST DEED: It was resolved that the advice received from the Fund's legal adviser confirming

that the fund's trust deed is consistent with all relevant superannuation and trust

law.

**INVESTMENT STRATEGY:** The allocation of the Fund's assets and the Fund's investment performance over

the financial year were reviewed and found to be within the acceptable ranges outlined in the investment strategy. After considering the risk, rate of return, diversification and liquidity of the investments and the ability of the Fund to discharge its existing liabilities, it was resolved that the investment strategy continues to reflect the purposes and circumstances of the Fund and its members. Accordingly, no changes in the investment strategy were required.

**INSURANCE COVER:** The trustee(s) reviewed the current life and total and permanent disability

insurance coverage on offer to the members and resolved that the current

insurance arrangements were appropriate for the Fund.

**ALLOCATION OF INCOME:** It was resolved that the income of the Fund would be allocated to the members

based on their average daily balance (an alternative allocation basis may be

percentage of opening balance).

**INVESTMENT ACQUISITIONS:** It was resolved to ratify the investment acquisitions throughout the financial year

ended 30 June 2023.

**INVESTMENT DISPOSALS:** It was resolved to ratify the investment disposals throughout the financial year

ended 30 June 2023.

AUDITORS: It was resolved that

Anthony William Boys

of

PO Box 3376, Rundle Mall, South Australia 5000

act as auditors of the Fund for the next financial year.

TAX AGENTS: It was resolved that

**Coull & Prior Taxation Consultants** 

act as tax agents of the Fund for the next financial year.

TRUSTEE STATUS: Each of the trustee(s) confirmed that they are qualified to act as trustee(s) of the

### **Memorandum of Resolutions of**

Deryck Frederick Stretton and Yolande Stretton ATF D Y HOLDINGS PTY LTD SUPERANNUATION FUND

Fund and that they are not disqualified persons as defined by s 120 of the SISA.

CONTRIBUTIONS RECEIVED: It was resolved that the contributions during the year be allocated to members

on the basis of the schedule provided by the principal Fund employer.

**PAYMENT OF BENEFITS:** The trustee has ensured that any payment of benefits made from the Fund,

meets the requirements of the Fund's deed and does not breach the

superannuation laws in relation to:

1. making payments to members; and,

2. breaching the Fund or the member investment strategy.

The trustee has reviewed the payment of the benefit and received advice that the transfer is in accordance with the Deed and the superannuation laws. As such the trustee has resolved to allow the payment of the benefits on behalf of

the member.

CLOSURE: Signed as a true record –

.....

Deryck Frederick Stretton

/ /

.....

Yolande Stretton

/ /

Deryck Frederick Stretton 50 Meredith Avenue Glengowrie, South Australia, 5044, Australia

Your Details

Date of Birth: Provided
Age: 73
Tax File Number: Provided

Date Joined Fund: 23/06/1997 Service Period Start Date: 23/06/1997

Date Left Fund:

Member Code: STRDER00001P

Account Start Date: 20/08/2008

Account Phase: Retirement Phase

Account Description: Account Based Pension 1

Reversionary Pension: NO
Nominated Beneficiaries: N/A
Nomination Type: N/A

437,578.51

Vested Benefits:

Your Balance

Total Benefits 437,578.51

**Preservation Components** 

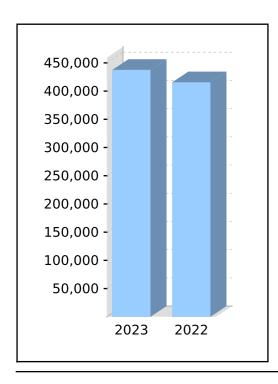
Preserved

Unrestricted Non Preserved 437,578.51

Restricted Non Preserved

Tax Components

Tax Free (50.91%) 187,779.88 Taxable 249,798.63



| Your Detailed Account Summary                 |            |             |
|---|------------|-------------|
|   | This Year  | Last Year   |
| Opening balance at 01/07/2022                 | 415,665.14 | 469,999.21  |
| Increases to Member account during the period |            |             |
| Employer Contributions                        |            |             |
| Personal Contributions (Concessional)         |            |             |
| Personal Contributions (Non Concessional)     |            |             |
| Government Co-Contributions                   |            |             |
| Other Contributions                           |            |             |
| Proceeds of Insurance Policies                |            |             |
| Transfers In                                  |            |             |
| Net Earnings                                  | 52,723.37  | (20,533.59) |
| Internal Transfer In                          |            |             |
| Decreases to Member account during the period |            |             |
| Pensions Paid                                 | 30,810.00  | 33,800.00   |
| Contributions Tax                             |            |             |
| Income Tax                                    |            | 0.48        |
| No TFN Excess Contributions Tax               |            |             |
| Excess Contributions Tax                      |            |             |
| Refund Excess Contributions                   |            |             |
| Division 293 Tax                              |            |             |
| Insurance Policy Premiums Paid                |            |             |
| Management Fees                               |            |             |
| Member Expenses                               |            |             |
| Benefits Paid/Transfers Out                   |            |             |
| Superannuation Surcharge Tax                  |            |             |
| Internal Transfer Out                         |            |             |
| Closing balance at 30/06/2023                 | 437,578.51 | 415,665.14  |

Deryck Frederick Stretton 50 Meredith Avenue Glengowrie, South Australia, 5044, Australia

Your Details

Date of Birth:

Age:
73

Tax File Number:
Provided

Date Joined Fund:
23/06/1997

Service Period Start Date:
28/02/2023

Date Left Fund:
19/06/2023

Member Code:
STRDER00003A

Account Phase: Accumulation Phase

28/02/2023

Account Description: Accumulation

Nominated Beneficiaries: N/A
Nomination Type: N/A

Vested Benefits:

### Your Balance

Account Start Date:

### **Total Benefits**

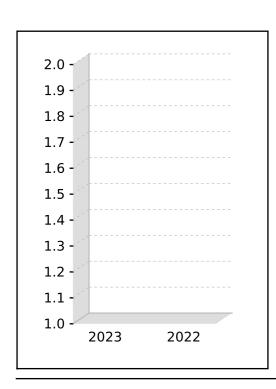
#### **Preservation Components**

Preserved

Unrestricted Non Preserved Restricted Non Preserved

### Tax Components

Tax Free Taxable



| Your Detailed Account Summary                 |            |           |
|---|------------|-----------|
| 0 1 1 1 1 1 1 1 1 1 1 1 1 1 1 1 1 1 1 1       | This Year  | Last Year |
| Opening balance at 01/07/2022                 |            |           |
| Increases to Member account during the period |            |           |
| Employer Contributions                        |            |           |
| Personal Contributions (Concessional)         |            |           |
| Personal Contributions (Non Concessional)     | 52,759.87  |           |
| Government Co-Contributions                   |            |           |
| Other Contributions                           | 225,201.50 |           |
| Proceeds of Insurance Policies                |            |           |
| Transfers In                                  |            |           |
| Net Earnings                                  | (17.72)    |           |
| Internal Transfer In                          |            |           |
| Decreases to Member account during the period |            |           |
| Pensions Paid                                 |            |           |
| Contributions Tax                             |            |           |
| Income Tax                                    |            |           |
| No TFN Excess Contributions Tax               |            |           |
| Excess Contributions Tax                      |            |           |
| Refund Excess Contributions                   |            |           |
| Division 293 Tax                              |            |           |
| Insurance Policy Premiums Paid                |            |           |
| Management Fees                               |            |           |
| Member Expenses                               |            |           |
| Benefits Paid/Transfers Out                   |            |           |
| Superannuation Surcharge Tax                  |            |           |
| Internal Transfer Out                         | 277,943.65 |           |
| Closing balance at 30/06/2023                 | 0.00       | 0.00      |

28/02/2023

Deryck Frederick Stretton 50 Meredith Avenue Glengowrie, South Australia, 5044, Australia

Your Details

Date of Birth: Provided
Age: 73
Tax File Number: Provided
Date Joined Fund: 23/06/1997

Date Left Fund:

Service Period Start Date:

Member Code: STRDER00004P

Account Start Date: 01/03/2023

Account Phase: Retirement Phase

Account Description: Account Based Pension 2

Reversionary Pension: YES

Nominated Beneficiaries: Yolande Stretton

Nomination Type: N/A

Vested Benefits: 224,448.27

Your Balance

Total Benefits 224,448.27

**Preservation Components** 

Preserved

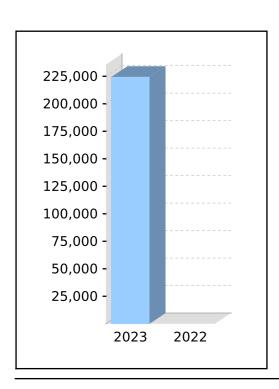
Unrestricted Non Preserved 224,448.27

Restricted Non Preserved

Tax Components

Tax Free (100.00%) 224,448.27

Taxable



| Your Detailed Account Summary                 |            |           |
|---|------------|-----------|
|   | This Year  | Last Year |
| Opening balance at 01/07/2022                 | Tillo Toul | Last real |
| Increases to Member account during the period |            |           |
| Employer Contributions                        |            |           |
| Personal Contributions (Concessional)         |            |           |
| Personal Contributions (Non Concessional)     |            |           |
| Government Co-Contributions                   |            |           |
| Other Contributions                           |            |           |
| Proceeds of Insurance Policies                |            |           |
| Transfers In                                  |            |           |
| Net Earnings                                  | 1,144.68   |           |
| Internal Transfer In                          | 225,183.59 |           |
| Decreases to Member account during the period |            |           |
| Pensions Paid                                 | 1,880.00   |           |
| Contributions Tax                             |            |           |
| Income Tax                                    |            |           |
| No TFN Excess Contributions Tax               |            |           |
| Excess Contributions Tax                      |            |           |
| Refund Excess Contributions                   |            |           |
| Division 293 Tax                              |            |           |
| Insurance Policy Premiums Paid                |            |           |
| Management Fees                               |            |           |
| Member Expenses                               |            |           |
| Benefits Paid/Transfers Out                   |            |           |
| Superannuation Surcharge Tax                  |            |           |
| Internal Transfer Out                         |            |           |
| Closing balance at 30/06/2023                 | 224,448.27 | 0.00      |

Deryck Frederick Stretton
50 Meredith Avenue
Glengowrie, South Australia, 5044, Australia

Your Details

Date of Birth:

Age:
73

Tax File Number:
Provided

Date Joined Fund:
23/06/1997

Service Period Start Date:
28/02/2023

Date Left Fund:

Member Code: STRDER00008P

Account Start Date: 19/06/2023

Account Phase: Retirement Phase

Account Description: Account Based Pension 3

Reversionary Pension: YES

Nominated Beneficiaries: Deryck Frederick Stretton

Nomination Type: N/A
Vested Benefits: 53,004.41

Your Balance

Total Benefits 53,004.41

**Preservation Components** 

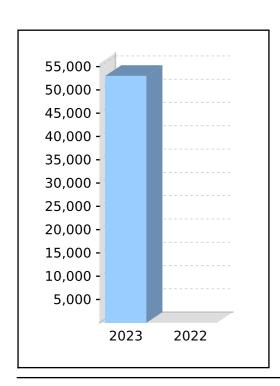
Preserved

Unrestricted Non Preserved 53,004.41

Restricted Non Preserved

Tax Components

Tax Free (100.07%) 53,040.21 Taxable 0.02



| Your Detailed Account Summary                 |           |           |
|---|-----------|-----------|
|   | This Year | Last Year |
| Opening balance at 01/07/2022                 |           |           |
| Increases to Member account during the period |           |           |
| Employer Contributions                        |           |           |
| Personal Contributions (Concessional)         |           |           |
| Personal Contributions (Non Concessional)     |           |           |
| Government Co-Contributions                   |           |           |
| Other Contributions                           |           |           |
| Proceeds of Insurance Policies                |           |           |
| Transfers In                                  |           |           |
| Net Earnings                                  | 244.35    |           |
| Internal Transfer In                          | 52,760.06 |           |
| Decreases to Member account during the period |           |           |
| Pensions Paid                                 |           |           |
| Contributions Tax                             |           |           |
| Income Tax                                    |           |           |
| No TFN Excess Contributions Tax               |           |           |
| Excess Contributions Tax                      |           |           |
| Refund Excess Contributions                   |           |           |
| Division 293 Tax                              |           |           |
| Insurance Policy Premiums Paid                |           |           |
| Management Fees                               |           |           |
| Member Expenses                               |           |           |
| Benefits Paid/Transfers Out                   |           |           |
| Superannuation Surcharge Tax                  |           |           |
| Internal Transfer Out                         |           |           |
| Closing balance at 30/06/2023                 | 53,004.41 | 0.00      |

Yolande Stretton 50 Meredith Avenue Glengowrie, South Australia, 5044, Australia

Your Details

Date of Birth: Provided
Age: 71
Tax File Number: Provided
Date Joined Fund: 23/06/1997

Service Period Start Date: 23/06/1997

Date Left Fund:

Member Code: STRYOL00001P

Account Start Date: 20/08/2008

Account Phase: Retirement Phase

Account Description: Account Based Pension 1

Reversionary Pension: NO
Nominated Beneficiaries: N/A
Nomination Type: N/A
Vested Benefits: 344,659.31

Your Balance

Total Benefits 344,659.31

**Preservation Components** 

Preserved

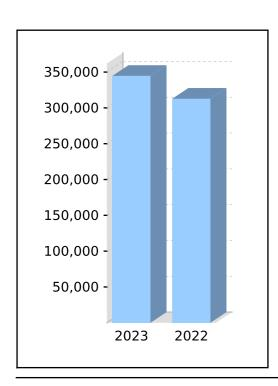
Unrestricted Non Preserved 344,659.31

Restricted Non Preserved

Tax Components

Tax Free (100.00%) 344,659.31

Taxable



| Your Detailed Account Summary                 |                         |                         |
|---|-------------------------|-------------------------|
| Opening balance at 01/07/2022                 | This Year<br>312,806.77 | Last Year<br>335,948.04 |
| Increases to Member account during the period |                         |                         |
| Employer Contributions                        |                         |                         |
| Personal Contributions (Concessional)         |                         |                         |
| Personal Contributions (Non Concessional)     |                         |                         |
| Government Co-Contributions                   |                         |                         |
| Other Contributions                           |                         |                         |
| Proceeds of Insurance Policies                |                         |                         |
| Transfers In                                  |                         |                         |
| Net Earnings                                  | 39,672.54               | (14,740.93)             |
| Internal Transfer In                          |                         |                         |
| Decreases to Member account during the period |                         |                         |
| Pensions Paid                                 | 7,820.00                | 8,400.00                |
| Contributions Tax                             |                         |                         |
| Income Tax                                    |                         | 0.34                    |
| No TFN Excess Contributions Tax               |                         |                         |
| Excess Contributions Tax                      |                         |                         |
| Refund Excess Contributions                   |                         |                         |
| Division 293 Tax                              |                         |                         |
| Insurance Policy Premiums Paid                |                         |                         |
| Management Fees                               |                         |                         |
| Member Expenses                               |                         |                         |
| Benefits Paid/Transfers Out                   |                         |                         |
| Superannuation Surcharge Tax                  |                         |                         |
| Internal Transfer Out                         |                         |                         |
| Closing balance at 30/06/2023                 | 344,659.31              | 312,806.77              |

Yolande Stretton
50 Meredith Avenue
Glengowrie, South Australia, 5044, Australia

Your Details

Date of Birth: Provided
Age: 71
Tax File Number: Provided

Date Joined Fund: 23/06/1997 Service Period Start Date: 23/06/1997

Date Left Fund:

Member Code:STRYOL00002PAccount Start Date:01/07/2017Account Phase:Retirement Phase

Account Description: Account Based Pension 2

Reversionary Pension: NO
Nominated Beneficiaries: N/A
Nomination Type: N/A

Vested Benefits: 114,870.68

Your Balance

Total Benefits 114,870.68

**Preservation Components** 

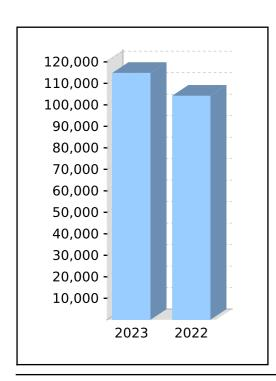
Preserved

Unrestricted Non Preserved 114,870.68

Restricted Non Preserved

Tax Components

Tax Free (82.00%) 94,193.95 Taxable 20,676.73



| Your Detailed Account Summary                 |            |            |
|---|------------|------------|
|   | This Year  | Last Year  |
| Opening balance at 01/07/2022                 | 104,256.60 | 111,981.09 |
| Increases to Member account during the period |            |            |
| Employer Contributions                        |            |            |
| Personal Contributions (Concessional)         |            |            |
| Personal Contributions (Non Concessional)     |            |            |
| Government Co-Contributions                   |            |            |
| Other Contributions                           |            |            |
| Proceeds of Insurance Policies                |            |            |
| Transfers In                                  |            |            |
| Net Earnings                                  | 13,224.08  | (4,924.37) |
| Internal Transfer In                          |            |            |
| Decreases to Member account during the period |            |            |
| Pensions Paid                                 | 2,610.00   | 2,800.00   |
| Contributions Tax                             |            |            |
| Income Tax                                    |            | 0.12       |
| No TFN Excess Contributions Tax               |            |            |
| Excess Contributions Tax                      |            |            |
| Refund Excess Contributions                   |            |            |
| Division 293 Tax                              |            |            |
| Insurance Policy Premiums Paid                |            |            |
| Management Fees                               |            |            |
| Member Expenses                               |            |            |
| Benefits Paid/Transfers Out                   |            |            |
| Superannuation Surcharge Tax                  |            |            |
| Internal Transfer Out                         |            |            |
| Closing balance at 30/06/2023                 | 114,870.68 | 104,256.60 |

Yolande Stretton 50 Meredith Avenue Glengowrie, South Australia, 5044, Australia

Your Details

Date of Birth:

Age:
71

Tax File Number:
Provided

Date Joined Fund:
23/06/1997

Service Period Start Date:
28/02/2023

Date Left Fund:
19/06/2023

Member Code:
STRYOL00004A

Account Phase: Accumulation Phase

28/02/2023

Account Description: Accumulation

Nominated Beneficiaries:
Nomination Type:

N/A

N/A

Vested Benefits:

### Your Balance

Account Start Date:

### **Total Benefits**

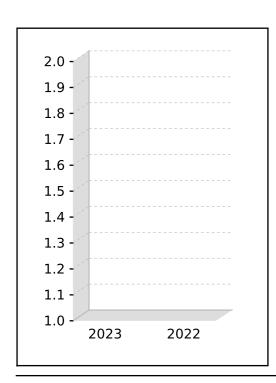
#### **Preservation Components**

Preserved

Unrestricted Non Preserved Restricted Non Preserved

### Tax Components

Tax Free Taxable



| Your Detailed Account Summary                 |            |           |
|---|------------|-----------|
|   | This Year  | Last Year |
| Opening balance at 01/07/2022                 |            |           |
| Increases to Member account during the period |            |           |
| Employer Contributions                        |            |           |
| Personal Contributions (Concessional)         |            |           |
| Personal Contributions (Non Concessional)     | 52,759.86  |           |
| Government Co-Contributions                   |            |           |
| Other Contributions                           | 225,201.50 |           |
| Proceeds of Insurance Policies                |            |           |
| Transfers In                                  |            |           |
| Net Earnings                                  | (17.72)    |           |
| Internal Transfer In                          |            |           |
| Decreases to Member account during the period |            |           |
| Pensions Paid                                 |            |           |
| Contributions Tax                             |            |           |
| Income Tax                                    |            |           |
| No TFN Excess Contributions Tax               |            |           |
| Excess Contributions Tax                      |            |           |
| Refund Excess Contributions                   |            |           |
| Division 293 Tax                              |            |           |
| Insurance Policy Premiums Paid                |            |           |
| Management Fees                               |            |           |
| Member Expenses                               |            |           |
| Benefits Paid/Transfers Out                   |            |           |
| Superannuation Surcharge Tax                  |            |           |
| Internal Transfer Out                         | 277,943.64 |           |
| Closing balance at 30/06/2023                 | 0.00       | 0.00      |

28/02/2023

Yolande Stretton 50 Meredith Avenue Glengowrie, South Australia, 5044, Australia

Your Details

Date of Birth: Provided
Age: 71
Tax File Number: Provided
Date Joined Fund: 23/06/1997

Date Left Fund:

Service Period Start Date:

Member Code: STRYOL00009P

Account Start Date: 01/03/2023

Account Phase: Retirement Phase

Account Description: Account Based Pension 3

Reversionary Pension: YES

Nominated Beneficiaries: Deryck Frederick Stretton

Nomination Type: N/A

Vested Benefits: 226,328.57

Your Balance

Total Benefits 226,328.57

**Preservation Components** 

Preserved

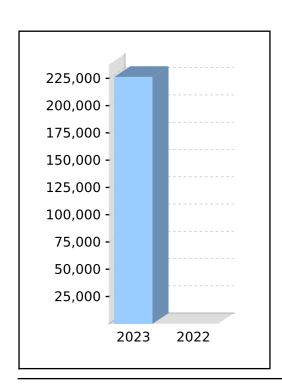
Unrestricted Non Preserved 226,328.57

Restricted Non Preserved

Tax Components

Tax Free (100.00%) 226,328.57

Taxable



| Your Detailed Account Summary                 |            |           |
|---|------------|-----------|
|   | This Year  | Last Year |
| Opening balance at 01/07/2022                 |            |           |
| Increases to Member account during the period |            |           |
| Employer Contributions                        |            |           |
| Personal Contributions (Concessional)         |            |           |
| Personal Contributions (Non Concessional)     |            |           |
| Government Co-Contributions                   |            |           |
| Other Contributions                           |            |           |
| Proceeds of Insurance Policies                |            |           |
| Transfers In                                  |            |           |
| Net Earnings                                  | 1,144.98   |           |
| Internal Transfer In                          | 225,183.59 |           |
| Decreases to Member account during the period |            |           |
| Pensions Paid                                 |            |           |
| Contributions Tax                             |            |           |
| Income Tax                                    |            |           |
| No TFN Excess Contributions Tax               |            |           |
| Excess Contributions Tax                      |            |           |
| Refund Excess Contributions                   |            |           |
| Division 293 Tax                              |            |           |
| Insurance Policy Premiums Paid                |            |           |
| Management Fees                               |            |           |
| Member Expenses                               |            |           |
| Benefits Paid/Transfers Out                   |            |           |
| Superannuation Surcharge Tax                  |            |           |
| Internal Transfer Out                         |            |           |
| Closing balance at 30/06/2023                 | 226,328.57 | 0.00      |

Yolande Stretton 50 Meredith Avenue Glengowrie, South Australia, 5044, Australia

Your Details

Date of Birth:

Age:
71

Tax File Number:
Provided

Date Joined Fund:
23/06/1997

Service Period Start Date:
28/02/2023

Date Left Fund:

Member Code: STRYOL00010P

Account Start Date: 19/06/2023

Account Phase: Retirement Phase

Account Description: Account Based Pension 4

Reversionary Pension: YES

Nominated Beneficiaries: Deryck Frederick Stretton

Nomination Type: N/A
Vested Benefits: 51,124.11

Your Balance

Total Benefits 51,124.11

**Preservation Components** 

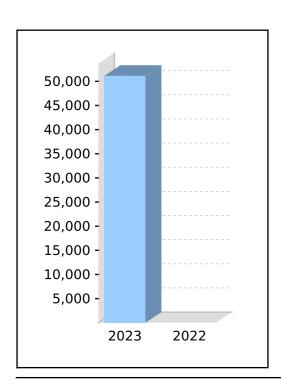
Preserved

Unrestricted Non Preserved 51,124.11

Restricted Non Preserved

Tax Components

Tax Free (100.07%) 51,158.59
Taxable 1.34



| Your Detailed Account Summary                 |           |           |
|---|-----------|-----------|
|   | This Year | Last Year |
| Opening balance at 01/07/2022                 |           |           |
| Increases to Member account during the period |           |           |
| Employer Contributions                        |           |           |
| Personal Contributions (Concessional)         |           |           |
| Personal Contributions (Non Concessional)     |           |           |
| Government Co-Contributions                   |           |           |
| Other Contributions                           |           |           |
| Proceeds of Insurance Policies                |           |           |
| Transfers In                                  |           |           |
| Net Earnings                                  | 244.06    |           |
| Internal Transfer In                          | 52,760.05 |           |
| Decreases to Member account during the period |           |           |
| Pensions Paid                                 | 1,880.00  |           |
| Contributions Tax                             |           |           |
| Income Tax                                    |           |           |
| No TFN Excess Contributions Tax               |           |           |
| Excess Contributions Tax                      |           |           |
| Refund Excess Contributions                   |           |           |
| Division 293 Tax                              |           |           |
| Insurance Policy Premiums Paid                |           |           |
| Management Fees                               |           |           |
| Member Expenses                               |           |           |
| Benefits Paid/Transfers Out                   |           |           |
| Superannuation Surcharge Tax                  |           |           |
| Internal Transfer Out                         |           |           |
| Closing balance at 30/06/2023                 | 51,124.11 | 0.00      |

### D Y HOLDINGS PTY LTD SUPERANNUATION FUND **Members Summary** As at 30 June 2023

|                     |                    | Increa              | ses             |                       |                  | Decreases            |               |                                    |                       |                    |                    |  |  |
|---------------------|--------------------|---------------------|-----------------|-----------------------|------------------|----------------------|---------------|------------------------------------|-----------------------|--------------------|--------------------|--|--|
| Opening<br>Balances | Contributions      | Transfers<br>In     | Net<br>Earnings | Insurance<br>Proceeds | Pensions<br>Paid | Contributions<br>Tax | Taxes<br>Paid | Benefits<br>Paid/<br>Transfers Out | Insurance<br>Premiums | Member<br>Expenses | Closing<br>Balance |  |  |
| Deryck Frederick    | Stretton (Age: 73) |                     |                 |                       |                  |                      |               |                                    |                       |                    |                    |  |  |
| STRDER00001P        | - Account Based Pe | ension 1 - Tax Free | : 50.91%        |                       |                  |                      |               |                                    |                       |                    |                    |  |  |
| 415,665.14          |                    |                     | 52,723.37       |                       | 30,810.00        |                      |               |                                    |                       |                    | 437,578.51         |  |  |
| STRDER00003A        | - Accumulation     |                     |                 |                       |                  |                      |               |                                    |                       |                    |                    |  |  |
|                     | 277,961.37         |                     | (17.72)         |                       |                  |                      |               | 277,943.65                         |                       |                    |                    |  |  |
| STRDER00004P        | - Account Based Pe | ension 2 - Tax Free | : 100.00%       |                       |                  |                      |               |                                    |                       |                    |                    |  |  |
|                     |                    | 225,183.59          | 1,144.68        |                       | 1,880.00         |                      |               |                                    |                       |                    | 224,448.27         |  |  |
| STRDER00008P        | - Account Based Pe | ension 3 - Tax Free | : 100.07%       |                       |                  |                      |               |                                    |                       |                    |                    |  |  |
|                     |                    | 52,760.06           | 244.35          |                       |                  |                      |               |                                    |                       |                    | 53,004.41          |  |  |
| 415,665.14          | 277,961.37         | 277,943.65          | 54,094.68       |                       | 32,690.00        |                      |               | 277,943.65                         |                       |                    | 715,031.19         |  |  |
| Yolande Stretton    | (Age: 71)          |                     |                 |                       |                  |                      |               |                                    |                       |                    |                    |  |  |
| STRYOL00001P -      | - Account Based Pe | nsion 1 - Tax Free: | 100.00%         |                       |                  |                      |               |                                    |                       |                    |                    |  |  |
| 312,806.77          |                    |                     | 39,672.54       |                       | 7,820.00         |                      |               |                                    |                       |                    | 344,659.31         |  |  |
| STRYOL00002P -      | - Account Based Pe | nsion 2 - Tax Free: | 82.00%          |                       |                  |                      |               |                                    |                       |                    |                    |  |  |
| 104,256.60          |                    |                     | 13,224.08       |                       | 2,610.00         |                      |               |                                    |                       |                    | 114,870.68         |  |  |
| STRYOL00004A -      | - Accumulation     |                     |                 |                       |                  |                      |               |                                    |                       |                    |                    |  |  |
|                     | 277,961.36         |                     | (17.72)         |                       |                  |                      |               | 277,943.64                         |                       |                    |                    |  |  |

### D Y HOLDINGS PTY LTD SUPERANNUATION FUND **Members Summary** As at 30 June 2023

|                     |                    | Increa             | ses             |                       |                  | Decreases            |               |                                    |                       |                    |                    |  |  |
|---------------------|--------------------|--------------------|-----------------|-----------------------|------------------|----------------------|---------------|------------------------------------|-----------------------|--------------------|--------------------|--|--|
| Opening<br>Balances | Contributions      | Transfers<br>In    | Net<br>Earnings | Insurance<br>Proceeds | Pensions<br>Paid | Contributions<br>Tax | Taxes<br>Paid | Benefits<br>Paid/<br>Transfers Out | Insurance<br>Premiums | Member<br>Expenses | Closing<br>Balance |  |  |
| STRYOL00009P        | - Account Based Pe | nsion 3 - Tax Free | 100.00%         |                       |                  |                      |               |                                    |                       |                    |                    |  |  |
|                     |                    | 225,183.59         | 1,144.98        |                       |                  |                      |               |                                    |                       |                    | 226,328.57         |  |  |
| STRYOL00010P        | - Account Based Pe | nsion 4 - Tax Free | 100.07%         |                       |                  |                      |               |                                    |                       |                    |                    |  |  |
|                     |                    | 52,760.05          | 244.06          |                       | 1,880.00         |                      |               |                                    |                       |                    | 51,124.11          |  |  |
| 417,063.37          | 277,961.36         | 277,943.64         | 54,267.94       |                       | 12,310.00        |                      |               | 277,943.64                         |                       |                    | 736,982.67         |  |  |
| 832,728.51          | 555,922.73         | 555,887.29         | 108,362.62      |                       | 45,000.00        |                      |               | 555,887.29                         |                       |                    | 1,452,013.86       |  |  |

## D Y HOLDINGS PTY LTD SUPERANNUATION FUND Independent Auditor's Report

Self-Managed Superannuation Fund

### Approved Self-managed superannuation fund (SMSF) auditor details

Name Anthony William Boys

Business name

Business Postal address PO Box 3376, Rundle Mall, South Australia, 5000

SMSF auditor number (SAN) 100014140

**SMSF** details

Fund name D Y HOLDINGS PTY LTD SUPERANNUATION FUND

Australian business number (ABN) or

78399244229

tax file number (TFN)

Fund address 50 Meredith Avenue, Glengowrie, South Australia, 5044

Year of income being audited 2023

To the SMSF trustees

of the D Y HOLDINGS PTY LTD SUPERANNUATION FUND

### D Y HOLDINGS PTY LTD SUPERANNUATION FUND

### **Independent Auditor's Report**

Self-Managed Superannuation Fund

#### **PART A - FINANCIAL AUDIT**

### **Opinion**

I have audited the special purpose financial report of the D Y HOLDINGS PTY LTD SUPERANNUATION FUND comprising the Statement of Financial Position as at 30 June 2023, and the Operating Statement, a summary of significant accounting policies and other explanatory notes.

In my opinion, the financial report presents fairly in all material respects, in accordance with the accounting policies described in the notes to the financial report, the financial position of the fund at 30 June 2023 and the results of its operations for the year then ended.

### **Basis for Opinion**

My audit has been conducted in accordance with Australian Auditing Standards (issued by the Auditing and Assurance Standards Board). My responsibilities under those standards are further described in the Approved SMSF Auditor's Responsibilities for the Audit of the Financial Report section of this report.

I am independent of the SMSF in accordance with the auditor independence requirements of the Accounting Professional and Ethical Standards Board's APES 110 *Code of Ethics for Professional Accountants (including Independence standards)* (the Code) that are relevant to this audit and as required by the Superannuation Industry (Supervision) Regulations 1994 (SISR). I have also fulfilled my other ethical responsibilities in accordance with the Code. In particular, neither myself, my firm or my network firm assumed a management responsibility for the fund. My firm or network firm [select the appropriate option] (did not prepare the financial statements for the fund / did prepare the financial statements for the SMSF but it was only a routine or mechanical service and appropriate safeguards were applied). Where my firm or network firm provided any other non-assurance services to the fund, we are satisfied that those services were not prohibited under the Code and any independence threats arising have been eliminated or reduced to an acceptable level by the application of safeguards.

I believe that the audit evidence I have obtained is sufficient and appropriate to provide a basis for my opinion.

#### **Emphasis of Matter - Basis of accounting**

I draw attention to note 1 of the financial report, which describes the basis of accounting. The financial report has been prepared to assist D Y HOLDINGS PTY LTD SUPERANNUATION FUND meet the requirements of the SMSF's governing rules, the *Superannuation Industry (Supervision) Act 1993* (SISA) and the SISR. As a result, the financial report may not be suitable for other purposes and should not be distributed to parties other than the trustees. My opinion is not modified in respect of this matter.

### Responsibilities of SMSF trustees for the financial report

Each SMSF trustee (individual trustee or director of the corporate trustee) is responsible for the preparation and fair presentation of the financial report in accordance with the financial reporting requirements of the SMSF's governing rules, the SISA and the SISR. Each trustee is also responsible for such internal controls as they determine are necessary to enable the preparation and fair presentation of a financial report that is free from material misstatement, whether due to fraud or error.

In preparing the financial report, the trustees are responsible for assessing the fund's ability to continue as a going concern, disclosing, as applicable, matters relating to going concern and using the going concern basis of accounting unless the

### D Y HOLDINGS PTY LTD SUPERANNUATION FUND Independent Auditor's Report

Self-Managed Superannuation Fund

trustees intend to wind-up the fund or have no realistic alternative but to do so.

Each SMSF trustee is responsible for overseeing the fund's financial reporting process.

### Approved SMSF auditor's responsibilities for the audit of the financial report

My objectives are to obtain reasonable assurance about whether the financial report as a whole is free from material misstatement, whether due to fraud or error, and to issue an auditor's report that includes my opinion. Reasonable assurance is a high level of assurance, but is not a guarantee that an audit conducted in accordance with the Australian Auditing Standards will always detect a material misstatement when it exists. Misstatements can arise from fraud or error and are considered material if, individually or in aggregate, they could reasonably be expected to influence the economic decisions of trustees taken on the basis of this financial report.

As part of an audit in accordance with Australian Auditing Standards, I exercise professional judgment and maintain professional scepticism throughout the audit. I also:

- Identify and assess the risks of material misstatement of the financial report, whether due to fraud or error, design and perform audit procedures responsive to those risks, and obtain audit evidence that is sufficient and appropriate to provide a basis for my opinion. The risk of not detecting a material misstatement resulting from fraud is higher than for one resulting from error, as fraud may involve collusion, forgery, intentional omissions, misrepresentations, or the override of an internal control.
- Obtain an understanding of internal controls relevant to the audit in order to design audit procedures that are
  appropriate in the circumstances, but not for the purpose of expressing an opinion on the effectiveness of the
  fund's internal control.
- Evaluate the appropriateness of accounting policies used and the reasonableness of accounting estimates and related disclosures made by the trustees.
- Conclude on the appropriateness of trustees' use of the going concern basis of accounting and, based on the audit evidence obtained, whether a material uncertainty exists related to events or conditions that may cast significant doubt on the fund's ability to continue as a going concern. If I conclude that a material uncertainty exists, I am required to draw attention in the auditor's report to the related disclosures in the financial report or if such disclosures are inadequate, to modify my opinion. My conclusions are based on the audit evidence obtained up to the date of the auditor's report. However, future events or conditions may cause the fund to cease to continue as a going concern.
- Evaluate the overall presentation, structure and content of the financial report, including the disclosures, and
  whether the financial report represents the underlying transactions and events in a manner that achieves fair
  presentation.

I have communicated with the trustees regarding, among other matters, the planned scope and timing of the audit and significant audit findings, including any significant deficiencies in internal control that I may identify during the audit.

### D Y HOLDINGS PTY LTD SUPERANNUATION FUND

### **Independent Auditor's Report**

Self-Managed Superannuation Fund

### **PART B - COMPLIANCE ENGAGEMENT**

### **Opinion**

I have undertaken a reasonable assurance engagement on D Y HOLDINGS PTY LTD SUPERANNUATION FUND's compliance, in all material respects, with the applicable provisions of the SISA and the SISR as listed below for the year ended 30 June 2023.

Sections: 17A, 35AE, 35B, 35C(2), 62, 65, 66, 67, 67A, 67B, 82-85, 103, 104, 104A, 105, 109, 126K

Regulations: 1.06(9A), 4.09, 4.09A, 5.03, 5.08, 6.17, 7.04, 8.02B, 13.12, 13.13, 13.14, 13.18AA

In my opinion, each trustee of D Y HOLDINGS PTY LTD SUPERANNUATION FUND has complied, in all material respects, with the listed provisions, for the year ended 30 June 2023.

### **Basis for Opinion**

I have conducted my engagement in accordance with Standard on Assurance Engagements ASAE 3100 Compliance Engagements issued by the Auditing and Assurance Standards Board.

I believe that the evidence I have obtained is sufficient and appropriate to provide a basis for my opinion.

### Independence and quality control

I have complied with the independence and other ethical requirements relating to assurance engagements, and applied ASQM 1 *Quality Management for Firms that Perform Audits or Reviews of Financial Reports and Other Financial Information, or Other Assurance or Related Services Engagements* in undertaking this assurance engagement. In particular, neither myself, my firm or my network firm assumed a management responsibility for the fund. Where my firm or network firm provided any other non-assurance services to the fund, we are satisfied that those services were not prohibited under the Code and any independence threats arising have been eliminated or reduced to an acceptable level by the application of safeguards.

#### SMSF trustees' responsibilities

Each SMSF trustee is responsible for complying with the listed provisions and for the identification of risks that threaten compliance with the listed provisions, controls which will mitigate those risks and monitoring ongoing compliance.

### Approved SMSF auditor's responsibilities

My responsibility is to express an opinion on the trustees' compliance, in all material respects, with the listed provisions, for the year ended 30 June 2023. ASAE 3100 *Compliance Engagements* requires that I plan and perform my procedures to obtain reasonable assurance about whether the trustees have complied, in all material respects, with the listed provisions for the year ended 30 June 2023.

An assurance engagement to report on the trustees' compliance with the listed provisions involves performing procedures to obtain evidence about the compliance activity and controls implemented to meet the compliance requirements. The procedures selected depend on my judgement, including the identification and assessment of risks of material non-compliance.

My procedures included examination, on a test basis, of evidence supporting compliance with the requirements of the listed provisions for the year ended 30 June 2023.

## D Y HOLDINGS PTY LTD SUPERANNUATION FUND Independent Auditor's Report

Self-Managed Superannuation Fund

These tests have not been performed continuously throughout the period, were not designed to detect all instances of non-compliance, and have not covered any other provisions of the SISA and the SISR apart from those specified.

### **Inherent limitations**

Due to the inherent limitations of an assurance engagement, together with the internal control structure it is possible that fraud, error, or non-compliance with the listed provisions may occur and not be detected.

A reasonable assurance engagement for the year ended 30 June 2023 does not provide assurance on whether compliance with the listed provisions will continue in the future.

| Signature of approved SMSF auditor: |                      |
|-------------------------------------|----------------------|
|                                     | Anthony William Boys |
| Date:                               | 1 1                  |

### **DY HOLDINGS PTY LTD SUPERANNUATION FUND** Independent Auditor's Report Self-Managed Superannuation Fund

### Appendix 1 – Explanation of listed sections and regulations in compliance engagement

This appendix is included to assist with the meaning of the legislation and regulations listed above.

| Section or<br>Regulation | Explanation   |
|--------------------------|---|
| S17A                     | The fund must meet the definition of a self-managed super fund (SMSF)                       |
| S35AE                    | The trustees must keep and maintain accounting records for a minimum of five years          |
| S35B                     | The trustees must prepare, sign and retain accounts and statements                          |
| S35C(2)                  | The trustees must provide the auditor with the necessary documents to complete the audi     |
|                          | a timely and professional manner; and within 14 days of a written request from the auditor  |
| S62                      | The fund must be maintained for the sole purpose of providing benefits to any or all of the |
|                          | following:  |
|                          | fund members upon their retirement  |
|                          | fund members upon reaching a prescribed age   |
|                          | the dependants of a fund member in the case of the member's death before retirement         |
| S65                      | The trustees must not loan monies or provide financial assistance to any member or relati   |
|                          | at any time during the financial year   |
| S66                      | The trustees must not acquire any assets (not listed as an exception) from any member o     |
|                          | related party of the fund   |
| S67                      | The trustees of the fund must not borrow any money or maintain an existing borrowing (no    |
|                          | listed as an exception)   |
| S67A & 67B               | The fund must comply with the limited recourse borrowing arrangement rules when             |
|                          | borrowing to purchase single acquirable asset or replacement assets (not listed as an       |
|                          | exception to the borrowing rules)   |
| S82-85                   | The trustees must comply with the in-house asset rules                                      |
| S103                     | The trustees must keep minutes of all meetings and retain the minutes for a minimum of 1    |
|                          | years   |
| S104                     | The trustees must keep up to date records of all trustee or director of corporate trustee   |
|                          | changes and trustee consents for a minimum of 10 years                                      |
| S104A                    | Trustees who became a trustee on or after 1 July 2007 must sign and retain a trustee        |
|                          | declaration   |
| S105                     | The trustees must ensure that copies of all member or beneficiary reports are kept for a    |
|                          | minimum of 10 years   |

### D Y HOLDINGS PTY LTD SUPERANNUATION FUND Independent Auditor's Report Self-Managed Superannuation Fund

| S109                 | All investment transactions must be made and maintained at arms-length – that is, purchase, sale price and income from an asset reflects a true market value and or rate of return |
|----------------------|--|
| S126K                | A disqualified person cannot be a trustee, investment manager or custodian of a superannuation fund  |
| Sub Reg 1.06<br>(9A) | Pension payments must be made at least annually, and must be at least the amount calculated under Schedule 7   |
| Reg 4.09             | Trustees must formulate, regularly review and give effect to an investment strategy for the fund   |
| Reg 4.09A            | The assets of the SMSF must be held separately from any assets held by the trustee personally or by a standard employer sponsor or an associate of the standard employer sponsor   |
| Reg 5.03             | Investment returns must be allocated to members in a manner that is fair and reasonable  |
| Reg 5.08             | Member minimum benefits must be maintained in the fund until transferred, rolled over, allotted (to the member's spouse) or cashed out in a permitted fashion                      |
| Reg 6.17             | Payments of member benefits must be made in accordance with Part 6 or Part 7A of the regulations and be permitted by the trust deed  |
| Reg 7.04             | Contributions can only be accepted in accordance with the applicable rules for the year being audited  |
| Reg 8.02B            | When preparing accounts and statements required by subsection 35B(1) of SISA, an ass must be valued at its market value  |
| Reg 13.12            | Trustees must not recognise an assignment of a super interest of a member or beneficiar  |
| Reg 13.13            | Trustees must not recognise a charge over or in relation to a member's benefits  |
| Reg 13.14            | Trustees must not give a charge over, or in relation to, an asset of the fund  |
| Reg 13.18AA          | Investments in collectables and personal use assets must be maintained in accordance v prescribed rules  |

# D Y HOLDINGS PTY LTD SUPERANNUATION FUND Investment Summary Report

| Investme   | nt   | Units     | Market Price   | Market Value | Average Cost | Accounting Cost | Unrealised<br>Gain/(Loss) | Gain/<br>(Loss)% | Portfolio<br>Weight% |
|------------|--|-----------|----------------|--------------|--------------|-----------------|---------------------------|------------------|----------------------|
| Cash/Ban   | k Accounts   |           |                |              |              |                 |                           |                  |                      |
|            | Asgard eCash Account 0933                          |           | 3,652.770000   | 3,652.77     | 3,652.77     | 3,652.77        |                           |                  | 0.25 %               |
|            | Macquarie Bank Account 2825                        |           | 28,560.070000  | 28,560.07    | 28,560.07    | 28,560.07       |                           |                  | 1.99 %               |
|            | Macquarie Term Deposit 1999                        |           | 105,000.000000 | 105,000.00   | 105,000.00   | 105,000.00      |                           |                  | 7.31 %               |
|            | Macquarie Term Deposit 8417                        |           | 300,000.000000 | 300,000.00   | 300,000.00   | 300,000.00      |                           |                  | 20.89 %              |
|            | Macquarie Term Deposit 9289                        |           | 150,000.000000 | 150,000.00   | 150,000.00   | 150,000.00      |                           |                  | 10.44 %              |
|            |  |           |                | 587,212.84   |              | 587,212.84      |                           |                  | 40.89 %              |
| Shares in  | Listed Companies (Australian                       | n)        |                |              |              |                 |                           |                  |                      |
| AGL.AX     | AGL Energy Limited                                 | 571.00    | 10.810000      | 6,172.51     | 7.70         | 4,398.38        | 1,774.13                  | 40.34 %          | 0.43 %               |
| AMP.AX     | AMP Limited  | 6,015.00  | 1.130000       | 6,796.95     | 10.80        | 64,937.64       | (58,140.69)               | (89.53) %        | 0.47 %               |
| ANZ.AX     | Australia And New Zealand<br>Banking Group Limited | 3,247.00  | 23.710000      | 76,986.37    | 19.83        | 64,396.77       | 12,589.60                 | 19.55 %          | 5.36 %               |
| BHP.AX     | BHP Group Limited                                  | 244.00    | 44.990000      | 10,977.56    | 34.92        | 8,520.91        | 2,456.65                  | 28.83 %          | 0.76 %               |
| CBA.AX     | Commonwealth Bank Of Australia.                    | 958.00    | 100.270000     | 96,058.66    | 21.83        | 20,912.89       | 75,145.77                 | 359.33 %         | 6.69 %               |
| MQG.AX     | Macquarie Group Limited                            | 677.00    | 177.620000     | 120,248.74   | 69.32        | 46,930.71       | 73,318.03                 | 156.23 %         | 8.37 %               |
| NAB.AX     | National Australia Bank Limited                    | 2,343.00  | 26.370000      | 61,784.91    | 26.02        | 60,960.20       | 824.71                    | 1.35 %           | 4.30 %               |
| NCM.AX     | Newcrest Mining Limited                            | 377.00    | 26.420000      | 9,960.34     | 34.52        | 13,013.11       | (3,052.77)                | (23.46) %        | 0.69 %               |
| ORG.AX     | Origin Energy Limited -<br>Ordinary Fully Paid     | 1,344.00  | 8.410000       | 11,303.04    | 8.91         | 11,980.90       | (677.86)                  | (5.66) %         | 0.79 %               |
| SOL.AX     | Washington H Soul Pattinson & Company Limited      | 1,506.00  | 31.780000      | 47,860.68    | 22.49        | 33,867.06       | 13,993.62                 | 41.32 %          | 3.33 %               |
| WBC.AX     | Westpac Banking Corporation                        | 2,950.00  | 21.340000      | 62,953.00    | 21.90        | 64,609.12       | (1,656.12)                | (2.56) %         | 4.38 %               |
| WDS.AX     | Woodside Energy Group Ltd                          | 329.00    | 34.440000      | 11,330.76    | 43.60        | 14,344.14       | (3,013.38)                | (21.01) %        | 0.79 %               |
|            |  |           |                | 522,433.52   |              | 408,871.83      | 113,561.69                | 27.77 %          | 36.37 %              |
| Units in L | isted Unit Trusts (Australian)                     |           |                |              |              |                 |                           |                  |                      |
| AMP0557A   | U Amp Cp Cp Bnd Cl A                               | 18,589.55 | 1.001100       | 18,610.00    | 1.08         | 20,147.04       | (1,537.04)                | (7.63) %         | 1.30 %               |
| FID0011AL  | J Fidelity China Fund                              | 275.15    | 24.835900      | 6,833.60     | 26.04        | 7,166.00        | (332.40)                  | (4.64) %         | 0.48 %               |

# D Y HOLDINGS PTY LTD SUPERANNUATION FUND Investment Summary Report

| Investment                                       | Units     | Market Price | Market Value | Average Cost | Accounting Cost | Unrealised<br>Gain/(Loss) | Gain/<br>(Loss)% | Portfolio<br>Weight% |
|--|-----------|--------------|--------------|--------------|-----------------|---------------------------|------------------|----------------------|
| FID0007AU Fidelity Global Equity Fund            | 1,060.00  | 39.926900    | 42,322.51    | 11.79        | 12,500.00       | 29,822.51                 | 238.58 %         | 2.95 %               |
| FID0015AU Fidelity India Fund                    | 351.52    | 45.454800    | 15,978.27    | 20.39        | 7,166.00        | 8,812.27                  | 122.97 %         | 1.11 %               |
| BTA0544AU Macq Ws PI Income<br>Opportunities     | 39,761.43 | 0.922100     | 36,664.01    | 1.01         | 40,000.00       | (3,335.99)                | (8.34) %         | 2.55 %               |
| BTA0556AU Perpetual W/S Plus Div Inc Fd          | 39,984.01 | 1.009400     | 40,359.86    | 1.00         | 40,000.00       | 359.86                    | 0.90 %           | 2.81 %               |
| BTA0499AU PIMCO WS Pls Diversified Fix Int Fd    | 40,916.53 | 0.860400     | 35,204.58    | 0.98         | 40,008.00       | (4,803.42)                | (12.01) %        | 2.45 %               |
| PLA0001AU Platinum - European Fund               | 3,242.23  | 3.285400     | 10,652.02    | 2.52         | 8,166.00        | 2,486.02                  | 30.44 %          | 0.74 %               |
| PLA0003AU Platinum - Japan Fund                  | 1,891.15  | 4.476800     | 8,466.30     | 2.20         | 4,166.00        | 4,300.30                  | 103.22 %         | 0.59 %               |
| PLA0004AU Platinum Asia Fund                     | 6,359.87  | 2.249600     | 14,307.16    | 2.23         | 14,166.00       | 141.16                    | 1.00 %           | 1.00 %               |
| SCH0028AU Schroder Fix Inc Ws                    | 13,439.66 | 1.001100     | 13,454.44    | 1.12         | 15,000.00       | (1,545.56)                | (10.30) %        | 0.94 %               |
| SLF.AX Spdr S&p/Asx 200 Listed Property Fund     | 990.00    | 10.490000    | 10,385.10    | 22.02        | 21,800.79       | (11,415.69)               | (52.36) %        | 0.72 %               |
| SGP.AX Stockland                                 | 3,105.00  | 4.030000     | 12,513.15    | 3.23         | 10,031.10       | 2,482.05                  | 24.74 %          | 0.87 %               |
| VAN0004AU Vanguard Aus Prop Security Index       | 13,010.14 | 0.871400     | 11,337.04    | 1.65         | 21,429.00       | (10,091.96)               | (47.09) %        | 0.79 %               |
| VHY.AX Vanguard Australian Shares High Yield Etf | 530.00    | 67.630000    | 35,843.90    | 64.65        | 34,263.38       | 1,580.52                  | 4.61 %           | 2.50 %               |
| ZUR0061AU Zurich Gbl Them Sh F                   | 9,305.79  | 1.468800     | 13,668.34    | 1.07         | 10,000.00       | 3,668.34                  | 36.68 %          | 0.95 %               |
|  |           | _            | 326,600.28   |              | 306,009.31      | 20,590.97                 | 6.73 %           | 22.74 %              |
|  |           |              | 1,436,246.64 |              | 1,302,093.98    | 134,152.66                | 10.30 %          | 100.00 %             |

# D Y HOLDINGS PTY LTD SUPERANNUATION FUND Investment Income Report

| Investmen   | t  | Total<br>Income | Franked   | Unfranked | Interest/<br>Other | Franking<br>Credits | Foreign<br>Income | As<br>Foreign<br>Credits * 1 | ssessable Income<br>(Excl. Capital<br>Gains) * 2 |      | Other<br>Deductions | Distributed<br>Capital<br>Gains | Non-<br>Assessable<br>Payments |
|-------------|--|-----------------|-----------|-----------|--------------------|---------------------|-------------------|------------------------------|--|------|---------------------|---------------------------------|--------------------------------|
| Bank Acco   | ounts  |                 |           |           |                    |                     |                   |                              |  |      |                     |                                 |                                |
|             | Asgard eCash Account 0933                          | 64.83           |           |           | 64.83              | 0.00                | 0.00              | 0.00                         | 64.83  |      |                     | 0.00                            | 0.00                           |
|             | Macquarie Bank Account 2825                        | 1,138.16        |           |           | 1,138.16           | 0.00                | 0.00              | 0.00                         | 1,138.16   |      |                     | 0.00                            | 0.00                           |
|             |  | 1,202.99        |           |           | 1,202.99           | 0.00                | 0.00              | 0.00                         | 1,202.99   |      |                     | 0.00                            | 0.00                           |
| Shares in   | Listed Companies (Australian                       | 1)              |           |           |                    |                     |                   |                              |  |      |                     |                                 |                                |
| AGL.AX      | AGL Energy Limited                                 | 102.78          | 0.00      | 102.78    |                    | 0.00                |                   |                              | 102.78   |      | 0.00                |                                 |                                |
| AMP.AX      | AMP Limited  | 150.38          | 30.08     | 120.30    |                    | 12.89               |                   |                              | 163.27   |      | 0.00                |                                 |                                |
| ANZ.AX      | Australia And New Zealand<br>Banking Group Limited | 5,630.32        | 4,740.62  | 889.70    |                    | 2,031.69            | 0.00              | 0.00                         | 7,662.01   | 0.00 | 0.00                |                                 |                                |
| BHP.AX      | BHP Group Limited                                  | 955.38          | 955.38    | 0.00      |                    | 409.45              |                   |                              | 1,364.83   |      | 0.00                |                                 |                                |
| CBA.AX      | Commonwealth Bank Of Australia.                    | 4,023.60        | 4,023.60  | 0.00      |                    | 1,724.40            |                   |                              | 5,748.00   |      | 0.00                |                                 |                                |
| MQG.AX      | Macquarie Group Limited                            | 4,400.50        | 1,760.20  | 2,640.30  |                    | 754.37              |                   |                              | 5,154.87   |      | 0.00                |                                 |                                |
| NAB.AX      | National Australia Bank Limited                    | 3,537.93        | 3,537.93  | 0.00      |                    | 1,516.25            |                   |                              | 5,054.18   |      | 0.00                |                                 |                                |
| NCM.AX      | Newcrest Mining Limited                            | 306.56          | 306.56    | 0.00      |                    | 131.39              |                   |                              | 437.95   |      | 0.00                |                                 |                                |
| ORG.AX      | Origin Energy Limited - Ordinary<br>Fully Paid     | 443.52          | 388.08    | 55.44     |                    | 166.32              |                   |                              | 609.84   |      | 0.00                |                                 |                                |
| SOL.AX      | Washington H Soul Pattinson & Company Limited      | 1,415.64        | 1,415.64  | 0.00      |                    | 606.70              |                   |                              | 2,022.34   |      | 0.00                |                                 |                                |
| WBC.AX      | Westpac Banking Corporation                        | 3,953.00        | 3,953.00  | 0.00      |                    | 1,694.14            |                   |                              | 5,647.14   |      | 0.00                |                                 |                                |
| WDS.AX      | Woodside Energy Group Ltd                          | 1,235.05        | 1,235.05  | 0.00      |                    | 529.31              |                   |                              | 1,764.36   |      | 0.00                |                                 |                                |
|             |  | 26,154.66       | 22,346.14 | 3,808.52  |                    | 9,576.91            | 0.00              | 0.00                         | 35,731.57  | 0.00 | 0.00                |                                 |                                |
| Units in Li | sted Unit Trusts (Australian)                      |                 |           |           |                    |                     |                   |                              |  |      |                     |                                 |                                |
| AMP0557AL   | J Amp Cp Cp Bnd Cl A                               | 529.47          |           |           | 69.00              | 0.00                | 26.00             | 0.00                         | 95.00  |      | 0.00                | 0.00                            | 434.47                         |
| FID0011AU   | Fidelity China Fund                                | 441.63          | 0.00      | 0.00      | 0.00               | 0.00                | 252.04            | 22.89                        | 274.93   | 0.00 | 0.00                | 190.76                          | (1.17)                         |
| FID0007AU   | Fidelity Global Equity Fund                        | 172.61          | 0.00      | 0.00      | 0.23               | 0.00                | 172.38            | 55.62                        | 228.23   | 0.00 | 0.00                | 0.00                            | 0.00                           |
| FID0015AU   | Fidelity India Fund                                | 931.32          | 0.00      | 0.00      | 0.00               | 0.00                | 0.00              | 0.00                         | 0.00   | 0.00 | 0.00                | 930.00                          | 1.32                           |
| BTA0544AU   | Macq Ws PI Income Opportunities                    | 1,059.12        |           |           | 728.00             | 0.00                | 331.12            | 0.00                         | 1,059.12   |      | 0.00                | 0.00                            | 0.00                           |
| BTA0556AU   | Perpetual W/S Plus Div Inc Fd                      | 1,724.01        |           |           | 1,238.00           | 0.00                | 486.01            | 0.00                         | 1,724.01   |      | 0.00                | 0.00                            | 0.00                           |
| BTA0499AU   | PIMCO WS Pls Diversified Fix Int Fd                | 496.87          |           |           | 21.00              | 0.00                | 0.00              | 0.00                         | 21.00  |      | 0.00                | 0.00                            | 475.87                         |

# D Y HOLDINGS PTY LTD SUPERANNUATION FUND Investment Income Report

|           |  |           |           |           |           |           |          | Assessable Income |                |      | 0.1                 | Distributed | Non-       |
|-----------|--|-----------|-----------|-----------|-----------|-----------|----------|-------------------|----------------|------|---------------------|-------------|------------|
|           |  | Total     |           | Unfranked | Interest/ | Franking  | Foreign  | Foreign           | (Excl. Capital | TFN  | Other<br>Deductions | Capital     | Assessable |
| Investmer | nt   | Income    | Franked   |           | Other     | Credits   | Income   | Credits * 1       | Gains) * 2     |      |                     | Gains       | Payments   |
| PLA0001AL | Platinum - European Fund                     | 146.93    | 0.00      | 0.00      | 0.00      | 0.00      | 0.00     | 0.00              | 0.00           | 0.00 | 0.00                | 146.93      | 0.00       |
| PLA0003AL | Platinum - Japan Fund                        | 311.47    | 0.00      | 0.00      | 67.61     | 0.00      | 78.04    | 20.74             | 166.39         | 0.00 | 0.00                | 165.82      | 0.00       |
| PLA0004AL | Platinum Asia Fund                           | 160.31    | 0.00      | 0.00      | 0.00      | 0.00      | 160.29   | 22.62             | 182.91         | 0.00 | 0.00                | 0.02        | 0.00       |
| SCH0028AU | J Schroder Fix Inc Ws                        | 451.87    |           |           |           | 0.00      | 0.00     | 0.00              | 0.00           |      | 0.00                | 0.00        | 451.87     |
| SLF.AX    | Spdr S&p/Asx 200 Listed<br>Property Fund     | 771.67    | 29.87     | 7.40      | 203.58    | 16.77     | 6.67     | 0.47              | 264.76         | 0.00 | 0.00                | 430.60      | 93.55      |
| SGP.AX    | Stockland                                    | 813.51    | 0.00      | 0.00      | 516.20    | 0.00      | 0.00     | 0.00              | 516.20         | 0.00 | 0.00                | 72.60       | 224.71     |
| VAN0004AL | J Vanguard Aus Prop Security Index           | 522.90    | 38.00     | 5.00      | 168.00    | 18.00     | 6.00     | 0.00              | 235.00         |      | 0.00                | 299.00      | 6.90       |
| VHY.AX    | Vanguard Australian Shares High<br>Yield Etf | 1,807.36  | 1,651.50  | 107.97    | 16.67     | 749.24    | 16.03    | 0.00              | 2,541.41       | 0.00 | 0.00                | 35.73       | (20.53)    |
| ZUR0061AU | J Zurich Gbl Them Sh F                       | 64.89     |           |           | 6.00      | 0.00      | 58.89    | 23.00             | 87.89          |      | 0.00                | 0.00        | 0.00       |
|           |  | 10,405.94 | 1,719.37  | 120.37    | 3,034.29  | 784.01    | 1,593.47 | 145.34            | 7,396.85       | 0.00 | 0.00                | 2,271.46    | 1,666.99   |
|           |  | 37,763.59 | 24,065.51 | 3,928.89  | 4,237.28  | 10,360.92 | 1,593.47 | 145.34            | 44,331.41      | 0.00 | 0.00                | 2,271.46    | 1,666.99   |

| Total Assessable Income                 | 45,554.13 |
|---|-----------|
| Net Capital Gain                        | 1,222.72  |
| Assessable Income (Excl. Capital Gains) | 44,331.41 |

<sup>\* 1</sup> Includes foreign credits from foreign capital gains.

<sup>\*2</sup> Assessable Income in the SMSF Annual Return will be different as capital gains and losses from disposals of assets have not been included. For a breakdown of Distributed Capital Gains and Non-Assessable Payments refer to Distributions Reconciliation Report.

D Y HOLDINGS PTY LTD SUPERANNUATION FUND Compilation Report

We have compiled the accompanying special purpose financial statements of the D Y HOLDINGS PTY LTD SUPERANNUATION FUND which comprise the statement of financial position as at 30 June 2023, the operating statement for the year then ended, a

summary of significant accounting policies and other explanatory notes. The specific purpose for which the special purpose financial

statements have been prepared is set out in Note 1 to the financial statements.

The Responsibility of the Trustee(s)

The Trustee(s) of D Y HOLDINGS PTY LTD SUPERANNUATION FUND are solely responsible for the information contained in the

special purpose financial statements, the reliability, accuracy and completeness of the information and for the determination that the

financial reporting framework used is appropriate to meet their needs and for the purpose that the financial statements were

prepared.

**Our Responsibility** 

On the basis of information provided by the Trustee(s), we have compiled the accompanying special purpose financial statements in

accordance with the financial reporting framework as described in Note 1 to the financial statements and APES 315: Compilation of

Financial Information.

We have applied our expertise in accounting and financial reporting to compile these financial statements in accordance with the

financial reporting framework described in Note 1 to the financial statements. We have complied with the relevant ethical

requirements of APES 110: Code of Ethics for Professional Accountants.

**Assurance Disclaimer** 

Since a compilation engagement is not an assurance engagement, we are not required to verify the reliability, accuracy or

completeness of the information provided to us by management to compile these financial statements. Accordingly, we do not

express an audit opinion or a review conclusion on these financial statements.

The special purpose financial statements were compiled exclusively for the benefit of the trustees who are responsible for the

reliability, accuracy and completeness of the information used to compile them. We do not accept responsibility for the contents of

the special purpose financial statements.

**Coull & Prior Taxation Consultants** 

of

285 St Vincent Street, Port Adelaide, South Australia 5015

Signed:

Dated: /

: / /

# Yearly Projected Pension Calculation Report

As at 01 July 2023

| Member Name                | Member Code  | Pension Type          | Pension Start/<br>Conversion Date | Age (as at 01/07/2023) | Opening<br>Balance | Minimum<br>Amount | Maximum<br>Amount | Tax Free % | Min Tax Free<br>Payments | Min Taxable<br>Payments |
|----------------------------|--------------|-----------------------|-----------------------------------|------------------------|--------------------|-------------------|-------------------|------------|--------------------------|-------------------------|
| Stretton, Deryck Frederick | STRDER00001P | Account Based Pension | 20/08/2008                        | 73                     | 437,578.51         | 21,880.00         | N/A               | 50.91      | 11,139.11                | 10,740.89               |
| Stretton, Deryck Frederick | STRDER00004P | Account Based Pension | 01/03/2023                        | 73                     | 224,448.27         | 11,220.00         | N/A               | 100.00     | 11,220.00                | 0.00                    |
| Stretton, Deryck Frederick | STRDER00008P | Account Based Pension | 19/06/2023                        | 73                     | 53,004.41          | 2,650.00          | N/A               | 100.07     | 2,651.86                 | (1.86)                  |
|                            |              |                       |                                   | _                      | 715,031.19         | 35,750.00         |                   |            | 25,010.97                | 10,739.03               |
| Stretton, Yolande          | STRYOL00001P | Account Based Pension | 20/08/2008                        | 71                     | 344,659.31         | 17,230.00         | N/A               | 100.00     | 17,230.00                | 0.00                    |
| Stretton, Yolande          | STRYOL00002P | Account Based Pension | 01/07/2017                        | 71                     | 114,870.68         | 5,740.00          | N/A               | 82.00      | 4,706.80                 | 1,033.20                |
| Stretton, Yolande          | STRYOL00009P | Account Based Pension | 01/03/2023                        | 71                     | 226,328.57         | 11,320.00         | N/A               | 100.00     | 11,320.00                | 0.00                    |
| Stretton, Yolande          | STRYOL00010P | Account Based Pension | 19/06/2023                        | 71                     | 51,124.11          | 2,560.00          | N/A               | 100.07     | 2,561.79                 | (1.79)                  |
|                            |              |                       |                                   | _                      | 736,982.67         | 36,850.00         |                   |            | 35,818.59                | 1,031.41                |
|                            |              |                       |                                   | _                      | 1,452,013.86       | 72,600.00         |                   |            | 60,829.56                | 11,770.44               |