ABN 26488959202

# Financial Statements and Reports for the Year Ended 30 June 2020



Accrual Accounting & Taxation

Suite 2, 115 Currumburra Road

Ashmore QLD 4214

Phone: (07)5564 6884 Fax: (07)5564 6885

Email: admin@accrual.com.au

Compilation Report	1
Trustees Declaration	2
Detailed Operating Statement	3
Detailed Statement of Financial Position	5
Statement of Taxable Income	7
Members Summary	8
Members Statement	9
Investment Summary	11
Investment Summary with Market Movement	12
Investment Strategy	13
Notes to the Financial Statements	15
SMSF Annual Return	
General Ledger	21
Lodgement Declaration	33

# **Compilation Report**

We have compiled the accompanying special purpose financial statements of the Tom Butler Superannuation Fund which comprise the statement of financial position as at 30/06/2020 the operating statement for the year then ended, a summary of significant accounting policies and other explanatory notes. The specific purpose for which the special purpose financial statements have been prepared is set out in Note 1 to the financial statements.

#### The Responsibility of the Trustee

The Trustee of Tom Butler Superannuation Fund are solely responsible for the information contained in the special purpose financial statements, the reliability, accuracy and completeness of the information and for the determination that the financial reporting framework used is appropriate to meet their needs and for the purpose that the financial statements were prepared.

#### **Our Responsibility**

On the basis of information provided by the Trustee, we have compiled the accompanying special purpose financial statements in accordance with the financial reporting framework as described in Note 1 to the financial statements and APES 315: Compilation of Financial Information.

We have applied our expertise in accounting and financial reporting to compile these financial statements in accordance with the financial reporting framework described in Note 1 to the financial statements. We have complied with the relevant ethical requirements of APES 110: Code of Ethics for Professional Accountants.

#### Assurance Disclaimer

Since a compilation engagement is not an assurance engagement, we are not required to verify the reliability, accuracy or completeness of the information provided to us by management to compile these financial statements. Accordingly, we do not express an audit opinion or a review conclusion on these financial statements.

The special purpose financial statements were compiled exclusively for the benefit of the directors of the trustee company who are responsible for the reliability, accuracy and completeness of the information used to compile them. We do not accept responsibility for the contents of the special purpose financial statements.

Accrual Accounting and Taxation

of

Suite 2, 115 Currumburra Road, Ashmore, Queensland 4214

Signed:

Dated: 20/06/2019

## **Trustees Declaration**

The trustees have determined that the fund is not a reporting entity and that the special purpose financial statements should be prepared in accordance with the accounting policies described in Note 1 to the financial statements.

The trustees declare that:

- the financial statements and notes to the financial statements for the year ended 30 June 2020 present fairly, in all material respects, the financial position of the superannuation fund at 30 June 2020 and the results of its operations for the year ended on that date in accordance with the accounting policies described in Note 1 to the financial statements;
- (ii) the financial statements and notes to the financial statements have been prepared in accordance with the requirements of the trust deed; and
- (iii) the operation of the superannuation fund has been carried out in accordance with its trust deed and in compliance with the requirements of the Superannuation Industry (Supervision) Act 1993 and associated Regulations during the year ended 30 June 2020.

Specifically, the trustees declares that:

- in accordance with s120 of the Superannuation Industry (Supervision) Act 1993, no individual trustee has been or is a disqualified person;
- the fund has satisfactory title to all assets, all assets are unencumbered and free from charge as prescribed by s50 of the Superannuation Industry (Supervision) Act 1993 and reg13.14 of the Superannuation Industry (Supervision) Act 1994; and
- to the knowledge of the trustees, there have been no events or transactions subsequent to the balance date which could have a material impact on the and. Where such events have occurred, the effect of such events has been accounts and noted in the fund's financial statements.

Signed in accordance with a resolution of the trustees by:

Angela Cornford-Scott

Trustee

Dated this ...... day of ......2021

## Tom Butler Superannuation Fund Detailed Operating Statement

For the year ended 30 June 2020

	2020	2019
	\$	\$
Income		
Investment Income Dividends Received		
Australia And New Zealand Banking Group Limited	2,975.00	3,200.00
Bank Of Queensland Limited.	930.00	2,160.00
Commonwealth Bank Of Australia.	13,494.61	13,494.61
Origin Energy Limited	845.40	281.80
Shopping Centres Australasia Property Group	64.60	61.80
Westpac Banking Corporation	1,600.00	5,640.00
Woolworths Group Limited	4,120.00	4,200.00
	24,029.61	29,038.21
Interest Received	404.00	250.40
BOQ Acc 90503512 CBA Direct Investment-18082352	101.83 6,143.71	358.19 13,005.97
CDA Direct investment-10002352	6,245.54	13,364.16
	0,243.34	13,304.10
Total Income	30,275.15	42,402.37
Expenses		
Accountancy Fees	4,230.00	0.00
Advisor Fees	15,000.00	0.00
ASIC Fees	134.00	0.00
ATO Supervisory Levy	259.00	0.00
Auditor's Remuneration	700.00	0.00
Bank Charges Fines	12.50 1,050.00	25.00 0.00
Interest Paid - ATO General Interest	1,925.31	0.00
	23,310.81	25.00
Investment Expenses		
Metre Investments Pty Ltd	5,615.41	2,141.40
	5,615.41	2,141.40
Member Payments	0,010111	2,111.10
Pensions Paid		
Butler, Thomas - Pension (Account Based Pension)	45,570.00	93,349.85
	45,570.00	93,349.85
Investment Losses		
Realised Movements in Market Value		
Shares in Listed Companies (Australian)		
Renu Energy Limited	0.00	12,260.70
	0.00	12,260.70
Unrealised Movements in Market Value		
Shares in Listed Companies (Australian)		_
Aristocrat Leisure Limited	1,106.20	0.00
Australia And New Zealand Banking Group Limited	19,140.00	60.00
Bank Of Queensland Limited. Commonwealth Bank Of Australia.	10,080.00 31,731.26	1,980.00 (31,028.21)
Origin Energy Limited	4,142.46	(31,028.21) 7,664.96
Renu Energy Limited	41.00	(12,197.70)
		(12,101.0)

The accompanying notes form part of these financial statements.

## Tom Butler Superannuation Fund Detailed Operating Statement

For the year ended 30 June 2020

	2020	2019
	\$	\$
Shopping Centres Australasia Property Group	168.00	48.00
Westpac Banking Corporation	20,820.00	1,880.00
Woolworths Group Limited	(16,200.00)	(10,840.00)
	71,028.92	(42,432.95)
Changes in Market Values	71,028.92	(30,172.25)
Total Expenses	145,525.14	65,344.00
Benefits accrued as a result of operations before income tax	(115,249.99)	(22,941.63)
Income Tax Expense		
Income Tax Expense	(8,277.42)	(12,199.43)
Total Income Tax	(8,277.42)	(12,199.43)
Benefits accrued as a result of operations	(106,972.57)	(10,742.20)

The accompanying notes form part of these financial statements.

## Tom Butler Superannuation Fund Detailed Statement of Financial Position

As at 30 June 2020

	Note	2020	2019
		\$	\$
Assets			
Investments			
Interests in Partnerships (Australian)	2		
Metre Investments Pty Ltd		472,785.50	450,900.91
Investment	3		
8 Bellara St, Ashmore		1,000.00	0.00
Shares in Listed Companies (Australian)	4		
Aristocrat Leisure Limited		9,562.50	0.00
Australia And New Zealand Banking Group Limited		37,280.00	56,420.00
Bank Of Queensland Limited.		18,510.00	28,590.00
Commonwealth Bank Of Australia.		286,774.02	259,184.18
Origin Energy Limited		16,457.12	20,599.58
Renu Energy Limited		16.00	57.00
Shopping Centres Australasia Property Group		1,744.00	1,912.00
Westpac Banking Corporation		35,900.00	56,720.00
Woolworths Group Limited		149,120.00	132,920.00
Total Investments		1,029,149.14	1,007,303.67
Other Assets			
Bank Accounts 1	5		
BOQ Acc 90503512		34,317.21	34,215.38
CBA Direct Investment-18082352		837,607.63	870,869.79
GST Refundable		1,993.00	0.00
Income Tax Refundable		327.50	0.00
Total Other Assets		874,245.34	905,085.17
Total Assets		1,903,394.48	1,912,388.84
Less:			
Liabilities			
ATO Integrated client		5,453.68	2,906.68
Amounts owing to other persons			
Thomas Butler		115,068.73	0.00
GST Payable		0.00	650.00
Income Tax Payable		0.00	18,987.52
Total Liabilities		120,522.41	22,544.20
		1,782,872.07	1,889,844.64

The accompanying notes form part of these financial statements.

Refer to compilation report

## Tom Butler Superannuation Fund Detailed Statement of Financial Position

As at 30 June 2020

	Note	2020	2019
		\$	\$
Represented By :			
Liability for accrued benefits allocated to members' accounts	6, 7		
Butler, Thomas - Accumulation		48,574.74	52,101.45
Butler, Thomas - Pension (Account Based Pension)		1,734,297.33	1,837,743.19
Total Liability for accrued benefits allocated to members' accounts		1,782,872.07	1,889,844.64

The accompanying notes form part of these financial statements.

Refer to compilation report

## Tom Butler Superannuation Fund Statement of Taxable Income

For the year ended 30 June 2020

	2020 \$
Benefits accrued as a result of operations Add	(115,249.99)
Decrease in MV of investments	71,028.92
SMSF non deductible expenses	1,050.00
Pension Payments	45,570.00
Franking Credits	10,161.42
	127,810.34
SMSF Annual Return Rounding	(0.35)
Taxable Income or Loss	12,560.00
Income Tax on Taxable Income or Loss	1,884.00
Less	
Franking Credits	10,161.42
CURRENT TAX OR REFUND	(8,277.42)
Supervisory Levy	259.00
Income Tax Instalments Paid	(4,268.00)

AMOUNT DUE OR REFUNDABLE

(12,286.42)

# Tom Butler Superannuation Fund Members Summary Report As at 30 June 2020

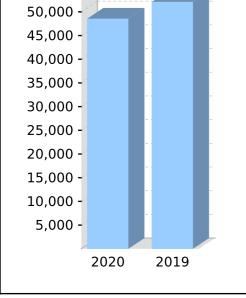
		Increases			Increases Decreases	Decreases					
Opening Balance	Contributions	Transfers In	Net Earnings	Insurance Proceeds	Pensions Paid	Contributions Tax	Taxes Paid	Benefits Paid/ Transfers Out	Insurance Premiums	Member Expenses	Closing Balance
Thomas Andrew	/ Butler (Age: 71)										
BUTTHO00004A	- Accumulation										
52,101.45			(1,642.71)				1,884.00				48,574.74
BUTTHO00005P	- Account Based Pe	ension - Tax Free: 0	0.00%								
1,837,743.19			(57,875.86)		45,570.00						1,734,297.33
1,889,844.64			(59,518.57)		45,570.00		1,884.00				1,782,872.07
1,889,844.64			(59,518.57)		45,570.00		1,884.00				1,782,872.07

## Tom Butler Superannuation Fund Members Statement

## Thomas Andrew Butler PO Box 3304 Australia Fair Southport, Queensland, 4215, Australia

Your Details		Nominated Beneficiaries	N/A
Date of Birth :	Provided	Vested Benefits	48,574.74
Age:	71	Total Death Benefit	48,574.74
Tax File Number:	Provided		
Date Joined Fund:	01/07/2013		
Service Period Start Date:	30/06/2018		
Date Left Fund:			
Member Code:	BUTTHO00004A		
Account Start Date	30/06/2017		
Account Phase:	Accumulation Phase		
Account Description:	Accumulation		

Your Balance		Your Detailed Account Summary		
Total Benefits	48,574.74		This Year	Last Year
Preservation Components		Opening balance at 01/07/2019	52,101.45	50,026.15
Preserved	50,000.00	Increases to Member account during the period		
Unrestricted Non Preserved	(1,425.26)	Employer Contributions		
Restricted Non Preserved		Personal Contributions (Concessional)		
Tax Components		Personal Contributions (Non Concessional)		
Tax Free		Government Co-Contributions		
Taxable	48,574.74	Other Contributions		
	-0,07-1.7-	Proceeds of Insurance Policies		
		Transfers In		
<b></b>		Net Earnings	(1,642.71)	2,294.30
		Internal Transfer In		
		Decreases to Member account during the period		
50,000 -		Pensions Paid		



Increases to Member account during the period		
Employer Contributions		
Personal Contributions (Concessional)		
Personal Contributions (Non Concessional)		
Government Co-Contributions		
Other Contributions		
Proceeds of Insurance Policies		
Transfers In		
Net Earnings	(1,642.71)	2,294.30
Internal Transfer In		
Decreases to Member account during the period		
Pensions Paid		
Contributions Tax		
Income Tax	1,884.00	219.00
No TFN Excess Contributions Tax		
Excess Contributions Tax		
Refund Excess Contributions		
Division 293 Tax		
Insurance Policy Premiums Paid		
Management Fees		
Member Expenses		
Benefits Paid/Transfers Out		
Superannuation Surcharge Tax		
Internal Transfer Out		
Closing balance at 30/06/2020	48,574.74	52,101.45

## Tom Butler Superannuation Fund Members Statement

Thomas Andrew Butler PO Box 3304 Australia Fair Southport, Queensland, 4215, Australia

Your Details		Nominated Beneficiaries	N/A
Date of Birth :	Provided	Vested Benefits	1,734,297.33
Age:	71	Total Death Benefit	1,734,297.33
Tax File Number:	Provided		
Date Joined Fund:	01/07/2013		
Service Period Start Date:	30/06/2018		
Date Left Fund:			
Member Code:	BUTTHO00005P		
Account Start Date	01/07/2013		
Account Phase:	Retirement Phase		
Account Description:	Account Based Pension		

Your Balance		Your Detailed Account Summary		
Total Benefits	1,734,297.33		This Year	Last Year
		Opening balance at 01/07/2019	1,837,743.19	1,850,560.69
Preservation Components				
Preserved	1,515,195.33	Increases to Member account during the period		
Unrestricted Non Preserved	219,102.00	Employer Contributions		
Restricted Non Preserved		Personal Contributions (Concessional)		
Tax Components		Personal Contributions (Non Concessional)		
Tax Free (0.00%)		Government Co-Contributions		
Taxable	1,734,297.33	Other Contributions		
	1,704,207.00	Proceeds of Insurance Policies		
		Transfers In		
		Net Earnings	(57,875.86)	80,532.35
		Internal Transfer In		
		Decreases to Member account during the period		
1,750,000 -		Pensions Paid	45,570.00	93,349.85
1 500 000		Contributions Tax		
1,500,000 -		Income Tax		
1,250,000 -		No TFN Excess Contributions Tax		
1,230,000		Excess Contributions Tax		
1,000,000 -		Refund Excess Contributions		
		Division 293 Tax		
750,000 -		Insurance Policy Premiums Paid		
		Management Fees		
500,000 -		Member Expenses		
		Benefits Paid/Transfers Out		
250,000 -		Superannuation Surcharge Tax		
		Internal Transfer Out		
2020	2019	Closing balance at 30/06/2020	1,734,297.33	1,837,743.19

# Tom Butler Superannuation Fund Investment Summary Report

As at 30 June 2020

Investmen	t	Units	Market Price	Market Value	Average Cost	Accounting Cost	Unrealised Gain/(Loss)	Gain/ (Loss)%	Portfolio Weight%
Cash/Bank	Accounts								
	BOQ Acc 90503512		34,317.210000	34,317.21	34,317.21	34,317.21			2.40 %
	CBA Direct Investment- 18082352		837,607.630000	837,607.63	837,607.63	837,607.63			58.69 %
				871,924.84		871,924.84		0.00 %	61.09 %
Interests in	n Partnerships (Australian)								
Metre Investments	Metre Investments Pty Ltd	1.00	0.000000	0.00	466,478.18	466,478.18	(466,478.18)	(100.00) %	0.00 %
				0.00		466,478.18	(466,478.18)	(100.00) %	0.00 %
Investmen	t								
8 Bellara St	8 Bellara St, Ashmore	1.00	0.000000	0.00	1,000.00	1,000.00	(1,000.00)	(100.00) %	0.00 %
				0.00		1,000.00	(1,000.00)	(100.00) %	0.00 %
Shares in I	Listed Companies (Australia	an)							
ALL.AX	Aristocrat Leisure Limited	375.00	25.500000	9,562.50	28.45	10,668.70	(1,106.20)	(10.37) %	0.67 %
ANZ.AX	Australia And New Zealand Banking Group Limited	2,000.00	18.640000	37,280.00	27.62	55,247.45	(17,967.45)	(32.52) %	2.61 %
BOQ.AX	Bank Of Queensland Limited.	3,000.00	6.170000	18,510.00	15.77	47,311.90	(28,801.90)	(60.88) %	1.30 %
CBA.AX	Commonwealth Bank Of Australia.	4,131.00	69.420000	286,774.02	44.85	185,269.76	101,504.26	54.79 %	20.09 %
ORG.AX	Origin Energy Limited	2,818.00	5.840000	16,457.12	6.30	17,752.25	(1,295.13)	(7.30) %	1.15 %
RNE.AX	Renu Energy Limited	1,000.00	0.016000	16.00	1.36	1,362.30	(1,346.30)	(98.83) %	0.00 %
SCP.AX	Shopping Centres Australasia Property Group	800.00	2.180000	1,744.00	1.44	1,151.76	592.24	51.42 %	0.12 %
WBC.AX	Westpac Banking Corporation	2,000.00	17.950000	35,900.00	19.74	39,476.81	(3,576.81)	(9.06) %	2.52 %
WOW.AX	Woolworths Group Limited	4,000.00	37.280000	149,120.00	20.58	82,320.70	66,799.30	81.15 %	10.45 %
				555,363.64		440,561.63	114,802.01	26.06 %	38.91 %
				1,427,288.48		1,779,964.65	(352,676.17)	(19.81) %	100.00 %

## Tom Butler Superannuation Fund Investment Summary with Market Movement

As at 30 June 2020

Investmen	t	Units	Market	Market	Average	Accounting		Unrealised	Realised
			Price	Value	Cost	Cost	Overall	Current Year	Movement
Cash/Ban	Accounts								
	BOQ Acc 90503512		34,317.210000	34,317.21	34,317.21	34,317.21			
	CBA Direct Investment-18082352		837,607.630000	837,607.63	837,607.63	837,607.63			
				871,924.84		871,924.84			
Interests i	n Partnerships (Australian)								
Metre Investments	Metre Investments Pty Ltd	1.00	0.000000	0.00	466,478.18	466,478.18	(466,478.18)	0.00	0.00
				0.00		466,478.18	(466,478.18)	0.00	0.00
Investmen	t								
8 Bellara St	8 Bellara St, Ashmore	1.00	0.000000	0.00	1,000.00	1,000.00	(1,000.00)	0.00	0.00
				0.00		1,000.00	(1,000.00)	0.00	0.00
Shares in	Listed Companies (Australian)								
ALL.AX	Aristocrat Leisure Limited	375.00	25.500000	9,562.50	28.45	10,668.70	(1,106.20)	(1,106.20)	0.00
ANZ.AX	Australia And New Zealand Banking Group Limited	2,000.00	18.640000	37,280.00	27.62	55,247.45	(17,967.45)	(19,140.00)	0.00
BOQ.AX	Bank Of Queensland Limited.	3,000.00	6.170000	18,510.00	15.77	47,311.90	(28,801.90)	(10,080.00)	0.00
CBA.AX	Commonwealth Bank Of Australia.	4,131.00	69.420000	286,774.02	44.85	185,269.76	101,504.26	(31,731.26)	0.00
ORG.AX	Origin Energy Limited	2,818.00	5.840000	16,457.12	6.30	17,752.25	(1,295.13)	(4,142.46)	0.00
RNE.AX	Renu Energy Limited	1,000.00	0.016000	16.00	1.36	1,362.30	(1,346.30)	(41.00)	0.00
SCP.AX	Shopping Centres Australasia Property Group	800.00	2.180000	1,744.00	1.44	1,151.76	592.24	(168.00)	0.00
WBC.AX	Westpac Banking Corporation	2,000.00	17.950000	35,900.00	19.74	39,476.81	(3,576.81)	(20,820.00)	0.00
WOW.AX	Woolworths Group Limited	4,000.00	37.280000	149,120.00	20.58	82,320.70	66,799.30	16,200.00	0.00
				555,363.64		440,561.63	114,802.01	(71,028.92)	0.00
				1,427,288.48		1,779,964.65	(352,676.17)	(71,028.92)	0.00

# **Projected Investment Strategy**

#### Overview

The aim of this strategy is to provide the Members with an income on retirement.

#### **Investment Objectives**

The Trustee will at all times act prudently to maximise the rate of return, subject to acceptable risk parameters, and maintenance of appropriate diversification across a broad range of assets.

Having considered the risk profile of the fund and the member's needs and circumstances, the trustee has adopted the following objectives for the investment of assets of the fund;

- to achieve an investment return (based on market values and net of tax and charges) that exceeds the CPI by at least 3% per annum when measured over a rolling 5 year period.
- to have a probability of zero or negative returns in any 12 Month period of less than one in five years; and
- have sufficient liquidity to meet liabilities as and when they fall due.

#### Investment Strategy

The fund will invest in a portfolio of assets according to market conditions and within the ranges specified below:

#### Asset Allocation

The targeted asset allocation will be in the following ranges:

Asset Class	Target Range	Benchmark
Australian Shares	25 - 35 %	30 %
International Shares	0 - 0 %	0 %
Cash	40 - 50 %	45 %
Australian Fixed Interest	0 - 0 %	0 %
International Fixed Interest	0 - 0 %	0 %
Mortgages	0 - 0 %	0 %
Direct Property	0 - 0 %	0 %
Listed Property	0 - 0 %	0 %
Other	20 - 30 %	25 %

Quality companies and trusts as supported by research and fundamental analysis will be selected. Direct investments in property, artwork and lease equipment may form part of the strategy provided there is sufficient basis for the decision.

#### Insurance

The Trustees have considered and consulted Professional Advice where necessary to ensure that all fund members have the correct type and level of insurance. Insurance may be held within or outside the SMSF.

#### **Review and Monitoring**

The trustees will monitor and review the fund's investment activities on a regular basis and to communicate with the members should they feel that any change in strategy is necessary in order to achieve the fund's objective.

Date: 01/07/2019

Angela Cornford-Scott

# **Projected Investment Strategy**

## Notes to the Financial Statements

For the year ended 30 June 2020

#### Note 1: Summary of Significant Accounting Policies

The trustees have prepared the financial statements on the basis that the superannuation fund is a non-reporting entity because there are no users dependent on general purpose financial statements. The financial statements are therefore special purpose financial statements that have been prepared in order to meet the requirements of the Superannuation Industry (Supervision) Act 1993 and associated Regulations, the trust deed of the fund and the needs of members.

The financial statements have been prepared on a cash basis and are based on historical costs, except for investments which have been measured at market value.

The following significant accounting policies, which are consistent with the policies applied in the previous period unless otherwise stated, have been adopted in the preparation of the financial statements.

The financial statements were authorised for issue by the Trustee(s).

#### a. Measurement of Investments

The fund initially recognises:

- (i) an investment when it controls the future economic benefits expected to flow from the asset. For financial assets, the trade date is considered to be the date on which control of the future economic benefits attributable to the asset passes to the fund; and
- (ii) a financial liability on the date it becomes a party to the contractual provisions of the instrument.

Investments of the fund have been measured at market value, which refers to the amount that a willing buyer could reasonably be expected to pay to acquire the asset from a willing seller if the following assumptions were made:

- that the buyer and the seller deal with each other at arm's length in relation to the sale;
- that the sale occurred after proper marketing of the asset; and
- that the buyer and the seller acted knowledgeably and prudentially in relation to the sale.

Market value has been determined as follows:

- (i) shares and other securities listed on the Australian Securities Exchange by reference to the relevant market quotations at the end of the reporting period;
- (ii) units in managed funds by reference to the unit redemption price at the end of the reporting period;
- (iii) fixed-interest securities by reference to the redemption price at the end of the reporting period;
- (iv) unlisted investments are stated at trustees' assessment based on estimated market value at balance date or where necessary, an external valuer's opinion; and
- (v) investment properties at the trustees' assessment of the market value or where necessary a qualified independent valuer's opinion at the end of reporting period.

Financial liabilities, such as trade creditors and other payables, are measured at the gross value of the outstanding balance at the end of the reporting period. The trustees have determined that the gross values of the fund's financial liabilities is equivalent to their market values. Any remeasurement changes in the gross values of non-current financial liabilities (including liabilities for members' accrued benefits) are recognised in the operating statement in the periods in which they occur.

#### b. Cash and Cash Equivalents

Cash and cash equivalents include cash on hand and at call, deposits with banks and short-term, highly liquid investments that are readily convertible to cash and subject to an insignificant risk of change in value.

#### c. Revenue

Revenue is recognised at the fair value of the consideration received or receivable.

#### Interest revenue

Interest revenue is recognised in respect of fixed-interest securities, and cash and cash equivalent balances. Interest revenue is recognised upon receipt.

## Notes to the Financial Statements

For the year ended 30 June 2020

#### **Dividend revenue**

Dividend revenue is recognised when the dividend has been paid or, in the case of dividend reinvestment schemes, when the dividend is credited to the benefit of the fund.

#### **Rental revenue**

Rental revenue arising from operating leases on investment properties is recognised upon receipt.

#### **Distribution revenue**

Distributions from unit trusts and managed funds are recognised as at the date the unit value is quoted ex-distribution and if not received at the end of the reporting period, are reflected in the statement of financial position as a receivable at market value.

#### Remeasurement changes in market values

Remeasurement changes in the market values of assets are recognised as income and determined as the difference between the market value at year-end or consideration received (if sold during the year) and the market value as at the prior year-end or cost (if acquired during the period).

#### d. Liability for Accrued Benefits

The liability for accrued benefits represents the fund's present obligation to pay benefits to members and beneficiaries, and has been calculated as the difference between the carrying amount of the assets and the carrying amount of the other payables and income tax liabilities as at the end of the reporting period.

#### e. Goods and Services Tax (GST)

Revenues, expenses and assets are recognised net of the amount of GST, except where the amount of GST incurred is not recoverable from the Australian Taxation Office (ATO).

The net amount of GST recoverable from, or payable to, the ATO is included with other receivables or other payables in the statement of financial position.

#### f. Critical Accounting Estimates and Judgements

The preparation of financial statements requires the trustees to make judgements, estimates and assumptions that affect the application of accounting policies and the reported amounts of assets and liabilities, income and expenses. Actual results may differ from these estimates.

Estimates and underlying assumptions are reviewed on an ongoing basis. Revisions to accounting estimates are recognised in the period in which the estimate is revised and in any future period affected.

#### Note 2: Interests in Partnerships (Australian)

	2020 \$	2019 \$
Metre Investments Pty Ltd	472,785.50	450,900.91
	472,785.50	450,900.91
Note 3: Investment		
	2020 \$	2019 \$
8 Bellara St, Ashmore	1,000.00	0.00

## Notes to the Financial Statements

For the year ended 30 June 2020

	1,000.00	0.00
Note 4: Shares in Listed Companies (Australian)	2020 \$	2019 \$
Aristocrat Leisure Limited	9,562.50	0.00
Australia And New Zealand Banking Group Limited	37,280.00	56,420.00
Bank Of Queensland Limited.	18,510.00	28,590.00
Commonwealth Bank Of Australia.	286,774.02	259,184.18
Origin Energy Limited	16,457.12	20,599.58
Renu Energy Limited	16.00	57.00
Shopping Centres Australasia Property Group	1,744.00	1,912.00
Westpac Banking Corporation	35,900.00	56,720.00
Woolworths Group Limited	149,120.00	132,920.00
	555,363.64	556,402.76

#### Note 6: Liability for Accrued Benefits

	2020 \$	2019 \$
Liability for accrued benefits at beginning of year	1,889,844.64	1,900,586.84
Benefits accrued as a result of operations	(106,972.57)	(10,742.20)
Current year member movements	0.00	0.00
Liability for accrued benefits at end of year	1,782,872.07	1,889,844.64

#### Note 7: Vested Benefits

Vested benefits are benefits that are not conditional upon continued membership of the fund (or any factor other than resignation from the plan) and include benefits which members were entitled to receive had they terminated their fund membership as at the end of the reporting period.

	2020 \$	2019
Vested Benefits	1,782,872.07	1,889,844.64

#### Note 8: Guaranteed Benefits

# Notes to the Financial Statements

For the year ended 30 June 2020

No guarantees have been made in respect of any part of the liability for accrued benefits.

#### Note 9: Dividends

	2020 \$	2019 \$
Australia And New Zealand Banking Group Limited	2,975.00	3,200.00
Bank Of Queensland Limited.	930.00	2,160.00
Commonwealth Bank Of Australia.	13,494.61	13,494.61
Origin Energy Limited	845.40	281.80
Shopping Centres Australasia Property Group	64.60	61.80
Westpac Banking Corporation	1,600.00	5,640.00
Woolworths Group Limited	4,120.00	4,200.00
	24,029.61	29,038.21

Note 10: Changes in Market ValuesUnrealised Movements in Market Va	2020	2019
	\$	\$
Shares in Listed Companies (Australian) Aristocrat Leisure Limited	(1,106.20)	0.00
Australia And New Zealand Banking Group Limited	(19,140.00)	(60.00)
Bank Of Queensland Limited.	(10,080.00)	(1,980.00)
Commonwealth Bank Of Australia.	(31,731.26)	31,028.21
Origin Energy Limited	(4,142.46)	(7,664.96)
Renu Energy Limited	(41.00)	12,197.70
Shopping Centres Australasia Property Group	(168.00)	(48.00)
Westpac Banking Corporation	(20,820.00)	(1,880.00)
Woolworths Group Limited	16,200.00	10,840.00
	(71,028.92)	42,432.95
Total Unrealised Movement	(71,028.92)	42,432.95
Realised Movements in Market Value	2020	2019
	\$	\$
Shares in Listed Companies (Australian) Renu Energy Limited	0.00	(12,260.70)

# Notes to the Financial Statements

For the year ended 30 June 2020

	0.00		(12,260.70)
Total Realised Movement	0.00		(12,260.70)
Changes in Market Values	(71,028.92)		30,172.25
Note 11: Income Tax Expense	0000		0010
The components of tax expense comprise	2020 \$		2019 \$
Current Tax	(8,277.42)		(12,199.43)
Income Tax Expense	(8,277.42)		(12,199.43)
The prima facie tax on benefits accrued before income tax is reconcile	d to the income tax as	follows:	
Prima facie tax payable on benefits accrued before income tax at 15%	(17,287.50)		(5,691.24)
Less: Tax effect of:			
Increase in MV of Investments	0.00		6,364.94
Exempt Pension Income	0.00		7,995.00
Realised Accounting Capital Gains	0.00		(1,839.11)
Add: Tax effect of:			
Decrease in MV of Investments	10,654.34		0.00
SMSF Non-Deductible Expenses	157.50		315.90
Pension Payments	6,835.50		14,002.48
Franking Credits	1,524.21		1,862.76
Rounding	(0.05)		2,249.93
Income Tax on Taxable Income or Loss	1,884.00		219.00
Less credits:			
Franking Credits	10,161.42		12,418.43
Current Tax or Refund	(8,277.42)		(12,199.43)

# Notes to the Financial Statements

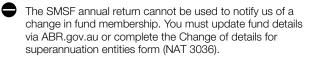
For the year ended 30 June 2020

## Self-managed superannuation 2020 fund annual return

#### Who should complete this annual return?

Only self-managed superannuation funds (SMSFs) can complete this annual return. All other funds must complete the Fund income tax return 2020 (NAT 71287).

The Self-managed superannuation fund annual return instructions 2020 (NAT 71606) (the instructions) can assist you to complete this annual return.



#### To complete this annual return

■ Print clearly, using a BLACK pen only.



■ Place X in ALL applicable boxes.

Postal address for annual returns:

Australian Taxation Office GPO Box 9845 [insert the name and postcode of your capital city]

For example;

Australian Taxation Office **GPO Box 9845** SYDNEY NSW 2001

To assist processing, write the fund's TFN at

## Section A: Fund information

#### 1 Tax file number (TFN)

the top of pages 3, 5, 7 and 9. The ATO is authorised by law to request your TFN. You are not obliged to quote your TFN but not quoting it could increase the chance of delay or error in processing your annual return. See the Privacy note in the Declaration.

#### 2 Name of self-managed superannuation fund (SMSF)

#### 3 Australian business number (ABN) (if applicable)

#### 4 **Current postal address**

Sub	urb/town			State/territory	Postcode
5	Annual return status Is this an amendment to the SMSF's 2020 return?	A No	Yes		
	Is this the first required return for a newly registered SMSF?	B No	Yes		

6 SMSF auditor Auditor's name Title: Mr Mrs Miss Ms Other Family name		
First given name Other given names		
SMSF Auditor Number Auditor's phone number		
Postal address		
Suburb/town	State/territory	Postcode
Day     Month     Year       Date audit was completed     A     /     /		
Was Part A of the audit report qualified?BNoYes		
Was Part B of the audit report qualified? C No Yes		
If Part B of the audit report was qualified, have the reported issues been rectified? <b>D</b> No Yes		

#### 7 Electronic funds transfer (EFT)

We need your self-managed super fund's financial institution details to pay any super payments and tax refunds owing to you.

#### A Fund's financial institution account details

This account is used for super contributions and rollovers. Do not provide a tax agent account here. Fund BSB number Fund account number

Fund account name

I would like my tax refunds made to this account. Go to C.

#### B Financial institution account details for tax refunds

This account is used for tax refunds. You can provide a tax agent account here. BSB number Account number Account name

#### C Electronic service address alias

Provide the electronic service address alias (ESA) issued by your SMSF messaging provider. (For example, SMSFdataESAAlias). See instructions for more information.

8	Status	s of SMSF	Australian superannuation fu	ind <b>A No</b>	Yes	Fund benefit structure <b>B</b>	Code		
			e fund trust deed allow acceptance vernment's Super Co-contribution a Low Income Super Amoun	ind CNC	Yes				
9	Was t No		bund up during the income year If yes, provide the date on which the fund was wound up	ear? Month	Year	Have all tax lodgment and payment obligations been met? <b>No</b>	Yes		
10	<b>Exempt current pension income</b> Did the fund pay retirement phase superannuation income stream benefits to one or more members in the income year?								
	To claim a tax exemption for current pension income, you must pay at least the minimum benefit payment under the law. Record exempt current pension income at Label <b>A</b> .								
	No Go to Section B: Income.								
	Yes Exempt current pension income amount A \$								
	Which method did you use to calculate your exempt current pension income?								
			Segregated assets method <b>B</b>						
	Unsegregated assets method <b>C</b> ) Was an actuarial certificate obtained? <b>D</b> Yes								
	Did the fund have any other income that was assessable?								
	E Yes	<b>E</b> Yes Go to Section B: Income.							
	No	No Choosing 'No' means that you do not have any assessable income, including no-TFN quoted contributions. Go to Section C: Deductions and non-deductible expenses. (Do <b>not</b> complete Section B: Income.)							
	-		tled to claim any tax offsets, you ca ion D: Income tax calculation staten						

## Section B: Income

Do not complete this section if all superannuation interests in the SMSF were supporting superannuation income streams in the retirement phase for the entire year, there was no other income that was assessable, and you have not realised a deferred notional gain. If you are entitled to claim any tax offsets, you can record these at Section D: Income tax calculation statement.

notional gain. If you are entitled to cla	im any t	ax offsets	s, you can	record	d these at Section D: Income tax calculation statement.
11 Income Did you have a capital gains t (CGT) event during the yea		No	Yes	\$10 201	e total capital loss or total capital gain is greater than 0,000 or you elected to use the transitional CGT relief in 7 and the deferred notional gain has been realised, nplete and attach a <i>Capital gains tax (CGT) schedule</i> <b>2020</b>
Have you applied exemption or rollove	an M er? M	No	Yes		
		Net	capital gai	n A	\$
Gross rent and oth	ner leasir	ng and hi	iring incom	е В	\$
		G	ross interes	st C	\$
F	orestry r		l investmer eme incom		\$
Gross foreign income					Loss
D1 \$		Net for	eign incom	e D	\$
Australian franking credits fro	om a Ne	w Zealar	nd compar	y E	\$
			ansfers fror oreign func		\$
			nents wher I not quote		\$
Calculation of assessable contribution Assessable employer contribution			s distributio partnership		\$
R1 \$		*Unfrank	ked dividen amour		\$
plus Assessable personal contribution <b>R2 \$</b>	ns	*Frank	ked dividen amour	d K	\$
<i>plus **</i> No-TFN-quoted contributions <b>R3 \$</b>	6	*Divide	end frankin cred	g I	\$
(an amount must be included even if it less Transfer of liability to life insurance	,		*Gross tru: distributior		
company or PST		cc	Assessabl ontribution (R1 plus R us R3 less R	s R	\$
Calculation of non-arm's length inc *Net non-arm's length private company di U1 \$		*0	ther incom	e S	\$
plus *Net non-arm's length trust distribu	tions	due to d	able incom changed ta atus of fun	×Т	\$
plus *Net other non-arm's length incor U3 \$	me	len (subject to	t non-arm gth incom 45% tax rat s U2 plus U3	U	\$
#This is a mandatory label.	(		SS INCOM abels <b>A</b> to <b>U</b>		Loss
*If an amount is entered at this label,			sion incom		\$
check the instructions to ensure the correct tax treatment has		SESSAB 1E (W less			Loss
been applied.			/		

# Section C: Deductions and non-deductible expenses

#### 12 Deductions and non-deductible expenses

Under 'Deductions' list all expenses and allowances you are entitled to claim a deduction for. Under 'Non-deductible expenses', list all other expenses or normally allowable deductions that you cannot claim as a deduction (for example, all expenses related to exempt current pension income should be recorded in the 'Non-deductible expenses' column).

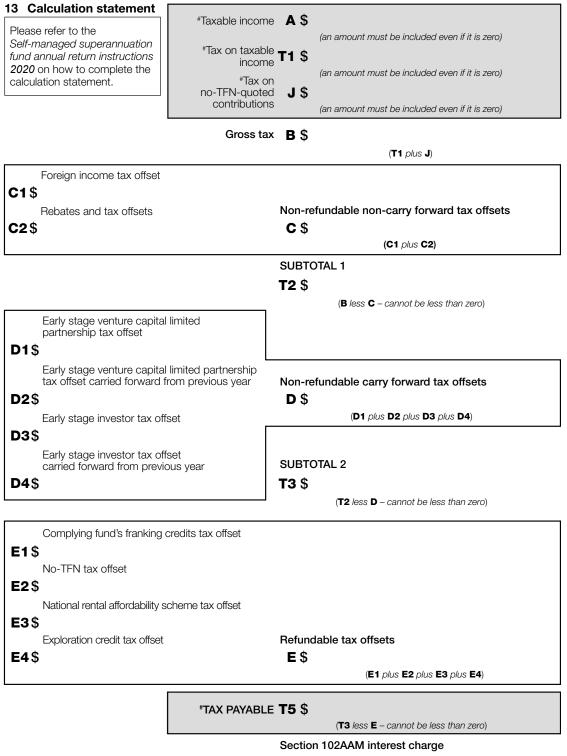
	DEDUCTIONS	NON-DEDUCTIBLE EXPENSES
Interest expenses within Australia	A1 \$	A2 \$
Interest expenses overseas	ЫŞ	B2 \$
Capital works expenditure	D1 \$	D2 \$
Decline in value of depreciating assets		E2 \$
Insurance premiums – members	F1 \$	F2 \$
SMSF auditor fee	H1 \$	H2 \$
Investment expenses	l1 \$	12 \$
Management and administration expenses		J2 \$
Forestry managed investment scheme expense	U1 \$	U2 \$
Other amounts	L1 \$	L2 \$
Tax losses deducted	M1 \$	

	TOTAL DEDUCTIONS		TOTAL NON-DEDUCTIBLE EXPENSES
	N \$		<b>Y</b> \$
	(Total <b>A1</b> to <b>M1</b> )		(Total <b>A2</b> to <b>L2</b> )
	<b>#TAXABLE INCOME OR LOSS</b>	Loss	TOTAL SMSF EXPENSES
	<b>O</b> \$		Z \$
<sup>#</sup> This is a mandatory label.	(TOTAL ASSESSABLE INCOME less TOTAL DEDUCTIONS)		(N plus Y)


## Section D: Income tax calculation statement

#### #Important:

Section B label **R3**, Section C label **O** and Section D labels **A,T1**, **J**, **T5** and **I** are mandatory. If you leave these labels blank, you will have specified a zero amount.



		(H1 plus H2 plus H3 plus H5 plus H6 plus H8)	
<b>H8</b> \$	6	H\$	
	Credit for foreign resident capital gains withholding amounts	Eligible credits	
<b>H6</b> \$			
	Credit for interest on no-TFN tax offset		
<b>H5</b> \$	;		
	Credit for TFN amounts withheld from payments from closely held trusts		
Н3\$	6		
	Credit for tax withheld – where ABN or TFN not quoted (non-individual)		
H2\$	6		
	Credit for tax withheld – foreign resident withholding (excluding capital gains)		
H1\$	6		
	Credit for interest on early payments – amount of interest		



## Section E: Losses

## 14 Losses

If total loss is greater than \$100,000, complete and attach a Losses schedule 2020. Tax losses carried forward U \$

Net capital losses carried forward to later income years

## Section F: Member information

#### **MEMBER 1**

Title: Mr Mrs Miss Ms Other

Family name

First given name


Other given names

Date of birth

#### Member's TFN

See the Privacy note in the Declaration.

OPENING ACCOUNT BALANCE \$ Contributions Proceeds from primary residence disposal Refer to instructions for completing these labels. н \$ Employer contributions Receipt date Day Month Yea A \$ H1 ABN of principal employer Assessable foreign superannuation fund amount A1 L \$ Personal contributions Non-assessable foreign superannuation fund amount **B** \$ J S CGT small business retirement exemption Transfer from reserve: assessable amount С Κ \$ CGT small business 15-year exemption amount Transfer from reserve: non-assessable amount D \$ Personal injury election Contributions from non-complying funds and previously non-complying funds Е \$ Т Spouse and child contributions Any other contributions (including Super Co-contributions and Low Income Super Amounts) F \$ Other third party contributions G \$ Μ \$



Page 8

#### **MEMBER 2**

Title: Mr Other Mrs Miss Ms Family name

First given name

Other given names

Member's TFN See the Privacy note in the Declaration.

Date of birth

Refer to instructions f	or completing these labels.	Proceeds from primary residence disposal
Employer contributi	005	De e siste dete
A \$		Hecelpt date Day Month Year
ABN of principal en	nplover	Assessable foreign superannuation fund amount
A1		
Personal contribution	ons	Non-assessable foreign superannuation fund amoun
<b>B</b> \$		J
CGT small business	s retirement exemption	Transfer from reserve: assessable amount
<b>C</b> \$		K \$
CGT small business	s 15-year exemption amount	Transfer from reserve: non-assessable amount
D \$		L \$
Personal injury elec	tion	Contributions from non-complying funds
E \$		and previously non-complying funds
Spouse and child c	ontributions	T \$
F \$		Any other contributions
Other third party co	ntributions	(inćluding Super Co-contributions and Low Income Super Amounts)
G \$		M \$

	TOTAL CONTRIBUTIO	NS <b>N</b> \$	
		(Sum of labels A to M)	
Other t	ransactions A	Allocated earnings or losses <b>O \$</b>	Loss
S1 \$	Accumulation phase account balance	Inward rollovers and <b>P \$</b> transfers	
	Retirement phase account balance – Non CDBIS	Outward rollovers and <b>Q \$</b> transfers	Code
<b>S2</b> \$		Lump Sum payments <b>R1 \$</b>	Code
	Retirement phase account balance – CDBIS	Income stream <b>R2 \$</b> payments	Code
	TRIS Count CLOSING ACC	COUNT BALANCE <b>S</b> \$	]
		( <b>S1</b> plus <b>S2</b> plus <b>S3</b> )	
	Accumul	lation phase value X1 \$	
	Retire	ment phase value X2 \$	
	Outstanding borrowing arra	g limited recourse angement amount <b>Y</b> \$	

#### **MEMBER 3**

Title: Mr Mrs Miss Ms Other Family name

First given name

Other given names

Member's TFN See the Privacy note in the Declaration.

Date of birth

ntributions	OPENING ACCOUNT BALA	NCE \$	
Refer to instruction	s for completing these labels.	Proceeds from primary residence disposal	
Employer contrib	utions	Receipt date Day Month Year	
<b>A</b> \$		H1 / /	
ABN of principal	employer	Assessable foreign superannuation fund amount	
A1		I \$	
Personal contribu	utions	Non-assessable foreign superannuation fund amoun	
В\$		J \$	
CGT small busine	ess retirement exemption	Transfer from reserve: assessable amount	
<b>C</b> \$		К \$	
CGT small busine	ess 15-year exemption amount	Transfer from reserve: non-assessable amount	
D \$		L \$	
Personal injury el	ection	Contributions from non-complying funds	
Е\$		and previously non-complying funds	
Spouse and child	l contributions	Т \$	
F \$		Any other contributions	
Other third party	contributions	(including Super Co-contributions and Low Income Super Amounts)	
<b>G</b> \$		M \$	

	TOTAL CONTRIBUTIONS	5 N\$			
		(Sum of labels A to	<b>M</b> )		
Other t	Other transactions Allocated earnings or losses O \$				
S1 \$	Accumulation phase account balance	Inward rollovers and P\$ transfers			
	Retirement phase account balance – Non CDBIS	Outward rollovers and transfers		Code	
<b>S2</b> \$		Lump Sum payments R1 \$		Obde	
	Retirement phase account balance – CDBIS	Income stream <b>R2 \$</b> payments		Code	
г	TRIS Count CLOSING ACCC	UNT BALANCE <b>S</b> \$		7	
			(S1 plus S2 plus S3)		
	Accumulat	ion phase value <b>X1 \$</b>			
	Retirem	ent phase value <b>X2 \$</b>			

#### **MEMBER 4**

Title: Mr Mrs Miss Ms Other Family name

First given name

Other given names

Γ

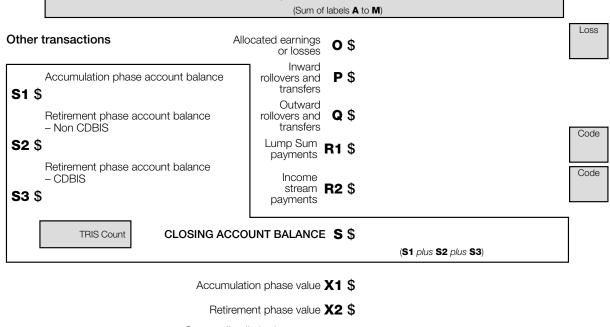
Member's TFN See the Privacy note in the Declaration.

Date of birth

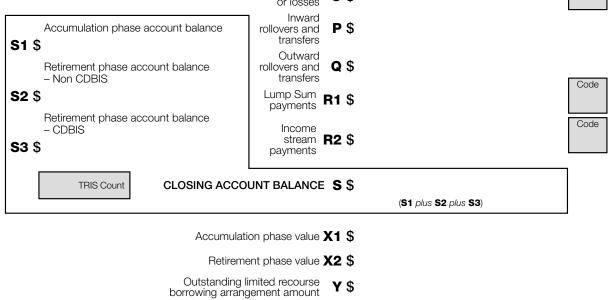
Contributions	OPENING ACCOUNT BALA	NCE \$
Refer to instructions	s for completing these labels.	Proceeds from primary residence disposal H \$
Employer contribution	utions	Receipt date Day Month Year
<b>A</b> \$		H1 / /
ABN of principal e	employer	Assessable foreign superannuation fund amount
A1		I \$
Personal contribu	tions	Non-assessable foreign superannuation fund amoun
В\$		J
CGT small busine <b>C</b> \$	ess retirement exemption	Transfer from reserve: assessable amount
CGT small busine <b>D</b>	ss 15-year exemption amount	Transfer from reserve: non-assessable amount
Personal injury ele <b>E \$</b>	ection	Contributions from non-complying funds and previously non-complying funds
Spouse and child	contributions	Т\$
F \$		Any other contributions (including Super Co-contributions and
Other third party of	contributions	Low Income Super Amounts)
G \$		M \$

	TOTAL CONTRIBUTIO	IONS N \$ (Sum of labels A to M)	
l Other t	ransactions	Allocated earnings or losses <b>0</b> \$	Loss
S1 \$	Accumulation phase account balance	Inward rollovers and <b>P \$</b> transfers	
	Retirement phase account balance – Non CDBIS	Outward rollovers and <b>Q</b> \$ transfers	Quala
<b>S2</b> \$		Lump Sum <b>R1 \$</b>	Code
	Retirement phase account balance – CDBIS	Income stream <b>R2 \$</b> payments	Code
	TRIS Count CLOSING AC	CCOUNT BALANCE SS (S1 plus S2 plus S3)	
	Accum	nulation phase value <b>X1</b> \$	
	Reti	irement phase value X2 \$	
		Ing limited recourse Y\$	

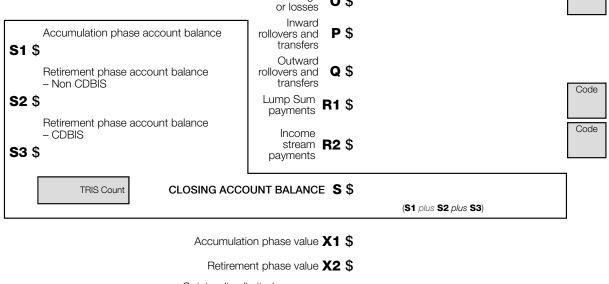
ection G: Supplementary member information				
Mr Mrs Miss Ms Other	Account status			
ly name				
given name Other gi	iven names			
nber's TFNDate of birththe Privacy note in the Declaration.	If deceased, date of death Day Month Year / /			
Contributions OPENING ACCOUNT BALAN	ICE \$			
Refer to instructions for completing these labels.	Proceeds from primary residence disposal <b>H</b>			
Employer contributions	Receipt date Day Month Year <b>H1</b> / / Assessable foreign superannuation fund amount			
A \$				
ABN of principal employer				
A1	I \$			
Personal contributions <b>B</b> \$	Non-assessable foreign superannuation fund amount J			
CGT small business retirement exemption	Transfer from reserve: assessable amount			
<b>C</b> \$	К \$			
CGT small business 15-year exemption amount	Transfer from reserve: non-assessable amount			
D \$	L \$			
Personal injury election	Contributions from non-complying funds			
E \$	and previously non-complying funds			
Spouse and child contributions	T \$			
	Any other contributions			
F \$	(including Super Co-contributions and			
<ul><li>F \$</li><li>Other third party contributions</li><li>G \$</li></ul>	(including Super Co-contributions and Low Income Super Amounts) M \$			



MEMBER 6         Title:       Mr       Mrs       Miss       Ms       Other         Family name	Account status
First given name Other gi	ven names
Member's TFN Date of birth See the Privacy note in the Declaration.	If deceased, date of death Day Month Year / /
Contributions OPENING ACCOUNT BALAN	ICE \$
Refer to instructions for completing these labels.	Proceeds from primary residence disposal
Employer contributions <b>A</b>	Receipt date Day Month Year H1 / /
ABN of principal employer A1	Assessable foreign superannuation fund amount  Superannuation fund amount
Personal contributions <b>B</b>	Non-assessable foreign superannuation fund amount J \$
CGT small business retirement exemption <b>C</b>	Transfer from reserve: assessable amount
CGT small business 15-year exemption amount D \$	Transfer from reserve: non-assessable amount
Personal injury election <b>E</b> \$	Contributions from non-complying funds and previously non-complying funds
Spouse and child contributions <b>F</b> \$ Other third party contributions	<b>T</b> \$ Any other contributions (including Super Co-contributions and Low Income Super Amounts)
G \$	M \$
TOTAL CONTRIBUTIONS N \$	um of labels <b>A</b> to <b>M</b> )
Other transactions Allocated earn or los	

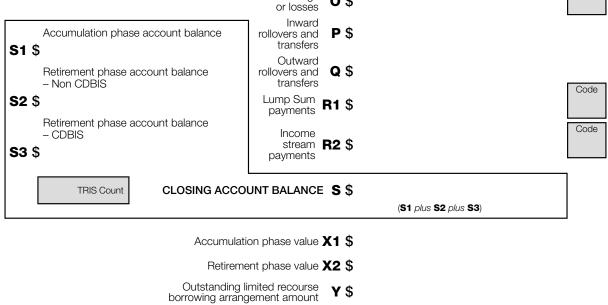


<b>IEMBER 7</b> itle: Mr Mrs Miss Ms Other amily name	Account status
rst given name Other g	viven names
Iember's TFN         Date of birth           ee the Privacy note in the Declaration.         Date of birth	If deceased, date of death Day Month Year
Contributions OPENING ACCOUNT BALAN	NCE \$
Refer to instructions for completing these labels.	Proceeds from primary residence disposal
Employer contributions <b>A \$</b> ABN of principal employer	Receipt date <sub>Day Month Year</sub> H1 / / Assessable foreign superannuation fund amount
A1 Personal contributions B \$	I \$ Non-assessable foreign superannuation fund amount J \$
CGT small business retirement exemption C \$ CGT small business 15-year exemption amount	Transfer from reserve: assessable amount <b>K</b>
D \$ Personal injury election	Transfer from reserve: non-assessable amount L \$ Contributions from non-complying funds
E \$ Spouse and child contributions	and previously non-complying funds <b>T</b>
<ul><li>F \$</li><li>Other third party contributions</li><li>G \$</li></ul>	Any other contributions (including Super Co-contributions and Low Income Super Amounts) M\$
TOTAL CONTRIBUTIONS N\$	Sum of labels <b>A</b> to <b>M</b> )
ther transactions Allocated earn	Loss



Outstanding limited recourse borrowing arrangement amount  $\ensuremath{ Y \ }$ 

<b>/IEMBER 8</b> itle: Mr Mrs Miss Ms Other amily name	Account status
irst given name Other gi	ven names
Member's TFN Date of birth Declaration.	If deceased, date of death Day Month Year / /
Contributions OPENING ACCOUNT BALAN	ICE \$
Refer to instructions for completing these labels.	Proceeds from primary residence disposal <b>H</b>
Employer contributions	Receipt date <sub>Day Month Year</sub>
ABN of principal employer <b>A1</b>	Assessable foreign superannuation fund amount
Personal contributions <b>B</b> \$	Non-assessable foreign superannuation fund amount J \$
CGT small business retirement exemption C \$	J Ф Transfer from reserve: assessable amount <b>K \$</b>
CGT small business 15-year exemption amount D \$	Transfer from reserve: non-assessable amount L \$
Personal injury election E \$	Contributions from non-complying funds and previously non-complying funds <b>T \$</b>
Spouse and child contributions <b>F</b> \$ Other third party contributions	<ul> <li>Φ</li> <li>Any other contributions (including Super Co-contributions and Low Income Super Amounts)</li> </ul>
G \$	M \$
TOTAL CONTRIBUTIONS N \$	um of labels <b>A</b> to <b>M</b> )
Other transactions Allocated earn	Loss



Sensitive (when completed)

5a A	Australian managed investments	Listed trusts	A	\$ ۱
		Unlisted trusts	B	<b>3</b> \$
		Insurance policy	С	: \$
	Oth	er managed investments		
15b A	Australian direct investments	Cash and term deposits	E	\$
	Limited recourse borrowing arrangements Australian residential real property	Debt securities	F	\$
	J1 \$	Loans	G	\$
	Australian non-residential real property <b>J2</b> \$	Listed shares	Η	I \$
	Οverseas real property	Unlisted shares	l	I \$
	<b>J3</b> \$			
	Australian shares	Limited recourse		
	J4 \$	borrowing arrangements	s u	J \$
	Overseas shares	Non-residential	Ľ	с ф
	J5 \$	real property	n	ζ\$
	Other	Residential real property	L	- \$
	J6 \$	Collectables and personal use assets	M	I \$
	Property count J7	Other assets		
 15c (	Other investments	Crypto-Currency		
15d C	Overseas direct investments	Overseas shares		·
	Overseas non	residential real property	G	₹ \$
	Overseas	s residential real property	R	8\$
	Oversea	as managed investments	S	\$
		Other overseas assets	T	\$
	TOTAL AUSTRALIAN ANI (Sum of label		U	J \$

### 15e In-house assets

Did the fund have a loan to, lease to or investment in, related parties (known as in-house assets) at the end of the income year?

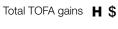
Yes

\$

15f	Limited recourse borrowing arrangements If the fund had an LRBA were the LRBA borrowings from a licensed financial institution?	A	No	١	/es			
	Did the members or related parties of the fund use personal guarantees or other security for the LRBA?	В	No	١	/es			
16	LIABILITIES							
	Borrowings for limited recourse borrowing arrangements							
	V1 \$							
	Permissible temporary borrowings							
	V2 \$							
	Other borrowings							
	V3 \$			Borrow	wings	V	\$	
	Total member clos (total of all <b>CLOSING ACCOUNT BALANCE</b> s fi					w	\$	
			Rese	rve acco	ounts	X	\$	
			0	ther liab	oilities	Y	\$	
		-	τοτα	L LIABI	ILITIES	Z	\$	

### Section I: Taxation of financial arrangements

17 Taxation of financial arrangements (TOFA)



Total TOFA losses | \$

### Section J: Other information

### Family trust election status

If the trust or fund has made, or is making, a family trust election, write the four-digit **income year specified** of the election (for example, for the 2019-20 income year, write **2020**). If revoking or varying a family trust election, print **R** for revoke or print **V** for variation, and complete and attach the *Family trust election, revocation or variation 2020*. Interposed entity election status
If the trust or fund has an existing election, write the earliest income year specified. If the trust or fund is making one or more elections this year, write the earliest income year being specified and complete an *Interposed entity election or revocation 2020* for each election.
If revoking an interposed entity election, print **R**, and complete and attach the *Interposed entity election or revocation 2020*.

### Section K: Declarations

Penalties may be imposed for false or misleading information in addition to penalties relating to any tax shortfalls.

#### Important

Before making this declaration check to ensure that all income has been disclosed and the annual return, all attached schedules and any additional documents are true and correct in every detail. If you leave labels blank, you will have specified a zero amount or the label was not applicable to you. If you are in doubt about any aspect of the annual return, place all the facts before the ATO. **Privacy** 

The ATO is authorised by the Taxation Administration Act 1953 to request the provision of tax file numbers (TFNs). We will use the TFN to identify the entity in our records. It is not an offence not to provide the TFN. However if you do not provide the TFN, the processing of this form may be delayed.

Taxation law authorises the ATO to collect information and disclose it to other government agencies. For information about your privacy go to **ato.gov.au/privacy** 

#### TRUSTEE'S OR DIRECTOR'S DECLARATION:

I declare that, the current trustees and directors have authorised this annual return and it is documented as such in the SMSF's records. I have received a copy of the audit report and are aware of any matters raised therein. The information on this annual return, including any attached schedules and additional documentation is true and correct.

Authorised trustee's, directo	r's or public officer's signature					
		Date	Day	Month	/	Year
Preferred trustee or di	ector contact details:					
Title: Mr Mrs Miss Family name	Ms Other					
First given name	Other given names					
Phone number Email address						
Non-individual trustee name	(if applicable)					
ABN of non-individual truste	e					
	Time taken to prepare and complete this annual return	н	rs			
The Commissioner of Taprovide on this annual r	exation, as Registrar of the Australian Business Register, may use eturn to maintain the integrity of the register. For further informatic	e the ABN on, refer to	l and b o the in	ousiness d Istructions	ətails wh	nich you
provided by the trustees, the	N: ed superannuation fund annual return 2020 has been prepare tt the trustees have given me a declaration stating that the info stees have authorised me to lodge this annual return.					'n
Tax agent's signature						
		Date	Day	Month	/	Year
Tax agent's contact de	ails					
Title: Mr Mrs Miss Family name	Ms Other					
First given name	Other given names					
Tax agent's practice						
Tax agent's phone number	Reference number	-	Tax ag	ent numb	er	

Transaction Date	Description	Units	Debit	Credit	Balance \$
ividends Receiv	ved (23900)				
Australia And N	New Zealand Banking Group Limited (ANZ.AX)				
01/07/2019	Direct Credit 397204 ANZ DIVIDEND A067/00722682			1,600.00	1,600.00 CR
18/12/2019	Direct Credit 397204 ANZ DIVIDEND A068/00713271			1,375.00	2,975.00 CR
				2,975.00	2,975.00 CR
Bank Of Queer	nsland Limited. (BOQ.AX)				
27/11/2019	Direct Credit 386258 BOQ FNL DIV 001235508542			930.00	930.00 CR
				930.00	930.00 CR
Commonwealth	n Bank Of Australia. (CBA.AX)				
26/09/2019	Direct Credit 401507 CBA FNL DIV 001231376647			7,232.61	7,232.61 CR
31/03/2020	Direct Credit 401507 CBA ITM DIV 001237696049			6,262.00	13,494.61 CR
				13,494.61	13,494.61 CR
<u>Origin Energy l</u>	<u>Limited (ORG.AX)</u>				
27/09/2019	Direct Credit 127387 Origin Energy S00093153987			422.70	422.70 CR
27/03/2020	Direct Credit 127387 Origin Energy S00093153987			422.70	845.40 CR
				845.40	845.40 CR
Shopping Cent	<u>res Australasia Property Group (SCP.AX)</u>				
30/08/2019	Direct Credit 489342 SCP DST 001230794135			32.60	32.60 CR
29/01/2020	Direct Credit 489342 SCP DST 001236916092			32.00	64.60 CR
				64.60	64.60 CR
Westpac Banki	ng Corporation (WBC.AX)				
20/12/2019	Direct Credit 250556 WBC DIVIDEND 001235954567			1,600.00	1,600.00 CR
				1,600.00	1,600.00 CR
Woolworths Gr	oup Limited (WOW.AX)				
30/09/2019	Direct Credit 516612 WOW FNL DIV 001233874075			2,280.00	2,280.00 CR
09/04/2020	Direct Credit 516612 WOW ITM DIV 001240635638			1,840.00	4,120.00 CR
				4,120.00	4,120.00 CR
hanges in Mark	et Values of Investments (24700)				
Changes in Ma	rket Values of Investments (24700)				
31/12/2019	Revaluation - 30/12/2019 @ \$0.024000 (System Price) - 1,000.000000 Units on hand (RNE.AX)		33.00		33.00 DR
31/12/2019	Revaluation - 30/12/2019 @ \$24.400000 (System Price) - 2,000.000000 Units on hand (WBC.AX)		7,920.00		7,953.00 DR
31/12/2019	Revaluation - 30/12/2019 @ \$24.800000 (System Price) - 2,000.000000 Units on hand (ANZ.AX)		6,820.00		14,773.00 DR
31/12/2019	Revaluation - 30/12/2019 @ \$81.100000 (System Price) - 3,131.000000 Units on hand (CBA.AX)		5,260.08		20,033.08 DR

Balance	Credit	Debit	Units	Description	Transaction Date
26,483.08 DI		6,450.00		Revaluation - 30/12/2019 @ \$7.380000 (System Price) - 3,000.000000 Units on hand (BOQ.AX)	31/12/2019
26,219.08 DF	264.00			Revaluation - 30/12/2019 @ \$2.720000 (System Price) - 800.000000 Units on hand (SCP.AX)	31/12/2019
9,379.08 DF	16,840.00			Revaluation - 30/12/2019 @ \$37.440000 (System Price) - 4,000.000000 Units on hand (WOW.AX)	31/12/2019
5,743.86 DI	3,635.22			Revaluation - 30/12/2019 @ \$8.600000 (System Price) - 2,818.000000 Units on hand (ORG.AX)	31/12/2019
5,740.86 DI	3.00			Revaluation - 30/01/2020 @ \$0.027000 (System Price) - 1,000.000000 Units on hand (RNE.AX)	31/01/2020
3,920.86 DI	1,820.00			Revaluation - 30/01/2020 @ \$25.310000 (System Price) - 2,000.000000 Units on hand (WBC.AX)	31/01/2020
1,860.86 DI	2,060.00			Revaluation - 30/01/2020 @ \$25.830000 (System Price) - 2,000.000000 Units on hand (ANZ.AX)	31/01/2020
11,727.68 CI	13,588.54			Revaluation - 30/01/2020 @ \$85.440000 (System Price) - 3,131.000000 Units on hand (CBA.AX)	31/01/2020
12,327.68 CI	600.00			Revaluation - 30/01/2020 @ \$7.580000 (System Price) - 3,000.000000 Units on hand (BOQ.AX)	31/01/2020
12,463.68 CI	136.00			Revaluation - 30/01/2020 @ \$2.890000 (System Price) - 800.000000 Units on hand (SCP.AX)	31/01/2020
28,463.68 CI	16,000.00			Revaluation - 30/01/2020 @ \$41.440000 (System Price) - 4,000.000000 Units on hand (WOW.AX)	1/01/2020
27,421.02 CI		1,042.66		Revaluation - 30/01/2020 @ \$8.230000 (System Price) - 2,818.000000 Units on hand (ORG.AX)	31/01/2020
24,081.02 CI		3,340.00		Revaluation - 28/02/2020 @ \$23.640000 (System Price) - 2,000.000000 Units on hand (WBC.AX)	29/02/2020
22,081.02 CF		2,000.00		Revaluation - 28/02/2020 @ \$24.830000 (System Price) - 2,000.000000 Units on hand (ANZ.AX)	29/02/2020
10,621.56 CI		11,459.46		Revaluation - 28/02/2020 @ \$81.780000 (System Price) - 3,131.000000 Units on hand (CBA.AX)	29/02/2020
10,351.56 CI		270.00		Revaluation - 28/02/2020 @ \$7.490000 (System Price) - 3,000.000000 Units on hand (BOQ.AX)	29/02/2020
10,447.56 CI	96.00			Revaluation - 28/02/2020 @ \$3.010000 (System Price) - 800.000000 Units on hand (SCP.AX)	29/02/2020
112.44 DF		10,560.00		Revaluation - 28/02/2020 @ \$38.800000 (System Price) - 4,000.000000 Units on	29/02/2020

Balance	Credit	s Debit	Units	Description	Transaction Date
				AX)	
3,634.94 D		3,522.50		Revaluation - 28/02/2020 @ \$6.980000 (System Price) - 2,818.000000 Units on hand (ORG.AX)	29/02/2020
3,641.94 D		7.00		Revaluation - 30/03/2020 @ \$0.020000 (System Price) - 1,000.000000 Units on hand (RNE.AX)	31/03/2020
18,601.94 D		14,960.00		Revaluation - 30/03/2020 @ \$16.160000 (System Price) - 2,000.000000 Units on hand (WBC.AX)	31/03/2020
34,701.94 D		16,100.00		Revaluation - 30/03/2020 @ \$16.780000 (System Price) - 2,000.000000 Units on hand (ANZ.AX)	31/03/2020
90,527.67 D		55,825.73		Revaluation - 30/03/2020 @ \$63.950000 (System Price) - 3,131.000000 Units on hand (CBA.AX)	31/03/2020
97,847.67 D		7,320.00		Revaluation - 30/03/2020 @ \$5.050000 (System Price) - 3,000.000000 Units on hand (BOQ.AX)	31/03/2020
98,423.67 D		576.00		Revaluation - 30/03/2020 @ \$2.290000 (System Price) - 800.000000 Units on hand (SCP.AX)	31/03/2020
101,063.67 D		2,640.00		Revaluation - 30/03/2020 @ \$38.140000 (System Price) - 4,000.000000 Units on hand (WOW.AX)	31/03/2020
108,249.57 D		7,185.90		Revaluation - 30/03/2020 @ \$4.430000 (System Price) - 2,818.000000 Units on hand (ORG.AX)	31/03/2020
108,246.57 D	3.00			Revaluation - 29/04/2020 @ \$0.023000 (System Price) - 1,000.000000 Units on hand (RNE.AX)	30/04/2020
109,186.57 D		940.00		Revaluation - 29/04/2020 @ \$15.690000 (System Price) - 2,000.000000 Units on hand (WBC.AX)	30/04/2020
109,426.57 D		240.00		Revaluation - 29/04/2020 @ \$16.660000 (System Price) - 2,000.000000 Units on hand (ANZ.AX)	30/04/2020
118,443.85 D		9,017.28		Revaluation - 29/04/2020 @ \$61.070000 (System Price) - 3,131.000000 Units on hand (CBA.AX)	30/04/2020
119,343.85 D		900.00		Revaluation - 29/04/2020 @ \$4.750000 (System Price) - 3,000.000000 Units on hand (BOQ.AX)	30/04/2020
119,455.85 D		112.00		Revaluation - 29/04/2020 @ \$2.150000 (System Price) - 800.000000 Units on hand (SCP.AX)	30/04/2020
127,895.85 D		8,440.00		Revaluation - 29/04/2020 @ \$36.030000 (System Price) - 4,000.000000 Units on hand (WOW.AX)	30/04/2020
125,979.61 D	1,916.24			Revaluation - 29/04/2020 @ \$5.110000 (System Price) - 2,818.000000 Units on hand (ORG.AX)	30/04/2020

	Credit	Debit	Units	Description	Transaction Date
125,986.61		7.00		Revaluation - 30/06/2020 @ \$0.016000 (System Price) - 1,000.000000 Units on hand (RNE.AX)	30/06/2020
121,466.61	4,520.00			Revaluation - 30/06/2020 @ \$17.950000 (System Price) - 2,000.000000 Units on hand (WBC.AX)	30/06/2020
117,506.61	3,960.00			Revaluation - 30/06/2020 @ \$18.640000 (System Price) - 2,000.000000 Units on hand (ANZ.AX)	30/06/2020
81,263.86	36,242.75			Revaluation - 30/06/2020 @ \$69.420000 (System Price) - 4,131.000000 Units on hand (CBA.AX)	30/06/2020
77,003.86	4,260.00			Revaluation - 30/06/2020 @ \$6.170000 (System Price) - 3,000.000000 Units on hand (BOQ.AX)	30/06/2020
78,110.06		1,106.20		Revaluation - 30/06/2020 @ \$25.500000 (System Price) - 375.000000 Units on hand (ALL.AX)	30/06/2020
78,086.06	24.00			Revaluation - 30/06/2020 @ \$2.180000 (System Price) - 800.000000 Units on hand (SCP.AX)	30/06/2020
73,086.06	5,000.00			Revaluation - 30/06/2020 @ \$37.280000 (System Price) - 4,000.000000 Units on hand (WOW.AX)	30/06/2020
71,028.92	2,057.14			Revaluation - 30/06/2020 @ \$5.840000 (System Price) - 2,818.000000 Units on hand (ORG.AX)	30/06/2020
71,028.92	113,025.89	184,054.81		—	
11,020.02				ed (25000)	erest Receive
11,020.02					
11,020.02				03512 (BOQ)	BOQ Acc 905
101.83	101.83			<u>03512 (BOQ)</u>	
	101.83 <b>101.83</b>			<u>03512 (BOQ)</u>	<u>BOQ Acc 905</u> 30/06/2020
101.83				03512 (BOQ) westment-18082352 (CBAInvestment)	30/06/2020
101.83					30/06/2020
101.83 <b>101.83</b>	101.83			vestment-18082352 (CBAInvestment)	30/06/2020 CBA Direct In
101.83 <b>101.83</b> 950.37	<b>101.83</b> 950.37			vestment-18082352 (CBAInvestment) Credit Interest	30/06/2020 <u>CBA Direct In</u> 01/07/2019
101.83 <b>101.83</b> 950.37 1,775.93	<b>101.83</b> 950.37 825.56			vestment-18082352 (CBAInvestment) Credit Interest Credit Interest	30/06/2020 <u>CBA Direct In</u> 01/07/2019 01/08/2019
101.83 <b>101.83</b> 950.37 1,775.93 2,444.19	<b>101.83</b> 950.37 825.56 668.26			vestment-18082352 (CBAInvestment) Credit Interest Credit Interest Credit Interest	30/06/2020 <u>CBA Direct In</u> 01/07/2019 01/08/2019 01/09/2019 01/10/2019
101.83 <b>101.83</b> 950.37 1,775.93 2,444.19 3,092.40	<b>101.83</b> 950.37 825.56 668.26 648.21			vestment-18082352 (CBAInvestment) Credit Interest Credit Interest Credit Interest Credit Interest Credit Interest	30/06/2020 <u>CBA Direct In</u> 01/07/2019 01/08/2019 01/09/2019 01/10/2019 01/11/2019
101.83 <b>101.83</b> 950.37 1,775.93 2,444.19 3,092.40 3,641.91	<b>101.83</b> 950.37 825.56 668.26 648.21 549.51			vestment-18082352 (CBAInvestment) Credit Interest Credit Interest Credit Interest Credit Interest Credit Interest Credit Interest	30/06/2020 <u>CBA Direct In</u> 01/07/2019 01/08/2019 01/09/2019 01/10/2019 01/11/2019 01/11/2019 01/12/2019
101.83 <b>101.83</b> 950.37 1,775.93 2,444.19 3,092.40 3,641.91 4,115.36	<b>101.83</b> 950.37 825.56 668.26 648.21 549.51 473.45			vestment-18082352 (CBAInvestment) Credit Interest Credit Interest Credit Interest Credit Interest Credit Interest Credit Interest Credit Interest	30/06/2020 <u>CBA Direct In</u> 01/07/2019 01/08/2019 01/09/2019 01/10/2019 01/11/2019 01/11/2019 01/12/2019 01/01/2020
101.83 <b>101.83</b> 950.37 1,775.93 2,444.19 3,092.40 3,641.91 4,115.36 4,605.98	<b>101.83</b> 950.37 825.56 668.26 648.21 549.51 473.45 490.62			vestment-18082352 (CBAInvestment) Credit Interest Credit Interest Credit Interest Credit Interest Credit Interest Credit Interest Credit Interest Credit Interest	30/06/2020 CBA Direct In 01/07/2019 01/08/2019 01/09/2019
101.83 <b>101.83</b> 950.37 1,775.93 2,444.19 3,092.40 3,641.91 4,115.36 4,605.98 5,100.25	<b>101.83</b> 950.37 825.56 668.26 648.21 549.51 473.45 490.62 494.27			vestment-18082352 (CBAInvestment) Credit Interest Credit Interest Credit Interest Credit Interest Credit Interest Credit Interest Credit Interest Credit Interest Credit Interest Credit Interest	30/06/2020 <u>CBA Direct In</u> 01/07/2019 01/08/2019 01/09/2019 01/10/2019 01/11/2019 01/11/2019 01/01/2020 01/02/2020
101.83 <b>101.83</b> 950.37 1,775.93 2,444.19 3,092.40 3,641.91 4,115.36 4,605.98 5,100.25 5,564.54	<b>101.83</b> 950.37 825.56 668.26 648.21 549.51 473.45 490.62 494.27 464.29			vestment-18082352 (CBAInvestment) Credit Interest Credit Interest	30/06/2020 <u>CBA Direct In</u> 01/07/2019 01/08/2019 01/09/2019 01/10/2019 01/11/2019 01/11/2019 01/12/2019 01/01/2020 01/02/2020 01/03/2020
101.83 <b>101.83</b> 950.37 1,775.93 2,444.19 3,092.40 3,641.91 4,115.36 4,605.98 5,100.25 5,564.54 5,919.45	<b>101.83</b> 950.37 825.56 668.26 648.21 549.51 473.45 490.62 494.27 464.29 354.91			vestment-18082352 (CBAInvestment) Credit Interest Credit Interest	30/06/2020 <u>CBA Direct In</u> 01/07/2019 01/08/2019 01/09/2019 01/10/2019 01/11/2019 01/11/2020 01/01/2020 01/02/2020 01/03/2020 01/04/2020

06/12/2019	AAT invoice	230.00	230.00 DR
06/12/2019	AAT invoice	4,000.00	4,230.00 DR

Transaction Date	Description	Units Debit	Credit Balance \$
		4,230.00	4,230.00 DR
ATO Superviso	r <u>y Levy (30400)</u>		
ATO Supervis	ory Levy (30400)		
14/01/2020	Direct Credit 012721 ATO ATO003000011909544	259.00	259.00 DR
		259.00	259.00 DR
Auditor's Remu	neration (30700)		
Auditor's Rem	uneration (30700)		
06/12/2019	AAT invoice	700.00	700.00 DR
		700.00	700.00 DR
ASIC Fees (308)	 00)		
ASIC Fees (3)	0800)		
06/12/2019	AAT invoice	134.00	134.00 DR
		134.00	134.00 DR
Advisor Fees (3			
Advisor Fees			
19/03/2020	AAT invoice	15,000.00	15,000.00 DR
10,00,2020		15,000.00	15,000.00 DR
Bank Charges (	31500)		
Bank Charges	-		
01/07/2019		2.50	2.50 DR
	Paper Statement Fee	2.50	5.00 DR
01/09/2019 01/10/2019	Paper Statement Fee Paper Statement Fee	2.50	5.00 DR 7.50 DR
01/10/2019	Paper Statement Fee	2.50	10.00 DR
01/12/2019	Paper Statement Fee	2.50	10.00 DR 12.50 DR
01/12/2019		12.50	12.50 DR
Investment Eve		12.00	
Investment Exp			
	nents Pty Ltd (Metre Investments)		
30/06/2020	loss in partnership Braxlaw and Metre Investment Pty Ltd as per financial report from Robert Goodman Accountants	5,615.41	5,615.41 DR
		5,615.41	5,615.41 DR
Interest Paid - A	TO General Interest (37700)	·	· · · · · · · · · · · · · · · · · · ·
	ATO General Interest (37700)		
14/01/2020	Direct Credit 012721 ATO ATO003000011909544	1,925.31	1,925.31 DR
		1,925.31	1,925.31 DR
<u>Fines (38200)</u>			
Fines (38200)			
23/01/2020	Penalty for failure to lodge 2017 GST	1,050.00	1,050.00 DR
		1,050.00	1,050.00 DR
Pensions Paid (	(41600)	.,	.,
	d) Butler, Thomas - Pension (Account Based Pensi		
30/06/2020	minimum withdrawal	45,570.00	45,570.00 DR

As at 30 June 2020

Transaction Date	Description	Units Debit	Credit	Balance
		45,570.00		45,570.00 DF
ncome Tax Exp	<u>ense (48500)</u>			
Income Tax E	<u>xpense (48500)</u>			
13/11/2019	non pursuit - uneconomical to pursue, ITA statement		12,217.92	12,217.92 CF
30/06/2020	Create Entries - Franking Credits Adjustment - 30/06/2020		10,161.42	22,379.34 CF
30/06/2020	Create Entries - Income Tax Expense - 30/06/2020	14,101.92		8,277.42 CF
		14,101.92	22,379.34	8,277.42 CF
rofit/Loss Allo	cation Account (49000)			
Profit/Loss All	ocation Account (49000)			
22/03/2020	Profit/Loss Allocation - 22/03/2020		3,476.46	3,476.46 CF
22/03/2020	Profit/Loss Allocation - 22/03/2020		121,576.13	125,052.59 CF
30/06/2020	System Member Journals		45,570.00	170,622.59 CF
30/06/2020	Create Entries - Profit/Loss Allocation - 30/06/2020	1,833.75		168,788.84 CF
30/06/2020	Create Entries - Profit/Loss Allocation - 30/06/2020	63,700.27		105,088.57 CF
30/06/2020	Create Entries - Income Tax Expense Allocation - 30/06/2020		1,884.00	106,972.57 CF
		65,534.02	172,506.59	106,972.57 CF
pening Baland	e (50010)			
Opening Bala	ance) Butler, Thomas - Accumulation (BUTTHO	00004A)		
01/07/2019	Opening Balance			50,026.15 CF
01/07/2019	Close Period Journal		2,075.30	52,101.45 CF
			2,075.30	52,101.45 CF
(Opening Bala	ance) Butler, Thomas - Pension (Account Based	Pension) (BUTTHO00005P)		
01/07/2019	Opening Balance			1,850,560.69 CF
01/07/2019	Close Period Journal	12,817.50		1,837,743.19 CF
		12,817.50		1,837,743.19 CF
hare of Profit/(	<u>Loss) (53100)</u>			
(Share of Prof	it/(Loss)) Butler, Thomas - Accumulation (BUTT	<u>HO00004A)</u>		
01/07/2019	Opening Balance			2,294.30 CF
01/07/2019	Close Period Journal	2,294.30		0.00 DF
22/03/2020	Profit/Loss Allocation - 22/03/2020	3,476.46		3,476.46 DF
30/06/2020	Create Entries - Profit/Loss Allocation - 30/06/2020		1,833.75	1,642.71 DF
		5,770.76	1,833.75	1,642.71 DF
(Share of Prof	it/(Loss)) Butler, Thomas - Pension (Account Ba	sed Pension) (BUTTHO00005P)		
01/07/2019	Opening Balance			80,532.35 CF
01/07/2019	Close Period Journal	80,532.35		0.00 DF
22/03/2020	Profit/Loss Allocation - 22/03/2020	121,576.13		121,576.13 DF
30/06/2020	Create Entries - Profit/Loss Allocation - 30/06/2020		63,700.27	57,875.86 DF
		202,108.48	63,700.27	57,875.86 DF
come Tax (533	<u>330)</u>			

01/07/2019 Opening Balance

219.00 DR

Transaction Date	Description	Units Debit	Credit	Balance
01/07/2019	Close Period Journal		219.00	0.00 DF
30/06/2020	Create Entries - Income Tax Expense Allocation - 30/06/2020	1,884.00		1,884.00 DF
		1,884.00	219.00	1,884.00 DF
ensions Paid (	54160)			
(Pensions Paid	d) Butler, Thomas - Pension (Account Based Pens	sion) (BUTTHO00005P)		
01/07/2019	Opening Balance			93,349.85 DF
01/07/2019	Close Period Journal		93,349.85	0.00 DF
30/06/2020	System Member Journals	45,570.00		45,570.00 Dł
		45,570.00	93,349.85	45,570.00 DI
ank Accounts	<u> </u>			
BOQ Acc 9050	03512 (BOQ)			
01/07/2019	Opening Balance			34,215.38 DF
30/06/2020		101.83		34,317.21 DF
		101.83		34,317.21 DF
CBA Direct Inv	vestment-18082352 (CBAInvestment)			,
01/07/2019	Opening Balance			870,869.79 DF
01/07/2019	Credit Interest	950.37		871,820.16 DF
01/07/2019	Paper Statement Fee		2.50	871,817.66 DI
01/07/2019	Direct Credit 397204 ANZ DIVIDEND	1,600.00		873,417.66 DI
	A067/00722682			·
01/08/2019	Credit Interest	825.56		874,243.22 DF
30/08/2019	Direct Credit 489342 SCP DST 001230794135	32.60		874,275.82 DI
01/09/2019	Credit Interest	668.26		874,944.08 DI
01/09/2019	Paper Statement Fee		2.50	874,941.58 DI
26/09/2019	Direct Credit 401507 CBA FNL DIV 001231376647	7,232.61		882,174.19 DF
27/09/2019	Direct Credit 127387 Origin Energy S00093153987	422.70		882,596.89 DI
30/09/2019	Direct Credit 516612 WOW FNL DIV 001233874075	2,280.00		884,876.89 DF
01/10/2019	Credit Interest	648.21		885,525.10 DF
01/10/2019	Paper Statement Fee		2.50	885,522.60 DF
01/11/2019	Credit Interest	549.51		886,072.11 DI
01/11/2019	Paper Statement Fee		2.50	886,069.61 DI
27/11/2019	Direct Credit 386258 BOQ FNL DIV 001235508542	930.00		886,999.61 DF
01/12/2019	Credit Interest	473.45		887,473.06 DF
01/12/2019	Paper Statement Fee		2.50	887,470.56 DF
18/12/2019	Direct Credit 397204 ANZ DIVIDEND A068/00713271	1,375.00		888,845.56 DF
20/12/2019	Direct Credit 250556 WBC DIVIDEND 001235954567	1,600.00		890,445.56 DF
01/01/2020	Credit Interest	490.62		890,936.18 DF
14/01/2020	Direct Credit 012721 ATO ATO003000011909544	7,566.82		898,503.00 DF
29/01/2020	Direct Credit 489342 SCP DST 001236916092	32.00		898,535.00 DF
01/02/2020	Credit Interest	494.27		899,029.27 DF
01/03/2020	Credit Interest	464.29		899,493.56 DF
27/03/2020	Direct Credit 127387 Origin Energy S00093153987	422.70		899,916.26 DF

Transaction Date	Description	Units	Debit	Credit	Balance \$
31/03/2020	Direct Credit 401507 CBA ITM DIV 001237696049		6,262.00		906,178.26 DR
01/04/2020	Credit Interest		354.91		906,533.17 DR
09/04/2020	Direct Credit 516612 WOW ITM DIV 001240635638		1,840.00		908,373.17 DR
01/05/2020	Credit Interest		111.93		908,485.10 DR
18/05/2020	Direct Debit 062934 COMMONWEALTH SEC COMMSEC			59,321.10	849,164.00 DR
01/06/2020	Credit Interest		112.33		849,276.33 DR
11/06/2020	Transfer to other Bank CommBank app Lot 1 Dean Woods			1,000.00	848,276.33 DR
11/06/2020	Direct Debit 062934 COMMONWEALTH SEC COMMSEC		27 740 44	10,668.70	837,607.63 DR
ntorosts in Part	merships (Australian) (73200)		37,740.14	71,002.30	837,607.63 DR
	nents Pty Ltd (Metre Investments)				
01/07/2019	Opening Balance	1.00			450,900.91 DR
30/06/2020	loss in partnership Braxlaw and Metre Investment Pty Ltd as per financial report from Robert Goodman Accountants	0.00		5,615.41	445,285.50 DR
30/06/2020	Capital contribution to the partnership as per the partnership financial report	0.00	27,500.00		472,785.50 DR
		1.00	27,500.00	5,615.41	472,785.50 DR
nvestment (772					
8 Bellara St. A	Ashmore (8 Bellara St)				
11/06/2020	Transfer to other Bank CommBank app Lot 1 Dean Woods	1.00	1,000.00		1,000.00 DR
		1.00	1,000.00		1,000.00 DR
hares in Lister	d Companies (Australian) (77600)				
Aristocrat Leis	sure Limited (ALL.AX)				
11/06/2020	Direct Debit 062934 COMMONWEALTH SEC COMMSEC	375.00	10,668.70		10,668.70 DR
30/06/2020	Revaluation - 30/06/2020 @ \$25.500000 (System Price) - 375.000000 Units on hand			1,106.20	9,562.50 DR
		375.00	10,668.70	1,106.20	9,562.50 DR
Australia And	New Zealand Banking Group Limited (ANZ.AX)				
01/07/2019	Opening Balance	2,000.00			56,420.00 DR
31/12/2019	Revaluation - 30/12/2019 @ \$24.800000 (System Price) - 2,000.000000 Units on			6,820.00	49,600.00 DR
31/01/2020	hand Revaluation - 30/01/2020 @ \$25.830000 (System Price) - 2,000.000000 Units on		2,060.00		51,660.00 DR
29/02/2020	hand Revaluation - 28/02/2020 @ \$24.830000 (System Price) - 2,000.000000 Units on			2,000.00	49,660.00 DR
31/03/2020	hand Revaluation - 30/03/2020 @ \$16.780000 (System Price) - 2,000.000000 Units on			16,100.00	33,560.00 DR
30/04/2020	hand Revaluation - 29/04/2020 @ \$16.660000 (System Price) - 2,000.000000 Units on hand			240.00	33,320.00 DR
30/06/2020	Revaluation - 30/06/2020 @ \$18.640000 (System Price) - 2,000.000000 Units on		3,960.00		37,280.00 DR

Transaction Date	Description	Units	Debit	Credit	Balance
		2,000.00	6,020.00	25,160.00	37,280.00 DI
Bank Of Quee	ensland Limited. (BOQ.AX)				
01/07/2019	Opening Balance	3,000.00			28,590.00 DI
31/12/2019	Revaluation - 30/12/2019 @ \$7.380000 (System Price) - 3,000.000000 Units on hand			6,450.00	22,140.00 DF
31/01/2020	Revaluation - 30/01/2020 @ \$7.580000 (System Price) - 3,000.000000 Units on hand		600.00		22,740.00 DF
29/02/2020	Revaluation - 28/02/2020 @ \$7.490000 (System Price) - 3,000.000000 Units on hand			270.00	22,470.00 DF
31/03/2020	Revaluation - 30/03/2020 @ \$5.050000 (System Price) - 3,000.000000 Units on hand			7,320.00	15,150.00 DF
30/04/2020	Revaluation - 29/04/2020 @ \$4.750000 (System Price) - 3,000.000000 Units on hand			900.00	14,250.00 DF
30/06/2020	Revaluation - 30/06/2020 @ \$6.170000 (System Price) - 3,000.000000 Units on hand		4,260.00		18,510.00 DF
		3,000.00	4,860.00	14,940.00	18,510.00 DF
Commonweal	th Bank Of Australia. (CBA.AX)				
01/07/2019	Opening Balance	3,131.00			259,184.18 DF
31/12/2019	Revaluation - 30/12/2019 @ \$81.100000 (System Price) - 3,131.000000 Units on hand			5,260.08	253,924.10 DF
31/01/2020	Revaluation - 30/01/2020 @ \$85.440000 (System Price) - 3,131.000000 Units on hand		13,588.54		267,512.64 DF
29/02/2020	Revaluation - 28/02/2020 @ \$81.780000 (System Price) - 3,131.000000 Units on hand			11,459.46	256,053.18 DF
31/03/2020	Revaluation - 30/03/2020 @ \$63.950000 (System Price) - 3,131.000000 Units on hand			55,825.73	200,227.45 DI
30/04/2020	Revaluation - 29/04/2020 @ \$61.070000 (System Price) - 3,131.000000 Units on hand			9,017.28	191,210.17 DI
18/05/2020	Direct Debit 062934 COMMONWEALTH SEC COMMSEC	1,000.00	59,321.10		250,531.27 DI
30/06/2020	Revaluation - 30/06/2020 @ \$69.420000 (System Price) - 4,131.000000 Units on hand		36,242.75		286,774.02 DI
		4,131.00	109,152.39	81,562.55	286,774.02 D
Origin Energy	Limited (ORG.AX)				
01/07/2019	Opening Balance	2,818.00			20,599.58 DI
31/12/2019	Revaluation - 30/12/2019 @ \$8.600000 (System Price) - 2,818.000000 Units on hand		3,635.22		24,234.80 DI
31/01/2020	Revaluation - 30/01/2020 @ \$8.230000 (System Price) - 2,818.000000 Units on hand			1,042.66	23,192.14 DF
29/02/2020	Revaluation - 28/02/2020 @ \$6.980000 (System Price) - 2,818.000000 Units on hand			3,522.50	19,669.64 DF
31/03/2020	Revaluation - 30/03/2020 @ \$4.430000 (System Price) - 2,818.000000 Units on hand			7,185.90	12,483.74 DF
30/04/2020	Revaluation - 29/04/2020 @ \$5.110000 (System Price) - 2,818.000000 Units on hand		1,916.24		14,399.98 DF
30/06/2020	Revaluation - 30/06/2020 @ \$5.840000 (System Price) -		2,057.14		16,457.12 DF

Transaction Date	Description	Units	Debit	Credit	Balance
	2,818.000000 Units on hand				
		2,818.00	7,608.60	11,751.06	16,457.12 DI
<u>Renu Energy I</u>	Limited (RNE.AX)				
01/07/2019	Opening Balance	1,000.00			57.00 DI
31/12/2019	Revaluation - 30/12/2019 @ \$0.024000 (System Price) - 1,000.000000 Units on hand			33.00	24.00 DI
31/01/2020	Revaluation - 30/01/2020 @ \$0.027000 (System Price) - 1,000.000000 Units on hand		3.00		27.00 D
31/03/2020	Revaluation - 30/03/2020 @ \$0.020000 (System Price) - 1,000.000000 Units on hand			7.00	20.00 DF
30/04/2020	Revaluation - 29/04/2020 @ \$0.023000 (System Price) - 1,000.000000 Units on hand		3.00		23.00 DF
30/06/2020	Revaluation - 30/06/2020 @ \$0.016000 (System Price) - 1,000.000000 Units on hand			7.00	16.00 DF
		1,000.00	6.00	47.00	16.00 DI
Shopping Cen	tres Australasia Property Group (SCP.AX)				
01/07/2019	Opening Balance	800.00			1,912.00 DF
31/12/2019	Revaluation - 30/12/2019 @ \$2.720000 (System Price) - 800.000000 Units on hand		264.00		2,176.00 DF
31/01/2020	Revaluation - 30/01/2020 @ \$2.890000 (System Price) - 800.000000 Units on hand		136.00		2,312.00 DI
29/02/2020	Revaluation - 28/02/2020 @ \$3.010000 (System Price) - 800.000000 Units on hand		96.00		2,408.00 DF
31/03/2020	Revaluation - 30/03/2020 @ \$2.290000 (System Price) - 800.000000 Units on hand			576.00	1,832.00 DF
30/04/2020	Revaluation - 29/04/2020 @ \$2.150000 (System Price) - 800.000000 Units on hand			112.00	1,720.00 DI
30/06/2020	Revaluation - 30/06/2020 @ \$2.180000 (System Price) - 800.000000 Units on hand		24.00		1,744.00 DI
		800.00	520.00	688.00	1,744.00 DI
Westpac Bank	ting Corporation (WBC.AX)				
01/07/2019	Opening Balance	2,000.00			56,720.00 DI
31/12/2019	Revaluation - 30/12/2019 @ \$24.400000 (System Price) - 2,000.000000 Units on hand			7,920.00	48,800.00 DF
31/01/2020	Revaluation - 30/01/2020 @ \$25.310000 (System Price) - 2,000.000000 Units on hand		1,820.00		50,620.00 DF
29/02/2020	Revaluation - 28/02/2020 @ \$23.640000 (System Price) - 2,000.000000 Units on hand			3,340.00	47,280.00 DF
31/03/2020	Revaluation - 30/03/2020 @ \$16.160000 (System Price) - 2,000.000000 Units on hand			14,960.00	32,320.00 DF
30/04/2020	Revaluation - 29/04/2020 @ \$15.690000 (System Price) - 2,000.000000 Units on hand			940.00	31,380.00 DF
30/06/2020	Revaluation - 30/06/2020 @ \$17.950000 (System Price) - 2,000.000000 Units on hand		4,520.00		35,900.00 DF
		2,000.00	6,340.00	27,160.00	35,900.00 DF

### As at 30 June 2020

Balance	Credit	Debit	Units	Description	Transaction Date
				roup Limited (WOW.AX)	Woolworths G
132,920.00 I			4,000.00	Opening Balance	01/07/2019
149,760.00 I		16,840.00		Revaluation - 30/12/2019 @ \$37.440000 (System Price) - 4,000.000000 Units on hand	31/12/2019
165,760.00 I		16,000.00		Revaluation - 30/01/2020 @ \$41.440000 (System Price) - 4,000.000000 Units on hand	31/01/2020
155,200.00 I	10,560.00			Revaluation - 28/02/2020 @ \$38.800000 (System Price) - 4,000.000000 Units on hand	29/02/2020
152,560.00 I	2,640.00			Revaluation - 30/03/2020 @ \$38.140000 (System Price) - 4,000.000000 Units on hand	31/03/2020
144,120.00	8,440.00			Revaluation - 29/04/2020 @ \$36.030000 (System Price) - 4,000.000000 Units on hand	30/04/2020
149,120.00 I		5,000.00		Revaluation - 30/06/2020 @ \$37.280000 (System Price) - 4,000.000000 Units on hand	30/06/2020
149,120.00 I	21,640.00	37,840.00	4,000.00		
				<u></u>	O Integrated
				<u>d client (80000)</u>	ATO Integrate
2,906.68 (				Opening Balance	01/07/2019
514.32		3,421.00		2017 gst liability paid as per Activity statement report	13/11/2019
535.68 (	1,050.00			Penalty for failure to lodge 2017 GST	23/01/2020
4,803.68 (	4,268.00			PAYG instalment 31 dec 19	01/03/2020
5,453.68	650.00				30/06/2020
5,453.68	5,968.00	3,421.00			
				<u>to other persons (80500)</u>	
				<u>r (00011)</u>	Thomas Butler
3,421.00 0	3,421.00			2017 gst liability paid as per Activity statement report	13/11/2019
19,941.73 (	16,520.73			payment to ATO, ITA statement	13/11/2019
20,328.73 (	387.00			AAT invoice	06/12/2019
25,498.73 (	5,170.00			AAT invoice	06/12/2019
41,998.73 (	16,500.00			AAT invoice	19/03/2020
87,568.73 (	45,570.00			minimum withdrawal	30/06/2020
115,068.73 (	27,500.00			Capital contribution to the partnership as per the partnership financial report	30/06/2020
115,068.73	115,068.73				
				<u>fundable (84000)</u>	-
				Refundable (84000)	GST Payable/
650.00 (				Opening Balance	01/07/2019
627.00 (		23.00		AAT invoice	06/12/2019
157.00 (		470.00		AAT invoice	06/12/2019
1,343.00		1,500.00		AAT invoice	19/03/2020
1,993.00		650.00			30/06/2020
1,993.00		2,643.00			

### Income Tax Payable/Refundable (85000)

Income Tax Payable/Refundable (85000)

### As at 30 June 2020

Balance \$	Credit	Debit	Description	Transaction Date
18,987.52 CR			Opening Balance	01/07/2019
2,466.79 CR		16,520.73	payment to ATO, ITA statement	13/11/2019
9,751.13 DR		12,217.92	non pursuit - uneconomical to pursue, ITA statement	13/11/2019
2,448.30 CR	12,199.43		Direct Credit 012721 ATO ATO003000011909544	14/01/2020
0.00 DR		2,448.30	Direct Credit 012721 ATO ATO003000011909544	14/01/2020
4,268.00 DR		4,268.00	PAYG instalment 31 dec 19	01/03/2020
14,429.42 DR		10,161.42	Create Entries - Franking Credits Adjustment - 30/06/2020	30/06/2020
327.50 DR	14,101.92		Create Entries - Income Tax Expense - 30/06/2020	30/06/2020
327.50 DR	26,301.35	45,616.37		

## Total Debits: 907,375.74

Total Credits: 907,375.74

### Electronic Lodgment Declaration (SMSF)

This declaration is to be completed where the tax return is to be lodged via an approved ATO electronic channel. It is the responsibility of the taxpayer to retain this declaration for a period of five years after the declaration is made, penalties may apply for failure to do so.

Privacy

The ATO is authorised by the Taxation Administration Act 1953 to request the provision of tax file numbers (TFNs). The ATO will use the TFNs to identify each partner or beneficiary or entity in our records. It is not an offence not to provide the TFNs. However, you cannot lodge your tax return electronically if you do not quote your TFN.

Taxation law authorises the ATO to collect information and disclose it to other government agencies, including personal information about the person authorised to sign the declaration. For information about privacy go to ato.gov.au/privacy

#### The Australian Business Register

The Commissioner of Taxation, as Registrar of the Australian Business Register, may use the ABN and business details which you provide on this tax return to maintain the integrity of the register.

Please refer to the privacy statement on the Australian Business Register (ABR) website (www.abr.gov.au) for further information - it outlines our commitment to safeguarding your details.

#### Electronic funds transfer - direct debit

Where you have requested an EFT direct debit some of your details will be provided to your financial institution and the Tax Office's sponsor bank to facilitate the payment of your taxation liability from your nominated account.

Tax File Number Name of Fund

I authorise my tax agent to electronically transmit this tax return via an approved ATO electronic channel.

#### Important

Before making this declaration please check to ensure that all income has been disclosed and the tax return is true and correct in every detail. If you are in doubt about any aspect of the tax return, place all the facts before the Tax Office. The tax law provides heavy penalties for false or misleading statements on tax returns.

Declaration: I declare that:

- All the information provided to the agent for the preparation of this tax return, including any applicable schedules is true and correct; and
  - I authorise the agent to lodge this tax return.

Signature of Partner, Trustee, or Director		Date	/	/
---	--	------	---	---

### **ELECTRONIC FUNDS TRANSFER CONSENT**

This declaration is to be completed when an electronic funds transfer (EFT) of a refund is requested and the tax return is being lodged through an approved ATO electronic channel.

This declaration must be signed by the partner, trustee, director or public officer prior to the EFT details being transmitted to the Tax Office. If you elect for an EFT, all details below must be completed.

Important: Care should be taken when completing EFT details as the payment of any refund will be made to the account specified.

5 WWC i bhBUa Y<sup>.....</sup>

.....

I authorise the refund to be deposited directly to the specified account

Signature

1 1

Date

Year

# Tax Agent's 8 YWUfUfjcb

### I declare that:

- I have prepared this tax return in accordance with the information supplied by the partner, trustee, director or public officer
- I have received a declaration made by the entity that the information provided to me for the preparation of this tax return is true and correct; and
- I am authorised by the partner, trustee, director or public officer to lodge this tax return, including any applicable schedules.

Agent's signature <sup></sup>	Date	1	1	
Contact name	Client Reference	1		
Agent's Phone Number	UI <sup>.</sup> 5[YbhiBia VYf			