Workpapers - 2023 Financial Year

Watkins Superannuation Fund

Preparer: Kelly Fu Reviewer: Kelly Fu Printed: 26 October 2023

Lead Schedule

2023 Financial Year

Code	Workpaper	CY Balance	LY Balance	Change	Status
23800	Distributions Received	(\$316.94)	(\$297.19)	6.65%	Completed
23900	Dividends Received	(\$2,056.26)	(\$2,220.06)	(7.38)%	Completed
24200	Contributions	(\$17,353.94)	(\$17,482.62)	(0.74)%	Completed
24700	Changes in Market Values of Investments	(\$18,759.52)	(\$11,427.14)	64.17%	Completed
25000	Interest Received	(\$1,407.94)	(\$69.33)	1930.78%	N/A - Not Applicable
25100	Interest Received ATO General Interest Charge		(\$1.10)	100%	N/A - Not Applicable
26500	Other Investment Income		(\$3.85)	100%	N/A - Not Applicable
28000	Property Income	(\$16,811.97)	(\$16,577.60)	1.41%	Completed
30100	Accountancy Fees	\$3,520.00	\$3,850.00	(8.57)%	Completed
30400	ATO Supervisory Levy	\$259.00	\$259.00	0%	Completed
30700	Auditor's Remuneration	\$990.00	\$990.00	0%	Completed
30800	ASIC Fees	\$349.00	\$332.00	5.12%	Completed
38200	Fines	\$174.00		100%	Completed
39000	Life Insurance Premiums	\$7,303.73	\$5,950.42	22.74%	Completed
41960	Property Expenses - Council Rates	\$1,037.05	\$962.25	7.77%	Completed
41980	Property Expenses - Insurance Premium	\$936.64	\$865.35	8.24%	Completed

Code	Workpaper	CY Balance	LY Balance	Change	Status
42010	Property Expenses - Interest on Loans	\$31.88	\$247.72	(87.13)%	Completed
42040	Property Expenses - Pest Control	\$814.00		100%	Completed
42060	Property Expenses - Repairs Maintenance		\$10,854.00	100%	N/A - Not Applicable
42110	Property Expenses - Sundry Expenses	\$1,340.00	\$450.00	197.78%	Completed
42150	Property Expenses - Water Rates	\$649.92	\$635.65	2.24%	Completed
48500	Income Tax Expense	\$4,337.64	\$2,177.70	99.18%	Completed
49000	Profit/Loss Allocation Account	\$34,963.71	\$20,504.80	70.51%	Completed
50000	Members	(\$358,080.80)	(\$323,117.09)	10.82%	Completed
60400	Bank Accounts	\$92,447.49	\$74,499.82	24.09%	Completed
61800	Distributions Receivable	\$27.87	\$28.13	(0.92)%	Completed
77250	Real Estate Properties (Australian - Non Residential)	\$220,000.00	\$206,000.00	6.8%	Completed
77600	Shares in Listed Companies (Australian)	\$36,769.16	\$31,368.59	17.22%	Completed
78200	Units in Listed Unit Trusts (Australian)	\$7,845.15	\$8,486.20	(7.55)%	Completed
85000	Income Tax Payable /Refundable	\$1,349.82	\$6,427.04	(79)%	Completed
85500	Limited Recourse Borrowing Arrangements	(\$25.17)	(\$3,389.63)	(99.26)%	Completed
86000	PAYG Payable	\$0.00	(\$1,861.00)	100%	N/A - Not Applicable

Code	Workpaper	CY Balance	LY Balance	Change	Status
89000	Deferred Tax Liability/Asset	(\$333.52)	\$1,557.94	(121.41)%	Completed
A	Financial Statements				N/A - Not Applicable
В	Permanent Documents				N/A - Not Applicable
С	Other Documents				N/A - Not Applicable
D	Pension Documentation				N/A - Not Applicable
E	Estate Planning				N/A - Not Applicable

23800 - Distributions Received

2023 Financial Year

Preparer Kelly Fu	Reviewer Kelly Fu	Status	Completed	
Account Code	Description	CY Balance	LY Balance	Change
ALX.AX	Atlas Arteria	(\$142.00)	(\$127.81)	11.1%
APA.AX	Apa Group	(\$123.94)	(\$118.38)	4.7%
GMG.AX	Goodman Group	(\$51.00)	(\$51.00)	0%
	TOTAL	CY Balance	LY Balance	
		(\$316.94)	(\$297.19)	

Supporting Documents

- Distribution Reconciliation Report Report
- Investment Income Comparison Report Report
- ° ALX_Payment_Advice_2022_10_03.pdf ALX.AX
- ALX_Payment_Advice_2023_04_06.pdf ALX.AX
- APA_Tax_Statement_2023_.pdf APA.AX
- ° GMG_Issuer_Annual_Tax_Statement_2023_08_25.pdf GMG.AX

Standard Checklist

- Attach a copy of all Tax Statements.
- Attach a copy of Distribution Reconciliation Report
- Ensure all Distributions have been reviewed on Distribution Tax Automation

Watkins Superannuation Fund Distribution Reconciliation Report

		Non	Primary Produce	ction Income (A) * ₁		Distribut	ed Capital Gains	(B) * ₂		Foreign In	come* ₃	1	Ion-Assess	able	
Date	Payment Received	Franked	Unfranked	Interest/ Other	Franking Credits	Discounted (After Discount)	Rate * 5	CGT Concession	Indexed	Other	Foreign Income	Foreign Credits	Tax Exempt	Tax Free	Tax Deferred / AMIT [*] 6	Taxable Income
Units in Listed	Unit Trusts (Aus	tralian)														
ALX.AX Atlas A	Arteria															
03/10/2022	71.00						S								0.00	
06/04/2023	71.00						S								0.00	
30/06/2023	0.00						I				142.00				0.00	142.00
	142.00										142.00				0.00	142.00
Net Cas	sh Distribution:	142.00														
APA.AX Apa G	roup															
14/09/2022	61.77						S								0.00	
16/03/2023	59.80						S								0.00	
30/06/2023	2.37						S								0.00	
30/06/2023	0.00						S								0.00	
30/06/2023	0.00	34.07	17.04	4.75	14.60		I								68.08	70.46
	123.94	34.07	17.04	4.75	14.60										68.08	70.46
Net Cas	sh Distribution:	123.94														
GMG.AX Good	man Group															
24/02/2023	25.50						S								0.00	
30/06/2023	25.50						S								0.00	
30/06/2023	0.00						S								0.00	

Watkins Superannuation Fund Distribution Reconciliation Report

		Nor	n Primary Produ	ction Income (A) * ₁		Distribut	ed Capital Gains	(B) * ₂		Foreign In	come* ₃	1	Non-Assessal	ble	
Date	Payment Received	Franked	Unfranked	Interest/ Other	Franking Credits	Discounted (After Discount)	Rate * 5	CGT Concession	Indexed	Other	Foreign Income	Foreign Credits	Tax Exempt	Tax Free	Tax Deferred / AMIT [*] 6	Taxable Income
30/06/2023	0.00						S								0.00	
30/06/2023	0.00						S								0.00	
30/06/2023	0.00	0.41	8.50	3.52	0.18	16.62	I	16.62	0.00	0.00	3.31	0.26	0.00	0.00	2.02	32.80
	51.00	0.41	8.50	3.52	0.18	16.62		16.62	0.00	0.00	3.31	0.26	0.00	0.00	2.02	32.80
Net Cas	sh Distribution:	51.00														
	316.94	34.48	25.54	8.27	14.78	16.62		16.62	0.00	0.00	145.31	0.26	0.00	0.00	70.10	245.26

Watkins Superannuation Fund Distribution Reconciliation Report

For The Period 01 July 2022 - 30 June 2023

			Non Primary Production Income (A) * 1				Distribut	ed Capital Gains	(B) * ₂		Foreign Income* ₃		Non-Assessable			
Date	Payment Received	Franked	Unfranked	Interest/ Other	Franking Credits	Discounted (After Discount)	Rate [*] 5	CGT Concession	Indexed	Other	Foreign Income	Foreign Credits	Tax Exempt	Tax Tax Free	x Deferred / AMIT [*] 6	Taxable Income
TOTAL	316.94	34.48	25.54	8.27	14.78	16.62		16.62	0.00	0.00	145.31	0.26	0.00	0.00	70.10	245.26
Total Distributed	d Gains															
Discount Rate	Dise	counted	Gross													
Superfund 1/3		0.00	0.00													
Individual 50%(I)		16.62	33.24													
Total		16.62	33.24													

* 1 Summary of Non Primary Production Income (A)

Tax Label	Franked	Unfranked	Interest/Other	Less Other Deduction	Income Before Credits * 7	Franking Credits	Total Including Credits
11M Gross trust distributions	34.48	25.54	8.27	0.00	68.29	14.78	83.07

* 2 Forms part of the Net Capital Gains calculation for Tax Label 11A.

* 3 Forms part of the Foreign Credits calculation for Tax Label 11D, D1, 13C1.

*4 Taxable Income is designed to match Tax Statement provided by Fund Manager.

Taxable Income in the SMSF Annual Return will be different due to application of Capital Losses in Net Capital Gain calculation and application of different discount method.

* 5 This is the discount rate selected for the transaction. "S" being Super Funds at 1/3 and "I" being Individual at 50%.

* 6 AMIT cost base net increase is reflected as negative amount i.e. negative tax deferred and AMIT cost base net decrease is reflected as positive amount i.e. positive tax deferred.

*7 Sum of Income Before Credits reconciles with Taxable Trust Distributions in Statement of Taxable Income.

^{*} Variance between Payment Received and Net Cash Distribution.

As at 30 June 2023

Investment		Transaction Date	Income Amount	Franking Credit Date Payabl	e Ex Div/Dist Date	Units On Hand	45 Day Qualified	Amount per share/unit	Estimated Income	Estimated Franking*
Reconciled										
Shares in Lister	d Companies (Australian)									
AGL.AX	AGL Energy Limited.	27/09/2022	14.80	0.00 27/09/2022	01/09/2022	148.00	148.00	0.1000	14.80	0.00
AGL.AX	AGL Energy Limited.	24/03/2023	11.84	0.00 24/03/2023	22/02/2023	148.00	148.00	0.0800	11.84	0.00
ANZ.AX	ANZ Group Holdings Limited	01/07/2022	54.72	23.45 01/07/2022	09/05/2022	76.00	76.00	0.7200	54.72	23.45
ANZ.AX	ANZ Group Holdings Limited	15/12/2022	56.24	24.10 15/12/2022	07/11/2022	76.00	76.00	0.7400	56.24	24.10
AWC.AX	Alumina Limited	15/09/2022	52.60	22.54 15/09/2022	26/08/2022	860.00	860.00	0.0612	52.60	22.54
BHP.AX	BHP Group Limited	23/09/2022	181.18	77.65 22/09/2022	01/09/2022	71.00	71.00	2.5518	181.18	77.65
BHP.AX	BHP Group Limited	30/03/2023	96.82	41.49 30/03/2023	09/03/2023	71.00	71.00	1.3636	96.82	41.49
BXB.AX	Brambles Limited	13/10/2022	28.98	4.35 13/10/2022	07/09/2022	168.00	168.00	0.1725	28.98	4.35
BXB.AX	Brambles Limited	13/04/2023	29.69	4.45 13/04/2023	08/03/2023	168.00	168.00	0.1767	29.69	4.45
CBA.AX	Commonwealth Bank Of Australia.	29/09/2022	63.00	27.00 29/09/2022	17/08/2022	30.00	30.00	2.1000	63.00	27.00
CBA.AX	Commonwealth Bank Of Australia.	30/03/2023	63.00	27.00 30/03/2023	22/02/2023	30.00	30.00	2.1000	63.00	27.00
DOW.AX	Downer Edi Limited	28/09/2022	42.00	0.00 28/09/2022	30/08/2022	350.00	350.00	0.1200	42.00	0.00
DOW.AX	Downer Edi Limited	11/04/2023	17.50	0.00 11/04/2023	10/03/2023	350.00	350.00	0.0500	17.50	0.00
EHE.AX	Estia Health Limited	17/03/2023	25.72	11.02 17/03/2023	24/02/2023	695.00	695.00	0.0370	25.72	11.02
IAG.AX	Insurance Australia Group Limited	21/09/2022	18.70	22/09/2022	18/08/2022	374.00	374.00	0.0500	18.70	5.61
IAG.AX	Insurance Australia Group Limited	23/03/2023	22.44	2.88 23/03/2023	16/02/2023	374.00	374.00	0.0600	22.44	2.89
JHG.AX	Janus Henderson Group Plc	24/08/2022	31.93	0.00 24/08/2022	05/08/2022	57.00	57.00	0.5601	31.93	0.00
JHG.AX	Janus Henderson Group Plc	23/11/2022	34.76	0.00 23/11/2022	04/11/2022	57.00	57.00	0.6098	34.76	0.00
JHG.AX	Janus Henderson Group Plc	28/02/2023	31.92	0.00 28/02/2023	10/02/2023	57.00	57.00	0.5600	31.92	0.00
JHG.AX	Janus Henderson Group Plc	31/05/2023	33.15	0.00 31/05/2023	12/05/2023	57.00	57.00	0.5816	33.15	0.00

As at 30 June 2023

			Ledger Data					ASX & UI	JT Data		
Investment		Transaction Date	Income Amount	Franking Credit Date F	Payable	e Ex Div/Dist Date	Units On Hand	45 Day Qualified	Amount per share/unit	Estimated Income	Estimated Franking*
QBE.AX	QBE Insurance Group Limited	23/09/2022	7.56	0.33 23/09/	2022	18/08/2022	84.00	84.00	0.0900	7.56	0.32
QBE.AX	QBE Insurance Group Limited	14/04/2023	25.20	1.08 14/04/	2023	06/03/2023	84.00	84.00	0.3000	25.20	1.08
RIO.AX	RIO Tinto Limited	21/09/2022	107.44	46.05 22/09/	2022	11/08/2022	28.00	28.00	3.8370	107.44	46.04
RIO.AX	RIO Tinto Limited	20/04/2023	91.42	39.18 20/04/	2023	09/03/2023	28.00	28.00	3.2649	91.42	39.18
WBC.AX	Westpac Banking Corporation	20/12/2022	56.96	24.41 20/12/	2022	17/11/2022	89.00	89.00	0.6400	56.96	24.41
WBC.AX	Westpac Banking Corporation	27/06/2023	62.30	26.70 27/06/	2023	11/05/2023	89.00	89.00	0.7000	62.30	26.70
WDS.AX	Woodside Energy Group Ltd	06/10/2022	127.96	54.84 06/10/	2022	08/09/2022	80.00	80.00	1.5995	127.96	54.84
WDS.AX	Woodside Energy Group Ltd	05/04/2023	172.35	73.86 05/04/	2023	08/03/2023	80.00	80.00	2.1544	172.35	73.87
WES.AX	Wesfarmers Limited	06/10/2022	56.00	24.00 06/10/	2022	31/08/2022	56.00	56.00	1.0000	56.00	24.00
WES.AX	Wesfarmers Limited	28/03/2023	49.28	21.12 28/03/	2023	20/02/2023	56.00	56.00	0.8800	49.28	21.12
WHC.AX	Whitehaven Coal Limited	16/09/2022	216.00	92.57 16/09/	2022	01/09/2022	540.00	540.00	0.4000	216.00	92.57
WHC.AX	Whitehaven Coal Limited	10/03/2023	172.80	74.06 10/03/	2023	23/02/2023	540.00	540.00	0.3200	172.80	74.06
		-	2,056.26	744.13					27.9802	2,056.24	749.74
Units in Liste	ed Unit Trusts (Australian)										
ALX.AX	Atlas Arteria	03/10/2022	71.00	03/10/	2022	21/09/2022	355.00	355.00	0.2000	71.00	0.00
ALX.AX	Atlas Arteria	06/04/2023	71.00	06/04/	2023	28/03/2023	355.00	355.00	0.2000	71.00	0.00
GMG.AX	Goodman Group			25/08/	2022	29/06/2022	170.00	170.00	0.1500	25.50	0.00
GMG.AX	Goodman Group	24/02/2023	25.50	24/02/	2023	29/12/2022	170.00	170.00	0.1500	25.50	0.00
GMG.AX	Goodman Group	30/06/2023	25.50	0.18							
		-	193.00	0.18					0.7000	193.00	0.00

Unreconciled

Units in Listed Unit Trusts (Australian)

As at 30 June 2023

			Ledger Data					ASX & Ul	JT Data		
Investment		Transaction Date	Income Amount	Franking Credit	Date Payabl	e Ex Div/Dist Date	Units On Hand	45 Day Qualified	Amount per share/unit	Estimated Income	Estimated Franking*
APA.AX**	Apa Group	14/09/2022	61.77		14/09/2022	29/06/2022	230.00	230.00	0.2800	64.40	6.22
APA.AX**	Apa Group	16/03/2023	59.80		16/03/2023	29/12/2022	230.00	230.00	0.2600	59.80	8.38
APA.AX**	Apa Group	30/06/2023	2.37	14.60							
			123.94	14.60					0.5400	124.20	14.60
		=	2,373.20	758.91					29.2202	2,373.44	764.34

*Franking credit is estimated using 45 day qualified units. The estimation might not be accurate for preference shares and hedging arrangements.

**For stapled securities, income may be unreconciled due to ASX data including dividend and distribution components that are recognised in different financial years.



⊢ 007530 047 ALX ւելվորոլունելին, WATKINS SUPERANNUATION PTY LTD <WATKINS SUPER FUND A/C> PO BOX 490 **BIRDWOOD SA 5234**

Update your information:

Online: www.investorcentre.com/au/contact

By Mail:

Computershare Investor Services Pty Limited GPO Box 2975 Melbourne Victoria 3001 Australia

Enquiries:

(within Australia) 1800 267 108 (international) +61 3 9415 4053

Holder Identification Number (HIN)

HIN WITHHELD

ASX Code	ALX
TFN/ABN Status	Quoted
Record Date	23 September 2022
Payment Date	3 October 2022
Direct Credit Reference No	o. 814722

Distribution Statement

Dear Securityholder

This payment advice is for your distribution of 20 cents per Atlas Arteria ordinary stapled security for the half year ending 30 June 2022.

Distributing Entity	Distribution per Security	Securities Held	Franked Amount	Unfranked Amount	Foreign Source Income	Capital Return	Gross Payment
ATLIX	20 cents	355	\$0.00	\$0.00	\$71.00	\$0.00	\$71.00
				Less w	vithholding tax		\$0.00
				Net Pa	\$71.00		
				Franki	ng Credit		\$0.00

Taxation Information

Australian resident individual taxpayers should include the distribution in your tax return for the year ending 30 June 2023 in line with the income categorisation in the above table. This statement should be retained as a charge may be levied for a replacement. No additional tax summary will be provided.

This Distribution Statement and accompanying notes are not intended to be tax advice and investors should consult a professional tax adviser if necessary for completion of income tax returns.

Note 1: If you require your payment to be re-issued, you may be charged an administrative fee which will be deducted from your payment.

Your Payment Instruction

MACQUARIE BANK LTD BSB: 182-512 Account Number: XXXXXXX77

289157_02_V1

Amount Deposited



Update your information:

Online: www.investorcentre.com/au/contact

By Mail: Computershare Investor Services Pty Limited GPO Box 2975 Melbourne Victoria 3001 Australia

Enquiries:

(within Australia) 1800 267 108 (international) +61 3 9415 4053

Holder Identification Number (HIN)

HIN WITHHELD

ASX Code	ALX
TFN/ABN Status	Quoted
Record Date	29 March 2023
Payment Date	6 April 2023
Direct Credit Reference No.	814396

Distribution Statement

Dear Securityholder

This payment advice is for your distribution of 20 cents per Atlas Arteria ordinary stapled security for the half year ending 31 December 2022.

Distributing Entity	Distribution per Security	Securities Held	Franked Amount	Unfranked Amount	Foreign Source Income	Capital Return	Gross Payment
ATLIX	20 cents	355	\$0.00	\$0.00	\$71.00	\$0.00	\$71.00
				Less withholding	j tax		\$0.00
				Net Payment			\$71.00
				Franking Credit	\$0.00		

Taxation Information

Australian resident individual taxpayers should include the distribution in your tax return for the year ending 30 June 2023 in line with the income categorisation in the above table. This statement should be retained as a charge may be levied for a replacement. No additional tax summary will be provided.

This Distribution Statement and accompanying notes are not intended to be tax advice and investors should consult a professional tax adviser if necessary for completion of income tax returns.

Note: If you require your payment to be re-issued, you may be charged an administrative fee which will be deducted from your payment.

Your Payment Instruction

MACQUARIE BANK LTD BSB: 182-512 Account Number: XXXXXX77 296683_02_V3

Amount Deposited \$71.00



APA Group Limited

APA Infrastructure Trust APA Investment Trust

APA Group

ACN 091 344 704 AFSL 239927 ARSN 091 678 778 ARSN 115 585 441 All Registry communications to: C/- Link Market Services Limited Locked Bag A14, Sydney South, NSW 1235 Telephone : +61 1800 992 312 ASX Code: APA Email: apagroup@linkmarketservices.com.au Website: www.linkmarketservices.com.au

երիարդուրութերինը

047 031679

WATKINS SUPERANNUATION PTY LTD <WATKINS SUPER FUND A/C> PO BOX 490 BIRDWOOD SA 5234

Reference No:

X*****8901

ANNUAL TAX STATEMENT *PERIOD 1 JULY 2022 TO 30 JUNE 2023

ITEM	AMOUNT	INDIVIDUAL TAX RETURN LABEL
APA Infrastructure Trust (APA Infra)		
APA Infra Unfranked Dividend	\$17.04	11S
APA Infra Franked Dividend	\$34.07	11T
APA Infra Tax Deferred	\$50.73	
APA Infra Gross Distribution	\$101.84	
APA Infra Withholding Tax Deducted	\$0.00	11V
APA Infra Franking Credit	\$14.60	11U
APA Investment Trust (APA Invest)		
APA Invest Trust Distribution / Interest Income	\$4.75	13U
APA Invest Tax Deferred	\$17.35	
APA Invest Gross Distribution	\$22.10	
APA Invest Withholding Tax Deducted	\$0.00	13R

*Distributions applicable to the period were paid on 14 September 2022, 16 March 2023 and 13 September 2023.

Any unfranked or franked dividend paid by APA Infrastructure Trust, together with the franking credit, should be included in your tax return as assessable income. Any trust distribution from APA Investment Trust should be included in your tax return as non-primary production income from trusts. Any tax deferred component will reduce the cost base of your security for capital gains tax purposes and in certain circumstances may result in an assessable capital gain.

The Tax Return Label applies to the Australian Taxation Office's 2023 Tax return for individuals and Tax return for individuals (supplementary section).

This Annual Tax Statement is provided to assist you in preparing your income tax return for the year ended 30 June 2023 and should be used in conjunction with the enclosed 2023 Tax Return Guide. It is not intended to act as advice in respect of your particular circumstances. If you are in doubt as to your tax position you should seek professional advice. Any taxation details provided on previous distribution statements should now be ignored.

If you did not quote your Tax File Number for your investment, withholding tax was deducted from your distribution entitlements during the year. Withholding tax has also been deducted on the relevant components, if you are a non-resident. The withholding tax deducted may be available as an offset against your tax liability. All distributions are in Australian dollars.

You may update your details by visiting the Link Market Services Limited website at www.linkmarketservices.com.au.



Goodman Group Goodman Limited ABN 69 000 123 071 Goodman Funds Management Limited ABN 48 067 796 641; AFSL Number 223621 As Responsible Entity for Goodman Industrial Trust ARSN 091 213 839 Goodman Logistics (HK) Limited Company No. 1700359; ARBN 155 911 149 A Hong Kong company with limited liability Update your information:



Online: www.computershare.com.au/easyupdate/gmg

By Mail: Computershare Investor Services Pty Limited GPO Box 2975 Melbourne Victoria 3001 Australia

Enquiries:

(within Australia) 1300 723 040 (international) 61 3 9415 4043

Holder No:HIN WITHHELDStatement Date:25 August 2023

018723 047 GMG WATKINS SUPERANNUATION PTY LTD <WATKINS SUPER FUND A/C> PO BOX 490 BIRDWOOD SA 5234

Goodman Group Annual Tax Statement 2023

Fully paid ordinary securities for the year ended 30 June 2023

This statement reflects distributions that should be included in your Tax Return for the 2022-23 financial year.

Please use this Annual Tax Statement for completing your Tax Return and not interim distribution statements provided at the time of the payments since annual taxable amounts can be determined only after the close of the financial year. This statement should be read in conjunction with the enclosed Goodman Group Tax Return Guide 2023.

Please retain this statement for income tax purposes.

Part A - Summary of 2022-23 Income Tax Return and Tax Return (supplementary section) items

Goodman Logistics (HK) Limited dividends

Dividend components	Tax return label	Amount \$
Assessable foreign source income	20E	\$4.25
Net foreign source income	20M	\$4.25
Foreign income tax offsets	200	Nil

Goodman Limited (GL) dividends

Dividend components	Tax return label	Amount \$
Unfranked amount	11S	Nil
Franked amount	11T	Nil
Franking credit	11U	Nil
TFN amounts withheld	11V	Nil

Goodman Industrial Trust (GIT) distributions

Tax Return (supplementary section)	Tax return label	Amount \$
Australian income – non-primary production	13U	\$3.52
Franked distributions from trusts	13C	\$0.59
Share of franking credits from franked dividends	13Q	\$0.18
TFN amounts withheld	13R	Nil
Tax paid by trustee	13S	Nil
Non resident withholding tax	13A	Nil
Net capital gain	18A	\$16.62
Total current year capital gains	18H	\$33.24
Assessable foreign source income	20E	\$3.57
Net foreign source income	20M	\$3.57
Foreign income tax offsets	200	\$0.26

Part B: Additional information for Question 18 (supplementary section)

Capital gains		Tax return label	Amoun
Discount method ('grossed-up' amount)			\$33.24
Indexation method			N/A
Other method			Ni
Total current year capital gains		18H	\$33.24
Part C: Components of distributions			
Net dividends/distributions for the year ended	Cash dividend/	Тах	Assessable
30 June 2023	distribution ¢	offsets \$	amoun
	φ	Ψ	9
Foreign income Goodman Logistics (HK) Limited – di			.
Foreign dividend – unfranked (paid 25 August 2023 and assessable for the year ending 30 Jul	\$8.50 ne 2024)	Nil	\$4.25
Sub-total (A)	\$8.50	Nil	\$4.25
Australian income Goodman Limited (GL) – dividends Dividends – unfranked	s Nil	Nil	NI
Dividends – tranked	Nil	Nil	Ni
Sub-total (B)	Nil	Nil	Ni Ni
Australian income Goodman Industrial Trust (GIT) – d			
Interest	\$3.09		\$3.09
Other income	\$0.43		\$0.43
Other income NCMI	Nil Nil		Ni
Unfranked distributions	\$3.52		Ni
Total non-primary production income*			\$3.52
Franked distributions*	\$0.41	\$0.18	\$0.59
Capital gains			
Discounted method – 50% – TARP	\$16.62		\$16.62
Discounted method – 50% – non-TARP	Nil		Ni
CGT concession amount – TARP	\$16.62		
CGT concession amount – non-TARP	Nil		NI
Other method – TARP Other method – non-TARP	Nil Nil		Ni Ni
Distributed capital gains*	\$33.24		INI
Total net capital gains	ψ00.24		\$16.62
			φ10.02
Foreign income Assessable foreign income*	¢0.04	¢0.06	¢0 67
·	\$3.31	\$0.26	\$3.57
Non-assessable amounts Tax-deferred amounts*	\$2.02		
	\$2.02		
Other amounts withheld from distributions TFN amounts withheld	NII		
Credit for tax paid by trustee	Nil Nil		
Non resident withholding tax	Nil		
Sub-total (C)	\$42.50		
(Sum of *Components less Other amounts withheld from Distrib			
Total net cash distributions	\$51.00		
Comprising of:			
(A) Total cash from Goodman Logistics (HK) Limited	\$8.50		
(B) Total cash from Goodman Limited (GL)	Nil		
(C) Total cash from Goodman Industrial Trust (GIT)	\$42.50 r income tax purpose		

23900 - Dividends Received

2023 Financial Year

Preparer Kelly Fu	Reviewer Kelly Fu	Status	s Completed	
Account Code	Description	CY Balance	LY Balance	Change
AGL.AX	AGL Energy Limited.	(\$26.64)	(\$74.00)	(64)%
ANZ.AX	ANZ Group Holdings Limited	(\$110.96)	(\$107.92)	2.82%
AWC.AX	Alumina Limited	(\$52.60)	(\$73.52)	(28.45)%
BHP.AX	BHP Group Limited	(\$278.00)	(\$697.62)	(60.15)%
BXB.AX	Brambles Limited	(\$58.67)	(\$49.22)	19.2%
CBA.AX	Commonwealth Bank Of Australia.	(\$126.00)	(\$112.50)	12%
DOW.AX	Downer Edi Limited	(\$59.50)	(\$84.00)	(29.17)%
EHE.AX	Estia Health Limited	(\$25.72)	(\$32.32)	(20.42)%
IAG.AX	Insurance Australia Group Limited	(\$41.14)	(\$71.06)	(42.11)%
JHG.AX	Janus Henderson Group Plc	(\$131.76)	(\$120.91)	8.97%
QBE.AX	QBE Insurance Group Limited	(\$32.76)	(\$25.20)	30%
RIO.AX	RIO Tinto Limited	(\$198.86)	(\$398.41)	(50.09)%
WBC.AX	Westpac Banking Corporation	(\$119.26)	(\$107.69)	10.74%
WDS.AX	Woodside Energy Group Ltd	(\$300.31)		100%
WES.AX	Wesfarmers Limited	(\$105.28)	(\$95.20)	10.59%
WHC.AX	Whitehaven Coal Limited	(\$388.80)	(\$43.20)	800%
WPL.AX	Woodside Petroleum Ltd		(\$127.29)	100%

TOTAL	CY Balance	LY Balance	
	(\$2,056.26)	(\$2,220.06)	

Supporting Documents

- Dividend Reconciliation Report Report
- AGL_Payment_Advice_2022_09_27.pdf AGL.AX
- ANZ_Payment_Advice_2022_12_15.pdf ANZ.AX
- AWC_Payment_Advice_2022_09_15.pdf AWC.AX
- BHP_Payment_Advice_2023_03_30.pdf BHP.AX
- $^{\circ}$ Investment Income Comparison Report $_{\texttt{Report}}$
- AGL_Payment_Advice_2023_03_24.pdf AGL.AX
- ANZ_Payment_Advice_2022_09_01.pdf ANZ.AX
- BHP_Payment_Advice_2022_09_22.pdf BHP.AX
- BXB_Brambles_Limited_Advice_2022_Final_Dividend_0001_ BXB.AX
- BXB_Brambles_Limited_Advice_2023_Interim_Dividend_0001CBA_D1/vjpt#fnd_Advice_2022_09_29.pdf CBA.AX
- ° CBA_Dividend_Advice_2023_03_30.pdf CBA.AX
- DOW_Payment_Advice_2023_04_11.pdf DOW.AX
- IAG_Payment_Advice_2022_09_22.pdf IAG.AX
- JHG_Payment_Advice_2022_08_24.pdf JHG.AX
- JHG_Payment_Advice_2022_11_23.pdf JHG.AX
- QBE_Payment_Advice_2022_09_23.pdf QBE.AX
- ° RIO_Payment_Advice_2022_09_22.pdf RIO.AX
- WBC_Dividend_Advice_2022_12_20.pdf WBC.AX
- WDS_Payment_Advice_2023_04_05.pdf WDS.AX
- WES_Payment_Advice_2023_03_28.pdf WES.AX
- WHC_Payment_Advice_2022_09_16.pdf WHC.AX

Standard Checklist

- Attach copies of all dividend statements.
- Attach copy of Dividend Reconciliation Report
- Attach copy of Investment Income Comparison Report

- DOW_Payment_Advice_2022_09_28.pdf DOW.AX
- EHE_Dividend_Advice_2023_03_17.pdf EHE.AX
- IAG_Payment_Advice_2023_03_23.pdf IAG.AX
- JHG_Payment_Advice_2023_02_28.pdf JHG.AX
- JHG_Payment_Advice_2023_05_31.pdf JHG.AX
- QBE_Payment_Advice_2023_04_14.pdf QBE.AX
- RIO_Payment_Advice_2023_04_20.pdf RIO.AX
- WBC_Dividend_Advice_2023_06_27.pdf WBC.AX
- ° WDS_Payment_Advice_2022_10_06.pdf WDS.AX
- WES_Payment_Advice_2022_10_06.pdf wes.ax
- WHC_Payment_Advice_2023_03_10.pdf WHC.AX

For The Period 01 July 2022 - 30 June 2023

		A	Australian Income			Foreign Income		Withh		
Date	Net Payment Received	Unfranked	Franked	Franking Credits	Foreign Income	Foreign Credits	NZ Credits	TFN Withheld	Non-Resident	LIC Deduction
Shares in Listed Compa	anies (Australian)									
AGL.AX AGL Energy Li	nited.									
27/09/2022	14.80	14.80	0.00	0.00						
24/03/2023	11.84	11.84	0.00	0.00						
	26.64	26.64	0.00	0.00						
ANZ.AX ANZ Group Ho	ldings Limited									
01/07/2022	54.72	0.00	54.72	23.45						
15/12/2022	56.24	0.00	56.24	24.10						
	110.96	0.00	110.96	47.55						
AWC.AX Alumina Limite	ed									
15/09/2022	52.60	0.00	52.60	22.54						
	52.60	0.00	52.60	22.54						
BHP.AX BHP Group Lin	nited									
23/09/2022	181.18	0.00	181.18	77.65						
30/03/2023	96.82	0.00	96.82	41.49						
	278.00	0.00	278.00	119.14						

BXB.AX Brambles Limited

	_	Αι	ustralian Income		Foreign Income			Withh	eld	
Date	Net Payment Received	Unfranked	Franked	Franking Credits	Foreign Income	Foreign Credits	NZ Credits	TFN Withheld	Non-Resident	LIC Deduction
13/10/2022	28.98	18.84	10.14	4.35						
13/04/2023	29.69	19.30	10.39	4.45						
	58.67	38.14	20.53	8.80						
CBA.AX Commonweal	th Bank Of Australia.									
29/09/2022	63.00	0.00	63.00	27.00						
30/03/2023	63.00	0.00	63.00	27.00						
	126.00	0.00	126.00	54.00						
DOW.AX Downer Edi L	_imited									
28/09/2022	42.00	42.00	0.00	0.00						
11/04/2023	17.50	17.50	0.00	0.00						
	59.50	59.50	0.00	0.00						
EHE.AX Estia Health L	imited									
17/03/2023	25.72	0.00	25.72	11.02						
	25.72	0.00	25.72	11.02						
IAG.AX Insurance Aus	tralia Group Limited									
21/09/2022	18.70	18.70								
23/03/2023	22.44	15.71	6.73	2.88						

	_	A	ustralian Income			Foreign Income		Withh	eld	
Date	Net Payment Received	Unfranked	Franked	Franking Credits	Foreign Income	Foreign Credits	NZ Credits	TFN Withheld	Non-Resident	LIC Deduction
	41.14	34.41	6.73	2.88						
JHG.AX Janus Henders	son Group Plc									
24/08/2022	31.93	31.93	0.00	0.00						
23/11/2022	34.76	34.76	0.00	0.00						
28/02/2023	31.92	31.92	0.00	0.00						
31/05/2023	33.15	33.15	0.00	0.00						
	131.76	131.76	0.00	0.00						
QBE.AX QBE Insurance	e Group Limited									
23/09/2022	7.56	6.80	0.76	0.33						
14/04/2023	25.20	22.68	2.52	1.08						
	32.76	29.48	3.28	1.41						
RIO.AX RIO Tinto Limit	ted									
21/09/2022	107.44	0.00	107.44	46.05						
20/04/2023	91.42	0.00	91.42	39.18						
	198.86	0.00	198.86	85.23						
WBC.AX Westpac Bank	king Corporation									

	_	Α	ustralian Income			Foreign Income		Withh	eld	
Date	Net Payment Received	Unfranked	Franked	Franking Credits	Foreign Income	Foreign Credits	NZ Credits	TFN Withheld	Non-Resident	LIC Deduction
27/06/2023	62.30	0.00	62.30	26.70						
	119.26	0.00	119.26	51.11						
WDS.AX Woodside End	ergy Group Ltd									
06/10/2022	127.96	0.00	127.96	54.84						
05/04/2023	172.35	0.00	172.35	73.86						
	300.31	0.00	300.31	128.70						
WES.AX Wesfarmers L	imited									
06/10/2022	56.00	0.00	56.00	24.00						
28/03/2023	49.28	0.00	49.28	21.12						
	105.28	0.00	105.28	45.12						
WHC.AX Whitehaven C	Coal Limited									
16/09/2022	216.00	0.00	216.00	92.57						
10/03/2023	172.80	0.00	172.80	74.06						
	388.80	0.00	388.80	166.63						
_	2,056.26	319.93	1,736.33	744.13						

For The Period 01 July 2022 - 30 June 2023

	_	Australian Income Foreign Income			Withheld					
Date	Net Payment Received	Unfranked	Franked	Franking Credits	Foreign Income	Foreign Credits	NZ Credits	TFN Withheld	Non-Resident	LIC Deduction
TOTAL	2,056.26	319.93	1,736.33	744.13						

Tax Return Reconciliation

	Totals	Tax Return Label
Unfranked	319.93	J
Franked Dividends	1,736.33	К
Franking Credits	744.13	L

As at 30 June 2023

Investment		Transaction Date	Income Amount	Franking Credit Date Payabl	e Ex Div/Dist Date	Units On Hand	45 Day Qualified	Amount per share/unit	Estimated Income	Estimated Franking*
Reconciled										
Shares in Lister	d Companies (Australian)									
AGL.AX	AGL Energy Limited.	27/09/2022	14.80	0.00 27/09/2022	01/09/2022	148.00	148.00	0.1000	14.80	0.00
AGL.AX	AGL Energy Limited.	24/03/2023	11.84	0.00 24/03/2023	22/02/2023	148.00	148.00	0.0800	11.84	0.00
ANZ.AX	ANZ Group Holdings Limited	01/07/2022	54.72	23.45 01/07/2022	09/05/2022	76.00	76.00	0.7200	54.72	23.45
ANZ.AX	ANZ Group Holdings Limited	15/12/2022	56.24	24.10 15/12/2022	07/11/2022	76.00	76.00	0.7400	56.24	24.10
AWC.AX	Alumina Limited	15/09/2022	52.60	22.54 15/09/2022	26/08/2022	860.00	860.00	0.0612	52.60	22.54
BHP.AX	BHP Group Limited	23/09/2022	181.18	77.65 22/09/2022	01/09/2022	71.00	71.00	2.5518	181.18	77.65
BHP.AX	BHP Group Limited	30/03/2023	96.82	41.49 30/03/2023	09/03/2023	71.00	71.00	1.3636	96.82	41.49
BXB.AX	Brambles Limited	13/10/2022	28.98	4.35 13/10/2022	07/09/2022	168.00	168.00	0.1725	28.98	4.35
BXB.AX	Brambles Limited	13/04/2023	29.69	4.45 13/04/2023	08/03/2023	168.00	168.00	0.1767	29.69	4.45
CBA.AX	Commonwealth Bank Of Australia.	29/09/2022	63.00	27.00 29/09/2022	17/08/2022	30.00	30.00	2.1000	63.00	27.00
CBA.AX	Commonwealth Bank Of Australia.	30/03/2023	63.00	27.00 30/03/2023	22/02/2023	30.00	30.00	2.1000	63.00	27.00
DOW.AX	Downer Edi Limited	28/09/2022	42.00	0.00 28/09/2022	30/08/2022	350.00	350.00	0.1200	42.00	0.00
DOW.AX	Downer Edi Limited	11/04/2023	17.50	0.00 11/04/2023	10/03/2023	350.00	350.00	0.0500	17.50	0.00
EHE.AX	Estia Health Limited	17/03/2023	25.72	11.02 17/03/2023	24/02/2023	695.00	695.00	0.0370	25.72	11.02
IAG.AX	Insurance Australia Group Limited	21/09/2022	18.70	22/09/2022	18/08/2022	374.00	374.00	0.0500	18.70	5.61
IAG.AX	Insurance Australia Group Limited	23/03/2023	22.44	2.88 23/03/2023	16/02/2023	374.00	374.00	0.0600	22.44	2.89
JHG.AX	Janus Henderson Group Plc	24/08/2022	31.93	0.00 24/08/2022	05/08/2022	57.00	57.00	0.5601	31.93	0.00
JHG.AX	Janus Henderson Group Plc	23/11/2022	34.76	0.00 23/11/2022	04/11/2022	57.00	57.00	0.6098	34.76	0.00
JHG.AX	Janus Henderson Group Plc	28/02/2023	31.92	0.00 28/02/2023	10/02/2023	57.00	57.00	0.5600	31.92	0.00
JHG.AX	Janus Henderson Group Plc	31/05/2023	33.15	0.00 31/05/2023	12/05/2023	57.00	57.00	0.5816	33.15	0.00

As at 30 June 2023

			Ledger Data					ASX & UI	JT Data		
Investment		Transaction Date	Income Amount	Franking Credit Date F	Payable	e Ex Div/Dist Date	Units On Hand	45 Day Qualified	Amount per share/unit	Estimated Income	Estimated Franking*
QBE.AX	QBE Insurance Group Limited	23/09/2022	7.56	0.33 23/09/	2022	18/08/2022	84.00	84.00	0.0900	7.56	0.32
QBE.AX	QBE Insurance Group Limited	14/04/2023	25.20	1.08 14/04/	2023	06/03/2023	84.00	84.00	0.3000	25.20	1.08
RIO.AX	RIO Tinto Limited	21/09/2022	107.44	46.05 22/09/	2022	11/08/2022	28.00	28.00	3.8370	107.44	46.04
RIO.AX	RIO Tinto Limited	20/04/2023	91.42	39.18 20/04/	2023	09/03/2023	28.00	28.00	3.2649	91.42	39.18
WBC.AX	Westpac Banking Corporation	20/12/2022	56.96	24.41 20/12/	2022	17/11/2022	89.00	89.00	0.6400	56.96	24.41
WBC.AX	Westpac Banking Corporation	27/06/2023	62.30	26.70 27/06/	2023	11/05/2023	89.00	89.00	0.7000	62.30	26.70
WDS.AX	Woodside Energy Group Ltd	06/10/2022	127.96	54.84 06/10/	2022	08/09/2022	80.00	80.00	1.5995	127.96	54.84
WDS.AX	Woodside Energy Group Ltd	05/04/2023	172.35	73.86 05/04/	2023	08/03/2023	80.00	80.00	2.1544	172.35	73.87
WES.AX	Wesfarmers Limited	06/10/2022	56.00	24.00 06/10/	2022	31/08/2022	56.00	56.00	1.0000	56.00	24.00
WES.AX	Wesfarmers Limited	28/03/2023	49.28	21.12 28/03/	2023	20/02/2023	56.00	56.00	0.8800	49.28	21.12
WHC.AX	Whitehaven Coal Limited	16/09/2022	216.00	92.57 16/09/	2022	01/09/2022	540.00	540.00	0.4000	216.00	92.57
WHC.AX	Whitehaven Coal Limited	10/03/2023	172.80	74.06 10/03/	2023	23/02/2023	540.00	540.00	0.3200	172.80	74.06
		-	2,056.26	744.13					27.9802	2,056.24	749.74
Units in Liste	ed Unit Trusts (Australian)										
ALX.AX	Atlas Arteria	03/10/2022	71.00	03/10/	2022	21/09/2022	355.00	355.00	0.2000	71.00	0.00
ALX.AX	Atlas Arteria	06/04/2023	71.00	06/04/	2023	28/03/2023	355.00	355.00	0.2000	71.00	0.00
GMG.AX	Goodman Group			25/08/	2022	29/06/2022	170.00	170.00	0.1500	25.50	0.00
GMG.AX	Goodman Group	24/02/2023	25.50	24/02/	2023	29/12/2022	170.00	170.00	0.1500	25.50	0.00
GMG.AX	Goodman Group	30/06/2023	25.50	0.18							
		-	193.00	0.18					0.7000	193.00	0.00

Unreconciled

Units in Listed Unit Trusts (Australian)

As at 30 June 2023

			Ledger Data					ASX & Ul	JT Data		
Investment		Transaction Date	Income Amount	Franking Credit	Date Payabl	e Ex Div/Dist Date	Units On Hand	45 Day Qualified	Amount per share/unit	Estimated Income	Estimated Franking*
APA.AX**	Apa Group	14/09/2022	61.77		14/09/2022	29/06/2022	230.00	230.00	0.2800	64.40	6.22
APA.AX**	Apa Group	16/03/2023	59.80		16/03/2023	29/12/2022	230.00	230.00	0.2600	59.80	8.38
APA.AX**	Apa Group	30/06/2023	2.37	14.60							
			123.94	14.60					0.5400	124.20	14.60
		=	2,373.20	758.91					29.2202	2,373.44	764.34

*Franking credit is estimated using 45 day qualified units. The estimation might not be accurate for preference shares and hedging arrangements.

**For stapled securities, income may be unreconciled due to ASX data including dividend and distribution components that are recognised in different financial years.



→ 051901 047 AGL Hurden Hurden

Key DetailsSRN/HIN:HIN WITHHELDPayment Date:27 September 2022Record Date:2 September 2022TFN/ABN Status:Quoted

Final dividend statement for the year ended 30 June 2022

This payment represents an ordinary dividend of 10 cents for the year ended 30 June 2022. For income tax purposes, 100% of the dividend is declared to be nil Conduit Foreign Income.

Class Description	Amount per Security	Number of Securities	Franked Amount	Unfranked Amount	Gross Payment
Ordinary Shares	\$0.10	148	\$0.00	\$14.80	\$14.80
			Net Payment		\$14.80
			Franking Credit		\$0.00

Note 1: You should retain this statement to assist you in preparing your tax return.

Note 2: If you require your payment to be re-issued, you may be charged an administrative fee which will be deducted from your payment.

Your Payment Instruction

MACQUARIE BANK LTD BSB: 182-512 Account number: XXXXXX77

Amount Deposited
AUD\$14.80

If payment cannot be made in accordance with the above instruction, your dividend entitlement will be withheld pending receipt of your valid banking details.

Need help with your shareholding?

1. How do I create an online Investor Centre account to manage my shareholding?

- Visit www-au.computershare.com/investor/
- If you have an existing User ID and password, click on the purple 'Login' button and you will be taken to the Investor Centre login page.
- To create an online account, click on the purple '**Register now**' button.
- Follow the instructions provided to create your online profile.
- Once you have set up your profile you can view and manage your shareholding, access statements, update your details and much more. You will need your Securityholder Reference Number (SRN) or Holder Identification Number (HIN) (shown on the reverse of this document) to set up your profile. Please keep a record of your user ID, password and security questions for the next time you log in.

2. How do I update my address details?

- If your holder number begins with 'X', your holding is broker sponsored. Please contact your broker as only they can update your postal address.
- If you have an online Investor Centre account (See item 1 above), you can log in, select 'My Profile' and go to 'Address Change' and edit your details, or
- Contact Computershare via the details at the bottom of this page.

3. How do I register for electronic communications?

- If you have an online Investor Centre account (See item 1 above), you can log in, select '**My Profile**' and go to '**Communication Preferences**' and edit your email address and/or communication elections, or
- Contact Computershare via the details at the bottom of this page.

4. How do I update my bank details?

- If you have an online Investor Centre account (See item 1 above), you can log in, select 'My Profile' and go to 'Banking Details' and edit your payment instructions, or
- Contact Computershare via the details at the bottom of this page. You can provide us with your details or request a Direct Credit form.

5. Further Information

If you require further assistance in regard to managing your shareholding, visit
 www.investorcentre.com/contact or contact Computershare via the details at the bottom of this page.

289215_09_V2

AGL share registry

- T Australia 1800 824 513 Other countries +61 3 9415 4253
- E aglenergy@computershare.com.au
- W www-au.computershare.com/investor/



Key DetailsSRN/HIN:HIN WITHHELDPayment Date:24 March 2023Record Date:23 February 2023TFN/ABN Status:Quoted

Interim dividend statement for six months ended 31 December 2022

This payment represents an ordinary dividend of 8 cents for the six months ended 31 December 2022. For income tax purposes, 100% of the dividend is declared to be nil Conduit Foreign Income.

Class Description	Amount per Security	Number of Securities	Franked Amount	Unfranked Amount	Gross Payment
Ordinary Shares	\$0.08	148	\$0.00	\$11.84	\$11.84
			Net Payment		\$11.84
			Franking Credit		\$0.00

Note 1: You should retain this statement to assist you in preparing your tax return.

Note 2: If you require your payment to be re-issued, you may be charged an administrative fee which will be deducted from your payment.

Your Payment Instruction

MACQUARIE BANK LTD BSB: 182-512 Account number: XXXXXX77 Amount Deposited
AUD\$11.84

If payment cannot be made in accordance with the above instruction, your dividend entitlement will be withheld pending receipt of your valid banking details.

Need help with your shareholding?

1. How do I create an online Investor Centre account to manage my shareholding?

- Visit www-au.computershare.com/investor/
- If you have an existing User ID and password, click on the purple 'Login' button and you will be taken to the Investor Centre login page.
- To create an online account, click on the purple '**Register now**' button.
- Follow the instructions provided to create your online profile.
- Once you have set up your profile you can view and manage your shareholding, access statements, update your details and much more. You will need your Securityholder Reference Number (SRN) or Holder Identification Number (HIN) (shown on the reverse of this document) to set up your profile. Please keep a record of your user ID, password and security questions for the next time you log in.

2. How do I update my address details?

- If your holder number begins with 'X', your holding is broker sponsored. Please contact your broker as only they can update your postal address.
- If you have an online Investor Centre account (See item 1 above), you can log in, select 'My Profile' and go to 'Address Change' and edit your details, or
- Contact Computershare via the details at the bottom of this page.

3. How do I register for electronic communications?

- If you have an online Investor Centre account (See item 1 above), you can log in, select 'My Profile' and go to 'Communication Preferences' and edit your email address and/or communication elections, or
- Contact Computershare via the details at the bottom of this page.

4. How do I update my bank details?

- If you have an online Investor Centre account (See item 1 above), you can log in, select 'My Profile' and go to 'Banking Details' and edit your payment instructions, or
- Contact Computershare via the details at the bottom of this page. You can provide us with your details or request a Direct Credit form.

5. Further Information

If you require further assistance in regard to managing your shareholding, visit
 www.investorcentre.com/contact or contact Computershare via the details at the bottom of this page.

296533_09_V1

T Australia 1800 824 513 Other countries +61 3 9415 4253

AGL share registry

- E aglenergy@computershare.com.au
- W www-au.computershare.com/investor/



⊢ 150440

PO BOX 490

047 ANZ

WATKINS SUPERANNUATION PTY LTD

հիկողովելությունները

<WATKINS SUPER FUND A/C>

NEED ASSISTANCE?



anz.com/shareholder/centre anzshareregistry@computershare.com.au



Computershare Investor Services Pty Limited GPO Box 2975 Melbourne Victoria 3001 Australia



1800 113 399 (within Australia) 0800 174 007 (within New Zealand) +61 3 9415 4010 (outside Australia)

Holder Identification Number (HIN)

HIN WITHHELD

Share Class Record Date Payment Date TFN/ABN Ordinary 8 November 2022 15 December 2022 Quoted

Payment in Australian dollars

DIVIDEND ADVICE

BIRDWOOD SA 5234

The details of your **Final Dividend** of A\$0.74 per share for the year ended 30 September 2022 are set out below.

NUMBER OF	FRANKED	UNFRANKED	NET	FRANKING
SHARES	AMOUNT	AMOUNT	AMOUNT	CREDIT
76	A\$56.24	A\$0.00	A\$56.24	A\$24.10

The dividend is 100% franked at the Australian company tax rate of 30%.

A NZ Imputation Credit of **NZ\$6.84** has been attached to the above dividend. For NZ taxpayers, your NZ gross income will include the aggregate of the Net Amount and the NZ Imputation Credit which should be included in your income tax return.

Shareholders should obtain their own professional advice on the tax implications of the dividend and retain this document to assist in tax return preparation.

PAYMENT INSTRUC	
MACQUARIE BANK LTD	
BSB:	XXX-XXX
Account number:	XXXXXXX77
Payment reference:	665976
PAYMENT AMOUNT:	A\$56.24

If payment cannot be made to the above account, you will be notified and your entitlement will be held pending receipt of updated direct credit instructions.



To update your shareholder information in a fast, secure and environmentally friendly way visit **anz.com/easyupdate.**





047 ANZ

WATKINS SUPERANNUATION PTY LTD

հիկիկիկիկութերիկին

<WATKINS SUPER FUND A/C>

⊢ 105473

PO BOX 490 BIRDWOOD SA 5234

NEED ASSISTANCE?



anz.com/shareholder/centre anzshareregistry@computershare.com.au



Computershare Investor Services Pty Limited GPO Box 2975 Melbourne Victoria 3001 Australia



1800 113 399 (within Australia) 0800 174 007 (within New Zealand) +61 3 9415 4010 (outside Australia)

Holder Identification Number (HIN)

HIN WITHHELD

ASX Code TFN/ABN Status Payment Date 1 S Direct Credit Reference No.

ANZ Quoted 1 September 2022 1011388

Retail Entitlement Offer - Retail Premium Payment Advice

Dear ANZ Shareholder,

As announced on 19 August 2022, ANZ completed the retail shortfall bookbuild on 18 August 2022 under its accelerated pro-rata renounceable entitlement offer (Retail Entitlement Offer).

Entitlements not taken up by eligible retail shareholders under the Retail Entitlement Offer, and entitlements of ineligible retail shareholders, were sold in the retail shortfall bookbuild at a price of \$23.00 per new ANZ share. As a result, those eligible retail shareholders who elected not to take up their entitlements, and ineligible retail shareholders, are being paid a retail premium of \$4.10 per entitlement (net of any withholding tax). This retail premium represents the excess of the price at which new ANZ shares were sold in the retail shortfall bookbuild (\$23.00 per new ANZ share) over the offer price of \$18.90.

Set out below are the details of your retail premium payment.

Payment description	Payment amount per entitlement	Number of entitlements sold on your behalf	Total payment
Retail Premium Payment	\$4.10	6	\$24.60
		Payment	\$24.60

Note: You should obtain your own professional advice on the tax implications of the payment and retain this document to assist in tax return preparation.

Your Payment Instruction

MACQUARIE BANK LTD BSB: 182-512 Account number: XXXXXX77 Amount Deposited
AU\$24.60

If payment cannot be made to the above account, you will be notified and your payment will be held pending receipt of updated direct credit instructions.



047 AWC

ւրենինին՝ հենինինինինինին հերերին։

WATKINS SUPERANNUATION PTY LTD

<WATKINS SUPER FUND A/C>

Update Your Details:



Online[.] www.investorcentre.com/au/contact

Enquiries:



(within Australia) 1300 556 050 (outside Australia) +61 3 9415 4027





Computershare Investor Services Pty Limited GPO Box 2975 Melbourne Victoria 3001 Australia

Holder Identification Number (HIN)

HIN WITHHELD

ASX Code AWC **TFN/ABN Status** Quoted Record Date 29 August 2022 Payment Date 15 September 2022 Direct Credit Reference No. 838135

Notification of 2022 Interim Dividend - Paid 15 September 2022

Dear Shareholder,

We have pleasure in advising the payment of the 2022 Interim Dividend at the rate of 4.2 US cents (equivalent to 6.1158 Australian cents) per share has been forwarded for direct credit to the account detailed below. The dividend is paid on the number of shares registered in your name and entitled to participate as at the Record Date of 29 August 2022.

All amounts are in Australian dollars.

 \vdash 021392

PO BOX 490

BIRDWOOD SA 5234

For income tax purposes this dividend is 100% franked at the rate of 30%.

Ensure your information is up to date. Simply visit www.investorcentre.com/au to update your banking instructions or personal details.

Stephen Foster **Company Secretary**

Class Description	Number of Shares	Dividend per Share	Unfranked Amount	Franked Amount	Franking Credit
Ordinary Shares	860	6.1158 cents	A\$0.00	A\$52.60	A\$22.54
				Net Payment	A\$52.60

Note: You should retain this statement to assist you in preparing your tax return.

Your Payment Instruction

MACQUARIE BANK LTD BSB: 182-512 Account number: XXXXXX77

If payment cannot be made to the above instruction, a cheque will be forwarded to your registered address.

Amount Deposited

A\$52.60



Update Your Details:



(within Australia) 1300 656 780 (outside Australia) +61 3 9415 4020

www.computershare.com.au/investor

Computershare Investor Services Pty Limited GPO Box 2975 Melbourne Victoria 3001 Australia

Your Shareholding

SHARE CLASS	HOLDER NUMBER		
Ordinary Shares	HIN WITHHELD		
TFN/ABN STATUS	DIRECT CREDIT REF NO		
Quoted	431725		
RECORD DATE	PAYMENT DATE		
2 September 2022	22 September 2022		

You must keep this document for your tax records.

⊢ 203161 047 BHP հերկոկոկություններիներիներիներիներին WATKINS SUPERANNUATION PTY LTD <WATKINS SUPER FUND A/C> PO BOX 490 **BIRDWOOD SA 5234**

BHP Group Limited Shares

FY2022 Final Dividend Payment - Dividend Statement & Direct Credit Advice

The statement below represents your final dividend for the full year ended 30 June 2022. This dividend is paid at the rate of US\$1.75 (equivalent to A\$2.55183878) per share on your holding of fully paid ordinary shares, registered in your name and entitled to participate as at the Record Date. This dividend has been franked in Australia at a rate of 100% and the company tax rate used to determine the franking credit is 30%. All amounts are in Australian dollars, except where indicated.

Amount per Security	Number of Securities	Franked Amount	Unfranked Amount	Gross Payment
A\$2.55183878	71	A\$181.18	A\$0.00	A\$181.18
		Net Payment		A\$181.18
		Australian Franking Credit		A\$77.65

Your Payment Instruction

MACQUARIE BANK LTD	Amount Deposited
BSB: 182-512 Account Number: XXXXXX77	A\$181.18

If payment cannot be made to the above instruction, you will be issued with a cheque in the same currency as the Amount Deposited.



To start receiving your statements online simply visit www.computershare.com.au/easyupdate/bhp



Update Your Details:

www.computershare.com.au/investor

(within Australia) 1300 656 780 (outside Australia) +61 3 9415 4020



Computershare Investor Services Pty Limited GPO Box 2975 Melbourne Victoria 3001 Australia

Your Shareholding

SHARE CLASS	HOLDER NUMBER		
Ordinary Shares	HIN WITHHELD		
TFN/ABN STATUS	DIRECT CREDIT REF NO		
Quoted	423027		
RECORD DATE	PAYMENT DATE		
10 March 2023	30 March 2023		

You must keep this document for your tax records.

BHP Group Limited Shares

⊢ 196693

PO BOX 490 **BIRDWOOD SA 5234**

047 BHP ւսենինիներունը։ WATKINS SUPERANNUATION PTY LTD

<WATKINS SUPER FUND A/C>

FY2023 Interim Dividend Payment - Dividend Statement & Direct Credit Advice

The statement below represents your interim dividend for the half year ended 31 December 2022. This dividend is paid at the rate of 90 US cents (equivalent to A\$1.36363636) per share on your holding of fully paid ordinary shares, registered in your name and entitled to participate as at the Record Date. This dividend has been franked in Australia at a rate of 100% and the company tax rate used to determine the franking credit is 30%. All amounts are in Australian dollars, except where indicated.

Amount per Security	Number of Securities	Franked Amount	Unfranked Amount	Gross Payment
A\$1.36363636	71	A\$96.82	A\$0.00	A\$96.82
		Net Payment		A\$96.82
		Australian Franking Credit		A\$41.49

Your Payment Instruction

MACQUARIE BANK LTD	Amount Deposited
BSB: 182-512 Account Number: XXXXXX77	A\$96.82

If payment cannot be made to the above instruction, you will be issued with a cheque in the same currency as the Amount Deposited.



To start receiving your statements online simply visit www.computershare.com.au/easyupdate/bhp



All correspondence and enquiries to:



Boardroom Pty Limited ABN 14 003 209 836 GPO Box 3993 Sydney NSW 2001 Tel: 1300 883 073 (within Australia) Tel: +61 2 9290 9600 (outside Australia) Fax: +61 2 9279 0664 www.boardroomlimited.com.au brambles@boardroomlimited.com.au

Reference Number:	X******8901
TFN/ABN Status:	Quoted
Record Date:	08/09/2022
Payment Date:	13/10/2022

WATKINS SUPERANNUATION PTY LTD <WATKINS SUPER FUND A/C> PO BOX 490 **BIRDWOOD SA 5234**

2022 Final Dividend

Dear Shareholder,

The details below relate to the final dividend for the year ended 30 June 2022 payable on shares that are entitled to participate in the dividend at the record date.

This dividend is 35% franked at the corporate tax rate of 30%. Please note that the unfranked portion of the dividend is conduit foreign income and is therefore free from Australian dividend withholding tax where paid to non-Australian residents.

Security Class: Fully Paid Ordinary Shares			es	ASX Code: BXB				
S000955	No. of Shares held at Record Date	Dividend amount per Share (AUD) ¹	Franked Amount (AUD)	Unfranked Amount (AUD)	Gross Dividend Payment (AUD)	Less Withholding Tax ² (AUD)	Net Dividend Payment (AUD)	Franking Credit (AUD)
-	168	17.25 cents	\$10.14	\$18.84	\$28.98	Nil	\$28.98	\$4.35

1. The Board of Brambles Limited declared a final dividend of USD 0.1200 per ordinary share. This dividend has been converted to AUD at the FX rate of AUD 1.00 = USD 0.6955.

Withholding Tax applies to you if you are a resident of Australia and your TFN, ABN or Exemption Code has not been recorded with Boardroom. 2. Withholding Tax is deducted at 47% of the gross unfranked portion of the dividend.

To update your TFN, bank account and other details please visit www.investorserve.com.au. Alternatively, please contact Boardroom Pty Limited on 1300 883 073 (or +61 2 9290 9600 if outside Australia) or email brambles@boardroomlimited.com.au.

Direct Credit Payment Confirmation

Your net dividend payment has been paid in accordance with your instructions as shown below:

Bank Domicile:	AUS	
Bank Code:	182-512	Amount Deposited
Account Number:	*****677	
Exchange Rate:	N/A	\$28.98
Receipt Currency:	AUD	
- •		



All correspondence and enquiries to:



Boardroom Pty Limited ABN 14 003 209 836 GPO Box 3993 Sydney NSW 2001 Tel: 1300 883 073 (within Australia) Tel: +61 2 9290 9600 (outside Australia) Fax: +61 2 9279 0664 www.boardroomlimited.com.au brambles@boardroomlimited.com.au

Reference Number:	X******8901
TFN/ABN Status:	Quoted
Record Date:	09/03/2023
Payment Date:	13/04/2023

WATKINS SUPERANNUATION PTY LTD <WATKINS SUPER FUND A/C> PO BOX 490 BIRDWOOD SA 5234

2023 Interim Dividend

Dear Shareholder,

S00095554105

The details below relate to the interim dividend for the half year ended 31 December 2022 payable on shares that are entitled to participate in the dividend at the record date.

This dividend is 35% franked at the corporate tax rate of 30%. Please note that the unfranked portion of the dividend is conduit foreign income and is therefore free from Australian dividend withholding tax where paid to non-Australian residents.

CU 14C	Security Class	: Fully Pa	Fully Paid Ordinary Shares			ASX Code: BXB		
SCENDING	No. of Shares held at Record Date	Dividend amount per Share (AUD) ¹	Franked Amount (AUD)	Unfranked Amount (AUD)	Gross Dividend Payment (AUD)	Less Withholding Tax ² (AUD)	Net Dividend Payment (AUD)	Franking Credit (AUD)
	168	17.67 cents	\$10.39	\$19.30	\$29.69	Nil	\$29.69	\$4.45

1. The Board of Brambles Limited declared a final dividend of USD 0.1225 per ordinary share. This dividend has been converted to AUD at the FX rate of AUD 1.00 = USD 0.6933.

2. Withholding Tax applies to you if you are a resident of Australia and your TFN, ABN or Exemption Code has not been recorded with Boardroom. Withholding Tax is deducted at 47% of the gross unfranked portion of the dividend.

To update your TFN, bank account and other details please visit <u>www.investorserve.com.au</u>. Alternatively, please contact Boardroom Pty Limited on 1300 883 073 (or +61 2 9290 9600 if outside Australia) or email <u>brambles@boardroomlimited.com.au</u>.

Direct Credit Payment Confirmation

Your net dividend payment has been paid in accordance with your instructions as shown below:

Bank Domicile:	AUS	
Bank Code:	182-512	Amount Deposited
Account Number:	*****677	
Exchange Rate:	N/A	\$29.69
Receipt Currency:	AUD	

Please check the above details are correct and that payment has been credited to your account.



COMMONWEALTH BANK OF AUSTRALIA ABN: 48 123 123 124

WATKINS SUPERANNUATION PTY LTD <WATKINS SUPER FUND A/C> PO BOX 490 **BIRDWOOD SA** 5234

All Registry communications to: Commonwealth Bank of Australia Locked Bag A14, Sydney South, NSW, 1235 Telephone: 1800 022 440 ASX Code: CBA Email: cba@linkmarketservices.com.au Website: www.linkmarketservices.com.au

DIVIDEND STATEMENT

Reference No.:	X*******8901
Payment Date:	29 September 2022
Record Date:	18 August 2022

Security Description	Dividend Rate per Share	Participating Shares	Unfranked Amount	Franked Amount	Total Payment	Franking Credit
CBA - ORDINARY SHARES	\$2.10	30	\$0.00	\$63.00	\$63.00	\$27.00
	L	ess Withholding Ta	x		\$0.00	
	N	et Amount			AUD 63.00	
	R	epresented By:				
		Direct Credit amo	punt		AUD 63.00	
BANKING INSTRUCTIONS	The amount o	f AUD 63.00 was dep	osited to the bank acc	count detailed below	r.	
	MACQUARIE	BANK				
	WATKINS SU BSB: 182-512	PERANNUATION PT ACC: ******6677				
	DIRECT CRE	DIT REFERENCE NO	D.: 1281051506			
FRANKING INFORMATION	Franked Rate Franking Pero Company Tax	entage			\$2.10 100% 30%	
New Zealand Imputation Credit in NZD						\$3.00

New Zealand Imputation Credit in NZD

Attached to this dividend is a New Zealand Imputation Credit of NZ\$0.10 per share. The only Commonwealth Bank shareholders who may obtain benefits from the New Zealand Imputation Credits are New Zealand resident taxpayers who meet certain other requirements. If you require further information, we recommend you talk to your tax advisor or the New Zealand Inland Revenue Department.

For the avoidance of doubt, the offer of the Dividend Reinvestment Plan (DRP) to the public in New Zealand is made in compliance with Australian law and any code, rules or other requirements relating to the offer of the DRP in Australia.

The total amount together with the franking credit (if any) should be disclosed as assessable income in your Australian tax return.

Note: You may require this statement for taxation purposes. All investors should seek independent advice relevant to their own particular circumstances.

Please ensure your details are current by viewing and updating via the online service centre.



COMMONWEALTH BANK OF AUSTRALIA ABN: 48 123 123 124

WATKINS SUPERANNUATION PTY LTD <WATKINS SUPER FUND A/C> PO BOX 490 **BIRDWOOD SA** 5234

All Registry communications to: Commonwealth Bank of Australia Locked Bag A14, Sydney South, NSW, 1235 Telephone: 1800 022 440 ASX Code: CBA Email: cba@linkmarketservices.com.au Website: www.linkmarketservices.com.au

DIVIDEND STATEMENT

Reference No.:	X*******8901
Payment Date:	30 March 2023
Record Date:	23 February 2023

Security Description	Dividend Rate per Share	Participating Shares	Unfranked Amount	Franked Amount	Total Payment	Franking Credit
CBA - ORDINARY SHARES	\$2.10	30	\$0.00	\$63.00	\$63.00	\$27.00
	L	ess Withholding Ta	x		\$0.00	
	N	et Amount			AUD 63.00	
	R	epresented By:				
		Direct Credit amo	ount		AUD 63.00	
BANKING INSTRUCTIONS	The amount o	f AUD 63.00 was dep	osited to the bank acc	count detailed below	:	
	MACQUARIE	BANK				
	WATKINS SU BSB: 182-512	IPERANNUATION PT 2 ACC: *****667				
	DIRECT CRE	DIT REFERENCE NO	D.: 1291559449			
FRANKING INFORMATION	Franked Rate Franking Perc Company Tax	centage			\$2.10 100% 30%	
New Zealand Imputation Credit in NZD						\$3.00

New Zealand Imputation Credit in NZD

Attached to this dividend is a New Zealand Imputation Credit of NZ\$0.10 per share. The only Commonwealth Bank shareholders who may obtain benefits from the New Zealand Imputation Credits are New Zealand resident taxpayers who meet certain other requirements. If you require further information, we recommend you talk to your tax advisor or the New Zealand Inland Revenue Department.

For the avoidance of doubt, the offer of the Dividend Reinvestment Plan (DRP) to the public in New Zealand is made in compliance with Australian law and any code, rules or other requirements relating to the offer of the DRP in Australia.

The total amount together with the franking credit (if any) should be disclosed as assessable income in your Australian tax return.

Note: You may require this statement for taxation purposes. All investors should seek independent advice relevant to their own particular circumstances.

Please ensure your details are current by viewing and updating via the online service centre.



Online: www.computershare.com.au/easyupdate/DOW

By Mail:

 \ge Computershare Investor Services Pty Limited GPO Box 2975 Melbourne Victoria 3001 Australia

Enquiries:

(within Australia) 1300 556 161 (international) +61 3 9415 4000

Holder Identification Number (HIN) HIN WITHHELD

ASX Code	DOW
TFN/ABN Status	Quoted
Record Date	31 August 2022
Payment Date	28 September 2022
Direct Credit Reference No.	815828

⊢ 008412 000 DOW ւսերիսիսիսերին, WATKINS SUPERANNUATION PTY LTD <WATKINS SUPER FUND A/C> PO BOX 490 **BIRDWOOD SA 5234**

2022 Final Dividend

Dear Securityholder,

This payment represents a dividend for the year ended 30 June 2022 on the shares registered in your name and entitled to participate as at the record date of 31 August 2022. This dividend is paid at the rate of 12 cents per share. DOW declares that, for income tax purposes, this dividend is 100% unfranked and 14% of this dividend consists of Conduit Foreign Income.

Robert Regan **Company Secretary**

r	Ensure your in
5	the website add
	your TFN, bank

formation is up to date. Simply visit dress listed above to update king instructions or personal details.

Class Description	Amount per Security	Number of Securities	Franked Amount	Unfranked Amount	Gross Payment
Ordinary Shares	12 Cents	350	\$0.00	\$42.00	\$42.00
			Net Payment		\$42.00
			Franking Credit		\$0.00

Note: You should retain this statement to assist you in preparing your tax return.

Your Payment Instruction

MACQUARIE BANK LTD BSB: 182-512 Account number: XXXXXXX77 **Amount Deposited** AUD\$42.00



⊢ 009057 000 DOW ւրերինիներինինիներիներիներին WATKINS SUPERANNUATION PTY LTD <WATKINS SUPER FUND A/C> PO BOX 490 **BIRDWOOD SA 5234**

2023 Interim Dividend

Dear Securityholder,

This payment represents a dividend for the half year ended 31 December 2022 on the shares registered in your name and entitled to participate as at the record date of 13 March 2023. This dividend is paid at the rate of 5 cents per share. DOW declares that, for income tax purposes, this dividend is 100% unfranked and 44% of this dividend consists of Conduit Foreign Income.

Robert Regan **Company Secretary**

Ð	Ensure your information the website address lister
\bigcirc	your TFN, banking instrue

is up to date. Simply visit d above to update ctions or personal details.

Class Description	Amount per Security	Number of Securities	Franked Amount	Unfranked Amount	Gross Payment
Ordinary Shares	5 Cents	350	\$0.00	\$17.50	\$17.50
			Net Payment		\$17.50
			Franking Credit		\$0.00

Note: You should retain this statement to assist you in preparing your tax return.

Your Payment Instruction

MACQUARIE BANK LTD BSB: 182-512 Account number: XXXXXXX77

AUD\$17.50

Update your information:

Online: www.computershare.com.au/easyupdate/DOW

By Mail: \searrow

Computershare Investor Services Pty Limited GPO Box 2975 Melbourne Victoria 3001 Australia

Enquiries:

(within Australia) 1300 556 161 (international) +61 3 9415 4000

Holder Identification Number (HIN)

HIN WITHHELD

ASX Code	DOW
TFN/ABN Status	Quoted
Record Date	13 March 2023
Payment Date	11 April 2023
Direct Credit Reference No.	816173

Payment Advice

Estia Health Limited ABN: 37 160 986 201

C/- Link Market Services Limited Locked Bag A14, Sydney South, NSW, 1235 Telephone: 1300 554 474 ASX Code: **EHE** Email: registrars@linkmarketservices.com.au Website: www.linkmarketservices.com.au

All Registry communications to:

DIVIDEND STATEMENT

Reference No.:	X*******8901
Payment Date:	17 March 2023
Record Date:	27 February 2023

WATKINS SUPERANNUATION PTY LTD <WATKINS SUPER FUND A/C> PO BOX 490 BIRDWOOD SA 5234

Security Description	Dividend Rate per Share	Participating Shares	Unfranked Amount	Franked Amount	Total Payment	Franking Credit	
EHE - FULLY PAID ORD	\$0.037	695	\$0.00	\$25.72	\$25.72	\$11.02	
	L	ess Withholding Ta	x		\$0.00		
	N	et Amount			AUD 25.72		
	R						
			AUD 25.72				
BANKING INSTRUCTIONS	The amount of AUD 25.72 was deposited to the bank account detailed below:						
	MACQUARIE BANK						
	WATKINS SUPERANNUATION PTY LTD A BSB: 182-512 ACC: ******6677						
	DIRECT CRE	DIT REFERENCE NO	D.: 1291662022				
FRANKING INFORMATION	Franked Rate Franking Perc Company Tax	entage			\$0.037 100% 30%		

The total amount together with the franking credit (if any) should be disclosed as assessable income in your Australian tax return.

Note: You may require this statement for taxation purposes. All investors should seek independent advice relevant to their own particular circumstances.



Insurance Australia Group Limited

ABN 60 090 739 923 ASX Code: IAG **UPDATE YOUR INFORMATION:**



www.investorcentre.com/iag iag@computershare.com.au www.iag.com.au

By Mail:



Computershare Investor Services Pty Limited GPO Box 4709 Melbourne Victoria 3001 Australia

ENOUIRIES:



Holder number: Record date: Payment date: TFN/ABN:

HIN WITHHELD 19 August 2022 22 September 2022 Quoted

DIVIDEND STATEMENT

⊢ 252533

PO BOX 490

BIRDWOOD SA 5234

The details below relate to the final dividend of 5 cents per share for Insurance Australia Group Limited (IAG), for the period 1 January 2022 to 30 June 2022. This dividend is 70% franked and 30% unfranked of which the unfranked portion is declared as conduit foreign income (CFI).

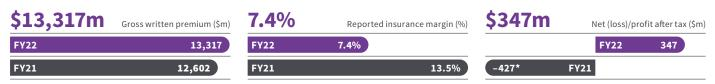
Share Class	Shares Held 19/08/2022	Total Dividend per share	Unfranked Amount \$	Franked Amount \$	Gross Payment \$	Withholding Tax \$	Net Payment \$	Franking Credit \$
ORD	374	5 cents	5.61	13.09	18.70	0.00	18.70	5.61

Key figures for the full year ended 30 June 2022

047 IAG

WATKINS SUPERANNUATION PTY LTD

<WATKINS SUPER FUND A/C>



For information about what contributed to these results, see the Highlights on the reverse of this page. Detailed information about our results, including our annual report, investor report and annual review and sustainability report, is available in the Reports & Results area of our website (www.iag.com.au).

*Affected by significant one-off corporate expenses.

PAYMENT INSTRUCTIONS

MACQUARIE BANK LTD BSB: 182-512 ACC: XXXXXXX77

You may be subject to income tax on any dividends paid on your IAG shares. IAG is required to provide the ATO with the details of any dividends paid to you. Any imputation credits attached to these dividends should be available to reduce your income tax payable with any excess being refundable to you provided certain requirements are met. These comments are of a general nature and it is important that you seek your own independent taxation advice specific to your circumstances. You should keep this statement to assist you in preparing your income tax return.

If you require your payment to be re-issued, you may be charged an administrative fee which will be deducted from your payment.

288888_ORD_DC_AU/252533/252533/i

Customers

Helping customers manage risk is at the centre of our purpose, to make your world a safer place

8.5m

Customers insured

\$8,488m

Claims paid (up from \$8,081m in FY21) +21AU | +21NZ

Strategic net promoter score¹ (AU: +29 in FY21) (NZ: +22 in FY21)

Shareholders

We aspire to deliver sustainable dividends, and top quartile total shareholder returns

5.7%

Gross Written Premium growth \$347m Net Profit After Tax

14.6%

Underlying insurance margin

O People

Our people help bring our purpose to life and deliver our strategy

Communities

We help to build safer, more resilient communities

77%

Employee Engagement, up 4% from FY21 **44%** Women in Senior Management

Launched

Executive General Manager and Executive Manager leadership programs and IAG Academy

\$15.2m

Invested in community initiatives in FY22

2,760 Hours volunteered by our people

4th RAP

Launched and reaffirmed support for the Uluru Statement from the Heart

Environment

We manage our environmental impact and support our customers and communities to transition to a Net Zero future

13%

Reduction in scope 1 and 2 emissions

Net Zero

Emissions commitment by 2050 (50% reduction by 2030)

Launched

the NRMA Insurance Carbon Offset Program



For detailed information about our FY22 results, visit the Results & Reports area of our website at <u>www.iag.com.au</u> and access financial statements, the investor report and management's results presentation. 1 Strategic net promoter score assesses the strength of the relationship customers have with IAG's insurance brands in Australia and New Zealand, based on their likelihood to recommend IAG to others. It is measured via monthly online surveys conducted anonymously with a representative sample of insurance buyers. All NPS/broker advocacy score information is reported on a 12-month rolling basis.



Insurance Australia Group Limited

ABN 60 090 739 923 ASX Code: IAG **UPDATE YOUR INFORMATION:**

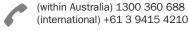


By Mail:



Computershare Investor Services Pty Limited GPO Box 4709 Melbourne Victoria 3001 Australia

ENQUIRIES:



Holder number: Record date: Payment date: TFN/ABN:

HIN WITHHELD 17 February 2023 23 March 2023 Quoted


⊢ 335011 047 IAG հերկոկոկություններիներիներիներիներությո WATKINS SUPERANNUATION PTY LTD <WATKINS SUPER FUND A/C> **PO BOX 490 BIRDWOOD SA 5234**

DIVIDEND STATEMENT

The details below relate to the interim dividend of 6 cents per share for Insurance Australia Group Limited (IAG), for the period 1 July 2022 to 31 December 2022. This dividend is 30% franked and 70% unfranked of which the unfranked portion is declared as conduit foreign income (CFI).

Share Class	Shares Held 17/02/2023	Total Dividend per share	Unfranked Amount \$	Franked Amount \$	Gross Payment \$	Withholding Tax \$	Net Payment \$	Franking Credit \$
ORD	374	6 cents	15.71	6.73	22.44	0.00	22.44	2.88

Key figures for the half year ended 30 December 2022



Detailed information about our results, including our investor report, results presentation and half year accounts, is available in the Results & Reports area of our website (www.iag.com.au).

PAYMENT INSTRUCTIONS

MACQUARIE BANK LTD BSB: 182-512 ACC: XXXXXXX77

You may be subject to income tax on any dividends paid on your IAG shares. IAG is required to provide the ATO with the details of any dividends paid to you. Any imputation credits attached to these dividends should be available to reduce your income tax payable with any excess being refundable to you provided certain requirements are met. These comments are of a general nature and it is important that you seek your own independent taxation advice specific to your circumstances.

SUSPENSION OF DIVIDEND REINVESTMENT PLAN (DRP)

The IAG Board has suspended the operation of the Dividend Reinvestment Plan (DRP) for the 1H23 Interim dividend. If you have been previously enrolled in the DRP, the 1H23 Interim Dividend has been paid via your nominated bank account or held in a non-interest bearing deposit account on your behalf until valid bank account details have been received. Any previous residual cash balance will be carried forward in your DRP account and used for future DRP reinvestment.

If you need to update your nominated bank account, please visit the below:

Shareholders;

Online: www.computershare.com.au/easyupdate/iag Phone: (within Australia) 1300 360 688 (international) +61 3 9415 4210

Employees;

Online: www.computershare.com/employee/au/iag Phone: (within Australia) 1800 452 196

(international) +61 3 9415 4160

Online:

www.computershare.com.au/easyupdate/JHG

By Mail:

Computershare Investor Services Pty Limited GPO Box 2975 Melbourne Victoria 3001 Australia

Enquiries:

(within Australia) 1300 137 981 (within New Zealand) 0800 888 017 (outside Australia) +61 3 9415 4081

Holder Identification Number (HIN)

HIN WITHHELD

ASX Code	JHG
Record Date	8 August 2022
Payment Date	24 August 2022
Direct Credit Reference No.	823366

Second Quarter Dividend for the period ended 30 June 2022

Dear Shareholder,

The Directors of Janus Henderson Group plc declared a second quarter dividend of 39 US cents per ordinary share for the period ended 30 June 2022, payable on 24 August 2022. For holders of CHESS Depositary Interests (CDIs), the A\$ equivalent will be 56.0118 cents per CDI. The payment is paid on shares held on the Record Date, 8 August 2022.

Class Description	Amount per CDI	Number of CDIs	Gross Payment \$
CDIs	A\$0.560118	57	\$31.93
		Net Payment	\$31.93

Note 1: You should retain this statement to assist you in preparing your tax return.

Note 2: If you require your payment to be re-issued, you may be charged an administrative fee which will be deducted from your payment.

Your Payment Instruction

MACQUARIE BANK LTD BSB: 182-512 Account number: XXXXXX77

Amount Deposited

AUD\$31.93

288633_02_V2

If payment cannot be made to the above instruction, a cheque will be forwarded to your registered address.

Janus Henderson

Online:

www.computershare.com.au/easyupdate/JHG

By Mail: Computershare Investor Services Pty Limited GPO Box 2975 Melbourne Victoria 3001 Australia

Enquiries:

(within Australia) 1300 137 981 (within New Zealand) 0800 888 017 (outside Australia) +61 3 9415 4081

Holder Identification Number (HIN)

HIN WITHHELD

ASX Code JHG Record Date 13 February 2023 Payment Date 28 February 2023 Direct Credit Reference No. 822720

Fourth Quarter Dividend for the period ended 31 December 2022

Janus Henderson

GROUP PLC

047 JHG

WATKINS SUPERANNUATION PTY LTD

<WATKINS SUPER FUND A/C>

⊢ 011033

PO BOX 490 BIRDWOOD SA 5234

Dear Shareholder,

The Directors of Janus Henderson Group plc declared a fourth quarter dividend of 39 US cents per ordinary share for the period ended 31 December 2022, payable on 28 February 2023. For holders of CHESS Depositary Interests (CDIs), the A\$ equivalent will be 55.9962 cents per CDI. The payment is paid on shares held on the Record Date, 13 February 2023.

Class Description	Amount per CDI		Number of CDIs		Gross Payment \$
CDIs	A\$0.559962		57		\$31.92
		Net P	ayment		\$31.92

Note 1: You should retain this statement to assist you in preparing your tax return.

Note 2: If you require your payment to be re-issued, you may be charged an administrative fee which will be deducted from your payment.

Your Payment Instruction

MACQUARIE BANK LTD BSB: 182-512 Account number: XXXXXXX77 **Amount Deposited**

AUD\$31.92

96065_02_V1

If payment cannot be made to the above instruction, a cheque will be forwarded to your registered address.

Online:

www.computershare.com.au/easyupdate/JHG

By Mail:

Computershare Investor Services Pty Limited GPO Box 2975 Melbourne Victoria 3001 Australia

Enquiries:

(within Australia) 1300 137 981 (within New Zealand) 0800 888 017 (outside Australia) +61 3 9415 4081

Holder Identification Number (HIN)

HIN WITHHELD

ASX Code JHG Record Date 7 November 2022 Payment Date 23 November 2022 Direct Credit Reference No. 823060

Third Quarter Dividend for the period ended 30 September 2022

Janus Henderson

GROUP PLC

047 JHG ռուներինին հերևներին հերկներին հերկներին հերկներին հերկներին հերկներին հերկներին հերկնե

WATKINS SUPERANNUATION PTY LTD

<WATKINS SUPER FUND A/C>

⊢ 011295

PO BOX 490 **BIRDWOOD SA 5234**

Dear Shareholder.

The Directors of Janus Henderson Group plc declared a third quarter dividend of 39 US cents per ordinary share for the period ended 30 September 2022, payable on 23 November 2022. For holders of CHESS Depositary Interests (CDIs), the A\$ equivalent will be 60.9843 cents per CDI. The payment is paid on shares held on the Record Date, 7 November 2022.

Class Description	Amount per CDI	Number of CDIs	Gross Payment \$
CDIs	A\$0.609843	57	\$34.76
		Net Payment	\$34.76

Note 1: You should retain this statement to assist you in preparing your tax return.

Note 2: If you require your payment to be re-issued, you may be charged an administrative fee which will be deducted from your payment.

Your Payment Instruction

MACQUARIE BANK LTD BSB: 182-512 Account number: XXXXXX77 **Amount Deposited**

AUD\$34.76

288926_02_V1

If payment cannot be made to the above instruction, a cheque will be forwarded to your registered address.

Online:

www.computershare.com.au/easyupdate/JHG

By Mail:

Computershare Investor Services Pty Limited GPO Box 2975 Melbourne Victoria 3001 Australia

Enquiries:

(within Australia) 1300 137 981 (within New Zealand) 0800 888 017 (outside Australia) +61 3 9415 4081

Holder Identification Number (HIN)

HIN WITHHELD

ASX Code	JHG
Record Date	15 May 2023
Payment Date	31 May 2023
Direct Credit Reference No.	822355

First Quarter Dividend for the period ended 31 March 2023

Dear Shareholder,

The Directors of Janus Henderson Group plc declared a first quarter dividend of 39 US cents per ordinary share for the period ended 31 March 2023, payable on 31 May 2023. For holders of CHESS Depositary Interests (CDIs), the A\$ equivalent will be 58.1646 cents per CDI. The payment is paid on shares held on the Record Date, 15 May 2023.

Class Description	Amount per CDI	Number of CDIs	Gross Payment \$
 CDIs	A\$0.581646	57	\$33.15
		Net Payment	\$33.15

Note 1: You should retain this statement to assist you in preparing your tax return.

Note 2: If you require your payment to be re-issued, you may be charged an administrative fee which will be deducted from your payment.

Your Payment Instruction

MACQUARIE BANK LTD BSB: 182-512 Account number: XXXXXXX77

Amount Deposited

AUD\$33.15

If payment cannot be made to the above instruction, a cheque will be forwarded to your registered address.

Janus Henderson GROUP PLC

ւսերիսիսիսերերիլիինինինիներերերերեր WATKINS SUPERANNUATION PTY LTD <WATKINS SUPER FUND A/C> PO BOX 490 **BIRDWOOD SA 5234**

⊢ 010861 047 JHG



www.investorcentre.com/au qbe.queries@computershare.com.au

Computershare Investor Services Pty Limited GPO Box 2975 Melbourne Victoria 3001 Australia

1300 723 487 (within Australia) +61 3 9415 4840 (outside Australia)

Holder Identification Number (HIN) HIN WITHHELD

ASX CodeQBETFN/ABN StatusQuotedRecord Date19 August 2022Payment Date23 September 2022

→ 019809 047 OBE

• U19809 047 OBE

• WATKINS SUPERANNUATION PTY LTD

• WATKINS SUPER FUND A/C>

• PO BOX 490

BIRDWOOD SA 5234

2022 Interim Dividend Notice

The details below relate to the interim dividend of 9 cents per share for the half year ended 30 June 2022. This dividend is 10% franked at the company tax rate of 30%. The whole of the unfranked amount of this dividend has been declared to be conduit foreign income.

	Net Payment (AUD\$)						
Fully Paid Ordinary	9 cents	84	0.76	6.80	0.33	7.56	
CLASS DESCRIPTION	DIVIDEND PER SHARE	PARTICIPATING SHARES	FRANKED AMOUNT \$	UNFRANKED AMOUNT \$	FRANKING CREDIT \$	DIVIDEND PAYMENT \$	

You should keep this statement to assist in preparing your tax return.

Payment instruction

Amount Deposited	AUD\$7.56
Direct Credit Reference No.	843073
Account Number:	XXXXXXX77
BSB:	182-512
Macquarie Bank Ltd	



www.investorcentre.com/au qbe.queries@computershare.com.au

Computershare Investor Services Pty Limited GPO Box 2975 Melbourne Victoria 3001 Australia

1300 723 487 (within Australia) +61 3 9415 4840 (outside Australia)

Holder Identification Number (HIN) HIN WITHHELD

ASX CodeQBETFN/ABN StatusQuotedRecord Date7 March 2023Payment Date14 April 2023

2022 Final Dividend Notice

The details below relate to the final dividend of 30 cents per share for the year ended 31 December 2022. This dividend is 10% franked at the company tax rate of 30%. The whole of the unfranked amount of this dividend has been declared to be conduit foreign income.

CLASS DESCRIPTION	DIVIDEND PER SHARE	PARTICIPATING SHARES	FRANKED AMOUNT \$	UNFRANKED AMOUNT \$	FRANKING CREDIT \$	DIVIDEND PAYMENT \$
Fully Paid Ordinary	30 cents	84	2.52	22.68	1.08	25.20
				Net Payment	t (AUD\$)	25.20

You should keep this statement to assist in preparing your tax return.

Payment instruction

Amount Deposited	AUD\$25.20
Direct Credit Reference No.	840544
Account Number:	XXXXXXX77
BSB:	182-512
Macquarie Bank Ltd	



⊢ 059794

PO BOX 490

BIRDWOOD SA 5234

000 RIO ւերերինինեն հերկություններին հերկություններին։ WATKINS SUPERANNUATION PTY LTD

<WATKINS SUPER FUND A/C>

Rio Tinto Limited ABN 96 004 458 404

Dividend Statement

Holder Identification Number	HIN WITHHELD
Record Date	12 August 2022
Payable Date	22 September 2022
Half Year Ended	30 June 2022
Tax File Number	Quoted
Shareholding	28
AUD Dividend Rate Per Share	383.70 cents
AUD Franked Dividend Payable	\$107.44
AUD Unfranked Dividend Payable	\$0.00
AUD Franking Credits	\$46.05
AUD Tax Withheld	\$0.00
AUD Dividend Amount	\$107.44

1800 813 292 Shareholder helpline number: New Zealand holders: 0800 450 740 International shareholders: +61 (3) 9415 4030 www.investorcentre.com/rio

Computershare Investor Services Pty Ltd, GPO Box 2975, Melbourne VIC 3001 Australia

Dividend advice - Interim dividend for the half year ended 30 June 2022

Dear shareholder,

On 27 July 2022 Rio Tinto declared a 2022 interim dividend of 383.70 Australian cents per share (equivalent to 267.00 US cents). A payment has been made to your nominated bank account in accordance with your details shown below.

The dividend is payable on ordinary shares registered in your name and entitled to participate as at the record date of 12 August 2022. For income tax purposes this dividend is fully franked (100 per cent) at the tax rate of 30 per cent.

Yours sincerely

Tim Paine Joint Company Secretary

> **BANKING INSTRUCTION** MACQUARIE BANK LTD BSB: 182-512 ACC: XXXXXXX77

Date Payable: 22 September 2022 Payment Amount: \$107.44

Please retain this dividend statement for your records.





⊢ 059774

PO BOX 490

BIRDWOOD SA 5234

000 RIO հերկնկներներին, WATKINS SUPERANNUATION PTY LTD

<WATKINS SUPER FUND A/C>

Rio Tinto Limited ABN 96 004 458 404

Dividend Statement

HIN WITHHELD
10 March 2023
20 April 2023
31 December 2022
Quoted
28
326.49 cents
\$91.42
\$0.00
\$39.18
\$0.00
\$91.42

1800 813 292 Shareholder helpline number: New Zealand holders: 0800 450 740 International shareholders: +61 (3) 9415 4030 www.investorcentre.com/rio

Computershare Investor Services Pty Ltd, GPO Box 2975, Melbourne VIC 3001 Australia

Dividend advice - Final dividend for the year ended 31 December 2022

Dear shareholder,

On 22 February 2023 Rio Tinto declared a 2022 final dividend of 326.49 Australian cents per share (equivalent to 225.00 US cents). A payment has been made to your nominated bank account in accordance with your details shown below.

The dividend is payable on ordinary shares registered in your name and entitled to participate as at the record date of 10 March 2023. For income tax purposes this dividend is fully franked (100 per cent) at the tax rate of 30 per cent.

Yours sincerely



Tim Paine Joint Company Secretary

> **BANKING INSTRUCTION** MACQUARIE BANK LTD BSB: 182-512 ACC: XXXXXXX77

Date Payable: 20 April 2023 Payment Amount: \$91.42

Please retain this dividend statement for your records.



296529_BC/059774/059774/i



Westpac Banking Corporation ABN 33 007 457 141 westpac.com.au

All registry communications to: Link Market Services Limited Locked Bag A6015, Sydney South NSW 1235 Telephone (free in Australia): +61 1800 804 255 ASX Code: WBC Email: westpac@linkmarketservices.com.au Website: linkmarketservices.com.au

ւկտարեսութերեր

047 161898

WATKINS SUPERANNUATION PTY LTD <WATKINS SUPER FUND A/C> PO BOX 490 BIRDWOOD SA 5234

Key details

Payment date:	20 December 2022
Record date:	18 November 2022
SRN/HIN:	X*****8901
TFN/ABN status:	RECEIVED AND RECORDED

Final dividend statement for the six months ended 30 September 2022

This dividend is 100% franked with Australian franking credits at the company tax rate of 30%.

Description	Participating holding	Dividend rate per share [#]	Unfranked amount	Franked amount	Total amount	Franking credit
Ordinary shares	89	64 cents	\$0.00	\$56.96	\$56.96	\$24.41
			Net div	vidend amount	\$56.96	
***New Zealand Imputation Credit (NZIC)					NZD7.12	

[#] The final dividend of 64 cents per share takes into consideration the cost of the Bank Levy which was equivalent to 7 cents per share over 2022. All amounts are in Australian dollars unless otherwise stated.

*** Only relevant for New Zealand taxpayers.

PAYMENT INSTRUCTIONS

MACQUARIE BANK BSB: 182-512 ACC: *****6677 ACCOUNT NAME: WATKINS SUPERANNUATION PTY LTD A PAYMENT REFERENCE NUMBER: 001286574823

A payment has been made to the above account. If this account is not valid please turn over for instructions to update your details.

Information we need from you

We need the following details to administer your holding. If you have not provided these details, or if they have changed, you can update them via Link's Investor Centre.

1	Bank account details Dividend will only be paid directly into an Australian dollar bank account. A dividend payment statement will be provided for each payment.
2	Email address Communication by email means you can be promptly notified of key announcements, when dividend payments are made and when statements can be accessed online.
3	TFN, TFN exemption or ABN Providing your Tax File Number (TFN), TFN exemption code or Australian Business Number (ABN) is optional. However, without these details Westpac may be required to withhold Australian tax, from any dividend that is not 100% franked, at the highest marginal tax rate plus the Medicare levy.

How to update your details/preferences online

1. Log into your Link Portfolio at linkmarketservices.com.au

Click **Payments & Tax** (at the top of the page) and select from the drop-down menu. Select: **Payment instructions**, to update your bank account details; **Tax details**, to update your TFN/ABN; and **Reinvestment Plans**, for Dividend Reinvestment Plan instructions (if applicable).

2. Click **Communications** (at the top of the page) and select from the drop-down menu.

Select: **Preferences**, to update how you would like to receive your information; and **Address details** to update your address.

It is important to note that your Link Portfolio contains a range of other information on your holding including payment history, tax history, forms for updating your details if required and the ability to vote at company meetings. You may also grant read only access to your portfolio to a third party (such as your accountant or tax advisor) which may help in managing your affairs.

If you do not have access to the internet, you can call Link for the relevant forms to update your details. Instructions on where to send the forms is on each form.

Update your details online

- 1. Go to Link's Investor Centre at linkmarketservices.com.au and select Investor Login.
- 2. Enter your email address and password in **Portfolio Login**.
- **3.** If you do not have a Portfolio*, please set one up by following the instructions below.

*Setting up a Portfolio allows you to manage your holdings across issuers who use Link as their registrar. For security reasons, if your holding is large, you may not be able to update your bank account details, address or other elections online. After logging in to Link's Investor Centre, if you do not have the option to update your details, please complete the relevant forms (available on Link's website or by calling Link) and return them to Link.

How to register a Portfolio

- 1. Go to Link's Investor Centre at linkmarketservices.com.au and select Investor Login.
- 2. Select **Register Now** at the top of the page.
- 3. Enter WBC in Issuer Name.
- 4. Enter your HIN/SRN. This information is available on your holding statement.
- 5. Enter your **postcode**. If your registered address is overseas, select **Outside Australia** and highlight your country of residence from the drop-down list.
- 6. Complete the security verification (to help protect against scams).

You can also update your details/ preferences, and manage your Link Portfolio, via **the Link Investor Centre** mobile app. Download it from Apple Store or Google Play.

Privacy clause: Westpac Banking Corporation (Westpac) is required to collect certain information about securityholders under company and tax law. Information is collected on Westpac's behalf by its registrar, Link Market Services Limited (Link), to administer your securityholding and if some or all of the information is not collected then it might not be possible to administer your securityholding. You can obtain access to your personal information by contacting Link at the address or personal information will be collected, used and disclosed by Westpac, please see Westpac's privacy policy on its website at westpac.com.au./privacy.



Westpac Banking Corporation ABN 33 007 457 141 westpac.com.au

All registry communications to: Link Market Services Limited Locked Bag A6015, Sydney South NSW 1235 Telephone (free in Australia): +61 1800 804 255 ASX Code: WBC Email: westpac@linkmarketservices.com.au Website: linkmarketservices.com.au

երիրորություներին

047 163887

WATKINS SUPERANNUATION PTY LTD <WATKINS SUPER FUND A/C> PO BOX 490 BIRDWOOD SA 5234

Key details

Payment date:	27 June 2023
Record date:	12 May 2023
SRN/HIN:	X******8901
TFN/ABN status:	RECEIVED AND RECORDED

Interim dividend statement for the six months ended 31 March 2023

This dividend is 100% franked with Australian franking credits at the company tax rate of 30%.

Description	Participating holding	Dividend rate per share [#]	Unfranked amount	Franked amount	Total amount	Franking credit
Ordinary shares	89	70 cents	\$0.00	\$62.30	\$62.30	\$26.70
			Net div	vidend amount	\$62.30	
		***New Ze	aland Imputation	n Credit (NZIC)		NZD6.23

[#] The interim dividend of 70 cents per share takes into consideration the cost of the Bank Levy which was equivalent to 3 cents per share over 2023. All amounts are in Australian dollars unless otherwise stated.

** Only relevant for New Zealand taxpayers.

PAYMENT INSTRUCTIONS

MACQUARIE BANK BSB: 182-512 ACC: *****6677 ACCOUNT NAME: WATKINS SUPERANNUATION PTY LTD A PAYMENT REFERENCE NUMBER: 001296479413

A payment has been made to the above account. If this account is not valid please turn over for instructions to update your details.



Information we need from you

We need the following details to administer your holding. If you have not provided these details, or if they have changed, you can update them via Link's Investor Centre.

1	Bank account details Dividends will only be paid directly into an Australian dollar bank account. A dividend payment statement will be provided for each payment.
2	Email address Communication by email means you can be promptly notified of key announcements, when dividend payments are made and when statements can be accessed online.
3	TFN, TFN exemption or ABN Providing your Tax File Number (TFN), TFN exemption code or Australian Business Number (ABN) is optional. However, without these details Westpac may be required to withhold Australian tax, from any dividend that is not 100% franked, at the highest marginal tax rate plus the Medicare levy.

How to update your details/preferences online

1. Log into your Link Portfolio at linkmarketservices.com.au

Click **Payments & Tax** (at the top of the page) and select from the drop-down menu. Select: **Payment instructions**, to update your bank account details; **Tax details**, to update your TFN/ABN; and **Reinvestment Plans**, for Dividend Reinvestment Plan instructions (if applicable).

2. Click **Communications** (at the top of the page) and select from the drop-down menu.

Select: **Preferences**, to update how you would like to receive your information; and **Address details** to update your address.

It is important to note that your Link Portfolio contains a range of other information on your holding including payment history, tax history, forms for updating your details if required and the ability to vote at company meetings. You may also grant read only access to your portfolio to a third party (such as your accountant or tax advisor) which may help in managing your affairs.

If you do not have access to the internet, you can call Link for the relevant forms to update your details. Instructions on where to send the forms is on each form.

Update your details online

- Go to Link's Investor Centre at linkmarketservices.com.au and select Investor Login or scan the QR Code (above).
- 2. Enter your email address and password in **Portfolio Login***.
- **3.** If you do not have a Portfolio*, please set one up by following the instructions below.

*Authentication will be required. Setting up a Portfolio allows you to manage your holdings across issuers who use Link as their registrar. For security reasons, if your holding is large, you may not be able to update your bank account details, address or other elections online. After logging in to Link's Investor Centre, if you do not have the option to update your details, please complete the relevant forms (available on Link's website or by calling Link) and return them to Link.

How to register a Portfolio

- Go to Link's Investor Centre at linkmarketservices.com.au and select Investor Login or scan the QR Code (above).
- 2. Select Register Now.
- Verify your email address and register with your personal details & set-up multi-factor authentication.
- Add holding You will need your HIN/ SRN. This information is available on your holding statement.
- Enter your postcode. If your registered address is overseas, select Outside Australia and highlight your country of residence from the drop-down list. Follow the prompts from there.

Download the Link Investor Centre App to easily manage your investments

You can also manage your Link Portfolio on the go. Simply download the **Link Investor Centre** mobile app from Apple Store or Google Play.



Privacy clause: Westpac Banking Corporation (Westpac) is required to collect certain information about securityholders under company and tax law. Information is collected on Westpac's behalf by its registrar, Link Market Services Limited (Link), to administer your securityholding and if some or all of the information is not collected then it might not be possible to administer your securityholding. You can obtain access to your personal information by contacting Link at the address or telephone number shown on this statement. Link's privacy policy is available on its website at linkmarketservices.com.au. For more information about how your personal information will be collected, used and disclosed by Westpac, please see Westpac's privacy policy on its website at westpac.com.au/privacy.



www.investorcentre.com/wds

Computershare Investor Services Pty Limited GPO Box 2975 Melbourne Victoria 3001 Australia



1300 558 507 (within Australia) +61 3 9415 4632 (outside Australia)

Holder Identification Number (HIN)

HIN WITHHELD

ASX Code TFN/ABN Status Record Date Payment Date Direct Credit Reference No.

WDS Quoted 9 March 2023 5 April 2023 921770

DIVIDEND STATEMENT

⊢ 231167

PO BOX 490

BIRDWOOD SA 5234

047 WDS ւելվորոլունելունելուներիներիներիների WATKINS SUPERANNUATION PTY LTD

<WATKINS SUPER FUND A/C>

The statement below represents your final dividend for the full year ended 31 December 2022. This dividend is paid at the rate of US\$1.44 (equivalent to A\$2.15439856) per share on your holding of fully paid ordinary shares, registered in your name and eligible as at the record date 9 March 2023.

This dividend is fully franked (100%) at the tax rate of 30%.

Class Description	Amount per Security	Number of Securities	Franked Amount	Unfranked Amount	Total Payment
Ordinary Shares	A\$2.15439856	80	A\$172.35	A\$0.00	A\$172.35
			Net Payment		A\$172.35
			Australian Franking Credit		A\$73.86

PLEASE CONSIDER RECEIVING ONLINE SHAREHOLDER COMMUNICATIONS

Shareholders who receive online communications enjoy the benefits of guick and convenient communications including notifications of company results. Online communications are fast, secure and environmentally friendly. To make the switch, or to update your securityholder information, please see reverse of this advice.

Important Notes:

1. You should retain this statement to assist you in preparing your tax return.

2. If you require a replacement payment for any of your dividend payments, you may be charged a fee to cover the costs to reissue such payments.

YOUR PAYMENT INSTRUCTION

MACQUARIE BANK LTD

BSB: 182-512 Account number: XXXXXXX77

Amount Deposited A\$172.35

If payment cannot be made to the above account, the dividend amount will be withheld pending receipt of your valid direct credit instructions.

NEED HELP WITH YOUR SHAREHOLDING?

1. How do I create an online Investor Centre account to manage my shareholding?

- Visit www.investorcentre.com/wds

- If you have an existing User ID and password, click on the purple 'Login' button and you will be taken to the Investor Centre login page.
- To create an online account, click on the purple 'Register now' button.
- Follow the instructions provided to create your online profile.
- Once you have set up your profile you can view and manage your shareholding, access statements, update your details and much more. You will need your Securityholder Reference Number (SRN) or Holder Identification Number (HIN) (shown on the reverse of this document) to set up your profile. Please keep a record of your user ID, password and security questions for the next time you log in.

2. How do I update my address details?

- If your holder number begins with 'X', your holding is broker sponsored. Please contact your broker as only they can update your postal address.
- If you have an online Investor Centre account (See item 1 above), you can log in, select 'My Profile' and go to 'Address Change' and edit your details, or
- Contact Computershare (See item 5 below).

3. How do I register for electronic communications?

- If you have an online Investor Centre account (See item 1 above), you can log in, select '**My Profile**' and go to '**Communication Preferences**' and edit your email address and/or communication elections, or
- Contact Computershare (See item 5 below).

4. How do I update my bank details?

- If you have an online Investor Centre account (See item 1 above), you can log in, select 'My Profile' and go to 'Banking Details' and edit your payment instructions, or
- Contact Computershare (See item 5 below). You can provide us with your details or request a Direct Credit form.

5. Further Information

 If you require further assistance in regard to managing your shareholding, visit www.investorcentre.com/wds or contact Computershare on 1300 558 507 (within Australia) or +61 3 9415 4632 (outside Australia).



www.investorcentre.com/wds

Computershare Investor Services Pty Limited GPO Box 2975 Melbourne Victoria 3001 Australia



1300 558 507 (within Australia) +61 3 9415 4632 (outside Australia)

Holder Identification Number (HIN) HIN WITHHELD

ASX Code	WDS
TFN/ABN Status	Quoted
Record Date	9 September 2022
Payment Date	6 October 2022
Direct Credit Reference No.	903119

DIVIDEND STATEMENT

The statement below represents your interim dividend for the half year ended 30 June 2022. This dividend is paid at the rate of US\$1.09 (equivalent to A\$1.59953041) per share on your holding of fully paid ordinary shares, registered in your name and eligible as at the record date 9 September 2022.

This dividend is fully franked (100%) at the tax rate of 30%.

Class Description	Amount per Security	Number of Securities	Franked Amount	Unfranked Amount	Total Payment
Ordinary Shares	A\$1.59953041	80	A\$127.96	A\$0.00	A\$127.96
			Net Payment		A\$127.96
		Australian Franking Credit			A\$54.84

PLEASE CONSIDER RECEIVING ONLINE SHAREHOLDER COMMUNICATIONS

Shareholders who receive online communications enjoy the benefits of quick and convenient communications including notifications of company results. Online communications help reduce the significant costs of paper and postage. See reverse for how to update your communication preferences.

Important Notes:

- 1. You should retain this statement to assist you in preparing your tax return.
- 2. If you require a replacement payment for any of your dividend payments, you may be charged a fee to cover the costs to reissue such payments.

YOUR PAYMENT INSTRUCTION

MACQUARIE BANK LTD BSB: 182-512 Account number: XXXXXX77

Amount Deposited A\$127.96

If payment cannot be made to the above account, the dividend amount will be withheld pending receipt of your valid direct credit instructions.

NEED HELP WITH YOUR SHAREHOLDING?

1. How do I create an online Investor Centre account to manage my shareholding?

- Visit www.investorcentre.com/wds

- If you have an existing User ID and password, click on the purple 'Login' button and you will be taken to the Investor Centre login page.
- To create an online account, click on the purple 'Register now' button.
- Follow the instructions provided to create your online profile.
- Once you have set up your profile you can view and manage your shareholding, access statements, update your details and much more. You will need your Securityholder Reference Number (SRN) or Holder Identification Number (HIN) (shown on the reverse of this document) to set up your profile. Please keep a record of your user ID, password and security questions for the next time you log in.

2. How do I update my address details?

- If your holder number begins with 'X', your holding is broker sponsored. Please contact your broker as only they can update your postal address.
- If you have an online Investor Centre account (See item 1 above), you can log in, select '**My Profile**' and go to '**Address Change**' and edit your details, or
- Contact Computershare (See item 5 below).

3. How do I register for electronic communications?

- If you have an online Investor Centre account (See item 1 above), you can log in, select '**My Profile**' and go to '**Communication Preferences**' and edit your email address and/or communication elections, or
- Contact Computershare (See item 5 below).

4. How do I update my bank details?

- If you have an online Investor Centre account (See item 1 above), you can log in, select '**My Profile**' and go to '**Banking Details**' and edit your payment instructions, or
- Contact Computershare (See item 5 below). You can provide us with your details or request a Direct Credit form.

5. Further Information

 If you require further assistance in regard to managing your shareholding, visit www.investorcentre.com/wds or contact Computershare on 1300 558 507 (within Australia) or +61 3 9415 4632 (outside Australia).



All correspondence to:

Computershare Investor Services Pty Limited GPO Box 2975 Melbourne Victoria 3001 Australia Enquiries (within Australia) 1300 558 062 (outside Australia) +61 3 9415 4631 Facsimile +61 3 9473 2500 www.investorcentre.com/contact www.computershare.com



Holder Identification Number (HIN) HIN WITHHELD

Record Date	21 February 2023
Payment Date	28 March 2023
TFN/ABN Status	Quoted
Direct Credit Ref. No.	1063686
ASX Code	WES

Interim Dividend

The statement below represents your interim dividend for the half-year ended 31 December 2022. The dividend is fully-franked (100 per cent) for Australian income tax purposes at the corporate tax rate of 30 per cent.

Class Description	Amount per Security	Number of Securities	Franked Amount	Unfranked Amount	Gross Payment	Franking Credit
Ordinary Shares	A\$0.88	56	A\$49.28	A\$0.00	A\$49.28	A\$21.12
		Total	A\$49.28	A\$0.00	A\$49.28	A\$21.12
			Net Payment		A\$49.28	

Important Notes

1. You should retain this statement to assist you in preparing your tax return.

2. Shareholders should obtain their own professional advice on the tax implications of this dividend.

Non-Resident Shareholders

The Franked Amount is not subject to withholding tax. New Zealand imputation credits are not attached to this dividend.



To make the switch to online communications or to update your securityholder information in a fast, secure and environmentally friendly way visit **www.computershare.com.au/easyupdate/wes**.



Your Payment Instruction

MACQUARIE BANK LTD BSB: 182-512 Account number: XXXXXX77 **Amount Deposited**

A\$49.28



Computershare

All correspondence to:

Computershare Investor Services Pty Limited GPO Box 2975 Melbourne Victoria 3001 Australia Enquiries (within Australia) 1300 558 062 (outside Australia) +61 3 9415 4631 Facsimile +61 3 9473 2500 www.investorcentre.com/contact www.computershare.com

Private and Confidential ⊢ 147889 047 WES

Holder Identification Number (HIN) HIN WITHHELD

Record Date	1 September 2022
Payment Date	6 October 2022
TFN/ABN Status	Quoted
Direct Credit Ref. No.	1067707
ASX Code	WES

Final Dividend

The statement below represents your final dividend for the year ended 30 June 2022. The dividend is fully-franked (100 per cent) for Australian income tax purposes at the corporate tax rate of 30 per cent.

Class Description	Amount per Security	Number of Securities	Franked Amount	Unfranked Amount	Gross Payment	Franking Credit
Ordinary Shares	A\$1.00	56	A\$56.00	A\$0.00	A\$56.00	A\$24.00
		Total	A\$56.00	A\$0.00	A\$56.00	A\$24.00
			Net Payment		A\$56.00	

Important Notes

1. You should retain this statement to assist you in preparing your tax return.

2. Shareholders should obtain their own professional advice on the tax implications of this dividend.

Non-Resident Shareholders

The Franked Amount is not subject to withholding tax. New Zealand imputation credits are not attached to this dividend.



To make the switch to online communications or to update your securityholder information in a fast, secure and environmentally friendly way visit **www.computershare.com.au/easyupdate/wes**.



Your Payment Instruction

MACQUARIE BANK LTD BSB: 182-512 Account number: XXXXXX77 **Amount Deposited**

A\$56.00



WHITEHAVEN COAL LIMITED ACN 124 425 396

Update your information:

Online:

www.computershare.com.au/easyupdate/WHC

By Mail:

Computershare Investor Services Pty Limited GPO Box 2975 Melbourne Victoria 3001 Australia

Enquiries:

(within Australia) 1300 855 080 (international) +61 3 9415 4000

Holder Identification Number (HIN)

HIN WITHHELD

ASX Code WHC TFN/ABN Status Quoted Record Date 2 September 2022 Payment Date 16 September 2022 Direct Credit Reference No. 808895

2022 Final Dividend

Dear Shareholder,

This payment represents a final dividend of 40 cents per ordinary fully paid share, registered in your name and entitled to participate as at the record date of 2 September 2022. This dividend is 100% franked at the corporate tax rate of 30%.

Please register at www.computershare.com.au/easyupdate/WHC in order to update your TFN, bank account and other details online.

Timothy Burt Company Secretary

Class Description	Amount per Share	Number of Shares	Franked Amount	Unfranked Amount	Gross Payment
Ordinary Shares	40 cents	540	\$216.00	\$0.00	\$216.00
				Net Payment	\$216.00
				Franking Credit	\$92.57

Note: You should retain this statement to assist you in preparing your tax return.

Your Payment Instruction

MACQUARIE BANK LTD BSB: 182-512 Account number: XXXXXXX77 Amount Deposited
AUD\$216.00

If payment cannot be made to the above instruction, a cheque will be forwarded to your registered address.



WHITEHAVEN COAL LIMITED ACN 124 425 396

Update your information:

Online:

www.computershare.com.au/easyupdate/WHC

By Mail:

Computershare Investor Services Pty Limited GPO Box 2975 Melbourne Victoria 3001 Australia

Enquiries:

(within Australia) 1300 855 080 (international) +61 3 9415 4000

Holder Identification Number (HIN)

HIN WITHHELD

ASX Code WHC TFN/ABN Status Quoted Record Date 24 February 2023 Payment Date 10 March 2023 Direct Credit Reference No. 810650

2023 Interim Dividend

Dear Shareholder,

This payment represents an interim dividend of 32 cents per ordinary fully paid share, registered in your name and entitled to participate as at the record date of 24 February 2023. This dividend is 100% franked at the corporate tax rate of 30%.

Please register at www.computershare.com.au/easyupdate/WHC in order to update your TFN, bank account and other details online.

Timothy Burt Company Secretary

Class Description	Amount per Share	Number of Shares	Franked Amount	Unfranked Amount	Gross Payment
Ordinary Shares	32 cents	540	\$172.80	\$0.00	\$172.80
				Net Payment	\$172.80
				Franking Credit	\$74.06

Note: You should retain this statement to assist you in preparing your tax return.

Your Payment Instruction

MACQUARIE BANK LTD BSB: 182-512 Account number: XXXXXXX77 Amount Deposited
AUD\$172.80

If payment cannot be made to the above instruction, a cheque will be forwarded to your registered address.

24200 - Contributions

2023 Financial Year

F	reparer Kelly Fu	Reviewer Kelly Fu	Status		
	Account Code	Description	CY Balance	LY Balance	Change
_	WATDEA00001A	(Contributions) Watkins, Deann Elizabeth - Accumulation (Accumulation)	(\$8,676.97)	(\$8,741.31)	(0.74)%
_	WATMAR00001A	(Contributions) Watkins, Mark Jason - Accumulation (Accumulation)	(\$8,676.97)	(\$8,741.31)	(0.74)%
		TOTAL	CY Balance	LY Balance	
			(\$17,353.94)	(\$17,482.62)	

Supporting Documents

° Contributions Breakdown Report Report

Standard Checklist

- Attach copies of S290-170 notices (if necessary)
- Attach copy of Contributions Breakdown Report
- CAttach SuperStream Contribution Data Report
- Check Fund is registered for SuperStream (if necessary)
- Ensure all Contributions have been allocated from Bank Accounts
- Ensure Work Test is satisfied if members are over 65

Watkins Superannuation Fund Contributions Breakdown Report

For The Period 01 July 2022 - 30 June 2023

Summary

Member	D.O.B	Age (at 30/06/2022)	Total Super Balance (at 30/06/2022) *1	Concessional	Non-Concessional	Other	Reserves	Total
Watkins, Deann Elizabeth	Provided	46	138,911.64	8,676.97	0.00	0.00	0.00	8,676.97
Watkins, Mark Jason	Provided	53	184,205.45	8,676.97	0.00	0.00	0.00	8,676.97
All Members			_	17,353.94	0.00	0.00	0.00	17,353.94

*1 TSB can include information external to current fund's transaction records. The amount is per individual across all funds.

Contribution Caps

Member	Contribution Type	Contributions	Сар	Current Position	
Watkins, Deann Elizabeth	Concessional	8,676.97	81,302.42	72,625.45	Below Cap
	(5 year carry forward cap available)				
	Non-Concessional	0.00	110,000.00	110,000.00	Below Cap
Watkins, Mark Jason	Concessional	8,676.97	81,302.41	72,625.44	Below Cap
	(5 year carry forward cap available)				
	Non-Concessional	0.00	110,000.00	110,000.00	Below Cap

Carry Forward Unused Concessional Contribution Cap

Member	2018	2019	2020	2021	2022	2023	Current Position
Watkins, Deann Elizabeth							
Concessional Contribution Cap	25,000.00	25,000.00	25,000.00	25,000.00	27,500.00	27,500.00	
Concessional Contribution	7,599.96	7,599.96	7,599.96	24,756.35	8,741.31	8,676.97	
Unused Concessional Contribution	0.00	17,400.04	17,400.04	243.65	18,758.69	18,823.03	
Cumulative Carry Forward Unused	N/A	0.00	17,400.04	34,800.08	35,043.73	53,802.42	
Maximum Cap Available	25,000.00	25,000.00	42,400.04	59,800.08	62,543.73	81,302.42	72,625.45 Below Cap
Total Super Balance	94,406.56	99,259.47	107,032.34	102,984.25	128,219.68	138,911.64	
Watkins, Mark Jason							
Concessional Contribution Cap	25,000.00	25,000.00	25,000.00	25,000.00	27,500.00	27,500.00	
Concessional Contribution	7,599.96	7,599.97	7,599.96	24,756.35	8,741.31	8,676.97	
Unused Concessional Contribution	0.00	17,400.03	17,400.04	243.65	18,758.69	18,823.03	
Cumulative Carry Forward Unused	N/A	0.00	17,400.03	34,800.07	35,043.72	53,802.41	
Maximum Cap Available	25,000.00	25,000.00	42,400.03	59,800.07	62,543.72	81,302.41	72,625.44 Below Cap
Total Super Balance	144,335.88	148,870.89	157,769.61	149,372.02	174,392.61	184,205.45	

NCC Bring Forward Caps

Member	Bring Forward Cap	2020	2021	2022	2023	Total	Current Position
Watkins, Deann Elizabeth	N/A	0.00	0.00	0.00	0.00	N/A	Bring Forward Not Triggered
Watkins, Mark Jason	N/A	0.00	0.00	0.00	0.00	N/A	Bring Forward Not Triggered

Watkins, Deann Elizabeth

			Ledger [Data				SuperSt	tream Data		
Date	Transaction Description	Contribution Type	Concessional	Non- Concession	Other	Reserves	Contribution	Employer	Concessional	Non- Concess	Othe
13/07/2022	QUICKSUPER QUICKSPR3250166 510 50	Employer	923.08								
25/08/2022	QUICKSUPER QUICKSPR3283305 235 50	Employer	646.15								
23/09/2022	QUICKSUPER QUICKSPR3305422 451 50	Employer	646.15								
20/10/2022	QUICKSUPER QUICKSPR3326706 033 50	Employer	646.15								
15/11/2022	QUICKSUPER QUICKSPR3346513 017 50	Employer	646.16								
16/01/2023	QUICKSUPER QUICKSPR3388926 006 50	Employer	969.24								
30/01/2023	QUICKSUPER QUICKSPR3398477 812 50	Employer	646.16								
16/02/2023	QUICKSUPER QUICKSPR3411756 496 50	Employer	646.16								
15/03/2023	QUICKSUPER QUICKSPR3431513 626 50	Employer	646.16								
10/05/2023	QUICKSUPER QUICKSPR3472990 853 50	Employer	646.16								
15/06/2023	QUICKSUPER QUICKSPR3500523 543 50	Employer	1,615.40								

|--|

Watkins, Mark Jason

			Ledger D	Data			SuperStream Data					
Date	Transaction Description	Contribution Type	Concessional	Non- Concession	Other	Reserves	Contribution	Employer	Concessional	Non- Concess	Other	
13/07/2022	QUICKSUPER QUICKSPR3250166 510 50	Employer	923.08									
25/08/2022	QUICKSUPER QUICKSPR3283305 235 50	Employer	646.15									
23/09/2022	QUICKSUPER QUICKSPR3305422 451 50	Employer	646.15									
20/10/2022	QUICKSUPER QUICKSPR3326706 033 50	Employer	646.15									
15/11/2022	QUICKSUPER QUICKSPR3346513 017 50	Employer	646.16									
16/01/2023	QUICKSUPER QUICKSPR3388926 006 50	Employer	969.24									
30/01/2023	QUICKSUPER QUICKSPR3398477 812 50	Employer	646.16									
16/02/2023	QUICKSUPER QUICKSPR3411756 496 50	Employer	646.16									
15/03/2023	QUICKSUPER QUICKSPR3431513 626 50	Employer	646.16									
10/05/2023	QUICKSUPER QUICKSPR3472990 853 50	Employer	646.16									
15/06/2023	QUICKSUPER QUICKSPR3500523 543 50	Employer	1,615.40									
Total - Watki	ins, Mark Jason		8,676.97	0.00	0.00	0.00			0.00	0.00	0.00	

Total for All Members	17,353.94	0.00	0.00

0.00

24700 - Changes in Market Values of Investments

2023 Financial Year

Preparer Kelly Fu	Reviewer Kelly Fu	Status	s Completed	
Account Code	Description	CY Balance	LY Balance	Change
24700	Changes in Market Values of Investments	(\$18,759.52)	(\$11,427.14)	64.17%
	TOTAL	CY Balance	LY Balance	
		(\$18,759.52)	(\$11,427.14)	

Supporting Documents

- Realised Capital Gain Report Report
- Market Movement Report
- Net Capital Gains Reconciliation Report

Standard Checklist

Attach copies of Source Documentation (Contract Notes, Broker Statements, Chess Statements, Contracts of Sale, Managed Fund Statements etc)

- Attach copy of Market Movement report
- Attach copy of Net Capital Gains Reconciliation
- Attach copy of Realised Capital Gain Report
- Ensure all Asset Disposals have been entered
- Ensure all Market Values have been entered for June 30
- Ensure all Tax Deferred Distributions have been entered

					Unrealised				Realised		Total
Investment	Date	Description	Units	Accounting Cost Movement	Market Movement	Depreciation	Balance	Consideration	Accounting Cost Base	Accounting Profit/(loss)	
AGL.AX - AG	L Energy Limite	d.									
	01/07/2022	Opening Balance	148.00	0.00	0.00	0.00	1,221.00	0.00	0.00	0.00	
	30/11/2022	Revaluation	0.00	0.00	(39.96)	0.00	1,181.04	0.00	0.00	0.00	
	31/12/2022	Revaluation	0.00	0.00	13.32	0.00	1,194.36	0.00	0.00	0.00	
	31/01/2023	Revaluation	0.00	0.00	(66.60)	0.00	1,127.76	0.00	0.00	0.00	
	28/02/2023	Revaluation	0.00	0.00	(106.56)	0.00	1,021.20	0.00	0.00	0.00	
	31/03/2023	Revaluation	0.00	0.00	149.48	0.00	1,170.68	0.00	0.00	0.00	
	30/04/2023	Revaluation	0.00	0.00	57.72	0.00	1,228.40	0.00	0.00	0.00	
	31/05/2023	Revaluation	0.00	0.00	167.24	0.00	1,395.64	0.00	0.00	0.00	
	30/06/2023	Revaluation	0.00	0.00	192.40	0.00	1,588.04	0.00	0.00	0.00	
	30/06/2023	Revaluation	0.00	0.00	11.84	0.00	1,599.88	0.00	0.00	0.00	
	30/06/2023		148.00	0.00	378.88	0.00	1,599.88	0.00	0.00	0.00	
ALX.AX - Atla	is Arteria										
	01/07/2022	Opening Balance	355.00	0.00	0.00	0.00	2,861.30	0.00	0.00	0.00	
	30/11/2022	Revaluation	0.00	0.00	(358.55)	0.00	2,502.75	0.00	0.00	0.00	
	31/12/2022	Revaluation	0.00	0.00	(156.20)	0.00	2,346.55	0.00	0.00	0.00	
	31/01/2023	Revaluation	0.00	0.00	71.00	0.00	2,417.55	0.00	0.00	0.00	
	28/02/2023	Revaluation	0.00	0.00	(14.20)	0.00	2,403.35	0.00	0.00	0.00	
	31/03/2023	Revaluation	0.00	0.00	(131.35)	0.00	2,272.00	0.00	0.00	0.00	
	30/04/2023	Revaluation	0.00	0.00	49.70	0.00	2,321.70	0.00	0.00	0.00	
	31/05/2023	Revaluation	0.00	0.00	(53.25)	0.00	2,268.45	0.00	0.00	0.00	
	30/06/2023	Revaluation	0.00	0.00	(67.45)	0.00	2,201.00	0.00	0.00	0.00	
	30/06/2023	Revaluation	0.00	0.00	3.55	0.00	2,204.55	0.00	0.00	0.00	
	30/06/2023		355.00	0.00	(656.75)	0.00	2,204.55	0.00	0.00	0.00	
ANZ.AX - AN	Z Group Holding	gs Limited									
	01/07/2022	Opening Balance	76.00	0.00	0.00	0.00	1,674.28	0.00	0.00	0.00	
	30/11/2022	Revaluation	0.00	0.00	218.88	0.00	1,893.16	0.00	0.00	0.00	
	31/12/2022	Revaluation	0.00	0.00	(85.12)	0.00	1,808.04	0.00	0.00	0.00	
	31/01/2023	Revaluation	0.00	0.00	94.24	0.00	1,902.28	0.00	0.00	0.00	
	28/02/2023	Revaluation	0.00	0.00	(15.20)	0.00	1,887.08	0.00	0.00	0.00	
	31/03/2023	Revaluation	0.00	0.00	(148.96)	0.00	1,738.12	0.00	0.00	0.00	
	30/04/2023	Revaluation	0.00	0.00	112.48	0.00	1,850.60	0.00	0.00	0.00	
	31/05/2023	Revaluation	0.00	0.00	(71.44)	0.00	1,779.16	0.00	0.00	0.00	
	30/06/2023	Revaluation	0.00	0.00	22.80	0.00	1,801.96	0.00	0.00	0.00	

					Unrealised			Realised			Total
Investment	Date	Description	Units	Accounting Cost Movement	Market Movement	Depreciation	Balance	Consideration	Accounting Cost Base	Accounting Profit/(loss)	
	30/06/2023		76.00	0.00	127.68	0.00	1,801.96	0.00	0.00	0.00	
APA.AX - Apa	a Group										
	01/07/2022	Opening Balance	230.00	0.00	0.00	0.00	2,592.10	0.00	0.00	0.00	
	30/11/2022	Revaluation	0.00	0.00	(9.20)	0.00	2,582.90	0.00	0.00	0.00	
	31/12/2022	Revaluation	0.00	0.00	(108.10)	0.00	2,474.80	0.00	0.00	0.00	
	31/01/2023	Revaluation	0.00	0.00	(23.00)	0.00	2,451.80	0.00	0.00	0.00	
	28/02/2023	Revaluation	0.00	0.00	46.00	0.00	2,497.80	0.00	0.00	0.00	
	31/03/2023	Revaluation	0.00	0.00	(165.60)	0.00	2,332.20	0.00	0.00	0.00	
	30/04/2023	Revaluation	0.00	0.00	32.20	0.00	2,364.40	0.00	0.00	0.00	
	31/05/2023	Revaluation	0.00	0.00	(46.00)	0.00	2,318.40	0.00	0.00	0.00	
	30/06/2023	Revaluation	0.00	0.00	(89.70)	0.00	2,228.70	0.00	0.00	0.00	
	30/06/2023		230.00	0.00	(363.40)	0.00	2,228.70	0.00	0.00	0.00	
WC.AX - Alu	umina Limited										
	01/07/2022	Opening Balance	860.00	0.00	0.00	0.00	1,259.90	0.00	0.00	0.00	
	30/11/2022	Revaluation	0.00	0.00	51.60	0.00	1,311.50	0.00	0.00	0.00	
	31/12/2022	Revaluation	0.00	0.00	(4.30)	0.00	1,307.20	0.00	0.00	0.00	
	31/01/2023	Revaluation	0.00	0.00	94.60	0.00	1,401.80	0.00	0.00	0.00	
	28/02/2023	Revaluation	0.00	0.00	(137.60)	0.00	1,264.20	0.00	0.00	0.00	
	31/03/2023	Revaluation	0.00	0.00	(4.30)	0.00	1,259.90	0.00	0.00	0.00	
	30/04/2023	Revaluation	0.00	0.00	47.30	0.00	1,307.20	0.00	0.00	0.00	
	31/05/2023	Revaluation	0.00	0.00	(94.60)	0.00	1,212.60	0.00	0.00	0.00	
	30/06/2023	Revaluation	0.00	0.00	(30.10)	0.00	1,182.50	0.00	0.00	0.00	
	30/06/2023	Revaluation	0.00	0.00	8.60	0.00	1,191.10	0.00	0.00	0.00	
	30/06/2023		860.00	0.00	(68.80)	0.00	1,191.10	0.00	0.00	0.00	
BHP.AX - BH	P Group Limited	t									
	01/07/2022	Opening Balance	71.00	0.00	0.00	0.00	2,928.75	0.00	0.00	0.00	
	30/11/2022	Revaluation	0.00	0.00	253.47	0.00	3,182.22	0.00	0.00	0.00	
	31/12/2022	Revaluation	0.00	0.00	57.51	0.00	3,239.73	0.00	0.00	0.00	
	31/01/2023	Revaluation	0.00	0.00	255.60	0.00	3,495.33	0.00	0.00	0.00	
	28/02/2023	Revaluation	0.00	0.00	(332.28)	0.00	3,163.05	0.00	0.00	0.00	
	31/03/2023	Revaluation	0.00	0.00	108.63	0.00	3,271.68	0.00	0.00	0.00	
	30/04/2023	Revaluation	0.00	0.00	(119.28)	0.00	3,152.40	0.00	0.00	0.00	
	31/05/2023	Revaluation	0.00	0.00	(64.61)	0.00	3,087.79	0.00	0.00	0.00	

SXB.AX - Brami	Date 30/06/2023 30/06/2023 30/06/2023	Description Revaluation	Units	Accounting Cost	Market						
: ; BXB.AX - Braml (30/06/2023	Revaluation		Movement	Movement	Depreciation	Balance	Consideration	Accounting Cost Base	Accounting Profit/(loss)	
: BXB.AX - Braml (0.00	0.00	103.66	0.00	3,191.45	0.00	0.00	0.00	
BXB.AX - Braml (30/06/2023	Revaluation	0.00	0.00	2.84	0.00	3,194.29	0.00	0.00	0.00	
(71.00	0.00	265.54	0.00	3,194.29	0.00	0.00	0.00	
(bles Limited										
:	01/07/2022	Opening Balance	168.00	0.00	0.00	0.00	1,799.28	0.00	0.00	0.00	
	30/11/2022	Revaluation	0.00	0.00	220.08	0.00	2,019.36	0.00	0.00	0.00	
	31/12/2022	Revaluation	0.00	0.00	8.40	0.00	2,027.76	0.00	0.00	0.00	
	31/01/2023	Revaluation	0.00	0.00	(8.40)	0.00	2,019.36	0.00	0.00	0.00	
2	28/02/2023	Revaluation	0.00	0.00	141.12	0.00	2,160.48	0.00	0.00	0.00	
	31/03/2023	Revaluation	0.00	0.00	97.44	0.00	2,257.92	0.00	0.00	0.00	
	30/04/2023	Revaluation	0.00	0.00	136.08	0.00	2,394.00	0.00	0.00	0.00	
	31/05/2023	Revaluation	0.00	0.00	(43.68)	0.00	2,350.32	0.00	0.00	0.00	
	30/06/2023	Revaluation	0.00	0.00	62.16	0.00	2,412.48	0.00	0.00	0.00	
	30/06/2023	Revaluation	0.00	0.00	8.40	0.00	2,420.88	0.00	0.00	0.00	
:	30/06/2023		168.00	0.00	621.60	0.00	2,420.88	0.00	0.00	0.00	
CBA.AX - Comn	monwealth Bai	nk Of Australia.									
	01/07/2022	Opening Balance	30.00	0.00	0.00	0.00	2,711.40	0.00	0.00	0.00	
	30/11/2022	Revaluation	0.00	0.00	531.30	0.00	3,242.70	0.00	0.00	0.00	
	31/12/2022	Revaluation	0.00	0.00	(164.70)	0.00	3,078.00	0.00	0.00	0.00	
	31/01/2023	Revaluation	0.00	0.00	214.80	0.00	3,292.80	0.00	0.00	0.00	
2	28/02/2023	Revaluation	0.00	0.00	(251.10)	0.00	3,041.70	0.00	0.00	0.00	
	31/03/2023	Revaluation	0.00	0.00	(109.20)	0.00	2,932.50	0.00	0.00	0.00	
	30/04/2023	Revaluation	0.00	0.00	48.30	0.00	2,980.80	0.00	0.00	0.00	
	31/05/2023	Revaluation	0.00	0.00	(5.40)	0.00	2,975.40	0.00	0.00	0.00	
:	30/06/2023	Revaluation	0.00	0.00	26.70	0.00	3,002.10	0.00	0.00	0.00	
:	30/06/2023	Revaluation	0.00	0.00	6.00	0.00	3,008.10	0.00	0.00	0.00	
:	30/06/2023		30.00	0.00	296.70	0.00	3,008.10	0.00	0.00	0.00	
DOW.AX - Dow	ner Edi Limite	d									
	01/07/2022	Opening Balance	350.00	0.00	0.00	0.00	1,767.50	0.00	0.00	0.00	
	30/11/2022	Revaluation	0.00	0.00	35.00	0.00	1,802.50	0.00	0.00	0.00	
	31/12/2022	Revaluation	0.00	0.00	(504.00)	0.00	1,298.50	0.00	0.00	0.00	
	31/01/2023	Revaluation	0.00	0.00	38.50	0.00	1,337.00	0.00	0.00	0.00	
	28/02/2023	Revaluation	0.00	0.00	(280.00)	0.00	1,057.00	0.00	0.00	0.00	
;	31/03/2023	Revaluation	0.00	0.00	129.50	0.00	1,186.50	0.00	0.00	0.00	

					Unrealised				Realised		Total
Investment	Date	Description	Units	Accounting Cost Movement	Market Movement	Depreciation	Balance	Consideration	Accounting Cost Base	Accounting Profit/(loss)	
	30/04/2023	Revaluation	0.00	0.00	56.00	0.00	1,242.50	0.00	0.00	0.00	
	31/05/2023	Revaluation	0.00	0.00	10.50	0.00	1,253.00	0.00	0.00	0.00	
	30/06/2023	Revaluation	0.00	0.00	126.00	0.00	1,379.00	0.00	0.00	0.00	
	30/06/2023	Revaluation	0.00	0.00	59.50	0.00	1,438.50	0.00	0.00	0.00	
	30/06/2023		350.00	0.00	(329.00)	0.00	1,438.50	0.00	0.00	0.00	
EHE.AX - Est	ia Health Limite	d									
	01/07/2022	Opening Balance	695.00	0.00	0.00	0.00	1,327.45	0.00	0.00	0.00	
	30/11/2022	Revaluation	0.00	0.00	145.95	0.00	1,473.40	0.00	0.00	0.00	
	31/12/2022	Revaluation	0.00	0.00	(34.75)	0.00	1,438.65	0.00	0.00	0.00	
	31/01/2023	Revaluation	0.00	0.00	(27.80)	0.00	1,410.85	0.00	0.00	0.00	
	28/02/2023	Revaluation	0.00	0.00	27.80	0.00	1,438.65	0.00	0.00	0.00	
	31/03/2023	Revaluation	0.00	0.00	403.10	0.00	1,841.75	0.00	0.00	0.00	
	30/04/2023	Revaluation	0.00	0.00	(13.90)	0.00	1,827.85	0.00	0.00	0.00	
	31/05/2023	Revaluation	0.00	0.00	(90.35)	0.00	1,737.50	0.00	0.00	0.00	
	30/06/2023	Revaluation	0.00	0.00	305.80	0.00	2,043.30	0.00	0.00	0.00	
	30/06/2023	Revaluation	0.00	0.00	13.90	0.00	2,057.20	0.00	0.00	0.00	
	30/06/2023		695.00	0.00	729.75	0.00	2,057.20	0.00	0.00	0.00	
GMG.AX - Go	odman Group										
	01/07/2022	Opening Balance	170.00	0.00	0.00	0.00	3,032.80	0.00	0.00	0.00	
	30/11/2022	Revaluation	0.00	0.00	144.50	0.00	3,177.30	0.00	0.00	0.00	
	31/12/2022	Revaluation	0.00	0.00	(226.10)	0.00	2,951.20	0.00	0.00	0.00	
	31/01/2023	Revaluation	0.00	0.00	472.60	0.00	3,423.80	0.00	0.00	0.00	
	28/02/2023	Revaluation	0.00	0.00	(108.80)	0.00	3,315.00	0.00	0.00	0.00	
	31/03/2023	Revaluation	0.00	0.00	(142.80)	0.00	3,172.20	0.00	0.00	0.00	
	30/04/2023	Revaluation	0.00	0.00	110.50	0.00	3,282.70	0.00	0.00	0.00	
	31/05/2023	Revaluation	0.00	0.00	125.80	0.00	3,408.50	0.00	0.00	0.00	
	30/06/2023	Revaluation	0.00	0.00	11.90	0.00	3,420.40	0.00	0.00	0.00	
	30/06/2023	Revaluation	0.00	0.00	(8.50)	0.00	3,411.90	0.00	0.00	0.00	
	30/06/2023		170.00	0.00	379.10	0.00	3,411.90	0.00	0.00	0.00	
IAG.AX - Insu	Irance Australia	Group Limited									
	01/07/2022	Opening Balance	374.00	0.00	0.00	0.00	1,630.64	0.00	0.00	0.00	
	30/11/2022	Revaluation	0.00	0.00	164.56	0.00	1,795.20	0.00	0.00	0.00	
	31/12/2022	Revaluation	0.00	0.00	(18.70)	0.00	1,776.50	0.00	0.00	0.00	
	31/01/2023	Revaluation	0.00	0.00	52.36	0.00	1,828.86	0.00	0.00	0.00	

					Unrealised				Realised		Total
Investment	Date	Description	Units	Accounting Cost Movement	Market Movement	Depreciation	Balance	Consideration	Accounting Cost Base	Accounting Profit/(loss)	
	28/02/2023	Revaluation	0.00	0.00	(71.06)	0.00	1,757.80	0.00	0.00	0.00	
	30/04/2023	Revaluation	0.00	0.00	104.72	0.00	1,862.52	0.00	0.00	0.00	
	31/05/2023	Revaluation	0.00	0.00	86.02	0.00	1,948.54	0.00	0.00	0.00	
	30/06/2023	Revaluation	0.00	0.00	183.26	0.00	2,131.80	0.00	0.00	0.00	
	30/06/2023		374.00	0.00	501.16	0.00	2,131.80	0.00	0.00	0.00	
JHG.AX - Jan	nus Henderson (Group Plc									
	01/07/2022	Opening Balance	57.00	0.00	0.00	0.00	1,908.93	0.00	0.00	0.00	
	30/11/2022	Revaluation	0.00	0.00	200.07	0.00	2,109.00	0.00	0.00	0.00	
	31/12/2022	Revaluation	0.00	0.00	(104.88)	0.00	2,004.12	0.00	0.00	0.00	
	31/01/2023	Revaluation	0.00	0.00	41.04	0.00	2,045.16	0.00	0.00	0.00	
	28/02/2023	Revaluation	0.00	0.00	263.34	0.00	2,308.50	0.00	0.00	0.00	
	31/03/2023	Revaluation	0.00	0.00	(119.70)	0.00	2,188.80	0.00	0.00	0.00	
	30/04/2023	Revaluation	0.00	0.00	20.52	0.00	2,209.32	0.00	0.00	0.00	
	31/05/2023	Revaluation	0.00	0.00	82.08	0.00	2,291.40	0.00	0.00	0.00	
	30/06/2023	Revaluation	0.00	0.00	53.58	0.00	2,344.98	0.00	0.00	0.00	
	30/06/2023	Revaluation	0.00	0.00	11.97	0.00	2,356.95	0.00	0.00	0.00	
	30/06/2023		57.00	0.00	448.02	0.00	2,356.95	0.00	0.00	0.00	
QBE.AX - QB	E Insurance Gr	oup Limited									
	01/07/2022	Opening Balance	84.00	0.00	0.00	0.00	1,020.60	0.00	0.00	0.00	
	30/11/2022	Revaluation	0.00	0.00	68.04	0.00	1,088.64	0.00	0.00	0.00	
	31/12/2022	Revaluation	0.00	0.00	39.48	0.00	1,128.12	0.00	0.00	0.00	
	31/01/2023	Revaluation	0.00	0.00	20.16	0.00	1,148.28	0.00	0.00	0.00	
	28/02/2023	Revaluation	0.00	0.00	121.80	0.00	1,270.08	0.00	0.00	0.00	
	31/03/2023	Revaluation	0.00	0.00	(49.56)	0.00	1,220.52	0.00	0.00	0.00	
	30/04/2023	Revaluation	0.00	0.00	67.20	0.00	1,287.72	0.00	0.00	0.00	
	31/05/2023	Revaluation	0.00	0.00	(40.32)	0.00	1,247.40	0.00	0.00	0.00	
	30/06/2023	Revaluation	0.00	0.00	68.88	0.00	1,316.28	0.00	0.00	0.00	
	30/06/2023		84.00	0.00	295.68	0.00	1,316.28	0.00	0.00	0.00	
RIO.AX - RIO	Tinto Limited										
	01/07/2022	Opening Balance	28.00	0.00	0.00	0.00	2,875.60	0.00	0.00	0.00	
	30/11/2022	Revaluation	0.00	0.00	143.64	0.00	3,019.24	0.00	0.00	0.00	
	31/12/2022	Revaluation	0.00	0.00	240.24	0.00	3,259.48	0.00	0.00	0.00	
	31/01/2023	Revaluation	0.00	0.00	255.08	0.00	3,514.56	0.00	0.00	0.00	
	28/02/2023	Revaluation	0.00	0.00	(281.68)	0.00	3,232.88	0.00	0.00	0.00	

					Unrealised				Realised		Total
Investment	Date	Description	Units	Accounting Cost Movement	Market Movement	Depreciation	Balance	Consideration	Accounting Cost Base	Accounting Profit/(loss)	
	31/03/2023	Revaluation	0.00	0.00	50.12	0.00	3,283.00	0.00	0.00	0.00	
	30/04/2023	Revaluation	0.00	0.00	(140.00)	0.00	3,143.00	0.00	0.00	0.00	
	31/05/2023	Revaluation	0.00	0.00	(82.60)	0.00	3,060.40	0.00	0.00	0.00	
	30/06/2023	Revaluation	0.00	0.00	144.48	0.00	3,204.88	0.00	0.00	0.00	
	30/06/2023	Revaluation	0.00	0.00	6.44	0.00	3,211.32	0.00	0.00	0.00	
	30/06/2023		28.00	0.00	335.72	0.00	3,211.32	0.00	0.00	0.00	
WATKINS11	- 67 Randell Str	eet, Mannum SA 5238									
	01/07/2022	Opening Balance	1.00	0.00	0.00	0.00	206,000.00	0.00	0.00	0.00	
	30/06/2023	Revaluation	0.00	0.00	14,000.00	0.00	220,000.00	0.00	0.00	0.00	
	30/06/2023		1.00	0.00	14,000.00	0.00	220,000.00	0.00	0.00	0.00	
WBC.AX - We	estpac Banking	Corporation									
	01/07/2022	Opening Balance	89.00	0.00	0.00	0.00	1,735.50	0.00	0.00	0.00	
	30/11/2022	Revaluation	0.00	0.00	385.37	0.00	2,120.87	0.00	0.00	0.00	
	31/12/2022	Revaluation	0.00	0.00	(42.72)	0.00	2,078.15	0.00	0.00	0.00	
	31/01/2023	Revaluation	0.00	0.00	35.60	0.00	2,113.75	0.00	0.00	0.00	
	28/02/2023	Revaluation	0.00	0.00	(90.78)	0.00	2,022.97	0.00	0.00	0.00	
	31/03/2023	Revaluation	0.00	0.00	(92.56)	0.00	1,930.41	0.00	0.00	0.00	
	30/04/2023	Revaluation	0.00	0.00	69.42	0.00	1,999.83	0.00	0.00	0.00	
	31/05/2023	Revaluation	0.00	0.00	(121.04)	0.00	1,878.79	0.00	0.00	0.00	
	30/06/2023	Revaluation	0.00	0.00	27.59	0.00	1,906.38	0.00	0.00	0.00	
	30/06/2023	Revaluation	0.00	0.00	(7.12)	0.00	1,899.26	0.00	0.00	0.00	
	30/06/2023		89.00	0.00	163.76	0.00	1,899.26	0.00	0.00	0.00	
WDS.AX - Wo	oodside Energy	Group Ltd									
	01/07/2022	Opening Balance	80.00	0.00	0.00	0.00	2,547.20	0.00	0.00	0.00	
	30/11/2022	Revaluation	0.00	0.00	399.20	0.00	2,946.40	0.00	0.00	0.00	
	31/12/2022	Revaluation	0.00	0.00	(111.20)	0.00	2,835.20	0.00	0.00	0.00	
	31/01/2023	Revaluation	0.00	0.00	68.80	0.00	2,904.00	0.00	0.00	0.00	
	28/02/2023	Revaluation	0.00	0.00	(93.60)	0.00	2,810.40	0.00	0.00	0.00	
	31/03/2023	Revaluation	0.00	0.00	(103.20)	0.00	2,707.20	0.00	0.00	0.00	
	30/04/2023	Revaluation	0.00	0.00	(12.80)	0.00	2,694.40	0.00	0.00	0.00	
	31/05/2023	Revaluation	0.00	0.00	113.60	0.00	2,808.00	0.00	0.00	0.00	
	30/06/2023	Revaluation	0.00	0.00	(66.40)	0.00	2,741.60	0.00	0.00	0.00	
	30/06/2023	Revaluation	0.00	0.00	13.60	0.00	2,755.20	0.00	0.00	0.00	
	30/06/2023		80.00	0.00	208.00	0.00	2,755.20	0.00	0.00	0.00	

					Unrealised				Realised		Total
Investment	Date	Description	Units	Accounting Cost Movement	Market Movement	Depreciation	Balance	Consideration	Accounting Cost Base	Accounting Profit/(loss)	
VES.AX - We	sfarmers Limite	ed									
	01/07/2022	Opening Balance	56.00	0.00	0.00	0.00	2,346.96	0.00	0.00	0.00	
	30/11/2022	Revaluation	0.00	0.00	361.20	0.00	2,708.16	0.00	0.00	0.00	
	31/12/2022	Revaluation	0.00	0.00	(137.20)	0.00	2,570.96	0.00	0.00	0.00	
	31/01/2023	Revaluation	0.00	0.00	199.36	0.00	2,770.32	0.00	0.00	0.00	
	28/02/2023	Revaluation	0.00	0.00	(52.08)	0.00	2,718.24	0.00	0.00	0.00	
	31/03/2023	Revaluation	0.00	0.00	68.32	0.00	2,786.56	0.00	0.00	0.00	
	30/04/2023	Revaluation	0.00	0.00	123.76	0.00	2,910.32	0.00	0.00	0.00	
	31/05/2023	Revaluation	0.00	0.00	(149.52)	0.00	2,760.80	0.00	0.00	0.00	
	30/06/2023	Revaluation	0.00	0.00	(11.76)	0.00	2,749.04	0.00	0.00	0.00	
	30/06/2023	Revaluation	0.00	0.00	14.00	0.00	2,763.04	0.00	0.00	0.00	
	30/06/2023		56.00	0.00	416.08	0.00	2,763.04	0.00	0.00	0.00	
VHC.AX - Wh	itehaven Coal I	Limited									
	01/07/2022	Opening Balance	540.00	0.00	0.00	0.00	2,613.60	0.00	0.00	0.00	
	30/11/2022	Revaluation	0.00	0.00	2,386.80	0.00	5,000.40	0.00	0.00	0.00	
	31/12/2022	Revaluation	0.00	0.00	86.40	0.00	5,086.80	0.00	0.00	0.00	
	31/01/2023	Revaluation	0.00	0.00	(550.80)	0.00	4,536.00	0.00	0.00	0.00	
	28/02/2023	Revaluation	0.00	0.00	(631.80)	0.00	3,904.20	0.00	0.00	0.00	
	31/03/2023	Revaluation	0.00	0.00	(302.40)	0.00	3,601.80	0.00	0.00	0.00	
	30/04/2023	Revaluation	0.00	0.00	286.20	0.00	3,888.00	0.00	0.00	0.00	
	31/05/2023	Revaluation	0.00	0.00	(621.00)	0.00	3,267.00	0.00	0.00	0.00	
	30/06/2023	Revaluation	0.00	0.00	405.00	0.00	3,672.00	0.00	0.00	0.00	
	30/06/2023	Revaluation	0.00	0.00	(48.60)	0.00	3,623.40	0.00	0.00	0.00	
	30/06/2023		540.00	0.00	1,009.80	0.00	3,623.40	0.00	0.00	0.00	
otal Market	Movement				18,759.52					0.00	18,75

Watkins Superannuation Fund Realised Capital Gains Report

For The Period 01 July 2022 - 30 June 2023

Investment		Accou	nting Treatme	nt					Tax Treatme	ent		
Purchase Contract Date	Disposal Contract Date	Units	Cost	Proceeds	Accounting Profit/(Loss)	Adjusted Cost Base	Reduced Cost Base	Indexed Cost Base	Indexed Gains	Discounted Gains (Gross)	Other Gains	Capital Loss
Units in Liste	d Unit Trusts (Au	stralian)										
GMG.AX -	Goodman Group											
		0.00	0.00	0.00	0.00	0.00	0.00	0.00	0.00	33.24	0.00	0.00
		0.00	0.00	0.00	0.00	0.00	0.00	0.00	0.00	33.24	0.00	0.00
		0.00	0.00	0.00	0.00	0.00	0.00	0.00	0.00	33.24	0.00	0.00
		0.00	0.00	0.00	0.00	0.00	0.00	0.00	0.00	33.24	0.00	0.00

Watkins Superannuation Fund Capital Gains Reconciliation Report

For The Period 01 July 2022 - 30 June 2023

	Total	Discounted	Indexed	Other	Notional
Losses available to offset					
Carried forward from prior losses Carried forward from prior losses - Collectables Current year capital losses Current year capital losses - Collectables Total Losses Available Total Losses Available - Collectables	3,505.59 0.00 0.00 0.00 3,505.59 0.00				
Capital Gains					
Capital gains from disposal of assets Capital gains from disposal of assets - Collectables Capital gains from trust distributions	0.00 0.00 33.24	0.00 0.00 33.24	0.00 0.00 0.00	0.00 0.00 0.00	0.00 0.00 0.00
Capital Gains Before Losses applied	33.24	33.24	0.00	0.00	0.00
Losses and discount applied					
Losses applied Losses applied - Collectables Capital gains after losses applied Capital gains after losses applied - Collectables	33.24 0.00 0.00 0.00	33.24 0.00 0.00 0.00	0.00 0.00 0.00 0.00	0.00 0.00 0.00 0.00	0.00 0.00 0.00 0.00
CGT Discount applied CGT Discount applied - Collectables	0.00 0.00				

Watkins Superannuation Fund Capital Gains Reconciliation Report

For The Period 01 July 2022 - 30 June 2023

	Total	Discounted	Indexed	Other	Notional
Net Capital Gain					
Net capital gain	0.00				
Net capital gain - Collectables	0.00				
Total Net Capital Gain (11A)	0.00				
Net Capital Losses Carried Forward to later income					
Net Capital Losses Carried Forward to later income years	3,472.35				
Net Capital Losses Carried Forward to later income years - Collectables	0.00				
Total Net Capital Losses Carried Forward to later income years (14V)	3,472.35				

<u>Note</u>

Refer to Realised Gains Report for details of Disposals at a Security level

Refer to Distribution Reconciliation Report for Trust Distribution details at a Security level

25000 - Interest Received

2023 Financial Year

Preparer Kelly Fu	Reviewer Kelly Fu	Status N/A - Not Applicable					
Account Code	Description	CY Balance	LY Balance	Change			
MBL963126677	Macquarie Cash Management ***6677	(\$1,407.94)	(\$69.33)	1930.78%			
	TOTAL	CY Balance	LY Balance				
		(\$1,407.94)	(\$69.33)				

Supporting Documents

• Interest Reconciliation Report Report

Standard Checklist

CAttach Interest Reconciliation Report

Ensure all interest has been recorded from Bank Statements

C Review Statements to ensure all TFN withheld has been input

Watkins Superannuation Fund Interest Reconciliation Report

For The Period 01 July 2022 - 30 June 2023

Date	Payment Amount	Gross Interest	TFN Withheld	Foreign Income	Foreign Credits	
Bank Accounts						
MBL963126677 Macquarie Cash Management ***6677						
29/07/2022	22.71	22.71				
31/08/2022	50.02	50.02				
01/09/2022	24.60	24.60				
30/09/2022	66.08	66.08				
31/10/2022	90.59	90.59				
30/11/2022	104.70	104.70				
30/12/2022	110.27	110.27				
31/01/2023	134.18	134.18				
28/02/2023	126.16	126.16				
31/03/2023	152.47	152.47				
28/04/2023	147.84	147.84				
31/05/2023	186.14	186.14				
30/06/2023	192.18	192.18				
	1,407.94	1,407.94				
	1,407.94	1,407.94				

Watkins Superannuation Fund Interest Reconciliation Report

For The Period 01 July 2022 - 30 June 2023

Date	Payment	Gross	TFN	Foreign	Foreign
	Amount	Interest	Withheld	Income	Credits
TOTAL	1,407.94	1,407.94			

Tax Return Reconciliation

	Totals	Tax Return Label
Gross Interest	1,407.94	11C

25100 - Interest Received ATO General Interest Charge

2023 Financial Year

Preparer Kelly Fu	Reviewer Kelly Fu	Status N/A - Not Applicable		
Account Code	Description	CY Balance	LY Balance	Change
25100	Interest Received ATO General Interest Charge		(\$1.10)	100%
	TOTAL	CY Balance	LY Balance	
			(\$1.10)	

Supporting Documents

No supporting documents

Standard Checklist

Attach all supporting Documentation

 \Box Has the Fund received any non-arm's length income? If so, it may be taxed at 47%

26500 - Other Investment Income

2023 Financial Year

Preparer Kelly Fu	Reviewer Kelly Fu	Status N/A - Not Applicable		
Account Code	Description	CY Balance	LY Balance	Change
APA.AX	Apa Group		(\$3.85)	100%
	TOTAL	CY Balance	LY Balance	
			(\$3.85)	

Supporting Documents

No supporting documents

Standard Checklist

Attach all source documentation

28000 - Property Income

2023 Financial Year

Preparer Kelly Fu	Reviewer Kelly Fu	Status	Completed	
Account Code	Description	CY Balance	LY Balance	Change
WATKINS11	67 Randell Street, Mannum SA 5238	(\$16,811.97)	(\$16,577.60)	1.41%
	TOTAL	CY Balance	LY Balance	
		(\$16,811.97)	(\$16,577.60)	

Supporting Documents

- General Ledger Report
- ° 28000 Rent invoices 2023.pdf

Standard Checklist

Attach all source documentation e.g. Rental Statements, Lease Statements

Attach Rental Property Statement Report

Watkins Superannuation Fund General Ledger

Transaction Date	Description	Units	Debit	Credit	Balance \$
Property Incom	<u>e (28000)</u>				
67 Randell St	reet, Mannum SA 5238 (WATKINS11)				
08/08/2022	CBA CE Property Group 50			1,375.00	1,375.00 CR
08/09/2022	CBA CE Property Group 50			1,375.00	2,750.00 CR
19/10/2022	CBA CE Property Group 50			1,915.48	4,665.48 CR
14/11/2022	CBA 203 CE Property 50			1,375.00	6,040.48 CR
07/12/2022	CBA CE Property Group 50			1,375.00	7,415.48 CR
03/01/2023	CBA CE Property Group 50			1,533.23	8,948.71 CR
15/02/2023	CBA CE Property Group 50			1,375.00	10,323.71 CR
20/03/2023	CBA CE Property Group 50			3,349.34	13,673.05 CR
10/05/2023	CBA CE Property Group 50			1,375.00	15,048.05 CR
14/06/2023	CBA CE Property Group 50			1,763.92	16,811.97 CR
	-			16,811.97	16,811.97 CR

Total Debits:	0.00
Total Credits:	16,811.97

as Trustee for Watkins Superannuation Bare Trust

PO Box 490 Birdwood SA 5234 Phone 0421 695 044 DATE: 23-Jun-23 INVOICE # 211 FOR: Rental Agreement

INVOICE

Bill To: Country Estates Realty Pty Ltd PO Box 431 Birdwood SA 5234 Phone 08 8568 5105 Fax 08 8568 5400

DESCRIPTION		AMOUNT
Amount Carried Forward	\$	Ē
Tenancy - 67 Randell Street Mannum SA 5238 - Period 28/6/2023 -28/7/23		
Monthly Rent	\$	1,375.00
SA Water	ļ	166.92
Council Rates	\$	222.00
TOTAL		1,763.92
BALANCE OUTSTANDIN	G\$	1,763.92

as Trustee for Watkins Superannuation Bare Trust

PO Box 490 Birdwood SA 5234 Phone 0421 695 044 DATE: 23-May-23 INVOICE # 210 FOR: Rental Agreement

INVOICE

Bill To: Country Estates Realty Pty Ltd PO Box 431 Birdwood SA 5234 Phone 08 8568 5105 Fax 08 8568 5400

DESCRIPTION		AMOUNT
Amount Carried Forward	\$	•
Tenancy - 67 Randell Street Mannum SA 5238 - Period 28/5/2023 -28/6/23 Monthly Rent	\$	1,375.00
TOTAL		1,375.00
BALANCE OUTSTANDING	G \$	1,375.0

as Trustee for Watkins Superannuation Bare Trust

PO Box 490 Birdwood SA 5234 Phone 0421 695 044 DATE: 23-Apr-23 INVOICE # 209 FOR: Rental Agreement

INVOICE

Bill To: Country Estates Realty Pty Ltd PO Box 431 Birdwood SA 5234 Phone 08 8568 5105 Fax 08 8568 5400

DESCRIPTION	AMOUNT
Amount Carried Forward	\$
Tenancy - 67 Randell Street Mannum SA 5238 - Period 28/4/2023 -28/5/23 Monthly Rent	\$ 1,375.00
FOTAL	1,375.0
BALANCE OUTSTANDING	\$ 1,375.0

as Trustee for Watkins Superannuation Bare Trust

PO Box 490 Birdwood SA 5234 Phone 0421 695 044 DATE: 23-Mar-23 INVOICE # 208 FOR: Rental Agreement

INVOICE

Bill To: Country Estates Realty Pty Ltd PO Box 431 Birdwood SA 5234 Phone 08 8568 5105 Fax 08 8568 5400

DESCRIPTION		AMOUNT
Amount Carried Forward	\$	
Tenancy - 67 Randell Street Mannum SA 5238 - Period 28/3/2023 -28/4/23		
Monthly Rent	\$	1,375.00
Council Rates		444.00
SA Water	\$	155.34
	-	
TOTAL	_	1,974.34
BALANCE OUTSTANDING	\$	1,974.34

as Trustee for Watkins Superannuation Bare Trust

PO Box 490 Birdwood SA 5234 Phone 0421 695 044 DATE: 23-Feb-23 INVOICE # 207 FOR: Rental Agreement

INVOICE

Bill To: Country Estates Realty Pty Ltd PO Box 431 Birdwood SA 5234 Phone 08 8568 5105 Fax 08 8568 5400

DESCRIPTION		MOUNT
Amount Carried Forward	\$: .
Tenancy - 67 Randell Street Mannum SA 5238 - Period 28/2/2023 -28/3/23 Monthly Rent	\$	1,375.00
TOTAL		1,375.0
BALANCE OUTSTAN	DING \$	1,375.0

as Trustee for Watkins Superannuation Bare Trust

PO Box 490 Birdwood SA 5234 Phone 0421 695 044 DATE: 23-Jan-23 INVOICE # 206 FOR: Rental Agreement

INVOICE

Bill To: Country Estates Realty Pty Ltd PO Box 431 Birdwood SA 5234 Phone 08 8568 5105 Fax 08 8568 5400

DESCRIPTION		AMOUNT
Amount Carried Forward	\$	•
Tenancy - 67 Randell Street Mannum SA 5238 - Period 28/1/2023 -28/2/23 Monthly Rent	\$	1,375.00
TOTAL		1,375.00
BALANCE OUTSTANDING	G \$	1,375.0

as Trustee for Watkins Superannuation Bare Trust

PO Box 490 Birdwood SA 5234 Phone 0421 695 044 DATE: 23-Dec-22 INVOICE # 205 FOR: Rental Agreement

INVOICE

Bill To: Country Estates Realty Pty Ltd PO Box 431 Birdwood SA 5234 Phone 08 8568 5105 Fax 08 8568 5400

DESCRIPTION	AMOUNT
Amount Carried Forward	\$
Tenancy - 67 Randell Street Mannum SA 5238 - Period 28/12/2022 -28/1/23 Monthly Rent	\$ 1,375.00
SA Water	\$ 158.23
TOTAL	1,533.23
BALANCE OUTSTANDING	\$ 1,533.23

as Trustee for Watkins Superannuation Bare Trust

PO Box 490 Birdwood SA 5234 Phone 0421 695 044 DATE: 23-Nov-22 INVOICE # 204 FOR: Rental Agreement

INVOICE

Bill To: Country Estates Realty Pty Ltd PO Box 431 Birdwood SA 5234 Phone 08 8568 5105 Fax 08 8568 5400

DESCRIPTION	A	MOUNT
Amount Carried Forward	\$	
Tenancy - 67 Randell Street Mannum SA 5238 - Period 28/11/2022 -28/12/22 Monthly Rent	\$	1,375.00
TOTAL		1,375.0
BALANCE OUTSTANDING	\$	1,375.0



as Trustee for Watkins Superannuation Bare Trust

PO Box 490	DATE:	23-Oct-22
Birdwood SA 5234	INVOICE #	203
Phone 0421 695 044	FOR:	Rental Agreement

Bill To: Country Estates Realty Pty Ltd PO Box 431 Birdwood SA 5234 Phone 08 8568 5105 Fax 08 8568 5400

DESCRIPTION		AMOUNT
Amount Carried Forward	\$	-
Tenancy - 67 Randell Street Mannum SA 5238 - Period 28/10/2022 -28/11/22		
Monthly Rent	\$	1,375.00
TOTAL	_	1,375.0
BALANCE OUTSTANDIN	G\$	1,375.0

as Trustee for Watkins Superannuation Bare Trust

PO Box 490 Birdwood SA 5234 Phone 0421 695 044 DATE: 23-Sep-22 INVOICE # 202 FOR: Rental Agreement

INVOICE

Bill To: Country Estates Realty Pty Ltd PO Box 431 Birdwood SA 5234 Phone 08 8568 5105 Fax 08 8568 5400

DESCRIPTION	AMOUNT
Amount Carried Forward	\$ -
Tenancy - 67 Randell Street Mannum SA 5238 - Period 28/9/22 -28/10/22	
Monthly Rent	\$ 1,375.00
SA Water	169.43
Council Rates	\$ 222.05
ESL	\$ 149.00
TOTAL	 1,915.48
BALANCE OUTSTANDING	\$ 1,915.48

as Trustee for Watkins Superannuation Bare Trust

PO Box 490 Birdwood SA 5234 Phone 0421 695 044 DATE: 23-Aug-22 INVOICE # 201 FOR: Rental Agreement

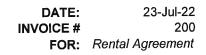
INVOICE

Bill To: Country Estates Realty Pty Ltd PO Box 431 Birdwood SA 5234 Phone 08 8568 5105 Fax 08 8568 5400

DESCRIPTION	A	MOUNT
Amount Carried Forward	\$	-
Tenancy - 67 Randell Street Mannum SA 5238 - Period 28/8/22 -28/9/22 Monthly Rent	\$	1,375.00
TOTAL		1,375.00
	\$	1,375.00

as Trustee for Watkins Superannuation Bare Trust

PO Box 490 Birdwood SA 5234 Phone 0421 695 044



INVOICE

Bill To: Country Estates Realty Pty Ltd PO Box 431 Birdwood SA 5234 Phone 08 8568 5105 Fax 08 8568 5400

DESCRIPTION	A	MOUNT
Amount Carried Forward	\$	
Tenancy - 67 Randell Street Mannum SA 5238 - Period 28/7/22 -28/8/22		
Monthly Rent	\$	1,375.00
TOTAL		1,375.0
8.8		
BALANCE OUTSTANDI	NG \$	1,375.0

30100 - Accountancy Fees

2023 Financial Year

Preparer Kelly Fu	Reviewer Kelly Fu	Status Completed		
Account Code	Description	CY Balance	LY Balance	Change
30100	Accountancy Fees	\$3,520.00	\$3,850.00	(8.57)%
	TOTAL	CY Balance	LY Balance	
		\$3,520.00	\$3,850.00	

Supporting Documents

- General Ledger Report
- ° 30100 Accounting fee paid 2023.pdf

Standard Checklist

Attach all source documentation

Ensure all Transactions have been entered

Watkins Superannuation Fund General Ledger

As at 30 June 2023

Transaction Date	Description	Units	Debit	Credit	Balance \$
Accountancy F	<u>ees (30100)</u>				
Accountancy	Fees (30100)				
16/12/2022	TRANSACT FUNDS TFR TO PDK FINANCIAL SYNE TD		3,520.00		3,520.00 DR
			3,520.00		3,520.00 DR

Total Debits: 3,520.00

Total Credits: 0.00



PH: (08) 8271 9555 FAX: (08) 8271 9522 reception@pdkfinancial.com.au ABN 15 600 661 381

Invoice Date 08 December 2022

Invoice No. 43872

Client Code WATKINSSF

Watkins Superannuation Fund 35 Pontt Road CROMER SA 5235

To our Professional Fees and Charges in attending to the following :-

Preparation of Financial Statements and Statutory Minutes for the Watkins Superannuation Fund for the year ended 30 June 2022.

Preparation and lodgement of Fund Income Tax Return for the Watkins Superannuation Fund for the year ended 30 June 2022 including schedules as required.

Resolving all queries as required.

All matters generally.

Preparation and lodgement of Australian Securities and Investments Commission Annual Company Statement for Watkins Superannuation Fund Pty Ltd.

Preparation and Lodgement of Solvency Resolution.

Attendance to Lodgement, Signatures, Photocopying etc.

Preparation and lodgement of Australian Securities and Investments Commission Annual Company Statement for Watkins Superannuation Bare Custodian Pty Ltd.

Preparation and Lodgement of Solvency Resolution.

Attendance to Lodgement, Signatures, Photocopying etc.

Our Fee Total	3,200.00
Plus: GST	320.00
TOTAL FEE	\$3,520.00

	Remittance Advice - Please return with your payment Payment required within Fourteen (14) Days from date of Invoice Invoice Due Date - 22 December 2022
Please forward cheques to:	Credit Card: Mastercard/Visa (Please circle)
PDK Financial Synergy P/L PO Box 3685 ADELAIDE SA 5000	Card No:
For Direct Deposit: BSB: 035-000	Name on Card:
Account No: 683075	Signature:
	Invoice No: 43872 Amount Due: \$3,520.00 Amount Paid: \$ Liability limited by a scheme approved under Professional Standards Legislation

30400 - ATO Supervisory Levy

2023 Financial Year

Preparer Kelly Fu	Reviewer Kelly Fu	Status Completed		
Account Code	Description	CY Balance	LY Balance	Change
30400	ATO Supervisory Levy	\$259.00	\$259.00	0%
	TOTAL	CY Balance	LY Balance	
		\$259.00	\$259.00	

Supporting Documents

• General Ledger Report

Standard Checklist

- Attach all source documentation
- Sensure all Transactions have been entered

Watkins Superannuation Fund General Ledger

Transaction Date	Description	Units	Debit	Credit	Balance \$
ATO Superviso	<u>vry Levy (30400)</u>				
ATO Supervi	sory Levy (30400)				
06/01/2023	ATO ATO005000017451464 50		259.00		259.00 DR
			259.00		259.00 DR

Total Debits:	259.00	
Total Credits:	0.00	

30700 - Auditor's Remuneration

2023 Financial Year

Preparer Kelly Fu	Reviewer Kelly Fu	Status Completed		
Account Code	Description	CY Balance	LY Balance	Change
30700	Auditor's Remuneration	\$990.00	\$990.00	0%
	TOTAL	CY Balance	LY Balance	
		\$990.00	\$990.00	

Supporting Documents

- General Ledger Report
- ° 30700 Auditing fee paid 2023.pdf

Standard Checklist

Attach all source documentation

Ensure all Transactions have been entered

As at 30 June 2023

Transaction Date	Description	Units	Debit	Credit	Balance \$
Auditor's Remu	neration (30700)				
Auditor's Rem	nuneration (30700)				
16/12/2022	TRANSACT FUNDS TFR TO PDK FINANCIAL SYNE TD		990.00		990.00 DR
			990.00		990.00 DR

Total Debits: 990.00

Total Credits: 0.00



PH: (08) 8271 9555 FAX: (08) 8271 9522 reception@pdkfinancial.com.au ABN 15 600 661 381

Invoice Date 08 December 2022

Invoice No. 43871

Client Code WATKINSSF

Watkins Superannuation Fund 35 Pontt Road CROMER SA 5235

To our Professional Fees and Charges in attending to the following :-

Annual audit of the records, financial statements and tax return of the Watkins Superannuation Fund for the year ended 30 June 2022 as required under SIS Regulations.

Preparation of Audit Report.

Review of statutory minute book documentation for history of fund per requirements under SIS Legislation.

Audit of Non Standard Assets.

Our Fee Total	900.00
Plus: GST	90.00
TOTAL FEE	\$ 990.00

	Remittance Advice - Please return with your payment
	Payment required within Fourteen (14) Days from date of Invoice
	Invoice Due Date - 22 December 2022
Please forward cheques to:	Credit Card: Mastercard/Visa (Please circle)
PDK Financial Synergy P/L PO Box 3685 ADELAIDE SA 5000	Card No:
For Direct Deposit: BSB: 035-000	Name on Card:
Account No: 683075	Signature:

30800 - ASIC Fees

2023 Financial Year

Preparer Kelly Fu	Reviewer Kelly Fu	Status	s Completed	
Account Code	Description	CY Balance	LY Balance	Change
30800	ASIC Fees	\$349.00	\$332.00	5.12%
	TOTAL	CY Balance	LY Balance	
		\$349.00	\$332.00	

Supporting Documents

- General Ledger Report
- ° 30800 ASIC fees and late fees 2023.pdf

Standard Checklist

Attach all source documentation

Ensure all Transactions have been entered

As at 30 June 2023

Transaction Date	Description		Units	Debit	Credit	Balance \$
ASIC Fees (308	<u>800)</u>					
ASIC Fees (3	<u>30800)</u>					
30/09/2022	BPAY TO ASIC BP			59.00		59.00 DR
12/10/2022	BPAY TO ASIC BP			290.00		349.00 DR
		-		349.00		349.00 DR
		-				

Total Debits:	349.00
Total Cradita	0.00

Total Credits: 0.00

page 1 of 2

Inquiries

1300 300 630

www.asic.gov.au/invoices

ASIC

Australian Securities & Investments Commission

ABN 86 768 265 615

WATKINS SUPERANNUATION FUND PTY LTD PDK FINANCIAL SYNERGY PTY LTD PO BOX 3685 ADELAIDE SA 5000

INVOICE STATEMENT Issue date 19 Sep 22 WATKINS SUPERANNUATION FUND PTY LTD

ACN 600 709 644 Account No. 22 600709644

Summary

TOTAL DUE	\$146.00
Payments & credits	\$0.00
New items	\$87.00
Opening Balance	\$59.00

- · Amounts are not subject to GST. (Treasurer's determination - exempt taxes, fees and charges).
- Payment of your annual review fee will maintain your registration as an Australian company.

Transaction details are listed on the back of this page

Please pay

Immediately

\$146.00

If you have already paid please ignore this invoice statement.

- Late fees will apply if you do NOT
 - tell us about a change during the period that the law allows
 - bring your company or scheme details up to date within 28 days of the date of issue of the annual statement, or
 - pay your review fee within 2 months of the annual review date.
- Information on late fee amounts can be found on the ASIC website.



ASIC Australian Securities & Investments Commission

PAYMENT SLIP WATKINS SUPERANNUATION FUND PTY LTD

ACN 600 709 644

Account No: 22 600709644



22 600709644

TOTAL DUE Immediately

\$146.00 \$146.00

Payment options are listed on the back of this payment slip

Biller Code: 17301 Ref: 2296007096441



*814 129 0002296007096441 06

page 1 of 2



Australian Securities & Investments Commission

Inquiries www.asic.gov.au/invoices 1300 300 630

ABN 86 768 265 615

ASIC

WATKINS SUPERANNUATION BARE CUSTODIAN PT PDK FINANCIAL SYNERGY PTY LTD PO BOX 3685 ADELAIDE SA 5000

INVOICE STATEMENT

Issue date 10 Oct 22 WATKINS SUPERANNUATION BARE CUSTODIAN PTY LTD

ACN 601 123 951

Account No. 22 601123951

Summary

TOTAL DUE	\$377.00
Payments & credits	\$0.00
New items	\$87.00
Opening Balance	\$290.00

- Amounts are not subject to GST. (Treasurer's determination exempt taxes, fees and charges).
- Payment of your annual review fee will maintain your registration as an Australian company.

Transaction details are listed on the back of this page

Please pay

Immediately

TOTAL DUE

\$377.00

\$377.00

If you have already paid please ignore this invoice statement.

- Late fees will apply if you do NOT
 - tell us about a change during the period that the law allows
 - bring your company or scheme details up to date within 28 days of the date of issue of the annual statement, or
 - pay your review fee within 2 months of the annual review date.
- Information on late fee amounts can be found on the ASIC website.



ASIC

Australian Securities & Investments Commission

PAYMENT SLIP

WATKINS SUPERANNUATION BARE CUSTODIAN PTY LTD

ACN 601 123 951

Account No: 22 601123951



22 601123951

Immediately \$377.00

Payment options are listed on the back of this payment slip





*814 129 0002296011239516 55

Transaction details:

page 2 of 2

1

	Transactions for this period	ASIC reference	\$ Amount
2022-10-10	Late Payment Fee 1	4X0793861480B A	\$87.00
			<i>x</i>
	Outstanding transactions		
2022-08-07	Annual Review - Pty Co	4X0793861480B A	\$290.00
2022-10-10	Late Payment Fee 1	4X0793861480B A	\$87.00

PAYMENT OPTIONS



Billpay Code: 8929 Ref: 2296 0112 3951 655

Australia Post

Present this payment slip. Pay by cash, cheque or EFTPOS $\ensuremath{\textbf{Phone}}$ '

Call 13 18 16 to pay by Mastercard or Visa

On-line

Go to postbillpay.com.au to pay by Mastercard or Visa

Mail

Mail this payment slip and cheque (do not staple) to ASIC, Locked Bag 5000, Gippsland Mail Centre VIC 3841



Telephone & Internet Banking – BPAY* Contact your bank or financial institution to make this payment from your cheque, savings, debit, credit card or transaction account. More info: www.bpay.com.au

38200 - Fines

2023 Financial Year

Preparer Kelly Fu	Reviewer Kelly Fu	Status	Completed	
Account Code	Description	CY Balance	LY Balance	Change
38200	Fines	\$174.00		100%
	TOTAL	CY Balance	LY Balance	-
		\$174.00		-

Supporting Documents

- General Ledger Report
- ° 30800 ASIC fees and late fees 2023.pdf

Standard Checklist

Attach all source documentation

Ensure all Transactions have been entered

As at 30 June 2023

Transaction Date	Description	Units D	ebit Credit	Balance \$
<u>Fines (38200)</u>				
<u>Fines (38200)</u>	1			
30/09/2022	BPAY TO ASIC BP	8	7.00	87.00 DR
12/10/2022	BPAY TO ASIC BP	8	7.00	174.00 DR
		174	4.00	174.00 DR

Total Debits:	174.00
Total Cradita	0.00

Total Credits: 0.00

page 1 of 2

Inquiries

1300 300 630

www.asic.gov.au/invoices

ASIC

Australian Securities & Investments Commission

ABN 86 768 265 615

WATKINS SUPERANNUATION FUND PTY LTD PDK FINANCIAL SYNERGY PTY LTD PO BOX 3685 ADELAIDE SA 5000

INVOICE STATEMENT Issue date 19 Sep 22 WATKINS SUPERANNUATION FUND PTY LTD

ACN 600 709 644 Account No. 22 600709644

Summary

TOTAL DUE	\$146.00
Payments & credits	\$0.00
New items	\$87.00
Opening Balance	\$59.00

- · Amounts are not subject to GST. (Treasurer's determination - exempt taxes, fees and charges).
- Payment of your annual review fee will maintain your registration as an Australian company.

Transaction details are listed on the back of this page

Please pay

Immediately

\$146.00

If you have already paid please ignore this invoice statement.

- Late fees will apply if you do NOT
 - tell us about a change during the period that the law allows
 - bring your company or scheme details up to date within 28 days of the date of issue of the annual statement, or
 - pay your review fee within 2 months of the annual review date.
- Information on late fee amounts can be found on the ASIC website.



ASIC Australian Securities & Investments Commission

PAYMENT SLIP WATKINS SUPERANNUATION FUND PTY LTD

ACN 600 709 644

Account No: 22 600709644



22 600709644

TOTAL DUE Immediately

\$146.00 \$146.00

Payment options are listed on the back of this payment slip

Biller Code: 17301 Ref: 2296007096441



*814 129 0002296007096441 06

page 1 of 2



Australian Securities & Investments Commission

Inquiries www.asic.gov.au/invoices 1300 300 630

ABN 86 768 265 615

ASIC

WATKINS SUPERANNUATION BARE CUSTODIAN PT PDK FINANCIAL SYNERGY PTY LTD PO BOX 3685 ADELAIDE SA 5000

INVOICE STATEMENT

Issue date 10 Oct 22 WATKINS SUPERANNUATION BARE CUSTODIAN PTY LTD

ACN 601 123 951

Account No. 22 601123951

Summary

TOTAL DUE	\$377.00
Payments & credits	\$0.00
New items	\$87.00
Opening Balance	\$290.00

- Amounts are not subject to GST. (Treasurer's determination exempt taxes, fees and charges).
- Payment of your annual review fee will maintain your registration as an Australian company.

Transaction details are listed on the back of this page

Please pay

Immediately

TOTAL DUE

\$377.00

\$377.00

If you have already paid please ignore this invoice statement.

- Late fees will apply if you do NOT
 - tell us about a change during the period that the law allows
 - bring your company or scheme details up to date within 28 days of the date of issue of the annual statement, or
 - pay your review fee within 2 months of the annual review date.
- Information on late fee amounts can be found on the ASIC website.



ASIC

Australian Securities & Investments Commission

PAYMENT SLIP

WATKINS SUPERANNUATION BARE CUSTODIAN PTY LTD

ACN 601 123 951

Account No: 22 601123951



22 601123951

Immediately \$377.00

Payment options are listed on the back of this payment slip





*814 129 0002296011239516 55

Transaction details:

page 2 of 2

1

	Transactions for this period	ASIC reference	\$ Amount
2022-10-10	Late Payment Fee 1	4X0793861480B A	\$87.00
			<i>x</i>
	Outstanding transactions		
2022-08-07	Annual Review - Pty Co	4X0793861480B A	\$290.00
2022-10-10	Late Payment Fee 1	4X0793861480B A	\$87.00

PAYMENT OPTIONS



Billpay Code: 8929 Ref: 2296 0112 3951 655

Australia Post

Present this payment slip. Pay by cash, cheque or EFTPOS $\ensuremath{\textbf{Phone}}$ '

Call 13 18 16 to pay by Mastercard or Visa

On-line

Go to postbillpay.com.au to pay by Mastercard or Visa

Mail

Mail this payment slip and cheque (do not staple) to ASIC, Locked Bag 5000, Gippsland Mail Centre VIC 3841



Telephone & Internet Banking – BPAY* Contact your bank or financial institution to make this payment from your cheque, savings, debit, credit card or transaction account. More info: www.bpay.com.au

39000 - Life Insurance Premiums

2023 Financial Year

Preparer Kelly Fu	Reviewer Kelly Fu	Status	s Completed	
Account Code	Description	CY Balance	LY Balance	Change
WATDEA00001A	(Life Insurance Premiums) Watkins, Deann Elizabeth - Accumulation (Accumulation)	\$1,953.16	\$1,543.96	26.5%
WATMAR00001A	(Life Insurance Premiums) Watkins, Mark Jason - Accumulation (Accumulation)	\$5,350.57	\$4,406.46	21.43%
	TOTAL	CY Balance	LY Balance	
		\$7,303.73	\$5,950.42	

Supporting Documents

- General Ledger Report
- ° 39000 Onepath insurance 2023 Mark.pdf
- ° 39000 TAL insurance 2023 Deann.pdf

Standard Checklist

- Attach life insurance policy annual renewal documentation form
- Confirm the ownership of the policy is the name of the superannuation fund

As at 30 June 2023

Transaction Date	Description	Units	Debit	Credit	Balance \$
Life Insurance F	Premiums (39000)				
(Life Insurance	Premiums) Watkins, Deann Elizabeth - Accumulatio	on (WATDEA00001A)			
01/12/2022	TAL Life Limited 1535124-C5361600 13		1,953.16		1,953.16 DR
			1,953.16		1,953.16 DR
(Life Insurance	e Premiums) Watkins, Mark Jason - Accumulation (W	/ATMAR00001A)			
05/12/2022	ZURICH AUST LTD E307512 35 13		5,350.57		5,350.57 DR
			5,350.57		5,350.57 DR

Total Debits:	7,303.73
Total Credite:	0.00

Total Credits: 0.00



22 November 2022 POLICY OWNER(S) ATF Watkins Super Fund POLICY NUMBER 77445181

It's time to review your life insurance.

Thank youfor continuing to trust us to protect what matters through your OneCare held through super policy.

As your life changes, so should your insurance. This Review Pack includes important information about any changes to your policy, cover and premium, and what you can do to make sure it suits your needs best.

WHAT'S CHANGED WITH YOUR PREMIUM

ւիկնիկ լինեկնում էլիկին

Atf Watkins Super Fund C/- The Trustees

⊢ 001052

35 Pontt Road CROMER SA 5235

. 000

You have cover which has **indexation** applied to the amount you're insured for. This acts as 'inflation protection' for your cover (see page 4).

Your cover is on a stepped premium, which means it's increased due to age. There may be other changes that apply as well (see page 3).

YOUR COVER SNAPSHOT

Here is a quick view of some of your cover. For a detailed look, please see the attached Policy Schedule.

A	Mark	Life Cover	\$868,219
S	you are now insured for	TPD Cover	\$868,219

What's included in this Review Pack

- A quick summary of your cover
- A detailed overview of your cover in the Policy Schedule
- Information about your premium and any changes to your premium, policy or cover
- Things you need to know when reviewing your cover
- How to make a claim.

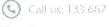
four annual premium is \$5,350.57

This includes an annual reduction of \$267.17

Payment method Annual Direct Debit

We will automatically deduct \$5,350.57 from your nominated account on 3 December 2022.

If you don't need to make changes, you don't need to do anything. Because you pay your premium annually, you are saving 6% compared with monthly payments.





Your Financial Adviser: Mr Richard Lovall Phone: 08 8110 6400



16 October 2022

► 000025
Private & Confidential
Watkins Super Fund
PO Box 431
BIRDWOOD SA 5234

Anniversary notice for Accelerated Protection Policy Number: 1535124

Dear Trustee,

We are writing to let you know that your **policy is approaching its anniversary.** In this letter, you'll find important information that explains any updates to your policy and premium changes. To assist with your understanding of some important Life Insurance terminology, we have included a more detailed explanation in the Glossary at the end of this letter.

The below table includes a summary of your cover, including your new Benefit Amounts and Premiums, applicable from **1 December 2022**.

Policy Summary

Life Insured: Deann Watkins

Your Plan	Premium Type	Inflation Protection	Benefit Amount	Premium (yearly)
Life Insurance Plan	Stepped	1	\$868,218	\$844.36
TPD Insurance (Attached)	Stepped	1	\$868,218	\$1,108.80

Your new total yearly premium is \$1,953.16*

Includes Policy Fee and Stamp Puty (if applicable)

Your next payment amount may differ from your new premium if you have a credit or outstanding amount due on your policy.

How is your premium calculated?

When you first purchased your policy, we used the information you provided, including your health, lifestyle and product choices, to set your initial premium. Each year we recalculate your premiums based on premium type (such as Stepped or Level) and whether Inflation Protection applies (which increases your Benefit Amount with inflation). This affects how your premium may rise. Finally, we look at any fees or discounts that may need to be applied.

More information about Stepped & Level premiums and Inflation Protection can be found in the Glossary at the end of this letter and the original Product Disclosure Statement (PDS) and Policy Document issued to you. You can also find details of your cover and your chosen options in the last Policy Schedule issued to you.

Changes to premiums

We have reviewed our premium rates and as a result, premiums for certain Plans will be increasing soon. Please note, if you hold Life Insurance, or Child Critical Illness and/or short-term Income Protection (1, 2 or 5 year Benefit Periods without the Accident Benefit Option), the premium rates for these Plans will not increase.

Due to factors that include, but are not limited to, rising business and future claim costs, we have adjusted the underlying premium rates which means premiums will increase. Increasing premium rates is important so we can continue to support our customers when they need us most at claim time.

41960 - Property Expenses - Council Rates

2023 Financial Year

Preparer Kelly Fu	Reviewer Kelly Fu	Status	s Completed	
Account Code	Description	CY Balance	LY Balance	Change
WATKINS11	67 Randell Street, Mannum SA 5238	\$1,037.05	\$962.25	7.77%
	TOTAL	CY Balance	LY Balance	
		\$1,037.05	\$962.25	

Supporting Documents

- General Ledger Report
- ° 41960 Council rates, ESL 2023.pdf

Standard Checklist

C Attach Agent statements (either monthly or annual)

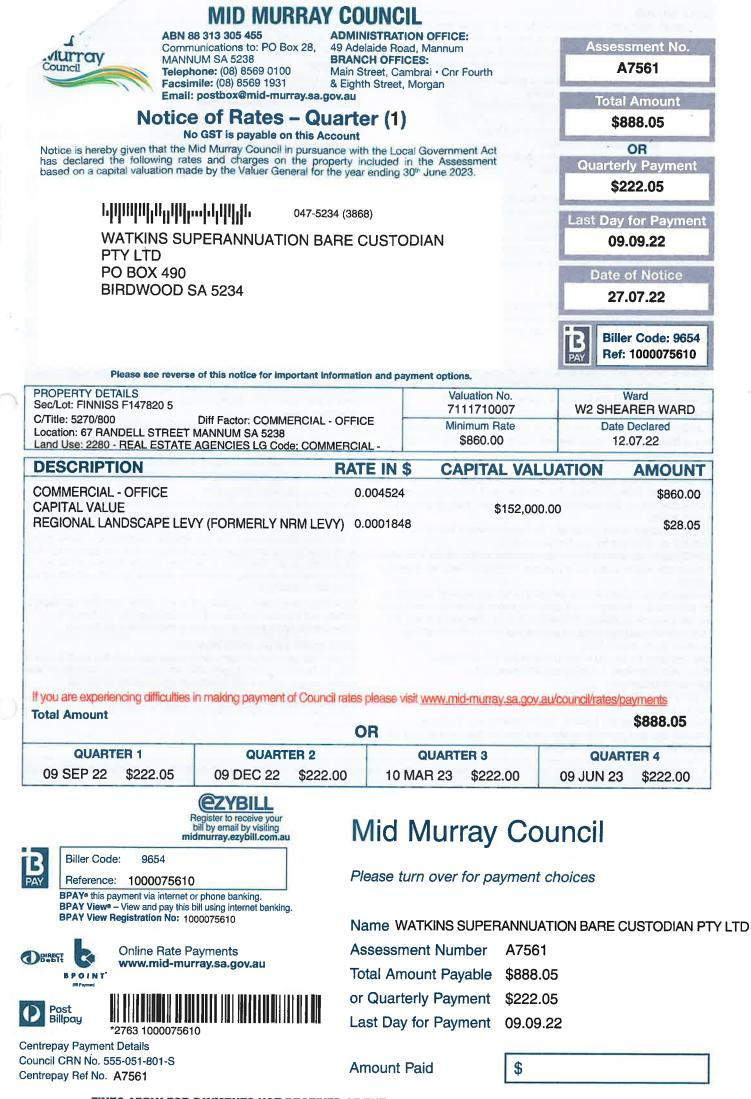
Attach any other statements, notices or invoices

As at 30 June 2023

Transaction Date	Description	Units	Debit	Credit	Balance \$
Property Expen	<u>ises - Council Rates (41960)</u>				
67 Randell St	<u>reet, Mannum SA 5238 (WATKINS11)</u>				
08/09/2022	BPAY TO REVSA - ESL BP		149.00		149.00 DR
08/09/2022	BPAY TO MID MURRAY COUNCIL BP		222.05		371.05 DR
15/03/2023	BPAY TO MID MURRAY COUNCIL BP		444.00		815.05 DR
05/06/2023	BPAY TO MID MURRAY COUNCIL BP		222.00		1,037.05 DR
			1,037.05		1,037.05 DR

Total Debits: 1,037.05

Total Credits: 0.00



FINES APPLY FOR PAYMENTS NOT RECEIVED AT THE COUNCIL BY THE LAST DAY FOR PAYMENT.



41980 - Property Expenses - Insurance Premium

2023 Financial Year

Preparer Kelly Fu	Reviewer Kelly Fu	Status	Completed	
Account Code	Description	CY Balance	LY Balance	Change
WATKINS11	67 Randell Street, Mannum SA 5238	\$936.64	\$865.35	8.24%
	TOTAL	CY Balance	LY Balance	
		\$936.64	\$865.35	

Supporting Documents

- General Ledger Report
- ° 41980 MIA 20231011 Invoice.pdf

Standard Checklist

C Attach Agent statements (either monthly or annual)

Attach any other statements, notices or invoices

As at 30 June 2023

Transaction Date	Description	Units	Debit	Credit	Balance \$
Property Expen	<u>ses - Insurance Premium (41980)</u>				
67 Randell St	reet, Mannum SA 5238 (WATKINS11)				
01/07/2022	QBE INSUR0442418 161U037063BPK 13		67.08		67.08 DR
02/08/2022	QBE INSUR0455296 161U037063BPK 13		67.08		134.16 DF
31/08/2022	QBE INSUR0467006 161U037063BPK 13		67.08		201.24 DF
03/10/2022	QBE INSUR0480014 161U037063BPK 13		140.52		341.76 DF
01/11/2022	QBE INSUR0492058 161U037063BPK 13		74.36		416.12 DR
01/12/2022	QBE INSUR0504715 161U037063BPK 13		74.36		490.48 DF
03/01/2023	QBE INSUR0516683 161U037063BPK 13		74.36		564.84 DR
31/01/2023	QBE INSUR0527989 161U037063BPK 13		74.36		639.20 DF
01/03/2023	QBE INSUR0540333 161U037063BPK 13		74.36		713.56 DF
31/03/2023	QBE INSUR0553108 161U037063BPK 13		74.36		787.92 DR
02/05/2023	QBE INSUR0564690 161U037063BPK 13		74.36		862.28 DF
31/05/2023	QBE INSUR0576268 161U037063BPK 13		74.36		936.64 DR
			936.64		936.64 DR

Total Debits:	936.64
Total Credits:	0.00



General & Life Insurance Brokers

You have elected to pay this invoice by Monthly Instalments which will be deducted from your nominated financial institution account. Please ensure funds are available as unpaid instalments may result in cancellation of your cover.

> Mark & Deann Watkins PO Box 431 **BIRDWOOD SA 5234**

P 08 8532 3200 127 Swanport Road MURRAY BRIDGE SA 5253 F 08 8531 1511 ABN 99 105 567 995 AFSL 247118 www.murdochinsurance.com.au enquiries@murdochinsurance.com.au



THE STRENGTH YOU NEED

Page 1 of 6

TAX INVOICE

This document is a tax invoice for GST

Invoice Date: 18/08/2022 Invoice No: 199023 Our Reference:

WATKINSD

Class of Policy	r: BUSINESS INSURANCE TRC) (RENEWAL
Insurer:	QBE Insurance (Australia) Limited		Policy No: 161U037063BPK
The Insured:	Level 9 400 King William Street Adelaide 5000 ABN: 78 003 191 035 WATKINS SUPERANNUATION FUND		Period of Cover: From 30/09/2022 to 30/09/2023 at 4:00

Details: See attached schedule for a description of the risk(s) insured

> PAID VIA MONTHLY INSTALMENTS Renewal 22/23

Your Premium:					
Premium	UW Levy	Fire Levy	GST	Stamp Duty	Broker Fee
\$730.95	\$0.00	\$0.00	\$79.10	\$88.43	\$60.00
			TOTAL		\$958.48



4:00 pm

PLEASE READ IMPORTANT NOTICE OVERLEAF

NON-DISCLOSURE

If you fail to comply with your duty of disclosure, the Insurer may be entitled to reduce the liability under the Contract in respect of a claim or may cancel the Contract. If your non-disclosure is fraudulent, the Insurer may also have the option of avoiding the Contract from its beginning.

Clients who are not fully satisfied with our services should contact our customer relations/complaints officer.

Murdoch Insurance Brokers Pty Ltd

also subscribe to Australian Financial Complaints Authority (AFCA), a free customer service and the General Insurance Brokers Code of Practice. Further information is available from this office, or contact AFCA on 1800 931 678

Our Reference: WATKINSD 199023 Invoice No:

You have chosen to pay this invoice by Monthly Instalments which will be deducted from your nominated account.

YOUR DUTY OF DISCLOSURE

Before you enter into a Contract of general insurance with an Insurer, you have a duty under the Insurance Contracts Act 1984 to disclose to the Insurer every matter that you know, or could reasonably expect to know,

is relevant to the Insurer's decision whether to accept the risk of Insurance and if so, on what terms. You have the same duty to disclose those matters to the Insurer before you renew, extend, vary or reinstate a Contract of general insurance. Your duty however does not require disclosure of matter.

- that diminishes the risk to be undertaken by the Insurer
- that is common knowledge
- that your Insurer knows or, in the ordinary course of business, ought to know
- as to which the compliance with your duty is waived by the Insurer.

Class of Policy:	BUSINESS INSURANCE TRC
The Insured:	WATKINS SUPERANNUATION FUND

 Policy No:
 161U037063BPK

 Invoice No:
 199023

 Our Ref:
 WATKINSD

QBE Australia ABN 78 003 191 035 AFS Licence No. 239545 of Level 18, 388 George Street, Sydney _____ OFFICE PACKAGE _____ _____ POLICY NUMBER: 161U037063BPK PERIOD OF COVER: 30/09/2022 TO 30/09/2023 INSURED: WATKINS SUPERANNUATION FUND INSURED ABN: _____ SITUATION 1 DETAILS _____ BUSINESS: REAL ESTATE AGENCY SERVICE SITUATION: 67 RANDELL ST MANNUM 5238 SA _____ PROPERTY SECTION - Fire and other insured events Construction: Brick Walls, Concrete Flrs Year Built: 1960 SUM INSURED EXCESS ±مریادی \$ 250 Building \$ 225000 \$ Contents \$ Not Insured Nil Sprinklers Installed ? Ν Earthquake excess as per the policy wording -----______ NOT INSURED Business Interruption Section Schedule of Interested Parties No 1 - Name : BANK SA Address: . 5253 _____ _____ Clauses Applicable: SFT POLICY WORDING QM485 APPLICABLE POLICY WORDING When BUSINESS PACK INSURANCE is shown on the Policy Schedule Commercial/Retail/Industrial Policy wording QM485-1121 applies. When TRADES PACK INSURANCE is shown on the Policy Schedule QBE Trade Policy QM207-0421 applies. When OFFICE PACK INSURANCE is shown on the Policy Schedule QBE Office Policy QM208-1221 applies. _____

BROADFORM LIABILITY SECTION	LIMIT OF LIABILITY
Liability Property Owners Only? Property Value Goods in Physical Control: As Per Annual Turnover Property Damage Excess Number of Employees	\$ 0 \$ 500
Clauses Applicable:	
SFT POLICY WORDING QM485 APPLICABLE POLICY WORDING When BUSINESS PACK INSURANCE is shown Commercial/Retail/Industrial Policy of When TRADES PACK INSURANCE is shown of Policy QM207-0421 applies. When OFFICE PACK INSURANCE is shown of Policy QM208-1221 applies.	wording QM485-1121 applies. on the Policy Schedule QBE Trade
Crime	- NOT INSURED
General Property/ Machinery Breakdow	n - NOT INSURED
Electronic Equipment	- NOT INSURED
Employee Dishonesty/Tax Audit	- NOT INSURED
Employment Practices/Statutory Liabi	
TERRORISM INSURANCE ACT - APPLICATIO	
QBE Australia has determined that the is a policy to which the Terrorism In 2003 applies. We have reinsured our Act with the Commonwealth Government Australian Reinsurance Pool Corporat: As a consequence, we are required to ARPC and that amount (together with the cover provided by us and administ with the legislation) is reflected in you.	nsurance Act liability under the reinsurer, the ion (ARPC). pay a premium to the the cost of that part of trative costs associated

As with any other part of our premium, it is subject to Government taxes and charges such as GST, stamp duty and, where applicable, levies.

OUR AGREEMENT

We agree to provide You with the insurance cover set out in each of the Policy sections which You select and which are listed in the Schedule. You have paid or agree to pay to us the Premium set out in the current Schedule.

Class of Policy:	BUSINESS INSURANCE TRC
The Insured:	WATKINS SUPERANNUATION FUND

 Policy No:
 161U037063BPK

 Invoice No:
 199023

 Our Ref:
 WATKINSD

The insurance cover is in force for the Period of Cover set out in the Schedule. We will cover You for loss, damage and liability occurring during that Period of Cover, subject to the provisions of the Policy. We will not pay any more than the sum insured or limit of liability for each section which is shown in the Schedule.

We will not pay the Excesses shown in the Schedule. If any loss or damage leads to a claim under more than one Section of this Policy, You must pay the highest applicable Excess, but You need to pay only one Excess.

INSTALMENT-PREMIUM OBLIGATIONS

Where the premium is paid by instalments:

- A) We will not pay a claim under this Policy if, at the time the claim occurred, any instalment of premium has remained unpaid for 14 days or more.
- B) If any instalment of premium has remained unpaid for 1 month, we may cancel this Policy. We will send you a notice giving you details of the action we intend to take and when any cancellation will become effective.
- C) We are entitled to deduct from any amount we pay you under a claim any unpaid premium or instalment of premium.

PLEASE READ THE ATTACHMENT FOR THE GST WORDINGS. THIS NOTICE WILL BECOME A 'TAX INVOICE' IN RELATION TO EACH INSTALMENT DEDUCTION WHEN THE DEDUCTION HAS BEEN PAID. SHOULD CHANGES BE MADE, THE NEW SCHEDULE ISSUED WILL BECOME YOUR TAX INVOICE.

Instalm	nent Deduction Date	Amount	GST	Status
1	30/09/2022	\$140.52	\$6.11	Unpaid
2	30/10/2022	\$74.36	\$6.09	Unpaid
3	30/11/2022	\$74.36	\$6.09	Unpaid
4	30/12/2022	\$74.36	\$6.09	Unpaid
5	30/01/2023	\$74.36	\$6.09	Unpaid
6	28/02/2023	\$74.36	\$6.09	Unpaid
7	30/03/2023	\$74.36	\$6.09	Unpaid
8	30/04/2023	\$74.36	\$6.09	Unpaid
9	30/05/2023	\$74.36	\$6.09	Unpaid
10	30/06/2023	\$74.36	\$6.09	Unpaid
11	30/07/2023	\$74.36	\$6.09	Unpaid
12	30/08/2023	\$74.36	\$6.09	Unpaid
Total F	Premium:	\$958.48		

Class of Policy:	BUSINESS INSURANCE TRC
The Insured:	WATKINS SUPERANNUATION FUND

GENERAL ADVICE

The advice provided to you has been prepared without taking into account your specific objectives, financial situation or needs; we therefore suggest you should obtain and read a copy of the Product Disclosure Statement (PDS) for all products and services before making any decisions.

If you wish to discuss the details or would like clarification about any of the contents of the PDS, please ask your adviser.

PRIVACY POLICY

For a copy of our Privacy Policy please refer to our website. (www.murdochinsurance.com.au)

Please note: Any cancellation/reduction in cover will be required in writing.

42010 - Property Expenses - Interest on Loans

2023 Financial Year

Preparer Kelly Fu	Reviewer Kelly Fu	Status	Completed	
Account Code	Description	CY Balance	LY Balance	Change
WATKINS11	67 Randell Street, Mannum SA 5238	\$31.88	\$31.88 \$247.72	
	TOTAL	CY Balance	LY Balance	
		\$31.88	\$247.72	

Supporting Documents

- General Ledger Report
- ° 85500 Loan statements 2023.pdf

Standard Checklist

C Attach Agent statements (either monthly or annual)

Attach any other statements, notices or invoices

As at 30 June 2023

Transaction Date	Description	Units	Debit	Credit	Balance \$
Property Expen	ses - Interest on Loans (42010)				
67 Randell St	reet, Mannum SA 5238 (WATKINS11)				
30/07/2022	DEBIT INTEREST		13.67		13.67 DR
31/08/2022	DEBIT INTEREST		13.04		26.71 DR
30/09/2022	DEBIT INTEREST		2.72		29.43 DR
31/10/2022	DEBIT INTEREST		0.17		29.60 DR
30/11/2022	DEBIT INTEREST		0.34		29.94 DR
31/12/2022	DEBIT INTEREST		0.54		30.48 DR
31/01/2023	DEBIT INTEREST		0.73		31.21 DR
28/02/2023	DEBIT INTEREST		0.05		31.26 DR
31/03/2023	DEBIT INTEREST		0.15		31.41 DR
29/04/2023	DEBIT INTEREST		0.15		31.56 DR
31/05/2023	DEBIT INTEREST		0.16		31.72 DR
30/06/2023	DEBIT INTEREST		0.16		31.88 DR
	-		31.88		31.88 DR

Total Debits: 31.88

Total Credits: 0.00



FDA BUSINESS

հվիկկիլուներինինինինիներերնինիներություննե

WATKINS SUPERANNUATION FUND PTY LTD ATF WATKINS SUPERANNUATION FUND 35 PONTT ROAD CROMER SA 5235

Customer Enquiries	13 13 76
	7:30am-7:30pm, Mon-Sat
BSB Number	105-900
Account Number	197831240
Statement Period	24/03/2023 to 01/09/2023
Statement No.	20(page 1 of 2)

Lending Investment and Insurance Enquiries Relationship Manager Lorna Leung Telephone Number 04 6856 6624

WATKINS SUPERANNUATION FUND PTY LTD ATF WATKINS SUPERANNUATION FUND

Account Summary						
Opening Balance		Total Credits		Total Debits		Closing Balance
24.55 -	+	25.50	-	0.95	=	0.00

LOAN INTEREST RATE MOVEMENTS DURING THE STATEMENT PERIOD ARE AS FOLLOWS FROM 7.480% TO 7.730% ON 16 MAY 23 FROM 7.730% TO 0.000% ON 20 JUN 23

Debit	Credit	Balance \$
		24.55 -
0.15		24.70 -
0.15		24.85 -
0.16		25.01 -
0.16		25.17 -
0.17		25.34 -
	25.50	0.16
0.16		0.00
		0.00
	0.15 0.15 0.16 0.16 0.17	0.15 0.15 0.16 0.16 0.17 25.50

Interest DetailsCredit InterestDebit InterestYear to Date\$0.00\$0.33Previous Year\$0.00\$31.88



FDA BUSINESS

հվիկհիլուհիլինիկիլինինինինինինիներությունըն

WATKINS SUPERANNUATION FUND PTY LTD ATF WATKINS SUPERANNUATION FUND 35 PONTT ROAD CROMER SA 5235

Customer Enquiries	13 13 76 7-20 mm 7-20 mm Mar Sat
	7:30am-7:30pm, Mon-Sat
BSB Number	105-900
Account Number	197831240
Statement Period	22/02/2023 to 23/03/2023
Statement No.	19(page 1 of 2)

Lending Investment and Insurance EnquiriesRelationship ManagerLorna LeungTelephone Number04 6856 6624

WATKINS SUPERANNUATION FUND PTY LTD ATF WATKINS SUPERANNUATION FUND

Account Summary

Opening Balance		Total Credits		Total Debits		Closing Balance
5.50	+	0.00	-	30.05	=	24.55 -

Loan Details

Available Credit

Annual Interest

7.48% p.a.

LOAN INTEREST RATE MOVEMENTS DURING THE STATEMENT PERIOD ARE AS FOLLOWS FROM 7.230% TO 7.480% ON 21 MAR 23

Transac	ction Details			
Date	Transaction Description	Debit	Credit	Balance \$
22 FEB	OPENING BALANCE			5.50
28 FEB	DEBIT INTEREST	0.05		5.45
28 FEB	LOAN ACCOUNT FEE	30.00		24.55
23 MAR	CLOSING BALANCE			24.55

Interest Details		
	Credit Interest	Debit Interest
Year to Date	\$0.00	\$31.26
Previous Year	\$0.00	\$247.72
	ψ0:00	$\psi_{2+1.12}$

Information

- Please check all entries on this statement and inform the Bank promptly of any error or unauthorised transaction.
- If your card is lost or stolen, please call us immediately on 1800 028 208.
- This statement should be retained for taxation purposes.
- When enquiring about the "termination value" of your account, you can visit your nearest branch or "talk to us" on 1300 360 374 and say "existing account".
- To contact us to make suggestions, compliments or find out more about our products and services, please call the customer enquiries number on this statement. This service may also be used to address and resolve complaints.



FDA BUSINESS

հվիկկիլուկիկնիլիլիլինիկիլինինինին

WATKINS SUPERANNUATION FUND PTY LTD ATF WATKINS SUPERANNUATION FUND 35 PONTT ROAD CROMER SA 5235

Customer Enquiries	13 13 76
	7:30am-7:30pm, Mon-Sat
BSB Number	105-900
Account Number	197831240
Statement Period	24/09/2022 to 21/02/2023
Statement No.	18(page 1 of 2)

Lending Investment and Insurance EnquiriesRelationship ManagerLorna LeungTelephone Number04 6856 6624

WATKINS SUPERANNUATION FUND PTY LTD ATF WATKINS SUPERANNUATION FUND

Account Summary

Opening Balance		Total Credits		Total Debits		Closing Balance
0.00	+	160.00	-	154.50	=	5.50

Loan Details

Available Credit 0.00

Annual Interest

7.23% p.a.

LOAN INTEREST RATE MOVEMENTS DURING THE STATEMENT PERIOD ARE AS FOLLOWS FROM 6.230% TO 6.480% ON 18 OCT 22 FROM 6.480% TO 6.730% ON 15 NOV 22 FROM 6.730% TO 6.980% ON 20 DEC 22 FROM 6.980% TO 7.230% ON 21 FEB 23

Transac	ction Details			
Date	Transaction Description	Debit	Credit	Balance \$
24 SEP	OPENING BALANCE			0.00
30 SEP	DEBIT INTEREST	2.72		2.72 -
30 SEP	LOAN ACCOUNT FEE	30.00		32.72 -
31 OCT	DEBIT INTEREST	0.17		32.89 -
31 OCT	LOAN ACCOUNT FEE	30.00		62.89 -
30 NOV	DEBIT INTEREST	0.34		63.23 -
30 NOV	LOAN ACCOUNT FEE	30.00		93.23 -
31 DEC	DEBIT INTEREST	0.54		93.77 -
31 DEC	LOAN ACCOUNT FEE	30.00		123.77 -
31 JAN	DEBIT INTEREST	0.73		124.50 -
31 JAN	LOAN ACCOUNT FEE	30.00		154.50 -
03 FEB	WATKINS SUPER FU		160.00	5.50
	LOAN PAYMENT			
21 FEB	CLOSING BALANCE			5.50

Interest Details

Credit Interest

Debit Interest



FDA BUSINESS

հվիկկիլինիրինինինինինինինինինիներություննե

WATKINS SUPERANNUATION FUND PTY LTD ATF WATKINS SUPERANNUATION FUND 35 PONTT ROAD CROMER SA 5235

Customer Enquiries	13 13 76 7:30am-7:30pm, Mon-Sat
BSB Number	105-900
Account Number	197831240
Statement Period	19/08/2022 to 23/09/2022
Statement No.	17(page 1 of 2)

Lending Investment and Insurance Enquiries Relationship Manager Joe Carbone Telephone Number 04 6644 6963

WATKINS SUPERANNUATION FUND PTY LTD ATF WATKINS SUPERANNUATION FUND

Account Summary

Opening Balance		Total Credits		Total Debits		Closing Balance
2,933.30 -	+	2,976.34	-	43.04	=	0.00

Loan Details

Available Credit 0.00

Annual Interest 6.23% p.a.

0.25% p.a

LOAN INTEREST RATE MOVEMENTS DURING THE STATEMENT PERIOD ARE AS FOLLOWS FROM 5.730% TO 6.230% ON 20 SEP 22

Transac	tion Details			
Date	Transaction Description	Debit	Credit	Balance \$
19 AUG	OPENING BALANCE			2,933.30 -
25 AUG	WATKINS SUPER FU		500.00	2,433.30 -
	LOAN REYPAYMENT			
31 AUG	DEBIT INTEREST	13.04		2,446.34 -
31 AUG	LOAN ACCOUNT FEE	30.00		2,476.34 -
08 SEP	WATKINS SUPER FU		2,476.34	0.00
	LOAN PAYMENT			
23 SEP	CLOSING BALANCE			0.00

terest Details			
	Credit Interest	Debit Interest	
Year to Date	\$0.00	\$26.71	
Previous Year	\$0.00	\$247.72	



FDA BUSINESS

հվիկկիլուկիկներությունըն

WATKINS SUPERANNUATION FUND PTY LTD ATF WATKINS SUPERANNUATION FUND 35 PONTT ROAD CROMER SA 5235

Customer Enquiries	13 13 76 7:30am-7:30pm, Mon-Sat
BSB Number	105-900
Account Number	197831240
Statement Period	24/03/2022 to 18/08/2022
Statement No.	16(page 1 of 2)

Lending Investment and Insurance EnquiriesRelationship ManagerJoe CarboneTelephone Number04 6644 6963

WATKINS SUPERANNUATION FUND PTY LTD ATF WATKINS SUPERANNUATION FUND

Account Summary

Opening Balance		Total Credits		Total Debits		Closing Balance
5,199.37 -	+	2,500.00	-	233.93	=	2,933.30 -

Loan Details

Available Credit 0.00

Annual Interest

5.73% p.a.

LOAN INTEREST RATE MOVEMENTS DURING THE STATEMENT PERIOD ARE AS FOLLOWS FROM 3.980% TO 4.230% ON 17 MAY 22 FROM 4.230% TO 4.730% ON 21 JUN 22 FROM 4.730% TO 5.230% ON 20 JUL 22 FROM 5.230% TO 5.730% ON 18 AUG 22

Transac	tion Details			
Date	Transaction Description	Debit	Credit	Balance \$
24 MAR	OPENING BALANCE			5,199.37 -
25 MAR	WATKINS SUPER FU		500.00	4,699.37 -
	LOAN REYPAYMENT			
31 MAR	DEBIT INTEREST	17.19		4,716.56 -
31 MAR	LOAN ACCOUNT FEE	40.00		4,756.56 -
22 APR	WATKINS SUPER FU		500.00	4,256.56 -
	LOAN REYPAYMENT			
30 APR	DEBIT INTEREST	15.06		4,271.62 -
30 APR	LOAN ACCOUNT FEE	30.00		4,301.62 -
25 MAY	WATKINS SUPER FU		500.00	3,801.62 -
	LOAN REYPAYMENT			
31 MAY	DEBIT INTEREST	14.57		3,816.19 -
31 MAY	LOAN ACCOUNT FEE	30.00		3,846.19 -
24 JUN	WATKINS SUPER FU		500.00	3,346.19 -
	LOAN REYPAYMENT			
30 JUN	DEBIT INTEREST	13.44		3,359.63 -
30 JUN	LOAN ACCOUNT FEE	30.00		3,389.63 -
25 JUL	WATKINS SUPER FU		500.00	2,889.63 -
	LOAN REYPAYMENT			
	SUB TOTAL CARRIED FORWARD TO NEXT PAGE			2,889.63 -

Account Number	197831240
Statement Period	24/03/2022 to 18/08/2022
Statement No.	16(page 2 of 2)

Transac	tion Details continued			
Date	Transaction Description	Debit	Credit	Balance \$
	SUB TOTAL CARRIED FORWARD FROM PREVIOUS PAGE			2,889.63 -
30 JUL	DEBIT INTEREST	13.67		2,903.30 -
30 JUL	LOAN ACCOUNT FEE	30.00		2,933.30 -
	EFFECTIVE DATE 31JUL			
18 AUG	CLOSING BALANCE			2,933.30 -

terest Details		
	Credit Interest	Debit Interest
Year to Date	\$0.00	\$13.67
Previous Year	\$0.00	\$247.72

Information

- Please check all entries on this statement and inform the Bank promptly of any error or unauthorised transaction.
- If your card is lost or stolen, please call us immediately on 1800 028 208.
- This statement should be retained for taxation purposes.
- When enquiring about the "termination value" of your account, you can visit your nearest branch or "talk to us" on 1300 360 374 and say "existing account".
- To contact us to make suggestions, compliments or find out more about our products and services, please call the customer enquiries number on this statement. This service may also be used to address and resolve complaints.

Remember, if you have a card, always keep your passcode (PIN) secret - don't tell anyone or let them see it. Never write your passcode on your card or on anything that could be lost or stolen. If you do need to record a reminder, you must make every effort to disguise it. You may be liable for losses if you don't protect your passcode.

To help you learn how you can protect your card against unauthorised transactions, you can find more information at banksa.com.au/dispute

Complaints

If you have a complaint, contact our dedicated Customer Solutions team on 13 13 76 for Personal Banking or 1800 804 411 for Business Banking. Alternatively, you can write to us at BankSA Customer Solutions, Reply Paid 399, Adelaide SA 5001. If an issue has not been resolved to your satisfaction, you can lodge a complaint with the Australian Financial Complaints Authority (AFCA). AFCA provides fair and independent financial services complaint resolution that is free to consumers. Online: www.afca.org.au Email: info@afca.org.au Phone: 1800 931 678 Mail: Australian Financial Complaints Authority GPO Box 3 Melbourne VIC 3001

42040 - Property Expenses - Pest Control

2023 Financial Year

Preparer Kelly Fu	Reviewer Kelly Fu	Status	Completed	
Account Code	Description	CY Balance	LY Balance	Change
WATKINS11	67 Randell Street, Mannum SA 5238	\$814.00		100%
	TOTAL	CY Balance	LY Balance	-
		\$814.00		

Supporting Documents

- General Ledger Report
- ° 42040 Pest control 2023.pdf

Standard Checklist

C Attach Agent statements (either monthly or annual)

Attach any other statements, notices or invoices

Watkins Superannuation Fund General Ledger

As at 30 June 2023

Transaction Date	Description	Units	Debit	Credit	Balance \$
	i <mark>ses - Pest Control (42040)</mark> reet, Mannum SA 5238 (WATKINS11)				
12/07/2022	TRANSACT FUNDS TFR TO MURRAY PEST		814.00		814.00 DR
	_		814.00		814.00 DR

Total Debits: 814.00

Total Credits: 0.00



Tax Invoice #116323B

Date of invoice

12/07/2022

COUNTRY ESTATES REALTY

WATKINS SUPERANNUATION FUND PTY LTD PO BOX 431 BIRDWOOD SA 5234 Murray Rollins Pty Ltd t/a Murray Pest Control A.B.N: 89 610 567 630 PO Box 2263 Kent Town 5071 P: (08) 8334 1000 ´ murraypestcontrol.com.au accounts@murraypestcontrol.com.au

Pay by Date 19/07/2022





Date	Service	Invoice	<u>GST</u>	Total
	COUNTRY ESTATES REALTY - 67 RANDELL, MANNUM SA, 5238			
12/07/2022	Termite Baiting Renewal / Termite Baiting Renewal	\$740.00	\$74.00	\$814.00
wo# po#:				
Invoice Descr	iption:			\square
July 2022 - Ann	ual Renewal for Sentricon Monitoring System	1.1		
PAID IN FULL				

Total Invoice: \$740.00 Total GST: \$74.00 Total Payment Amount: \$814.00 Please Remit: \$0.00

Payment by EFT (Electronic Funds Transfer)

Bank: National Australia BankAccount Name: Murray Rollins Pty LtdBSB: 086-420 Account No: 76-769-9400



Reference Number: 116323B

42060 - Property Expenses - Repairs Maintenance

2023 Financial Year

Preparer Kelly Fu	Reviewer Kelly Fu	Status N/A - Not Applicable		able
Account Code	Description	CY Balance	LY Balance	Change
WATKINS11	67 Randell Street, Mannum SA 5238		\$10,854.00	100%
	TOTAL	CY Balance	LY Balance	
			\$10,854.00	

Supporting Documents

No supporting documents

Standard Checklist

Attach Agent statements (either monthly or annual)

C Attach any other statements, notices or invoices

42110 - Property Expenses - Sundry Expenses

2023 Financial Year

Preparer Kelly Fu	Reviewer Kelly Fu	Status	s Completed	
Account Code	Description	CY Balance	LY Balance	Change
WATKINS11	67 Randell Street, Mannum SA 5238	\$1,340.00	\$450.00	197.78%
	TOTAL	CY Balance	LY Balance	
		\$1,340.00	\$450.00	

Supporting Documents

- General Ledger Report
- ° 42110 Valuation report 2023.pdf

Standard Checklist

- C Attach Agent statements (either monthly or annual)
- Attach any other statements, notices or invoices

Watkins Superannuation Fund General Ledger

As at 30 June 2023

Transaction Date	Description	Units Debit	Credit	Balance
operty Expen	<u>ses - Sundry Expenses (42110)</u>			
67 Randell Str	reet, Mannum SA 5238 (WATKINS11)			
30/07/2022	LOAN ACCOUNT FEE EFFECTIVE DATE 31JUL	30.00		30.00 DF
31/08/2022	LOAN ACCOUNT FEE	30.00		60.00 DF
30/09/2022	LOAN ACCOUNT FEE	30.00		90.00 DF
31/10/2022	LOAN ACCOUNT FEE	30.00		120.00 DF
30/11/2022	LOAN ACCOUNT FEE	30.00		150.00 DF
31/12/2022	LOAN ACCOUNT FEE	30.00		180.00 DF
31/01/2023	LOAN ACCOUNT FEE	30.00		210.00 DF
28/02/2023	LOAN ACCOUNT FEE	30.00		240.00 DF
30/06/2023	Valuation TD	1,100.00		1,340.00 DF
		1,340.00		1,340.00 DF

Total Debits:	1,340.00
Total Credits:	0.00



TAX INVOICE

Watkins Superannuation Fund 67 Randell St MANNUM SA 5238 AUSTRALIA Invoice Date 28 Jun 2023

Invoice Number INV-23097

Reference 67 Randell

ABN 54 787 647 141 Liquid Pacific 49 High Street KENSINGTON SA 5068 AUSTRALIA p: +61 (08) 8132 0222 accounts@liquidpacific.com

Cipription	Quantity	Unit Price	GST	Amount AUD
Valuation: 67 Randell Street, Mannum SA 5238 for SMSF taxation reporting purposes	1.00	1,000.00	10%	1,000.00
			Subtotal	1,000.00
		TOTAL	GST 10%	100.00
		1	TOTAL AUD	1,100.00

Due Date: 12 Jul 2023 BANKING DETAILS: Account Name: Liquid Pacific Holdings P/L BSB: 065 115 Account No: 1016 8916

NB: Liquid Pacific reserves the right to charge interest on outstanding amounts at a rate being the sum of the bank rate plus 5%. At its discretion, Liquid Pacific may charge the client costs associated with pursuing outstanding amounts.

PAYMENT ADVICE

-*----

To:

Liquid Pacific 49 High Street KENSINGTON SA 5068 AUSTRALIA p: +61 (08) 8132 0222 accounts@liquidpacific.com

Customer	Watkins Superannuation Fund
Invoice Number	INV-23097
Amount Due	1,100.00
Due Date	12 Jul 2023

Enter the amount you are paying above

42150 - Property Expenses - Water Rates

2023 Financial Year

Preparer Kelly Fu	Reviewer Kelly Fu	Status Completed		
Account Code	Description	CY Balance	LY Balance	Change
WATKINS11	67 Randell Street, Mannum SA 5238	\$649.92	\$635.65	2.24%
	TOTAL	CY Balance	LY Balance	
		\$649.92	\$635.65	

Supporting Documents

- General Ledger Report
- ° 42150 SA water bills 2023.pdf

Standard Checklist

C Attach Agent statements (either monthly or annual)

Attach any other statements, notices or invoices

Watkins Superannuation Fund General Ledger

As at 30 June 2023

Transaction Date	Description	Units	Debit	Credit	Balance \$
Property Exper	ises - Water Rates (42150)				
67 Randell St	reet, Mannum SA 5238 (WATKINS11)				
08/09/2022	BPAY TO SA WATER BP		169.43		169.43 DR
16/12/2022	BPAY TO SA WATER BP		158.23		327.66 DR
15/03/2023	BPAY TO SA WATER BP		155.34		483.00 DR
05/06/2023	BPAY TO SA WATER BP		166.92		649.92 DR
			649.92		649.92 DR

Total Debits: 649.92

Total Credits: 0.00

Water

հիկներինը կերբերերերին

047-5238 (23175)

WATKINS SUPERANNUATION FUND PTY LTD 67 RANDELL ST MANNUM SA 5238

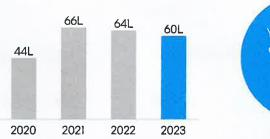
SA Wate	ABN 69 336 525 019
	er Service e-based Customer Care Centre
0	1300 SA WATER
G	(1300 729 283)
Ŕ	customercare@sawater.com.au

0	Live chat
Q	www.sawater.com.au

SA Water, the leading provider of water services for around 1.7 million South Australians, has been working together with the community to supply safe, clean drinking water and a dependable sewerage service for more than 160 years.

Your water use snapshot

Your average daily water use compared with the same quarter in previous years, To see how you compare to similar households visit www.sawater.com.au/mybill.





Switch to eBilling



and you could win a \$500 cash card or one of ten \$100 cash cards.

Sign up to receive your bill via email and you're automatically in the draw to win.

For Terms & Conditions and to make the switch go to

sawater.com.au/forms/make-the-switch

Total amount due: \$166.92

Pay by: 02 Jun 23

Your account

Account no.	71 11710 00 7
Invoice date	10 May 23
Commercial 67 RANDELL	ST MANNUM LT 5 FP 147820

Account summary

Current balance	⊜	\$166.92
New charges	\oplus	\$166.92
Amount paid	Θ	\$155.34
Previous balance		\$155.34

Fees may apply for late payment.

Water

հիկներելելելելելեն

047-5238 (20285)

WATKINS SUPERANNUATION FUND PTY LTD 67 RANDELL ST MANNUM SA 5238

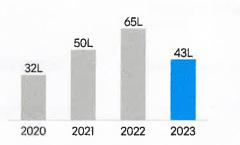
SA Water	ABN 69 336 525 019
Customer Service Adelaide-based (Customer Care Centre
C	1300 SA WATER (1300 729 283)

6	(1300 729 283)
<u>ی</u>	customercare@sawater.com.au
.	Live chat
2	www.sawater.com.au

SA Water, the leading provider of water services for around 1.7 million South Australians, has been working together with the community to supply safe, clean drinking water and a dependable sewerage service for more than 160 years.

Your water use snapshot

Your average daily water use compared with the same quarter in previous years, To see how you compare to similar households visit www.sawater.com.au/mybill.





\$155.34

Total amount due:

Pay by: 17 Mar 23

Your account

Account no.	71 11710 00 7
Invoice date	` 22 Feb 23
Commercial 67 RANDE	LL ST MANNUM LT 5 FP 147820

Account summary

Current balance		\$155.34
New charges	\oplus	\$155.34
Amount paid	Θ	\$158.23
Previous balance		\$158.23

Fees may apply for late payment.

BRING IT EVERYWHERE



Download our BYOB app for directions to more than 1,000 drinking fountains around South Australia so you can bring your own bottle everywhere.







SA Water

ABN 69 336 525 019

Customer Service Adelaide-based Customer Care Centre

1300 SA WATE (1300 729 283	
customercare@sawater.com.a	au
Live cho www.sawater.com.a	

SA Water, the leading provider of water services for around 1.7 million South Australians, has been working together with the community to supply safe, clean drinking water and a dependable sewerage service for more than 160 years.

Total amount due: \$158.23

Pay by: 02 Dec 22

Your water use snapshot

Նիկուհիկիններինը և

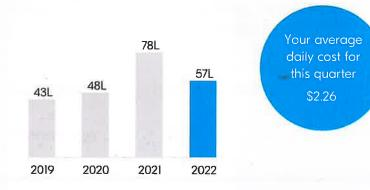
67 RANDELL ST

MANNUM SA 5238

WATKINS SUPERANNUATION FUND PTY LTD

003382 047-5238

Your average daily water use compared with the same quarter in previous years. To see how you compare to similar households visit www.sawater.com.au/mybill.



Hey South Australia, we see your pipes and they're full of wet wipes.

We know what you're flushing. Put it in the bin.



Your account

Account no.	71 11710 00 7
Invoice date	09 Nov 22
Commercial	67 RANDELL ST MANNUM LT 5 FP 147820

Account summary

Previous balance		\$169.43
Amount paid	Θ	\$169.43
New charges	\oplus	\$158.23
Current balance		\$158.23

Fees may apply for late payment.

SAWater

երիսիկերիներերին

WATKINS SUPERANNUATION FUND PTY LTD 67 RANDELL ST MANNUM SA 5238

004967 047 - 5238

SA \	Nater
------	-------

Customer Service Adelaide-based Customer Care Centre

S	1300 SA WATER (1300 729 283)
<u>ه</u>	customercare@sawater.com.au
ଭ	Live chat www.sawater.com.au

SA Water, the leading provider of water services for around 1.7 million South Australians, has been working together with the community to supply safe, clean drinking water and a dependable sewerage service for more than 160 years.

Total amount due:

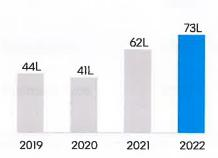
\$169.43

Pay by:

16 Sep 22

Your water use snapshot

Your average daily water use compared with the same quarter in previous years. To see how you compare to similar households visit www.sawater.com.au/mybill.



Your average daily cost for this quarter \$1.55

Hey South Australia, our sewers are going to spoil if you're washing down oil.

We know what you're rinsing. Put it in the bin.



Your account

Account no.	71 11710 00 7
Invoice date	24 Aug 22
Commercial	67 RANDELL ST MANNUM LT 5 FP 147820

Account summary

Previous balance		\$161.74
Amount paid	Θ	\$161.74
New charges	\oplus	\$169.43
Current balance	⊜	\$169.43

Fees may apply for late payment.

cfloodiate(Loopo) >

48500 - Income Tax Expense

2023 Financial Year

Preparer Kelly Fu	Reviewer Kelly Fu	Status	Completed	
Account Code	Description	CY Balance	LY Balance	Change
48500	Income Tax Expense	\$4,337.64	\$2,177.70	99.18%
	TOTAL	CY Balance	LY Balance	
		\$4,337.64	\$2,177.70	

Supporting Documents

No supporting documents

49000 - Profit/Loss Allocation Account

2023 Financial Year

Preparer Kelly Fu	Reviewer Kelly Fu	Status	s Completed	
Account Code	Description	CY Balance	LY Balance	Change
49000	Profit/Loss Allocation Account	\$34,963.71	\$20,504.80	70.51%
	TOTAL	CY Balance	LY Balance	
		\$34,963.71	\$20,504.80	

Supporting Documents

No supporting documents

50000 - Members

2023 Financial Year

Preparer Kelly Fu		Reviewer	Kelly Fu		State	us Completed		
Account Code	Description	Opening Balance	Contribution Income	Earnings	Member Payments	Tax & Fees	Closing Balance	Change
WATDEA00001A	Watkins, Deann Elizabeth - Accumulation (Accumulation)	(\$138,911.64)	(\$8,676.97)	(\$13,006.47)	\$1,953.16	\$2,564.17	(\$156,077.75)	12.36%
WATMAR00001A	Watkins, Mark Jason - Accumulation (Accumulation)	(\$184,205.45)	(\$8,676.97)	(\$17,003.84)	\$5,350.57	\$2,532.64	(\$202,003.05)	9.66%
	TOTAL	Opening Balance	Contribution Income	Earnings	Member Payments	Tax & Fees	Closing Balance	
		(\$323,117.09)	(\$17,353.94)	(\$30,010.31)	\$7,303.73	\$5,096.81	(\$358,080.80)	

Supporting Documents

• Members Summary Report

• Members Statements Report

Standard Checklist

Attach copies of Members Statements

Watkins Superannuation Fund **Members Statement**

Mark Jason Watkins 35 Pontt Road Cromer, South Australia, 5235, Australia

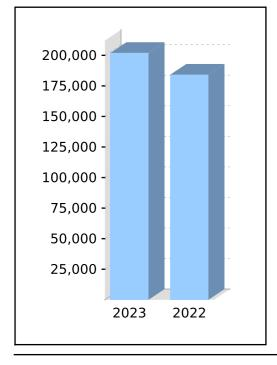
Your Details

Date of Birth :	Provided
Age:	54
Tax File Number:	Provided
Date Joined Fund:	15/07/2014
Service Period Start Date:	
Date Left Fund:	
Member Code:	WATMAR0000
Account Start Date:	15/07/2014
Account Phase:	Accumulation I
Account Description:	Accumulation

ovided
ovided
/07/2014
ATMAR00001A
/07/2014
cumulation Phase

Nominated Beneficiaries:	N/A
Nomination Type:	N/A
Vested Benefits:	202,003.05
Total Death Benefit:	1,083,243.05
Current Salary:	0.00
Previous Salary:	0.00
Disability Benefit:	881,240.00

Your Balance		Your Detailed Account Summary		
Total Benefits	202,003.05		This Year	
Preservation Components		Opening balance at 01/07/2022	184,205.45	
Preserved	201,981.34	Increases to Member account during the pe	riod	
Unrestricted Non Preserved	21.71	Employer Contributions	8,676.97	
Restricted Non Preserved		Personal Contributions (Concessional)		
Tax Components		Personal Contributions (Non Concessional)		
· · · · ·		Government Co-Contributions		
Tax Free		Other Contributions		
Taxable	202,003.05	Proceeds of Insurance Policies		
		Transfers In		



Opening balance at 01/07/2022	184,205.45	
Increases to Member account during the period		
Employer Contributions	8,676.97	
Personal Contributions (Concessional)		
Personal Contributions (Non Concessional)		
Government Co-Contributions		
Other Contributions		
Proceeds of Insurance Policies		
Transfers In		
Net Earnings	17,003.84	
Internal Transfer In		
Decreases to Member account during the period		
Pensions Paid		
Contributions Tax	1,301.52	
Income Tax	1,231.12	
No TFN Excess Contributions Tax		
Excess Contributions Tax		
Refund Excess Contributions		
Division 293 Tax		
Insurance Policy Premiums Paid	5,350.57	
Management Fees		
Member Expenses		
Benefits Paid/Transfers Out		
Superannuation Surcharge Tax		
Internal Transfer Out		
Closing balance at 30/06/2023	202,003.05	

Watkins Superannuation Fund **Members Statement**

Deann Elizabeth Watkins 35 Pontt Road Cromer, South Australia, 5235, Australia

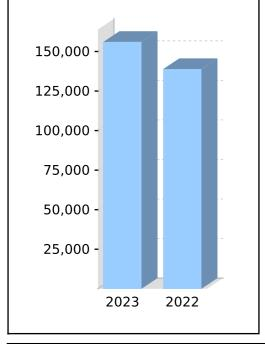
Your Details

Date of Birth :	Provided
Age:	47
Tax File Number:	Provided
Date Joined Fund:	15/07/2014
Service Period Start Date:	
Date Left Fund:	
Member Code:	WATDEA0000
Account Start Date:	15/07/2014
Account Phase:	Accumulation
Account Description:	Accumulation

vided	
vided	
)7/2014	
TDEA00001A	
07/2014	
umulation Phase	

Nominated Beneficiaries:	N/A
Nomination Type:	N/A
Vested Benefits:	156,077.75
Total Death Benefit:	2,058,344.75
Current Salary:	0.00
Previous Salary:	0.00
Disability Benefit:	1,902,267.00

Your Balance		Vour Datailed Account Summary	
Your balance		Your Detailed Account Summary	
Total Benefits	156,077.75		This Year
		Opening balance at 01/07/2022	138,911.64
Preservation Components			
Preserved	156,077.75	Increases to Member account during the period	
Unrestricted Non Preserved		Employer Contributions	8,676.97
Restricted Non Preserved		Personal Contributions (Concessional)	
Tax Components		Personal Contributions (Non Concessional)	
Tax Free		Government Co-Contributions	
	150 077 75	Other Contributions	
Taxable	156,077.75	Proceeds of Insurance Policies	
		Transfers In	
		Net Earnings	13,006.47



	130,911.04	
Increases to Member account during the period		
Employer Contributions	8,676.97	
Personal Contributions (Concessional)		
Personal Contributions (Non Concessional)		
Government Co-Contributions		
Other Contributions		
Proceeds of Insurance Policies		
Transfers In		
Net Earnings	13,006.47	
Internal Transfer In		
Decreases to Member account during the period		
Pensions Paid		
Contributions Tax	1,301.52	
Income Tax	1,262.65	
No TFN Excess Contributions Tax		
Excess Contributions Tax		
Refund Excess Contributions		
Division 293 Tax		
Insurance Policy Premiums Paid	1,953.16	
Management Fees		
Member Expenses		
Benefits Paid/Transfers Out		
Superannuation Surcharge Tax		
Internal Transfer Out		
Closing balance at 30/06/2023	156,077.75	

Watkins Superannuation Fund Members Summary As at 30 June 2023

		Increas	ses		Decreases						
Opening Balances	Contributions	Transfers In	Net Earnings	Insurance Proceeds	Pensions Paid	Contributions Tax	Taxes Paid	Benefits Paid/ Transfers Out	Insurance Premiums	Member Expenses	Closing Balance
Mark Jason Wat	kins (Age: 54)										
WATMAR00001A	- Accumulation										
184,205.45	8,676.97		17,003.84			1,301.52	1,231.12		5,350.57		202,003.05
104.005.45	0.070.07		17.000.04			1 001 50	1 001 10		F 050 57		000 000 05
184,205.45	8,676.97		17,003.84			1,301.52	1,231.12		5,350.57		202,003.05
Deann Elizabeth	Watkins (Age: 47)										
WATDEA00001A	- Accumulation										
138,911.64	8,676.97		13,006.47			1,301.52	1,262.65		1,953.16		156,077.75
138,911.64	8,676.97		13,006.47			1,301.52	1,262.65		1,953.16		156,077.75
323,117.09	17,353.94		30,010.31			2,603.04	2,493.77		7,303.73		358,080.80

60400 - Bank Accounts

2023 Financial Year

Preparer Kelly Fu	Reviewer Kelly Fu	Status	s Completed	
Account Code	Description	CY Balance	LY Balance	Change
MBL963126677	Macquarie Cash Management ***6677	\$92,447.49	\$74,499.82	24.09%
	TOTAL	CY Balance	LY Balance	
		\$92,447.49	\$74,499.82	

Supporting Documents

- Bank Statement Report Report
- ° 60400 Macq bank statements 2023.pdf

Standard Checklist

- Attach Copies of Bank Statements
- Attach copy of Bank Statement Report
- Ensure all Balances match Statement Balances at June 30
- Ensure all Transactions have been entered

Chart Code:	60400 / MBL963126677					
Account Name:	Macquarie Cash Management ***6677					
BSB and Account N	lumber: 182512 963126677					
Opening Balance	- Total Debits + Total Credits	= Closing Balance			Data Feed Used	
\$ 74,499.82	\$ 26,167.68 \$ 44,115.35	\$ 92,447.49			BGL Bank Data Service	
Date	Description	Debit	Credit	Ledger Balance	Statement Balance	Variance
		\$	\$	\$	\$	\$
01/07/2022	Opening Balance			74,499.82		
01/07/2022	ANZ DIVIDEND A073/00667758 DVND 56 [System Matched Income Data]		54.72	74,554.54		
01/07/2022	QBE INSUR0442418 161U037063BPK 13	67.08		74,487.46	74,487.46	
12/07/2022	TRANSACT FUNDS TFR TO MURRAY PEST	814.00		73,673.46		
12/07/2022	CONTRO TD BPAY TO TAX OFFICE PAYMENTS BP	1,861.00		71,812.46	71,812.46	
13/07/2022	QUICKSUPER QUICKSPR3250166510 50		1,846.16	73,658.62	73,658.62	
25/07/2022	PP TO WATKINS SUPERANNUATION FUND 46	500.00		73,158.62	73,158.62	
29/07/2022	[WATKINS SUPER FU LOAN REYPAYMENT] MACQUARIE CMA INTEREST PAID INTR 73		22.71	73,181.33	73,181.33	
02/08/2022	QBE INSUR0455296 161U037063BPK 13	67.08		73,114.25	73,114.25	
08/08/2022	CBA CE Property Group 50		1,375.00	74,489.25	74,489.25	
24/08/2022	JHG DIVIDEND AUG22/00823366 DVND 56 [System		31.93	74,521.18	74,521.18	
25/08/2022	Matched Income Data] PP TO WATKINS SUPERANNUATION FUND 46	500.00		74,021.18		
25/08/2022	[WATKINS SUPER FU LOAN REYPAYMENT] QUICKSUPER QUICKSPR3283305235 50		1,292.30	75,313.48		
25/08/2022	GOODMAN GROUP AUG22/00821522 DVND 56		25.50	75,338.98	75,338.98	
31/08/2022	[Amount Receivable ref 203662167] MACQUARIE CMA INTEREST PAID INTR 73		50.02	75,389.00		
31/08/2022	QBE INSUR0467006 161U037063BPK 13	67.08		75,321.92	75,321.92	
01/09/2022	ANZ PREMIUM RPPA1/01011388 50		24.60	75,346.52	75,346.52	

Date	Description	Debit	Credit	Ledger Balance	Statement Balance	Variance
		\$	\$	\$	\$	\$
08/09/2022	TRANSACT FUNDS TFR TO WATKINS SUPERANNUA TD [WATKINS SUPER FU LOAN PAYMENT]	2,476.34		72,870.18		
08/09/2022	BPAY TO REVSA - ESL BP	149.00		72,721.18		
08/09/2022	BPAY TO MID MURRAY COUNCIL BP	222.05		72,499.13		
08/09/2022	BPAY TO SA WATER BP	169.43		72,329.70		
08/09/2022	CBA CE Property Group 50		1,375.00	73,704.70	73,704.70	
14/09/2022	APA DST 001281267742 DVND 56 [Amount		64.40	73,769.10	73,769.10	
15/09/2022	Receivable ref 204347333] ALUMINA LIMITED SEP22/00838135 DVND 56 [System Matched Income Data]		52.60	73,821.70	73,821.70	
16/09/2022	WHC DIVIDEND SEP22/00808895 DVND 56 [System Matched Income Data]		216.00	74,037.70	73,821.70	216.00
21/09/2022	IAG DIVIDEND PYT FIN22/01215562 DVND 56		18.70	74,056.40		
21/09/2022	RIO TINTO LTD AUI22/00172006 DVND 56		107.44	74,163.84	74,163.84	
23/09/2022	QBE DIVIDEND FPA22/00843073 DVND 56 [System		7.56	74,171.40		
23/09/2022	Matched Income Data] BHP GROUP DIV AF386/00431725 DVND 56		181.18	74,352.58		
23/09/2022	QUICKSUPER QUICKSPR3305422451 50		1,292.30	75,644.88	75,644.88	
27/09/2022	AGL PAYMENT AUF22/00882297 DVND 56 [System		14.80	75,659.68	75,659.68	
28/09/2022	Matched Income Data] DOW DIVIDEND AUF22/00815828 DVND 56 [System		42.00	75,701.68	75,701.68	
29/09/2022	Matched Income Data] CBA FNL DIV 001281051506 DVND 56 [System		63.00	75,764.68	75,764.68	
30/09/2022	Matched Income Data] BPAY TO ASIC BP	146.00		75,618.68		
30/09/2022	MACQUARIE CMA INTEREST PAID INTR 73		66.08	75,684.76	75,684.76	
03/10/2022	ATLAS ARTERIA OCT22/00814722 DVND 56 [System		71.00	75,755.76		
03/10/2022	Matched Income Data] QBE INSUR0480014 161U037063BPK 13	140.52		75,615.24	75,615.24	
06/10/2022	WESFARMERS LTD FIN22/01067707 DVND 56 [System Matched Income Data]		56.00	75,671.24		

Date	Description	Debit	Credit	Ledger Balance	Statement Balance	Variance
		\$	\$	\$	\$	\$
06/10/2022	WOODSIDE INT22/00903119 DVND 56		127.96	75,799.20	75,799.20	
12/10/2022	BPAY TO ASIC BP	377.00		75,422.20	75,422.20	
13/10/2022	Brambles Limited S00095554105 DVND 56 [System Matched Income Data]		28.98	75,451.18	75,451.18	
19/10/2022	CBA CE Property Group 50		1,915.48	77,366.66	77,366.66	
20/10/2022	QUICKSUPER QUICKSPR3326706033 50		1,292.30	78,658.96	78,658.96	
25/10/2022	BPAY TO TAX OFFICE PAYMENTS BP	1,898.00		76,760.96	76,760.96	
31/10/2022	MACQUARIE CMA INTEREST PAID INTR 73		90.59	76,851.55	76,851.55	
01/11/2022	QBE INSUR0492058 161U037063BPK 13	74.36		76,777.19	76,777.19	
14/11/2022	CBA 203 CE Property 50		1,375.00	78,152.19	78,152.19	
15/11/2022	QUICKSUPER QUICKSPR3346513017 50		1,292.32	79,444.51	79,444.51	
23/11/2022	JHG DIVIDEND NOV22/00823060 DVND 56 [System		34.76	79,479.27	79,479.27	
30/11/2022	Matched Income Data] MACQUARIE CMA INTEREST PAID INTR 73		104.70	79,583.97	79,583.97	
01/12/2022	QBE INSUR0504715 161U037063BPK 13	74.36		79,509.61		
01/12/2022	TAL Life Limited 1535124-C5361600 13	1,953.16		77,556.45		
05/12/2022	ZURICH AUST LTD E307512 35 13	5,350.57		72,205.88	72,205.88	
07/12/2022	CBA CE Property Group 50		1,375.00	73,580.88	73,580.88	
15/12/2022	ANZ DIVIDEND A074/00665976 DVND 56 [System		56.24	73,637.12	73,637.12	
16/12/2022	Matched Income Data] TRANSACT FUNDS TFR TO PDK FINANCIAL SYNE	3,520.00		70,117.12		
16/12/2022	TD TRANSACT FUNDS TFR TO PDK FINANCIAL SYNE	990.00		69,127.12		
16/12/2022	TD BPAY TO SA WATER BP	158.23		68,968.89	68,968.89	
20/12/2022	WBC DIVIDEND 001286574823 DVND 56 [System Matched Income Data]		56.96	69,025.85	69,025.85	

Date	Description	Debit \$	Credit \$	Ledger Balance \$	Statement Balance \$	Variance \$
30/12/2022	MACQUARIE CMA INTEREST PAID INTR 73		110.27	69,136.12	69,136.12	
03/01/2023	QBE INSUR0516683 161U037063BPK 13	74.36		69,061.76		
03/01/2023	CBA CE Property Group 50		1,533.23	70,594.99	70,594.99	
06/01/2023	ATO ATO005000017451464 50		6,168.04	76,763.03	76,763.03	
16/01/2023	QUICKSUPER QUICKSPR3388926006 50		1,938.48	78,701.51	78,701.51	
30/01/2023	QUICKSUPER QUICKSPR3398477812 50		1,292.32	79,993.83	79,993.83	
31/01/2023	MACQUARIE CMA INTEREST PAID INTR 73		134.18	80,128.01		
31/01/2023	QBE INSUR0527989 161U037063BPK 13	74.36		80,053.65	80,053.65	
03/02/2023	TRANSACT FUNDS TFR TO WATKINS SUPERANNUA TD [WATKINS SUPER FU LOAN	160.00		79,893.65	79,893.65	
15/02/2023	PAYMENT] CBA CE Property Group 50		1,375.00	81,268.65	81,268.65	
16/02/2023	QUICKSUPER QUICKSPR3411756496 50		1,292.32	82,560.97	82,560.97	
24/02/2023	GOODMAN GROUP FEB23/00822277 DVND 56		25.50	82,586.47	82,586.47	
28/02/2023	[System Matched Income Data] MACQUARIE CMA INTEREST PAID INTR 73		126.16	82,712.63		
28/02/2023	JHG DIVIDEND FEB23/00822720 DVND 56 [System		31.92	82,744.55	82,744.55	
01/03/2023	Matched Income Data] QBE INSUR0540333 161U037063BPK 13	74.36		82,670.19	82,670.19	
10/03/2023	WHC DIVIDEND MAR23/00810650 DVND 56 [System		172.80	82,842.99	82,842.99	
15/03/2023	Matched Income Data] BPAY TO TAX OFFICE PAYMENTS BP	1,898.00		80,944.99		
15/03/2023	BPAY TO MID MURRAY COUNCIL BP	444.00		80,500.99		
15/03/2023	BPAY TO SA WATER BP	155.34		80,345.65		
15/03/2023	QUICKSUPER QUICKSPR3431513626 50		1,292.32	81,637.97		
16/03/2023	APA DST 001290109327 DVND 56 [System Matched Income Data]		59.80	81,697.77	81,697.77	

Date	Description	Debit	Credit	Ledger Balance	Statement Balance	Variance
		\$	\$	\$	\$	\$
17/03/2023	EHE ITM DIV 001291662022 DVND 56 [System Matched Income Data]		25.72	81,723.49		
20/03/2023	CBA CE Property Group 50		3,349.34	85,072.83	85,072.83	
23/03/2023	IAG DIVIDEND PYT INT23/01380971 DVND 56		22.44	85,095.27	85,095.27	
24/03/2023	[System Matched Income Data] AGL PAYMENT AUI23/00861205 DVND 56 [System Matched Income Data]		11.84	85,107.11	85,107.11	
28/03/2023	WESFARMERS LTD INT23/01063686 DVND 56 [System Matched Income Data]		49.28	85,156.39		
30/03/2023	CBA DIV 001291559449 DVND 56 [System Matched		63.00	85,219.39		
30/03/2023	Income Data] BHP GROUP DIV AI387/00423027 DVND 56 [System		96.82	85,316.21		
31/03/2023	Matched Income Data] MACQUARIE CMA INTEREST PAID INTR 73		152.47	85,468.68		
31/03/2023	QBE INSUR0553108 161U037063BPK 13	74.36		85,394.32	85,394.32	
05/04/2023	WOODSIDE FIN22/00921770 DVND 56 [System Matched Income Data]		172.35	85,566.67	85,566.67	
06/04/2023	ATLAS ARTERIA APR23/00814396 DVND 56 [System		71.00	85,637.67	85,637.67	
11/04/2023	Matched Income Data] DOW DIVIDEND AUI23/00816173 DVND 56 [System		17.50	85,655.17	85,655.17	
13/04/2023	Matched Income Data] Brambles Limited S00095554105 DVND 56 [System		29.69	85,684.86	85,684.86	
14/04/2023	Matched Income Data] QBE DIVIDEND 22FPA/00840544 DVND 56 [System		25.20	85,710.06	85,710.06	
20/04/2023	Matched Income Data] RIO TINTO LTD AUF22/00167899 DVND 56 [System		91.42	85,801.48	85,801.48	
28/04/2023	Matched Income Data] MACQUARIE CMA INTEREST PAID INTR 73		147.84	85,949.32	85,949.32	
02/05/2023	QBE INSUR0564690 161U037063BPK 13	74.36		85,874.96	85,874.96	
10/05/2023	QUICKSUPER QUICKSPR3472990853 50		1,292.32	87,167.28		
10/05/2023	CBA CE Property Group 50		1,375.00	88,542.28	88,542.28	
31/05/2023	MACQUARIE CMA INTEREST PAID INTR 73		186.14	88,728.42		
31/05/2023	QBE INSUR0576268 161U037063BPK 13	74.36		88,654.06		

Date	Description	Debit \$	Credit \$	Ledger Balance \$	Statement Balance \$	Variance \$
31/05/2023	JHG DIVIDEND MAY23/00822355 DVND 56 [System		33.15	88,687.21	88,687.21	
05/06/2023	Matched Income Data] BPAY TO SA WATER BP	166.92		88,520.29		
05/06/2023	BPAY TO MID MURRAY COUNCIL BP	222.00		88,298.29	88,298.29	
14/06/2023	CBA CE Property Group 50		1,763.92	90,062.21	90,062.21	
15/06/2023	QUICKSUPER QUICKSPR3500523543 50		3,230.80	93,293.01	93,293.01	
27/06/2023	WBC DIVIDEND 001296479413 DVND 56 [System		62.30	93,355.31	93,355.31	
30/06/2023	Matched Income Data] Valuation TD	1,100.00		92,255.31		
30/06/2023	MACQUARIE CMA INTEREST PAID INTR 73		192.18	92,447.49	92,255.31	192.18
30/06/2023	CLOSING BALANCE			92,447.49	92,255.31	192.18
		26,167.68	44,115.35			

	-					
Chart Code:	85500 / WATKINS11					
Account Name:	Bank SA Loan ***1240 - 67 Randell Street					
BSB and Account I	lumber:					
Opening Balance	- Total Debits + Total Credits	= Closing Balance			Data Feed Used	
\$ (3,389.63)	\$ 271.88 \$ 3,636.34	\$ (25.17)				
Date	Description	Debit	Credit	Ledger Balance	Statement Balance	Variance
		\$	\$	\$	\$	\$
01/07/2022	Opening Balance			(3,389.63)		
25/07/2022	PP TO WATKINS SUPERANNUATION FUND 46 [WATKINS SUPER FU LOAN REYPAYMENT]		500.00	(2,889.63)		
30/07/2022	DEBIT INTEREST	13.67		(2,903.30)		
30/07/2022	LOAN ACCOUNT FEE EFFECTIVE DATE 31JUL	30.00		(2,933.30)		
25/08/2022	PP TO WATKINS SUPERANNUATION FUND 46 [WATKINS SUPER FU LOAN REYPAYMENT]		500.00	(2,433.30)		
31/08/2022	DEBIT INTEREST	13.04		(2,446.34)		
31/08/2022	LOAN ACCOUNT FEE	30.00		(2,476.34)		
08/09/2022	TRANSACT FUNDS TFR TO WATKINS SUPERANNUA TD [WATKINS SUPER FU LOAN PAYMENT]		2,476.34	0.00		
30/09/2022	DEBIT INTEREST	2.72		(2.72)		
30/09/2022	LOAN ACCOUNT FEE	30.00		(32.72)		
31/10/2022	DEBIT INTEREST	0.17		(32.89)		
31/10/2022	LOAN ACCOUNT FEE	30.00		(62.89)		
30/11/2022	DEBIT INTEREST	0.34		(63.23)		
30/11/2022	LOAN ACCOUNT FEE	30.00		(93.23)		
31/12/2022	DEBIT INTEREST	0.54		(93.77)		
31/12/2022	LOAN ACCOUNT FEE	30.00		(123.77)		

Date	Description	Debit \$	Credit \$	Ledger Balance \$	Statement Balance \$	Variance \$
31/01/2023	DEBIT INTEREST	0.73		(124.50)		
31/01/2023	LOAN ACCOUNT FEE	30.00		(154.50)		
03/02/2023	TRANSACT FUNDS TFR TO WATKINS SUPERANNUA TD [WATKINS SUPER FU LOAN PAYMENT]		160.00	5.50		
28/02/2023	DEBIT INTEREST	0.05		5.45		
28/02/2023	LOAN ACCOUNT FEE	30.00		(24.55)		
31/03/2023	DEBIT INTEREST	0.15		(24.70)		
29/04/2023	DEBIT INTEREST	0.15		(24.85)		
31/05/2023	DEBIT INTEREST	0.16		(25.01)		
30/06/2023	DEBIT INTEREST	0.16		(25.17)		
30/06/2023	CLOSING BALANCE			(25.17)		
		271.88	3,636.34			

Macquarie Cash Management Account

MACQUARIE BANK LIMITED ABN 46 008 583 542

AFSL 237502

ւրիկերինեներիներիներիներիներին 322067

047

WATKINS SUPERANNUATION PTY LTD PO BOX 490 **BIRDWOOD SA 5234**



enquiries 1800 806 310 transact@macquarie.com www.macquarie.com.au

> GPO Box 2520 Sydney, NSW 2001

> 1 Shelley Street Sydney, NSW 2000



account name WATKINS SUPERANNUATION PTY LTD ATF WATKINS SUPERANNUATION FUND account no. 963126677

	transaction	description	debits	credits	balance
30.12.22		OPENING BALANCE			69,136.12
03.01.23	Deposit	CBA CE Property Group		1,533.23	70,669.35
03.01.23	Direct debit	QBE INSUR0516683 161U037063BPK	74.36		70,594.99
06.01.23	Deposit	ATO ATO005000017451464		6,168.04	76,763.03
16.01.23	Deposit	QUICKSUPER QUICKSPR3388926006		1,938.48	78,701.51
30.01.23	Deposit	QUICKSUPER QUICKSPR3398477812		1,292.32	79,993.83
31.01.23	Interest	MACQUARIE CMA INTEREST PAID*		134.18	80,128.01
31.01.23	Direct debit	QBE INSUR0527989 161U037063BPK	74.36		80,053.65
03.02.23	Funds transfer	TRANSACT FUNDS TFR TO WATKINS SUPERANNUA	160.00		79,893.65
15.02.23	Deposit	CBA CE Property Group		1,375.00	81,268.65
16.02.23	Deposit	QUICKSUPER QUICKSPR3411756496		1,292.32	82,560.97
24.02.23	Deposit	GOODMAN GROUP FEB23/00822277		25.50	82,586.47

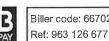
how to make a transaction

online Log in to www.macquarie.com.au/personal

by phone Call 133 275 to make a phone transaction

transfers from another bank account Transfer funds from another bank to this account: BSB 182 512 ACCOUNT NO. 963126677

deposits using BPay From another bank



Biller code: 667022



30

Macquarie Cash Management Account



account name WATKINS SUPERANNUATION PTY LTD ATF WATKINS SUPERANNUATION FUND account no. 963126677

	transaction	description	debits	credits	balance
28.02.23	Interest	MACQUARIE CMA INTEREST PAID*		126.16	82,712.63
28.02.23	Deposit	JHG DIVIDEND FEB23/00822720		31.92	82,744.55
01.03.23	Direct debit	QBE INSUR0540333 161U037063BPK	74.36		82,670.19
10.03.23	Deposit	WHC DIVIDEND MAR23/00810650		172.80	82,842.99
15.03.23	Deposit	QUICKSUPER QUICKSPR3431513626		1,292.32	84,135.31
15.03.23	BPAY	BPAY TO TAX OFFICE PAYMENTS	1,898.00		82,237.31
15.03.23	BPAY	BPAY TO MID MURRAY COUNCIL	444.00		81,793.31
15.03.23	BPAY	BPAY TO SA WATER	155.34		81,637.97
16.03.23	Deposit	APA DST 001290109327		59.80	81,697.77
17.03.23	Deposit	EHE ITM DIV 001291662022		25.72	81,723.49
20.03.23	Deposit	CBA CE Property Group		3,349.34	85,072.83
23.03.23	Deposit	IAG DIVIDEND PYT INT23/01380971		22.44	85,095.27
24.03.23	Deposit	AGL PAYMENT AUI23/00861205		11.84	85,107.11
28.03.23	Deposit	WESFARMERS LTD INT23/01063686		49.28	85,156.39
30.03.23	Deposit	CBA DIV 001291559449		63.00	85,219.39
30.03.23	Deposit	BHP GROUP DIV AI387/00423027		96.82	85,316.21
31.03.23	Interest	MACQUARIE CMA INTEREST PAID*		152.47	85,468.68
31.03.23	Direct debit	QBE INSUR0553108 161U037063BPK	74.36		85,394.32
05.04.23	Deposit	WOODSIDE FIN22/00921770		172.35	85,566.67
06.04.23	Deposit	ATLAS ARTERIA APR23/00814396		71.00	85,637.67
11.04.23	Deposit	DOW DIVIDEND AU!23/00816173		17.50	85,655.17
13.04.23	Deposit	Brambles Limited S00095554105		29.69	85,684.86
14.04.23	Deposit	QBE DIVIDEND 22FPA/00840544		25.20	85,710.06
20.04.23	Deposit	RIO TINTO LTD AUF22/00167899		91.42	85,801.48
28.04.23	Interest	MACQUARIE CMA INTEREST PAID*		147.84	85,949.32
02.05.23	Direct debit	QBE INSUR0564690 161U037063BPK	74.36		85,874.96
10.05.23	Deposit	QUICKSUPER QUICKSPR3472990853		1,292.32	87,167.28

continued on next

³²²⁰⁶⁷

Macquarie Cash Management Account



account name WATKINS SUPERANNUATION PTY LTD ATF WATKINS SUPERANNUATION FUND account no. 963126677

	transaction	description	debits	credits	balance
10.05.23	Deposit	CBA CE Property Group		1,375.00	88,542.28
31.05.23	Interest	MACQUARIE CMA INTEREST PAID*		186.14	88,728.42
31.05.23	Deposit	JHG DIVIDEND MAY23/00822355		33.15	88,761.57
31.05.23	Direct debit	QBE INSUR0576268 161U037063BPK	74.36		88,687.21
05.06.23	BPAY	BPAY TO SA WATER	166.92		88,520.29
05.06.23	BPAY	BPAY TO MID MURRAY COUNCIL	222.00		88,298.29
14.06.23	Deposit	CBA CE Property Group		1,763.92	90,062.21
15,06.23	Deposit	QUICKSUPER QUICKSPR3500523543		3,230.80	93,293.01
27.06.23	Deposit	WBC DIVIDEND 001296479413		62.30	93,355.31
30.06.23	Interest	MACQUARIE CMA INTEREST PAID*		192.18	93,547.49
30.06.23	Funds transfer	Valuation	1,100.00		92,447.49
		CLOSING BALANCE AS AT 30 JUN 23	4,592.42	27,903.79	92,447.49

* Stepped interest rates for the period 31 December to 21 February: balances \$0.00 to \$4,999.99 earned 2.00% balances \$5,000.00 and above earned 2.00% pa (53 days); 22 February to 21 March: balances \$0.00 to \$4,999.99 earned 2.10% balances \$5,000.00 and above earned 2.10% pa (28 days); 22 March to 18 May: balances \$0.00 to \$4,999.99 earned 2.25% balances \$5,000.00 and above earned 2.25% pa (58 days); 19 May to 22 June: balances \$0.00 to \$4,999.99 earned 2.50% balances \$5,000.00 and above earned 2.50% pa (35 days); 23 June to 30 June: balances \$0.00 to \$4,999.99 earned 2.75% balances \$5,000.00 and above earned 2.75% pa (8 days)

3

÷,

Macquarie Cash Management Account

MACQUARIE BANK LIMITED ABN 46 008 583 542

AFSL 237502

ւսկիրընկունինեն կեն 308587

047

WATKINS SUPERANNUATION PTY LTD PO BOX 490 **BIRDWOOD SA 5234**



enquiries 1800 806 310 transact@macquarie.com www.macquarie.com.au

> GPO Box 2520 Sydney, NSW 2001

> 1 Shelley Street Sydney, NSW 2000

account balance \$69,136.12

as at 30 Dec 22

account name WATKINS SUPERANNUATION PTY LTD ATF WATKINS SUPERANNUATION FUND account no. 963126677

	transaction	description	debits	credits	balance
30.06.22		OPENING BALANCE			74,499.82
01.07.22	Deposit	ANZ DIVIDEND A073/00667758		54.72	74,554.54
01.07.22	Direct debit	QBE INSUR0442418 161U037063BPK	67.08		74,487.46
12.07.22	Funds transfer	TRANSACT FUNDS TER TO MURRAY PEST CONTRO	814.00		73,673.46
12.07.22	BPAY	BPAY TO TAX OFFICE PAYMENTS	1,861.00		71,812.46
13.07.22	Deposit	QUICKSUPER QUICKSPR3250166510		1,846.16	73,658.62
25.07.22	Funds transfer	PP TO WATKINS SUPERANNUATION FUND	500.00		73,158.62
29.07.22	Interest	MACQUARIE CMA INTEREST PAID*		22.71	73,181.33
02.08.22	Direct debit	QBE INSUR0455296 161U037063BPK	67.08		73,114.25
08.08.22	Deposit	CBA CE Property Group		1,375.00	74,489.25
24.08.22	Deposit	JHG DIVIDEND AUG22/00823366		31.93	74,521.18
25,08.22	Deposit	QUICKSUPER QUICKSPR3283305235		1,292.30	75,813.48

how to make a transaction

online Log in to www.macquarie.com.au/personal

by phone Call 133 275 to make a phone transaction

transfers from another bank account Transfer funds from another bank to this account: BSB 182 512 ACCOUNT NO. 963126677

deposits using BPay From another bank



Biller code: 667022

continued on next

36

.

Macquarie Cash Management Account



account name WATKINS SUPERANNUATION PTY LTD ATF WATKINS SUPERANNUATION FUND account no. 963126677

	transaction	description	debits	credits	balance
25.08.22	Deposit	GOODMAN GROUP AUG22/00821522		25.50	75,838.98
25.08.22	Funds transfer	PP TO WATKINS SUPERANNUATION FUND	500.00		75,338.98
31.08.22	Interest	MACQUARIE CMA INTEREST PAID*		50.02	75,389.00
31.08.22	Direct debit	QBE INSUR0467006 161U037063BPK	67.08		75,321.92
01.09.22	Deposit	ANZ PREMIUM RPPA1/01011388		24.60	75,346.52
08.09.22	Deposit	CBA CE Property Group		1,375.00	76,721.52
08.09.22	Funds transfer	TRANSACT FUNDS TFR TO WATKINS SUPERANNUA	2,476.34	_	74,245.18
08.09.22	BPAY	BPAY TO REVSA - ESL	149.00		74,096.18
08.09.22	BPAY	BPAY TO MID MURRAY COUNCIL	222.05		73,874.13
08.09.22	BPAY	BPAY TO SA WATER	169.43		73,704.70
14.09.22	Deposit	APA DST 001281267742		64.40	73,769.10
15.09.22	Deposit	ALUMINA LIMITED SEP22/00838135		52.60	73,821.70
16.09.22	Deposit	WHC DIVIDEND SEP22/00808895		216.00	74,037.70
21.09.22	Deposit	IAG DIVIDEND PYT FIN22/01215562		18.70	74,056.40
21.09.22	Deposit	RIO TINTO LTD AUI22/00172006		107.44	74,163.84
23.09.22	Deposit	QBE DIVIDEND FPA22/00843073		7.56	74,171.40
23.09.22	Deposit	BHP GROUP DIV AF386/00431725		181.18	74,352.58
23.09.22	Deposit	QUICKSUPER QUICKSPR3305422451		1,292.30	75,644.88
27.09.22	Deposit	AGL PAYMENT AUF22/00882297		14.80	75,659.68
28.09.22	Deposit	DOW DIVIDEND AUF22/00815828		42.00	75,701.68
29.09.22	Deposit	CBA FNL DIV 001281051506		63.00	75,764.68
30.09.22	Interest	MACQUARIE CMA INTEREST PAID*		66.08	75,830.76
30.09.22	BPAY	BPAY TO ASIC	146.00		75,684.76
03.10.22	Deposit	ATLAS ARTERIA OCT22/00814722		71.00	75,755.76
03.10.22	Direct debit	QBE INSUR0480014 161U037063BPK	140.52		75,615.24
06.10.22	Deposit	WESFARMERS LTD FIN22/01067707		56.00	75,671.24
06.10.22	Deposit	WOODSIDE INT22/00903119		127.96	75,799.20

continued on next

. .

42

Macquarie Cash Management Account



account name WATKINS SUPERANNUATION PTY LTD ATF WATKINS SUPERANNUATION FUND account no. 963126677

	transaction	description	debits	credits	balance
12.10.22	BPAY	BPAY TO ASIC	377.00		75,422.20
13.10.22	Deposit	Brambles Limited S00095554105		28.98	75,451.18
19.10.22	Deposit	CBA CE Property Group		1,915.48	77,366.66
20.10.22	Deposit	QUICKSUPER QUICKSPR3326706033		1,292.30	78,658.96
25.10.22	BPAY	BPAY TO TAX OFFICE PAYMENTS	1,898.00		76,760.96
31.10.22	Interest	MACQUARIE CMA INTEREST PAID*		90.59	76,851.55
01.11.22	Direct debit	QBE INSUR0492058 161U037063BPK	74.36		76,777.19
14.11.22	Deposit	CBA 203 CE Property		1,375.00	78,152.19
15.11.22	Deposit	QUICKSUPER QUICKSPR3346513017		1,292.32	79,444.51
23.11.22	Deposit	JHG DIVIDEND NOV22/00823060		34.76	79,479.27
30.11.22	Interest	MACQUARIE CMA INTEREST PAID*		104.70	79,583.97
01.12.22	Direct debit	QBE INSUR0504715 161U037063BPK	74.36		79,509.61
01.12.22	Direct debit	TAL Life Limited 1535124-C5361600	1,953.16		77,556.45
05.12.22	Direct debit	ZURICH AUST LTD E307512 35	5,350.57		72,205.88
07.12.22	Deposit	CBA CE Property Group		1,375.00	73,580.88
15.12.22	Deposit	ANZ DIVIDEND A074/00665976		56.24	73,637.12
16.12.22	Funds transfer	TRANSACT FUNDS TFR TO PDK FINANCIAL SYNE	3,520.00		70,117.12
16.12.22	Funds transfer	TRANSACT FUNDS TFR TO PDK FINANCIAL SYNE	990.00		69,127.12
16.12.22	BPAY	BPAY TO SA WATER	158.23		68,968.89
20.12.22	Deposit	WBC DIVIDEND 001286574823		56.96	69,025.85
30.12.22	Interest	MACQUARIE CMA INTEREST PAID*		110.27	69,136.12

61800 - Distributions Receivable

2023 Financial Year

Preparer Kelly Fu	Reviewer Kelly Fu	Status	s Completed	
Account Code	Description	CY Balance	LY Balance	Change
APA.AX	Apa Group	\$2.37	\$2.63	(9.89)%
GMG.AX	Goodman Group	\$25.50	\$25.50	0%
	TOTAL	CY Balance	LY Balance	
		\$27.87	\$28.13	

Supporting Documents

- ° General Ledger Report
- ° 61800 APA_Distribution_Advice_2023_09_13.pdf APA.AX
- ° 61800 GMG_Payment_Advice_2023_08_25.pdf GMG.AX

Standard Checklist

Review aging of amounts receivable and comment on any delay in payment.

Watkins Superannuation Fund General Ledger

As at 30 June 2023

Transaction Date	Description	Units	Debit	Credit	Balance \$
stributions Re	eceivable (61800)				
<u>Apa Group (A</u>	PA.AX)				
01/07/2022	Opening Balance				2.63 DR
14/09/2022	APA DST 001281267742 DVND 56 [Amount Receivable ref 204347333]			2.63	0.00 DR
30/06/2023	APA.AX Year End Accrual		2.37		2.37 DR
			2.37	2.63	2.37 DR
Goodman Gro	oup (GMG.AX)				
01/07/2022	Opening Balance				25.50 DR
25/08/2022	GOODMAN GROUP AUG22/00821522 DVND 56 [Amount Receivable ref 203662167]			25.50	0.00 DR
30/06/2023	GMG.AX Year End Accrual		25.50		25.50 DR
			25.50	25.50	25.50 DR

Total Debits: 27.87

Total Credits: 28.13



APA Group Limited

APA Group

APA Infrastructure Trust APA Investment Trust ACN 091 344 704 AFSL 239927 ARSN 091 678 778 ARSN 115 585 441 All Registry communications to: C/- Link Market Services Limited Locked Bag A14, Sydney South, NSW 1235 Telephone : +61 1800 992 312 ASX Code: APA Email: apagroup@linkmarketservices.com.au Website: www.linkmarketservices.com.au

Distribution Statement

1,111111111111111111111111111111111111				
	Payment date:	13 September 2023		
	Record date:	30 June 2023		
<watkins a="" c="" fund="" super=""> PO BOX 490</watkins>	Reference No: X******8901			
BIRDWOOD SA 5234	TFN/ABN RECEI	ED AND RECORDED		

Distribution details for the period 1 January 2023 to 30 June 2023

Stapled Security Component	Securities	Distribution per Security	Unfranked Dividend	Franked Dividend	Tax Deferred Distribution	Trust Distribution /Interest	Gross Amount	Franking Credit
APA Infrastructure T	ſrust							
2024 tax year	230	\$0.216558	\$15.26	\$0.00	\$34.55	\$0.00	\$49.81	\$0.00
APA Investment Tru	st							
2023 tax year	230	\$0.010285	\$0.00	\$0.00	\$0.00	\$2.37	\$2.37	\$0.00
2024 tax year	230	\$0.063157	\$0.00	\$0.00	\$14.52	\$0.00	\$14.52	\$0.00
Total	230	\$0.290000	\$15.26	\$0.00	\$49.07	\$2.37	\$66.70	\$0.00
					Ne	et Amount:	\$66.70	

DISTRIBUTION REMITTED TO:

MACQUARIE BANK 1 SHELLEY STREET SYDNEY NSW 2000 WATKINS SUPERANNUATION PTY LTD A BSB: 182-512 ACC: *****6677 DIRECT CREDIT REFERENCE NO.: 001300366749

Any unfranked or franked dividend paid by APA Infrastructure Trust (APA Infra), together with the franking credit should be included in your tax return as assessable income. APA Infra is paying an unfranked dividend of 6.63 cents per security. Any trust distribution from APA Investment Trust should be included in your tax return as non-primary production income from trusts. Any tax deferred return component will reduce the cost base of your security for capital gains tax purposes and in certain circumstances may result in an assessable capital gain. Your annual tax statement in respect of the year ending 30 June 2023 will be issued to you after the financial year end. The annual tax statement contains information to assist you in preparing your income tax return.

APA Group has provided a notice for the purpose of subdivision 12-H of the Taxation Administration Act 1953, on the Distribution details page of the website www.apa.com.au. If you have any queries regarding taxation issues, please consult your tax advisor.

You may update your details by visiting the Link Market Services Limited website at www.linkmarketservices.com.au.

Please retain in a safe place as a charge may be levied for replacement.

109048061979 027061 25 August 2023



Dear Securityholder

Distribution and Annual Tax Statement

We are pleased to confirm your distribution of 15.00 cents per security for the six months ended 30 June 2023. Enclosed is the Payment Advice, your Annual Tax Statement and Tax Return Guide which provides summarised tax information to assist you in completing your income tax return.

Annual Report and Sustainability Report

Our 2023 Annual Report details our financial performance for the year, while our 2023 Sustainability Report provides an overview of our environmental, social and governance initiatives. Both will be available at www.goodman.com from 28 September 2023.

Should you have any questions, please call our dedicated information line on 1300 723 040 (within Australia) or +61 3 9415 4043 (outside Australia).

Yours faithfully

Gregory Goodman Group Chief Executive Officer

Goodman Group Goodman Limited | ABN 69 000 123 071 Goodman Funds Management Limited | ABN 48 067 796 641 | AFSL Number 223621 as responsible entity of Goodman Industrial Trust | ARSN 091213 839

The Hayesbery, 1-11 Hayes Road, Rosebery NSW 2018 | GPO Box 4703, Sydney NSW 2001 Australia Tel +61 2 9230 7400 | Fax +61 2 9230 7444

Goodman Logistics (HK) Limited | Company No. 1700359 | ARBN 155 911 149 | a Hong Kong company with limited liability Suite 901, Three Pacific Place, 1 Queen's Road East, Hong Kong | Tel +852 2249 3100 | Fax +852 2525 2070



Goodman Group

Goodman Limited ABN 69 000 123 071 Goodman Funds Management Limited ABN 48 067 796 641; AFSL Number 223621 As Responsible Entity for Goodman Industrial Trust ARSN 091 213 839 Goodman Logistics (HK) Limited Company No. 1700359; ARBN 155 911 149 A Hong Kong company with limited liability

018723 047 GMG WATKINS SUPERANNUATION PTY LTD <WATKINS SUPER FUND A/C> PO BOX 490 **BIRDWOOD SA 5234**

Update your information:



Online: www.computershare.com.au/easyupdate/gmg

By Mail: \triangleright Computershare Investor Services Pty Limited GPO Box 2975 Melbourne Victoria 3001 Australia

Enquiries:

(within Australia) 1300 723 040 (international) 61 3 9415 4043

Holder no.: ASX code: TFN/ABN status: Record date: Payment date: Ref number:

HIN WITHHELD GMG Quoted 30 June 2023 25 August 2023 822187

Goodman Group Payment Advice

For the half year ended 30 June 2023

Goodman Limited Dividend								
Dividend rate cents per share	Number of securities	Unfranked amount	Franked amount	Franking credit				
N/A	N/A 170 N/A N/A N/A							
Goodman Industrial Trust Distribution								

	9				
Distribution rate cents per unit	Number of securities	Australian income	Interest income	Franked distribution	Franking credit
10 cents	170	\$0.00	\$0.43	\$0.41	\$0.18
Unfranked distribution	Foreign income	Concessional capital gain	Discounted capital gain	Capital gain other	Tax deferred
\$0.00	\$0.00	\$7.07	\$7.07	\$0.00	\$2.02

Goodman Logistics (HK) Limited Dividend

Dividend rate cents per CDI	Number of securities	Amount
5 cents	170	\$8.50

Taxable components are indicative only with actual figures provided in the enclosed 2023 Annual Tax Statement.

For the purposes of subdivision 12-H of Schedule 1 of the Taxation Administration Act 1953 (Cth), Total gross payment (AUD):

this distribution includes a 'fund payment' of \$14.14 in respect of the income year ended 30 June 2023. Further details on the 'fund payment' are available on www.goodman.com

Periodic	Statement
i onoaio	otatomont

The Goodman Group Periodic Statement is available at

www.goodman.com/investor-centre

Note 1: You should retain this statement to assist you in preparing your tax return.

Note 2: If you require your payment to be re-issued, you may be charged an administration fee which will be deducted from your payment.

Your payment instruction

MACQUARIE BANK LTD BSB: 182-512 Account number: XXXXXX77

Amount deposited

(AUD)\$25.50

\$25.50

\$0.00

\$25.50

If payment cannot be made to the above instruction, a cheque will be forwarded to your registered address.

Total tax withheld (AUD):

Total net payment (AUD):

77250 - Real Estate Properties (Australian - Non Residential)

2023 Financial Year

Preparer Kelly F	ū	Reviewer Kelly	/ Fu	Status		
Account Code	Description	CY Units	CY Balance	LY Units	LY Balance	Change
WATKINS11	67 Randell Street, Mannum SA 5238	1.000000	\$220,000.00	1.000000	\$206,000.00	6.8%
	TOTAL	CY Units	CY Balance	LY Units	LY Balance	
		1.000000	\$220,000.00	1.000000	\$206,000.00	

Supporting Documents

- Investment Movement Report Report
- General Ledger Report
- ° CT V5270 F800 67 Randell St, Mannum SA 5238.pdf
- Property Valuation Report 29.6.2023.pdf
- ° 2023 Trustee Declaration Business Property.pdf

Standard Checklist

Attach copies of Purchase or Sale contracts if property was purchased or disposed of during the year.

- Attach copy of current certificate of title.
- Attach Declaration of Trust
- Ensure all Investments are valued correctly at June 30
- Ensure the investment is in accordance with the Fund's investment strategy
- Ensure the investment is in accordance with the SIS Act

Watkins Superannuation Fund General Ledger

As at 30 June 2023

Transaction Date	Description	Units	Debit	Credit	Balance \$
Real Estate Pro	<u>perties (Australian - Non Residential) (77250)</u>				
67 Randell St	reet, Mannum SA 5238 (WATKINS11)				
01/07/2022	Opening Balance	1.00			206,000.00 DR
30/06/2023	Revaluation - 30/06/2023 @ \$220,000.000000 (Exit) - 1.000000 Units on hand		14,000.00		220,000.00 DR
		1.00	14,000.00		220,000.00 DR

Total Debits: 14,000.00

Total Credits: 0.00

Investment Opening Bal		lance	Additio	าร		Disposals		Closing Balance		
	Units	Cost	Units	Cost	Units	Cost	Accounting Profit/(Loss)	Units	Cost	Market Value
Bank Accounts										
Macquarie Ca	ash Management	***6677								
		74,499.82		44,115.35		(26,167.68)			92,447.49	92,447.49
		74,499.82		44,115.35		(26,167.68)			92,447.49	92,447.49
Real Estate Prop	perties (Australia	n - Non Residential))							
WATKINS11	- 67 Randell Stree	et, Mannum SA 5238								
	1.00	214,123.67						1.00	214,123.67	220,000.00
	_	214,123.67							214,123.67	220,000.00
Shares in Listed	l Companies (Au	stralian)								
AGL.AX - AG	L Energy Limited.									
	148.00	2,333.14						148.00	2,333.14	1,599.88
AWC.AX - Alu	umina Limited									
	860.00	2,306.60						860.00	2,306.60	1,191.10
ANZ.AX - AN	Z Group Holdings	Limited								
	76.00	2,688.94						76.00	2,688.94	1,801.96
BHP.AX - BH	P Group Limited									
	71.00	2,158.65						71.00	2,158.65	3,194.29
BXB.AX - Bra	mbles Limited									
	168.00	1,930.26						168.00	1,930.26	2,420.88
CBA.AX - Co	mmonwealth Banl	k Of Australia.								
	30.00	2,743.50						30.00	2,743.50	3,008.10
DOW.AX - Do	owner Edi Limited									
	350.00	2,680.55						350.00	2,680.55	1,438.50

Investment	Opening Bal	lance	Additions		D	isposals		C	osing Balance	
	Units	Cost	Units	Cost	Units	Cost	Accounting Profit/(Loss)	Units	Cost	Market Value
EHE.AX - Est	tia Health Limited									
	695.00	1,885.08						695.00	1,885.08	2,057.20
IAG.AX - Insu	urance Australia G	roup Limited								
	374.00	2,265.15						374.00	2,265.15	2,131.80
JHG.AX - Jar	nus Henderson Gr	oup Plc								
	57.00	2,114.32						57.00	2,114.32	2,356.95
QBE.AX - QB	BE Insurance Grou	p Limited								
	84.00	1,084.12						84.00	1,084.12	1,316.28
RIO.AX - RIC	Tinto Limited									
	28.00	2,013.72						28.00	2,013.72	3,211.32
WES.AX - We	esfarmers Limited									
	56.00	1,535.92						56.00	1,535.92	2,763.04
WBC.AX - W	estpac Banking Co	orporation								
	89.00	3,400.61						89.00	3,400.61	1,899.26
WHC.AX - W	hitehaven Coal Lir	mited								
	540.00	1,892.80						540.00	1,892.80	3,623.40
WDS.AX - W	oodside Energy G	roup Ltd								
	80.00	2,412.90						80.00	2,412.90	2,755.20
		35,446.26							35,446.26	36,769.16
Unite in Listed I	Jnit Trusts (Austı									,
	-	lanany								
APA.AX - Apa	a Group 230.00	2,034.40						230.00	2,034.40	2,228.70
		2,004.40						200.00	2,004.40	2,220.70
ALX.AX - Atla		1 400 00						255.00	1 400 00	0.004 55
	355.00	1,428.98						355.00	1,428.98	2,204.55

Investment	Investment Opening Balance		Additions			Disposals		C	osing Balance	
	Units	Cost	Units	Cost	Units	Cost	Accounting Profit/(Loss)	Units	Cost	Market Value
GMG.AX - G	oodman Group									
	170.00	1,085.51						170.00	1,085.51	3,411.90
	-	4,548.89							4,548.89	7,845.15
	-	328,618.64		44,115.35		(26,167.68)			346,566.31	357,061.80



Thursday, 29 June 2023

Mrs Deann Watkins c\- Watkins Superannuation Fund 67 Randell Street MANNUM SA 5238

Dear Deann,

Re:Valuation for Taxation PurposesClient:Watkins Superannuation Fund SMSFProperty:67 Randell Street, Mannum, SA, 5238

Further to your instructions, we have conducted a valuation of the above-mentioned property for the purposes of determining its market value as at the 22 June 2023. We understand this valuation advice is to be used for taxation purposes and has been prepared in accordance with the Australian Taxation Office's - *Market Valuation for Tax Purposes*.

Market Value is defined by the International Valuation Standards Council as;

"The estimated amount for which an asset should exchange on the date of valuation between a willing buyer and willing seller in an arm's length transaction after proper marketing wherein the parties had each acted knowledgeably, prudently, and without compulsion."

This valuation reflects the asset(s) highest and best use and has been conducted using the following valuation methodology:

Sales Comparison Approach

This comparative approach considers the sales of similar or substitute properties and related market data and establishes a value estimate by processes involving comparison. In general, a property being valued (a subject property) is compared with sales of similar properties that have been transacted in the market. Listings and offerings may also be considered.

In undertaking this valuation, we have taken into account market evidence, including the state of the property market and relevant sub-markets as at the date of valuation.

Legal Description

The subject property comprises the whole of the land contained in certificate of title register book volume 5270 folio 800, being allotment 5 in filed plan 147820. The property is unencumbered, and the registered proprietor is Watkins Superannuation Fund.

The above subject property falls within the bounds of the Mid Murray Council and is included within a Township Main Street zone. The land-use appears to be a permissible development under this regulation.

Valuation Advice - June 23

Property Description

The subject property comprises a mid 20th century retail and office building. The premise is disposed as front reception, two partitioned offices with kitchenette and toilet facility. Construction is of concrete and timber floors with mainly carpet overlays, stone and brick external walls with extensive shopfront glazing, masonry and stud internal walls, pitched iron clad roof and plaster ceilings. The building has an approximate gross floor area of 88 square metres.

The utility of the rear yard is limited due to the steep incline to Anna Street, which provides no access to the property. However, the building has immediate frontage to the main street of Mannum. Total site area is approximated at 260 square metres and does not provide off-street parking.

Valuation Opinion

We highlight this valuation has been conducted by a qualified and certified valuer who is a member of an approved industry regulating body and Liquid Pacific is a registered tax agent (No. 82978009). Liquid Pacific's opinion of the market value of the subject property as at 22 June 2023 is:

Two Hundred and Twenty Thousand Dollars (\$220,000)

All values are exclusive of GST

We trust this letter of advice meets with your expectations and should you require further detail please do not hesitate to contact us.

Yours sincerely

Kelly Mathews Senior Valuer Certified Practising Valuer, AAPI (CPV)

<u>Martin Burns</u> Managing Valuer Chartered Valuer MRICS API (CPV)

Watkins Superannuation Fund SMSF

Valuation Advice - June 23

DEFINITIONS & QUALIFICATIONS

This valuation remains the property of Liquid Pacific. Values herein are certified for use by the client for the purpose described herein and only for the currency of the valuation period. Any values (including market value, fair value, insurance value, asset quantities, total and remaining life estimates) established by Liquid Pacific for this project cannot be transferred to or relied upon by other parties for any other purpose, including and especially valuer(s) or any entity seeking to undertake a valuation of the asset base to confirm or update asset values.

Market Value

For the purposes of this valuation Market Value is defined as;

The estimated amount for which an asset should exchange on the date of valuation between a willing buyer and willing seller in an arm's length transaction after proper marketing wherein the parties had each acted knowledgeably, prudently, and without compulsion.

Fair Value

For the purposes of this valuation Fair Value is defined as;

".... the price that would be received to sell an asset or paid to transfer a liability in an orderly transaction between market participants at the measurement date."

Insurance Value

For the purposes of this valuation Insurance Value is defined as;

"The actual costs of replacement or reinstatement of assets, assuming a total loss; by similar property in a condition equal to; but not more extensive than its condition when new."

Scope

We have not carried out a structural survey of the improvements, and any opinion given as to the condition of any improvements on the property is not given in the capacity as an expert. This report is not a structural survey. We have not examined the improvements for signs of timber infestation. This report does not make any allowance for contamination or pollution of the land which may have occurred because of past usage, with the exception of those noted in the body of the report. Consequently, should any of these matters be found to exist, the report should be referred to Liquid Pacific for reappraisal.

Valuations conducted at 'Fair Value' have been done so for statutory reporting purposes only and in most cases under the assumption of continuing use whereby the client has no intention to cease operations or liquidate. Valuations contained herein are not to be relied upon for any other purpose than to meet the reporting requirements of the entity as set-out in Australia Accounting Standards. Liquid Pacific accepts no liability for use of the enclosed 'Fair Values' for any other purpose whatsoever.

Market Forces

Real estate values vary from time to time in response to changing market circumstances and it should therefore be noted that this valuation is based on available information leading up to the date of valuation. No warranty can be given as to the maintenance of this value into the future. It is recommended that the valuation be reviewed periodically.

Information

Assumptions are a necessary part of this valuation. Liquid Pacific adopts assumptions because some matters are not capable of accurate calculation, or fall outside the scope of our expertise, or instructions. The risk that any of the assumptions adopted in this document may be incorrect should be taken into account. Whilst reasonable care is taken to ensure that assumptions are soundly based, Liquid Pacific does not warrant or represent that the assumptions on which this valuation is based are accurate, correct, or particularly reflect Liquid Pacific's professional opinion. This document contains information which is directly derived from other sources without verification by us including but not limited to tenancy schedules, planning documents and environmental or other expert reports. Further, the information is not adopted by Liquid Pacific as our own, even where it is used in our calculations.

Valuation Advice - June 23



()

Where the content of this document has been derived, in whole or in part, from outside sources, Liquid Pacific does not warrant or represent that such information is accurate or correct. To the event that this document includes any statement as to a future matter, that statement is provided as an estimate and/or opinion based on the information known to Liquid Pacific at the date of this document. Liquid Pacific does not warrant that such statements are accurate or correct.

Whilst reasonable efforts are made to eliminate sales from our analysis that do not conform with the definition of value contained herein, Liquid Pacific cannot warrant the veracity of sales upon which our judgments are based.

Goods and Services Tax

Goods and Services Tax (GST) became law in July 1999 and commenced operation on the 1st July 2000. As at this date rental payments for non-residential leases generally became subject to GST except where deferred under transitional provisions. The sale of property may also be subject to GST, the amount of tax payable being subject to the tax status of the parties, available input tax credits and the operation of the Margin Scheme and Transitional Arrangements. We advise that Liquid Pacific have made no allowance in our valuation for any impact of the GST on passing or imputed rentals paid and/or received by the parties. Where this valuation is based on analysis of recent market transactions it is unclear whether the market is influenced by GST. This valuation has being calculated on a GST exclusive basis.

Restrictions

This report and its findings have been presented to the Instructing Party for the sole purpose of delivering a valuation outcome. All information utilised to derive the valuation outcome provided in this report and which supports or is incidental to the valuation conclusion does not form part of the service provision and may not be relied upon by the Instructing Party for any other purposes. The contents of this report may not be used or relied upon by the Instructing Party for any purpose until clear authority is provided in writing by an authorised member of Liquid Pacific. In addition, neither the whole nor any part of this report, including restatement of values nor any reference thereto may be included in any published document, circular or statement or published in any way without the written approval of Liquid Pacific as to the form and context in which it may appear. Upon release, this report is for the use of and may be relied upon only by the Instructing Party. No other party is entitled to use or rely on the whole or any part of the contents of this report and Liquid Pacific shall accept no liability to any party that does so. If this report and its findings are provided to meet financial reporting purposes, then this valuation may only be relied upon to fulfill those regulatory requirements and cannot be relied upon by the Instructing Party to make decisions regarding the assets the subject of the analysis, provided that the Instructing Party adopts prudent practices and reasonable due diligence.

Insurers Mandatory Clauses

This valuation is current as at the date of valuation only. The value assessed herein may change significantly and unexpectedly over a relative short period (including as a result of general market movements or factors specific to the particular property). We do not accept liability for losses arising from such subsequent changes in value. Without the general scope of the above comment, we do not assume responsibility or accept any liability where this valuation is relied upon after the expiration of 3 months from the date of the valuation, or such earlier date if you become aware of any factors that have any effect on the valuation.

(If applicable) This valuation is prepared on the assumption that the lender as referred to in the valuation report (and no other) may rely on the valuation for mortgage finance purposes and the lender has compiled with its own lending guidelines as well as prudent finance industry lending practices, and has considered all prudent aspects of credit risk for any potential borrower, including the borrowers liability to service and repay any mortgage loan. Further, the valuation is prepared on the assumption that the lender is providing mortgage finance at a conservative and prudent loan to value ratio.



20231010005392

Certificate of Title

Title Reference	CT 5270/800
Status	CURRENT
Easement	NO
Owner Number	7096290*
Address for Notices	PO BOX 490 BIRDWOOD 5234
Area	NOT AVAILABLE

Estate Type

Fee Simple

Registered Proprietor

WATKINS SUPERANNUATION BARE CUSTODIAN PTY. LTD. (ACN: 601 123 951) OF PO BOX 490 BIRDWOOD SA 5234

Description of Land

ALLOTMENT 5 FILED PLAN 147820 IN THE AREA NAMED MANNUM HUNDRED OF FINNISS

Last Sale Details

Dealing Reference	TRANSFER (T) 12208378
Dealing Date	02/10/2014
Sale Price	\$200,000
Sale Type	TRANSFER FOR FULL MONETARY CONSIDERATION

Constraints

Encumbrances

Dealing Type	Dealing Number	Beneficiary	
MORTGAGE	12208379	WESTPAC BANKING CORPORATION	

Stoppers

NIL

Valuation Numbers

Valuation Number	Status	Property Location Address
7111710007	CURRENT	67 RANDELL STREET, MANNUM, SA 5238

Notations

Dealings Affecting Title

Land Services SA



Title and Valuation Package 10/10/2023 01:16PM

20231010005392

NIL

Notations or	n Plan
--------------	--------

NIL

Registrar-General's Notes

NIL

Administrative Interests

NIL

Valuation Record

Valuation Number	7111710007
Туре	Site & Capital Value
Date of Valuation	01/01/2023
Status	CURRENT
Operative From	01/07/1966
Property Location	67 RANDELL STREET, MANNUM, SA 5238
Local Government	MID MURRAY
Owner Names	WATKINS SUPERANNUATION BARE CUSTODIAN PTY. LTD.
Owner Number	7096290*
Address for Notices	PO BOX 490 BIRDWOOD 5234
Zone / Subzone	TMS - Township Main Street\\
Water Available	Yes
Sewer Available	Yes
Land Use	2280 - Real Estate Agencies
Description	REAL EST OFF
Local Government Description	Commercial - Office

Parcels

Plan/Parcel	Title Reference(s)
F147820 ALLOTMENT 5	CT 5270/800

Values

Financial Year	Site Value	Capital Value	Notional Site Value	Notional Capital Value	Notional Type
Current	\$123,000	\$215,000			
Previous	\$103,000	\$152,000			

Building Details

Land Services SA



Product
Date/Time
Customer Reference
Order ID

Title and Valuation Package 10/10/2023 01:16PM

20231010005392

Valuation Number	7111710007
Building Style	Not Available
Year Built	Not Available
Building Condition	Not Available
Wall Construction	Not Available
Roof Construction	Not Available
Equivalent Main Area	Not Available
Number of Main Rooms	Not Available

Note – this information is not guaranteed by the Government of South Australia

Land Services SA Copyright: www.landservices.com.au/copyright | Privacy: www.landservices.com.au/privacy | Terms of Use: www.landservices.com.au/sailis-terms-of-use

PRESENT:	Mark Jason Watkins and Deann Elizabeth Watkins			
TRUSTEES DECLARATION BUSINESS REAL PROPERTY:	We, Mark Jason Watkins and Deann Elizabeth Watkins, being the trustees of the Watkins Superannuation Fund, ABN: 82 239 632 267 hereby Declare , that the business real property held by the Fund situated at 67 Randell Street, Mannum SA 5238 , which is managed by Mark Jason Watkins and Deann Elizabeth Watkins is leased to a related party, as defined by the SIS Act 1993 of the trustees / members and the leasing arrangements were conducted on commercial terms on an arm's length basis pursuant to section 109 of the SIS Act 1993 during the financial year ending 30 June 2023 .			
	In support of this declaration, the trustees obtained an independent market appraisal of the rent to be charged and market value of the property, both of which are attached, as well as the, collection periods of the rent from the tenant to satisfy section 109 of the SIS Act which also included the Outgoings to be paid by the tenant as required with Commercial Leasing Agreements to address any potential breaches of Non Arm's Length Income and or Non Arm's Length Expenditure.			
CLOSURE:	All resolutions for this meeting were made in accordance with the SISA and Regulations.			
	There being no further business the meeting then closed.			
	Signed as a true record –			
	Mark Jason Watkins			

Deann Elizabeth Watkins

77600 - Shares in Listed Companies (Australian)

2023 Financial Year

Preparer Kelly Fu		Reviewer Kelly Fu		Status Completed		
Account Code	Description	CY Units	CY Balance	LY Units	LY Balance	Change
AGL.AX	AGL Energy Limited.	148.000000	\$1,599.88	148.000000	\$1,221.00	31.03%
ANZ.AX	ANZ Group Holdings Limited	76.000000	\$1,801.96	76.000000	\$1,674.28	7.63%
AWC.AX	Alumina Limited	860.000000	\$1,191.10	860.000000	\$1,259.90	(5.46)%
BHP.AX	BHP Group Limited	71.000000	\$3,194.29	71.000000	\$2,928.75	9.07%
BXB.AX	Brambles Limited	168.000000	\$2,420.88	168.000000	\$1,799.28	34.55%
CBA.AX	Commonwealth Bank Of Australia.	30.000000	\$3,008.10	30.000000	\$2,711.40	10.94%
DOW.AX	Downer Edi Limited	350.000000	\$1,438.50	350.000000	\$1,767.50	(18.61)%
EHE.AX	Estia Health Limited	695.000000	\$2,057.20	695.000000	\$1,327.45	54.97%
IAG.AX	Insurance Australia Group Limited	374.000000	\$2,131.80	374.000000	\$1,630.64	30.73%
JHG.AX	Janus Henderson Group Plc	57.000000	\$2,356.95	57.000000	\$1,908.93	23.47%
QBE.AX	QBE Insurance Group Limited	84.000000	\$1,316.28	84.000000	\$1,020.60	28.97%
RIO.AX	RIO Tinto Limited	28.000000	\$3,211.32	28.000000	\$2,875.60	11.67%
WBC.AX	Westpac Banking Corporation	89.000000	\$1,899.26	89.000000	\$1,735.50	9.44%
WDS.AX	Woodside Energy Group Ltd	80.000000	\$2,755.20	80.00000	\$2,547.20	8.17%
WES.AX	Wesfarmers Limited	56.000000	\$2,763.04	56.000000	\$2,346.96	17.73%
WHC.AX	Whitehaven Coal Limited	540.000000	\$3,623.40	540.000000	\$2,613.60	38.64%

TOTAL	CY Units	CY Balance	LY Units	LY Balance
	3706.000000	\$36,769.16	3706.000000	\$31,368.59

Supporting Documents

- Balance Review Report Report
- Investment Movement Report Report

Standard Checklist

Attach Balance Review Report

Attach copies of HIN/SRN or Chess Statements, Broker Statements, Contract Notes Corporate Action documentation and any other relevant Source Documentation

- Attach Investment Movement Report
- Ensure all Investments are valued correctly at June 30
- Ensure the investment is in accordance with the Fund's investment strategy

Watkins Superannuation Fund Balance Review Report

Investment Code	Investment Name	Holding Reference	т	hird Party Data		BGL Ledger	Registered Name
		-	Data Feed Provider	Balance Date	Balance Amount	Balance	Registered Name
60400	Bank Accounts						
MBL963126677	Macquarie Cash Management ***6677	182512963126677	BGL Bank Data Service	30/06/2023	\$ 92,255.31	\$ 92,447.49	
77250	Real Estate Properties (Australian - Non Resid	lential)					
WATKINS1	67 Randell Street, Mannum SA 5238					1.0000	
77600	Shares in Listed Companies (Australian)						
AGL.AX	AGL Energy Limited.	X*****8901	Registry Data - Computershare	30/06/2023	148.0000		WATKINS SUPERANNUATION PTY LTD <watkins SUPER FUND></watkins
AWC.AX	Alumina Limited	X*****8901	Registry Data - Computershare	30/06/2023	860.0000		WATKINS SUPERANNUATION PTY LTD <watkins SUPER FUND></watkins
ANZ.AX	ANZ Group Holdings Limited	X*****8901	Registry Data - Computershare	30/06/2023	76.0000		WATKINS SUPERANNUATION PTY LTD <watkins SUPER FUND></watkins
BHP.AX	BHP Group Limited	X*****8901	Registry Data - Computershare	30/06/2023	71.0000		WATKINS SUPERANNUATION PTY LTD <watkins SUPER FUND></watkins
BXB.AX	Brambles Limited	X*****8901	Registry Data - Boardroom	30/06/2023	168.0000		WATKINS SUPERANNUATION PTY LTD <watkins SUPER FUND A/C></watkins
CBA.AX	Commonwealth Bank Of Australia.	X*****8901	Registry Data - Link	30/06/2023	30.0000		WATKINS SUPERANNUATION PTY LTD <watkins SUPER FUND A/C></watkins
DOW.AX	Downer Edi Limited	X****8901	Registry Data - Computershare	30/06/2023	350.0000		WATKINS SUPERANNUATION

Watkins Superannuation Fund Balance Review Report

Investment Code	Investment Name	Holding Reference		Third Party Data		BGL Ledger Registered Name
			Data Feed Provider	Balance Date	Balance Amount	Balance
						PTY LTD <watkin SUPER FUND></watkin
EHE.AX	Estia Health Limited	X*****8901	Registry Data - Link	30/06/2023	695.0000	695.0000 WATKINS SUPERANNUATION PTY LTD <watkin SUPER FUND A/C></watkin
AG.AX	Insurance Australia Group Limited	X*****8901	Registry Data - Computershare	30/06/2023	374.0000	374.0000 WATKINS SUPERANNUATION PTY LTD <watkin SUPER FUND></watkin
JHG.AX	Janus Henderson Group Plc	X*****8901	Registry Data - Computershare	30/06/2023	57.0000	57.0000 WATKINS SUPERANNUATION PTY LTD <watkin SUPER FUND></watkin
QBE.AX	QBE Insurance Group Limited	X*****8901	Registry Data - Computershare	30/06/2023	84.0000	84.0000 WATKINS SUPERANNUATION PTY LTD <watkin SUPER FUND></watkin
RIO.AX	RIO Tinto Limited	X*****8901	Registry Data - Computershare	30/06/2023	28.0000	28.0000 WATKINS SUPERANNUATION PTY LTD <watkin SUPER FUND></watkin
WES.AX	Wesfarmers Limited	X*****8901	Registry Data - Computershare	30/06/2023	56.0000	56.0000 WATKINS SUPERANNUATION PTY LTD <watkin SUPER FUND></watkin
WBC.AX	Westpac Banking Corporation	X****8901	Registry Data - Link	30/06/2023	89.0000	89.0000 WATKINS SUPERANNUATION PTY LTD <watkin SUPER FUND A/C></watkin
WHC.AX	Whitehaven Coal Limited	X****8901	Registry Data - Computershare	30/06/2023	540.0000	540.0000 WATKINS SUPERANNUATION PTY LTD <watkin SUPER FUND></watkin
WDS.AX	Woodside Energy Group Ltd	X*****8901	Registry Data - Computershare	30/06/2023	80.0000	80.0000 WATKINS SUPERANNUATION PTY LTD <watkin< td=""></watkin<>

Watkins Superannuation Fund Balance Review Report

As at 30 June 2023

Investment Code	Investment Name	Holding Reference		Third Party Data		BGL Ledger Registered Name
		-	Data Feed Provider	Balance Date	Balance Amount	Balance
						SUPER FUND>
WPL.AX	Woodside Petroleum Ltd	X****8901	Registry Data - Computershare	31/03/2022	68.0000	0.0000 WATKINS SUPERANNUATION PTY LTD <watkins SUPER FUND></watkins
78200	Units in Listed Unit Trusts (Australian)					
APA.AX	Apa Group	X****8901	Registry Data - Link	30/06/2023	230.0000	230.0000 WATKINS SUPERANNUATION PTY LTD <watkins SUPER FUND A/C></watkins
ALX.AX	Atlas Arteria	X*****8901	Registry Data - Computershare	30/06/2023	355.0000	355.0000 WATKINS SUPERANNUATION PTY LTD <watkins SUPER FUND></watkins
GMG.AX	Goodman Group	X*****8901	Registry Data - Computershare	30/06/2023	170.0000	170.0000 WATKINS SUPERANNUATION PTY LTD <watkins SUPER FUND></watkins
5500	Limited Recourse Borrowing Arrangements					

WATKINS11 Bank SA Loan ***1240 - 67 Randell Street

-25.17

Investment	Opening Ba	lance	Additio	าร		Disposals		C	losing Balance	
	Units	Cost	Units	Cost	Units	Cost	Accounting Profit/(Loss)	Units	Cost	Market Value
Bank Accounts										
Macquarie Ca	ash Management	***6677								
		74,499.82		44,115.35		(26,167.68)			92,447.49	92,447.49
		74,499.82		44,115.35		(26,167.68)			92,447.49	92,447.49
Real Estate Prop	perties (Australia	n - Non Residential))							
WATKINS11	- 67 Randell Stree	et, Mannum SA 5238								
	1.00	214,123.67						1.00	214,123.67	220,000.00
	_	214,123.67							214,123.67	220,000.00
Shares in Listed	l Companies (Au	stralian)								
AGL.AX - AG	L Energy Limited.									
	148.00	2,333.14						148.00	2,333.14	1,599.88
AWC.AX - Alu	umina Limited									
	860.00	2,306.60						860.00	2,306.60	1,191.10
ANZ.AX - AN	Z Group Holdings	Limited								
	76.00	2,688.94						76.00	2,688.94	1,801.96
BHP.AX - BH	P Group Limited									
	71.00	2,158.65						71.00	2,158.65	3,194.29
BXB.AX - Bra	mbles Limited									
	168.00	1,930.26						168.00	1,930.26	2,420.88
CBA.AX - Co	mmonwealth Banl	k Of Australia.								
	30.00	2,743.50						30.00	2,743.50	3,008.10
DOW.AX - Do	owner Edi Limited									
	350.00	2,680.55						350.00	2,680.55	1,438.50

Investment	Opening Bal	lance	Additions		D	isposals		C	osing Balance	
	Units	Cost	Units	Cost	Units	Cost	Accounting Profit/(Loss)	Units	Cost	Market Value
EHE.AX - Est	tia Health Limited									
	695.00	1,885.08						695.00	1,885.08	2,057.20
IAG.AX - Insu	urance Australia G	roup Limited								
	374.00	2,265.15						374.00	2,265.15	2,131.80
JHG.AX - Jar	nus Henderson Gr	oup Plc								
	57.00	2,114.32						57.00	2,114.32	2,356.95
QBE.AX - QB	BE Insurance Grou	p Limited								
	84.00	1,084.12						84.00	1,084.12	1,316.28
RIO.AX - RIC	Tinto Limited									
	28.00	2,013.72						28.00	2,013.72	3,211.32
WES.AX - We	esfarmers Limited									
	56.00	1,535.92						56.00	1,535.92	2,763.04
WBC.AX - W	estpac Banking Co	orporation								
	89.00	3,400.61						89.00	3,400.61	1,899.26
WHC.AX - W	hitehaven Coal Lir	mited								
	540.00	1,892.80						540.00	1,892.80	3,623.40
WDS.AX - W	oodside Energy G	roup Ltd								
	80.00	2,412.90						80.00	2,412.90	2,755.20
		35,446.26							35,446.26	36,769.16
Unite in Listed I	Jnit Trusts (Austı									,
	-	lanany								
APA.AX - Apa	a Group 230.00	2,034.40						230.00	2,034.40	2,228.70
		2,004.40						200.00	2,004.40	2,220.70
ALX.AX - Atla		1 400 00						255.00	1 400 00	0.004 55
	355.00	1,428.98						355.00	1,428.98	2,204.55

Investment	Opening Ba	alance	Additions			Disposals		C	osing Balance	
	Units	Cost	Units	Cost	Units	Cost	Accounting Profit/(Loss)	Units	Cost	Market Value
GMG.AX - G	oodman Group									
	170.00	1,085.51						170.00	1,085.51	3,411.90
	-	4,548.89							4,548.89	7,845.15
	-	328,618.64		44,115.35		(26,167.68)			346,566.31	357,061.80

78200 - Units in Listed Unit Trusts (Australian)

2023 Financial Year

Preparer Kelly F	u	Reviewer Kelly	/ Fu	Status	Completed	
Account Code	Description	CY Units	CY Balance	LY Units	LY Balance	Change
ALX.AX	Atlas Arteria	355.000000	\$2,204.55	355.000000	\$2,861.30	(22.95)%
APA.AX	Apa Group	230.000000	\$2,228.70	230.000000	\$2,592.10	(14.02)%
GMG.AX	Goodman Group	170.000000	\$3,411.90	170.000000	\$3,032.80	12.5%
	TOTAL	CY Units	CY Balance	LY Units	LY Balance	
		755.000000	\$7,845.15	755.000000	\$8,486.20	

Supporting Documents

• Investment Movement Report Report

Standard Checklist

C Attach copies of Statements and Source Documentation

Attach Investment Movement Report

Ensure all Investments are valued correctly at June 30

Ensure the investment is in accordance with the Fund's investment strategy

Ensure the investment is in accordance with the SIS Act

Investment	Opening Ba	lance	Addition	าร		Disposals		C	losing Balance	
	Units	Cost	Units	Cost	Units	Cost	Accounting Profit/(Loss)	Units	Cost	Market Value
Bank Accounts										
Macquarie Ca	ash Management	***6677								
		74,499.82		44,115.35		(26,167.68)			92,447.49	92,447.49
		74,499.82		44,115.35		(26,167.68)			92,447.49	92,447.49
Real Estate Prop	perties (Australia	n - Non Residential))							
WATKINS11	- 67 Randell Stree	et, Mannum SA 5238								
	1.00	214,123.67						1.00	214,123.67	220,000.00
	_	214,123.67							214,123.67	220,000.00
Shares in Listed	l Companies (Au	stralian)								
AGL.AX - AG	L Energy Limited.									
	148.00	2,333.14						148.00	2,333.14	1,599.88
AWC.AX - Alu	umina Limited									
	860.00	2,306.60						860.00	2,306.60	1,191.10
ANZ.AX - AN	Z Group Holdings	Limited								
	76.00	2,688.94						76.00	2,688.94	1,801.96
BHP.AX - BH	P Group Limited									
	71.00	2,158.65						71.00	2,158.65	3,194.29
BXB.AX - Bra	mbles Limited									
	168.00	1,930.26						168.00	1,930.26	2,420.88
CBA.AX - Co	mmonwealth Banl	k Of Australia.								
	30.00	2,743.50						30.00	2,743.50	3,008.10
DOW.AX - Do	owner Edi Limited									
	350.00	2,680.55						350.00	2,680.55	1,438.50

Investment	Opening Bal	lance	Additions		D	isposals		C	osing Balance	
	Units	Cost	Units	Cost	Units	Cost	Accounting Profit/(Loss)	Units	Cost	Market Value
EHE.AX - Est	tia Health Limited									
	695.00	1,885.08						695.00	1,885.08	2,057.20
IAG.AX - Insu	urance Australia G	roup Limited								
	374.00	2,265.15						374.00	2,265.15	2,131.80
JHG.AX - Jar	nus Henderson Gr	oup Plc								
	57.00	2,114.32						57.00	2,114.32	2,356.95
QBE.AX - QB	BE Insurance Grou	p Limited								
	84.00	1,084.12						84.00	1,084.12	1,316.28
RIO.AX - RIC	Tinto Limited									
	28.00	2,013.72						28.00	2,013.72	3,211.32
WES.AX - We	esfarmers Limited									
	56.00	1,535.92						56.00	1,535.92	2,763.04
WBC.AX - W	estpac Banking Co	orporation								
	89.00	3,400.61						89.00	3,400.61	1,899.26
WHC.AX - W	hitehaven Coal Lir	mited								
	540.00	1,892.80						540.00	1,892.80	3,623.40
WDS.AX - W	oodside Energy G	roup Ltd								
	80.00	2,412.90						80.00	2,412.90	2,755.20
		35,446.26							35,446.26	36,769.16
Unite in Listed I	Jnit Trusts (Austı									,
	-	lanany								
APA.AX - Apa	a Group 230.00	2,034.40						230.00	2,034.40	2,228.70
		2,004.40						200.00	2,004.40	2,220.70
ALX.AX - Atla		1 400 00						255.00	1 400 00	0.004 55
	355.00	1,428.98						355.00	1,428.98	2,204.55

Investment	Opening Ba	alance	Additions			Disposals		C	osing Balance	
	Units	Cost	Units	Cost	Units	Cost	Accounting Profit/(Loss)	Units	Cost	Market Value
GMG.AX - G	oodman Group									
	170.00	1,085.51						170.00	1,085.51	3,411.90
	-	4,548.89							4,548.89	7,845.15
	-	328,618.64		44,115.35		(26,167.68)			346,566.31	357,061.80

85000 - Income Tax Payable/Refundable

2023 Financial Year

Preparer Kelly Fu	Reviewer Kelly Fu	Status	s Completed	
Account Code	Description	CY Balance	LY Balance	Change
85000	Income Tax Payable/Refundable	\$1,349.82	\$6,427.04	(79)%
	TOTAL	CY Balance	LY Balance	
		\$1,349.82	\$6,427.04	

Supporting Documents

- Statement of Taxable Income Report
- Tax Reconciliation Report Report
- ° 85000 ATO total PAYGI, ITC, ICA 2023.pdf

Standard Checklist

- Attach Actuarial Certificate (if applicable)
- Attach any other Tax reconciliations
- C Attach copy of Exempt Pension Reconciliation (if applicable)
- Attach copy of Non Deductible Expense Reconciliation (if applicable)
- Attach copy of Statement of Taxable Income
- Attach copy of Tax Reconciliation Report
- Confirm Transactions in ATO Portal

Watkins Superannuation Fund Statement of Taxable Income

For the year ended 30 June 2023

	2023 \$
Benefits accrued as a result of operations	∙ 39,301.35
Less	,
Increase in MV of investments	18,759.52
Accounting Trust Distributions	316.94
	19,076.46
Add	
SMSF non deductible expenses	174.00
Franking Credits	758.91
Foreign Credits	0.26
Taxable Trust Distributions	68.29
Distributed Foreign income	145.31
	1,146.77
SMSF Annual Return Rounding	(2.66)
Taxable Income or Loss	21,369.00
Income Tax on Taxable Income or Loss	3,205.35
Less	
Franking Credits	758.91
Foreign Credits	0.26
CURRENT TAX OR REFUND	2,446.18
Supervisory Levy	259.00
Income Tax Instalments Raised	(3,796.00)
AMOUNT DUE OR REFUNDABLE	(1,090.82)

For the year ended 30 June 2023

Tax Return Label	Date	Account Code	Account Name	Amour
B - Income - Gross rent and other leasi	ng and hiring inc	ome		
	08/08/2022	28000/WATKINS11	67 Randell Street, Mannum SA 5238	1,375.0
	08/09/2022	28000/WATKINS11	67 Randell Street, Mannum SA 5238	1,375.0
	19/10/2022	28000/WATKINS11	67 Randell Street, Mannum SA 5238	1,915.4
	14/11/2022	28000/WATKINS11	67 Randell Street, Mannum SA 5238	1,375.0
	07/12/2022	28000/WATKINS11	67 Randell Street, Mannum SA 5238	1,375.0
	03/01/2023	28000/WATKINS11	67 Randell Street, Mannum SA 5238	1,533.2
	15/02/2023	28000/WATKINS11	67 Randell Street, Mannum SA 5238	1,375.0
	20/03/2023	28000/WATKINS11	67 Randell Street, Mannum SA 5238	3,349.3
	10/05/2023	28000/WATKINS11	67 Randell Street, Mannum SA 5238	1,375.0
	14/06/2023	28000/WATKINS11	67 Randell Street, Mannum SA 5238	1,763.9
Sub-Total				16,811.9
Ignore Cents				0.9
Total				16,811.0
C - Income - Gross interest	29/07/2022	25000/MBL963126677	Macquarie Cash Management ***6677	22.7
	31/08/2022	25000/MBL963126677	Macquarie Cash Management ***6677	50.0
	01/09/2022	25000/MBL963126677	Macquarie Cash Management ***6677	24.
	30/09/2022	25000/MBL963126677	Macquarie Cash Management ***6677	66.
	31/10/2022	25000/MBL963126677	Macquarie Cash Management ***6677	90.9
	30/11/2022	25000/MBL963126677	Macquarie Cash Management ***6677	104.
	30/12/2022	25000/MBL963126677	Macquarie Cash Management ***6677	110.:
	31/01/2023	25000/MBL963126677	Macquarie Cash Management ***6677	134.
	28/02/2023	25000/MBL963126677	Macquarie Cash Management ***6677	126.
	31/03/2023	25000/MBL963126677	Macquarie Cash Management ***6677	152.4
	28/04/2023	25000/MBL963126677	Macquarie Cash Management ***6677	147.
	31/05/2023	25000/MBL963126677	Macquarie Cash Management ***6677	186.
	30/06/2023	25000/MBL963126677	Macquarie Cash Management ***6677	192.
Sub-Total				1,407.
Ignore Cents				0.9
Total				1,407.0
01 - Income - Gross foreign income				
	30/06/2023	23800/ALX.AX	Atlas Arteria	142.0
	30/06/2023	23800/GMG.AX	Goodman Group	3.5
Sub-Total				145.
Ignore Cents				0.5
Total				145.0

Tax Return Label	Date	Account Code	Account Name	Amoun
D - Income - Net foreign income				
	30/06/2023	23800/ALX.AX	Atlas Arteria	142.0
	30/06/2023	23800/GMG.AX	Goodman Group	3.5
Sub-Total				145.5
Ignore Cents				0.5
Total				145.0
J - Unfranked dividend amount				
	24/08/2022	23900/JHG.AX	Janus Henderson Group Plc	31.9
	21/09/2022	23900/IAG.AX	Insurance Australia Group Limited	18.7
	23/09/2022	23900/QBE.AX	QBE Insurance Group Limited	6.8
	27/09/2022	23900/AGL.AX	AGL Energy Limited.	14.8
	28/09/2022	23900/DOW.AX	Downer Edi Limited	42.0
	13/10/2022	23900/BXB.AX	Brambles Limited	18.8
	23/11/2022	23900/JHG.AX	Janus Henderson Group Plc	34.7
	28/02/2023	23900/JHG.AX	Janus Henderson Group Plc	31.9
	23/03/2023	23900/IAG.AX	Insurance Australia Group Limited	15.7
	24/03/2023	23900/AGL.AX	AGL Energy Limited.	11.8
	11/04/2023	23900/DOW.AX	Downer Edi Limited	17.5
	13/04/2023	23900/BXB.AX	Brambles Limited	19.3
	14/04/2023	23900/QBE.AX	QBE Insurance Group Limited	22.6
	31/05/2023	23900/JHG.AX	Janus Henderson Group Plc	33.1
Sub-Total				319.9
Ignore Cents				0.9
Total				319.0
K - Franked dividend amount				
	01/07/2022	23900/ANZ.AX	ANZ Group Holdings Limited	54.7
	15/09/2022	23900/AWC.AX	Alumina Limited	52.6
	16/09/2022	23900/WHC.AX	Whitehaven Coal Limited	216.0
	21/09/2022	23900/RIO.AX	RIO Tinto Limited	107.4
	23/09/2022	23900/QBE.AX	QBE Insurance Group Limited	0.7
	23/09/2022	23900/BHP.AX	BHP Group Limited	181.1
	29/09/2022	23900/CBA.AX	Commonwealth Bank Of Australia.	63.0
	06/10/2022	23900/WES.AX	Wesfarmers Limited	56.0
	06/10/2022	23900/WDS.AX	Woodside Energy Group Ltd	127.9
	13/10/2022	23900/BXB.AX	Brambles Limited	10.1
	15/12/2022	23900/ANZ.AX	ANZ Group Holdings Limited	56.24
	20/12/2022	23900/WBC.AX	Westpac Banking Corporation	56.9

10/03/2023

17/03/2023

23/03/2023

28/03/2023

30/03/2023

30/03/2023

23900/WHC.AX

23900/EHE.AX

23900/IAG.AX

23900/WES.AX

23900/BHP.AX

23900/CBA.AX

Whitehaven Coal Limited

Insurance Australia Group Limited

Commonwealth Bank Of Australia.

Estia Health Limited

Wesfarmers Limited

BHP Group Limited

172.80

25.72

6.73

49.28

96.82

63.00

For the year ended 30 June 2023

Tax Return Label	Date	Account Code	Account Name	Amou
K - Franked dividend amount				
	05/04/2023	23900/WDS.AX	Woodside Energy Group Ltd	172.
	13/04/2023	23900/BXB.AX	Brambles Limited	10.
	14/04/2023	23900/QBE.AX	QBE Insurance Group Limited	2.
	20/04/2023	23900/RIO.AX	RIO Tinto Limited	91.
	27/06/2023	23900/WBC.AX	Westpac Banking Corporation	62.
Sub-Total				1,736.
gnore Cents				0.
otal				1,736
- Income - Dividend franking cre	dit			
	01/07/2022	23900/ANZ.AX	ANZ Group Holdings Limited	23
	15/09/2022	23900/AWC.AX	Alumina Limited	22
	16/09/2022	23900/WHC.AX	Whitehaven Coal Limited	92
	21/09/2022	23900/RIO.AX	RIO Tinto Limited	46
	23/09/2022	23900/QBE.AX	QBE Insurance Group Limited	C
	23/09/2022	23900/BHP.AX	BHP Group Limited	77
	29/09/2022	23900/CBA.AX	Commonwealth Bank Of Australia.	27
	06/10/2022	23900/WES.AX	Wesfarmers Limited	24
	06/10/2022	23900/WDS.AX	Woodside Energy Group Ltd	54
	13/10/2022	23900/BXB.AX	Brambles Limited	2
	15/12/2022	23900/ANZ.AX	ANZ Group Holdings Limited	24
	20/12/2022	23900/WBC.AX	Westpac Banking Corporation	24
	10/03/2023	23900/WHC.AX	Whitehaven Coal Limited	74
	17/03/2023	23900/EHE.AX	Estia Health Limited	11
	23/03/2023	23900/IAG.AX	Insurance Australia Group Limited	2
	28/03/2023	23900/WES.AX	Wesfarmers Limited	21
	30/03/2023	23900/BHP.AX	BHP Group Limited	41
	30/03/2023	23900/CBA.AX	Commonwealth Bank Of Australia.	27
	05/04/2023	23900/WDS.AX	Woodside Energy Group Ltd	73
	13/04/2023	23900/BXB.AX	Brambles Limited	4
	14/04/2023	23900/QBE.AX	QBE Insurance Group Limited	1
	20/04/2023	23900/RIO.AX	RIO Tinto Limited	39
	27/06/2023	23900/WBC.AX	Westpac Banking Corporation	26
ub-Total				744
gnore Cents				0
otal				744
I - Gross trust distributions				
	30/06/2023	23800/APA.AX	Apa Group	70
	30/06/2023	23800/GMG.AX	Goodman Group	12
Sub-Total				83
gnore Cents				0
otal				83

For the year ended 30 June 2023

Tax Return Label	Date	Account Code	Account Name	Amoun
R1 - Assessable employer cor	ntributions			
	13/07/2022	24200/WATDEA00001A	(Contributions) Watkins, Deann Elizabeth - Accumulation (Accumula	923.0
	13/07/2022	24200/WATMAR00001A	(Contributions) Watkins, Mark Jason - Accumulation (Accumulation)	923.0
	25/08/2022	24200/WATDEA00001A	(Contributions) Watkins, Deann Elizabeth - Accumulation (Accumula	646.1
	25/08/2022	24200/WATMAR00001A	(Contributions) Watkins, Mark Jason - Accumulation (Accumulation)	646.1
	23/09/2022	24200/WATDEA00001A	(Contributions) Watkins, Deann Elizabeth - Accumulation (Accumula	646.1
	23/09/2022	24200/WATMAR00001A	(Contributions) Watkins, Mark Jason - Accumulation (Accumulation)	646.1
	20/10/2022	24200/WATDEA00001A	(Contributions) Watkins, Deann Elizabeth - Accumulation (Accumula	646.1
	20/10/2022	24200/WATMAR00001A	(Contributions) Watkins, Mark Jason - Accumulation (Accumulation)	646.1
	15/11/2022	24200/WATDEA00001A	(Contributions) Watkins, Deann Elizabeth - Accumulation (Accumula	646.1
	15/11/2022	24200/WATMAR00001A	(Contributions) Watkins, Mark Jason - Accumulation (Accumulation)	646.1
	16/01/2023	24200/WATDEA00001A	(Contributions) Watkins, Deann Elizabeth - Accumulation (Accumula	969.2
	16/01/2023	24200/WATMAR00001A	(Contributions) Watkins, Mark Jason - Accumulation (Accumulation)	969.2
	30/01/2023	24200/WATDEA00001A	(Contributions) Watkins, Deann Elizabeth - Accumulation (Accumula	646.1
	30/01/2023	24200/WATMAR00001A	(Contributions) Watkins, Mark Jason - Accumulation (Accumulation)	646.1
	16/02/2023	24200/WATDEA00001A	(Contributions) Watkins, Deann Elizabeth - Accumulation (Accumula	646.1
	16/02/2023	24200/WATMAR00001A	(Contributions) Watkins, Mark Jason - Accumulation (Accumulation)	646.1
	15/03/2023	24200/WATDEA00001A	(Contributions) Watkins, Deann Elizabeth - Accumulation (Accumula	646.1
	15/03/2023	24200/WATMAR00001A	(Contributions) Watkins, Mark Jason - Accumulation (Accumulation)	646.1
	10/05/2023	24200/WATDEA00001A	(Contributions) Watkins, Deann Elizabeth - Accumulation (Accumula	646.1
	10/05/2023	24200/WATMAR00001A	(Contributions) Watkins, Mark Jason - Accumulation (Accumulation)	646.1
	15/06/2023	24200/WATDEA00001A	(Contributions) Watkins, Deann Elizabeth - Accumulation (Accumula	1,615.4
	15/06/2023	24200/WATMAR00001A	(Contributions) Watkins, Mark Jason - Accumulation (Accumulation)	1,615.4
Sub-Total				17,353.9
gnore Cents				0.9
Total				17,353.0

R - Assessable contributions (R1 plus R2 plus R3 less R6)

Assessable employer contributions

For the year ended 30 June 2023

Tax Return Label	Date	Account Code	Account Name	Amoun
R - Assessable contributions (R1	plus R2 plus R3 less R	(6)		
Sub-Total				17,353.94
Ignore Cents				0.94
Total				17,353.0
W - GROSS INCOME (Sum of labe	ls A to U)			
				38,598.00
Sub-Total				38,598.0
Ignore Cents				0.0
Total				38,598.0
V - TOTAL ASSESSABLE INCOME	E (W less Y)			
				38,598.00
Sub-Total				38,598.0
Ignore Cents				0.0
Total				38,598.0
A1 - Expenses - Interest expenses	s within Australia			
	30/07/2022	42010/WATKINS11	67 Randell Street, Mannum SA 5238	13.6
	31/08/2022	42010/WATKINS11	67 Randell Street, Mannum SA 5238	13.04
	30/09/2022	42010/WATKINS11	67 Randell Street, Mannum SA 5238	2.72
	31/10/2022	42010/WATKINS11	67 Randell Street, Mannum SA 5238	0.1
	30/11/2022	42010/WATKINS11	67 Randell Street, Mannum SA 5238	0.34
	31/12/2022	42010/WATKINS11	67 Randell Street, Mannum SA 5238	0.54
	31/01/2023	42010/WATKINS11	67 Randell Street, Mannum SA 5238	0.73
	28/02/2023	42010/WATKINS11	67 Randell Street, Mannum SA 5238	0.0
	31/03/2023	42010/WATKINS11	67 Randell Street, Mannum SA 5238	0.1
	29/04/2023	42010/WATKINS11	67 Randell Street, Mannum SA 5238	0.1
	31/05/2023	42010/WATKINS11	67 Randell Street, Mannum SA 5238	0.10
	30/06/2023	42010/WATKINS11	67 Randell Street, Mannum SA 5238	0.10
Sub-Total				31.8
Ignore Cents				0.8
Total				31.0
F1 - Expenses - Insurance Premiu	ms			
	05/12/2022	39000/WATMAR00001A	(Life Insurance Premiums) Watkins, Mark Jason - Accumulation (Acc	5,350.5
	01/12/2022	39000/WATDEA00001A	(Life Insurance Premiums) Watkins, Deann Elizabeth - Accumulation	1,953.10
Sub-Total				7,303.73
Ignore Cents				0.73
Total				7,303.0
H1 - Expenses - SMSF auditor fee				
	16/12/2022	30700	Auditor's Remuneration	990.00
Sub-Total				990.0
Ignore Cents				0.0
Total				990.0

For the year ended 30 June 2023

Tax Return Label	Date	Account Code	Account Name	Amour
1 - Expenses - Investment exp	penses			
	08/09/2022	41960/WATKINS11	67 Randell Street, Mannum SA 5238	222.0
	12/07/2022	42040/WATKINS11	67 Randell Street, Mannum SA 5238	814.
	08/09/2022	41960/WATKINS11	67 Randell Street, Mannum SA 5238	149.0
	08/09/2022	42150/WATKINS11	67 Randell Street, Mannum SA 5238	169.4
	01/07/2022	41980/WATKINS11	67 Randell Street, Mannum SA 5238	67.0
	02/08/2022	41980/WATKINS11	67 Randell Street, Mannum SA 5238	67.0
	31/08/2022	41980/WATKINS11	67 Randell Street, Mannum SA 5238	67.
	03/10/2022	41980/WATKINS11	67 Randell Street, Mannum SA 5238	140.
	01/11/2022	41980/WATKINS11	67 Randell Street, Mannum SA 5238	74.:
	01/12/2022	41980/WATKINS11	67 Randell Street, Mannum SA 5238	74.3
	03/01/2023	41980/WATKINS11	67 Randell Street, Mannum SA 5238	74.3
	31/01/2023	41980/WATKINS11	67 Randell Street, Mannum SA 5238	74.3
	01/03/2023	41980/WATKINS11	67 Randell Street, Mannum SA 5238	74.3
	31/03/2023	41980/WATKINS11	67 Randell Street, Mannum SA 5238	74.3
	02/05/2023	41980/WATKINS11	67 Randell Street, Mannum SA 5238	74.:
	31/05/2023	41980/WATKINS11	67 Randell Street, Mannum SA 5238	74.:
	16/12/2022	42150/WATKINS11	67 Randell Street, Mannum SA 5238	158.
	15/03/2023	42150/WATKINS11	67 Randell Street, Mannum SA 5238	155.
	05/06/2023	42150/WATKINS11	67 Randell Street, Mannum SA 5238	166.
	15/03/2023	41960/WATKINS11	67 Randell Street, Mannum SA 5238	444.
	05/06/2023	41960/WATKINS11	67 Randell Street, Mannum SA 5238	222.
	30/07/2022	42110/WATKINS11	67 Randell Street, Mannum SA 5238	30.
	31/08/2022	42110/WATKINS11	67 Randell Street, Mannum SA 5238	30.
	30/09/2022	42110/WATKINS11	67 Randell Street, Mannum SA 5238	30.
	31/10/2022	42110/WATKINS11	67 Randell Street, Mannum SA 5238	30.
	30/11/2022	42110/WATKINS11	67 Randell Street, Mannum SA 5238	30.0
	31/12/2022	42110/WATKINS11	67 Randell Street, Mannum SA 5238	30.0
	31/01/2023	42110/WATKINS11	67 Randell Street, Mannum SA 5238	30.0
	28/02/2023	42110/WATKINS11	67 Randell Street, Mannum SA 5238	30.
	30/06/2023	42110/WATKINS11	67 Randell Street, Mannum SA 5238	1,100.
Sub-Total				4,777.
gnore Cents				0.0
Fotal				4,777.
1 - Expenses - Management a	and administration expens	ies		
	30/09/2022	30800	ASIC Fees	59.
	12/10/2022	30800	ASIC Fees	290.
	16/12/2022	30100	Accountancy Fees	3,520.
	06/01/2023	30400	ATO Supervisory Levy	259.
Sub-Total				4,128.
gnore Cents				0.0
Total				4,128.0

Watkins Superannuation Fund Tax Reconciliation Report

For the year ended 30 June 2023

Tax Return Label	Date	Account Code	Account Name	Amount
L2 - Expenses - Other amounts	(Non-deductible)			
	30/09/2022	38200	Fines	87.0
	12/10/2022	38200	Fines	87.0
Sub-Total				174.0
gnore Cents				0.0
Total				174.00
N - TOTAL DEDUCTIONS				17,000,00
Sub Total				17,229.00
Sub-Total Ignore Cents				17,229.00 0.00
Ignore Cents				
	VEENEE			17,229.00
Y - TOTAL NON DEDUCTIBLE E	XPENSES			174.00
Sub-Total				174.00
gnore Cents				0.00
Total				174.00
O - TAXABLE INCOME OR LOS	3			
	-			21,369.00
Sub-Total				21,369.00
Ignore Cents				0.00
Total				21,369.00
Z - TOTAL SMSF EXPENSES				
				17,403.00
Sub-Total				17,403.00
Ignore Cents				0.00
Total				17,403.00
A - Taxable income				
				21,369.00
Sub-Total				21,369.00
Ignore Cents				0.00
Total				21,369.00
F1 - Tax on taxable income				2 205 25
Sub-Total				3,205.35 3,205.3 5
Ignore Cents				3,203.3
Total				3,205.35
B - Gross Tax				0,200.0
D - Gruss Tax				3,205.35
Sub-Total				3,205.35
Ignore Cents				0.00

Watkins Superannuation Fund **Tax Reconciliation Report**

For the year ended 30 June 2023

Tax Return Label	Date	Account Code	Account Name	Amount \$
C1 - Foreign income tax offset				
	30/06/2023	23800/GMG.AX	Goodman Group	0.26
Sub-Total				0.26
Ignore Cents				0.00
Total				0.26
C - Non-refundable non-carry forwa	ard tax offsets			
				0.26
Sub-Total				0.26
Ignore Cents				0.00
Total				0.26
T2 - SUBTOTAL				
				3,205.09
Sub-Total				3,205.09
Ignore Cents				0.00
Total				3,205.09
T3 - SUBTOTAL 2				
				3,205.09
Sub-Total				3,205.09
Ignore Cents				0.00
Total				3,205.09
E1 - Complying fund's franking cree	dits tax offset			
	01/07/2022	23900/ANZ.AX	ANZ Group Holdings Limited	23.45
	15/09/2022	23900/AWC.AX	Alumina Limited	22.54

01/07/2022	23900/ANZ.AX	ANZ Group Holdings Limited	23.45
15/09/2022	23900/AWC.AX	Alumina Limited	22.54
16/09/2022	23900/WHC.AX	Whitehaven Coal Limited	92.57
21/09/2022	23900/RIO.AX	RIO Tinto Limited	46.05
23/09/2022	23900/QBE.AX	QBE Insurance Group Limited	0.33
23/09/2022	23900/BHP.AX	BHP Group Limited	77.65
29/09/2022	23900/CBA.AX	Commonwealth Bank Of Australia.	27.00
06/10/2022	23900/WES.AX	Wesfarmers Limited	24.00
06/10/2022	23900/WDS.AX	Woodside Energy Group Ltd	54.84
13/10/2022	23900/BXB.AX	Brambles Limited	4.35
15/12/2022	23900/ANZ.AX	ANZ Group Holdings Limited	24.10
20/12/2022	23900/WBC.AX	Westpac Banking Corporation	24.41
10/03/2023	23900/WHC.AX	Whitehaven Coal Limited	74.06
17/03/2023	23900/EHE.AX	Estia Health Limited	11.02
23/03/2023	23900/IAG.AX	Insurance Australia Group Limited	2.88
28/03/2023	23900/WES.AX	Wesfarmers Limited	21.12
30/03/2023	23900/BHP.AX	BHP Group Limited	41.49
30/03/2023	23900/CBA.AX	Commonwealth Bank Of Australia.	27.00
05/04/2023	23900/WDS.AX	Woodside Energy Group Ltd	73.86
13/04/2023	23900/BXB.AX	Brambles Limited	4.45
14/04/2023	23900/QBE.AX	QBE Insurance Group Limited	1.08

Watkins Superannuation Fund Tax Reconciliation Report

For the year ended 30 June 2023

Tax Return Label	Date	Account Code	Account Name	Amount \$
E1 - Complying fund's franking credits	tax offset			•
	20/04/2023	23900/RIO.AX	RIO Tinto Limited	39.18
	27/06/2023	23900/WBC.AX	Westpac Banking Corporation	26.70
	30/06/2023	23800/APA.AX	Apa Group	14.60
	30/06/2023	23800/GMG.AX	Goodman Group	0.18
Sub-Total				758.91
Ignore Cents				0.00
Total				758.91
E - Refundable tax offsets				
				758.91
Sub-Total				758.91
Ignore Cents				0.00
Total				758.91
T5 - TAX PAYABLE				
				2,446.18
Sub-Total				2,446.18
Ignore Cents				0.00
Total				2,446.18
K - PAYG instalments raised				
	25/10/2022	85000	Income Tax Payable/Refundable	1,898.00
	15/03/2023	85000	Income Tax Payable/Refundable	1,898.00
Sub-Total				3,796.00
Ignore Cents				0.00
Total				3,796.00
L - Supervisory levy				250.00
Sub-Total				259.00 259.00
Ignore Cents Total				0.00 259.00
S - AMOUNT DUE OR REFUNDABLE				
				(1,090.82)
Sub-Total				(1,090.82)
Ignore Cents				0.00
Total				(1,090.82)





Australian Government Australian Taxation Office AgentPDK FINANCIAL SYNERGY PTY
LTDClientTHE TRUSTEE FOR WATKINS
SUPERANNUATION FUNDABN82 239 632 267TFN398 521 187

Activity statement 001

Tax type summary

Income tax year	2023
Period	01 July 2022 - 30 June 2023
Туре	Pay as you go Instalments
Balance	\$3,796.00 DR

Transactions

Processed date	Effective date	Description	Debit (DR)	Credit (CR)	Balance
30/10/2022	28/10/2022	Original Activity Statement for the period ending 30 Sep 22 - PAYG Instalments	\$1,898.00		\$1,898.00 DR
05/03/2023	28/02/2023	Original Activity Statement for the period ending 31 Dec 22 - PAYG Instalments	\$1,898.00		\$3,796.00 DR



Print | Australian Taxation Office

AgentPDK FINANCIAL SYNERGY PTY
LTDClientTHE TRUSTEE FOR WATKINS
SUPERANNUATION FUNDABN82 239 632 267TFN398 521 187

Income tax 552

Australian Government

Australian Taxation Office

Date generated	25 October 2023
Overdue	\$0.00
Not yet due	\$0.00
Balance	\$0.00

Transactions

2 results found - from 01 July 2022 to 25 October 2023 sorted by processed date ordered newest to oldest

Processed date	Effective date	Description	Debit (DR)	Credit (CR)	Balance
3 Jan 2023	6 Jan 2023	EFT refund for Income Tax for the period from 01 Jul 21 to 30 Jun 22	\$6,168.04		\$0.00
21 Dec 2022	21 Dec 2022	Tax return Self Man Superfund - Income Tax for the period from 01 Jul 21 to 30 Jun 22		\$6,168.04	\$6,168.04 CR



Print | Australian Taxation Office

AgentPDK FINANCIAL SYNERGY PTY
LTDClientTHE TRUSTEE FOR WATKINS
SUPERANNUATION FUNDABN82 239 632 267TFN398 521 187

Activity statement 001

Australian Government

Australian Taxation Office

Date generated	25 October 2023
Overdue	\$0.00
Not yet due	\$0.00
Balance	\$269.00 CR

Transactions

12 results found - from 01 July 2022 to 25 October 2023 sorted by processed date ordered newest to oldest

Processed date	Effective date	Description	Debit (DR)	Credit (CR)	Balance
23 Oct 2023	20 Oct 2023	Payment received		\$269.00	\$269.00 CR
30 Jul 2023	28 Jul 2023	Original Activity Statement for the period ending 30 Jun 23		\$0.00	\$0.00
30 Apr 2023	28 Apr 2023	Original Activity Statement for the period ending 31 Mar 23		\$0.00	\$0.00
16 Mar 2023	16 Mar 2023	General interest charge			\$0.00
16 Mar 2023	15 Mar 2023	Payment received		\$1,898.00	\$0.00
5 Mar 2023	28 Feb 2023	Original Activity Statement for the period ending 31 Dec 22 - PAYG Instalments	\$1,898.00		\$1,898.00 DR
31 Oct 2022	31 Oct 2022	General interest charge			\$0.00
30 Oct 2022	28 Oct 2022	Original Activity Statement for the period ending 30 Sep 22 - PAYG Instalments	\$1,898.00		\$0.00
26 Oct 2022	25 Oct 2022	Payment received		\$1,898.00	\$1,898.00 CR
31 Jul 2022	31 Jul 2022	General interest charge			\$0.00
31 Jul 2022	28 Jul 2022	Original Activity Statement for the period ending 30 Jun 22 - PAYG Instalments	\$1,861.00		\$0.00
13 Jul 2022	12 Jul 2022	Payment received		\$1,861.00	\$1,861.00 CR

85500 - Limited Recourse Borrowing Arrangements

2023 Financial Year

Preparer Kelly Fu	Reviewer Kelly Fu	Status	completed	
Account Code	Description	CY Balance	LY Balance	Change
WATKINS11	Bank SA Loan ***1240 - 67 Randell Street	(\$25.17)	(\$3,389.63)	(99.26)%
	TOTAL	CY Balance	LY Balance	
		(\$25.17)	(\$3,389.63)	

Supporting Documents

- General Ledger Report
- ° 85500 Loan statements 2023.pdf

Standard Checklist

Attach Bank Statements, Loan statements and Loan Agreements

Watkins Superannuation Fund General Ledger

As at 30 June 2023

Transaction Date	Description	Units	Debit	Credit	Balance \$
imited Recours	se Borrowing Arrangements (85500)				
Bank SA Loar	<u>1 ***1240 - 67 Randell Street (WATKINS11)</u>				
01/07/2022	Opening Balance				3,389.63 CR
25/07/2022	PP TO WATKINS SUPERANNUATION FUND 46 [WATKINS SUPER FU LOAN REYPAYMENT]		500.00		2,889.63 CR
30/07/2022	DEBIT INTEREST			13.67	2,903.30 CR
30/07/2022	LOAN ACCOUNT FEE EFFECTIVE DATE 31JUL			30.00	2,933.30 CR
25/08/2022	PP TO WATKINS SUPERANNUATION FUND 46 [WATKINS SUPER FU LOAN REYPAYMENT]		500.00		2,433.30 CR
31/08/2022	DEBIT INTEREST			13.04	2,446.34 CR
31/08/2022	LOAN ACCOUNT FEE			30.00	2,476.34 CR
08/09/2022	TRANSACT FUNDS TFR TO WATKINS SUPERANNUA TD [WATKINS SUPER FU LOAN PAYMENT]		2,476.34		0.00 DR
30/09/2022	DEBIT INTEREST			2.72	2.72 CR
30/09/2022	LOAN ACCOUNT FEE			30.00	32.72 CR
31/10/2022	DEBIT INTEREST			0.17	32.89 CR
31/10/2022	LOAN ACCOUNT FEE			30.00	62.89 CR
30/11/2022	DEBIT INTEREST			0.34	63.23 CR
30/11/2022	LOAN ACCOUNT FEE			30.00	93.23 CR
31/12/2022	DEBIT INTEREST			0.54	93.77 CR
31/12/2022	LOAN ACCOUNT FEE			30.00	123.77 CR
31/01/2023	DEBIT INTEREST			0.73	124.50 CR
31/01/2023	LOAN ACCOUNT FEE			30.00	154.50 CR
03/02/2023	TRANSACT FUNDS TFR TO WATKINS SUPERANNUA TD [WATKINS SUPER FU LOAN PAYMENT]		160.00	0.05	5.50 DR
28/02/2023				0.05	5.45 DR
28/02/2023				30.00	24.55 CR
31/03/2023				0.15	24.70 CR
29/04/2023				0.15	24.85 CR
31/05/2023				0.16	25.01 CR
30/06/2023				0.16	25.17 CR
			3,636.34	271.88	25.17 CR

Total Debits:	3,636.34
Total Credits:	271.88



FDA BUSINESS

հվիկկիլուներինինինինիներերնինիներություննե

WATKINS SUPERANNUATION FUND PTY LTD ATF WATKINS SUPERANNUATION FUND 35 PONTT ROAD CROMER SA 5235

Customer Enquiries	13 13 76
	7:30am-7:30pm, Mon-Sat
BSB Number	105-900
Account Number	197831240
Statement Period	24/03/2023 to 01/09/2023
Statement No.	20(page 1 of 2)

Lending Investment and Insurance Enquiries Relationship Manager Lorna Leung Telephone Number 04 6856 6624

WATKINS SUPERANNUATION FUND PTY LTD ATF WATKINS SUPERANNUATION FUND

Account Summary						
Opening Balance		Total Credits		Total Debits		Closing Balance
24.55 -	+	25.50	-	0.95	=	0.00

LOAN INTEREST RATE MOVEMENTS DURING THE STATEMENT PERIOD ARE AS FOLLOWS FROM 7.480% TO 7.730% ON 16 MAY 23 FROM 7.730% TO 0.000% ON 20 JUN 23

Debit	Credit	Balance \$
		24.55 -
0.15		24.70 -
0.15		24.85 -
0.16		25.01 -
0.16		25.17 -
0.17		25.34 -
	25.50	0.16
0.16		0.00
		0.00
	0.15 0.15 0.16 0.16 0.17	0.15 0.15 0.16 0.16 0.17 25.50

Interest DetailsCredit InterestDebit InterestYear to Date\$0.00\$0.33Previous Year\$0.00\$31.88



FDA BUSINESS

հվիկհիլուհիլինիկիլինինինինինինիներությունըն

WATKINS SUPERANNUATION FUND PTY LTD ATF WATKINS SUPERANNUATION FUND 35 PONTT ROAD CROMER SA 5235

Customer Enquiries	13 13 76 7-20 mm 7-20 mm Mar Sat
	7:30am-7:30pm, Mon-Sat
BSB Number	105-900
Account Number	197831240
Statement Period	22/02/2023 to 23/03/2023
Statement No.	19(page 1 of 2)

Lending Investment and Insurance EnquiriesRelationship ManagerLorna LeungTelephone Number04 6856 6624

WATKINS SUPERANNUATION FUND PTY LTD ATF WATKINS SUPERANNUATION FUND

Account Summary

Opening Balance		Total Credits		Total Debits		Closing Balance
5.50	+	0.00	-	30.05	=	24.55 -

Loan Details

Available Credit

Annual Interest

7.48% p.a.

LOAN INTEREST RATE MOVEMENTS DURING THE STATEMENT PERIOD ARE AS FOLLOWS FROM 7.230% TO 7.480% ON 21 MAR 23

Transac	ction Details			
Date	Transaction Description	Debit	Credit	Balance \$
22 FEB	OPENING BALANCE			5.50
28 FEB	DEBIT INTEREST	0.05		5.45
28 FEB	LOAN ACCOUNT FEE	30.00		24.55
23 MAR	CLOSING BALANCE			24.55

Interest Details		
	Credit Interest	Debit Interest
Year to Date	\$0.00	\$31.26
Previous Year	\$0.00	\$247.72
	ψ0:00	$\psi_{2+1.12}$

Information

- Please check all entries on this statement and inform the Bank promptly of any error or unauthorised transaction.
- If your card is lost or stolen, please call us immediately on 1800 028 208.
- This statement should be retained for taxation purposes.
- When enquiring about the "termination value" of your account, you can visit your nearest branch or "talk to us" on 1300 360 374 and say "existing account".
- To contact us to make suggestions, compliments or find out more about our products and services, please call the customer enquiries number on this statement. This service may also be used to address and resolve complaints.



FDA BUSINESS

հվիկկիլուկիկնիլիլիլինիկիլինինինին

WATKINS SUPERANNUATION FUND PTY LTD ATF WATKINS SUPERANNUATION FUND 35 PONTT ROAD CROMER SA 5235

Customer Enquiries	13 13 76
	7:30am-7:30pm, Mon-Sat
BSB Number	105-900
Account Number	197831240
Statement Period	24/09/2022 to 21/02/2023
Statement No.	18(page 1 of 2)

Lending Investment and Insurance EnquiriesRelationship ManagerLorna LeungTelephone Number04 6856 6624

WATKINS SUPERANNUATION FUND PTY LTD ATF WATKINS SUPERANNUATION FUND

Account Summary

Opening Balance		Total Credits		Total Debits		Closing Balance
0.00	+	160.00	-	154.50	=	5.50

Loan Details

Available Credit 0.00

Annual Interest

7.23% p.a.

LOAN INTEREST RATE MOVEMENTS DURING THE STATEMENT PERIOD ARE AS FOLLOWS FROM 6.230% TO 6.480% ON 18 OCT 22 FROM 6.480% TO 6.730% ON 15 NOV 22 FROM 6.730% TO 6.980% ON 20 DEC 22 FROM 6.980% TO 7.230% ON 21 FEB 23

Transac	ction Details			
Date	Transaction Description	Debit	Credit	Balance \$
24 SEP	OPENING BALANCE			0.00
30 SEP	DEBIT INTEREST	2.72		2.72 -
30 SEP	LOAN ACCOUNT FEE	30.00		32.72 -
31 OCT	DEBIT INTEREST	0.17		32.89 -
31 OCT	LOAN ACCOUNT FEE	30.00		62.89 -
30 NOV	DEBIT INTEREST	0.34		63.23 -
30 NOV	LOAN ACCOUNT FEE	30.00		93.23 -
31 DEC	DEBIT INTEREST	0.54		93.77 -
31 DEC	LOAN ACCOUNT FEE	30.00		123.77 -
31 JAN	DEBIT INTEREST	0.73		124.50 -
31 JAN	LOAN ACCOUNT FEE	30.00		154.50 -
03 FEB	WATKINS SUPER FU		160.00	5.50
	LOAN PAYMENT			
21 FEB	CLOSING BALANCE			5.50

Interest Details

Credit Interest

Debit Interest



FDA BUSINESS

հվիկկիլինիրինինինինինինինինինիներություննե

WATKINS SUPERANNUATION FUND PTY LTD ATF WATKINS SUPERANNUATION FUND 35 PONTT ROAD CROMER SA 5235

Customer Enquiries	13 13 76 7:30am-7:30pm, Mon-Sat
BSB Number	105-900
Account Number	197831240
Statement Period	19/08/2022 to 23/09/2022
Statement No.	17(page 1 of 2)

Lending Investment and Insurance EnquiriesRelationship ManagerJoe CarboneTelephone Number04 6644 6963

WATKINS SUPERANNUATION FUND PTY LTD ATF WATKINS SUPERANNUATION FUND

Account Summary

Opening Balance		Total Credits		Total Debits		Closing Balance
2,933.30 -	+	2,976.34	-	43.04	=	0.00

Loan Details

Available Credit 0.00

Annual Interest 6.23% p.a.

0.25% p.a

LOAN INTEREST RATE MOVEMENTS DURING THE STATEMENT PERIOD ARE AS FOLLOWS FROM 5.730% TO 6.230% ON 20 SEP 22

Transac	tion Details			
Date	Transaction Description	Debit	Credit	Balance \$
19 AUG	OPENING BALANCE			2,933.30 -
25 AUG	WATKINS SUPER FU		500.00	2,433.30 -
	LOAN REYPAYMENT			
31 AUG	DEBIT INTEREST	13.04		2,446.34 -
31 AUG	LOAN ACCOUNT FEE	30.00		2,476.34 -
08 SEP	WATKINS SUPER FU		2,476.34	0.00
	LOAN PAYMENT			
23 SEP	CLOSING BALANCE			0.00

terest Details			
	Credit Interest	Debit Interest	
Year to Date	\$0.00	\$26.71	
Previous Year	\$0.00	\$247.72	



FDA BUSINESS

հվիկկիլուկիկներությունըն

WATKINS SUPERANNUATION FUND PTY LTD ATF WATKINS SUPERANNUATION FUND 35 PONTT ROAD CROMER SA 5235

Customer Enquiries	13 13 76 7:30am-7:30pm, Mon-Sat
BSB Number	105-900
Account Number	197831240
Statement Period	24/03/2022 to 18/08/2022
Statement No.	16(page 1 of 2)

Lending Investment and Insurance EnquiriesRelationship ManagerJoe CarboneTelephone Number04 6644 6963

WATKINS SUPERANNUATION FUND PTY LTD ATF WATKINS SUPERANNUATION FUND

Account Summary

Opening Balance		Total Credits		Total Debits		Closing Balance
5,199.37 -	+	2,500.00	-	233.93	=	2,933.30 -

Loan Details

Available Credit 0.00

Annual Interest

5.73% p.a.

LOAN INTEREST RATE MOVEMENTS DURING THE STATEMENT PERIOD ARE AS FOLLOWS FROM 3.980% TO 4.230% ON 17 MAY 22 FROM 4.230% TO 4.730% ON 21 JUN 22 FROM 4.730% TO 5.230% ON 20 JUL 22 FROM 5.230% TO 5.730% ON 18 AUG 22

Transac	tion Details			
Date	Transaction Description	Debit	Credit	Balance \$
24 MAR	OPENING BALANCE			5,199.37 -
25 MAR	WATKINS SUPER FU		500.00	4,699.37 -
	LOAN REYPAYMENT			
31 MAR	DEBIT INTEREST	17.19		4,716.56 -
31 MAR	LOAN ACCOUNT FEE	40.00		4,756.56 -
22 APR	WATKINS SUPER FU		500.00	4,256.56 -
	LOAN REYPAYMENT			
30 APR	DEBIT INTEREST	15.06		4,271.62 -
30 APR	LOAN ACCOUNT FEE	30.00		4,301.62 -
25 MAY	WATKINS SUPER FU		500.00	3,801.62 -
	LOAN REYPAYMENT			
31 MAY	DEBIT INTEREST	14.57		3,816.19 -
31 MAY	LOAN ACCOUNT FEE	30.00		3,846.19 -
24 JUN	WATKINS SUPER FU		500.00	3,346.19 -
	LOAN REYPAYMENT			
30 JUN	DEBIT INTEREST	13.44		3,359.63 -
30 JUN	LOAN ACCOUNT FEE	30.00		3,389.63 -
25 JUL	WATKINS SUPER FU		500.00	2,889.63 -
	LOAN REYPAYMENT			
	SUB TOTAL CARRIED FORWARD TO NEXT PAGE			2,889.63 -

Account Number	197831240
Statement Period	24/03/2022 to 18/08/2022
Statement No.	16(page 2 of 2)

Transac	tion Details continued			
Date	Transaction Description	Debit	Credit	Balance \$
	SUB TOTAL CARRIED FORWARD FROM PREVIOUS PAGE			2,889.63 -
30 JUL	DEBIT INTEREST	13.67		2,903.30 -
30 JUL	LOAN ACCOUNT FEE	30.00		2,933.30 -
	EFFECTIVE DATE 31JUL			
18 AUG	CLOSING BALANCE			2,933.30 -

terest Details		
	Credit Interest	Debit Interest
Year to Date	\$0.00	\$13.67
Previous Year	\$0.00	\$247.72

Information

- Please check all entries on this statement and inform the Bank promptly of any error or unauthorised transaction.
- If your card is lost or stolen, please call us immediately on 1800 028 208.
- This statement should be retained for taxation purposes.
- When enquiring about the "termination value" of your account, you can visit your nearest branch or "talk to us" on 1300 360 374 and say "existing account".
- To contact us to make suggestions, compliments or find out more about our products and services, please call the customer enquiries number on this statement. This service may also be used to address and resolve complaints.

Remember, if you have a card, always keep your passcode (PIN) secret - don't tell anyone or let them see it. Never write your passcode on your card or on anything that could be lost or stolen. If you do need to record a reminder, you must make every effort to disguise it. You may be liable for losses if you don't protect your passcode.

To help you learn how you can protect your card against unauthorised transactions, you can find more information at banksa.com.au/dispute

Complaints

If you have a complaint, contact our dedicated Customer Solutions team on 13 13 76 for Personal Banking or 1800 804 411 for Business Banking. Alternatively, you can write to us at BankSA Customer Solutions, Reply Paid 399, Adelaide SA 5001. If an issue has not been resolved to your satisfaction, you can lodge a complaint with the Australian Financial Complaints Authority (AFCA). AFCA provides fair and independent financial services complaint resolution that is free to consumers. Online: www.afca.org.au Email: info@afca.org.au Phone: 1800 931 678 Mail: Australian Financial Complaints Authority GPO Box 3 Melbourne VIC 3001

86000 - PAYG Payable

2023 Financial Year

Preparer Kelly Fu	Reviewer Kelly Fu	Status	s N/A - Not Applic	able
Account Code	Description	CY Balance	LY Balance	Change
86000	PAYG Payable	\$0.00	(\$1,861.00)	100%
	TOTAL	CY Balance	LY Balance	
		\$0.00	(\$1,861.00)	

Supporting Documents

No supporting documents

Standard Checklist

Attach copy of PAYG Payment Summary

Confirm Transactions in ATO Portal

89000 - Deferred Tax Liability/Asset

2023 Financial Year

Preparer Kelly Fu	Reviewer Kelly Fu	Status	s Completed	
Account Code	Description	CY Balance	LY Balance	Change
89000	Deferred Tax Liability/Asset	(\$333.52)	\$1,557.94	(121.41)%
	TOTAL	CY Balance	LY Balance	
		(\$333.52)	\$1,557.94	

Supporting Documents

• Deferred Tax Reconciliation Report Report

Standard Checklist

Attach copy of Deferred Tax Reconciliation Report

Watkins Superannuation Fund Deferred Tax Reconciliation

For The Period 01 July 2022 - 30 June 2023

Investment Code	Investment Name	Revaluation/Tax Deferred	Permanent Difference (Non- Assessable)	Temporary Difference (Assessable)	Temporary Difference (Accumulation Portion)
levaluations					
BHP.AX	BHP Group Limited	265.54	88.51	177.03	177.03
GMG.AX	Goodman Group	379.10	126.36	252.74	252.74
JHG.AX	Janus Henderson Group Plc	448.02	149.34	298.68	298.68
APA.AX	Apa Group	(363.40)	(121.14)	(242.26)	(242.26)
WDS.AX	Woodside Energy Group Ltd	208.00	69.33	138.67	138.67
ANZ.AX	ANZ Group Holdings Limited	127.68	42.56	85.12	85.12
WES.AX	Wesfarmers Limited	416.08	138.69	277.39	277.39
AGL.AX	AGL Energy Limited.	378.88	126.30	252.58	252.58
QBE.AX	QBE Insurance Group Limited	295.68	98.56	197.12	197.12
AWC.AX	Alumina Limited	(68.80)	(22.92)	(45.88)	(45.88)
BXB.AX	Brambles Limited	621.60	207.20	414.40	414.40
IAG.AX	Insurance Australia Group Limited	501.16	167.05	334.11	334.11
DOW.AX	Downer Edi Limited	(329.00)	(109.66)	(219.34)	(219.34)
WATKINS11	67 Randell Street, Mannum SA 5238	14,000.00	4,666.67	9,333.33	9,333.33
CBA.AX	Commonwealth Bank Of Australia.	296.70	98.90	197.80	197.80
EHE.AX	Estia Health Limited	729.75	243.25	486.50	486.50
WHC.AX	Whitehaven Coal Limited	1,009.80	336.60	673.20	673.20
ALX.AX	Atlas Arteria	(656.75)	(218.91)	(437.84)	(437.84)
RIO.AX	RIO Tinto Limited	335.72	111.92	223.80	223.80
WBC.AX	Westpac Banking Corporation	163.76	54.60	109.16	109.16
		18,759.52	6,253.21	12,506.31	12,506.31

Watkins Superannuation Fund Deferred Tax Reconciliation

For The Period 01 July 2022 - 30 June 2023

Investment Code	Investment Name		Revaluation/Tax Deferred	Permanent Difference (Non- Assessable)	Temporary Difference (Assessable)	Temporary Difference (Accumulation Portion)
Tax Deferred Distribut	ons					
APA.AX	Apa Group		68.08	0.00	68.08	68.08
GMG.AX	Goodman Group		2.02	0.00	2.02	2.02
			70.10	0.00	70.10	70.10
Total			18,829.62	6,253.21	12,576.41	12,576.41
Deferred Tax Liability (Asset) Summary					
Opening Balance			(1,557.94)			
Current Year Transactions			1,886.46			
Total Capital Losses			0.00			
Total Tax Losses			0.00			
Deferred Tax WriteBacks/A	djustment		0.00			
Capital Loss carried forwar	d recouped		4.99			
Fax Loss carried forward re	ecouped		0.00			
Deferred Tax report roundin	ng		0.01			
Closing Balance			333.52	_		

A - Financial Statements

2023 Financial Year

Preparer Kelly Fu

Reviewer Kelly Fu

Status N/A - Not Applicable

Supporting Documents

No supporting documents

Standard Checklist

Attach copy of Financial StatementsAttach copy of SMSF Annual Return

B - Permanent Documents

2023 Financial Year

Preparer Kelly Fu

Reviewer Kelly Fu

Status N/A - Not Applicable

Supporting Documents

• Fund Summary Report Report

Standard Checklist

Attach latest copy of ASIC annual company statement (if corporate trustee)

Ensure latest copies of ATO Trustee Declarations and ATO confirmation that the fund is a regulated fund is attached.

Ensure latest copies of trustee consents, member consents and registers are attached

Ensure latest copy of trust deed (including amendments) are attached

Use Australian Business Register to ensure details are correct

Use <u>Super Fund Lookup</u> to check the eligibility to receive rollovers and contributions

Watkins Superannuation Fund Fund Summary Report

As at 30 June 2023

Fund Details

Date Formed: 15/07/2014 Tax File Number: Provided ABN: 82239632267

Postal Address:

35 Pontt Road Cromer, South Australia 5235 Period: 01/07/2022 - 30/06/2023 Fund Type: SMSF GST Registered: No

Physical Address:

35 Pontt Road Cromer, South Australia 5235

Members

Number of Members: 2

Name	Age	Member Accounts	Pension Accounts	Tax File Number	Beneficiary Details
Watkins, Mark Jason	54	1	0	Provided	Not Provided
Watkins, Deann Elizabeth	47	1	0	Provided	Not Provided

Fund Relationships

Relationship Type	Contact
Accountant	Fu, Kelly
Auditor	Boys, Anthony William
Fund Contact	Watkins, Deann Elizabeth
Tax Agent	PDK Financial Synergy Pty Ltd
	Watkins Superannuation Fund Pty Ltd
Trustee	Watkins, Mark Jason
	Watkins, Deann Elizabeth

C - Other Documents

2023 Financial Year

Preparer Kelly Fu

Reviewer Kelly Fu

Status N/A - Not Applicable

Supporting Documents

No supporting documents

Standard Checklist

Attach copy of any SOAs issued during the Financial Year

C Attach copy of Investment Strategy

C Attach signed Engagement Letter

C Attach signed Trustee Representation Letter

Attach Trustee Minutes prepared during the year

D - Pension Documentation

2023 Financial Year

Preparer Kelly Fu

Reviewer Kelly Fu

Status N/A - Not Applicable

Supporting Documents

• Transfer Balance Account Summary Report

Standard Checklist

C Attach Actuarial Certificate

Attach documentation supporting any pensions commenced during the financial year

Attach documentation supporting any pensions commuted during the financial year

Ensure correct Transfer Balance Account Reports have been lodged with the ATO

Watkins Superannuation Fund Transfer Balance Account Summary

For The Period 01 July 2022 - 30 June 2023

	Member	Pension Type	Date	Lodgment Date	Transaction Type	Event Type	Debit	Credit	Balance	Cap Limit	Remaining Cap
--	--------	--------------	------	------------------	------------------	---------------	-------	--------	---------	-----------	---------------

Deann Elizabeth Watkins

Mark Jason Watkins

E - Estate Planning

2023 Financial Year

Preparer Kelly Fu

Reviewer Kelly Fu

Status N/A - Not Applicable

Supporting Documents

No supporting documents

Standard Checklist

Attach Death Benefit Nominations (if applicable)

Attach Life Insurance Policies (if applicable)

Attach Reversionary Pension documentation (if applicable)

Attach SMSF Will (if applicable)

C Review current Estate planning to ensure it matches wishes of members