# Financial statements and reports for the year ended 30 June 2018

# D & S FOGARTY SUPERANNUATION FUND

Prepared for: Daryl Fogarty and Susan Fogarty

### D & S FOGARTY SUPERANNUATION FUND Reports Index

Statement of Financial Position

**Operating Statement** 

Notes to the Financial Statements

**Members Statement** 

**Trustees Declaration** 

### D & S FOGARTY SUPERANNUATION FUND Statement of Financial Position

As at 30 June 2018

	Note	2018	2017
		\$	\$
Assets			
Investments			
Fixed Interest Securities (Australian)	2	173,500.00	173,500.00
Managed Investments (Overseas)	3	24,110.67	62,834.00
Shares in Listed Companies (Australian)	4	714,953.13	741,887.09
Units in Listed Unit Trusts (Australian)	5	95,539.75	0.00
Units in Unlisted Unit Trusts (Australian)	6	110,815.00	87,161.00
Total Investments	-	1,118,918.55	1,065,382.09
Other Assets			
Distributions Receivable		3,917.77	0.00
Macquarie Bank		26,027.23	34,913.70
RaboDirect		274.65	20,067.92
Etrade		0.00	0.66
Income Tax Refundable		10,591.91	21,866.67
Total Other Assets	-	40,811.56	76,848.95
Total Assets	-	1,159,730.11	1,142,231.04
Net assets available to pay benefits	-	1,159,730.11	1,142,231.04
Represented by:			
Liability for accrued benefits allocated to members' accounts	8, 9		
Fogarty, Daryl - Pension (Account Based Pension)		327,347.94	326,149.32
Fogarty, Daryl - Pension (Account Based Pension 2)		87,138.04	85,599.37
Fogarty, Daryl - Pension (Account Based Pension 3)		22,934.93	22,570.29
Fogarty, Daryl - Pension (Account Based Pension 4)		32,257.73	31,736.62
Fogarty, Susan - Accumulation		2,369.73	32,491.05
			371,019.41
Fogarty, Susan - Pension (Account Based Pension)		377,341.81	071,010.41
		377,341.81 29,521.93	29,037.12
Fogarty, Susan - Pension (Account Based Pension)			
Fogarty, Susan - Pension (Account Based Pension) Fogarty, Susan - Pension (Account Based Pension 2)		29,521.93	29,037.12
Fogarty, Susan - Pension (Account Based Pension) Fogarty, Susan - Pension (Account Based Pension 2) Fogarty, Susan - Pension (Account Based Pension 3)		29,521.93 19,933.71	29,037.12 19,567.92
Fogarty, Susan - Pension (Account Based Pension) Fogarty, Susan - Pension (Account Based Pension 2) Fogarty, Susan - Pension (Account Based Pension 3) Fogarty, Susan - Pension (Account Based Pension 4)		29,521.93 19,933.71 56,557.15	29,037.12 19,567.92 55,753.95
Fogarty, Susan - Pension (Account Based Pension) Fogarty, Susan - Pension (Account Based Pension 2) Fogarty, Susan - Pension (Account Based Pension 3) Fogarty, Susan - Pension (Account Based Pension 4) Fogarty, Susan - Pension (Account Based Pension 5)		29,521.93 19,933.71 56,557.15 81,270.43	29,037.12 19,567.92 55,753.95 79,842.29
Fogarty, Susan - Pension (Account Based Pension) Fogarty, Susan - Pension (Account Based Pension 2) Fogarty, Susan - Pension (Account Based Pension 3) Fogarty, Susan - Pension (Account Based Pension 4) Fogarty, Susan - Pension (Account Based Pension 5) Fogarty, Susan - Pension (Account Based Pension 6)		29,521.93 19,933.71 56,557.15 81,270.43 33,782.21	29,037.12 19,567.92 55,753.95 79,842.29 33,242.05
Fogarty, Susan - Pension (Account Based Pension) Fogarty, Susan - Pension (Account Based Pension 2) Fogarty, Susan - Pension (Account Based Pension 3) Fogarty, Susan - Pension (Account Based Pension 4) Fogarty, Susan - Pension (Account Based Pension 5) Fogarty, Susan - Pension (Account Based Pension 6) Fogarty, Susan - Pension (Account Based Pension 7)		29,521.93 19,933.71 56,557.15 81,270.43 33,782.21 52,638.16	29,037.12 19,567.92 55,753.95 79,842.29 33,242.05 52,021.47

### D & S FOGARTY SUPERANNUATION FUND Statement of Financial Position

As at 30 June 2018

	Note	2018	2017
		\$	\$
Statement of Financial Position Does Not Balance		2,528.89	0.00
Consisting of			
Current year profit/loss not allocated to members		2,528.89	0.00
Member Data Clearing Account		0.00	0.00

### D & S FOGARTY SUPERANNUATION FUND Operating Statement

	Note	2018	2017
		\$	\$
Income			
Investment Income			
Trust Distributions	12	14,484.30	0.00
Dividends Received	11	32,190.24	0.00
Interest Received		12,865.50	0.00
Investment Gains			
Changes in Market Values	13	23,725.60	0.00
Contribution Income			
Employer Contributions		2,375.00	0.00
Other Contributions		244.40	0.00
Other Income			
Interest Received ATO General Interest Charge		2.95	0.00
Total Income	-	85,887.99	0.00
Expenses			
Accountancy Fees		2,970.00	0.00
Auditor's Remuneration		330.00	0.00
ASIC Fees		48.00	0.00
Advisor Fees		11,632.83	0.00
Member Payments			
Pensions Paid		64,000.00	0.00
Total Expenses	-	78,980.83	0.00
Benefits accrued as a result of operations before income tax	-	6,907.16	0.00
Income Tax Expense	14	(10,591.91)	0.00
Benefits accrued as a result of operations	-	17,499.07	0.00
	_		

### Notes to the Financial Statements

For the year ended 30 June 2018

#### Note 1: Summary of Significant Accounting Policies

The trustees have prepared the financial statements on the basis that the Superannuation Fund is a non-reporting entity because there are no users dependent on general purpose financial statements. The financial statements are therefore special purpose financial statements that have been prepared in order to meet the requirements of the Superannuation Industry (Supervision) Act 1993 and associated Regulations, the trust deed of the Fund and the needs of members.

The financial statements have been prepared on a cash basis and are based on historical costs, except for investments which have been measured at market value.

The following significant accounting policies, which are consistent with the policies applied in the previous period unless otherwise stated, have been adopted in the preparation of the financial statements.

The financial statements were authorised for issue by the Trustee(s).

#### a. Measurement of Investments

The Fund initially recognises:

- (i) an investment when it controls the future economic benefits expected to flow from the asset. For financial assets, the trade date is considered to be the date on which control of the future economic benefits attributable to the asset passes to the Fund; and
- (ii) a financial liability on the date it becomes a party to the contractual provisions of the instrument.

Investments of the Fund have been measured at market value, which refers to the amount that a willing buyer could reasonably be expected to pay to acquire an asset from a willing seller if the following assumptions were made:

- that the buyer and the seller deal with each other at arm's length in relation to the sale;
- that the sale occurred after proper marketing of the asset; and
- that the buyer and the seller acted knowledgeably and prudentially in relation to the sale.

Market value has been determined as follows:

- (i) shares and other securities listed on the Australian Securities Exchange by reference to the relevant market quotations at the end of the reporting period;
- (ii) units in managed funds by reference to the unit redemption price at the end of the reporting period;
- (iii) fixed-interest securities by reference to the redemption price at the end of the reporting period;
- (iv) unlisted investments are stated at trustees' assessment based on estimated market value at balance date or where necessary, an external valuer's opinion; and
- (v) investment properties at the trustees' assessment of the market value or where necessary a qualified independent valuer's opinion at the end of reporting period.

Financial liabilities, such as trade creditors and other payables, are measured at the gross value of the outstanding balance at the end of the reporting period. The trustees have determined that the gross values of the Fund's financial liabilities is equivalent to their market values. Any remeasurement changes in the gross values of non-current financial liabilities (including liabilities for members' accrued benefits) are recognised in the operating statement in the periods in which they occur.

#### b. Cash and Cash Equivalents

Cash and cash equivalents include cash on hand and at call, deposits with banks and short-term, highly liquid investments that are readily convertible to cash and subject to an insignificant risk of change in value.

#### c. Revenue

Revenue is recognised to the extent that it is probable that the economic benefits will flow to the Fund and the revenue can be reliably measured. Revenue is recognised at the fair value of the consideration received or receivable.

### Notes to the Financial Statements

For the year ended 30 June 2018

#### Interest revenue

Interest revenue is recognised in respect of fixed-interest securities, and cash and cash equivalent balances. Interest revenue is recognised upon receipt.

#### **Dividend revenue**

Dividend revenue is recognised when the dividend has been paid or, in the case of dividend reinvestment schemes, when the dividend is credited to the benefit of the fund.

#### **Rental revenue**

Rental revenue arising from operating leases on investment properties is recognised upon receipt.

#### **Distribution revenue**

Distributions from unit trusts and managed funds are recognised as at the date the unit value is quoted ex-distribution and if not received at the end of the reporting period, are reflected in the statement of financial position as a receivable at market value.

#### Remeasurement changes in market values

Remeasurement changes in the market values of assets are recognised as income and determined as the difference between the market value at year-end or consideration received (if sold during the year) and the market value as at the prior year-end or cost (if acquired during the period).

#### Contributions

Contributions and transfers in are recognised when the control and the benefits from the revenue have been attained and are recorded by the Fund, gross of any taxes, in the period to which they relate.

#### d. Liability for Accrued Benefits

The liability for accrued benefits represents the Fund's present obligation to pay benefits to members and beneficiaries, and has been calculated as the difference between the carrying amount of the assets and the carrying amount of the other payables and income tax liabilities as at the end of the reporting period.

#### e. Critical Accounting Estimates and Judgements

The preparation of financial statements requires the trustees to make judgements, estimates and assumptions that affect the application of accounting policies and the reported amounts of assets and liabilities, income and expenses. Actual results may differ from these estimates.

Estimates and underlying assumptions are reviewed on an ongoing basis. Revisions to accounting estimates are recognised in the period in which the estimate is revised and in any future period affected.

#### Note 2: Fixed Interest Securities (Australian)

	2018 \$	2017 \$
1070 Sayers Rd	45,000.00	0.00
25 Smallwood Ave	10,000.00	10,000.00
5-9 Blanch Street	0.00	15,000.00
Australian Securities Income Fund	0.00	53,500.00
Bendapp P/L	25,000.00	0.00

# Notes to the Financial Statements

DIP Provost Prop	30,000.00	30,000.00
Hardie Garnet PL	0.00	10,000.00
La Trobe Aust Credit Fund	35,000.00	0.00
Lichao PL	0.00	25,000.00
Martha Cove Safety Beach	0.00	30,000.00
Pagwall P/L	25,000.00	0.00
Stellar Estate	3,500.00	0.00
	173,500.00	173,500.00
ote 3: Managed Investments (Overseas)	2018 \$	2017 \$
Walter Scott Glob Equity Fund	24,110.67	29,260.00
Magellan Global Fd	0.00	33,574.00
	24,110.67	62,834.00
ote 4: Shares in Listed Companies (Australian)	2018 \$	 2017 \$
Australian Foundation Investment Company Limited	54,633.04	41,986.09
Agl Energy Limited.	12,318.00	12,717.00
Australia And New Zealand Banking Group Limited	0.00	37,398.00
Australia And New Zealand Banking Group Limited Argo Investments Limited	0.00 54,490.89	
		42,967.00
Argo Investments Limited	54,490.89	42,967.00 0.00
Argo Investments Limited Bapcor Limited	54,490.89 27,850.60	42,967.00 0.00 76,930.00
Argo Investments Limited Bapcor Limited Commonwealth Bank Of Australia.	54,490.89 27,850.60 39,276.93	42,967.00 0.00 76,930.00 3,520.00
Argo Investments Limited Bapcor Limited Commonwealth Bank Of Australia. Clover Corporation Limited	54,490.89 27,850.60 39,276.93 13,000.00	42,967.00 0.00 76,930.00 3,520.00 35,519.00
Argo Investments Limited Bapcor Limited Commonwealth Bank Of Australia. Clover Corporation Limited Computershare Limited.	54,490.89 27,850.60 39,276.93 13,000.00 25,378.11	42,967.00 0.00 76,930.00 3,520.00 35,519.00 0.00
Argo Investments Limited Bapcor Limited Commonwealth Bank Of Australia. Clover Corporation Limited Computershare Limited. Duluxgroup Limited	54,490.89 27,850.60 39,276.93 13,000.00 25,378.11 24,939.00	42,967.00 0.00 76,930.00 3,520.00 35,519.00 0.00 41,983.00
Argo Investments Limited Bapcor Limited Commonwealth Bank Of Australia. Clover Corporation Limited Computershare Limited. Duluxgroup Limited Milton Corporation Limited	54,490.89 27,850.60 39,276.93 13,000.00 25,378.11 24,939.00 60,893.49	42,967.00 0.00 76,930.00 3,520.00 35,519.00 0.00 41,983.00 11,458.00
Argo Investments Limited Bapcor Limited Commonwealth Bank Of Australia. Clover Corporation Limited Computershare Limited. Duluxgroup Limited Milton Corporation Limited Mesoblast Limited	54,490.89 27,850.60 39,276.93 13,000.00 25,378.11 24,939.00 60,893.49 8,153.32	42,967.00 0.00 76,930.00 3,520.00 35,519.00 0.00 41,983.00 11,458.00 43,230.00
Argo Investments Limited Bapcor Limited Commonwealth Bank Of Australia. Clover Corporation Limited Computershare Limited. Duluxgroup Limited Milton Corporation Limited Mesoblast Limited National Australia Bank Limited	54,490.89 27,850.60 39,276.93 13,000.00 25,378.11 24,939.00 60,893.49 8,153.32 28,259.71	42,967.00 0.00 76,930.00 35,519.00 0.00 41,983.00 11,458.00 43,230.00 26,796.00
Argo Investments Limited Bapcor Limited Commonwealth Bank Of Australia. Clover Corporation Limited Computershare Limited. Duluxgroup Limited Milton Corporation Limited Mesoblast Limited National Australia Bank Limited QBE Insurance Group Limited	54,490.89 27,850.60 39,276.93 13,000.00 25,378.11 24,939.00 60,893.49 8,153.32 28,259.71 22,100.06	37,398.00 42,967.00 0.00 76,930.00 35,519.00 0.00 41,983.00 41,458.00 43,230.00 26,796.00 35,065.00 37,599.00

# Notes to the Financial Statements

Telstra Corporation Limited.	29,519.54	29,700.00
Westpac Banking Corporation	30,677.10	31,943.00
Westpac Banking Corporation	34,633.17	34,907.00
Wesfarmers Limited	34,700.08	28,204.00
Woolworths Group Limited	0.00	26,944.00
Woodside Petroleum Ltd	44,395.92	33,633.00
Theta Asset Management Limited (acbc)	12,239.03	12,497.00
Theta Asset Management Limited (acbc)	0.00	11,887.00
Theta Asset Management Limited (acbc)	11,523.48	0.00
Theta Asset Management Limited (acbc)	11,746.56	12,036.00
Theta Asset Management Limited (acbc)	11,841.76	12,073.00
Theta Asset Management Limited (acbc)	11,497.20	11,898.00
	714,953.13	741,887.09
ote 5: Units in Listed Unit Trusts (Australian)	2018 \$	2017 \$
Aveo Group	22,584.42	0.00
Magellan Global Trust	34,000.00	0.00
Mcp Master Income Trust	38,955.33	0.00
	95,539.75	0.00
ote 6: Units in Unlisted Unit Trusts (Australian)	2018 \$	2017 \$
Heathley Direct Medical Fund No1	18,568.00	18,400.00
Charter Hall Dir Office W/S A	25,031.87	22,453.00
Charter Hall Direct Automotive No2	21,681.12	20,808.00
Chart Hall Dir Div'd Cons Staples	20,634.01	0.00
Newmark Como Property Trust	24,900.00	25,500.00
	110,815.00	87,161.00

### Notes to the Financial Statements

For the year ended 30 June 2018

Banks	\$	\$
Etrade	0.00	0.66
Macquarie Bank	26,027.23	34,913.70
RaboDirect	274.65	20,067.92
	26,301.88	54,982.28

#### Note 8: Liability for Accrued Benefits

	2018 \$	2017 \$
Liability for accrued benefits at beginning of year	1,142,231.04	0.00
Benefits accrued as a result of operations	17,499.07	0.00
Current year member movements	(2,528.89)	1,142,231.04
Liability for accrued benefits at end of year	1,157,201.22	1,142,231.04

#### Note 9: Vested Benefits

Vested benefits are benefits that are not conditional upon continued membership of the fund (or any factor other than resignation from the plan) and include benefits which members were entitled to receive had they terminated their fund membership as at the end of the reporting period.

	2018 \$	2017 \$
Vested Benefits	1,157,201.22	1,142,231.04

#### Note 10: Guaranteed Benefits

No guarantees have been made in respect of any part of the liability for accrued benefits.

#### Note 11: Dividends

	2018 \$	2017 \$
Agl Energy Limited.	668.87	0.00
Argo Investments Limited	1,764.63	0.00
Australia And New Zealand Banking Group Limited	1,735.47	0.00
Australian Foundation Investment Company Limited	1,733.76	0.00

### Notes to the Financial Statements

For the year ended 30 June 2018

Bapcor Limited	297.64	0.00
Clover Corporation Limited	100.00	0.00
Commonwealth Bank Of Australia.	3,994.70	0.00
Computershare Limited.	954.56	0.00
Duluxgroup Limited	456.40	0.00
Milton Corporation Limited	1,750.09	0.00
National Australia Bank Limited	2,892.78	0.00
QBE Insurance Group Limited	589.94	0.00
Qv Equities Limited	1,246.14	0.00
Resmed Inc	533.54	0.00
Sonic Healthcare Limited	1,577.94	0.00
Telstra Corporation Limited.	1,830.35	0.00
Theta Asset Management Limited (acbc)	2,950.36	0.00
Wesfarmers Limited	1,567.69	0.00
Westpac Banking Corporation	3,161.61	0.00
Woodside Petroleum Ltd	1,402.62	0.00
Woolworths Group Limited	981.15	0.00
	32,190.24	0.00

#### Note 12: Trust Distributions

	2018 \$	2017 \$
Magellan Global Fd	823.72	0.00
Charter Hall Dir Office W/S A	1,735.64	0.00
Charter Hall Direct Automotive No2	1,602.38	0.00
Chart Hall Dir Div'd Cons Staples	801.22	0.00
Mcp Master Income Trust	1,328.07	0.00
Walter Scott Glob Equity Fund	2,183.16	0.00
Heathley Direct Medical Fund No1	1,565.00	0.00
Aveo Group	836.46	0.00
Magellan Global Trust	1,237.50	0.00
Newmark Como Property Trust	2,371.15	0.00
	14,484.30	0.00

# Notes to the Financial Statements

	2018 \$	2017 \$
Managed Investments (Overseas)		
Magellan Global Fd	(13,645.82)	0.00
Walter Scott Glob Equity Fund	907.63	0.00
	(12,738.19)	0.00
Shares in Listed Companies (Australian)		
Agl Energy Limited.	(399.00)	0.00
Argo Investments Limited	1,446.19	0.00
Australia And New Zealand Banking Group Limited	(498.00)	0.00
Australian Foundation Investment Company Limited	2,546.50	0.00
Bapcor Limited	2,830.93	0.00
Clover Corporation Limited	9,480.00	0.00
Commonwealth Bank Of Australia.	(7,958.74)	0.00
Computershare Limited.	255.29	0.00
Duluxgroup Limited	(147.87)	0.00
Mesoblast Limited	(3,304.68)	0.00
Milton Corporation Limited	766.01	0.00
National Australia Bank Limited	(1,291.12)	0.00
QBE Insurance Group Limited	(4,695.94)	0.00
Qv Equities Limited	(5,516.30)	0.00
Resmed Inc	8,404.30	0.00
Sonic Healthcare Limited	(5,591.66)	0.00
Telstra Corporation Limited.	(15,271.96)	0.00
Theta Asset Management Limited (acbc)	(289.44)	0.00
Theta Asset Management Limited (acbc)	(231.53)	0.00
Theta Asset Management Limited (acbc)	(231.24)	0.00
Theta Asset Management Limited (acbc)	(400.80)	0.00
Theta Asset Management Limited (acbc)	(257.97)	0.00
Theta Asset Management Limited (acbc)	78.95	0.00

# Notes to the Financial Statements

Wesfarmers Limited	6,496.08	0.00
Westpac Banking Corporation	(273.83)	0.00
Westpac Banking Corporation	(1,265.90)	0.0
Woodside Petroleum Ltd	7,360.92	0.0
Woolworths Group Limited	(2,532.00)	0.00
	(10,492.81)	0.00
Inits in Listed Unit Trusts (Australian)		
Aveo Group	(2,528.89)	0.0
Magellan Global Trust	4,000.00	0.0
Mcp Master Income Trust	1,317.33	0.0
	2,788.44	0.0
Jnits in Unlisted Unit Trusts (Australian)		
Chart Hall Dir Div'd Cons Staples	634.01	0.0
Charter Hall Dir Office W/S A	2,578.87	0.0
Charter Hall Direct Automotive No2	873.12	0.0
Heathley Direct Medical Fund No1	168.00	0.0
Newmark Como Property Trust	(600.00)	0.0
	3,654.00	0.0
otal Unrealised Movement	(16,788.56)	0.0
ealised Movements in Market Value	2018 \$	201
Ianaged Investments (Overseas)	Ť	
Magellan Global Fd	12,952.66	0.0
Walter Scott Glob Equity Fund	3,943.04	0.0
	16,895.70	0.0
Shares in Listed Companies (Australian)		
Australia And New Zealand Banking Group Limited	91.55	0.0
Commonwealth Bank Of Australia.	361.24	0.0
Computershare Limited.	9,780.02	0.0

# Notes to the Financial Statements

National Australia Bank Limited	(708.27)	0.00
Resmed Inc	5,049.30	0.00
Sonic Healthcare Limited	5,863.10	0.00
Theta Asset Management Limited (acbc)	(265.95)	0.00
Woolworths Group Limited	3,447.47	0.00
-	23,618.46	0.00
Total Realised Movement	40,514.16	0.00
Changes in Market Values	23,725.60	0.00
Note 14: Income Tax Expense	2018	2017
The components of tax expense comprise	\$	\$
Current Tax	(10,591.91)	0.00
Income Tax Expense	(10,591.91)	0.00
The prima facie tax on benefits accrued before income tax is reconciled	to the income tax as follows:	
Prima facie tax payable on benefits accrued before income tax at 15%	656.74	0.00
Less: Tax effect of:		
Non Taxable Contributions	36.66	0.00
Exempt Pension Income	13,337.40	0.00
Realised Accounting Capital Gains	6,077.12	0.00
Accounting Trust Distributions	2,172.65	0.00
LIC Deductions	20.01	0.00
Add: Tax effect of:		

Decrease in MV of Investments	2,897.62	0.00
SMSF Non-Deductible Expenses	2,201.70	0.00
Pension Payments	9,600.00	9,600.00
Franking Credits	1,633.35	0.00

# Notes to the Financial Statements

Foreign Credits	8.36	0.00
Net Capital Gains	4,173.90	0.00
Credit for Tax Withheld - Foreign resident	14.12	0.00
Taxable Trust Distributions	617.96	0.00
Distributed Foreign Income	137.58	0.00
Rounding	(0.34)	(9,600.00)
Income Tax on Taxable Income or Loss	297.15	0.00
Less credits:		
Franking Credits	10,888.98	0.00
Foreign Credits	0.03	0.00
Credit for Tax Withheld - Foreign resident withholding	0.05	0.00
Current Tax or Refund	(10,591.91)	0.00
	(10,391.91)	

### Daryl Ian Fogarty 12 Allambie Road CASTLE COVE, New South Wales, 2069, Australia

Your Details		Nominated Beneficiaries	Susan Maree Fogarty
Date of Birth :	13/01/1947	Vested Benefits	
Age:	71	Total Death Benefit	
Tax File Number:	Provided		
Date Joined Fund:	10/12/2009		
Service Period Start Date:			
Date Left Fund:			
Member Code:	FOGDAR00001A		
Account Start Date	10/12/2009		
Account Phase:	Accumulation Phase		
Account Description:	Accumulation		

#### Your Balance

**Total Benefits** 

#### Preservation Components Preserved Unrestricted Non Preserved Restricted Non Preserved

Tax Components Tax Free Taxable

2.0 -	
1.9 -	
1.8 -	
1.7 -	
1.6 -	
1.5 -	
1.4 -	
1.3 -	
1.2 -	
1.1 -	
1.0 -	010
2	2018

		This Year	
Opening balance at	01/07/2017		
Increases to Member	account during the period		
Employer Contributior	IS		
Personal Contribution	s (Concessional)		
Personal Contribution	s (Non Concessional)		
Government Co-Cont	ributions		
Other Contributions			
Proceeds of Insurance	e Policies		
Transfers In			
Net Earnings			
Internal Transfer In			
Decreases to Member	r account during the period		
Pensions Paid			
Contributions Tax			
Income Tax			
No TFN Excess Contr	ibutions Tax		
Excess Contributions	Тах		
Refund Excess Contri	butions		
Division 293 Tax			
Insurance Policy Pren	niums Paid		
Management Fees			
Member Expenses			
Benefits Paid/Transfe	rs Out		
Superannuation Surch	narge Tax		
Internal Transfer Out			
Closing balance at	30/06/2018	0.00	

### Daryl Ian Fogarty 12 Allambie Road CASTLE COVE, New South Wales, 2069, Australia

Your Details		Nominated Beneficiaries	Susan Maree Fogarty
Date of Birth :	13/01/1947	Vested Benefits	327,347.94
Age:	71	Total Death Benefit	327,347.94
Tax File Number:	Provided		
Date Joined Fund:	10/12/2009		
Service Period Start Date:			
Date Left Fund:			
Member Code:	FOGDAR00003P		
Account Start Date	13/05/2010		
Account Phase:	Retirement Phase		
Account Description:	Account Based Pension		

	Your Detailed Account Summary
327,347.94	This Year
	Opening balance at 01/07/2017 326,149.32
	Increases to Member account during the period
327,347.94	Employer Contributions
	Personal Contributions (Concessional)
	Personal Contributions (Non Concessional)
160,886,20	Government Co-Contributions
,	Other Contributions
166,461.65	Proceeds of Insurance Policies
	Transfers In
	Net Earnings 21,498.62
	Internal Transfer In
	Decreases to Member account during the period
	Pensions Paid 20,300.00

Contributions Tax Income Tax

Division 293 Tax

Management Fees

Member Expenses

Internal Transfer Out

Closing balance at

No TFN Excess Contributions Tax

**Excess Contributions Tax** 

**Refund Excess Contributions** 

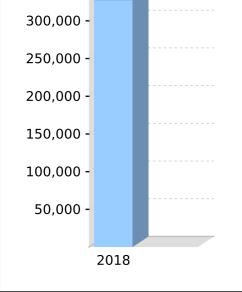
Benefits Paid/Transfers Out

Superannuation Surcharge Tax

30/06/2018

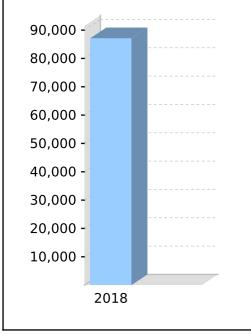
327,347.94

Insurance Policy Premiums Paid



Your Details		Nominated Beneficiaries	Susan Maree Fogarty
Date of Birth :	13/01/1947	Vested Benefits	87,138.04
Age:	71	Total Death Benefit	87,138.04
Tax File Number:	Provided		
Date Joined Fund:	10/12/2009		
Service Period Start Date:			
Date Left Fund:			
Member Code:	FOGDAR00004P		
Account Start Date	01/07/2011		
Account Phase:	Retirement Phase		
Account Description:	Account Based Pension 2		

Your Balance		Your Detailed Account Summary	
Total Benefits	87,138.04	1	his Year
		Opening balance at 01/07/2017	85,599.37
Preservation Components			00,000.01
Preserved		Increases to Member account during the period	
Unrestricted Non Preserved	87,138.04	Employer Contributions	
Restricted Non Preserved		Personal Contributions (Concessional)	
Tax Components		Personal Contributions (Non Concessional)	
Tax Free (34.67%)	30,208.87	Government Co-Contributions	
Taxable	56,929.17	Other Contributions	
Taxable	50,929.17	Proceeds of Insurance Policies	
		Transfers In	
<b></b>		Net Earnings	5,818.67



Opening balance at	01/07/2017	This Year 85,599.37	
Increases to Member a	account during the period		
Employer Contribution	S		
Personal Contributions	s (Concessional)		
Personal Contributions	s (Non Concessional)		
Government Co-Contr	ibutions		
Other Contributions			
Proceeds of Insurance	Policies		
Transfers In			
Net Earnings		5,818.67	
Internal Transfer In			
Decreases to Member	account during the period		
Pensions Paid		4,280.00	
Contributions Tax			
Income Tax			
No TFN Excess Contri	ibutions Tax		
Excess Contributions	Тах		
Refund Excess Contril	butions		
Division 293 Tax			
Insurance Policy Prem	iums Paid		
Management Fees			
Member Expenses			
Benefits Paid/Transfer	rs Out		
Superannuation Surch	arge Tax		
Internal Transfer Out			
Closing balance at	30/06/2018	87,138.04	

2018

### Daryl Ian Fogarty 12 Allambie Road CASTLE COVE, New South Wales, 2069, Australia

Your Details		Nominated Beneficiaries	Susan Maree Fogarty
Date of Birth :	13/01/1947	Vested Benefits	22,934.93
Age:	71	Total Death Benefit	22,934.93
Tax File Number:	Provided		
Date Joined Fund:	10/12/2009		
Service Period Start Date:			
Date Left Fund:			
Member Code:	FOGDAR00005P		
Account Start Date	01/07/2012		
Account Phase:	Retirement Phase		
Account Description:	Account Based Pension 3		

Your Balance		Your Detailed Account Summary
Total Benefits	22,934.93	This Year
		Opening balance at 01/07/2017 22,570.29
Preservation Components		
Preserved		Increases to Member account during the period
Unrestricted Non Preserved	22,934.93	Employer Contributions
Restricted Non Preserved		Personal Contributions (Concessional)
Tax Components		Personal Contributions (Non Concessional)
Tax Free (0.00%)		Government Co-Contributions
Taxable	22,934.93	Other Contributions
	,	Proceeds of Insurance Policies
		Transfers In
		Net Earnings 1,494.64
		Internal Transfer In
22,500 -		Decreases to Member account during the period
22,500 -		Pensions Paid 1,130.00
20,000 -		Contributions Tax
17,500 -		Income Tax
		No TFN Excess Contributions Tax
15,000 -		Excess Contributions Tax
12,500 -		Refund Excess Contributions
		Division 293 Tax
10,000 -		Insurance Policy Premiums Paid
7,500 -		Management Fees
5,000 -		Member Expenses
5,000 -		Benefits Paid/Transfers Out
2,500 -		Superannuation Surcharge Tax
		Internal Transfer Out

Closing balance at

30/06/2018

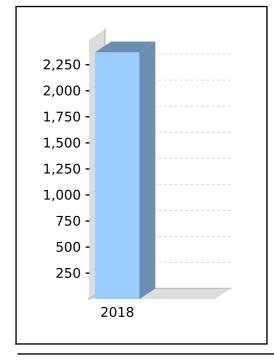
22,934.93

Your Details		Nominated Beneficiaries	Susan Maree Fogarty
Date of Birth :	13/01/1947	Vested Benefits	32,257.73
Age:	71	Total Death Benefit	32,257.73
Tax File Number:	Provided		
Date Joined Fund:	10/12/2009		
Service Period Start Date:			
Date Left Fund:			
Member Code:	FOGDAR00006P		
Account Start Date	01/07/2015		
Account Phase:	Retirement Phase		
Account Description:	Account Based Pension 4		

Your Balance		Your Detailed Account Summary
Total Benefits	32,257.73	This Year
Preservation Components		Opening balance at 01/07/2017 31,736.62
Preserved		Increases to Member account during the period
Unrestricted Non Preserved	32,257.73	Employer Contributions
Restricted Non Preserved		Personal Contributions (Concessional)
Tax Components		Personal Contributions (Non Concessional)
Tax Components Tax Free (0.00%)		Government Co-Contributions
Taxable	20.057.72	Other Contributions
Taxable	32,257.73	Proceeds of Insurance Policies
		Transfers In
		Net Earnings 2,111.11
		Internal Transfer In
		Decreases to Member account during the period
30,000 -		Pensions Paid 1,590.00
50,000		Contributions Tax
25,000 -		Income Tax
23,000		No TFN Excess Contributions Tax
20,000 -		Excess Contributions Tax
20,000		Refund Excess Contributions
15,000 -		Division 293 Tax
15,000 -		Insurance Policy Premiums Paid
10,000 -		Management Fees
10,000		Member Expenses
5,000 -		Benefits Paid/Transfers Out
5,000-		Superannuation Surcharge Tax
		Internal Transfer Out
2018		Closing balance at 30/06/2018 32,257.73

Your Details		Nominated Beneficiaries	Daryl Ian Fogarty
Date of Birth :	23/07/1948	Vested Benefits	2,369.73
Age:	69	Total Death Benefit	2,369.73
Tax File Number:	Provided		
Date Joined Fund:	10/12/2009		
Service Period Start Date:			
Date Left Fund:			
Member Code:	FOGSUS00001A		
Account Start Date	10/12/2009		
Account Phase:	Accumulation Phase		
Account Description:	Accumulation		

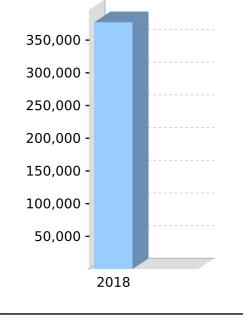
Your Balance		Your Detailed Account Summary	
Total Benefits	2,369.73		This Year
Preservation Components		Opening balance at 01/07/2017	32,491.05
Preserved		Increases to Member account during the period	
Unrestricted Non Preserved	2,369.73	Employer Contributions	2,375.00
Restricted Non Preserved		Personal Contributions (Concessional)	
Tax Components		Personal Contributions (Non Concessional)	
Tax Free	244.40	Government Co-Contributions	244.40
	-	Other Contributions	
Taxable	2,125.33	Proceeds of Insurance Policies	
		Transfers In	
		Not Comingo	47.40



Opening balance at 01/07/2017	This Year 32,491.05	
Increases to Member account during the period		
Employer Contributions	2,375.00	
Personal Contributions (Concessional)		
Personal Contributions (Non Concessional)		
Government Co-Contributions	244.40	
Other Contributions		
Proceeds of Insurance Policies		
Transfers In		
Net Earnings	47.48	
Internal Transfer In		
Decreases to Member account during the period		
Pensions Paid		
Contributions Tax	356.25	
Income Tax	(59.10)	
No TFN Excess Contributions Tax		
Excess Contributions Tax		
Refund Excess Contributions		
Division 293 Tax		
Insurance Policy Premiums Paid		
Management Fees		
Member Expenses		
Benefits Paid/Transfers Out		
Superannuation Surcharge Tax		
Internal Transfer Out	32,491.05	
Closing balance at 30/06/2018	2,369.73	

Your Details		Nominated Beneficiaries	Daryl Ian Fogarty
Date of Birth :	23/07/1948	Vested Benefits	377,341.81
Age:	69	Total Death Benefit	377,341.81
Tax File Number:	Provided		
Date Joined Fund:	10/12/2009		
Service Period Start Date:			
Date Left Fund:			
Member Code:	FOGSUS00002P		
Account Start Date	01/07/2010		
Account Phase:	Retirement Phase		
Account Description:	Account Based Pension		

Your Balance		Your Detailed Account Summary	
Total Benefits	377,341.81	This	Year
Preservation Components		-	,019.41
Preserved		Increases to Member account during the period	
Unrestricted Non Preserved	377,341.81	Employer Contributions	
Restricted Non Preserved		Personal Contributions (Concessional)	
Tax Componente		Personal Contributions (Non Concessional)	
<u>Tax Components</u> Tax Free (74.45%)	280,944.71	Government Co-Contributions Other Contributions	
Taxable	96,397.10	Proceeds of Insurance Policies	
		Transfers In	
		Net Earnings 24	,912.40
		Internal Transfer In	
		Decreases to Member account during the period	500.00



Opening balance at (	01/07/2017	371,019.41
Increases to Member ac	count during the period	
Employer Contributions		
Personal Contributions (	Concessional)	
Personal Contributions (	Non Concessional)	
Government Co-Contrib	utions	
Other Contributions		
Proceeds of Insurance F	Policies	
Transfers In		
Net Earnings		24,912.40
Internal Transfer In		
Decreases to Member a	ccount during the period	
Pensions Paid		18,590.00
Contributions Tax		
Income Tax		
No TFN Excess Contribu	utions Tax	
Excess Contributions Ta	ix	
Refund Excess Contribu	itions	
Division 293 Tax		
Insurance Policy Premiu	ims Paid	
Management Fees		
Member Expenses		
Benefits Paid/Transfers	Out	
Superannuation Surchar	rge Tax	
Internal Transfer Out		
Closing balance at 3	0/06/2018	377,341.81

Your Details		Nominated Beneficiaries	Daryl Ian Fogarty
Date of Birth :	23/07/1948	Vested Benefits	29,521.93
Age:	69	Total Death Benefit	29,521.93
Tax File Number:	Provided		
Date Joined Fund:	10/12/2009		
Service Period Start Date:			
Date Left Fund:			
Member Code:	FOGSUS00003P		
Account Start Date	01/07/2011		
Account Phase:	Retirement Phase		
Account Description:	Account Based Pension 2		

Your Balance		Your Detailed Account Summary
Total Benefits	29,521.93	This Maar
		Opening balance at 01/07/2017 29,037.12
Preservation Components		
Preserved		Increases to Member account during the period
Unrestricted Non Preserved	29,521.93	Employer Contributions
Restricted Non Preserved		Personal Contributions (Concessional)
Tax Components		Personal Contributions (Non Concessional)
Tax Free (0.00%)		Government Co-Contributions
Taxable	29,521.93	Other Contributions
Taxable	29,521.95	Proceeds of Insurance Policies
		Transfers In
		Net Earnings 1,934.81
		Internal Transfer In
30,000 -		Decreases to Member account during the period
27,500 -		Pensions Paid 1,450.00
25,000 -		Contributions Tax
22,500 -		Income Tax
		No TFN Excess Contributions Tax
20,000 -		Excess Contributions Tax
17,500 -		Refund Excess Contributions
15,000 -		Division 293 Tax
12,500 -		Insurance Policy Premiums Paid
10,000 -		Management Fees
7,500 -		Member Expenses
5,000 -		Benefits Paid/Transfers Out
2,500 -		Superannuation Surcharge Tax
2,500		Internal Transfer Out
2018		Closing balance at 30/06/2018 29,521.93

Your Details		Nominated Beneficiaries	Daryl Ian Fogarty
Date of Birth :	23/07/1948	Vested Benefits	19,933.71
Age:	69	Total Death Benefit	19,933.71
Tax File Number:	Provided		
Date Joined Fund:	10/12/2009		
Service Period Start Date:			
Date Left Fund:			
Member Code:	FOGSUS00004P		
Account Start Date	01/07/2012		
Account Phase:	Retirement Phase		
Account Description:	Account Based Pension 3		

Your Balance		Your Detailed Account Summary
Total Benefits	19,933.71	This Year
Preservation Components		Opening balance at 01/07/2017 19,567.92
Preserved		Increases to Member account during the period
Unrestricted Non Preserved	19,933.71	Employer Contributions
Restricted Non Preserved		Personal Contributions (Concessional)
<b>T O</b>		Personal Contributions (Non Concessional)
Tax Components		Government Co-Contributions
Tax Free (0.00%)	40.000.74	Other Contributions
Taxable	19,933.71	Proceeds of Insurance Policies
		Transfers In
		Net Earnings 1,365.79
		Internal Transfer In
20,000 -		Decreases to Member account during the period
		Pensions Paid 1,000.00
17,500 -		Contributions Tax
15,000 -		Income Tax
13,000		No TFN Excess Contributions Tax
12,500 -		Excess Contributions Tax
		Refund Excess Contributions
10,000 -		Division 293 Tax
7,500 -		Insurance Policy Premiums Paid
.,		Management Fees
5,000 -		Member Expenses
2,500 -		Benefits Paid/Transfers Out
2,500-		Superannuation Surcharge Tax
		Internal Transfer Out
2018		Closing balance at 30/06/2018 19,933.71

Your Details		Nominated Beneficiaries	Daryl Ian Fogarty
Date of Birth :	23/07/1948	Vested Benefits	56,557.15
Age:	69	Total Death Benefit	56,557.15
Tax File Number:	Provided		
Date Joined Fund:	10/12/2009		
Service Period Start Date:			
Date Left Fund:			
Member Code:	FOGSUS00005P		
Account Start Date	01/07/2015		
Account Phase:	Retirement Phase		
Account Description:	Account Based Pension 4		

Your Balance		Your Detailed Account Summary
Total Benefits	56,557.15	This Year
		Opening balance at 01/07/2017 55,753.95
Preservation Components		Learning to March and an effective the second d
Preserved Unrestricted Non Preserved	56,557.15	Increases to Member account during the period
Restricted Non Preserved	50,557.15	Employer Contributions Personal Contributions (Concessional)
Resulcied Non Freserved		Personal Contributions (Concessional) Personal Contributions (Non Concessional)
Tax Components		Government Co-Contributions
Tax Free (0.00%)		Other Contributions
Taxable	56,557.15	Proceeds of Insurance Policies
		Transfers In
		Net Earnings 3,803.20
		Internal Transfer In
		Demonstration to March and a state the second
55,000 -		Decreases to Member account during the period Pensions Paid 3.000.00
50,000 -		Pensions Paid 3,000.00 Contributions Tax
45,000 -		
40,000 -		No TFN Excess Contributions Tax
		Excess Contributions Tax
35,000 -		Refund Excess Contributions
30,000 -		Division 293 Tax
25,000 -		Insurance Policy Premiums Paid
20,000 -		Management Fees
15,000 -		Member Expenses
10,000 -		Benefits Paid/Transfers Out
5,000 -		Superannuation Surcharge Tax
3,000		Internal Transfer Out
2018		
2010		Closing balance at 30/06/2018 56,557.15

### Susan Maree Fogarty 12 Allambie Road CASTLE COVE, New South Wales, 2069, Australia

Your Details		Nominated Beneficiaries	Daryl Ian Fogarty
Date of Birth :	23/07/1948	Vested Benefits	81,270.43
Age:	69	Total Death Benefit	81,270.43
Tax File Number:	Provided		
Date Joined Fund:	10/12/2009		
Service Period Start Date:			
Date Left Fund:			
Member Code:	FOGSUS00006P		
Account Start Date	10/03/2016		
Account Phase:	Retirement Phase		
Account Description:	Account Based Pension 5		

Your Balance		Your Detailed Account Summary	
Total Benefits	81,270.43	-	This Year
		Opening balance at 01/07/2017	79,842.29
Preservation Components			79,042.29
Preserved		Increases to Member account during the period	
Unrestricted Non Preserved	81,270.43	Employer Contributions	
Restricted Non Preserved		Personal Contributions (Concessional)	
Tax Components		Personal Contributions (Non Concessional)	
	04.070.40	Government Co-Contributions	
Tax Free (100.00%)	81,270.43	Other Contributions	
Taxable		Proceeds of Insurance Policies	
		Transfers In	
<b></b>		Net Earnings	5,428.14
		Internal Transfer In	
		Decreases to Member account during the period	
80,000 -		Decreases to Member account during the period	
		Pensions Paid	4,000.00
70,000 -		Contributions Tax	
co. 000		Income Tax	
60,000 -		No TFN Excess Contributions Tax	

Excess Contributions Tax Refund Excess Contributions

Insurance Policy Premiums Paid

Benefits Paid/Transfers Out

Superannuation Surcharge Tax

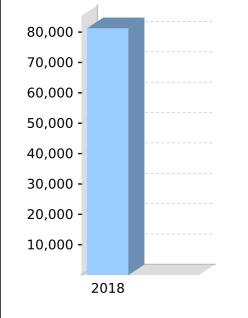
30/06/2018

Division 293 Tax

Management Fees Member Expenses

Internal Transfer Out

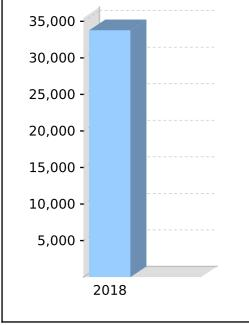
Closing balance at



81,270.43

Your Details		Nominated Beneficiaries	Daryl Ian Fogarty
Date of Birth :	23/07/1948	Vested Benefits	33,782.21
Age:	69	Total Death Benefit	33,782.21
Tax File Number:	Provided		
Date Joined Fund:	10/12/2009		
Service Period Start Date:			
Date Left Fund:			
Member Code:	FOGSUS00007P		
Account Start Date	19/04/2016		
Account Phase:	Retirement Phase		
Account Description:	Account Based Pension 6		

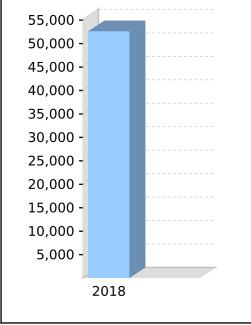
Your Balance		Your Detailed Account Summary
Total Benefits	33,782.21	This Year
Preservation Components		Opening balance at 01/07/2017 33,242.05
Preserved		Increases to Member account during the period
Unrestricted Non Preserved	33,782.21	Employer Contributions
Restricted Non Preserved		Personal Contributions (Concessional)
Tax Components		Personal Contributions (Non Concessional)
Tax Free (100.00%)	33,782.21	Government Co-Contributions
	55,702.21	Other Contributions
Taxable		Proceeds of Insurance Policies
		Transfers In
		Net Earnings 2,200.16
		Internal Transfer In
35,000 -		Decreases to Member account during the period



Opening balance at 01/07/2017 33,242.05				
Increases to Member account during the period				
Employer Contributions				
Personal Contributions (Concessional)				
Personal Contributions (Non Concessional)				
Government Co-Contributions				
Other Contributions				
Proceeds of Insurance Policies				
Transfers In				
Net Earnings 2,200.16				
Internal Transfer In				
Decreases to Member account during the period				
Pensions Paid 1,660.00				
Contributions Tax				
Income Tax				
No TFN Excess Contributions Tax				
Excess Contributions Tax				
Refund Excess Contributions				
Division 293 Tax				
Insurance Policy Premiums Paid				
Management Fees				
Member Expenses				
Benefits Paid/Transfers Out				
Superannuation Surcharge Tax				
Internal Transfer Out				
Closing balance at 30/06/2018 33,782.21				

Your Details		Nominated Beneficiaries	Daryl Ian Fogarty
Date of Birth :	23/07/1948	Vested Benefits	52,638.16
Age:	69	Total Death Benefit	52,638.16
Tax File Number:	Provided		
Date Joined Fund:	10/12/2009		
Service Period Start Date:			
Date Left Fund:			
Member Code:	FOGSUS00008P		
Account Start Date	26/04/2016		
Account Phase:	Retirement Phase		
Account Description:	Account Based Pension 7		

Your Balance		Your Detailed Account Summary
Total Benefits	52,638.16	This Year
Preservation Components		Opening balance at 01/07/2017 52,021.47
Preserved		Increases to Member account during the period
Unrestricted Non Preserved	52,638.16	Employer Contributions
Restricted Non Preserved		Personal Contributions (Concessional)
Tax Components		Personal Contributions (Non Concessional)
Tax Free (100.00%)	52,638.16	Government Co-Contributions
Taxable	52,050.10	Other Contributions
Taxable		Proceeds of Insurance Policies
		Transfers In
		Net Earnings 3,616.69
		Internal Transfer In



,				
	This Year			
Opening balance at 01/07/2017	52,021.47			
Increases to Member account during the per	iod			
Employer Contributions				
Personal Contributions (Concessional)				
Personal Contributions (Non Concessional)				
Government Co-Contributions				
Other Contributions				
Proceeds of Insurance Policies				
Transfers In				
Net Earnings	3,616.69			
Internal Transfer In				
Decreases to Member account during the pe	eriod			
Pensions Paid	3,000.00			
Contributions Tax				
Income Tax				
No TFN Excess Contributions Tax				
Excess Contributions Tax				
Refund Excess Contributions				
Division 293 Tax				
Insurance Policy Premiums Paid				
Management Fees				
Member Expenses				
Benefits Paid/Transfers Out				
Superannuation Surcharge Tax				
Internal Transfer Out				
Closing balance at 30/06/2018	52,638.16			

### Susan Maree Fogarty 12 Allambie Road CASTLE COVE, New South Wales, 2069, Australia

Your Details		Nominated Beneficiaries	Daryl Ian Fogarty
Date of Birth :	23/07/1948	Vested Benefits	2,405.29
Age:	69	Total Death Benefit	2,405.29
Tax File Number:	Provided		
Date Joined Fund:	10/12/2009		
Service Period Start Date:			
Date Left Fund:			
Member Code:	FOGSUS00009P		
Account Start Date	01/07/2016		
Account Phase:	Retirement Phase		
Account Description:	Account Based Pension 8		

Your Balance		Your Detailed Account Summary
Total Benefits	2,405.29	This Year
Preservation Components		Opening balance at 01/07/2017 3,200.18
Preserved		Increases to Member account during the period
Unrestricted Non Preserved	2,405.29	Employer Contributions
Restricted Non Preserved		Personal Contributions (Concessional)
Tax Components		Personal Contributions (Non Concessional)
Tax Free (0.00%)		Government Co-Contributions
Taxable	2,405.29	Other Contributions
Taxable	2,403.20	Proceeds of Insurance Policies
		Transfers In
		Net Earnings 205.11
		Internal Transfer In
2,500 -		Decreases to Member account during the period
2,250 -		Pensions Paid 1,000.00
2,000 -		Contributions Tax
		Income Tax
1,750 -		No TFN Excess Contributions Tax
1,500 -		Excess Contributions Tax
1,250 -		Refund Excess Contributions
		Division 293 Tax
1,000 -		Insurance Policy Premiums Paid
750 -		Management Fees
500 -		Member Expenses
500-		Benefits Paid/Transfers Out

Superannuation Surcharge Tax

30/06/2018

Internal Transfer Out

Closing balance at

2018

250 -

2,405.29

Susan Maree Fogarty 12 Allambie Road CASTLE COVE, New South Wales, 2069, Australia

Your Details		Nominated Beneficiaries	Daryl Ian Fogarty
Date of Birth :	23/07/1948	Vested Benefits	31,702.16
Age:	69	Total Death Benefit	31,702.16
Tax File Number:	Provided		
Date Joined Fund:	10/12/2009		
Service Period Start Date:			
Date Left Fund:			
Member Code:	FOGSUS00010P		
Account Start Date	01/07/2017		
Account Phase:	Retirement Phase		
Account Description:	Account Based Pension 9		

Your Balance		Your Detailed Account Summary
Total Benefits	31,702.16	This Year
Preservation Components		Opening balance at 01/07/2017
Preserved		Increases to Member account during the period
Unrestricted Non Preserved	31,702.16	Employer Contributions
Restricted Non Preserved		Personal Contributions (Concessional)
Toy Componente		Personal Contributions (Non Concessional)
Tax Components	22 452 20	Government Co-Contributions
Tax Free (70.83%) Taxable	22,453.29	Other Contributions
Taxable	9,248.87	Proceeds of Insurance Policies
		Transfers In
		Net Earnings 2,211.11
		Internal Transfer In 32,491.05
		Decreases to Member account during the period
30,000 -		Pensions Paid 3,000.00
50,000		Contributions Tax
25.000		
25,000 -		Income Tax

No TFN Excess Contributions Tax

Insurance Policy Premiums Paid

Benefits Paid/Transfers Out

Superannuation Surcharge Tax

30/06/2018

31,702.16

Excess Contributions Tax Refund Excess Contributions

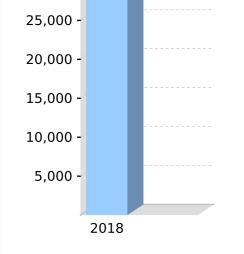
Division 293 Tax

Management Fees

Member Expenses

Internal Transfer Out

Closing balance at



The trustees have determined that the Fund is not a reporting entity and that these special purpose financial statements should be prepared in accordance with the accounting policies described in Note 1 to the financial statements.

The trustees declare that:

- the financial statements and notes to the financial statements for the year ended 30 June 2018 present fairly, in all material respects, the financial position of the Superannuation Fund at 30 June 2018 and the results of its operations for the year ended on that date in accordance with the accounting policies described in Note 1 to the financial statements;
- (ii) the financial statements and notes to the financial statements have been prepared in accordance with the requirements of the trust deed; and
- (iii) the operation of the superannuation fund has been carried out in accordance with its trust deed and in compliance with the requirements of the Superannuation Industry (Supervision) Act 1993 and associated Regulations during the year ended 30 June 2018.

Specifically, the trustees declare that:

- in accordance with s120 of the Superannuation Industry (Supervision) Act 1993, no individual trustee has been or is a disqualified person;
- the Fund has satisfactory title to all assets, all assets are unencumbered and free from charge as prescribed by s50 of the Superannuation Industry (Supervision) Act 1993 and reg13.14 of the Superannuation Industry (Supervision) Act 1994; and
- to the knowledge of the trustees, there have been no events or transactions subsequent to the balance date which could have a material impact on the Fund. Where such events have occurred, the effect of such events has been accounted and noted in the Fund's financial statements.

Signed in accordance with a resolution of the trustees by:

Daryl Fogarty

Trustee

Susan Fogarty

.....

Trustee

22 July 2019