EAMUS SUPER FUND Reports Index



Statement of Financial Position

Detailed Statement of Financial Position

Operating Statement

Detailed Operating Statement

Members Statement

Consolidated Members Statement

Members Summary

Notes to the Financial Statements

General Ledger

EAMUS SUPER FUND Statement of Financial Position

As at 30 June 2018

	Note	2018	2017
		\$	\$
Assets			
Investments			
Real Estate Properties (Australian - Residential)	2	387,000.00	387,000.00
Total Investments	_	387,000.00	387,000.00
Other Assets			
Sundry Debtors		675.98	1,047.45
Preliminary Expenses		3,608.00	3,608.00
Bank Acc AMP *9414		22,833.07	36,213.27
Total Other Assets	_	27,117.05	40,868.72
Total Assets	-	414,117.05	427,868.72
Less:			
Liabilities			
Limited Recourse Borrowing Arrangements		270,737.16	276,799.88
Total Liabilities	_	270,737.16	276,799.88
Net assets available to pay benefits	-	143,379.89	151,068.84
Represented by:			
Liability for accrued benefits allocated to members' accounts	4, 5		
HAYES, DANIEL - Accumulation		97,219.09	99,719.11
HAYES, MELISSA - Accumulation		46,160.80	51,349.73
Total Liability for accrued benefits allocated to members' accounts	-	143,379.89	151,068.84

EAMUS SUPER FUND Detailed Statement of Financial Position

As at 30 June 2018

Assets Investments Real Estate Properties (Australian - Residential) 2 47 Parkroyal Cres Regents Park 387,000.00 Total Investments 387,000.00 Other Assets 3 Bank Acc AMP *9414 22,833.07 Preliminary Expenses 3,608.00 Sundry Debtors 675.98 Total Other Assets 27,117.05 Ease: 414,117.05	2017
Investments 2 A7 Parkroyal Cres Regents Park 387,000.00 387,000 Total Investments 387,000.00 387,000 Other Assets 387,000.00 387,000 Bank Accounts 3 3 Bank Acc AMP *9414 22,833.07 36,213 Preliminary Expenses 3,608.00 3,608 Sundry Debtors 675.98 1,044 Total Other Assets 27,117.05 40,866 Total Assets 414,117.05 427,866	\$
Real Estate Properties (Australian - Residential) 2 47 Parkroyal Cres Regents Park 387,000.00 Total Investments 387,000.00 Other Assets 387,000.00 Bank Accounts 3 Bank Acc AMP *9414 22,833.07 Preliminary Expenses 3,608.00 Sundry Debtors 675.98 Total Other Assets 27,117.05 40.86 414,117.05 427,866 414,117.05	
47 Parkroyal Cres Regents Park 387,000.00 387,000 Total Investments 387,000.00 387,000 Other Assets 3 3 Bank Accounts 3 3 Bank Acc AMP *9414 22,833.07 36,211 Preliminary Expenses 3,608.00 3,608 Sundry Debtors 675.98 1,041 Total Other Assets 27,117.05 40,861 Total Assets 414,117.05 427,861	
Total Investments 387,000.00 387,000 Other Assets 3 5 Bank Accounts 3 3 Bank Acc AMP *9414 22,833.07 36,213 Preliminary Expenses 3,608.00 3,600 Sundry Debtors 675.98 1,044 Total Other Assets 27,117.05 40,864 Total Assets 414,117.05 427,864	
Other Assets 3 Bank Accounts 3 Bank Acc AMP *9414 22,833.07 36,213 Preliminary Expenses 3,608.00 3,600 Sundry Debtors 675.98 1,044 Total Other Assets 27,117.05 40,866 Total Assets 414,117.05 427,866	0.00
Bank Accounts 3 Bank Acc AMP *9414 22,833.07 36,212 Preliminary Expenses 3,608.00 3,602 Sundry Debtors 675.98 1,042 Total Other Assets 27,117.05 40,866 Total Assets 414,117.05 427,866	0.00
Bank Acc AMP *9414 22,833.07 36,213 Preliminary Expenses 3,608.00 3,608 Sundry Debtors 675.98 1,044 Total Other Assets 27,117.05 40,866 Total Assets 414,117.05 427,866	
Preliminary Expenses 3,608.00 3,604 Sundry Debtors 675.98 1,04 Total Other Assets 27,117.05 40,866 Total Assets 414,117.05 427,866	
Sundry Debtors 675.98 1,04 Total Other Assets 27,117.05 40,866 Total Assets 414,117.05 427,866	3.27
Total Other Assets 27,117.05 40,866 Total Assets 414,117.05 427,866	8.00
Total Assets 414,117.05 427,860	7.45
	8.72
Less:	8.72
Liabilities	
Limited Recourse Borrowing Arrangements	
Bank Loan AMP *8745 270,737.16 276,799	9.88
Total Liabilities 270,737.16 276,799	9.88
Net assets available to pay benefits 143,379.89 151,06	8.84
Represented By :	
Liability for accrued benefits allocated to members' accounts 4, 5	
HAYES, DANIEL - Accumulation 97,219.09 99,71	9.11
HAYES, MELISSA - Accumulation 46,160.80 51,34	9.73
Total Liability for accrued benefits allocated to members' accounts 143,379.89 151,064	8.84

cleave

CCOUN

EAMUS SUPER FUND Operating Statement

For the year ended 30 June 2018

	Note	2018	2017
		\$	\$
Income			
Investment Income			
Property Income	7	18,688.87	20,886.79
Contribution Income			
Employer Contributions		9,369.33	7,752.72
Total Income		28,058.20	28,639.51
Expenses			
Accountancy Fees		1,595.00	1,298.00
Administration Costs		99.00	0.00
ATO Supervisory Levy		0.00	259.00
Auditor's Remuneration		550.00	550.00
ASIC Fees		254.00	545.00
Bank Charges		120.00	119.90
Interest Paid		15,586.00	13,872.66
Insurance		1,148.35	1,135.66
Property Expenses - Agents Management Fees		1,796.10	1,311.75
Property Expenses - Council Rates		3,329.35	3,242.86
Property Expenses - Repairs Maintenance		11,269.35	7,192.50
Property Expense - Rental Expenses		0.00	79.20
Investment Losses			
Changes in Market Values	8	0.00	(9,802.56)
Total Expenses		35,747.15	19,803.97
Benefits accrued as a result of operations before income tax		(7,688.95)	8,835.54
Income Tax Expense	9	0.00	0.00
Benefits accrued as a result of operations	-	(7,688.95)	8,835.54

EAMUS SUPER FUND Detailed Operating Statement

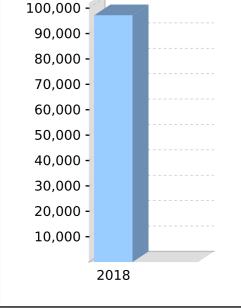
For the year ended 30 June 2018

	2018 \$	2017 \$
Income	Ŷ	Ψ
Property Income	40,000,07	00 000 70
47 Parkroyal Cres Regents Park	18,688.87	20,886.79
	18,688.87	20,886.79
Contribution Income		
Employer Contributions - Concessional		
DANIEL HAYES	9,369.33	7,752.72
	9,369.33	7,752.72
Changes in Market Values	0.00	0.00
Total Income	28,058.20	28,639.51
Expenses		
Accountancy Fees	1,595.00	1,298.00
Administration Costs	99.00	0.00
ASIC Fees	254.00	545.00
ATO Supervisory Levy	0.00	259.00
Auditor's Remuneration	550.00	550.00
Bank Charges	120.00	119.90
Insurance Interest Paid	1,148.35	1,135.66
Interest Paid	<u> </u>	13,872.66
Dreparty Evpance Dentel Evpance	19,002.00	17,700.22
Property Expense - Rental Expenses		70.00
47 Parkroyal Cres Regents Park	0.00	79.20
	0.00	79.20
Property Expenses - Agents Management Fees		
47 Parkroyal Cres Regents Park	1,796.10	1,311.75
	1,796.10	1,311.75
Property Expenses - Council Rates		
47 Parkroyal Cres Regents Park	3,329.35	3,242.86
	3,329.35	3,242.86
Property Expenses - Repairs Maintenance		
47 Parkroyal Cres Regents Park	11,269.35	7,192.50
	11,269.35	7,192.50
Total Expenses	35,747.15	29,606.53
Benefits accrued as a result of operations before income tax	(7,688.95)	(967.02)
Total Income Tax	0.00	0.00
Benefits accrued as a result of operations	(7,688.95)	(967.02)

DANIEL THOMAS HAYES 61 DOWNES STREET TARRAGINDI, Queensland, 4121, Australia

Your Details		Nominated Beneficiaries	N/A	
Date of Birth :	04/03/1973	Vested Benefits	97,219.09	
Age:	45	Total Death Benefit	97,219.09	
Tax File Number:	Provided			
Date Joined Fund:	18/09/2014			
Service Period Start Date:	16/10/1989			
Date Left Fund:				
Member Code:	HAYDAN00001A			
Account Start Date	18/09/2014			
Account Phase:	Accumulation Phase			
Account Description:	Accumulation			

Your Balance		Your Detailed Account Summary
Total Benefits	97,219.09	This Year
Preservation Components		Opening balance at 01/07/2017 99,719.11
Preserved	97,219.09	Increases to Member account during the period
Unrestricted Non Preserved		Employer Contributions 9,369.33
Restricted Non Preserved		Personal Contributions (Concessional)
Tax Componente		Personal Contributions (Non Concessional)
<u>Tax Components</u> Tax Free		Government Co-Contributions Other Contributions
Taxable	97,219.09	Proceeds of Insurance Policies
		Transfers In
		Net Earnings (11,403.46)
		Internal Transfer In
100,000 -		Decreases to Member account during the period

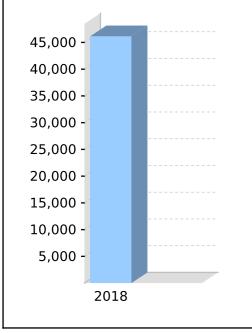


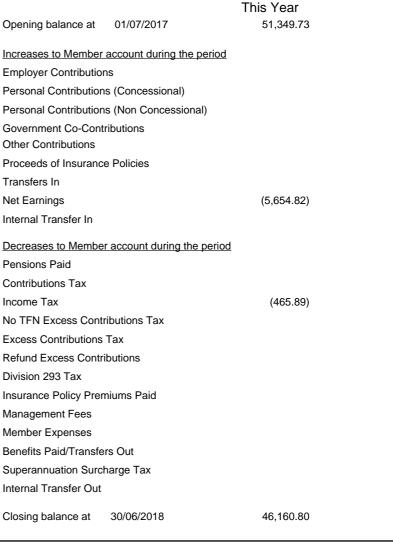
Increases to Member account during the period					
Employer Contributions 9,369.33					
Personal Contributions (Concessional)					
Personal Contributions (Non Concessional)					
Government Co-Contributions					
Other Contributions					
Proceeds of Insurance Policies					
Transfers In					
Net Earnings	(11,403.46)				
Internal Transfer In					
Decreases to Member account during the period					
Pensions Paid					
Contributions Tax	1,405.41				
Income Tax (939.52)					
No TFN Excess Contributions Tax					
Excess Contributions Tax					
Refund Excess Contributions					
Division 293 Tax					
Insurance Policy Premiums Paid					
Management Fees					
Member Expenses					
Benefits Paid/Transfers Out					
Superannuation Surcharge Tax					
Internal Transfer Out					
Closing balance at 30/06/2018	97,219.09				

MELISSA EILEEN HAYES 61 DOWNES STREET TARRAGINDI, Queensland, 4121, Australia

Your Details		Nominated Beneficiaries	N/A	
Date of Birth :	09/01/1975	Vested Benefits	46,160.80	
Age:	43	Total Death Benefit	46,160.80	
Tax File Number:	Provided			
Date Joined Fund:	18/09/2014			
Service Period Start Date:	08/12/1997			
Date Left Fund:				
Member Code:	HAYMEL00001A			
Account Start Date	18/09/2014			
Account Phase:	Accumulation Phase			
Account Description:	Accumulation			

Your Balance		Your Detailed Account Summary
Total Benefits	46,160.80	This Year
Preservation Components		Opening balance at 01/07/2017 51,349.73
Preserved	46,160.80	Increases to Member account during the period
Unrestricted Non Preserved		Employer Contributions
Restricted Non Preserved		Personal Contributions (Concessional)
Toy Componente		Personal Contributions (Non Concessional)
<u>Tax Components</u> Tax Free	916.42	Government Co-Contributions
		Other Contributions
Taxable	45,244.38	Proceeds of Insurance Policies
		Transfers In
		Net Earnings (5,654.82)
		Internal Transfer In

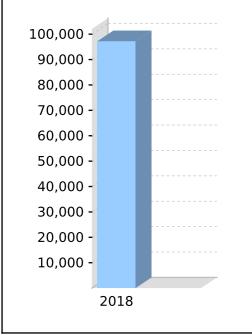




DANIEL THOMAS HAYES 61 DOWNES STREET TARRAGINDI, Queensland, 4121, Australia

Your Details		Vested Benefits	97,219.09
Date of Birth :	04/03/1973	Total Death Benefit	97,219.09
Age:	45	Nominated Beneficiaries	N/A
Tax File Number:	Provided		
Date Joined Fund:	18/09/2014		
Service Period Start Date:	16/10/1989		
Date Left Fund:			
Member Code:	Consolidated		
Account Start Date	18/09/2014		
Account Type:	Consolidated		
Account Description:	Consolidated		

Your Balance		Your Detailed Account Summary	
Total Benefits	97,219.09		This Year
Preservation Components		Opening balance at 01/07/2017	99,719.11
Preserved	97,219.09	Increases to Member account during the period	
Unrestricted Non Preserved		Employer Contributions	9,369.33
Restricted Non Preserved		Personal Contributions (Concessional)	
Tax Components		Personal Contributions (Non Concessional)	
Tax Free		Government Co-Contributions	
	07 040 00	Other Contributions	
Taxable	97,219.09	Proceeds of Insurance Policies	
		Transfers In	
		Net Earnings	(11,403.46)

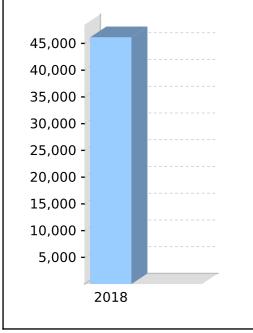


	This Year				
Opening balance at 01/07/2017	99,719.11				
Increases to Member account during the period					
Employer Contributions	9,369.33				
Personal Contributions (Concessional)				
Personal Contributions (Non Concess	ional)				
Government Co-Contributions					
Other Contributions					
Proceeds of Insurance Policies					
Transfers In					
Net Earnings	(11,403.46)				
Internal Transfer In					
Decreases to Member account during	the period				
Pensions Paid					
Contributions Tax 1,405.41					
Income Tax (939.52)					
No TFN Excess Contributions Tax					
Excess Contributions Tax					
Refund Excess Contributions					
Division 293 Tax					
Insurance Policy Premiums Paid					
Management Fees					
Member Expenses					
Benefits Paid/Transfers Out					
Superannuation Surcharge Tax					
Internal Transfer Out					
Closing balance at 30/06/2018	97,219.09				

MELISSA EILEEN HAYES 61 DOWNES STREET TARRAGINDI, Queensland, 4121, Australia

Your Details		Vested Benefits	46,160.80
Date of Birth :	09/01/1975	Total Death Benefit	46,160.80
Age:	43	Nominated Beneficiaries	N/A
Tax File Number:	Provided		
Date Joined Fund:	18/09/2014		
Service Period Start Date:	08/12/1997		
Date Left Fund:			
Member Code:	Consolidated		
Account Start Date	18/09/2014		
Account Type:	Consolidated		
Account Description:	Consolidated		

Your Balance		Your Detailed Account Summary	
Total Benefits	46,160.80	-	This Year
Preservation Components		Opening balance at 01/07/2017	51,349.73
Preserved	46,160.80	Increases to Member account during the period	
Unrestricted Non Preserved		Employer Contributions	
Restricted Non Preserved		Personal Contributions (Concessional)	
Tax Components		Personal Contributions (Non Concessional)	
Tax Free	916.42	Government Co-Contributions	
Taxable	45,244.38	Other Contributions	
	-0,244.00	Proceeds of Insurance Policies	
		Transfers In	
		Net Earnings	(5,654.82)



Opening balance at 01/07/2017	This Year 51,349.73						
Increases to Member account during the period							
Employer Contributions							
Personal Contributions (Concessional)							
Personal Contributions (Non Concessional)							
Government Co-Contributions Other Contributions							
Proceeds of Insurance Policies							
Transfers In							
Net Earnings	(5,654.82)						
Internal Transfer In							
Decreases to Member account during the period Pensions Paid							
Contributions Tax							
Income Tax	(465.89)						
No TFN Excess Contributions Tax							
Excess Contributions Tax							
Refund Excess Contributions							
Division 293 Tax							
Insurance Policy Premiums Paid							
Management Fees							
Member Expenses							
Benefits Paid/Transfers Out							
Superannuation Surcharge Tax							
Internal Transfer Out							
Closing balance at 30/06/2018	46,160.80						

EAMUS SUPER FUND Members Summary Report As at 30 June 2018



		Increases			Increases Decreases					Decreases				
Opening Balance	Contributions	Transfers In	Net Earnings	Insurance Proceeds	Pensions Paid	Contributions Tax	Taxes Paid	Benefits Paid/ Transfers Out	Insurance Premiums	Member Expenses	Closing Balance			
DANIEL THOMA	S HAYES (Age: 45)													
HAYDAN00001A	- Accumulation													
99,719.11	9,369.33	0.00	(11,403.46)	0.00	0.00	1,405.41	(939.52)	0.00	0.00	0.00	97,219.09			
99,719.11	9,369.33	0.00	(11,403.46)	0.00	0.00	1,405.41	(939.52)	0.00	0.00	0.00	97,219.09			
MELISSA EILEE	N HAYES (Age: 43)													
HAYMEL00001A	- Accumulation													
51,349.73	0.00	0.00	(5,654.82)	0.00	0.00	0.00	(465.89)	0.00	0.00	0.00	46,160.80			
51,349.73	0.00	0.00	(5,654.82)	0.00	0.00	0.00	(465.89)	0.00	0.00	0.00	46,160.80			
151,068.84	9,369.33	0.00	(17,058.28)	0.00	0.00	1,405.41	(1,405.41)	0.00	0.00	0.00	143,379.89			

Notes to the Financial Statements

For the year ended 30 June 2018



Note 1: Summary of Significant Accounting Policies

The trustees have prepared the financial statements on the basis that the superannuation fund is a non-reporting entity because there are no users dependent on general purpose financial statements. The financial statements are therefore special purpose financial statements that have been prepared in order to meet the requirements of the Superannuation Industry (Supervision) Act 1993 and associated Regulations, the trust deed of the fund and the needs of members.

The financial statements have been prepared on a cash basis and are based on historical costs, except for investments which have been measured at market value.

The following significant accounting policies, which are consistent with the policies applied in the previous period unless otherwise stated, have been adopted in the preparation of the financial statements.

The financial statements were authorised for issue by the Director(s).

a. Measurement of Investments

The fund initially recognises:

- (i) an investment when it controls the future economic benefits expected to flow from the asset. For financial assets, the trade date is considered to be the date on which control of the future economic benefits attributable to the asset passes to the fund; and
- (ii) a financial liability on the date it becomes a party to the contractual provisions of the instrument.

Investments of the fund have been measured at market value, which refers to the amount that a willing buyer could reasonably be expected to pay to acquire the asset from a willing seller if the following assumptions were made:

- that the buyer and the seller deal with each other at arm's length in relation to the sale;
- that the sale occurred after proper marketing of the asset; and
- that the buyer and the seller acted knowledgeably and prudentially in relation to the sale.

Market value has been determined as follows:

- (i) shares and other securities listed on the Australian Securities Exchange by reference to the relevant market quotations at the end of the reporting period;
- (ii) units in managed funds by reference to the unit redemption price at the end of the reporting period;
- (iii) fixed-interest securities by reference to the redemption price at the end of the reporting period;
- (iv) unlisted investments are stated at trustees' assessment based on estimated market value at balance date or where necessary, an external valuer's opinion; and
- (v) investment properties at the trustees' assessment of the market value or where necessary a qualified independent valuer's opinion at the end of reporting period.

Financial liabilities, such as trade creditors and other payables, are measured at the gross value of the outstanding balance at the end of the reporting period. The trustees have determined that the gross values of the fund's financial liabilities is equivalent to their market values. Any remeasurement changes in the gross values of non-current financial liabilities (including liabilities for members' accrued benefits) are recognised in the operating statement in the periods in which they occur.

b. Cash and Cash Equivalents

Cash and cash equivalents include cash on hand and at call, deposits with banks and short-term, highly liquid investments that are readily convertible to cash and subject to an insignificant risk of change in value.

c. Revenue

Revenue is recognised at the fair value of the consideration received or receivable.

Interest revenue

Interest revenue is recognised in respect of fixed-interest securities, and cash and cash equivalent balances. Interest revenue is recognised upon receipt.

EAMUS SUPER FUND

Notes to the Financial Statements

For the year ended 30 June 2018



Dividend revenue

Dividend revenue is recognised when the dividend has been paid or, in the case of dividend reinvestment schemes, when the dividend is credited to the benefit of the fund.

Rental revenue

Rental revenue arising from operating leases on investment properties is recognised upon receipt.

Distribution revenue

Distributions from unit trusts and managed funds are recognised as at the date the unit value is quoted ex-distribution and if not received at the end of the reporting period, are reflected in the statement of financial position as a receivable at market value.

Remeasurement changes in market values

Remeasurement changes in the market values of assets are recognised as income and determined as the difference between the market value at year-end or consideration received (if sold during the year) and the market value as at the prior year-end or cost (if acquired during the period).

d. Liability for Accrued Benefits

The liability for accrued benefits represents the fund's present obligation to pay benefits to members and beneficiaries, and has been calculated as the difference between the carrying amount of the assets and the carrying amount of the other payables and income tax liabilities as at the end of the reporting period.

e. Critical Accounting Estimates and Judgements

The preparation of financial statements requires the trustees to make judgements, estimates and assumptions that affect the application of accounting policies and the reported amounts of assets and liabilities, income and expenses. Actual results may differ from these estimates.

Estimates and underlying assumptions are reviewed on an ongoing basis. Revisions to accounting estimates are recognised in the period in which the estimate is revised and in any future period affected.

Note 2: Real Estate Properties (Australian - Residential)

	2018 \$	2017 \$
47 Parkroyal Cres Regents Park	387,000.00	387,000.00
	387,000.00	387,000.00
Note 4: Liability for Accrued Benefits	2018 \$	2017 \$
Liability for accrued benefits at beginning of year	151,068.84	0.00
Benefits accrued as a result of operations	(7,688.95)	8,835.54

EAMUS SUPER FUND

Notes to the Financial Statements

For the year ended 30 June 2018



Current year member movements	0.00	142,233.30
Liability for accrued benefits at end of year	143,379.89	151,068.84

Note 5: Vested Benefits

Vested benefits are benefits that are not conditional upon continued membership of the fund (or any factor other than resignation from the plan) and include benefits which members were entitled to receive had they terminated their fund membership as at the end of the reporting period.

	2018 \$	2017 \$
Vested Benefits	143,379.89	151,068.84

Note 6: Guaranteed Benefits

No guarantees have been made in respect of any part of the liability for accrued benefits.

	2018 \$	2017 \$
47 Parkroyal Cres Regents Park	18,688.87	20,886.79
	18,688.87	20,886.79
Note 8:Unrealised Movements in Market Value	2018 \$	2017 \$
Other Revaluations		
Other Revaluations	0.00	9,802.56
	0.00	9,802.56
Total Unrealised Movement	0.00	9,802.56
Realised Movements in Market Value	2018 \$	2017 \$
Total Realised Movement	0.00	0.00

EAMUS SUPER FUND

Notes to the Financial Statements

For the year ended 30 June 2018



Changes in Market Values	0.00	9,802.56
Note 9: Income Tax Expense	2018	2017
The components of tax expense comprise	\$	\$
The prima facie tax on benefits accrued before income tax is reconciled	d to the income tax as foll	ows:
Prima facie tax payable on benefits accrued before income tax at 15%	(1,153.34)	0.00
Less: Tax effect of:		
Add: Tax effect of:		
Tax Losses	1,153.35	0.00
Rounding	(0.01)	0.00
Less credits:		
Current Tax or Refund	0.00	0.00

Transaction Date	Description	Units	Debit	Credit	Balance
contributions (24200)				
(Contributions	s) HAYES, DANIEL - Accumulation (H	AYDAN00001A)			
05/07/2017				613.76	613.76 CF
14/08/2017				613.76	1,227.52 CF
25/09/2017				767.20	1,994.72 CF
11/10/2017				613.76	2,608.48 CF
10/11/2017				613.76	3,222.24 CF
11/12/2017				1,104.78	4,327.02 CF
15/12/2017				292.31	4,619.33 CF
18/01/2018				913.46	5,532.79 CF
16/02/2018				730.77	6,263.56 CF
20/03/2018				730.77	6,994.33 CF
20/04/2018				730.77	7,725.10 CF
23/05/2018				913.46	8,638.56 CF
22/06/2018				730.77	9,369.33 CF
				9,369.33	9,369.33 CF
roperty Incom	<u>e (28000)</u>				
47 Parkroyal	Cres Regents Park (47PARKROYAL)				
17/07/2017				697.20	697.20 CF
17/07/2017				105.60	802.80 CF
01/08/2017				697.20	1,500.00 CF
11/08/2017				346.95	1,846.95 CF
30/08/2017				105.60	1,952.55 CF
30/08/2017				79.00	2,031.55 CF
01/09/2017				968.45	3,000.00 CF
15/09/2017				450.50	3,450.50 CF
15/09/2017				250.00	3,700.50 CF
15/09/2017				127.05	3,827.55 CF
03/10/2017				1.122.86	4.950.41 CF

			-,
15/09/	2017	127.05	3,827.55 CR
03/10/	2017	1,122.86	4,950.41 CR
15/10/	2017	105.60	5,056.01 CR
15/10/	2017	114.40	5,170.41 CR
16/10/	2017	697.20	5,867.61 CR
01/11/	2017	582.80	6,450.41 CR
15/11/	2017	697.20	7,147.61 CR
15/11/	2017	105.60	7,253.21 CR
15/11/	2017	130.35	7,383.56 CR
01/12/	2017	758.13	8,141.69 CR
15/12/	2017	697.20	8,838.89 CR
02/01/	2018	1,047.45	9,886.34 CR
15/01/	2018	697.20	10,583.54 CR
15/01/	2018	105.60	10,689.14 CR
01/02/	2018	697.20	11,386.34 CR
15/02/	2018	73.12	11,459.46 CR
15/02/	2018	467.00	11,926.46 CR
15/02/	2018	570.00	12,496.46 CR
31/03/	2018	104.28	12,600.74 CR



31/03/2018 1,545.00 16/04/2018 442.07 30/04/2018 128.70 30/04/2018 818.50 30/04/2018 66.00 30/05/2018 1,718.00 30/05/2018 79.86 15/06/2018 342.28 15/06/2018 91.74 15/06/2018 180.00 30/06/2018 0utstanding rent Accountancy Fees (30100) 675.98 25/09/2017 220.00 25/09/2017 220.00 29/05/2018 1,705.00 30/06/2018 550.00	
30/04/2018 128.70 30/04/2018 818.50 30/04/2018 66.00 30/05/2018 1,718.00 30/05/2018 79.86 15/06/2018 342.28 15/06/2018 91.74 15/06/2018 91.74 30/06/2018 0utstanding rent Recountancy Fees (30100) 25/09/2017 220.00 25/09/2017 220.00 07/03/2018 1,705.00 30/06/2018 1,705.00	14,145.74 CF
30/04/2018 818.50 30/04/2018 66.00 30/05/2018 1,718.00 30/05/2018 79.86 15/06/2018 342.28 15/06/2018 91.74 15/06/2018 91.74 15/06/2018 0utstanding rent 25/09/2018 0utstanding rent Accountancy Fees (30100) 220.00 25/09/2017 220.00 07/03/2018 220.00 07/03/2018 1,705.00 30/06/2018 1,705.00	14,587.81 CF
30/04/2018 66.00 30/05/2018 1,718.00 30/05/2018 79.86 15/06/2018 342.28 15/06/2018 91.74 15/06/2018 0utstanding rent 30/06/2018 0utstanding rent Accountancy Fees (30100) 675.98 25/09/2017 220.00 07/03/2018 220.00 07/03/2018 1,705.00 30/06/2018 550.00	14,716.51 CF
30/05/2018 1,718.00 30/05/2018 79.86 15/06/2018 342.28 15/06/2018 91.74 15/06/2018 180.00 30/06/2018 outstanding rent 675.98 Recountancy Fees (30100) 25/09/2017 220.00 07/03/2018 220.00 29/05/2018 1,705.00	15,535.01 CF
30/05/2018 79.86 15/06/2018 342.28 15/06/2018 91.74 15/06/2018 180.00 30/06/2018 outstanding rent 675.98 675.98 Accountancy Fees (30100) 25/09/2017 220.00 07/03/2018 220.00 29/05/2018 1,705.00 30/06/2018 550.00	15,601.01 CF
15/06/2018 342.28 15/06/2018 91.74 15/06/2018 180.00 30/06/2018 outstanding rent 675.98 18,688.87 8.200 25/09/2017 25/09/2017 220.00 07/03/2018 220.00 29/05/2018 1,705.00 30/06/2018 550.00	17,319.01 CF
15/06/2018 91.74 15/06/2018 180.00 30/06/2018 outstanding rent 675.98 675.98 Accountancy Fees (30100) 25/09/2017 220.00 07/03/2018 220.00 29/05/2018 1,705.00 30/06/2018 550.00	17,398.87 CF
15/06/2018 0utstanding rent 180.00 30/06/2018 outstanding rent 675.98 Accountancy Fees (30100) Accountancy Fees (30100) 220.00 25/09/2017 220.00 07/03/2018 220.00 29/05/2018 1,705.00 30/06/2018 550.00	17,741.15 CF
30/06/2018 outstanding rent 675.98 Accountancy Fees (30100) 18,688.87 Accountancy Fees (30100) 220.00 25/09/2017 220.00 07/03/2018 220.00 29/05/2018 1,705.00 30/06/2018 550.00	17,832.89 CF
Accountancy Fees (30100) 18,688.87 Accountancy Fees (30100) 2000 25/09/2017 220.00 07/03/2018 220.00 29/05/2018 1,705.00 30/06/2018 550.00	18,012.89 CF
Accountancy Fees (30100) Accountancy Fees (30100) 25/09/2017 220.00 07/03/2018 220.00 29/05/2018 1,705.00 30/06/2018 550.00	18,688.87 CF
Accountancy Fees (30100) 25/09/2017 220.00 07/03/2018 220.00 29/05/2018 1,705.00 30/06/2018 550.00	18,688.87 CF
25/09/2017 220.00 07/03/2018 220.00 29/05/2018 1,705.00 30/06/2018 550.00	
07/03/2018 220.00 29/05/2018 1,705.00 30/06/2018 550.00	000.00.55
29/05/2018 1,705.00 30/06/2018 550.00	220.00 DF
30/06/2018 550.00	440.00 DF
	2,145.00 DF
2,145.00 550.00	1,595.00 DF
	1,595.00 DF
Administration Costs (30200)	
Administration Costs (30200)	
10/08/2017 99.00	99.00 DF
99.00	99.00 DF
Auditor's Remuneration (30700)	
Auditor's Remuneration (30700)	
30/06/2018 550.00	550.00 DF
550.00	550.00 DF
ASIC Fees (30800)	
ASIC Fees (30800)	
07/03/2018 254.00	254.00 DF
254.00	254.00 DF
Bank Charges (31500)	
Bank Charges (31500)	
13/07/2017 10.00	10.00 DF
13/08/2017 10.00	20.00 DF
13/09/2017 10.00	30.00 DF
15/10/2017 10.00	40.00 DF
13/11/2017 10.00	50.00 DF
13/12/2017 10.00	60.00 DF
14/01/2018 10.00	70.00 DF
13/02/2018 10.00	80.00 DF
13/03/2018 10.00	90.00 DF
15/04/2018 10.00	100.00 DF
13/05/2018 10.00	110.00 DF
13/06/2018 10.00	120.00 DF

Transaction Description Date	Units Debit	Credit Balance \$
	120.00	120.00 DR
Interest Paid (37900)		
Interest Paid (37900)		
14/07/2017	1,245.03	1,245.03 DR
14/08/2017	1,311.88	2,556.91 DR
14/09/2017	1,314.16	3,871.07 DR
16/10/2017	1,353.78	5,224.85 DR
14/11/2017	1,225.90	6,450.75 DR
14/12/2017	1,279.79	7,730.54 DR
15/01/2018	1,374.99	9,105.53 DR
14/02/2018	1,283.80	10,389.33 DR
14/03/2018	1,203.78	11,593.11 DR
16/04/2018	1,424.98	13,018.09 DR
14/05/2018	1,214.83	14,232.92 DR
14/06/2018	1,353.08	15,586.00 DR
	15,586.00	15,586.00 DR
Insurance (38000)		
Insurance (38000)		
03/07/2017	94.78	94.78 DR
01/08/2017	94.78	189.56 DR
01/09/2017	94.78	284.34 DR
03/10/2017	94.78	379.12 DR
01/11/2017	94.78	473.90 DR
01/12/2017	96.35	570.25 DR
02/01/2018	96.35	666.60 DR
02/02/2018	96.35	762.95 DR
01/03/2018	96.35	859.30 DR
03/04/2018	96.35	955.65 DR
01/05/2018	96.35	1,052.00 DR
01/06/2018	96.35	1,148.35 DR
	1,148.35	1,148.35 DR
Property Expenses - Agents Management Fees (41930)		
47 Parkroyal Cres Regents Park (47PARKROYAL)		
17/07/2017	105.60	105.60 DR
30/08/2017	105.60	211.20 DR
15/09/2017	127.05	338.25 DR
15/10/2017	105.60	443.85 DR
15/11/2017	105.60	549.45 DR
15/11/2017	130.35	679.80 DR
15/01/2018	105.60	785.40 DR
15/02/2018	73.12	858.52 DR
15/02/2018	467.00	1,325.52 DR
31/03/2018	104.28	1,429.80 DR
30/04/2018	128.70	1,558.50 DR
30/04/2018	66.00	1,624.50 DR
30/05/2018	79.86	1,704.36 DR

For The Period 01 July 2017 - 30 June 2018

Transaction Date	Description	Units Debit	Credit	Balance \$
15/06/2018		91.74		1,796.10 DR
		1,796.10		1,796.10 DR
Property Expens	<u>ses - Council Rates (41960)</u>			
47 Parkroyal C	res Regents Park (47PARKROYAL)			
10/08/2017		823.75		823.75 DR
17/10/2017		809.27		1,633.02 DR
16/02/2018		836.65		2,469.67 DR
17/04/2018		859.68		3,329.35 DR
		3,329.35		3,329.35 DR
Property Expens	ses - Repairs Maintenance (42060)			
47 Parkroyal C	res Regents Park (47PARKROYAL)			
30/08/2017		79.00		79.00 DR
15/09/2017		250.00		329.00 DR
15/10/2017		114.40		443.40 DR
30/11/2017		906.95		1,350.35 DR
30/11/2017		5,087.50		6,437.85 DR
15/02/2018		570.00		7,007.85 DR
31/03/2018		1,545.00		8,552.85 DR
30/04/2018		818.50		9,371.35 DR
30/05/2018		1,718.00		11,089.35 DR
15/06/2018		180.00		11,269.35 DR
		11,269.35		11,269.35 DR
Profit/Loss Alloc	cation Account (49000)			
	ocation Account (49000)			
05/07/2017	System Member Journals	521.70		521.70 DR
14/08/2017	System Member Journals	521.70		1,043.40 DR
25/09/2017	System Member Journals	652.12		1,695.52 DR
11/10/2017	System Member Journals	521.70		2,217.22 DR
10/11/2017	System Member Journals	521.70		2,738.92 DR
11/12/2017	System Member Journals	939.06		3,677.98 DR
15/12/2017	System Member Journals	248.46		3,926.44 DR
18/01/2018	System Member Journals	776.44		4,702.88 DR
16/02/2018	System Member Journals	621.15		5,324.03 DR
20/03/2018	System Member Journals	621.15		5,945.18 DR
20/04/2018	System Member Journals	621.15		6,566.33 DR
23/05/2018	System Member Journals	776.44		7,342.77 DR
22/06/2018	System Member Journals Create Entries - Profit/Loss Allocation -	621.15	11 402 46	7,963.92 DR
30/06/2018	30/06/2018		11,403.46	3,439.54 CR
30/06/2018	Create Entries - Profit/Loss Allocation - 30/06/2018		5,654.82	9,094.36 CR
30/06/2018	Create Entries - Income Tax Expense Allocation - 30/06/2018	939.52		8,154.84 CR
30/06/2018	Create Entries - Income Tax Expense Allocation - 30/06/2018	465.89		7,688.95 CR
		9,369.33	17,058.28	7,688.95 CR

Opening Balance (50010)

(Opening Balance) HAYES, DANIEL - Accumulation (HAYDAN00001A)

Transaction Date	Description	Units	Debit	Credit	Balance
01/07/2017	Opening Balance				99,719.11 C
					99,719.11 C
(Opening Bala	ance) HAYES, MELISSA - Accumulation (HAYM	<u>EL00001A)</u>			
01/07/2017	Opening Balance				51,349.73 C
					51,349.73 C
ontributions (5 <u>2420)</u>				
(Contributions) HAYES, DANIEL - Accumulation (HAYDAN00	<u>001A)</u>			
05/07/2017	System Member Journals			613.76	613.76 C
14/08/2017	System Member Journals			613.76	1,227.52 CI
25/09/2017	System Member Journals			767.20	1,994.72 C
11/10/2017	System Member Journals			613.76	2,608.48 C
10/11/2017	System Member Journals			613.76	3,222.24 C
11/12/2017	System Member Journals			1,104.78	4,327.02 C
15/12/2017	System Member Journals			292.31	4,619.33 C
18/01/2018	System Member Journals			913.46	5,532.79 C
16/02/2018	System Member Journals			730.77	6,263.56 C
20/03/2018	System Member Journals			730.77	6,994.33 C
20/04/2018	System Member Journals			730.77	7,725.10 C
23/05/2018	System Member Journals			913.46	8,638.56 C
22/06/2018	System Member Journals			730.77 9,369.33	9,369.33 C 9,369.33 C
	Loss) (53100) it/(Loss)) HAYES, DANIEL - Accumulation (HAY				
	Create Entries - Profit/Loss Allocation -	<u>DANOOOTA)</u>	11,403.46		11,403.46 DI
•			·		
30/06/2018	Create Entries - Profit/Loss Allocation - 30/06/2018		11,403.46 11,403.46		11,403.46 DF
30/06/2018 (Share of Prof	Create Entries - Profit/Loss Allocation - 30/06/2018 it/(Loss)) HAYES, MELISSA - Accumulation (HA		11,403.46		11,403.46 DI
30/06/2018	Create Entries - Profit/Loss Allocation - 30/06/2018		·		11,403.46 DI 5,654.82 DI
30/06/2018 (Share of Prof	Create Entries - Profit/Loss Allocation - 30/06/2018 it/(Loss)) HAYES, MELISSA - Accumulation (HA Create Entries - Profit/Loss Allocation -		11,403.46		
30/06/2018 (Share of Prof	Create Entries - Profit/Loss Allocation - 30/06/2018 it/(Loss)) HAYES, MELISSA - Accumulation (HA Create Entries - Profit/Loss Allocation - 30/06/2018		11,403.46 5,654.82		11,403.46 DI 5,654.82 DI
30/06/2018 (<u>Share of Prof</u> 30/06/2018 come Tax (53:	Create Entries - Profit/Loss Allocation - 30/06/2018 it/(Loss)) HAYES, MELISSA - Accumulation (HA Create Entries - Profit/Loss Allocation - 30/06/2018	YMEL00001A)	11,403.46 5,654.82		11,403.46 DF 5,654.82 DF
30/06/2018 (<u>Share of Prof</u> 30/06/2018 come Tax (53: (Income Tax)	Create Entries - Profit/Loss Allocation - 30/06/2018 <u>it/(Loss)) HAYES, MELISSA - Accumulation (HA</u> Create Entries - Profit/Loss Allocation - 30/06/2018 <u>330)</u>	YMEL00001A)	11,403.46 5,654.82	939.52	11,403.46 DI 5,654.82 DI 5,654.82 DI 939.52 CI
30/06/2018 (<u>Share of Prof</u> 30/06/2018 come Tax (53: (Income Tax)	Create Entries - Profit/Loss Allocation - 30/06/2018 it/(Loss)) HAYES, MELISSA - Accumulation (HA Create Entries - Profit/Loss Allocation - 30/06/2018 330) HAYES, DANIEL - Accumulation (HAYDAN0000 Create Entries - Income Tax Expense	YMEL00001A)	11,403.46 5,654.82	939.52 939.52	11,403.46 DI 5,654.82 DI 5,654.82 DI 939.52 CI
30/06/2018 (<u>Share of Prof</u> 30/06/2018 come Tax (53: (Income Tax) 30/06/2018	Create Entries - Profit/Loss Allocation - 30/06/2018 it/(Loss)) HAYES, MELISSA - Accumulation (HA Create Entries - Profit/Loss Allocation - 30/06/2018 330) HAYES, DANIEL - Accumulation (HAYDAN0000 Create Entries - Income Tax Expense	YMEL00001A))1A)	11,403.46 5,654.82		11,403.46 DI 5,654.82 DI 5,654.82 DI 939.52 CI
30/06/2018 (Share of Prof 30/06/2018 come Tax (53: (Income Tax) 30/06/2018 (Income Tax)	Create Entries - Profit/Loss Allocation - 30/06/2018	YMEL00001A))1A)	11,403.46 5,654.82	939.52 465.89	11,403.46 DI 5,654.82 DI 5,654.82 DI 939.52 CI 939.52 CI 465.89 CI
30/06/2018 (<u>Share of Prof</u> 30/06/2018 come Tax (53: (Income Tax) 30/06/2018	Create Entries - Profit/Loss Allocation - 30/06/2018	YMEL00001A))1A)	11,403.46 5,654.82	939.52	11,403.46 DI 5,654.82 DI 5,654.82 DI 939.52 CI 939.52 CI 465.89 CI
30/06/2018 (Share of Prof 30/06/2018 come Tax (53: (Income Tax) 30/06/2018 (Income Tax) 30/06/2018 ontributions T	Create Entries - Profit/Loss Allocation - 30/06/2018	YMEL00001A) 01A) 001A)	11,403.46 5,654.82	939.52 465.89	11,403.46 DI 5,654.82 DI 5,654.82 DI 939.52 CI 939.52 CI 465.89 CI
30/06/2018 (Share of Prof 30/06/2018 come Tax (53: (Income Tax) 30/06/2018 (Income Tax) 30/06/2018 ontributions T	Create Entries - Profit/Loss Allocation - 30/06/2018	YMEL00001A) 01A) 001A)	11,403.46 5,654.82	939.52 465.89	11,403.46 DI 5,654.82 DI 5,654.82 DI 939.52 CI 939.52 CI 465.89 CI 465.89 CI
30/06/2018 (Share of Prof 30/06/2018 come Tax (53: (Income Tax) 30/06/2018 (Income Tax) 30/06/2018 ontributions T (Contributions 05/07/2017	Create Entries - Profit/Loss Allocation - 30/06/2018	YMEL00001A) 01A) 001A)	11,403.46 5,654.82 5,654.82	939.52 465.89	11,403.46 D 5,654.82 D 5,654.82 D 939.52 C 939.52 C 465.89 C 465.89 C
30/06/2018 (Share of Prof 30/06/2018 come Tax (53: (Income Tax) 30/06/2018 (Income Tax) 30/06/2018 (Income Tax) 30/06/2018 entributions T (Contributions T (Contributions T 14/08/2017	Create Entries - Profit/Loss Allocation - 30/06/2018	YMEL00001A) 01A) 001A)	11,403.46 5,654.82 5,654.82 92.06	939.52 465.89	11,403.46 DI 5,654.82 DI 5,654.82 DI 939.52 CI 939.52 CI 465.89 CI 465.89 CI 92.06 DI 184.12 DI
30/06/2018 (Share of Prof 30/06/2018 come Tax (53: (Income Tax) 30/06/2018 (Income Tax) 30/06/2018 ontributions T (Contributions T	Create Entries - Profit/Loss Allocation - 30/06/2018	YMEL00001A) 01A) 001A)	11,403.46 5,654.82 5,654.82 92.06 92.06	939.52 465.89	11,403.46 DF 5,654.82 DF
30/06/2018 (Share of Prof 30/06/2018 come Tax (53: (Income Tax) 30/06/2018 (Income Tax) 30/06/2018 (Income Tax) 30/06/2018 ontributions T (Contributions 05/07/2017 14/08/2017 25/09/2017	Create Entries - Profit/Loss Allocation - 30/06/2018 	YMEL00001A) 01A) 001A)	11,403.46 5,654.82 5,654.82 92.06 92.06 115.08	939.52 465.89	11,403.46 DI 5,654.82 DI 5,654.82 DI 939.52 CI 939.52 CI 465.89 CI 465.89 CI 92.06 DI 184.12 DI 299.20 DI

For The Period 01 July 2017 - 30 June 2018

Transaction Date	Description	Units D	ebit	Credit	Balance
15/12/2017	System Member Journals	4	3.85		692.89 DF
18/01/2018	System Member Journals	13	7.02		829.91 DF
16/02/2018	System Member Journals	10	9.62		939.53 DF
20/03/2018	System Member Journals	10	9.62		1,049.15 DF
20/04/2018	System Member Journals	10	9.62		1,158.77 DF
23/05/2018	System Member Journals	13	7.02		1,295.79 DF
22/06/2018	System Member Journals	10	9.62		1,405.41 DF
		1,40	5.41		1,405.41 DF
Bank Accounts	(60400)				
Bank Acc AM	<u>P *9414 (AMP9414)</u>				
01/07/2017	Opening Balance				36,213.27 DF
03/07/2017				94.78	36,118.49 DF
03/07/2017		1,04	7.45		37,165.94 DF
05/07/2017		61	3.76		37,779.70 DI
14/07/2017				1,755.54	36,024.16 DI
17/07/2017		69	7.20		36,721.36 DI
01/08/2017		69	7.20		37,418.56 DI
01/08/2017				94.78	37,323.78 DI
10/08/2017				823.75	36,500.03 DI
10/08/2017				99.00	36,401.03 DI
11/08/2017		34	6.95		36,747.98 DI
14/08/2017		61	3.76		37,361.74 DI
14/08/2017				1,819.38	35,542.36 DI
01/09/2017		96	8.45		36,510.81 DF
01/09/2017				94.78	36,416.03 DF
14/09/2017				1,819.38	34,596.65 DF
15/09/2017		45	0.50		35,047.15 DI
25/09/2017		76	7.20		35,814.35 DI
25/09/2017				220.00	35,594.35 DI
03/10/2017		1,12	2.86		36,717.21 DI
03/10/2017				94.78	36,622.43 DI
11/10/2017		61	3.76		37,236.19 DI
16/10/2017		69	7.20		37,933.39 DI
16/10/2017				1,819.38	36,114.01 DF
17/10/2017				809.27	35,304.74 DI

582.80

613.76

697.20

758.13

1,104.78

697.20

35,887.54 DR

35,792.76 DR

36,406.52 DR

34,587.14 DR

35,284.34 DR 34,377.39 DR

29,289.89 DR

30,048.02 DR

29,951.67 DR

31,056.45 DR

29,237.07 DR

29,934.27 DR

94.78

1,819.38

906.95

96.35

1,819.38

5,087.50

01/11/2017

01/11/2017

10/11/2017

14/11/2017

15/11/2017

30/11/2017

30/11/2017

01/12/2017

01/12/2017

11/12/2017

14/12/2017

Balance	Credit	Debit	Units	Description	Transaction Date
30,226.58 D		292.31			15/12/2017
31,274.03 D		1,047.45			02/01/2018
31,177.68 D	96.35				02/01/2018
31,874.88 D		697.20			15/01/2018
30,055.50 D	1,819.38				15/01/2018
30,968.96 D		913.46			18/01/2018
31,666.16 D		697.20			01/02/2018
31,569.81 D	96.35				02/02/2018
29,750.43 D	1,819.38				14/02/2018
30,481.20 D		730.77			16/02/2018
29,644.55 D	836.65				16/02/2018
29,548.20 D	96.35				01/03/2018
29,328.20 D	220.00				07/03/2018
29,074.20 D	254.00				07/03/2018
27,254.82 D	1,819.38				14/03/2018
27,985.59 D		730.77			20/03/2018
27,889.24 D	96.35				03/04/2018
28,331.31 D		442.07			16/04/2018
26,511.93 D	1,819.38				16/04/2018
25,652.25 D	859.68				17/04/2018
26,383.02 D		730.77			20/04/2018
26,286.67 D	96.35				01/05/2018
24,467.29 D	1,819.38				14/05/2018
25,380.75 D		913.46			23/05/2018
23,675.75 D	1,705.00				29/05/2018
23,579.40 D	96.35				01/06/2018
21,760.02 D	1,819.38				14/06/2018
22,102.30 D		342.28			15/06/2018
22,833.07 D		730.77			22/06/2018
22,833.07 D	34,738.87	21,358.67			
				penses (67000)	reliminary Exp
				<u>xpenses (67000)</u>	Preliminary E
3,608.00 D				Opening Balance	01/07/2017
3,608.00 D					
					undry Debtors
					Sundry Debto
1,047.45 D				Opening Balance	01/07/2017
0.00 D	1,047.45				03/07/2017
675.98 D	4 0 47 45	675.98		outstanding rent	30/06/2018
675.98 D	1,047.45	675.98			
				operties (Australian - Residential) (77200)	
				Cres Regents Park (47PARKROYAL)	-
387,000.00 D			1.00	Opening Balance	01/07/2017
387,000.00 D			1.00		

For The Period 01 July 2017 - 30 June 2018

Balance	Credit	Debit	Units	Description	Transaction Date
276,799.88 C				Opening Balance	01/07/2017
276,809.88 C	10.00				13/07/2017
275,054.34 C		1,755.54			14/07/2017
276,299.37 C	1,245.03				14/07/2017
276,309.37 C	10.00				13/08/2017
274,489.99 C		1,819.38			14/08/2017
275,801.87 C	1,311.88				14/08/2017
275,811.87 C	10.00				13/09/2017
273,992.49 C		1,819.38			14/09/2017
275,306.65 C	1,314.16				14/09/2017
275,316.65 C	10.00				15/10/2017
273,497.27 C		1,819.38			16/10/2017
274,851.05 C	1,353.78				16/10/2017
274,861.05 C	10.00				13/11/2017
273,041.67 C		1,819.38			14/11/2017
274,267.57 C	1,225.90				14/11/2017
274,277.57 C	10.00				13/12/2017
272,458.19 C		1,819.38			14/12/2017
273,737.98 C	1,279.79				14/12/2017
273,747.98 C	10.00				14/01/2018
271,928.60 C		1,819.38			15/01/2018
273,303.59 C	1,374.99				15/01/2018
273,313.59 C	10.00				13/02/2018
271,494.21 C		1,819.38			14/02/2018
272,778.01 C	1,283.80				14/02/2018
272,788.01 C	10.00				13/03/2018
270,968.63 C		1,819.38			14/03/2018
272,172.41 C	1,203.78				14/03/2018
272,182.41 C	10.00				15/04/2018
270,363.03 C		1,819.38			16/04/2018
271,788.01 C	1,424.98				16/04/2018
271,798.01 C	10.00				13/05/2018
269,978.63 C		1,819.38			14/05/2018
271,193.46 C	1,214.83				14/05/2018
271,203.46 C	10.00				13/06/2018
269,384.08 C		1,819.38			14/06/2018
270,737.16 C	1,353.08				14/06/2018
270,737.16 C	15,706.00	21,768.72		-	

 Total Debits:
 107,933.54

 Total Credits:
 107,933.54