

Prepared for: Yarradale Excavations Pty Ltd

**Detailed Operating Statement** 

# **Reports Index**

Detailed Statement of Financial Position
Notes to the Financial Statements
Members Statement
Investment Summary
Trustee Minute / Resolution
Statement of Taxable Income
Trustees Declaration
Compilation Report

# **Detailed Operating Statement**

For the year ended 30 June 2023

2023	2022
\$	\$
17,806.00	16,751.74
•	432.22
	2,729.04
•	3,192.13 25,042.50
	0.00
	784.49
	14,228.08
21,650.38	18,209.26
3,612.20	3,029.59
5,408.00	7,679.36
5,850.54	7,552.32
	6,181.20
	14,569.61
	0.00
	7,177.78
	3,781.62 3,700.25
150,366.73	135,041.19
4,269.41	22.26
4,269.41	22.26
0.00	27,500.00
	2,384.00
0.00	29,884.00
0.00	20,001.00
07.474.44	
27,174.44	0.00
0.00	(19,721.73)
0.00	(19,721.73)
0.00	(19,721.73)
0.00	(19,721.73)
<u>0.00</u> 27,174.44	(19,721.73) (19,721.73)
23,604.43 17,612.25 4,411.85	(19,721.73) (19,721.73) (72,197.64) 413.22 (6,822.60)
23,604.43 17,612.25 4,411.85 3,192.13	(19,721.73) (19,721.73) (72,197.64) 413.22 (6,822.60) 3,767.76
0.00 27,174.44 23,604.43 17,612.25 4,411.85 3,192.13 66,045.42	(19,721.73) (19,721.73) (72,197.64) 413.22 (6,822.60) 3,767.76 (63,374.22)
0.00 27,174.44 23,604.43 17,612.25 4,411.85 3,192.13 66,045.42 3,186.56	(19,721.73) (19,721.73) (72,197.64) 413.22 (6,822.60) 3,767.76 (63,374.22) 2,158.33
0.00 27,174.44 23,604.43 17,612.25 4,411.85 3,192.13 66,045.42 3,186.56 (30,453.71)	(19,721.73) (19,721.73) (72,197.64) 413.22 (6,822.60) 3,767.76 (63,374.22) 2,158.33 5,149.44
0.00 27,174.44 23,604.43 17,612.25 4,411.85 3,192.13 66,045.42 3,186.56 (30,453.71) 33,477.40	(19,721.73) (19,721.73) (72,197.64) 413.22 (6,822.60) 3,767.76 (63,374.22) 2,158.33 5,149.44 16,068.39
0.00 27,174.44 23,604.43 17,612.25 4,411.85 3,192.13 66,045.42 3,186.56 (30,453.71) 33,477.40 (14,802.53)	(19,721.73) (19,721.73) (72,197.64) 413.22 (6,822.60) 3,767.76 (63,374.22) 2,158.33 5,149.44 16,068.39 16,775.46
0.00 27,174.44 23,604.43 17,612.25 4,411.85 3,192.13 66,045.42 3,186.56 (30,453.71) 33,477.40 (14,802.53) 5,593.08	(19,721.73) (19,721.73) (72,197.64) 413.22 (6,822.60) 3,767.76 (63,374.22) 2,158.33 5,149.44 16,068.39 16,775.46 (20,507.96)
0.00 27,174.44 23,604.43 17,612.25 4,411.85 3,192.13 66,045.42 3,186.56 (30,453.71) 33,477.40 (14,802.53) 5,593.08 27,148.16	(19,721.73) (19,721.73) (72,197.64) 413.22 (6,822.60) 3,767.76 (63,374.22) 2,158.33 5,149.44 16,068.39 16,775.46 (20,507.96) (1,406.08)
0.00 27,174.44 23,604.43 17,612.25 4,411.85 3,192.13 66,045.42 3,186.56 (30,453.71) 33,477.40 (14,802.53) 5,593.08	(19,721.73) (19,721.73) (72,197.64) 413.22 (6,822.60) 3,767.76 (63,374.22) 2,158.33 5,149.44 16,068.39 16,775.46 (20,507.96)
	\$ 17,806.00 1,650.67 3,021.10 3,453.78 28,047.60 1,294.45 309.77 16,299.00 21,650.38 3,612.20 5,408.00 5,850.54 7,738.08 16,134.94 15,000.70 0.00 3,982.77 5,106.75 156,366.73

# **Detailed Operating Statement**

For the year ended 30 June 2023

	2023	2022
	\$	\$
Woodside Energy Group Ltd	10,062.18	9,605.20
Woodside Petroleum Ltd	0.00	25,261.28
Woolworths Group Limited	16,614.99	(10,178.19)
Worley Limited	15,420.46	25,301.12
	249,336.74	(177,069.98)
Changes in Market Values	276,511.18	(196,791.71)
Total Income	437,147.32	(31,844.26)
Expenses		
Accountancy Fees	2,200.00	2,200.00
ASIC Fees	59.00	56.00
ATO Supervisory Levy	259.00	259.00
Auditor's Remuneration	385.00	385.00
	2,903.00	2,900.00
Investment Expenses		
Investment Expenses	0.00	1,215.00
	0.00	1,215.00
Member Payments Pensions Paid		
	470.00	400.00
Stewart, Elizabeth - Pension (Account Based Pension 2)	470.00	480.00
Stewart, Elizabeth - Pension (Account Based Pension 3)	420.00	430.00 90.00
Stewart, Elizabeth - Pension (Account Based Pension 4) Stewart, Elizabeth - Pension (Pension)	20,531.94 34,750.00	40,400.00
Stewart, Gregory - Pension (Account Based Pension 2)	470.00	480.00
Stewart, Gregory - Pension (Account Based Pension 4)	8,987.64	300.00
Stewart, Gregory - Pension (Account Based Pension 5)	1,800.70	10.00
Stewart, Gregory - Pension (Pension)	36,569.72	43,810.00
	104,000.00	86,000.00
Total Expenses	106,903.00	90,115.00
Benefits accrued as a result of operations before income tax	330,244.32	(121,959.26)
Income Tax Expense		
Income Tax Expense	(58,354.05)	(47,609.19)
Total Income Tax	(58,354.05)	(47,609.19)

# **Detailed Statement of Financial Position**

As at 30 June 2023

	Note	2023	2022
		\$	\$
Assets			
Investments			
Shares in Listed Company (Australian)	2		
ANZ Group Holdings Limited		298,366.64	259,887.9
Brambles Limited		78,361.58	50,626.17
Cleanaway Waste Management Limited		159,686.45	143,274.60
Coles Group Limited.		96,391.86	93,199.7
Commonwealth Bank Of Australia.		669,603.06	603,557.6
CSL Limited		106,236.54	103,049.9
Endeavour Group Limited		0.00	30,454.1
Macquarie Group Limited		456,483.40	412,920.1
National Australia Bank Limited		388,060.92	392,717.8
Qube Holdings Limited		132,835.65	127,242.5
Suncorp Group Limited		145,907.84	118,759.6
Telstra Group Limited		147,984.50	132,497.7
Wesfarmers Limited		203,083.44	172,501.5
Westpac Banking Corporation		256,954.94	234,799.5
Woodside Energy Group Ltd		147,437.64	127,232.6
Woolworths Group Limited		159,833.79	143,218.8
Worley Limited		166,758.19	131,022.2
Total Investments		3,613,986.44	3,276,962.8
Other Assets			
Bank Account	3		
Cash at Bank		261,124.74	220,294.8
ncome Tax Refundable		58,354.05	47,609.1
Total Other Assets		319,478.79	267,904.0
Total Assets		3,933,465.23	3,544,866.8
Net assets available to pay benefits		3,933,465.23	3,544,866.8
Represented By :			
Liability for accrued benefits allocated to members' accounts	4, 5		
Stewart, Gregory - Pension (Pension)		1,903,337.59	1,702,358.9
Stewart, Gregory - Pension (Account Based Pension 2)		26,419.14	23,599.7
Stewart, Gregory - Pension (Account Based Pension 4)		7,334.45	14,629.5
Stewart, Gregory - Pension (Account Based Pension 5)		141.85	1,800.7

# **Detailed Statement of Financial Position**

As at 30 June 2023

Note	2023	2022
	\$	\$
Liability for accrued benefits allocated to members' accounts 4, 5	5	
Stewart, Elizabeth - Pension (Pension)	1,945,061.86	1,737,548.75
Stewart, Elizabeth - Pension (Account Based Pension 2)	26,038.47	23,268.36
Stewart, Elizabeth - Pension (Account Based Pension 3)	23,653.40	21,128.85
Stewart, Elizabeth - Pension (Account Based Pension 4)	1,478.47	20,531.94
Total Liability for accrued benefits allocated to members' accounts	3,933,465.23	3,544,866.86

## **Notes to the Financial Statements**

For the year ended 30 June 2023

#### Note 1: Summary of Significant Accounting Policies

The trustees have prepared the financial statements on the basis that the Superannuation Fund is not a reporting entity because it is not publicly accountable and is not required by law or governing document to prepare financial statements that comply with Australian Accounting Standards. The financial statements are therefore special purpose financial statements that have been prepared in order to meet the requirements of the Superannuation Industry (Supervision) Act 1993 and associated Regulations, the trust deed of the Fund and the needs of members.

The financial statements have been prepared on a cash basis and are based on historical costs, except for investments which have been measured at market value.

The following significant accounting policies, which are consistent with the policies applied in the previous period unless otherwise stated, have been adopted in the preparation of the financial statements.

The financial statements were authorised for issue by the Director(s).

#### a. Measurement of Investments

The Fund initially recognises:

- (i) an investment when it controls the future economic benefits expected to flow from the asset. For financial assets, the trade date is considered to be the date on which control of the future economic benefits attributable to the asset passes to the Fund; and
- (ii) a financial liability on the date it becomes a party to the contractual provisions of the instrument.

Investments of the Fund have been measured at market value, which refers to the amount that a willing buyer could reasonably be expected to pay to acquire an asset from a willing seller if the following assumptions were made:

- that the buyer and the seller deal with each other at arm's length in relation to the sale;
- that the sale occurred after proper marketing of the asset; and
- that the buyer and the seller acted knowledgeably and prudentially in relation to the sale.

Market value has been determined as follows:

- (i) shares and other securities listed on the Australian Securities Exchange by reference to the relevant market quotations at the end of the reporting period;
- (ii) units in managed funds by reference to the unit redemption price at the end of the reporting period;
- (iii) fixed-interest securities by reference to the redemption price at the end of the reporting period;
- (iv) unlisted investments are stated at trustees' assessment based on estimated market value at balance date or where necessary, an external valuer's opinion; and
- (v) investment properties at the trustees' assessment of the market value or where necessary a qualified independent valuer's opinion at the end of reporting period.

#### b. Cash and Cash Equivalents

Cash and cash equivalents include cash on hand and at call, deposits with banks and short-term, highly liquid investments that are readily convertible to cash and subject to an insignificant risk of change in value.

#### c. Revenue

#### Interest revenue

Interest revenue is recognised in respect of fixed-interest securities, and cash and cash equivalent balances. Interest revenue is recognised upon receipt.

#### **Dividend revenue**

## **Notes to the Financial Statements**

For the year ended 30 June 2023

Dividend revenue is recognised when the dividend has been paid or, in the case of dividend reinvestment schemes, when the dividend is credited to the benefit of the fund.

#### Rental revenue

Upon entering into each contract as a lessor, the Fund assesses if the lease is a finance or operating lease. All leases have been assessed as operating leases. Rental revenue arising from operating leases on investment properties is recognised on straight-line basis over the term of the specific lease.

#### Distribution revenue

Distributions from unit trusts and managed funds are recognised as at the date the unit value is quoted ex-distribution and if not received at the end of the reporting period, are reflected in the statement of financial position as a receivable at market value.

#### Remeasurement changes in market values

Remeasurement changes in the market values of assets are recognised as income and determined as the difference between the market value at year-end or consideration received (if sold during the year) and the market value as at the prior year-end or cost (if acquired during the period).

#### **Contributions**

Contributions and transfers in are recognised when the control and the benefits from the revenue have been attained and are recorded by the Fund, gross of any taxes, in the period to which they relate.

#### d. Liability for Accrued Benefits

The liability for accrued benefits represents the Fund's present obligation to pay benefits to members and beneficiaries, and has been calculated as the difference between the carrying amount of the assets and the carrying amount of the other payables and income tax liabilities as at the end of the reporting period.

#### e. Trade and Other Payables

Financial liabilities, such as trade creditors and other payables, are measured at the gross value of the outstanding balance at the end of the reporting period. The trustees have determined that the gross value of the Fund's financial liabilities is equivalent to the market value. Any remeasurement changes in the gross value of non-current financial liabilities (including liabilities for members' accrued benefits) are recognised in the operating statement in the periods in which they occur.

#### f. Critical Accounting Estimates and Judgements

The preparation of financial statements requires the trustees to make judgements, estimates and assumptions that affect the application of accounting policies and the reported amounts of assets and liabilities, income and expenses. Actual results may differ from these estimates.

Estimates and underlying assumptions are reviewed on an ongoing basis. Revisions to accounting estimates are recognised in the period in which the estimate is revised and in any future period affected.

### Note 2: Shares in Listed Company (Australian)

Note 2. Shares in Listed Company (Adstrainary	<b>2023</b> \$	2022 \$
ANZ Group Holdings Limited	298,366.64	259,887.91
Brambles Limited	78,361.58	50,626.17
Commonwealth Bank Of Australia.	669,603.06	603,557.64
Coles Group Limited.	96,391.86	93,199.73
CSL Limited	106,236.54	103,049.98

# **Notes to the Financial Statements**

For the year ended 30 June 2023

Cleanaway Waste Management Limited	159,686.45	143,274.60
Endeavour Group Limited	0.00	30,454.11
Macquarie Group Limited	456,483.40	412,920.10
National Australia Bank Limited	388,060.92	392,717.82
Qube Holdings Limited	132,835.65	127,242.57
Suncorp Group Limited	145,907.84	118,759.68
Telstra Group Limited	147,984.50	132,497.75
Westpac Banking Corporation	256,954.94	234,799.50
Woodside Energy Group Ltd	147,437.64	127,232.64
Wesfarmers Limited	203,083.44	172,501.56
Worley Limited	166,758.19	131,022.24
Woolworths Group Limited	159,833.79	143,218.80
	3,613,986.44	3,276,962.80
Note 3: Banks and Term Deposits		
Banks	2023 \$	2022 \$
Cash at Bank	261,124.74	220,294.87
	261,124.74	220,294.87
Note 4: Liability for Accrued Benefits		
	2023 \$	2022 \$
Liability for accrued benefits at beginning of year	3,544,866.86	3,619,216.93
Benefits accrued as a result of operations	388,598.37	(74,350.07)
Current year member movements	0.00	0.00
Liability for accrued benefits at end of year	3,933,465.23	3,544,866.86

#### Note 5: Vested Benefits

Vested benefits are benefits that are not conditional upon continued membership of the fund (or any factor other than resignation from the plan) and include benefits which members were entitled to receive had they terminated their fund membership as at the end of the reporting period.

## **Notes to the Financial Statements**

For the year ended 30 June 2023

	2023 \$	2022 \$_
Vested Benefits	3,933,465.23	3,544,866.86

#### **Note 6: Guaranteed Benefits**

No guarantees have been made in respect of any part of the liability for accrued benefits.

#### Note 7: Dividends

Note 7: Dividends	2023 \$	2022 \$
ANZ Group Holdings Limited	17,806.00	16,751.74
Brambles Limited	1,650.67	432.22
CSL Limited	1,294.45	0.00
Cleanaway Waste Management Limited	3,021.10	2,729.04
Coles Group Limited.	3,453.78	3,192.13
Commonwealth Bank Of Australia.	28,047.60	25,042.50
Endeavour Group Limited	309.77	784.49
Macquarie Group Limited	16,299.00	14,228.08
National Australia Bank Limited	21,650.38	18,209.26
Qube Holdings Limited	3,612.20	3,029.59
Suncorp Group Limited	5,408.00	7,679.36
Telstra Group Limited	5,850.54	7,552.32
Wesfarmers Limited	7,738.08	6,181.20
Westpac Banking Corporation	16,134.94	14,569.61
Woodside Energy Group Ltd	15,000.70	0.00
Woodside Petroleum Ltd	0.00	7,177.78
Woolworths Group Limited	3,982.77	3,781.62
Worley Limited	5,106.75	3,700.25
	156,366.73	135,041.19
		<del></del>

## Note 8: Changes in Market Values

Unrealised	Movements	in	Market	Value
------------	-----------	----	--------	-------

	2023 \$	2022 \$
Shares in Listed Company (Australian) ANZ Group Holdings Limited	23,604.43	(72,197.64)
Brambles Limited	17,612.25	413.22
CSL Limited	3,186.56	2,158.33

# **Notes to the Financial Statements**

For the year ended 30 June 2023

Cleanaway Waste Management Limited	4,411.85	(6,822.60)
Coles Group Limited.	3,192.13	3,767.76
Commonwealth Bank Of Australia.	66,045.42	(63,374.22)
Endeavour Group Limited	(30,453.71)	5,149.44
Macquarie Group Limited	33,477.40	16,068.39
National Australia Bank Limited	(14,802.53)	16,775.46
Qube Holdings Limited	5,593.08	(20,507.96)
Suncorp Group Limited	27,148.16	(1,406.08)
Telstra Group Limited	15,486.75	24,187.16
Wesfarmers Limited	30,581.88	(55,291.94)
Westpac Banking Corporation	22,155.44	(75,978.71)
Woodside Energy Group Ltd	10,062.18	9,605.20
Woodside Petroleum Ltd	0.00	25,261.28
Woolworths Group Limited	16,614.99	(10,178.19)
Worley Limited	15,420.46	25,301.12
	249,336.74	(177,069.98)
Total Unrealised Movement	249,336.74	(177,069.98)
Realised Movements in Market Value	2023 \$	2022
Shares in Listed Company (Australian)		
Endeavour Group Limited	27,174.44	0.00
Telstra Group Limited	0.00	(19,721.73)
	27,174.44	(19,721.73)
Total Realised Movement	27,174.44	(19,721.73)
Changes in Market Values	276,511.18	(196,791.71)
Note 9: Income Tax Expense		
The components of tax expense comprise	<b>2023</b> \$	2022 \$
Current Tax	(58,354.05)	(47,609.19)

# **Notes to the Financial Statements**

For the year ended 30 June 2023

Income Tax Expense	(58,354.05)	(47,609.19)
The prima facie tax on benefits accrued before income tax is reconcil	led to the income tax as f	ollows:
Prima facie tax payable on benefits accrued before income tax at 15	% 49,536.65	(18,293.89)
Less: Tax effect of:		
Increase in MV of Investments	37,400.51	0.00
Exempt Pension Income	32,848.35	28,067.10
Realised Accounting Capital Gains	4,076.17	(2,958.26)
Add: Tax effect of:		
Decrease in MV of Investments	0.00	26,560.50
SMSF Non-Deductible Expenses	435.45	578.40
Pension Payments	15,600.00	12,900.00
Franking Credits	8,753.11	7,807.94
Rounding	(0.18)	(0.36)
Income Tax on Taxable Income or Loss	0.00	4,443.75
Less credits:		
Franking Credits	58,354.05	52,052.94
Current Tax or Refund	(58,354.05)	(47,609.19)

## **Members Statement**

Gregory Stewart 285 Edward Road Chirnside Park, Victoria, 3116, Australia

Your Details

Provided

Date of Birth : Age:

65

Tax File Number:

Provided

Date Joined Fund:

01/01/2016

Service Period Start Date:

14/05/1999

Date Left Fund:

Member Code:

STEGRE00001P

Account Start Date:

01/01/2016

Account Phase:

Retirement Phase

Account Description:

Pension

nt Phase

Nominated Beneficiaries:

Nomination Type:

Vested Benefits:

**Current Salary:** 

Previous Salary:

Disability Benefit:

Total Death Benefit:

Your Balance

Total Benefits

1,903,337.59

**Preservation Components** 

Preserved

Unrestricted Non Preserved

1,903,337.59

Restricted Non Preserved

Tax Components

Tax Free (39.68%)

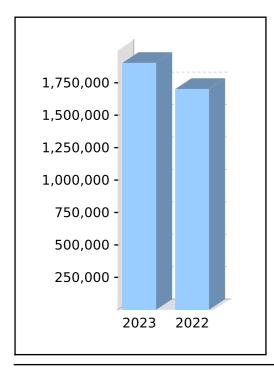
753,755.05

Taxable

1,149,582.54

Investment Earnings Rate

12.72%



Your Detailed Account Summary		
	This Year	Last Year
Opening balance at 01/07/2022	1,702,358.91	1,751,161.01
Increases to Member account during the period		
Employer Contributions		
Personal Contributions (Concessional)		
Personal Contributions (Non Concessional)		
Government Co-Contributions		
Other Contributions		
Proceeds of Insurance Policies		
Transfers In		
Net Earnings	237,548.40	(5,010.73)
Internal Transfer In		
Decreases to Member account during the period		
Pensions Paid	36,569.72	43,810.00
Contributions Tax		
Income Tax		(18.63)
No TFN Excess Contributions Tax		
Excess Contributions Tax		
Refund Excess Contributions		
Division 293 Tax		
Insurance Policy Premiums Paid		
Management Fees		
Member Expenses		
Benefits Paid/Transfers Out		
Superannuation Surcharge Tax		
Internal Transfer Out		
Closing balance at 30/06/2023	1,903,337.59	1,702,358.91

N/A

N/A

0.00

0.00

0.00

1,903,337.59

1,903,337.59

## **Members Statement**

#### **Trustee's Disclaimer**

This statement has been prepared by the Trustee for the member whose name appears at the top of this statement. Every effort has been made by the Trustee to ensure the accuracy and completeness of this Statement. The Trustee does not accept any liability for any error, omission or misprint. All amounts shown in relation to benefits do not take into account any amounts which may be withheld to satisfy the requirements imposed by the Income Tax Assessment Act 1936.

## **Members Statement**

**Gregory Stewart** 285 Edward Road Chirnside Park, Victoria, 3116, Australia

Your Details

Date of Birth: Provided Age: 65 Tax File Number: Provided Date Joined Fund: 01/01/2016

Service Period Start Date:

Date Left Fund:

Member Code: STEGRE00003P Account Start Date: 01/07/2020 Retirement Phase Account Phase: Account Description:

N/A Nominated Beneficiaries: Nomination Type: N/A Vested Benefits: 26,419.14

Account Based Pension 2

#### Your Balance

26,419.14 **Total Benefits** 

**Preservation Components** 

Preserved

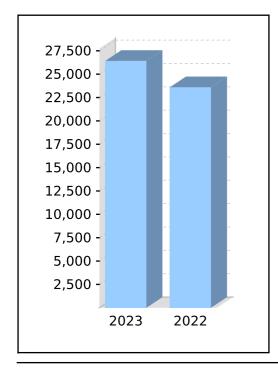
Unrestricted Non Preserved 26,419.14

Restricted Non Preserved

Tax Components Tax Free (0.00%)

Taxable 26,419.14

Investment Earnings Rate 12.77%



Your Detailed Account Summary							
	Last Year						
Opening balance at 01/07/2022	23,599.77	24,124.44					
Increases to Member account during the period							
Employer Contributions							
Personal Contributions (Concessional)							
Personal Contributions (Non Concessional)							
Government Co-Contributions							
Other Contributions							
Proceeds of Insurance Policies							
Transfers In							
Net Earnings	3,289.37	(44.93)					
Internal Transfer In							
Decreases to Member account during the period							
Pensions Paid	470.00	480.00					
Contributions Tax							
Income Tax		(0.26)					
No TFN Excess Contributions Tax							
Excess Contributions Tax							
Refund Excess Contributions							
Division 293 Tax							
Insurance Policy Premiums Paid							
Management Fees							
Member Expenses							
Benefits Paid/Transfers Out							
Superannuation Surcharge Tax							
Internal Transfer Out							
Closing balance at 30/06/2023	26,419.14	23,599.77					

## **Members Statement**

#### **Trustee's Disclaimer**

This statement has been prepared by the Trustee for the member whose name appears at the top of this statement. Every effort has been made by the Trustee to ensure the accuracy and completeness of this Statement. The Trustee does not accept any liability for any error, omission or misprint. All amounts shown in relation to benefits do not take into account any amounts which may be withheld to satisfy the requirements imposed by the Income Tax Assessment Act 1936.

## **Members Statement**

Gregory Stewart 285 Edward Road Chirnside Park, Victoria, 3116, Australia

Your Details

Date of Birth:

Age:
65

Tax File Number:
Provided

Date Joined Fund:
01/01/2016

Service Period Start Date:

Date Left Fund:

Member Code: STEGRE00005P

Account Start Date: 28/05/2021

Account Phase: Retirement Phase

Account Description: Account Based Pension 4

Nominated Beneficiaries: N/A
Nomination Type: N/A
Vested Benefits: 7,334.45

Your Balance

Total Benefits 7,334.45

**Preservation Components** 

Preserved

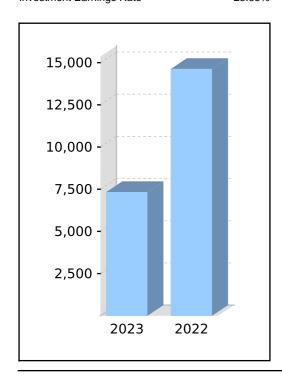
Unrestricted Non Preserved 7,334.45

Restricted Non Preserved

Tax Components

Tax Free (0.00%)

Taxable 7,334.45
Investment Earnings Rate 23.68%



Your Detailed Account Summary							
	This Year	Last Year					
Opening balance at 01/07/2022	14,629.58	14,944.20					
Increases to Member account during the period							
Employer Contributions							
Personal Contributions (Concessional)							
Personal Contributions (Non Concessional)							
Government Co-Contributions							
Other Contributions							
Proceeds of Insurance Policies							
Transfers In							
Net Earnings	1,692.51	(14.78)					
Internal Transfer In							
Decreases to Member account during the period							
Pensions Paid	8,987.64	300.00					
Contributions Tax							
Income Tax		(0.16)					
No TFN Excess Contributions Tax							
Excess Contributions Tax							
Refund Excess Contributions							
Division 293 Tax							
Insurance Policy Premiums Paid							
Management Fees							
Member Expenses							
Benefits Paid/Transfers Out							
Superannuation Surcharge Tax							
Internal Transfer Out							
Closing balance at 30/06/2023	7,334.45	14,629.58					

## **Members Statement**

#### **Trustee's Disclaimer**

This statement has been prepared by the Trustee for the member whose name appears at the top of this statement. Every effort has been made by the Trustee to ensure the accuracy and completeness of this Statement. The Trustee does not accept any liability for any error, omission or misprint. All amounts shown in relation to benefits do not take into account any amounts which may be withheld to satisfy the requirements imposed by the Income Tax Assessment Act 1936.

## **Members Statement**

Gregory Stewart 285 Edward Road

Chirnside Park, Victoria, 3116, Australia

Your Details

Date of Birth: Provided
Age: 65
Tax File Number: Provided
Date Joined Fund: 01/01/2016

Service Period Start Date:

Date Left Fund:

Member Code: STEGRE00006A
Account Start Date: 29/04/2022

Account Phase: Accumulation Phase

Account Description: Accumulation

Nominated Beneficiaries:

N/A

Nomination Type:

N/A

Vested Benefits:

Total Death Benefit:

#### Your Balance

#### **Total Benefits**

#### **Preservation Components**

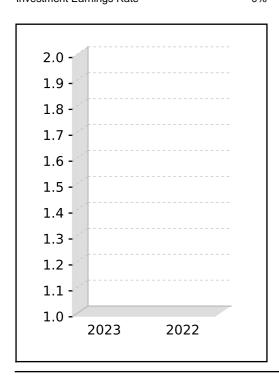
Preserved

Unrestricted Non Preserved Restricted Non Preserved

#### Tax Components

Tax Free Taxable

Investment Earnings Rate 0%



Your Detailed Account Summary		
	This Year	Last Year
Opening balance at 01/07/2022		
Increases to Member account during the period		
Employer Contributions		
Personal Contributions (Concessional)		2,384.00
Personal Contributions (Non Concessional)		
Government Co-Contributions		
Other Contributions		
Proceeds of Insurance Policies		
Transfers In		
Net Earnings		
Internal Transfer In		
Decreases to Member account during the period		
Pensions Paid		
Contributions Tax		357.60
Income Tax		
No TFN Excess Contributions Tax		
Excess Contributions Tax		
Refund Excess Contributions		
Division 293 Tax		
Insurance Policy Premiums Paid		
Management Fees		
Member Expenses		
Benefits Paid/Transfers Out		
Superannuation Surcharge Tax		
Internal Transfer Out		2,026.40
Closing balance at 30/06/2023	0.00	0.00

## **Members Statement**

#### **Trustee's Disclaimer**

This statement has been prepared by the Trustee for the member whose name appears at the top of this statement. Every effort has been made by the Trustee to ensure the accuracy and completeness of this Statement. The Trustee does not accept any liability for any error, omission or misprint. All amounts shown in relation to benefits do not take into account any amounts which may be withheld to satisfy the requirements imposed by the Income Tax Assessment Act 1936.

## **Members Statement**

Gregory Stewart 285 Edward Road Chirnside Park, Victoria, 3116, Australia

Your Details

Date of Birth: Provided

Age: 65

Tax File Number: Provided

Date Joined Fund: 01/01/2016

Service Period Start Date:

Date Left Fund: 09/08/2022

Member Code: STEGRE00007P

Account Start Date: 29/04/2022

Account Phase: Retirement Phase

Account Description: Account Based Pension 5

Nominated Beneficiaries: N/A
Nomination Type: N/A
Vested Benefits: 141.85
Total Death Benefit: 141.85

Your Detailed Account Summary

Your Balance

Total Benefits 141.85

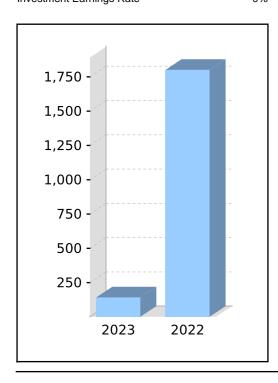
**Preservation Components** 

Preserved (49.26) Unrestricted Non Preserved 191.11

Restricted Non Preserved

Tax Free (0.00%)

Taxable 141.85
Investment Earnings Rate 0%



Tour Detailed Account Summary								
Opening balance at 01/07/2022	This Year 1,800.70	Last Year						
Increases to Member account during the period								
Employer Contributions								
Personal Contributions (Concessional)								
Personal Contributions (Non Concessional)								
Government Co-Contributions								
Other Contributions								
Proceeds of Insurance Policies								
Transfers In								
Net Earnings	141.85	(215.71)						
Internal Transfer In		2,026.40						
Decreases to Member account during the period								
Pensions Paid	1,800.70	10.00						
Contributions Tax								
Income Tax		(0.01)						
No TFN Excess Contributions Tax								
Excess Contributions Tax								
Refund Excess Contributions								
Division 293 Tax								
Insurance Policy Premiums Paid								
Management Fees								
Member Expenses								
Benefits Paid/Transfers Out								
Superannuation Surcharge Tax								
Internal Transfer Out								
Closing balance at 30/06/2023	141.85	1,800.70						

## **Members Statement**

#### **Trustee's Disclaimer**

This statement has been prepared by the Trustee for the member whose name appears at the top of this statement. Every effort has been made by the Trustee to ensure the accuracy and completeness of this Statement. The Trustee does not accept any liability for any error, omission or misprint. All amounts shown in relation to benefits do not take into account any amounts which may be withheld to satisfy the requirements imposed by the Income Tax Assessment Act 1936.

## **Members Statement**

Elizabeth Stewart 285 Edward Road Chirnside Park, Victoria, 3116, Australia

Your Details

Provided

Nomination Type:

Date of Birth: Age:

64

N/A Vested Benefits:

Tax File Number:

Provided

1,945,061.86

N/A

0.00

Date Joined Fund: 14/05/1999 Total Death Benefit:

Disability Benefit:

Nominated Beneficiaries:

Service Period Start Date:

1,945,061.86

Date Left Fund: Member Code:

14/05/1999

**Current Salary:** 0.00 Previous Salary: 0.00

STEELI00001P

Account Start Date:

01/01/2016

Account Phase:

Retirement Phase

Account Description:

Pension

Your Balance

**Total Benefits** 1,945,061.86

**Preservation Components** 

Preserved

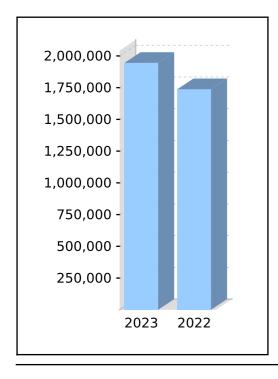
Unrestricted Non Preserved 1,945,061.86

Restricted Non Preserved

Tax Components

Tax Free (39.31%) 764,603.79 Taxable 1,180,458.07

Investment Earnings Rate 12.71%



Increases to Member account during the period Employer Contributions Personal Contributions (Concessional) Personal Contributions (Non Concessional) Government Co-Contributions Other Contributions Proceeds of Insurance Policies Transfers In Net Earnings 242,263.11 (5,628.93) Internal Transfer In  Decreases to Member account during the period			
Opening balance at 01/07/2022 1,737,548.75 1,783,558.60  Increases to Member account during the period Employer Contributions Personal Contributions (Concessional) Personal Contributions (Non Concessional) Government Co-Contributions Other Contributions Proceeds of Insurance Policies Transfers In Net Earnings 242,263.11 (5,628.93) Internal Transfer In  Decreases to Member account during the period Pensions Paid 34,750.00 40,400.00 Contributions Tax Income Tax (19.08) No TFN Excess Contributions Tax Excess Contributions Tax Refund Excess Contributions Division 293 Tax Insurance Policy Premiums Paid Management Fees Member Expenses Benefits Paid/Transfers Out Superannuation Surcharge Tax	Your Detailed Account Summary		
Increases to Member account during the period Employer Contributions Personal Contributions (Concessional) Personal Contributions (Non Concessional) Government Co-Contributions Other Contributions Proceeds of Insurance Policies Transfers In Net Earnings 242,263.11 (5,628.93) Internal Transfer In  Decreases to Member account during the period Pensions Paid 34,750.00 40,400.00 Contributions Tax Income Tax (19.08) No TFN Excess Contributions Tax Excess Contributions Tax Refund Excess Contributions Division 293 Tax Insurance Policy Premiums Paid Management Fees Member Expenses Benefits Paid/Transfers Out Superannuation Surcharge Tax		This Year	Last Year
Employer Contributions Personal Contributions (Concessional) Personal Contributions (Non Concessional) Government Co-Contributions Other Contributions Proceeds of Insurance Policies Transfers In Net Earnings 242,263.11 (5,628.93) Internal Transfer In  Decreases to Member account during the period Pensions Paid 34,750.00 40,400.00 Contributions Tax Income Tax (19.08) No TFN Excess Contributions Tax Excess Contributions Tax Refund Excess Contributions Division 293 Tax Insurance Policy Premiums Paid Management Fees Member Expenses Benefits Paid/Transfers Out Superannuation Surcharge Tax	Opening balance at 01/07/2022	1,737,548.75	1,783,558.60
Personal Contributions (Concessional) Personal Contributions (Non Concessional) Government Co-Contributions Other Contributions Proceeds of Insurance Policies Transfers In Net Earnings 242,263.11 (5,628.93) Internal Transfer In  Decreases to Member account during the period Pensions Paid 34,750.00 40,400.00 Contributions Tax Income Tax (19.08) No TFN Excess Contributions Tax Excess Contributions Tax Refund Excess Contributions Division 293 Tax Insurance Policy Premiums Paid Management Fees Member Expenses Benefits Paid/Transfers Out Superannuation Surcharge Tax	Increases to Member account during the period		
Personal Contributions (Non Concessional)  Government Co-Contributions Other Contributions Proceeds of Insurance Policies Transfers In Net Earnings 242,263.11 (5,628.93) Internal Transfer In  Decreases to Member account during the period Pensions Paid 34,750.00 40,400.00 Contributions Tax Income Tax (19.08) No TFN Excess Contributions Tax Excess Contributions Tax Refund Excess Contributions Division 293 Tax Insurance Policy Premiums Paid Management Fees Member Expenses Benefits Paid/Transfers Out Superannuation Surcharge Tax	Employer Contributions		
Government Co-Contributions Other Contributions Proceeds of Insurance Policies Transfers In Net Earnings 242,263.11 (5,628.93) Internal Transfer In  Decreases to Member account during the period Pensions Paid 34,750.00 40,400.00 Contributions Tax Income Tax (19.08) No TFN Excess Contributions Tax Excess Contributions Tax Refund Excess Contributions Division 293 Tax Insurance Policy Premiums Paid Management Fees Member Expenses Benefits Paid/Transfers Out Superannuation Surcharge Tax	Personal Contributions (Concessional)		
Other Contributions Proceeds of Insurance Policies Transfers In Net Earnings 242,263.11 (5,628.93) Internal Transfer In  Decreases to Member account during the period Pensions Paid 34,750.00 40,400.00 Contributions Tax Income Tax (19.08) No TFN Excess Contributions Tax Excess Contributions Tax Refund Excess Contributions Division 293 Tax Insurance Policy Premiums Paid Management Fees Member Expenses Benefits Paid/Transfers Out Superannuation Surcharge Tax	Personal Contributions (Non Concessional)		
Proceeds of Insurance Policies Transfers In  Net Earnings 242,263.11 (5,628.93) Internal Transfer In  Decreases to Member account during the period Pensions Paid 34,750.00 40,400.00 Contributions Tax Income Tax (19.08) No TFN Excess Contributions Tax Excess Contributions Tax Refund Excess Contributions Division 293 Tax Insurance Policy Premiums Paid Management Fees Member Expenses Benefits Paid/Transfers Out Superannuation Surcharge Tax	Government Co-Contributions		
Transfers In  Net Earnings 242,263.11 (5,628.93)  Internal Transfer In  Decreases to Member account during the period  Pensions Paid 34,750.00 40,400.00  Contributions Tax  Income Tax (19.08)  No TFN Excess Contributions Tax  Excess Contributions Tax  Refund Excess Contributions  Division 293 Tax  Insurance Policy Premiums Paid  Management Fees  Member Expenses  Benefits Paid/Transfers Out  Superannuation Surcharge Tax	Other Contributions		
Net Earnings 242,263.11 (5,628.93) Internal Transfer In  Decreases to Member account during the period Pensions Paid 34,750.00 40,400.00 Contributions Tax Income Tax (19.08) No TFN Excess Contributions Tax Excess Contributions Tax Refund Excess Contributions Division 293 Tax Insurance Policy Premiums Paid Management Fees Member Expenses Benefits Paid/Transfers Out Superannuation Surcharge Tax	Proceeds of Insurance Policies		
Internal Transfer In  Decreases to Member account during the period  Pensions Paid 34,750.00 40,400.00  Contributions Tax Income Tax (19.08)  No TFN Excess Contributions Tax Excess Contributions Tax Refund Excess Contributions  Division 293 Tax Insurance Policy Premiums Paid  Management Fees  Member Expenses  Benefits Paid/Transfers Out  Superannuation Surcharge Tax	Transfers In		
Decreases to Member account during the period  Pensions Paid 34,750.00 40,400.00  Contributions Tax  Income Tax (19.08)  No TFN Excess Contributions Tax  Excess Contributions Tax  Refund Excess Contributions  Division 293 Tax  Insurance Policy Premiums Paid  Management Fees  Member Expenses  Benefits Paid/Transfers Out  Superannuation Surcharge Tax	Net Earnings	242,263.11	(5,628.93)
Pensions Paid 34,750.00 40,400.00 Contributions Tax Income Tax (19.08) No TFN Excess Contributions Tax Excess Contributions Tax Refund Excess Contributions Division 293 Tax Insurance Policy Premiums Paid Management Fees Member Expenses Benefits Paid/Transfers Out Superannuation Surcharge Tax	Internal Transfer In		
Contributions Tax Income Tax (19.08) No TFN Excess Contributions Tax Excess Contributions Tax Refund Excess Contributions Division 293 Tax Insurance Policy Premiums Paid Management Fees Member Expenses Benefits Paid/Transfers Out Superannuation Surcharge Tax	Decreases to Member account during the period		
Income Tax (19.08)  No TFN Excess Contributions Tax  Excess Contributions Tax  Refund Excess Contributions  Division 293 Tax  Insurance Policy Premiums Paid  Management Fees  Member Expenses  Benefits Paid/Transfers Out  Superannuation Surcharge Tax	Pensions Paid	34,750.00	40,400.00
No TFN Excess Contributions Tax  Excess Contributions Tax  Refund Excess Contributions  Division 293 Tax  Insurance Policy Premiums Paid  Management Fees  Member Expenses  Benefits Paid/Transfers Out  Superannuation Surcharge Tax	Contributions Tax		
Excess Contributions Tax Refund Excess Contributions Division 293 Tax Insurance Policy Premiums Paid Management Fees Member Expenses Benefits Paid/Transfers Out Superannuation Surcharge Tax	Income Tax		(19.08)
Refund Excess Contributions  Division 293 Tax  Insurance Policy Premiums Paid  Management Fees  Member Expenses  Benefits Paid/Transfers Out  Superannuation Surcharge Tax	No TFN Excess Contributions Tax		
Division 293 Tax Insurance Policy Premiums Paid Management Fees Member Expenses Benefits Paid/Transfers Out Superannuation Surcharge Tax	Excess Contributions Tax		
Insurance Policy Premiums Paid Management Fees Member Expenses Benefits Paid/Transfers Out Superannuation Surcharge Tax	Refund Excess Contributions		
Management Fees  Member Expenses  Benefits Paid/Transfers Out  Superannuation Surcharge Tax	Division 293 Tax		
Member Expenses Benefits Paid/Transfers Out Superannuation Surcharge Tax	Insurance Policy Premiums Paid		
Benefits Paid/Transfers Out Superannuation Surcharge Tax	Management Fees		
Superannuation Surcharge Tax	Member Expenses		
	Benefits Paid/Transfers Out		
Internal Transfer Out	Superannuation Surcharge Tax		
	Internal Transfer Out		
Closing balance at 30/06/2023 1,945,061.86 1,737,548.75	Closing balance at 30/06/2023	1,945,061.86	1,737,548.75

## **Members Statement**

#### **Trustee's Disclaimer**

This statement has been prepared by the Trustee for the member whose name appears at the top of this statement. Every effort has been made by the Trustee to ensure the accuracy and completeness of this Statement. The Trustee does not accept any liability for any error, omission or misprint. All amounts shown in relation to benefits do not take into account any amounts which may be withheld to satisfy the requirements imposed by the Income Tax Assessment Act 1936.

## **Members Statement**

Elizabeth Stewart 285 Edward Road Chirnside Park, Victoria, 3116, Australia

Your Details

Date of Birth:

Age:
64

Tax File Number:
Provided

Date Joined Fund:
14/05/1999

Service Period Start Date:

Date Left Fund:

Member Code: STEELI00003P

Account Start Date: 01/07/2020

Account Phase: Retirement Phase

Account Description: Account Based Pension 2

Nominated Beneficiaries: N/A
Nomination Type: N/A
Vested Benefits: 26,038.47

Your Balance

Total Benefits 26,038.47

**Preservation Components** 

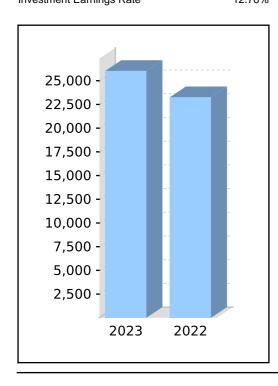
Preserved

Unrestricted Non Preserved 26,038.47

Restricted Non Preserved

Tax Free (0.00%)

Taxable 26,038.47
Investment Earnings Rate 12.76%



Your Detailed Account Summary							
	This Year	Last Year					
Opening balance at 01/07/2022	23,268.36	23,791.65					
Increases to Member account during the period							
Employer Contributions							
Personal Contributions (Concessional)							
Personal Contributions (Non Concessional)							
Government Co-Contributions							
Other Contributions							
Proceeds of Insurance Policies							
Transfers In							
Net Earnings	3,240.11	(43.54)					
Internal Transfer In							
Decreases to Member account during the period							
Pensions Paid	470.00	480.00					
Contributions Tax							
Income Tax		(0.25)					
No TFN Excess Contributions Tax							
Excess Contributions Tax							
Refund Excess Contributions							
Division 293 Tax							
Insurance Policy Premiums Paid							
Management Fees							
Member Expenses							
Benefits Paid/Transfers Out							
Superannuation Surcharge Tax							
Internal Transfer Out							
Closing balance at 30/06/2023	26,038.47	23,268.36					

## **Members Statement**

#### **Trustee's Disclaimer**

This statement has been prepared by the Trustee for the member whose name appears at the top of this statement. Every effort has been made by the Trustee to ensure the accuracy and completeness of this Statement. The Trustee does not accept any liability for any error, omission or misprint. All amounts shown in relation to benefits do not take into account any amounts which may be withheld to satisfy the requirements imposed by the Income Tax Assessment Act 1936.

## **Members Statement**

Elizabeth Stewart 285 Edward Road Chirnside Park, Victoria, 3116, Australia

Your Details

Date of Birth:

Age:
64

Tax File Number:
Provided

Date Joined Fund:
14/05/1999

Service Period Start Date:

Date Left Fund:

Member Code:STEELI00005PAccount Start Date:28/05/2021Account Phase:Retirement PhaseAccount Description:Account Based Pension 3

Nominated Beneficiaries: N/A
Nomination Type: N/A
Vested Benefits: 23,653.40

23,653.40

Total Death Benefit:

Your Balance

Total Benefits 23,653.40

**Preservation Components** 

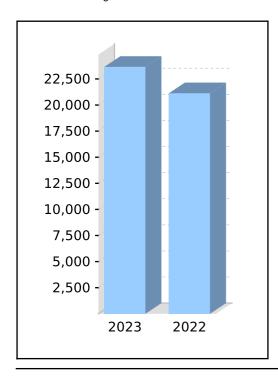
Preserved

Unrestricted Non Preserved 23,653.40

Restricted Non Preserved

Tax Free (0.00%)

Taxable 23,653.40
Investment Earnings Rate 12.77%



Your Detailed Account Summary						
	This Year	Last Year				
Opening balance at 01/07/2022	21,128.85	21,637.03				
Increases to Member account during the period						
Employer Contributions						
Personal Contributions (Concessional)						
Personal Contributions (Non Concessional)						
Government Co-Contributions						
Other Contributions						
Proceeds of Insurance Policies						
Transfers In						
Net Earnings	2,944.55	(78.41)				
Internal Transfer In						
Decreases to Member account during the period						
Pensions Paid	420.00	430.00				
Contributions Tax						
Income Tax		(0.23)				
No TFN Excess Contributions Tax						
Excess Contributions Tax						
Refund Excess Contributions						
Division 293 Tax						
Insurance Policy Premiums Paid						
Management Fees						
Member Expenses						
Benefits Paid/Transfers Out						
Superannuation Surcharge Tax						
Internal Transfer Out						
Closing balance at 30/06/2023	23,653.40	21,128.85				

## **Members Statement**

#### **Trustee's Disclaimer**

This statement has been prepared by the Trustee for the member whose name appears at the top of this statement. Every effort has been made by the Trustee to ensure the accuracy and completeness of this Statement. The Trustee does not accept any liability for any error, omission or misprint. All amounts shown in relation to benefits do not take into account any amounts which may be withheld to satisfy the requirements imposed by the Income Tax Assessment Act 1936.

## **Members Statement**

Elizabeth Stewart 285 Edward Road

Chirnside Park, Victoria, 3116, Australia

Your Details

Date of Birth: Provided
Age: 64
Tax File Number: Provided
Date Joined Fund: 14/05/1999

Service Period Start Date:

Date Left Fund:

Member Code: STEELI00006A
Account Start Date: 19/04/2022

Account Phase: Accumulation Phase

Account Description: Accumulation

Nominated Beneficiaries:

N/A

Nomination Type: N/A

Your Detailed Account Summary

Vested Benefits:

Total Death Benefit:

#### Your Balance

#### **Total Benefits**

**Preservation Components** 

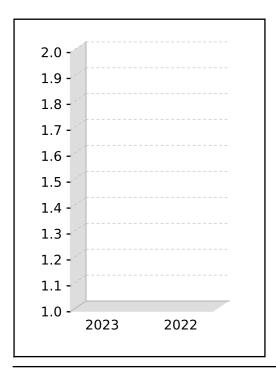
Preserved

Unrestricted Non Preserved Restricted Non Preserved

Tax Components

Tax Free Taxable

Investment Earnings Rate 0%



·	This Year	Last Year
Opening balance at 01/07/2022		
Increases to Member account during the period		
Employer Contributions		
Personal Contributions (Concessional)		27,500.00
Personal Contributions (Non Concessional)		
Government Co-Contributions		
Other Contributions		
Proceeds of Insurance Policies		
Transfers In		
Net Earnings		
Internal Transfer In		
Decreases to Member account during the period		
Pensions Paid		
Contributions Tax		4,125.00
Income Tax		
No TFN Excess Contributions Tax		
Excess Contributions Tax		
Refund Excess Contributions		
Division 293 Tax		
Insurance Policy Premiums Paid		
Management Fees		
Member Expenses		
Benefits Paid/Transfers Out		
Superannuation Surcharge Tax		
Internal Transfer Out		23,375.00
Closing balance at 30/06/2023	0.00	0.00

## **Members Statement**

#### **Trustee's Disclaimer**

This statement has been prepared by the Trustee for the member whose name appears at the top of this statement. Every effort has been made by the Trustee to ensure the accuracy and completeness of this Statement. The Trustee does not accept any liability for any error, omission or misprint. All amounts shown in relation to benefits do not take into account any amounts which may be withheld to satisfy the requirements imposed by the Income Tax Assessment Act 1936.

## **Members Statement**

Elizabeth Stewart 285 Edward Road Chirnside Park, Victoria, 3116, Australia

Your Details

Date of Birth: Provided Age: 64 Tax File Number: Provided Date Joined Fund: 14/05/1999

Service Period Start Date:

Date Left Fund: 10/11/2022 Member Code: STEELI00007P Account Start Date: 19/04/2022 Retirement Phase Account Phase: Account Description: Account Based Pension 4

N/A Nominated Beneficiaries: Nomination Type: N/A Vested Benefits: 1,478.47 Total Death Benefit:

Your Detailed Account Summary

1,478.47

Your Balance

**Total Benefits** 1,478.47

**Preservation Components** 

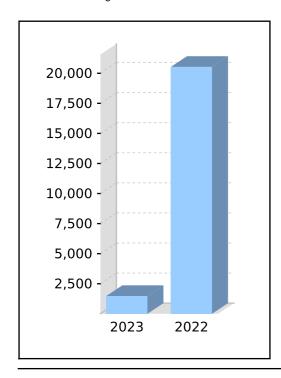
Preserved (541.86)Unrestricted Non Preserved 2,020.33

Restricted Non Preserved

Tax Components Tax Free (0.00%)

Taxable 1,478.47

Investment Earnings Rate 0%



Your Detailed Account Summary									
Opening balance at 01/07/2022	This Year 20,531.94	Last Year							
Increases to Member account during the period									
Employer Contributions									
Personal Contributions (Concessional)									
Personal Contributions (Non Concessional)									
Government Co-Contributions									
Other Contributions									
Proceeds of Insurance Policies									
Transfers In									
Net Earnings	1,478.47	(2,753.29)							
Internal Transfer In		23,375.00							
Decreases to Member account during the period									
Pensions Paid	20,531.94	90.00							
Contributions Tax									
Income Tax		(0.23)							
No TFN Excess Contributions Tax									
Excess Contributions Tax									
Refund Excess Contributions									
Division 293 Tax									
Insurance Policy Premiums Paid									
Management Fees									
Member Expenses									
Benefits Paid/Transfers Out									
Superannuation Surcharge Tax									
Internal Transfer Out									
Closing balance at 30/06/2023	1,478.47	20,531.94							

## **Members Statement**

#### **Trustee's Disclaimer**

This statement has been prepared by the Trustee for the member whose name appears at the top of this statement. Every effort has been made by the Trustee to ensure the accuracy and completeness of this Statement. The Trustee does not accept any liability for any error, omission or misprint. All amounts shown in relation to benefits do not take into account any amounts which may be withheld to satisfy the requirements imposed by the Income Tax Assessment Act 1936.

# **Investment Summary Report**

As at 30 June 2023

Investmer	nt	Units	Market Price	Market Value	Average Cost	Accounting Cost	Unrealised Gain/(Loss)	Gain/ (Loss)%	Portfolio Weight%
Cash/Ban	k Accounts								
	Cash at Bank		261,124.740000	261,124.74	261,124.74	261,124.74			6.74 %
				261,124.74		261,124.74			6.74 %
Shares in	Listed Company (Australian	1)							
ANZ.AX	ANZ Group Holdings Limited	12,584.00	23.710000	298,366.64	27.17	341,953.25	(43,586.61)	(12.75) %	7.70 %
BXB.AX	Brambles Limited	5,438.00	14.410000	78,361.58	11.10	60,336.11	18,025.47	29.88 %	2.02 %
CWY.AX	Cleanaway Waste Management Limited	61,655.00	2.590000	159,686.45	2.07	127,773.25	31,913.20	24.98 %	4.12 %
COL.AX	Coles Group Limited.	5,233.00	18.420000	96,391.86	12.70	66,438.19	29,953.67	45.09 %	2.49 %
CBA.AX	Commonwealth Bank Of Australia.	6,678.00	100.270000	669,603.06	71.52	477,608.08	191,994.98	40.20 %	17.28 %
CSL.AX	CSL Limited	383.00	277.380000	106,236.54	263.42	100,891.65	5,344.89	5.30 %	2.74 %
MQG.AX	Macquarie Group Limited	2,570.00	177.620000	456,483.40	92.04	236,536.38	219,947.02	92.99 %	11.78 %
NAB.AX	National Australia Bank Limited	14,716.00	26.370000	388,060.92	27.54	405,330.76	(17,269.84)	(4.26) %	10.01 %
QUB.AX	Qube Holdings Limited	46,609.00	2.850000	132,835.65	2.25	104,685.52	28,150.13	26.89 %	3.43 %
SUN.AX	Suncorp Group Limited	10,816.00	13.490000	145,907.84	13.31	143,921.77	1,986.07	1.38 %	3.77 %
TLS.AX	Telstra Group Limited	34,415.00	4.300000	147,984.50	4.56	157,070.13	(9,085.63)	(5.78) %	3.82 %
WES.AX	Wesfarmers Limited	4,116.00	49.340000	203,083.44	27.73	114,124.09	88,959.35	77.95 %	5.24 %
WBC.AX	Westpac Banking Corporation	12,041.00	21.340000	256,954.94	29.26	352,344.95	(95,390.01)	(27.07) %	6.63 %
WDS.AX	Woodside Energy Group Ltd	4,281.00	34.440000	147,437.64	29.85	127,770.26	19,667.38	15.39 %	3.80 %
WOW.AX	Woolworths Group Limited	4,023.00	39.730000	159,833.79	29.29	117,835.00	41,998.79	35.64 %	4.12 %
WOR.AX	Worley Limited	10,561.00	15.790000	166,758.19	11.47	121,163.44	45,594.75	37.63 %	4.30 %
				3,613,986.44		3,055,782.83	558,203.61	18.27 %	93.26 %
				3,875,111.18		3,316,907.57	558,203.61	16.83 %	100.00 %

# Minutes of a meeting of the Director(s) held on 02 August 2023 at

PRESENT:	
MINUTES:	The Chair reported that the minutes of the previous meeting had been signed as a true record.
FINANCIAL STATEMENTS OF SUPERANNUATION FUND:	It was resolved that the financial statements would be prepared as special purpose financial statements as, in the opinion of the directors of the Trustee Company, the Superannuation Fund is not a reporting entity and therefore is not required to comply with all Australian Accounting Standards.
	The Chair tabled the financial statements and notes to the financial statements of the Superannuation Fund in respect of the year ended 30 June 2023 and it was resolved that such statements be and are hereby adopted as tabled.
TRUSTEE'S DECLARATION:	It was resolved that the trustee's declaration of the Superannuation Fund be signed.
ANNUAL RETURN:	Being satisfied that the Fund had complied with the requirements of the Superannuation Industry (Supervision) Act 1993 (SISA) and Regulations during the year ended 30 June 2023, it was resolved that the annual return be approved, signed and lodged with the Australian Taxation Office.
TRUST DEED:	The Chair tabled advice received from the Fund's legal adviser confirming that the fund's trust deed is consistent with all relevant superannuation and trust law.
INVESTMENT STRATEGY:	The allocation of the Fund's assets and the Fund's investment performance over the financial year were reviewed and found to be within the acceptable ranges outlined in the investment strategy. After considering the risk, rate of return, diversification and liquidity of the investments and the ability of the Fund to discharge its existing liabilities, it was resolved that the investment strategy continues to reflect the purposes and circumstances of the Fund and its members. Accordingly, no changes in the investment strategy were required.
INSURANCE COVER:	The trustee(s) reviewed the current life and total and permanent disability insurance coverage on offer to the members and resolved that the current insurance arrangements were appropriate for the Fund.
ALLOCATION OF INCOME:	It was resolved that the income of the Fund would be allocated to the members based on their average daily balance (an alternative allocation basis may be percentage of opening balance).
INVESTMENT ACQUISITIONS:	It was resolved to ratify the investment acquisitions throughout the financial year ended 30 June 2023.
INVESTMENT DISPOSALS:	It was resolved to ratify the investment disposals throughout the financial year ended 30 June 2023.
AUDITORS:	It was resolved that
	Anthony Boys
	of
	PO Box 3376, Rundle Mall, South Australia 5000
	act as auditors of the Fund for the next financial year.
TAX AGENTS:	It was resolved that

# Minutes of a meeting of the Director(s) held on 02 August 2023 at

	act as tax agents of the Fund for the next infancial year.
TRUSTEE STATUS:	Each of the trustee(s) confirmed that they are qualified to act as trustee(s) of the Fund and that they are not disqualified persons as defined by s 120 of the SISA.
CONTRIBUTIONS RECEIVED:	It was resolved that the contributions during the year be allocated to members on the basis of the schedule provided by the principal Fund employer.
ACCEPTANCE OF ROLLOVERS:	The trustee has ensured that any rollover made to the Fund, meets the requirements of the Fund's deed and does not breach the superannuation laws in relation to:
	<ol> <li>making rollover between Funds; and,</li> <li>breaching the Fund or the member investment strategy.</li> </ol>
	The trustee has reviewed the rollover and received advice that the rollover is in accordance with the Trust Deed and the rules of the Fund and the superannuation laws. As such the trustee has resolved to accept the rollover on behalf of the member.
PAYMENT OF BENEFITS:	The trustee has ensured that any payment of benefits made from the Fund, meets the requirements of the Fund's deed and does not breach the superannuation laws in relation to:
	<ol> <li>making payments to members; and,</li> <li>breaching the Fund or the member investment strategy.</li> </ol>
	The trustee has reviewed the payment of the benefit and received advice that the transfer is in accordance with the Deed and the superannuation laws. As such the trustee has resolved to allow the payment of the benefits on behalf of the member.
CLOSURE:	All resolutions for this meeting were made in accordance with the SISA and Regulations.
	There being no further business the meeting then closed.
	Signed as a true record –
	Chairperson

# **Statement of Taxable Income**

For the year ended 30 June 2023

	2023
	\$
Benefits accrued as a result of operations	330,244.32
Less	
Increase in MV of investments	249,336.74
Exempt current pension income	218,989.00
Realised Accounting Capital Gains	27,174.44
	495,500.18
Add	
SMSF non deductible expenses	2,903.00
Pension Payments	104,000.00
Franking Credits	58,354.05
	165,257.05
SMSF Annual Return Rounding	(1.19)
Taxable Income or Loss	0.00
Income Tax on Taxable Income or Loss	0.00
Less	
Franking Credits	58,354.05
CURRENT TAX OR REFUND	(58,354.05)
Supervisory Levy	259.00
AMOUNT DUE OR REFUNDABLE	(58,095.05)

## **Trustees Declaration**

Yarradale Excavations Pty Ltd ACN: 085440115

The directors of the trustee company have determined that the Fund is not a reporting entity and that these special purpose financial statements should be prepared in accordance with the accounting policies described in Note 1 to the financial statements.

The directors of the trustee company declare that:

- (i) the financial statements and notes to the financial statements for the year ended 30 June 2023 present fairly, in all material respects, the financial position of the Superannuation Fund at 30 June 2023 and the results of its operations for the year ended on that date in accordance with the accounting policies described in Note 1 to the financial statements;
- (ii) the financial statements and notes to the financial statements have been prepared in accordance with the requirements of the trust deed; and
- (iii) the operation of the superannuation fund has been carried out in accordance with its trust deed and in compliance with the requirements of the Superannuation Industry (Supervision) Act 1993 and associated Regulations during the year ended 30 June 2023.

Signed in accordance with a resolution of the directors of the trustee company by:

02 August 2023

**Compilation Report** 

We have compiled the accompanying special purpose financial statements of the Yarradale Superannuation Fund which comprise

the statement of financial position as at 30 June 2023, the operating statement for the year then ended, a summary of significant

accounting policies and other explanatory notes. The specific purpose for which the special purpose financial statements have been

prepared is set out in Note 1 to the financial statements.

The Responsibility of the Trustee(s)

The Trustee(s) of Yarradale Superannuation Fund are solely responsible for the information contained in the special purpose

financial statements, the reliability, accuracy and completeness of the information and for the determination that the financial

reporting framework used is appropriate to meet their needs and for the purpose that the financial statements were prepared.

**Our Responsibility** 

On the basis of information provided by the Trustee(s), we have compiled the accompanying special purpose financial statements in

accordance with the financial reporting framework as described in Note 1 to the financial statements and APES 315: Compilation of

Financial Information.

We have applied our expertise in accounting and financial reporting to compile these financial statements in accordance with the

financial reporting framework described in Note 1 to the financial statements. We have complied with the relevant ethical

requirements of APES 110: Code of Ethics for Professional Accountants.

**Assurance Disclaimer** 

Since a compilation engagement is not an assurance engagement, we are not required to verify the reliability, accuracy or

completeness of the information provided to us by management to compile these financial statements. Accordingly, we do not

express an audit opinion or a review conclusion on these financial statements.

The special purpose financial statements were compiled exclusively for the benefit of the directors of the trustee company who are

responsible for the reliability, accuracy and completeness of the information used to compile them. We do not accept responsibility

for the contents of the special purpose financial statements.

of

Signed:

Dated: 02/08/2023