# THE KR & JS GUTHRIE SUPERANNUATION FUND Create Entries Report

For the period 01 July 2022 to 30 June 2023

ate Entries Financial Year Summary 01 July 2022 - 30 June 2023	Amoun
Income	178,832.9
Less Expense	150,139.6
Total Profit	28,693.3
Tax Summary	Amour
Fund Tax Rate	15.00 %
Total Profit	28,693.3
Less Permanent Differences	116,770.4
Less Timing Differences	0.0
Less Exempt Pension Income	110,640.0
Less Other Non Taxable Income	(146,326.79
Less LIC Deductions	0.0
Add SMSF Non Deductible Expenses	3,483.0
Add Other Non Deductible Expenses	0.0
Add Total Franking/Foreign/TFN/FRW Credits	27,093.4
Less Realised Accounting Capital Gains	(25,062.25
Less Accounting Trust Distributions	5,152.2
Add Taxable Trust Distributions	2,940.0
Less Tax Losses Deducted	0.0
Add SMSF Annual Return Rounding	(2.07
Taxable Income	1,034.0
Income Tax on Taxable Income or Loss	155.1
Profit/(Loss) Available for Allocation	Amour
Total Available Profit	173,791.1
Franking Credits	27,093.4
TFN Credits	0.0
Foreign Credits	0.0
FRW Credits	0.0
Total	200,884.5
Income Tax Expense Available for Allocation	Amou
Income Tax on Taxable Income or Loss	155.1
Member Specific Income Tax	(184.35
Total Income Tax Expense Allocation	(29.25

## Final Segment 1 from 01 July 2022 to 30 June 2023

Name Unsegregated Pool		
Total Profit		Amoun
Income		178,832.92
Less Expense		150,139.60
Total Profit		28,693.32
Create Entries Summary		Amoun
Fund Tax Rate		15.00 %
Total Profit		28,693.3
Less Permanent Differences		116,770.44
Less Timing Differences		0.0
Less Exempt Pension Income		110,642.6
Less Other Non Taxable Income		(146,326.79
Add SMSF Non Deductible Expenses		3,483.8
Add Other Non Deductible Expenses		0.0
Add Total Franking/Foreign/TFN/FRW Credit	ts	27,093.4
Less Realised Accounting Capital Gains		(25,062.25
Less Accounting Trust Distributions		5,152.2
Add Taxable Trust Distributions		2,940.0
Less Tax Losses Deducted		0.0
Add Taxable Income Adjustment		(0.27
Taxable Income		1,034.0
Income Tax on Taxable Income or Loss		155.1
Member Weighted Balance Summary	Weighting%	Amour
Kim Robert Guthrie(GUTKIM00001P)	65.46	1,056,057.0
Kim Robert Guthrie(GUTKIM00002P)	0.07	1,078.2
Kim Robert Guthrie(GUTKIM00003A)	0.00	0.0
Janine Susan Guthrie(GUTJAN00001P)	33.92	547,109.7
Janine Susan Guthrie(GUTJAN00002P)	0.49	7,865.4
Janine Susan Guthrie(GUTJAN00003A)	0.06	1,041.2
Profit/(Loss) Available for Allocation		
Total Available Profit		173,791.1
Franking Credits		27,093.4
TFN Credits		0.0
FRW Credits		0.0
Total		200,884.5
Allocation to Members	Weighting%	Amour
Kim Robert Guthrie(GUTKIM00001P)	65.46	131,499.0
Kim Robert Guthrie(GUTKIM00002P)	0.07	140.6
	0.00	0.0
Kim Robert Guthrie(GUTKIM00003A)		
Kim Robert Guthrie(GUTKIM00003A) Janine Susan Guthrie(GUTJAN00001P)	33.92	68,140.0
	33.92 0.49	68,140.0 984.3

Accumu	lation Weighted Balance Summary	Weighting%	Amount
	Kim Robert Guthrie(GUTKIM00001P)	0.00	1,056,057.02
	Kim Robert Guthrie(GUTKIM00002P)	0.00	1,078.25
	Kim Robert Guthrie(GUTKIM00003A)	0.00	0.00
	Janine Susan Guthrie(GUTJAN00001P)	0.00	547,109.70
	Janine Susan Guthrie(GUTJAN00002P)	0.00	7,865.48
	Janine Susan Guthrie(GUTJAN00003A)	100.00	1,041.22
Income <sup>-</sup>	Tax Expense Available for Allocation		Amount
	Income Tax on Taxable Income or Loss		155.10
	Member Specific Income Tax		(184.35)
	Total Income Tax Expense Allocation		(29.25)
Allo	cation to Members	Weighting%	Amount
	Kim Robert Guthrie(GUTKIM00001P)	0.00	0.00
	Kim Robert Guthrie(GUTKIM00002P)	0.00	0.00
	Kim Robert Guthrie(GUTKIM00003A)	0.00	0.00

Janine Susan Guthrie(GUTJAN00001P)	0.00	0.00
Janine Susan Guthrie(GUTJAN00002P)	0.00	0.00
Janine Susan Guthrie(GUTJAN00003A)	100.00	(29.25)

## Calculation of daily member weighted balances

## Kim Robert Guthrie (GUTKIM00001P)

01/07/2022	50010	Opening Balance	1,103,280.29	1,103,280.29
15/09/2022	54160	Pensions Paid	(5,000.00)	(3,958.90)
21/09/2022	54160	Pensions Paid	1,682.95	1,304.86
03/10/2022	54160	Pensions Paid	(3,365.89)	(2,499.06)
13/10/2022	54160	Pensions Paid	8.50	6.08
25/10/2022	54160	Pensions Paid	(10,000.00)	(6,821.92)
05/12/2022	54160	Pensions Paid	(20,000.00)	(11,397.26)
08/12/2022	54160	Pensions Paid	(20,000.00)	(11,232.88)
14/12/2022	54160	Pensions Paid	5.91	3.22
15/12/2022	54160	Pensions Paid	(20,000.00)	(10,849.32)
21/02/2023	54160	Pensions Paid	(1,500.00)	(534.25)
22/03/2023	54160	Pensions Paid	(4,000.00)	(1,106.85)
26/06/2023	54160	Pensions Paid	(10,000.00)	(136.99)
		Total Amount (Weighted)		1,056,057.02

### Kim Robert Guthrie (GUTKIM00002P)

Member Balance	2			
01/07/2022	50010	Opening Balance	1,078.25	1,078.25
		Total Amount (Weighted)		1,078.25

### Calculation of daily member weighted balances

### Kim Robert Guthrie (GUTKIM00003A)

Member Balance

01/07/2022	50010	Opening Balance	0.00	0.00
		Total Amount (Weighted)		0.00

### Janine Susan Guthrie (GUTJAN00001P)

Member Balance
----------------

01/07/2022	50010	Opening Balance	571,176.37	571,176.37
15/09/2022	54160	Pensions Paid	(5,000.00)	(3,958.90)
21/09/2022	54160	Pensions Paid	1,682.94	1,304.85
25/10/2022	54160	Pensions Paid	(10,000.00)	(6,821.92)
05/12/2022	54160	Pensions Paid	(20,000.00)	(11,397.26)
30/03/2023	54160	Pensions Paid	(5,200.00)	(1,324.93)
31/03/2023	54160	Pensions Paid	(2,700.00)	(680.55)
19/05/2023	54160	Pensions Paid	(500.00)	(58.90)
25/05/2023	54160	Pensions Paid	(1,600.00)	(162.19)
29/05/2023	54160	Pensions Paid	(1,000.00)	(90.41)
30/05/2023	54160	Pensions Paid	(10,000.00)	(876.71)
30/06/2023	54160	Pensions Paid	90.90	0.25
		Total Amount (Weighted)		547,109.70

### Janine Susan Guthrie (GUTJAN00002P)

Member Balance				
01/07/2022	50010	Opening Balance	7,865.48	7,865.48
		Total Amount (Weighted)		7,865.48

### Janine Susan Guthrie (GUTJAN00003A)

Member Balance

01/07/2022	50010	Opening Balance	434.24	434.24
15/07/2022	52420	Contributions	196.71	189.16
15/07/2022	53800	Contributions Tax	(29.51)	(28.38)
24/10/2022	52420	Contributions	325.25	222.77
24/10/2022	53800	Contributions Tax	(48.79)	(33.42)
23/01/2023	52420	Contributions	551.18	240.10
23/01/2023	53800	Contributions Tax	(82.68)	(36.02)
27/01/2023	52420	Contributions	67.90	28.83
26/04/2023	52420	Contributions	155.79	28.17
26/04/2023	53800	Contributions Tax	(23.37)	(4.23)
		Total Amount (Weighted)		1,041.22

### **Calculation of Net Capital Gains**

Capital gains from Unsegregated Pool	236.04
Capital gains from Unsegregated Pool - Collectables	0.00
Capital Gain Adjustment from prior segments	0.00
Realised Notional gains	0.00
Carried forward losses from prior years	0.00
Current year capital losses from Unsegregated Pool	25,062.25
Current year capital losses from Unsegregated Pool - Collectables	0.00
Losses Applied	236.04
Total CGT Discount Applied	0.00
Capital Gain /(Losses carried forward)	0.00
CGT allocated in prior segments	0.00
Allocations of Net Capital Gains to Pools	
Capital Gain Proportion - Unsegregated Pool (0/0)=100.00%	0.00
Foreign Tax Offset Calculations	
Segment 01 July 2022 to 30 June 2023	
Claimable FTO - Unsegregated Pool	0.00
Claimable FTO	0.00
Total Claimable Foreign Credits for the Year	0.00
Foreign Tax Offset (Label C1)	0.00
Applied/Claimed FTO	0.00
Allocations of Foreign Tax Offset to Members	
Kim Robert Guthrie(GUTKIM00001P) - 0.00 %	0.00
Kim Robert Guthrie(GUTKIM00002P) - 0.00 %	0.00
Kim Robert Guthrie(GUTKIM00003A) - 0.00 %	0.00
Janine Susan Guthrie(GUTJAN00001P) - 0.00 %	0.00
Janine Susan Guthrie(GUTJAN00002P) - 0.00 %	0.00
Janine Susan Guthrie(GUTJAN00003A) - 100.00 %	0.00
Total Foreign Tax Offset Allocated to Members	0.00

# THE KR & JS GUTHRIE SUPERANNUATION FUND **Trial Balance**

ast Year	Code	Account Name	Units	Debits	Credits
	23800	Distributions Received		\$	\$
(2 595 85)	23800/SWTZ.AX	Switzer Dividend Growth Fund			5,152.25
(2,000.00)	23900	Dividends Received			0,102.20
(20 335 02)	23900/BHP.AX	BHP Group Limited			7,830.95
	23900/BXB.AX	Brambles Limited			1,808.84
	23900/CBA.AX	Commonwealth Bank Of Australia.			3,053.40
	23900/COL.AX	Coles Group			1,626.90
	23900/CPU.AX	Computer Share Ltd			1,659.60
	23900/FMG.AX	Fortescue Metals Group Ltd			5,468.74
	23900/IPL.AX	Incitec Pivot			7,347.78
. , ,	23900/MPL.AX	Macquarie Bank Cap Note 3			1,273.51
. ,	23900/MBLPD.AX	Macquarie Bank Limited			1,418.91
					1,260.72
	23900/MGR.AX	Mirvac Group			982.94
	23900/MND.AX 23900/MQG.AX	Monadelphous Group Macquarie Group Limited			4,835.50
	23900/NAB.AX	National Australia Bank			7,601.22
	23900/NABPE.AX	National Australia Bank Limited			5,099.60
	23900/NABPH.AX	National Australia Bank Limited			448.83
, , , , , , , , , , , , , , , , , , ,	23900/NCM.AX	Newcrest Mining Limited			1,177.48
, , , , , , , , , , , , , , , , , , ,	23900/S32.AX	South32 Limited			1,058.39
	23900/SHL.AX	Sonic Healthcare Limited			2,449.02
	23900/TCL.AX	Transurban Group			2,317.22
(4,192.00)	23900/TLS.AX	Telstra Corporation			4,454.00
	23900/WDS.AX	Woodside Energy Group Ltd			9,113.49
(3,736.60)	23900/WES.AX	Wesfarmers Limited			4,276.88
(3,558.96)	23900/WPL.AX	Woodside Petroleum Ltd			
	24200	Contributions			
(452.58)	24200/GUTJAN00003A	(Contributions) Guthrie, Janine Susan - Accumulation			1,296.83
26,805.82	24700	Changes in Market Values of Investments			91,708.19
	25000	Interest Received			
(0.04)	25000/NAB301429443	NAB Cash Account 301429443			
(1,096.02)	25000/NABNT142127600 4	NAB High Interest NT1421276-004			4,111.73
3,190.00		Accountancy Fees		3,300.00	

# THE KR & JS GUTHRIE SUPERANNUATION FUND **Trial Balance**

Credits	Debits	Units	Account Name	Code	ast Year
\$	\$				
	259.00		ATO Supervisory Levy	30400	259.00
	185.91		Bank Charges	31500	185.89
			Pensions Paid	41600	
	54,226.16		(Pensions Paid) Guthrie, Janine Susan - Pension (Pension)	41600/GUTJAN00001P	40,000.00
	92,168.53		(Pensions Paid) Guthrie, Kim Robert - Pension (Pension)	41600/GUTKIM00001P	109,734.49
26,938.30			Income Tax Expense	48500	(25,108.39)
	55,631.62		Profit/Loss Allocation Account	49000	(80,527.24)
			Opening Balance	50010	
571,176.37			(Opening Balance) Guthrie, Janine Susan - Pension (Pension)	50010/GUTJAN00001P	(587,568.75)
7,865.48			(Opening Balance) Guthrie, Janine Susan - Pension (Pension)	50010/GUTJAN00002P	(7,562.82)
434.24			(Opening Balance) Guthrie, Janine Susan - Accumulation	50010/GUTJAN00003A	
1,103,280.29			(Opening Balance) Guthrie, Kim Robert - Pension (Pension)	50010/GUTKIM00001P	(1,168,193.32)
1,078.25			(Opening Balance) Guthrie, Kim Robert - Pension (Pension)	50010/GUTKIM00002P	(1,036.98)
			Contributions	52420	
1,296.83			(Contributions) Guthrie, Janine Susan - Accumulation	52420/GUTJAN00003A	(452.58)
			Share of Profit/(Loss)	53100	
68,140.05			(Share of Profit/(Loss)) Guthrie, Janine Susan - Pension (Pension)	53100/GUTJAN00001P	(23,607.62)
984.33			(Share of Profit/(Loss)) Guthrie, Janine Susan - Pension (Pension)	53100/GUTJAN00002P	(302.66)
120.53			(Share of Profit/(Loss)) Guthrie, Janine Susan - Accumulation	53100/GUTJAN00003A	(13.76)
131,499.05			(Share of Profit/(Loss)) Guthrie, Kim Robert - Pension (Pension)	53100/GUTKIM00001P	(44,821.46)
140.62			(Share of Profit/(Loss)) Guthrie, Kim Robert - Pension (Pension)	53100/GUTKIM00002P	(41.27)
			Income Tax	53330	
29.25			(Income Tax) Guthrie, Janine Susan - Accumulation	53330/GUTJAN00003A	(35.78)
			Contributions Tax	53800	
	184.35		(Contributions Tax) Guthrie, Janine Susan - Accumulation	53800/GUTJAN00003A	67.88
			Pensions Paid	54160	
	54,226.16		(Pensions Paid) Guthrie, Janine Susan - Pension (Pension)	54160/GUTJAN00001P	40,000.00
	92,168.53		(Pensions Paid) Guthrie, Kim Robert - Pension (Pension)	54160/GUTKIM00001P	109,734.49
			Bank Accounts	60400	
	2,682.26		Cash at Bank	60400/NAB821571732	1,711.19
	105,504.82		NAB High Interest NT1421276-004	60400/NABNT142127600 4	176,040.98
			Dividend Reinvestment - Residual	62503	

# THE KR & JS GUTHRIE SUPERANNUATION FUND **Trial Balance**

_ast Year	Code	Account Name	Units	Debits	Credits
0.79	62503/00001	AMP		\$ 0.79	\$
6.06	62503/00002	Brambles		0.05	
12.16	62503/00003	Computershare		19.68	
17.36	62503/00004	Fortescue Metals		1.71	
145.05	62503/00005	Macquarie Group Limited		178.30	
20.57	62503/00006	National Australia Bank		2.03	
20.15	62503/00007	Newcrest Mining		6.85	
13.94	62503/00008	Sonic Healthcare Ltd		13.94	
34.78	62503/00009	Wesfarmers Ltd		7.64	
3.29	62503/00010	Transurban		4.12	
2.23	62503/00011	Incitec Pivot Ltd		2.23	
9.35	62503/00012	Woodside Ltd			0.00
	77600	Shares in Listed Companies (Australian)			
1,433.64	77600/ACR.AX	Acrux Limited	0.0000		0.00
82,500.00	77600/BHP.AX	BHP Group Limited	2,000.0000	89,980.00	
55,070.82	2 77600/BXB.AX	Brambles Limited	5,288.0000	76,200.08	
65,706.26	6 77600/CBA.AX	Commonwealth Bank Of Australia.	727.0000	72,896.29	
43,901.65	5 77600/COL.AX	Coles Group	2,465.0000	45,405.30	
67,735.36	6 77600/CPU.AX	Computer Share Ltd	2,816.0000	65,838.08	
47,664.07	77600/FMG.AX	Fortescue Metals Group Ltd	3,002.0000	66,584.36	
90,078.34	77600/IPL.AX	Incitec Pivot	27,214.0000	74,566.36	
14,236.00	77600/KFM.AX	Kingfisher Mining Ltd	56,944.0000	16,798.48	
20,431.04	77600/MBLPC.AX	Macquarie Bank Cap Note 3	196.0000	20,679.96	
29,145.00	77600/MBLPD.AX	Macquarie Bank Limited	300.0000	29,940.00	
24,174.00	77600/MGR.AX	Mirvac Group	12,240.0000	27,662.40	
19,959.70	77600/MND.AX	Monadelphous Group	2,006.0000	23,510.32	
121,243.87	77600/MQG.AX	Macquarie Group Limited	764.0000	135,701.68	
136,237.86	5 77600/NAB.AX	National Australia Bank	5,217.0000	137,572.29	
100,500.00	77600/NABPE.AX	National Australia Bank Limited	1,000.0000	100,480.00	
10,050.00	77600/NABPH.AX	National Australia Bank Limited	100.0000	10,234.00	
29,914.48	3 77600/NCM.AX	Newcrest Mining Limited	1,489.0000	39,339.38	
12,844.40	77600/S32.AX	South32 Limited	3,260.0000	12,257.60	
79,257.01	77600/SHL.AX	Sonic Healthcare Limited	2,401.0000	85,403.57	

# THE KR & JS GUTHRIE SUPERANNUATION FUND Trial Balance

As at 30 June 2023

Credits	Debits	Units	Account Name	Code	Last Year
\$	\$				
	5,354.94	17,274.0000	Saltlake Potash	77600/SO4.AX	5,354.94
	67,245.75	4,719.0000	Transurban Group	77600/TCL.AX	65,357.10
	112,660.00	26,200.0000	Telstra Corporation	77600/TLS.AX	100,870.00
	3,500.00	350,000.0000	Volt Resources Ltd	77600/VRC.AX	5,950.00
	85,342.32	2,478.0000	Woodside Energy Group Ltd	77600/WDS.AX	75,142.40
	115,603.62	2,343.0000	Wesfarmers Limited	77600/WES.AX	94,381.32
			Units in Listed Unit Trusts (Australian)	78200	
	83,346.75	32,685.0000	Switzer Dividend Growth Fund	78200/SWTZ.AX	81,549.08
	26,938.30		Income Tax Payable/Refundable	85000	25,108.39
2,091,816.51	2,091,816.51	-			

Current Year Profit/(Loss): 28,693.32

Transaction Description Date	Units	Debit	Credit	Balance \$
Distributions Received (23800)				
Switzer Dividend Growth Fund (SWTZ.AX)				
20/07/2022			2,275.97	2,275.97 CR
19/08/2022			261.48	2,537.45 CR
20/09/2022			261.48	2,798.93 CR
20/10/2022			261.48	3,060.41 CR
18/11/2022			261.48	3,321.89 CR
20/12/2022			261.48	3,583.37 CR
19/01/2023			261.48	3,844.85 CR
20/02/2023			261.48	4,106.33 CR
20/03/2023			261.48	4,367.81 CR
20/04/2023			261.48	4,629.29 CR
19/05/2023			261.48	4,890.77 CR
20/06/2023			261.48	5,152.25 CR
			5,152.25	5,152.25 CR
Dividends Received (23900)				
BHP Group Limited (BHP.AX)				
23/09/2022			5,103.68	5,103.68 CR
30/03/2023			2,727.27	7,830.95 CR
			7,830.95	7,830.95 CR
Brambles Limited (BXB.AX)				
13/10/2022			887.00	887.00 CR
13/04/2023			921.84	1,808.84 CR
			1,808.84	1,808.84 CR
Commonwealth Bank Of Australia. (CBA.AX)				
29/09/2022			1,526.70	1,526.70 CR
30/03/2023			1,526.70	3,053.40 CR
			3,053.40	3,053.40 CR
Coles Group (COL.AX)				
28/09/2022			739.50	739.50 CR
30/03/2023			887.40	1,626.90 CR
			1,626.90	1,626.90 CR
Computer Share Ltd (CPU.AX)				
12/09/2022			824.70	824.70 CR
21/03/2023			834.90	1,659.60 CR
			1,659.60	1,659.60 CR
Fortescue Metals Group Ltd (FMG.AX)				
29/09/2022			3,289.99	3,289.99 CR
29/03/2023			2,178.75	5,468.74 CR
			5,468.74	5,468.74 CR
Incitec Pivot (IPL.AX)				
05/07/2022			2,721.40	2,721.40 CR
21/12/2022			4,626.38	7,347.78 CR
			7,347.78	7,347.78 CR

Transaction Description Date	Units	Debit	Credit	Balance
21/09/2022			277.75	277.75 C
21/12/2022			316.22	593.97 C
21/03/2023			326.41	920.38 CI
21/06/2023			353.13	1,273.51 CI
			1,273.51	1,273.51 CF
Macquarie Bank Limited (MBLPD.AX)				
07/09/2022			266.94	266.94 CI
07/12/2022			350.25	617.19 CI
07/03/2023			380.04	997.23 CI
07/06/2023			421.68	1,418.91 CI
			1,418.91	1,418.91 CI
Mirvac Group (MGR.AX)				
31/08/2022			624.24	624.24 CI
28/02/2023			636.48	1,260.72 CF
			1,260.72	1,260.72 CI
Monadelphous Group (MND.AX)				
30/09/2022			501.50	501.50 CI
31/03/2023			481.44	982.94 C
			982.94	982.94 CI
Macquarie Group Limited (MQG.AX)				
04/07/2022			2,579.50	2,579.50 CI
13/12/2022			2,256.00	4,835.50 C
			4,835.50	4,835.50 CI
National Australia Bank (NAB.AX)				
05/07/2022			3,631.02	3,631.02 C
14/12/2022			3,970.20	7,601.22 C
			7,601.22	7,601.22 CI
National Australia Bank Limited (NABPE.AX)				
20/09/2022			1,017.30	1,017.30 CI
20/12/2022			1,264.80	2,282.10 CF
20/03/2023			1,333.30	3,615.40 CI
20/06/2023			1,484.20	5,099.60 CI
			5,099.60	5,099.60 Cl
National Australia Bank Limited (NABPH.AX)				
19/09/2022			95.53	95.53 CI
19/12/2022			110.66	206.19 CI
17/03/2023			113.10	319.29 CI
19/06/2023			129.54	448.83 CI
			448.83	448.83 CI
Newcrest Mining Limited (NCM.AX)				
20/09/2022			417.61	417.61 CI
30/03/2023			759.87	1,177.48 CI
			1,177.48	1,177.48 CI
South32 Limited (S32.AX)				
13/10/2022			819.27	819.27 CF

Transaction Date	Description	Units	Debit	Credit	Balance
06/04/2023				239.12	1,058.39 CF
	-			1,058.39	1,058.39 CF
Sonic Healthe	care Limited (SHL.AX)				
21/09/2022				1,440.60	1,440.60 CF
22/03/2023				1,008.42	2,449.02 CR
	-			2,449.02	2,449.02 CR
Transurban C	Group (TCL.AX)				
23/08/2022				1,090.80	1,090.80 CR
30/12/2022				1,226.42	2,317.22 CR
	-			2,317.22	2,317.22 CR
Telstra Corpo	pration (TLS.AX)				
21/09/2022				2,227.00	2,227.00 CR
31/03/2023				2,227.00	4,454.00 CR
	-			4,454.00	4,454.00 CR
Woodside En	- hergy Group Ltd (WDS.AX)				
06/10/2022				3,774.89	3,774.89 CR
05/04/2023				5,338.60	9,113.49 CR
	-			9,113.49	9,113.49 CR
Wesfarmers I	- Limited (WES.AX)				
06/10/2022				2,252.00	2,252.00 CR
28/03/2023				2,024.88	4,276.88 CR
	-			4,276.88	4,276.88 CR
Contributions (	(24200)				
(Contribution:	s) Guthrie, Janine Susan - Accumulation (GUTJAN	<u>100003A)</u>			
15/07/2022				196.71	196.71 CR
24/10/2022				325.25	521.96 CR
23/01/2023				551.18	1,073.14 CR
27/01/2023				67.90	1,141.04 CR
26/04/2023				155.79	1,296.83 CR
	-			1,296.83	1,296.83 CR
<u>Changes in Ma</u>	rket Values of Investments (24700)				
<u>Changes in N</u>	larket Values of Investments (24700)				
25/05/2023	(ACR.AX)		25,062.25		25,062.25 DR
25/05/2023	Unrealised Gain writeback as at 25/05/2023			24,992.16	70.09 DR
30/06/2023	(ACR.AX) Revaluation - 30/06/2023 @ \$2.550000 (System Price) - 32,685.000000 Units on hand			1,797.67	1,727.58 CR
30/06/2023	(SWTZ.AX) Revaluation - 30/06/2023 @ \$4.300000 (System Price) - 26,200.000000 Units on hand			11,790.00	13,517.58 CR
30/06/2023	(TLS.AX) Revaluation - 30/06/2023 @ \$14.410000 (System Price) - 5,288.000000 Units on hand			19,305.91	32,823.49 CR
30/06/2023	(BXB.AX) Revaluation - 30/06/2023 @ \$11.720000 (System Price) - 2,006.000000 Units on hand			3,550.62	36,374.11 CR
	(MND.AX) Revaluation - 30/06/2023 @ \$35.570000			6,146.56	42,520.67 CR
30/06/2023	(System Price) - 2,401.000000 Units on hand (SHL.AX)				

## As at 30 June 2023

Transaction Date	Description	Units	Debit	Credit	Balance \$
	hand (CPU.AX)				
30/06/2023	Revaluation - 30/06/2023 @ \$18.420000 (System Price) - 2,465.000000 Units on hand (COL.AX)			1,503.65	40,474.96 CR
30/06/2023	Revaluation - 30/06/2023 @ \$105.510000 (System Price) - 196.000000 Units on hand (MBLPC.AX)			248.92	40,723.88 CR
30/06/2023	Revaluation - 30/06/2023 @ \$14.250000 (System Price) - 4,719.000000 Units on hand (TCL.AX)		518.64		40,205.24 CR
30/06/2023	Revaluation - 30/06/2023 @ \$102.340000 (System Price) - 100.000000 Units on hand (NABPH.AX)			184.00	40,389.24 CR
30/06/2023	Revaluation - 30/06/2023 @ \$100.480000 (System Price) - 1,000.000000 Units on hand (NABPE.AX)		20.00		40,369.24 CR
30/06/2023	Revaluation - 30/06/2023 @ \$26.420000 (System Price) - 1,489.000000 Units on hand (NCM.AX)			8,234.12	48,603.36 CR
30/06/2023	Revaluation - 30/06/2023 @ \$49.340000 (System Price) - 2,343.000000 Units on hand (WES.AX)			16,918.28	65,521.64 CR
30/06/2023	Revaluation - 30/06/2023 @ \$177.620000 (System Price) - 764.000000 Units on hand (MQG.AX)			9,655.56	75,177.20 CR
30/06/2023	Revaluation - 30/06/2023 @ \$2.740000 (System Price) - 27,214.000000 Units on hand (IPL.AX)	15	5,511.98		59,665.22 CR
30/06/2023	Revaluation - 30/06/2023 @ \$34.440000 (System Price) - 2,478.000000 Units on hand (WDS.AX)			6,419.20	66,084.42 CR
30/06/2023	Revaluation - 30/06/2023 @ \$0.010000 (System Price) - 350,000.000000 Units on hand (VRC.AX)	2	2,450.00		63,634.42 CR
30/06/2023	Revaluation - 30/06/2023 @ \$100.270000 (System Price) - 727.000000 Units on hand (CBA.AX)			7,190.03	70,824.45 CR
30/06/2023	Revaluation - 30/06/2023 @ \$22.180000 (System Price) - 3,002.000000 Units on hand (FMG.AX)			13,435.90	84,260.35 CR
30/06/2023	Revaluation - 30/06/2023 @ \$99.800000 (System Price) - 300.000000 Units on hand (MBLPD.AX)			795.00	85,055.35 CR
30/06/2023	Revaluation - 30/06/2023 @ \$3.760000 (System Price) - 3,260.000000 Units on hand (S32.AX)		586.80		84,468.55 CR
30/06/2023	(System Price) - 56,944.000000 Units on hand (KFM.AX)			2,562.48	87,031.03 CR
30/06/2023	Revaluation - 30/06/2023 @ \$26.370000 (System Price) - 5,217.000000 Units on hand (NAB.AX)	6	6,291.24		80,739.79 CR
30/06/2023	(NDL/NJ) Revaluation - 30/06/2023 @ \$44.990000 (System Price) - 2,000.000000 Units on hand (BHP.AX)			7,480.00	88,219.79 CR
30/06/2023	(Diff .AA) Revaluation - 30/06/2023 @ \$2.260000 (System Price) - 12,240.000000 Units on hand (MGR.AX)			3,488.40	91,708.19 CR
		53	3,990.27	145,698.46	91,708.19 CR

Interest Received (25000)

 NAB High Interest NT1421276-004 (NABNT1421276004)
 177.68

 29/07/2022
 177.68

 31/08/2022
 295.33

 30/09/2022
 332.51

 31/10/2022
 380.90

 30/11/2022
 421.92

177.68 CR

473.01 CR

805.52 CR

1,186.42 CR

1,608.34 CR

## As at 30 June 2023

Transaction Description Date	Units Debit	Credit	Balance \$
30/12/2022		311.99	1,920.33 CR
31/01/2023		338.56	2,258.89 CR
28/02/2023		306.10	2,564.99 CR
31/03/2023		366.43	2,931.42 CR
28/04/2023		354.37	3,285.79 CR
31/05/2023		441.06	3,726.85 CR
30/06/2023		384.88	4,111.73 CR
		4,111.73	4,111.73 CR
Accountancy Fees (30100)			
Accountancy Fees (30100)			
21/09/2022	3,300.00		3,300.00 DR
	3,300.00		3,300.00 DR
ATO Supervisory Levy (30400)			
ATO Supervisory Levy (30400)			
16/12/2022	259.00		259.00 DR
	259.00		259.00 DR
Bank Charges (31500)			
Bank Charges (31500)			
29/07/2022	10.00		10.00 DR
31/08/2022	10.00		20.00 DR
21/09/2022	65.89		85.89 DR
30/09/2022	10.00		95.89 DR
03/10/2022	10.00		105.89 DR
03/10/2022		10.00	95.89 DR
31/10/2022	10.00		105.89 DR
30/11/2022	10.00		115.89 DR
30/12/2022	10.00		125.89 DR
28/02/2023	10.00		135.89 DR
28/02/2023	10.00		145.89 DR
31/03/2023	10.00		155.89 DR
05/04/2023	0.02		155.91 DR
28/04/2023	10.00		165.91 DR
31/05/2023	10.00		175.91 DR
30/06/2023	10.00		185.91 DR
	195.91	10.00	185.91 DR

### Pensions Paid (41600)

(Pensions Paid) Guthrie, Janine Susan - Pension (Pension) (GUTJAN00001P)

15/09/2022	5,000.00		5,000.00 DR
21/09/2022		1,682.94	3,317.06 DR
25/10/2022	10,000.00		13,317.06 DR
05/12/2022	20,000.00		33,317.06 DR
30/03/2023	5,200.00		38,517.06 DR
31/03/2023	2,700.00		41,217.06 DR
19/05/2023	500.00		41,717.06 DR
25/05/2023	1,600.00		43,317.06 DR
29/05/2023	1,000.00		44,317.06 DR
28/09/2023 10:11:58			

Date	Description	Units	Debit	Credit	Balance
30/05/2023			10,000.00		54,317.06 D
30/06/2023				90.90	54,226.16 D
			56,000.00	1,773.84	54,226.16 D
(Pensions Pai	d) Guthrie, Kim Robert - Pension (Pension) (GUTKIM000	<u>001P)</u>			
15/09/2022			5,000.00		5,000.00 D
21/09/2022				1,682.95	3,317.05 D
03/10/2022			3,365.89		6,682.94 D
13/10/2022				8.50	6,674.44 D
25/10/2022			10,000.00		16,674.44 D
05/12/2022			20,000.00		36,674.44 D
08/12/2022			20,000.00		56,674.44 D
14/12/2022				5.91	56,668.53 D
15/12/2022			20,000.00		76,668.53 D
21/02/2023			1,500.00		78,168.53 D
22/03/2023			4,000.00		82,168.53 D
26/06/2023			10,000.00		92,168.53 D
			93,865.89	1,697.36	92,168.53 D
ome Tax Exp	ense (48500)				
Income Tax E	<u>xpense (48500)</u>				
30/06/2023	Create Entries - Franking Credits Adjustment -			27,093.40	27,093.40 C
30/06/2023	30/06/2023 Create Entries - Income Tax Expense - 30/06/2023		155.10		26,938.30 C
			155.10	27,093.40	26,938.30 C
ofit/Loss Allo	cation Account (49000)				
	cation Account (49000) ocation Account (49000)				
			167.20		167.20 D
Profit/Loss All	ocation Account (49000)		167.20	5,000.00	
Profit/Loss All 15/07/2022	ocation Account (49000) System Member Journals		167.20	5,000.00 5,000.00	4,832.80 C
Profit/Loss All 15/07/2022 15/09/2022	ocation Account (49000) System Member Journals System Member Journals		167.20 1,682.94		4,832.80 C 9,832.80 C
Profit/Loss All 15/07/2022 15/09/2022 15/09/2022	ocation Account (49000) System Member Journals System Member Journals System Member Journals				4,832.80 C 9,832.80 C 8,149.86 C
Profit/Loss All 15/07/2022 15/09/2022 15/09/2022 21/09/2022	ocation Account (49000) System Member Journals System Member Journals System Member Journals System Member Journals		1,682.94		4,832.80 C 9,832.80 C 8,149.86 C 6,466.91 C
Profit/Loss All 15/07/2022 15/09/2022 15/09/2022 21/09/2022 21/09/2022	ocation Account (49000) System Member Journals System Member Journals System Member Journals System Member Journals System Member Journals		1,682.94	5,000.00	4,832.80 C 9,832.80 C 8,149.86 C 6,466.91 C 9,832.80 C
Profit/Loss All 15/07/2022 15/09/2022 15/09/2022 21/09/2022 21/09/2022 03/10/2022	ocation Account (49000) System Member Journals System Member Journals System Member Journals System Member Journals System Member Journals		1,682.94 1,682.95	5,000.00	4,832.80 C 9,832.80 C 8,149.86 C 6,466.91 C 9,832.80 C 9,824.30 C
Profit/Loss All 15/07/2022 15/09/2022 15/09/2022 21/09/2022 21/09/2022 03/10/2022 13/10/2022	ocation Account (49000) System Member Journals System Member Journals System Member Journals System Member Journals System Member Journals System Member Journals		1,682.94 1,682.95 8.50	5,000.00	4,832.80 C 9,832.80 C 8,149.86 C 6,466.91 C 9,832.80 C 9,824.30 C 9,547.84 C
Profit/Loss All 15/07/2022 15/09/2022 21/09/2022 21/09/2022 03/10/2022 13/10/2022 24/10/2022	ocation Account (49000) System Member Journals System Member Journals System Member Journals System Member Journals System Member Journals System Member Journals System Member Journals		1,682.94 1,682.95 8.50	5,000.00 3,365.89	4,832.80 C 9,832.80 C 8,149.86 C 6,466.91 C 9,832.80 C 9,832.80 C 9,824.30 C 9,547.84 C
Profit/Loss All 15/07/2022 15/09/2022 21/09/2022 21/09/2022 03/10/2022 13/10/2022 24/10/2022 25/10/2022	ocation Account (49000) System Member Journals System Member Journals		1,682.94 1,682.95 8.50	5,000.00 3,365.89 10,000.00	4,832.80 C 9,832.80 C 8,149.86 C 6,466.91 C 9,832.80 C 9,824.30 C 9,824.30 C 9,547.84 C 29,547.84 C
Profit/Loss All 15/07/2022 15/09/2022 21/09/2022 21/09/2022 03/10/2022 13/10/2022 24/10/2022 25/10/2022 25/10/2022	ocation Account (49000) System Member Journals System Member Journals		1,682.94 1,682.95 8.50	5,000.00 3,365.89 10,000.00 10,000.00	4,832.80 C 9,832.80 C 8,149.86 C 6,466.91 C 9,832.80 C 9,832.80 C 9,824.30 C 9,547.84 C 29,547.84 C 29,547.84 C
Profit/Loss All 15/07/2022 15/09/2022 21/09/2022 21/09/2022 21/09/2022 03/10/2022 23/10/2022 25/10/2022 25/10/2022 25/10/2022	ocation Account (49000) System Member Journals System Member Journals		1,682.94 1,682.95 8.50	5,000.00 3,365.89 10,000.00 10,000.00 20,000.00	4,832.80 C 9,832.80 C 8,149.86 C 6,466.91 C 9,832.80 C 9,832.80 C 9,824.30 C 9,547.84 C 29,547.84 C 49,547.84 C 69,547.84 C
Profit/Loss All 15/07/2022 15/09/2022 21/09/2022 21/09/2022 03/10/2022 13/10/2022 24/10/2022 25/10/2022 25/10/2022 05/12/2022	ocation Account (49000) System Member Journals System Member Journals		1,682.94 1,682.95 8.50	5,000.00 3,365.89 10,000.00 10,000.00 20,000.00 20,000.00	4,832.80 C 9,832.80 C 8,149.86 C 6,466.91 C 9,832.80 C 9,824.30 C 9,824.30 C 9,547.84 C 29,547.84 C 49,547.84 C 69,547.84 C
Profit/Loss All 15/07/2022 15/09/2022 21/09/2022 21/09/2022 03/10/2022 13/10/2022 24/10/2022 25/10/2022 25/10/2022 05/12/2022 05/12/2022 08/12/2022	ocation Account (49000) System Member Journals System Member Journals		1,682.94 1,682.95 8.50 276.46	5,000.00 3,365.89 10,000.00 10,000.00 20,000.00 20,000.00	4,832.80 C 9,832.80 C 8,149.86 C 6,466.91 C 9,832.80 C 9,832.80 C 9,824.30 C 9,547.84 C 29,547.84 C 29,547.84 C 49,547.84 C 89,547.84 C 89,547.84 C
Profit/Loss All 15/07/2022 15/09/2022 21/09/2022 21/09/2022 21/09/2022 23/10/2022 24/10/2022 25/10/2022 25/10/2022 05/12/2022 05/12/2022 08/12/2022 14/12/2022	ocation Account (49000)System Member JournalsSystem Member Journals		1,682.94 1,682.95 8.50 276.46	5,000.00 3,365.89 10,000.00 10,000.00 20,000.00 20,000.00 20,000.00	4,832.80 C 9,832.80 C 8,149.86 C 6,466.91 C 9,832.80 C 9,824.30 C 9,824.30 C 9,547.84 C 29,547.84 C 49,547.84 C 89,547.84 C 89,547.84 C 89,547.84 C 89,541.93 C
Profit/Loss All 15/07/2022 15/09/2022 21/09/2022 21/09/2022 21/09/2022 03/10/2022 13/10/2022 25/10/2022 25/10/2022 05/12/2022 05/12/2022 08/12/2022 14/12/2022	ocation Account (49000) System Member Journals System Member Journals		1,682.94 1,682.95 8.50 276.46 5.91	5,000.00 3,365.89 10,000.00 10,000.00 20,000.00 20,000.00 20,000.00	4,832.80 C 9,832.80 C 8,149.86 C 6,466.91 C 9,832.80 C 9,824.30 C 9,824.30 C 9,547.84 C 29,547.84 C 49,547.84 C 69,547.84 C 89,547.84 C 89,547.84 C 89,547.84 C 109,541.93 C 109,073.43 C
Profit/Loss All 15/07/2022 15/09/2022 21/09/2022 21/09/2022 21/09/2022 03/10/2022 23/10/2022 25/10/2022 25/10/2022 05/12/2022 08/12/2022 14/12/2022 15/12/2022 23/01/2023	ocation Account (49000) System Member Journals System Member Journals		1,682.94 1,682.95 8.50 276.46 5.91 468.50	5,000.00 3,365.89 10,000.00 10,000.00 20,000.00 20,000.00 20,000.00	4,832.80 C 9,832.80 C 8,149.86 C 6,466.91 C 9,832.80 C 9,832.80 C 9,832.80 C 9,847.84 C 19,547.84 C 29,547.84 C 49,547.84 C 89,547.84 C 89,547.84 C 89,547.84 C 109,541.93 C 109,073.43 C
Profit/Loss All 15/07/2022 15/09/2022 21/09/2022 21/09/2022 21/09/2022 21/09/2022 23/10/2022 24/10/2022 25/10/2022 25/10/2022 05/12/2022 05/12/2022 08/12/2022 14/12/2022 15/12/2022 23/01/2023 27/01/2023	ocation Account (49000) System Member Journals System Member Journals		1,682.94 1,682.95 8.50 276.46 5.91 468.50	5,000.00 3,365.89 10,000.00 10,000.00 20,000.00 20,000.00 20,000.00 20,000.00	4,832.80 C 9,832.80 C 8,149.86 C 6,466.91 C 9,832.80 C 9,824.30 C 9,547.84 C 19,547.84 C 29,547.84 C 49,547.84 C 89,547.84 C 89,547.84 C 89,547.84 C 109,541.93 C 109,073.43 C 109,005.53 C
Profit/Loss All 15/07/2022 15/09/2022 21/09/2022 21/09/2022 21/09/2022 03/10/2022 13/10/2022 25/10/2022 25/10/2022 05/12/2022 05/12/2022 14/12/2022 15/12/2022 23/01/2023 27/01/2023	Occation Account (49000)System Member JournalsSystem Member Journals		1,682.94 1,682.95 8.50 276.46 5.91 468.50	5,000.00 3,365.89 10,000.00 10,000.00 20,000.00 20,000.00 20,000.00 20,000.00 20,000.00	167.20 D 4,832.80 C 9,832.80 C 8,149.86 C 6,466.91 C 9,832.80 C 9,824.30 C 9,824.30 C 9,547.84 C 49,547.84 C 89,547.84 C 89,547.84 C 89,547.84 C 89,547.84 C 89,547.84 C 109,073.43 C 109,073.43 C 109,005.53 C 111,505.53 C 119,705.53 C

Transaction Date	Description	Units Debit	Credit	Balance \$
26/04/2023	System Member Journals	132.42		122,273.11 CR
19/05/2023	System Member Journals		500.00	122,773.11 CR
25/05/2023	System Member Journals		1,600.00	124,373.11 CR
29/05/2023	System Member Journals		1,000.00	125,373.11 CR
30/05/2023	System Member Journals		10,000.00	135,373.11 CR
26/06/2023	System Member Journals		10,000.00	145,373.11 CR
30/06/2023	System Member Journals	90.90		145,282.21 CR
30/06/2023	Create Entries - Profit/Loss Allocation - 30/06/2023	131,499.05		13,783.16 CR
30/06/2023	Create Entries - Profit/Loss Allocation - 30/06/2023	140.62		13,642.54 CR
30/06/2023	Create Entries - Profit/Loss Allocation - 30/06/2023	68,140.05		54,497.51 DR
30/06/2023	Create Entries - Profit/Loss Allocation - 30/06/2023	984.33		55,481.84 DR
30/06/2023	Create Entries - Profit/Loss Allocation - 30/06/2023	120.53		55,602.37 DR
30/06/2023	Create Entries - Income Tax Expense Allocation - 30/06/2023	29.25		55,631.62 DR
	(****	205,497.51	149,865.89	55,631.62 DR
Opening Balan	<b>ce (50010)</b> ance) Guthrie, Janine Susan - Pension (Pensio			
01/07/2022	Opening Balance	<u>II) (GUTJANOUOTP)</u>		587,568.75 CR
01/07/2022	Close Period Journal	16,392.38		571,176.37 CR
30/06/2023	Create Entries - Member preservation	10,002.00		571,176.37 CR
30/00/2023	component transfer at age 65	16,392.38		571,176.37 CR
(Opening Bal	ance) Guthrie, Janine Susan - Pension (Pensio			571,170.57 01
		(GOTJANOUUZP)		7 562 92 00
01/07/2022	Opening Balance		202.00	7,562.82 CR
01/07/2022	Close Period Journal		302.66 <b>302.66</b>	7,865.48 CR 7,865.48 CR
(Opoping Bal	ance) Guthrie. Janine Susan - Accumulation (C		302.00	7,003.40 CK
~ <b>.</b>		<u>JOTJANOUOUSA)</u>	40.4.0.4	424.24.00
01/07/2022	Close Period Journal		434.24	434.24 CR 434.24 CR
	and a contraint of the Data and Data and (Data and a		434.24	454.24 CK
	ance) Guthrie, Kim Robert - Pension (Pension)			
01/07/2022	Opening Balance	04.040.00		1,168,193.32 CR
01/07/2022	Close Period Journal	64,913.03		1,103,280.29 CR
30/06/2023	Create Entries - Member preservation component transfer at age 65			1,103,280.29 CR
(Opening Bal	ance) Guthrie, Kim Robert - Pension (Pension)	64,913.03		1,103,280.29 CR
01/07/2022	Opening Balance			1,036.98 CR
01/07/2022	Close Period Journal		41.27	1,078.25 CR
01/01/2022	Close I enou soumai		41.27	1,078.25 CR
Contributions (	<u>52420)</u>			
(Contribution:	s) Guthrie, Janine Susan - Accumulation (GUT	JAN00003A)		
01/07/2022	Opening Balance			452.58 CR
01/07/2022	Close Period Journal	452.58		0.00 DR
15/07/2022	System Member Journals		196.71	196.71 CR
24/10/2022	System Member Journals		325.25	521.96 CR
23/01/2023	System Member Journals		551.18	1,073.14 CR
28/00/2022 40	44.50			

ystem Member Journals ystem Member Journals (ss) (53100) oss)) Guthrie, Janine Susan - Pension (Per pening Balance lose Period Journal reate Entries - Profit/Loss Allocation - )/06/2023 oss)) Guthrie, Janine Susan - Pension (Per pening Balance lose Period Journal reate Entries - Brefit/Loss Allocation		<b>452.58</b> 23,607.62 <b>23,607.62</b>	67.90 155.79 <b>1,296.83</b> 68,140.05	23,607.62 CF 0.00 DF
as) (53100) oss)) Guthrie, Janine Susan - Pension (Per pening Balance lose Period Journal reate Entries - Profit/Loss Allocation - 0/06/2023 oss)) Guthrie, Janine Susan - Pension (Per pening Balance lose Period Journal		23,607.62	<b>1,296.83</b> 68,140.05	<b>1,296.83 CF</b> 23,607.62 CF 0.00 DF
oss)) Guthrie, Janine Susan - Pension (Per pening Balance lose Period Journal reate Entries - Profit/Loss Allocation - 0/06/2023 oss)) Guthrie, Janine Susan - Pension (Per pening Balance lose Period Journal		23,607.62	68,140.05	0.00 DR
oss)) Guthrie, Janine Susan - Pension (Per pening Balance lose Period Journal reate Entries - Profit/Loss Allocation - 0/06/2023 oss)) Guthrie, Janine Susan - Pension (Per pening Balance lose Period Journal		·	-	23,607.62 CR 0.00 DR 68,140.05 CR
pening Balance lose Period Journal reate Entries - Profit/Loss Allocation - )/06/2023 oss)) Guthrie, Janine Susan - Pension (Per pening Balance lose Period Journal		·	-	0.00 DR
lose Period Journal reate Entries - Profit/Loss Allocation - )/06/2023 oss)) Guthrie, Janine Susan - Pension (Per pening Balance lose Period Journal		·	-	0.00 DF
reate Entries - Profit/Loss Allocation - )/06/2023 oss)) Guthrie, Janine Susan - Pension (Per pening Balance lose Period Journal		·	-	
)/06/2023 <u>oss)) Guthrie, Janine Susan - Pension (Pe</u> pening Balance lose Period Journal	nsion) (GUTJAN00002P)	23,607.62	-	68 140 05 CE
oss)) Guthrie, Janine Susan - Pension (Pe pening Balance lose Period Journal	nsion) (GUTJAN00002P)	23,607.62	60 140 05	00,140.00 Ch
pening Balance lose Period Journal	nsion) (GUTJAN00002P)		68,140.05	68,140.05 CR
pening Balance lose Period Journal				· · ·
lose Period Journal				302.66 CR
rooto Entrico Drofit/Loss Allosation		302.66		0.00 DR
reate Entries - Profit/Loss Allocation -		002.00	984.33	984.33 CR
0/06/2023		202.66	094.33	094 33 CD
		302.66	984.33	984.33 CR
	<u>n (GUTJAN00003A)</u>			
-				13.76 CR
		13.76		0.00 DR
reate Entries - Profit/Loss Allocation - )/06/2023			120.53	120.53 CR
		13.76	120.53	120.53 CR
<u>oss)) Guthrie, Kim Robert - Pension (Pensi</u>	<u>on) (GUTKIM00001P)</u>			
pening Balance				44,821.46 CR
lose Period Journal		44,821.46		0.00 DR
reate Entries - Profit/Loss Allocation - 0/06/2023			131,499.05	131,499.05 CR
		44,821.46	131,499.05	131,499.05 CR
oss)) Guthrie, Kim Robert - Pension (Pens	on) (GUTKIM00002P)			
pening Balance				41.27 CR
lose Period Journal		41.27		0.00 DR
reate Entries - Profit/Loss Allocation -			140.62	140.62 CR
100/2023		41.27	140.62	140.62 CR
1				
hrie, Janine Susan - Accumulation (GUTJA	<u>N00003A)</u>			
pening Balance				35.78 CR
lose Period Journal		35.78		0.00 DR
reate Entries - Income Tax Expense			29.25	29.25 CR
location - 30/06/2023		35 78	29.25	29.25 CR
52800)				
-				
	<u>IJANUUUUJA)</u>			67.88 DR
			67.00	
		20 51	88.10	0.00 DR 29.51 DR
				29.51 DR 78.30 DR
				160.98 DR
				184.35 DR
	bening Balance ose Period Journal reate Entries - Profit/Loss Allocation - //06/2023 oss)) Guthrie, Kim Robert - Pension (Pensi bening Balance ose Period Journal reate Entries - Profit/Loss Allocation - //06/2023 oss)) Guthrie, Kim Robert - Pension (Pensi bening Balance ose Period Journal reate Entries - Profit/Loss Allocation - //06/2023	ose Period Journal eate Entries - Profit/Loss Allocation - //06/2023 oss)) Guthrie, Kim Robert - Pension (Pension) (GUTKIM00001P) bening Balance ose Period Journal eate Entries - Profit/Loss Allocation - //06/2023 oss)) Guthrie, Kim Robert - Pension (Pension) (GUTKIM00002P) bening Balance ose Period Journal eate Entries - Profit/Loss Allocation - //06/2023 mrie, Janine Susan - Accumulation (GUTJAN00003A) bening Balance ose Period Journal eate Entries - Income Tax Expense location - 30/06/2023 <b>53800)</b> (c) Guthrie, Janine Susan - Accumulation (GUTJAN00003A) bening Balance ose Period Journal eate Entries - Income Tax Expense location - 30/06/2023 <b>53800)</b> (c) Guthrie, Janine Susan - Accumulation (GUTJAN00003A) bening Balance ose Period Journal exter Member Journals extern Member Journals extern Member Journals	being Balance ose Period Journal 13.76 eate Entries - Profit/Loss Allocation - 106/2023 13.76 oss)) Guthrie, Kim Robert - Pension (Pension) (GUTKIM00001P) being Balance ose Period Journal 44,821.46 eate Entries - Profit/Loss Allocation - 106/2023 44,821.46 oss)) Guthrie, Kim Robert - Pension (Pension) (GUTKIM00002P) being Balance ose Period Journal 41.27 eate Entries - Profit/Loss Allocation - 106/2023 41.27 mrie, Janine Susan - Accumulation (GUTJAN00003A) being Balance ose Period Journal 35.78 eate Entries - Income Tax Expense location - 30/06/2023 35.78 S3800) c) Guthrie, Janine Susan - Accumulation (GUTJAN00003A) being Balance ose Period Journal 35.78 S3800) c) Guthrie, Janine Susan - Accumulation (GUTJAN00003A) being Balance ose Period Journal 35.78 S3800) c) Guthrie, Janine Susan - Accumulation (GUTJAN00003A) being Balance ose Period Journal 35.78 S3800 c) Suthrie, Janine Susan - Accumulation (GUTJAN00003A) being Balance ose Period Journal 35.78 S3800 c) Suthrie, Janine Susan - Accumulation (GUTJAN00003A) being Balance ose Period Journal stem Member Journals 29.51 stem Member Journals 48.79 stem Member Journals 82.68	basis) Guthrie, Janine Susan - Accumulation (GUTJAN00003A) pening Balance ose Period Journal 13.76 eate Entries - Profit/Loss Allocation - 1/06/2023 13.76 120.53 13.76 140.62 141.27 140.62 141.27 140.62 140

Transaction Date	Description	Units	Debit	Credit	Balance
			184.35	67.88	184.35 DF
Pensions Paid (	<u>54160)</u>				
<u>(Pensions Pai</u>	d) Guthrie, Janine Susan - Pension (Pension) (GU	<u>FJAN00001P)</u>			
01/07/2022	Opening Balance				40,000.00 DF
01/07/2022	Close Period Journal			40,000.00	0.00 DF
15/09/2022	System Member Journals		5,000.00		5,000.00 DF
21/09/2022	System Member Journals			1,682.94	3,317.06 DF
25/10/2022	System Member Journals		10,000.00		13,317.06 DI
05/12/2022	System Member Journals	:	20,000.00		33,317.06 DF
30/03/2023	System Member Journals		5,200.00		38,517.06 DF
31/03/2023	System Member Journals		2,700.00		41,217.06 DF
19/05/2023	System Member Journals		500.00		41,717.06 DF
25/05/2023	System Member Journals		1,600.00		43,317.06 DF
29/05/2023	System Member Journals		1,000.00		44,317.06 DF
30/05/2023	System Member Journals		10,000.00		54,317.06 DF
30/06/2023	System Member Journals		,	90.90	54,226.16 DF
			56,000.00	41,773.84	54,226.16 DF
(Pensions Pai	 d) Guthrie, Kim Robert - Pension (Pension) (GUTK	IM00001P)			
01/07/2022	Opening Balance				109,734.49 DI
01/07/2022	Close Period Journal			109,734.49	0.00 DI
15/09/2022	System Member Journals		5,000.00	,	5,000.00 DI
21/09/2022	System Member Journals		-,	1,682.95	3,317.05 DI
03/10/2022	System Member Journals		3,365.89	1,002.00	6,682.94 DF
13/10/2022	System Member Journals		0,000.00	8.50	6,674.44 DF
25/10/2022	System Member Journals		10,000.00	0.00	16,674.44 DI
05/12/2022	System Member Journals		20,000.00		36,674.44 DI
08/12/2022	System Member Journals		20,000.00		56,674.44 DF
14/12/2022	System Member Journals		20,000.00	5.91	56,668.53 DF
15/12/2022	System Member Journals		20,000.00	0.01	76,668.53 DF
21/02/2023	System Member Journals		1,500.00		78,168.53 DF
22/03/2023	System Member Journals		4,000.00		82,168.53 DF
26/06/2023	System Member Journals		4,000.00		92,168.53 DF
20/00/2020			93,865.89	111,431.85	92,168.53 DF
Bank Accounts	(60400)		,	,	
	(NAB821571732)				1,711.19 DF
01/07/2022 05/07/2022	Opening Balance		2,721.40		
			2,721.40	4 000 00	4,432.59 DF
07/07/2022			400 74	4,000.00	432.59 DF
15/07/2022			196.71	0 500 00	629.30 DI
20/07/2022			0 075 07	2,500.00	1,870.70 CI
20/07/2022			2,275.97	40.00	405.27 DF
29/07/2022			004.45	10.00	395.27 DI
19/08/2022			261.48		656.75 DI
31/08/2022			624.24		1,280.99 DF
31/08/2022				10.00	1,270.99 DF
07/09/2022			266.94		1,537.93 DF

Balance	Credit	Debit	Units	Description	Transaction Date
11,537.93 D		10,000.00			15/09/2022
1,537.93 DI	10,000.00				15/09/2022
1,633.46 D		95.53			19/09/2022
1,894.94 D		261.48			20/09/2022
2,912.24 DI		1,017.30			20/09/2022
3,887.76 C	6,800.00				21/09/2022
3,610.01 C		277.75			21/09/2022
2,169.41 C		1,440.60			21/09/2022
57.59 DI		2,227.00			21/09/2022
5,102.41 C	5,160.00				23/09/2022
1.27 D		5,103.68			23/09/2022
740.77 D		739.50			28/09/2022
2,267.47 DI		1,526.70			29/09/2022
500.53 C	2,768.00				30/09/2022
0.97 DI		501.50			30/09/2022
9.03 C	10.00				30/09/2022
3,356.86 DI		3,365.89			03/10/2022
3,366.86 DI		10.00			03/10/2022
0.97 DI	3,365.89				03/10/2022
820.24 DI	,	819.27			13/10/2022
1,081.72 DI		261.48			20/10/2022
81.72 DI	1,000.00				24/10/2022
406.97 DI	,	325.25			24/10/2022
20,406.97 DI		20,000.00			25/10/2022
10,406.97 DI	10,000.00				25/10/2022
406.97 DI	10,000.00				25/10/2022
396.97 DI	10.00				31/10/2022
658.45 DI		261.48			18/11/2022
648.45 D	10.00	201110			30/11/2022
20,648.45 DI		20,000.00			05/12/2022
40,648.45 D		20,000.00			05/12/2022
20,648.45 DI	20,000.00	20,000.00			05/12/2022
648.45 DI	20,000.00				05/12/2022
998.70 D	20,000.00	350.25			07/12/2022
20,998.70 DI		20,000.00			08/12/2022
998.70 DI	20,000.00	20,000.00			08/12/2022
20,998.70 D	20,000.00	20,000.00			15/12/2022
998.70 D	20,000.00	20,000.00			15/12/2022
24,001.30 Cl	25,000.00				16/12/2022
848.09 DI	23,000.00	24,849.39			16/12/2022
958.75 D		110.66			19/12/2022
1,220.23 D		261.48			20/12/2022
2,485.03 D		1,264.80			20/12/2022
2,801.25 D		316.22			21/12/2022
7,427.63 D	7 000 00	4,626.38			21/12/2022
427.63 D	7,000.00				22/12/2022
417.63 DI	10.00				30/12/2022

Balance	Credit	Debit	Units	Description	Transaction Date
679.11 D		261.48			19/01/2023
1,230.29 D		551.18			23/01/2023
1,298.19 D		67.90			27/01/2023
1,559.67 D		261.48			20/02/2023
59.67 D	1,500.00				21/02/2023
696.15 D		636.48			28/02/2023
686.15 D	10.00				28/02/2023
676.15 D	10.00				28/02/2023
1,056.19 D		380.04			07/03/2023
1,169.29 D		113.10			17/03/2023
1,430.77 D		261.48			20/03/2023
2,764.07 D		1,333.30			20/03/2023
3,090.48 D		326.41			21/03/2023
4,098.90 D		1,008.42			22/03/2023
98.90 D	4,000.00				22/03/2023
986.30 D		887.40			30/03/2023
2,513.00 D		1,526.70			30/03/2023
5,240.27 D		2,727.27			30/03/2023
40.27 D	5,200.00				30/03/2023
521.71 D		481.44			31/03/2023
2,748.71 D		2,227.00			31/03/2023
2,738.71 D	10.00				31/03/2023
38.71 D	2,700.00				31/03/2023
5,377.31 D		5,338.60			05/04/2023
5,380.81 D		3.50			05/04/2023
5,619.93 D		239.12			06/04/2023
119.93 D	5,500.00				11/04/2023
381.41 D		261.48			20/04/2023
537.20 D		155.79			26/04/2023
527.20 D	10.00				28/04/2023
788.68 D		261.48			19/05/2023
288.68 D	500.00				19/05/2023
1,652.23 D		1,363.55			25/05/2023
52.23 D	1,600.00	,			25/05/2023
1,052.23 D	,	1,000.00			29/05/2023
52.23 D	1,000.00	,			29/05/2023
10,052.23 D	.,	10,000.00			30/05/2023
52.23 D	10,000.00	10,000100			30/05/2023
42.23 D	10.00				31/05/2023
463.91 D	10.00	421.68			07/06/2023
593.45 D		129.54			19/06/2023
854.93 D		261.48			20/06/2023
2,339.13 D		1,484.20			20/06/2023
2,692.26 D		353.13			21/06/2023
12,692.26 D		10,000.00			26/06/2023
2,692.26 D	10,000.00	10,000.00			26/06/2023
2,682.26 D	10.00				30/06/2023

Transaction Date	Description	Units	Debit	Credit	Balance
		21	0,684.96	209,713.89	2,682.26 DF
NAB High Inte	erest NT1421276-004 (NABNT1421276004)				
01/07/2022	Opening Balance				176,040.98 DF
07/07/2022			4,000.00		180,040.98 DF
20/07/2022			2,500.00		182,540.98 DF
29/07/2022			177.68		182,718.66 DF
31/08/2022			295.33		183,013.99 DF
15/09/2022				10,000.00	173,013.99 DF
21/09/2022			6,800.00		179,813.99 DF
23/09/2022			5,160.00		184,973.99 DF
30/09/2022			332.51		185,306.50 DF
30/09/2022			2,768.00		188,074.50 DF
03/10/2022				3,365.89	184,708.61 DF
03/10/2022				10.00	184,698.61 DF
24/10/2022			1,000.00		185,698.61 DF
25/10/2022				20,000.00	165,698.61 DF
31/10/2022			380.90		166,079.51 DF
30/11/2022			421.92		166,501.43 DF
05/12/2022				20,000.00	146,501.43 DF
05/12/2022				20,000.00	126,501.43 DF
08/12/2022				20,000.00	106,501.43 DF
15/12/2022				20,000.00	86,501.43 DF
16/12/2022		2	5,000.00	-,	111,501.43 DF
22/12/2022			7,000.00		118,501.43 DF
30/12/2022			311.99		118,813.42 DF
31/01/2023			338.56		119,151.98 DF
28/02/2023			306.10		119,458.08 DF
31/03/2023			366.43		119,824.51 DF
11/04/2023			5,500.00		125,324.51 DF
28/04/2023			354.37		125,678.88 DF
29/05/2023			001.01	1,000.00	124,678.88 DF
30/05/2023				10,000.00	114,678.88 DF
31/05/2023			441.06	10,000.00	115,119.94 DF
26/06/2023			441.00	10,000.00	105,119.94 DF
30/06/2023			384.88	10,000.00	105,504.82 DR
00/00/2020		6	3,839.73	134,375.89	105,504.82 DR
vidend Reinve	estment - Residual Account (62503)		0,000110	10 1,01 0.00	100,00 1102 21
<u>AMP (00001)</u>					
01/07/2022	Opening Balance				0.79 DF
01/01/2022					0.79 DR
Brambles (000					
01/07/2022	Opening Balance				6.06 DF
13/10/2022				6.25	0.19 CF
13/10/2022			8.50		8.31 DF
13/04/2023				8.26	0.05 DF
			8.50	14.51	0.05 DR

Transaction Date	Description	Units	Debit	Credit	Balance
Computershar	r <u>e (00003)</u>				
01/07/2022	Opening Balance				12.16 D
12/09/2022				8.98	3.18 D
21/03/2023			16.50		19.68 D
			16.50	8.98	19.68 D
Fortescue Me	tals (00004)				
01/07/2022	Opening Balance				17.36 D
29/09/2022				9.09	8.27 D
29/03/2023				6.56	1.71 D
				15.65	1.71 D
Macquarie Gro	pup Limited (00005)				
01/07/2022	Opening Balance				145.05 D
04/07/2022				77.15	67.90 DI
13/12/2022			110.40		178.30 D
			110.40	77.15	178.30 D
National Austr	alia Bank (00006)				
01/07/2022	Opening Balance				20.57 D
05/07/2022				5.58	14.99 DI
14/12/2022				18.87	3.88 C
14/12/2022			5.91		2.03 D
			5.91	24.45	2.03 D
Newcrest Mini	<u>ng (00007)</u>				
01/07/2022	Opening Balance				20.15 D
20/09/2022				11.89	8.26 D
30/03/2023				1.41	6.85 D
				13.30	6.85 D
Sonic Healthc	<u>are Ltd (00008)</u>				
01/07/2022	Opening Balance				13.94 D
					13.94 DI
Wesfarmers L	<u>td (00009)</u>				
01/07/2022	Opening Balance				34.78 D
06/10/2022			4.95		39.73 D
28/03/2023				32.09	7.64 DI
			4.95	32.09	7.64 D
<u>Transurban (0</u>	0010)				
01/07/2022	Opening Balance				3.29 D
23/08/2022				93.66	90.37 C
30/12/2022			3.59		86.78 C
30/06/2023			90.90		4.12 D
			94.49	93.66	4.12 D
Incitec Pivot L	<u>td (00011)</u>				
01/07/2022	Opening Balance				2.23 D
					2.23 DI
Woodside Ltd	(00012)				

Transaction Date	Description	Units	Debit	Credit	Balance
06/10/2022				5.83	3.52 D
05/04/2023				3.52	0.00 D
				9.35	0.00 D
nares in Listed	l Companies (Australian) (77600)				
Acrux Limited	(ACR.AX)				
01/07/2022	Opening Balance	27,570.00			1,433.64 D
25/05/2023		(27,570.00)		26,425.80	24,992.16 C
25/05/2023	Unrealised Gain writeback as at 25/05/2023		24,992.16		0.00 D
		0.00	24,992.16	26,425.80	0.00 D
BHP Group Li	mited (BHP.AX)				
01/07/2022	Opening Balance	2,000.00			82,500.00 D
30/06/2023 Brambles Limit 01/07/2022 13/10/2022 13/04/2023	Revaluation - 30/06/2023 @ \$44.990000 (System Price) - 2,000.000000 Units on hand		7,480.00		89,980.00 D
		2,000.00	7,480.00		89,980.00 E
Brambles Limi	ited (BXB.AX)				
01/07/2022	Opening Balance	5,142.00			55,070.82 D
13/10/2022		75.00	893.25		55,964.07 E
13/04/2023		71.00	930.10		56,894.17 E
30/06/2023	Revaluation - 30/06/2023 @ \$14.410000 (System Price) - 5,288.000000 Units on hand		19,305.91		76,200.08 E
		5,288.00	21,129.26		76,200.08 E
Commonwealt	th Bank Of Australia. (CBA.AX)				
01/07/2022	Opening Balance	727.00			65,706.26 E
30/06/2023	Revaluation - 30/06/2023 @ \$100.270000 (System Price) - 727.000000 Units on hand		7,190.03		72,896.29 E
		727.00	7,190.03		72,896.29 D
Coles Group (	<u>COL.AX)</u>				
01/07/2022	Opening Balance	2,465.00			43,901.65 D
30/06/2023	Revaluation - 30/06/2023 @ \$18.420000 (System Price) - 2,465.000000 Units on hand		1,503.65		45,405.30 D
		2,465.00	1,503.65		45,405.30 C
Computer Sha	are Ltd (CPU.AX)				
01/07/2022	Opening Balance	2,749.00			67,735.36 D
12/09/2022		34.00	833.68		68,569.04 C
21/03/2023		33.00	818.40		69,387.44 D
30/06/2023	Revaluation - 30/06/2023 @ \$23.380000 (System Price) - 2,816.000000 Units on hand			3,549.36	65,838.08 E
		2,816.00	1,652.08	3,549.36	65,838.08 E
Fortescue Met	tals Group Ltd (FMG.AX)				
01/07/2022	Opening Balance	2,719.00			47,664.07 D
29/09/2022		186.00	3,299.08		50,963.15 E
29/03/2023		97.00	2,185.31		53,148.46 D
30/06/2023	Revaluation - 30/06/2023 @ \$22.180000 (System Price) - 3,002.000000 Units on hand		13,435.90		66,584.36 D
		3,002.00	18,920.29		66,584.36 D

Balanc	Credit	Debit	Units	Description	Transaction Date
				IPL.AX)	Incitec Pivot (I
90,078.34			27,214.00	Opening Balance	01/07/2022
74,566.36	15,511.98			Revaluation - 30/06/2023 @ \$2.740000 (System Price) - 27,214.000000 Units on hand	30/06/2023
74,566.36	15,511.98		27,214.00		
				ning Ltd (KFM.AX)	Kingfisher Min
14,236.00			56,944.00	Opening Balance	01/07/2022
16,798.48		2,562.48		Revaluation - 30/06/2023 @ \$0.295000 (System Price) - 56,944.000000 Units on hand	30/06/2023
16,798.48		2,562.48	56,944.00		
				ank Cap Note 3 (MBLPC.AX)	Macquarie Ba
20,431.04			196.00	Opening Balance	01/07/2022
20,679.96		248.92		Revaluation - 30/06/2023 @ \$105.510000 (System Price) - 196.000000 Units on hand	30/06/2023
20,679.96		248.92	196.00		
				ank Limited (MBLPD.AX)	Macquarie Ba
29,145.00			300.00	Opening Balance	01/07/2022
29,940.00		795.00		Revaluation - 30/06/2023 @ \$99.800000 (System Price) - 300.000000 Units on hand	30/06/2023
29,940.00		795.00	300.00		
				(MGR.AX)	Mirvac Group
24,174.00			12,240.00	Opening Balance	01/07/2022
27,662.40		3,488.40	12,210.00	Revaluation - 30/06/2023 @ \$2.260000 (System Price) - 12,240.000000 Units on hand	30/06/2023
27,662.40		3,488.40	12,240.00		
				s Group (MND.AX)	Monadelphous
19,959.70			2,006.00	Opening Balance	01/07/2022
23,510.32		3,550.62		Revaluation - 30/06/2023 @ \$11.720000 (System Price) - 2,006.000000 Units on hand	30/06/2023
23,510.32		3,550.62	2,006.00		
				oup Limited (MQG.AX)	Macquarie Gro
121,243.87			737.00	Opening Balance	01/07/2022
123,900.52		2,656.65	15.00		04/07/2022
126,046.12		2,145.60	12.00		13/12/2022
135,701.68		9,655.56		Revaluation - 30/06/2023 @ \$177.620000 (System Price) - 764.000000 Units on hand	30/06/2023
135,701.68		14,457.81	764.00		
				ralia Bank (NAB.AX)	National Austr
136,237.86			4,974.00	Opening Balance	01/07/2022
139,874.46		3,636.60	116.00		05/07/2022
143,863.53		3,989.07	127.00		14/12/2022
137,572.29	6,291.24			Revaluation - 30/06/2023 @ \$26.370000 (System Price) - 5,217.000000 Units on hand	30/06/2023
,					

Transaction Date	Description	Units	Debit	Credit	Balance
01/07/2022	Opening Balance	1,000.00			100,500.00 DF
30/06/2023	Revaluation - 30/06/2023 @ \$100.480000 (System Price) - 1,000.000000 Units on hand			20.00	100,480.00 DI
		1,000.00		20.00	100,480.00 DI
National Aust	ralia Bank Limited (NABPH.AX)				
01/07/2022	Opening Balance	100.00			10,050.00 DF
30/06/2023	Revaluation - 30/06/2023 @ \$102.340000 (System Price) - 100.000000 Units on hand		184.00		10,234.00 DF
		100.00	184.00		10,234.00 DF
Newcrest Min	ing Limited (NCM.AX)				
01/07/2022	Opening Balance	1,432.00			29,914.48 DF
20/09/2022		25.00	429.50		30,343.98 DF
30/03/2023		32.00	761.28		31,105.26 DF
0/06/2023 outh32 Limite 1/07/2022	Revaluation - 30/06/2023 @ \$26.420000 (System Price) - 1,489.000000 Units on hand		8,234.12		39,339.38 DF
		1,489.00	9,424.90		39,339.38 DF
South32 Limit	ted (S32.AX)				
01/07/2022	Opening Balance	3,260.00			12,844.40 DF
30/06/2023	Revaluation - 30/06/2023 @ \$3.760000 (System Price) - 3,260.000000 Units on hand			586.80	12,257.60 DF
		3,260.00		586.80	12,257.60 DF
Sonic Healthc	care Limited (SHL.AX)				
01/07/2022	Opening Balance	2,401.00			79,257.01 DF
30/06/2023	Revaluation - 30/06/2023 @ \$35.570000 (System Price) - 2,401.000000 Units on hand		6,146.56		85,403.57 DF
		2,401.00	6,146.56		85,403.57 DF
Saltlake Pota	<u></u>				
01/07/2022	Opening Balance	17,274.00			5,354.94 DF
		17,274.00			5,354.94 DF
<u>Transurban G</u>	Group (TCL.AX)				
01/07/2022	Opening Balance	4,545.00			65,357.10 DF
23/08/2022		83.00	1,184.46		66,541.56 DF
30/12/2022		91.00	1,222.83		67,764.39 DF
30/06/2023	Revaluation - 30/06/2023 @ \$14.250000 (System Price) - 4,719.000000 Units on hand			518.64	67,245.75 DI
		4,719.00	2,407.29	518.64	67,245.75 DF
Telstra Corpo	ration (TLS.AX)				
01/07/2022	Opening Balance	26,200.00			100,870.00 DF
30/06/2023	Revaluation - 30/06/2023 @ \$4.300000 (System Price) - 26,200.000000 Units on hand		11,790.00		112,660.00 DF
		26,200.00	11,790.00		112,660.00 DF
	es Ltd (VRC.AX)				
Volt Resource		350,000.00			5,950.00 DF
Volt Resource 01/07/2022	Opening Balance	330,000.00			
	Opening Balance Revaluation - 30/06/2023 @ \$0.010000 (System Price) - 350,000.000000 Units on hand	330,000.00		2,450.00	3,500.00 DF

## As at 30 June 2023

Transaction Date	Description	Units	Debit	Credit	Balance
Woodside Ene	ergy Group Ltd (WDS.AX)				
01/07/2022	Opening Balance	2,360.00			75,142.40 DR
06/10/2022		118.00	3,780.72		78,923.12 DR
30/06/2023	Revaluation - 30/06/2023 @ \$34.440000 (System Price) - 2,478.000000 Units on hand		6,419.20		85,342.32 DR
		2,478.00	10,199.92		85,342.32 DR
Wesfarmers L	imited (WES.AX)				
01/07/2022	Opening Balance	2,252.00			94,381.32 DR
06/10/2022		49.00	2,247.05		96,628.37 DR
28/03/2023		42.00	2,056.97		98,685.34 DR
30/06/2023	Revaluation - 30/06/2023 @ \$49.340000 (System Price) - 2,343.000000 Units on hand		16,918.28		115,603.62 DR
		2,343.00	21,222.30		115,603.62 DR
Units in Listed I	Unit Trusts (Australian) (78200)				
Switzer Divide	end Growth Fund (SWTZ.AX)				
01/07/2022	Opening Balance	32,685.00			81,549.08 DR
30/06/2023	Revaluation - 30/06/2023 @ \$2.550000 (System Price) - 32,685.000000 Units on hand		1,797.67		83,346.75 DR
		32,685.00	1,797.67		83,346.75 DR
Income Tax Pay	/able/Refundable (85000)				
Income Tax P	ayable/Refundable (85000)				
01/07/2022	Opening Balance				25,108.39 DR
16/12/2022				25,108.39	0.00 DR
30/06/2023	Create Entries - Franking Credits Adjustment - 30/06/2023		27,093.40		27,093.40 DR
30/06/2023	Create Entries - Income Tax Expense - 30/06/2023			155.10	26,938.30 DR
			27,093.40	25,263.49	26,938.30 DR
Investment Mov	ement Data Clearing Account (94910)				
Investment Mo	ovement Data Clearing Account (94910)				
05/04/2023				3.50	3.50 CR
05/04/2023			3.50		0.00 DR
			3.50	3.50	0.00 DR
Member Data C	learing Account (94920)				
Member Data	Clearing Account (94920)				
30/06/2023	Create Entries - Member preservation				0.00 DR
30/06/2023	component transfer at age 65 Create Entries - Member preservation component transfer at age 65				0.00 DR
			0.00		0.00 DR

Total Debits: 1,194,525.81

Total Credits: 1,194,525.81

# Self-managed superannuation 2023

## Who should complete this annual return?

Only self-managed superannuation funds (SMSFs) can complete this annual return. All other funds must complete the *Fund income tax return* **2023** (NAT 71287).

- The Self-managed superannuation fund annual return instructions 2023 (NAT 71606) (the instructions) can assist you to complete this annual return.
- The SMSF annual return cannot be used to notify us of a change in fund membership. You must update fund details via ABR.gov.au or complete the Change of details for superannuation entities form (NAT 3036).

### To complete this annual return

- Print clearly, using a BLACK pen only.
- Use BLOCK LETTERS and print one character per box.

To assist processing, write the fund's TFN at

the top of pages 3, 5, 7, 9 and 11.



Place  $|\mathcal{X}|$  in ALL applicable boxes.

Postal address for annual returns:

Australian Taxation Office GPO Box 9845 [insert the name and postcode of your capital city]

For example;

Australian Taxation Office GPO Box 9845 SYDNEY NSW 2001

## Section A: Fund information

### 1 Tax file number (TFN)

O

The ATO is authorised by law to request your TFN. You are not obliged to quote your TFN but not quoting it could increase the chance of delay or error in processing your annual return. See the Privacy note in the Declaration.

### 2 Name of self-managed superannuation fund (SMSF)

### 3 Australian business number (ABN) (if applicable)

### 4 Current postal address

Sub	burb/town			State/territory	Postcode
5	<b>Annual return status</b> Is this an amendment to the SMSF's 2023 return?	A No	Yes		
	Is this the first required return for a newly registered SMSF?	<b>B</b> No	Yes		

6 SMSF auditor Auditor's name		
Title: Mr Mrs Miss Ms Other Family name		
First given name	Other given names	
SMSF Auditor Number Auditor's	phone number	
Postal address		
Suburb/town		State/territory Postcode
Date audit was completed A /	th Year	
Was Part A of the audit report qualified?	<b>B</b> No Yes	
Was Part B of the audit report qualified?	C No Yes	
If Part B of the audit report was qualified, have the reported issues been rectified?	D No Yes	

### 7 Electronic funds transfer (EFT)

We need your self-managed super fund's financial institution details to pay any super payments and tax refunds owing to you.

### A Fund's financial institution account details

This account is used for super contributions and rollovers. Do not provide a tax agent account here. Fund BSB number Fund account number Fund account name

I would like my tax refunds made to this account. Go to C.

### B Financial institution account details for tax refunds

This account is used for tax refunds. You can provide a tax agent account here.BSB numberAccount numberAccount nameAccount number

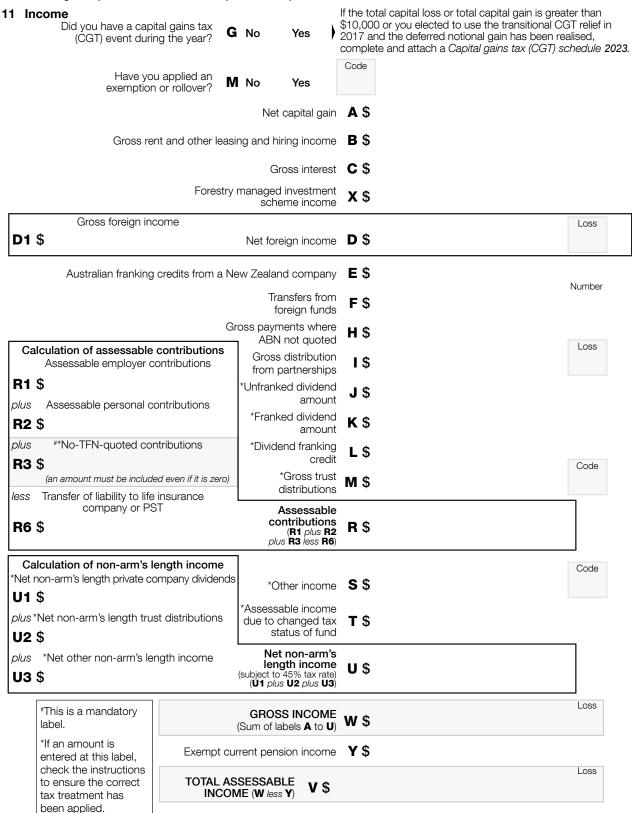
### C Electronic service address alias

Provide the electronic service address alias (ESA) issued by your SMSF messaging provider. (For example, SMSFdataESAAlias). See instructions for more information.

8	Status	s of SMSF	Australian superannua	tion fund	A No	Yes	Fund benefit structure <b>B</b>	Code	
			ne fund trust deed allow accep vernment's Super Co-contribu Low Income Super A	ution and	C No	Yes			
9	Was tl No	he fund w Yes	ound up during the incor If yes, provide the date on which the fund was wound up	ne year? <sub>Day</sub>	Month	Year	Have all tax lodgment and payment obligations been met? <b>No</b>	es	
10	•		pension income tirement phase superannuatio	n income s	stream be	nefits to one	or more members in the income year?		
	To claim a tax exemption for current pension income, you must pay at least the minimum benefit payment under the law. Record exempt current pension income at Label A.								
	No Go to Section B: Income.								
	Yes	Exempt o	current pension income amoun	nt <b>A \$</b>					
		Which me	ethod did you use to calculate	your exem	npt curren	t pension in	come?		
			Segregated assets metho	d <b>B</b>					
			Unsegregated assets metho	d C )	Was an a	ctuarial cert	ificate obtained? <b>D</b> Yes		
	Did the	fund have a	any other income that was ass	essable?					
	E Yes	Go to	Section B: Income.						
	No						, including no-TFN quoted contributions. t complete Section B: Income.)		
			itled to claim any tax offsets, y ion D: Income tax calculation a						

## Section B: Income

Do not complete this section if all superannuation interests in the SMSF were supporting superannuation income streams in the retirement phase for the entire year, there was no other income that was assessable, and you have not realised a deferred notional gain. If you are entitled to claim any tax offsets, you can record these at Section D: Income tax calculation statement.



OFFICIAL: Sensitive (when completed)

## Section C: Deductions and non-deductible expenses

## 12 Deductions and non-deductible expenses

Under 'Deductions' list all expenses and allowances you are entitled to claim a deduction for. Under 'Non-deductible expenses', list all other expenses or normally allowable deductions that you cannot claim as a deduction (for example, all expenses related to exempt current pension income should be recorded in the 'Non-deductible expenses' column).

	DEDUCTIONS	NON-DEDUCTIBLE EXPENSES
Interest expenses within Australia	A1 \$	<b>A2</b> \$
Interest expenses overseas	B1 \$	<b>B2</b> \$
Capital works expenditure		D2 \$
Decline in value of depreciating assets		E2 \$
Insurance premiums – members	F1 \$	F2 \$
SMSF auditor fee	H1 \$	H2 \$
Investment expenses	l1 \$	12 \$
Management and administration expenses	J1 \$	<b>J2</b> \$
Forestry managed investment scheme expense	U1 \$	U2 \$ Code Code
Other amounts	L1 \$	L2 \$

Tax losses deducted **M1**\$

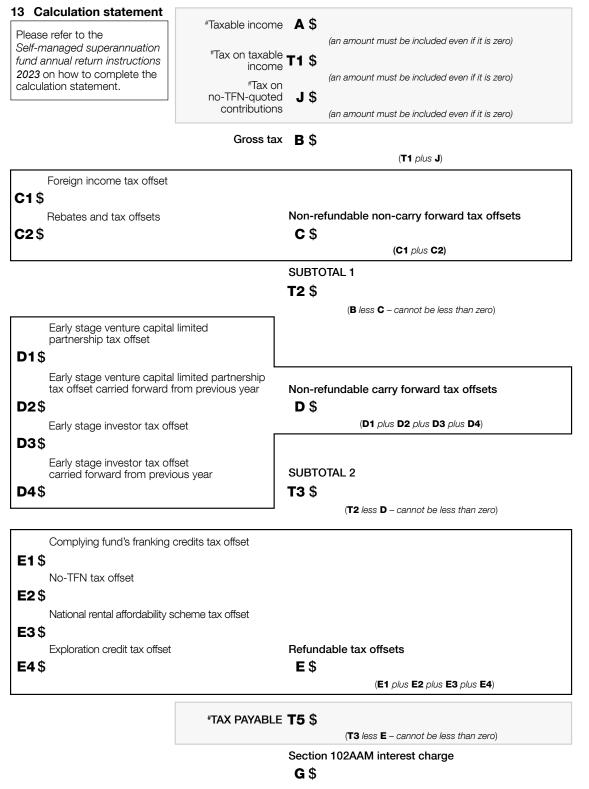
TOTAL DEDUCTIONS	TOTAL NON-DEDUCTIBLE EXPENSES
N \$	<b>Y</b> \$
(Total <b>A1</b> to <b>M1</b> )	(Total <b>A2</b> to <b>L2</b> )
*TAXABLE INCOME OR LOSS	LOSS TOTAL SMSF EXPENSES
_ <b>O</b> \$	Z\$
(TOTAL ASSESSABLE INCOME less TOTAL DEDUCTIONS)	(N plus Y)

<sup>#</sup>This is a mandatory label.

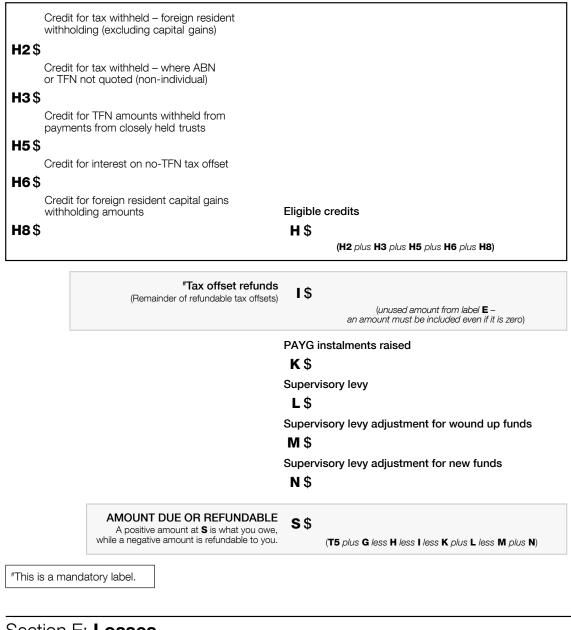
# Section D: Income tax calculation statement

### #Important:

Section B label R3, Section C label O and Section D labels A,T1, J, T5 and I are mandatory. If you leave these labels blank, you will have specified a zero amount.



**OFFICIAL: Sensitive** (when completed)



# Section E: Losses

## 14 Losses

If total loss is greater than \$100,000, complete and attach a Losses schedule 2023. Tax losses carried forward to later income years Net capital losses carried forward to later income years **V** \$

Section F	: Member information	on		
MEMBER 1				
ītle: Mr Mrs āmily name	Miss Ms Other			
irst given name	Othe	r given n	ames	
<b>/lember's TFN</b> See the Privacy note in	the Declaration.		Day Mo Date of birth	onth Year
Contributions	OPENING ACCOUNT BALANCE	\$		]
Refer to instruction	ons for completing these labels.	Н\$	Proceeds from primary residence disposal	
C \$ CGT small bus D \$ Personal injury E \$ Spouse and ch F \$	oal employer ributions siness retirement exemption siness 15-year exemption amount	H1 I\$ J\$ K\$ L\$ T\$	Non-assessable foreign superannuation fur Transfer from reserve: assessable amount Transfer from reserve: non-assessable amount Contributions from non-complying funds and previously non-complying funds Any other contributions (including Super Co-contributions and Low Income Super Amounts)	nd amount
	TOTAL CONTRIBUTIONS	N \$	(Sum of labels <b>A</b> to <b>M</b> )	
Other transactions		0\$	Allocated earnings or losses	Loss
Accumulation <b>S1 \$</b>	phase account balance	Р\$	Inward rollovers and transfers	
	ase account balance	<b>Q</b> \$		
S2 \$ Retirement ph	ase account balance	R1 \$	Lump Sum payments	Code
- CDBIS <b>S3 \$</b>		R2 \$	Income stream payments	Code
TRIS Count	CLOSING ACCOUNT BALANCE	S \$	( <b>S1</b> plus <b>S2</b> plus <b>S3</b> )	
	Accumulation phase value	X1 \$		
	Retirement phase value	X2 \$		
	Outstanding limited recourse borrowing arrangement amount	<b>Y</b> \$		

OFFICIAL: Sensitive (when completed)

#### **MEMBER 2**

Title: Mr Mrs Miss Ms Other

Family name

First given name

Other given names

Day

Date of birth

Month

Year

#### Member's TFN

See the Privacy note in the Declaration.

OPENING ACCOUNT BALANCE \$ Contributions Proceeds from primary residence disposal Refer to instructions for completing these labels. **H**\$ Employer contributions Day Month Year **A**\$ H1 Receipt date ABN of principal employer Assessable foreign superannuation fund amount A1 1\$ Personal contributions Non-assessable foreign superannuation fund amount **B**\$ J \$ CGT small business retirement exemption Transfer from reserve: assessable amount **C** \$ **K**\$ CGT small business 15-year exemption amount Transfer from reserve: non-assessable amount **D**\$ L \$ Personal injury election Contributions from non-complying funds and previously non-complying funds **E**\$ **T**\$ Spouse and child contributions **F**\$ Any other contributions (including Super Co-contributions Other third party contributions and Low Income Super Amounts) **G** \$ **M**\$ TOTAL CONTRIBUTIONS N \$ (Sum of labels A to M) Allocated earnings or losses Loss Other transactions **O**\$ Inward rollovers and transfers Accumulation phase account balance **P**\$ **S1**\$ Outward rollovers and transfers Retirement phase account balance **Q** \$ - Non CDBIS

**S2**\$ Retirement phase account balance - CDBIS

TRIS Count CLOSING ACCOUNT BALANCE **S**\$

**S3**\$

Accumulation phase value X1 \$

Retirement phase value X2 \$

Outstanding limited recourse **Y**\$ borrowing arrangement amount

**OFFICIAL: Sensitive** (when completed)

R1 \$

**R2** \$

Lump Sum payments

Income stream payments

(S1 plus S2 plus S3)

Code

Code

5	Section H: Assets and liab	oilities		
5a	Australian managed investments	Listed trusts	A \$	
		Unlisted trusts	B \$	
		Insurance policy	<b>C</b> \$	
	Othe	r managed investments	D \$	
b	Australian direct investments	Cash and term deposits	E \$	
	Limited recourse borrowing arrangements Australian residential real property	Debt securities	F \$	
	J1 \$	Loans	G \$	
	Australian non-residential real property <b>J2</b> \$	Listed shares	H \$	
	Overseas real property	Unlisted shares	1\$	
	J3 \$ Australian shares	Limited recourse porrowing arrangements		
	J4 \$	Non-residential	K \$	
	Overseas shares	real property		
	J5 \$	Residential real property		
	Other	Collectables and	мф	
	J6 \$	personal use assets		
	Property count	Other assets	• <b>O</b> \$	
	J7			
с	Other investments	Crypto-Currency	<sup>7</sup> N \$	
ōd	Overseas direct investments	Overseas shares	P \$	
	Overseas non-	residential real property	<b>Q</b> \$	
	Overseas	residential real property	r R \$	
	Oversea	s managed investments	S \$	
		Other overseas assets	т\$	
	TOTAL AUSTRALIAN AND (Sum of labels		U \$	

(known as in-house assets) at the end of the income year?

15f	Limited recourse borrowing arrangements If the fund had an LRBA were the LRBA borrowings from a licensed financial institution? Did the members or related parties of the			-	/es			
	fund use personal guarantees or other security for the LRBA?	в	No	١	/es			
16	LIABILITIES	_						
	Borrowings for limited recourse borrowing arrangements							
	V1 \$							
	Permissible temporary borrowings							
	V2 \$							
	Other borrowings							7
	V3 \$			Borrow	vings	V	\$	
	Total member clos total of all CLOSING ACCOUNT BALANCEs fr					w	\$	_
			Reser	ve acco	unts	X	\$	
			Ot	ther liabi	lities	Y	\$	
			τοτα	L LIABII	LITIES	z	\$	

## Section I: Taxation of financial arrangements

17 Taxation of financial arrangements (TOFA)

- Total TOFA gains H \$
- Total TOFA losses | \$

# Section J: Other information

### Family trust election status

hily trust election status If the trust or fund has made, or is making, a family trust election, write the four-digit income year write 2023 specified of the election (for example, for the 2022-23 income year, write 2023).

> If revoking or varying a family trust election, print  ${\bf R}$  for revoke or print  ${\bf V}$  for variation, В and complete and attach the Family trust election, revocation or variation 2023.

#### Interposed entity election status

If the trust or fund has an existing election, write the earliest income year specified. If the trust or fund is making one or more elections this year, write the earliest income year being C specified and complete an Interposed entity election or revocation 2023 for each election.

> If revoking an interposed entity election, print **R**, and complete D and attach the Interposed entity election or revocation 2023.

## Section K: Declarations



Penalties may be imposed for false or misleading information in addition to penalties relating to any tax shortfalls.

#### Important

Before making this declaration check to ensure that all income has been disclosed and the annual return, all attached schedules and any additional documents are true and correct in every detail. If you leave labels blank, you will have specified a zero amount or the label was not applicable to you. If you are in doubt about any aspect of the annual return, place all the facts before the ATO.

#### Privacy

The ATO is authorised by the *Taxation Administration Act 1953* to request the provision of tax file numbers (TFNs). We will use the TFN to identify the entity in our records. It is not an offence not to provide the TFN. However if you do not provide the TFN, the processing of this form may be delayed.

Taxation law authorises the ATO to collect information and disclose it to other government agencies. For information about your privacy go to **ato.gov.au/privacy** 

### TRUSTEE'S OR DIRECTOR'S DECLARATION:

I declare that, the current trustees and directors have authorised this annual return and it is documented as such in the SMSF's records. I have received a copy of the audit report and are aware of any matters raised therein. The information on this annual return, including any attached schedules and additional documentation is true and correct.

Authorised trustee's, director's or public officer's signature

	Day		Month		Year
Date		/		/	

Month

### Preferred trustee or director contact details:

Title:	Mr	Mrs	Miss	Ms	Other
Family	name				

First given name

Other given names

Phone number Email address

Non-individual trustee name (if applicable)

ABN of non-	individual	trustee
-------------	------------	---------

Time taken to prepare and complete this annual return Hrs

The Commissioner of Taxation, as Registrar of the Australian Business Register, may use the ABN and business details which you provide on this annual return to maintain the integrity of the register. For further information, refer to the instructions.

#### TAX AGENT'S DECLARATION:

I declare that the Self-managed superannuation fund annual return 2023 has been prepared in accordance with information provided by the trustees, that the trustees have given me a declaration stating that the information provided to me is true and correct, and that the trustees have authorised me to lodge this annual return.

Tax agent's signature

		Date / /
Tax agent's contact details		
Title: Mr Mrs Miss Ms Other Family name	r	
First given name	Other given names	
Tax agent's practice		
Tax agent's phone number	Reference number	Tax agent number

# THE KR & JS GUTHRIE SUPERANNUATION FUND Detailed Purchase and Disposal Report

For The Period 01 July 2022 - 30 June 2023

Transaction Description Date	Units	Unit Price \$	Amount \$
Shares in Listed Companies (Australian) (77600)			
Acrux Limited (ACR.AX)			
25/05/2023	(27,570.00)	0.96	(26,425.80)
	(27,570.00)		(26,425.80)
Brambles Limited (BXB.AX)			
13/10/2022	75.00	11.91	893.25
13/04/2023	71.00	13.10	930.10
	146.00		1,823.35
Computer Share Ltd (CPU.AX)			
12/09/2022	34.00	24.52	833.68
21/03/2023	33.00	24.80	818.40
	67.00		1,652.08
Fortescue Metals Group Ltd (FMG.AX)			
29/09/2022	186.00	17.74	3,299.08
29/03/2023	97.00	22.53	2,185.31
	283.00		5,484.39
Macquarie Group Limited (MQG.AX)			
04/07/2022	15.00	177.11	2,656.65
13/12/2022	12.00	178.80	2,145.60
	27.00		4,802.25
National Australia Bank (NAB.AX)			
05/07/2022	116.00	31.35	3,636.60
14/12/2022	127.00	31.41	3,989.07
	243.00	0111	7,625.67
Newcrest Mining Limited (NCM.AX)			.,
20/09/2022	25.00	17.18	429.50
30/03/2023	32.00	23.79	761.28
50/03/2023	57.00	20.10	1,190.78
Transurban Croup (TCL AX)	01.00		1,100.70
Transurban Group (TCL.AX)	82.00	14.07	1 104 40
23/08/2022	83.00	14.27	1,184.46
30/12/2022	91.00	13.44	1,222.83 2,407.29
	174.00		2,407.29
Woodside Energy Group Ltd (WDS.AX)			
06/10/2022	118.00	32.04	3,780.72
	118.00		3,780.72
Wesfarmers Limited (WES.AX)			
06/10/2022	49.00	45.86	2,247.05
28/03/2023	42.00	48.98	2,056.97
	91.00		4,304.02

# Capital gains tax (CGT) schedule



### When completing this form

Print clearly, using a black or dark blue pen only.



- Do not use correction fluid or covering stickers.
- Sign next to any corrections with your full signature (not initials).
- Use in conjunction with company, trust, fund income tax return or the self-managed superannuation fund annual return.
- Refer to the Guide to capital gains tax 2023 available on our website at ato.gov.au for instructions on how to complete this schedule.

#### Tax file number (TFN)

We are authorised by law to request your TFN. You do not have to quote your TFN. However, if you don't it could increase the chance of delay or error in processing your form.

#### Australian business number (ABN)

#### Taxpayer's name

### 1 Current year capital gains and capital losses

		Capital gain	Capital loss	
Shares in companies listed on an Australian securities exchange	A \$	Capitai gain	K \$	
Other shares	В\$		L \$	
Units in unit trusts listed on an Australian securities exchange	C \$		M\$	
Other units	D \$		N \$	
Real estate situated in Australia	Е\$		O \$	
Other real estate	F \$		P \$	
Amount of capital gains from a trust (including a managed fund)	G \$			
Collectables	Н\$		Q \$	
Other CGT assets and any other CGT events			R \$	
Amount of capital gain previously deferred under transitional CGT relief for superannuation funds	S \$		Add the amounts at labels <b>K</b> to <b>R</b> and write the total in item <b>2</b> label <b>A – Total current year</b> <b>capital losses</b> .	
Total current year capital gains	J \$			

2	Capital losses	
	Total current year capital losses	A \$
	Total current year capital losses applied	В\$
	Total prior year net capital losses applied	C \$
	Total capital losses transferred in applied (only for transfers involving a foreign bank branch or permanent establishment of a foreign financial entity)	D \$
	Total capital losses applied	E \$
		Add amounts at <b>B</b> , <b>C</b> and <b>D</b> .
3	Unapplied net capital losses carried forward	
	Net capital losses from collectables carried forward to later income years	A \$
	Other net capital losses carried forward to later income years	в\$
		Add amounts at <b>A</b> and <b>B</b> and transfer the total to label <b>V</b> – <b>Net capital losses carried forward</b> <b>to later income years</b> on your tax return.
4	CGT discount	
	Total CGT discount applied	A \$
5	CGT concessions for small business	
-	Small business active asset reduction	A \$
	Small business retirement exemption	В\$
	Small business rollover	C \$
	Total small business concessions applied	D \$
6	Net capital gain	
	Net capital gain	A \$
		1.1 less 2E less 44 less 5D (cannot be less than

1J less 2E less 4A less 5D (cannot be less than zero). Transfer the amount at A to label A – Net capital gain on your tax return.

7	Earnout arrangements		
	Are you a party to an earnout arrangement? <b>A</b> Yes, as a buyer (Print $\mathcal{X}$ in the appropriate box.)	Yes, as a seller	No
	If you are a party to more than one earnout arrangement, copy and details requested here for each additional earnout arrangement.	d attach a separate sheet to this schedule p	providing the
	How many years does the earnout arrangement run for?	В	
	What year of that arrangement are you in?	С	
	If you are the seller, what is the total estimated capital proceeds from the earnout arrangement?	D \$	
	Amount of any capital gain or loss you made under your non-qualifying arrangement in the income year.	E \$	LOSS
	Request for amendment If you received or provided a financial benefit under a look-through wish to seek an amendment to that earlier income year, complete Income year earnout right created	the following:	year and you
	Amended net capital gain or capital losses carried forward	G \$	LOSS
8	Other CGT information required (if applicable)		CODE
	Small business 15 year exemption - exempt capital gains	A \$	/
	Capital gains disregarded by a foreign resident	В\$	
	Capital gains disregarded as a result of a scrip for scrip rollover	C \$	
	Capital gains disregarded as a result of an inter-company asset rollover	D \$	
	Capital gains disregarded by a demerging entity	E \$	

## Taxpayer's declaration

If the schedule is not lodged with the income tax return you are required to sign and date the schedule.

#### Important

Before making this declaration check to ensure that all the information required has been provided on this form and any attachments to this form, and that the information provided is true and correct in every detail. If you are in doubt about any aspect of the tax return, place all the facts before the ATO. The income tax law imposes heavy penalties for false or misleading statements.

#### Privacy

Taxation law authorises the ATO to collect information and disclose it to other government agencies. This includes personal information of the person authorised to sign the declaration. For information about your privacy go to ato.gov.au/privacy

I declare that the information on this form is true and correct.			
Signature			
	Date		
	Day	Month	Year
	,	/ /	
Contact name		, ,	
Daytime contact number (include area code)			

Cannot generate PAYG Payment Summary (Income Stream) report. No documents have been previously prepared during the reporting period. Please prepare the documents from the PAYG Payment Summary screen.