

Financial statements and reports for the year ended 30 June 2020

PANIC SUPERANNUATION FUND

Prepared for: Panic Super Pty Ltd

As at 30 June 2020





	Note	2020	2019
		\$	\$
Assets			
Investments			
Derivatives (Options, Hybrids, Future Contracts)	2	1,687	C
Other Assets	3	87,098	214,428
Shares in Listed Companies (Australian)	4	2,781,519	2,338,468
Shares in Unlisted Private Companies (Australian)	5	2,052,829	1,865,341
Shares in Unlisted Private Companies (Overseas)	6	1,502,536	1,502,536
Units in Unlisted Unit Trusts (Australian)	7	958,536	1,052,716
Total Investments	_	7,384,205	6,973,489
Other Assets			
Sundry Debtors		49,594	0
NAB Cash Manager		92	237,297
NAB Share Trading account		1,416	1,624
Bell Potter Trading Account		124,169	205,877
Distributions Receivable		5,330	1,757
Club Investible Cash Account		1,750	1,750
Bell Potter Lending Facility		29,532	(198)
Income Tax Refundable		28,680	36,007
Total Other Assets	_	240,563	484,114
Total Assets	_	7,624,768	7,457,603
Less:			
Liabilities			
PAYG Payable		0	1,417
Total Liabilities	_	0	1,417
Net assets available to pay benefits		7,624,768	7,456,186
Represented by:			
Liability for accrued benefits allocated to members' accounts	9, 10		
		1,818,506	1,882,626
Valente, Nicola - Pension (Pension)			
Valente, Nicola - Pension (Pension) Valente, Nicola - Accumulation		2,877,789	2,758,681
		2,877,789 572,133	
Valente, Nicola - Accumulation			589,346
Valente, Nicola - Accumulation Valente, Patricia - Pension (Pension)		572,133	2,758,681 589,346 633,524 67,705

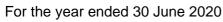
Statement of Financial Position



As at 30 June 2020

N	ote	2020	2019
		\$	\$
Valente, Patricia - Pension (Account Based Pension 11)	2	258,121	265,852
Valente, Patricia - Pension (Account Based Pension 12)	3	312,230	321,621
Total Liability for accrued benefits allocated to members' accounts	7,6	624,768	7,456,186

Operating Statement





	Note	2020	2019
		\$	\$
Income			
Investment Income			
Trust Distributions	13	165,979	146,480
Dividends Received	12	122,304	117,000
Interest Received		1,016	11,350
Contribution Income			
Personal Concessional		25,000	0
Transfers In		590,000	635,000
Total Income		904,299	909,830
Expenses			
Accountancy Fees		10,522	8,899
ATO Supervisory Levy		259	259
Auditor's Remuneration		176	660
Bank Charges		0	(652)
Interest Paid		3,196	7,516
Filing Fees		267	263
	_	14,419	16,945
Member Payments			
Pensions Paid		84,630	175,000
Investment Losses			
Changes in Market Values	14	397,172	187,913
Total Expenses	_	496,222	379,858
Benefits accrued as a result of operations before income tax		408,077	529,972
Income Tax Expense	15	(25,874)	(34,591)
Benefits accrued as a result of operations	_	433,951	564,562

Notes to the Financial Statements

For the year ended 30 June 2020



Note 1: Summary of Significant Accounting Policies

The trustees have prepared the financial statements on the basis that the Superannuation Fund is a non-reporting entity because there are no users dependent on general purpose financial statements. The financial statements are therefore special purpose financial statements that have been prepared in order to meet the requirements of the Superannuation Industry (Supervision) Act 1993 and associated Regulations, the trust deed of the Fund and the needs of members.

The financial statements have been prepared on a cash basis and are based on historical costs, except for investments which have been measured at market value.

The following significant accounting policies, which are consistent with the policies applied in the previous period unless otherwise stated, have been adopted in the preparation of the financial statements.

The financial statements were authorised for issue by the Director(s).

a. Measurement of Investments

The Fund initially recognises:

- (i) an investment when it controls the future economic benefits expected to flow from the asset. For financial assets, the trade date is considered to be the date on which control of the future economic benefits attributable to the asset passes to the Fund; and
- (ii) a financial liability on the date it becomes a party to the contractual provisions of the instrument.

Investments of the Fund have been measured at market value, which refers to the amount that a willing buyer could reasonably be expected to pay to acquire an asset from a willing seller if the following assumptions were made:

- that the buyer and the seller deal with each other at arm's length in relation to the sale;
- that the sale occurred after proper marketing of the asset; and
- that the buyer and the seller acted knowledgeably and prudentially in relation to the sale.

Market value has been determined as follows:

- (i) shares and other securities listed on the Australian Securities Exchange by reference to the relevant market quotations at the end of the reporting period;
- (ii) units in managed funds by reference to the unit redemption price at the end of the reporting period;
- (iii) fixed-interest securities by reference to the redemption price at the end of the reporting period;
- (iv) unlisted investments are stated at trustees' assessment based on estimated market value at balance date or where necessary, an external valuer's opinion; and
- (v) investment properties at the trustees' assessment of the market value or where necessary a qualified independent valuer's opinion at the end of reporting period.

Financial liabilities, such as trade creditors and other payables, are measured at the gross value of the outstanding balance at the end of the reporting period. The trustees have determined that the gross values of the Fund's financial liabilities is equivalent to their market values. Any remeasurement changes in the gross values of non-current financial liabilities (including liabilities for members' accrued benefits) are recognised in the operating statement in the periods in which they occur.

b. Cash and Cash Equivalents

Cash and cash equivalents include cash on hand and at call, deposits with banks and short-term, highly liquid investments that are readily convertible to cash and subject to an insignificant risk of change in value.

c. Revenue

Revenue is recognised to the extent that it is probable that the economic benefits will flow to the Fund and the revenue can be reliably measured. Revenue is recognised at the fair value of the consideration received or receivable.

Notes to the Financial Statements

For the year ended 30 June 2020



Interest revenue

Interest revenue is recognised in respect of fixed-interest securities, and cash and cash equivalent balances. Interest revenue is recognised upon receipt.

Dividend revenue

Dividend revenue is recognised when the dividend has been paid or, in the case of dividend reinvestment schemes, when the dividend is credited to the benefit of the fund.

Rental revenue

Rental revenue arising from operating leases on investment properties is recognised upon receipt.

Distribution revenue

Distributions from unit trusts and managed funds are recognised as at the date the unit value is quoted ex-distribution and if not received at the end of the reporting period, are reflected in the statement of financial position as a receivable at market value.

Remeasurement changes in market values

Remeasurement changes in the market values of assets are recognised as income and determined as the difference between the market value at year-end or consideration received (if sold during the year) and the market value as at the prior year-end or cost (if acquired during the period).

Contributions

Contributions and transfers in are recognised when the control and the benefits from the revenue have been attained and are recorded by the Fund, gross of any taxes, in the period to which they relate.

d. Liability for Accrued Benefits

The liability for accrued benefits represents the Fund's present obligation to pay benefits to members and beneficiaries, and has been calculated as the difference between the carrying amount of the assets and the carrying amount of the other payables and income tax liabilities as at the end of the reporting period.

e. Critical Accounting Estimates and Judgements

The preparation of financial statements requires the trustees to make judgements, estimates and assumptions that affect the application of accounting policies and the reported amounts of assets and liabilities, income and expenses. Actual results may differ from these estimates.

Estimates and underlying assumptions are reviewed on an ongoing basis. Revisions to accounting estimates are recognised in the period in which the estimate is revised and in any future period affected.

Note 2: Derivatives	(Options, I	Hybrids,	Future (Contracts)
---------------------	-------------	----------	----------	------------

Note 2. Delivatives (Options, Hybrids, Putdre Contracts)	2020 \$	2019 \$
Imugene Limited	1,687	0
	1,687	0
Note 3: Other Assets	2020 \$	2019 \$
BuckitDream Inc	18,904	146,234

Notes to the Financial Statements





Voyajoy Inc	68,194	68,194
	87,098	214,428
lote 4: Shares in Listed Companies (Australian)	2020 \$	2019 \$
Ausmex Mining Group Limited	4,590	0
Advance Nanotek Limited	31,025	0
Avita Therapeutics, Inc.	36,000	0
Australian Vanadium Limited	9,000	13,000
Bell Financial Group Limited	1,518,903	1,327,491
Bell Financial Group Limited	52,500	52,500
BHP Group Limited	89,550	0
Commonwealth Bank	0	142,216
Castle Minerals Limited	18,000	10,000
Celsius Resources Limited.	3,500	7,500
Cellnet Group Limited	36,000	200,000
Cooper Energy Limited	7,500	37,800
Droneshield Limited	9,600	0
Electro Optic Systems Holdings Limited	74,880	0
Firefly Resources Limited	2,667	0
Impedimed Limited	323,640	0
Kairos Minerals Limited	43,000	15,000
Mali Lithium Limited	6,720	9,280
Manalto Limited	5,100	5,100
Marindi Metals Limited	0	4,000
OFX Group Limited	35,125	129,270
Pointsbet Holdings Limited	45,050	0
Redflow Limited	27,614	46,823
Renascor Resources Limited	16,200	42,000
Symbol Mining Limited	7,000	7,000
Superloop Limited	140,250	65,023
		440.700
Sunstone Metals Ltd	18,900	110,700

Notes to the Financial Statements



For the year ended 30 June 2020

For the year ended 30 June 2020 Sezzle Inc.	39,856	0
Thred Limited	10,200	10,200
Tng Limited - Ordinary Fully Paid	59,813	93,042
Tinybeans Group Ltd	0	2,400
Todd River Resources Limited	711	1,122
Woodside Petroleum Ltd	97,425	0
	2,781,519	2,338,467
Note 5: Shares in Unlisted Private Companies (Australian)	2020	2019
Car Next Door Pty Ltd	52,925	32,372
Crowd & Co	0	5,714
Cybr5 Pty Ltd	130,000	0
Disrupt Industries	0	6,667
Fingerprint4Success Pty Ltd	43,243	25,000
GeoSnapShot Pty Ltd	11,070	9,136
Groupee Pty Ltd	9,070	9,070
Headsafe IP Pty Ltd	24,270	23,097
Inamo Group Pty Ltd	50,000	50,000
Ivy Lab	36,451	39,452
Juggle Street Pty Ltd	84,713	70,413
Lake Victoria Gold Ltd	116,667	100,000
Manettas Seafood Pty Ltd	79,249	79,249
Northstar Energy Ltd	250,000	250,000
Shopof.u Pty Ltd	6,944	6,945
Tanzoz Australia Pty Ltd	58,501	58,501
Tritium Pty Ltd - C Class Shares	91,608	91,608
Tritium	1,008,117	1,008,117
	2,052,828	1,865,341
Note 6: Shares in Unlisted Private Companies (Overseas)	2020 \$	2019 \$
Amalfi Capital Investments Limited	70,458	70,458
Morpheus Ventures Holdings GP, LLC	1,363,884	1,363,884

Notes to the Financial Statements

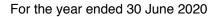
For the year ended 30 June 2020



Voyajoy Inc	68,194	68,194
	1,502,536	1,502,536
Note 7: Units in Unlisted Unit Trusts (Australian)	2020 \$	2019
Alceon Assembly Trust	47,000	0
Alceon RE Trust No. 9	150,000	141,000
Alceon Moorooka Retail Trust	0	200,000
Alceon QLD RE Trust No.3	290,669	300,000
Alceon QLD RE Trust No.4	59,547	82,602
Alceon QLD RE Trust No.5	100,000	0
Carseldine Gardens Retirement Village Fund	311,320	329,114
	958,536	1,052,716
Note 8: Banks and Term Deposits		
Banks	2020 \$	2019 \$
Bell Potter Lending Facility	29,532	(198)
Bell Potter Trading Account	124,169	205,877
Club Investible Cash Account	1,750	1,750
NAB Cash Manager	92	237,297
NAB Share Trading account	1,416	1,624
	156,959	446,350
Note 9: Liability for Accrued Benefits	2020	2019
		\$
Lightlity for accrued benefits at beginning of year	\$ 7.456.187	•
Liability for accrued benefits at beginning of year Benefits accrued as a result of operations	7,456,187	7,298,879
Liability for accrued benefits at beginning of year Benefits accrued as a result of operations Current year member movements	·	•
Benefits accrued as a result of operations	7,456,187 433,951	7,298,879 564,563

Note 10: Vested Benefits

Notes to the Financial Statements





Vested benefits are benefits that are not conditional upon continued membership of the fund (or any factor other than resignation from the plan) and include benefits which members were entitled to receive had they terminated their fund membership as at the end of the reporting period.

	2020 \$_	2019 \$_
Vested Benefits	7,624,768	7,456,187

Note 11: Guaranteed Benefits

No guarantees have been made in respect of any part of the liability for accrued benefits.

NIA+A	40.	Divid	
Note	12:	טועום	lenas

2020 \$	2019 \$
4,970	0
115,671	77,658
0	12,500
0	332
488	0
1,175	5,506
0	1,578
0	19,427
122,304	117,001
	\$ 4,970 115,671 0 0 488 1,175 0 0

Note 13: Trust Distributions

	2020 \$	2019 \$
Alceon QLD RE Trust No.4	11,268	7,945
Alceon QLD RE Trust No.3	43,882	30,712
Carseldine Gardens Retirement Village Fund	14,898	15,907
Alceon RE Trust No. 9	25,623	0
Alceon Moorooka Retail Trust	20,713	8,311
Morpheus Ventures Holdings GP, LLC	49,594	0
Metro NCA Trust	0	3,214
Sandstone Point Trust	0	68,786
Alceon RE Trust No.8	0	11,605
	165,978	146,480

Notes to the Financial Statements





Note 14: C	Changes in	Market	Values
------------	------------	--------	--------

Unrealised Movements in Market Value	2020	2019
Derivatives (Options, Hybrids, Future Contracts)	\$	\$
Imugene Limited	1,687	0
	1,687	0
Other Assets		
BuckitDream Inc	(127,331)	12,841
Voyajoy Inc		6,014
	(127,331)	18,855
Shares in Listed Companies (Australian) Advance Nanotek Limited	(14,122)	0
Ausmex Mining Group Limited	(20,196)	0
Australian Vanadium Limited	(4,000)	(38,056)
Avita Therapeutics, Inc.	(5,427)	0
BHP Group Limited	18,587	0
Bell Financial Group Limited	0	11,700
Bell Financial Group Limited	338,344	(98,835)
Bendigo And Adelaide Bank Limited	0	1,982
Birimian Limited	0	16,088
Castle Minerals Limited	8,000	(3,857)
Cellnet Group Limited	(164,000)	(165,000)
Celsius Resources Limited.	(4,000)	(31,250)
Commonwealth Bank	(17,287)	17,287
Cooper Energy Limited	(4,157)	1,837
Droneshield Limited	(15,261)	0
Electro Optic Systems Holdings Limited	(1,528)	0
Firefly Resources Limited	(47,388)	0
Imdex Limited	0	2,375
Impedimed Limited	(40,262)	0
Kairos Minerals Limited	28,000	(19,000)
Mali Lithium Limited	(2,560)	(41,048)
Manalto Limited	0	(30,600)

Notes to the Financial Statements





or the year ended 30 June 2020		
Marindi Metals Limited	46,055	(17,874)
OFX Group Limited	60,152	(33,015)
Pointsbet Holdings Limited	15,904	0
Redflow Limited	(19,210)	(40,420)
Renascor Resources Limited	(18,811)	(6,000)
Sezzle Inc.	26,456	0
Suda Pharmaceuticals Ltd	4,200	(14,126)
Sunstone Metals Ltd	(91,800)	565
Superloop Limited	(37,326)	2,020
Symbol Mining Limited	0	(22,160)
Thred Limited	0	(5,100)
Tinybeans Group Ltd	(400)	1,650
Tng Limited - Ordinary Fully Paid	(40,540)	(17,722)
Todd River Resources Limited	(410)	(1,560)
Villa World Limited.	0	17,021
Woodside Petroleum Ltd	(5,242)	0
	(8,228)	(513,097)
Shares in Unlisted Private Companies (Australian) Car Next Door Pty Ltd	20,553	8
Crowd & Co	(5,714)	1,428
Cybr5 Pty Ltd	80,000	0
Disrupt Industries	(6,667)	0
Fingerprint4Success Pty Ltd	18,243	0
GeoSnapShot Pty Ltd	1,934	0
Headsafe IP Pty Ltd	1,173	5,041
Ivy Lab	(3,001)	2,938
Juggle Street Pty Ltd	(40,700)	10,569
Lake Victoria Gold Ltd	6,667	0
Manettas Seafood Pty Ltd	0	55,111
Shopof.u Pty Ltd	(1)	0
Tanzoz Australia Pty Ltd	0	(91,495)
Tritium	0	450,682
Tritium Pty Ltd - C Class Shares	0	40,954

Notes to the Financial Statements

For the year ended 30 June 2020



	72,487	475,234
Shares in Unlisted Private Companies (Overseas)		
Amalfi Capital Investments Limited	0	(856)
Morpheus Ventures Holdings GP, LLC	(435,571)	(113,200)
Voyajoy Inc	0	(3,132)
	(435,571)	(117,189)
Units in Unlisted Unit Trusts (Australian) Alceon Assembly Trust	2,000	0
Metro NCA Trust	0	3,541
	2,000	3,541
Total Unrealised Movement	(494,955)	(132,656)
Realised Movements in Market Value	2020 \$	2019 \$
Derivatives (Options, Hybrids, Future Contracts)	(4.076)	0
Imugene Limited	(1,276)	0
Tritium Pty Ltd - Call Option	0	22,911
	(1,276)	22,911
Shares in Listed Companies (Australian) Afterpay Limited	18,499	0
Appen Limited	(1,279)	0
Aristocrat Leisure Limited	5,077	0
Australia And New Zealand Banking Group Limited	(534)	0
BHP Group Limited	(63,033)	0
Bank Of Queensland Limited.	0	(22,161)
Bell Financial Group Limited	127,195	0
Bendigo And Adelaide Bank Limited	0	(13,643)
Bill Identity Limited	(23,968)	0
Bravura Solutions Limited.	0	5,519
Castle Minerals Limited	0	(20,289)
Commonwealth Bank	14,624	0
Cooper Energy Limited	1,454	0
Credit Corp Group Limited	7,038	0

Notes to the Financial Statements

For the year ended 30 June 2020



EML Payments Limited	7,591	0
Electro Optic Systems Holdings Limited	9,872	0
Imdex Limited	0	(13,499)
Kogan.com Ltd	(1,424)	0
Macquarie Group Limited	26,279	0
Marindi Metals Limited	0	(4,126)
Nickel Mines Limited	(9,731)	0
OFX Group Limited	(62,131)	0
Oncosil Medical Ltd	(7,965)	0
Oz Minerals Limited	1,079	0
Paradigm Biopharmaceuticals Limited	3,693	0
Pointsbet Holdings Limited	27,917	0
Qantas Airways Limited	(1,003)	0
Renascor Resources Limited	(4,716)	0
Sezzle Inc.	8,715	C
Splitit Payments Ltd	12,000	0
Telstra Corporation Limited.	3,302	0
Tinybeans Group Ltd	(76)	0
Villa World Limited.	0	(19,209)
Warrego Energy Limited	(28,185)	0
Westpac Banking Corporation	1,714	14,172
Wisr Limited	7,247	0
Zoono Group Limited	19,807	0
	99,058	(73,236)
hares in Unlisted Private Companies Australian)		
Alceon Eagle Pty Ltd		(1,391)
		(1,391)
Inits in Unlisted Unit Trusts (Australian) Metro NCA Trust	0	(3,541)
	0	(3,541)
al Realised Movement	97,782	(55,257)

Notes to the Financial Statements





hanges in Market Values	(397,173)	(187,913)
ote 15: Income Tax Expense The components of tax expense comprise	2020 \$	2019 \$
Current Tax	(25,874)	(34,590)
Income Tax Expense	(25,874)	(34,590)
The prima facie tax on benefits accrued before income tax is reconciled to	the income tax as follows:	
Prima facie tax payable on benefits accrued before income tax at 15%	61,212	79,496
Less: Tax effect of:		
Non Taxable Transfer In	88,500	95,250
Exempt Pension Income	29,266	19,026
Realised Accounting Capital Gains	14,667	(8,289)
Accounting Trust Distributions	24,897	21,972
Add: Tax effect of:		
Decrease in MV of Investments	74,243	19,898
SMSF Non-Deductible Expenses	411	1,283
Pension Payments	12,694	26,250
Franking Credits	7,782	7,129
Net Capital Gains	14,435	740
Taxable Trust Distributions	18,134	9,989
Rounding	1	1
Income Tax on Taxable Income or Loss	31,582	16,827
Less credits:		
Franking Credits	51,879	47,529
Current Tax or Refund	(20,297)	(30,702)

PANIC SUPERANNUATION FUND Trustees Declaration

Panic Super Pty Ltd ACN: 061703795



The directors of the trustee company have determined that the Fund is not a reporting entity and that these special purpose financial statements should be prepared in accordance with the accounting policies described in Note 1 to the financial statements.

The directors of the trustee company declare that:

- (i) the financial statements and notes to the financial statements for the year ended 30 June 2020 present fairly, in all material respects, the financial position of the Superannuation Fund at 30 June 2020 and the results of its operations for the year ended on that date in accordance with the accounting policies described in Note 1 to the financial statements;
- (ii) the financial statements and notes to the financial statements have been prepared in accordance with the requirements of the trust deed; and
- (iii) the operation of the superannuation fund has been carried out in accordance with its trust deed and in compliance with the requirements of the Superannuation Industry (Supervision) Act 1993 and associated Regulations during the year ended 30 June 2020.

Specifically, the directors of the trustee company declare that:

Signed in accordance with a resolution of the directors of the trustee company by:

Dated this day of

- in accordance with s120 of the Superannuation Industry (Supervision) Act 1993, no individual trustee has been or is a disqualified person;
- the Fund has satisfactory title to all assets, all assets are unencumbered and free from charge as prescribed by s50 of the Superannuation Industry (Supervision) Act 1993 and reg13.14 of the Superannuation Industry (Supervision) Regulations 1994: and
- to the knowledge of the directors of the trustee company, there have been no events or transactions subsequent to the balance date which could have a material impact on the Fund. Where such events have occurred, the effect of such events has been accounted and noted in the Fund's financial statements.

,	
licola Valente	
anic Super Pty Ltd	
pirector	
atricia Valente	
Panic Super Pty Ltd	
pirector	

Memorandum of Resolutions of the Director(s) of

Panic Super Pty Ltd ACN: 061703795 ATF PANIC SUPERANNUATION FUND



FINANCIAL STATEMENTS OF SUPERANNUATION FUND:

It was resolved that the financial statements would be prepared as special purpose financial statements as, in the opinion of the trustee(s), the Superannuation Fund is a non-reporting entity and therefore is not required to comply with all Australian Accounting Standards.

It was further resolved that the financial statements and notes to the financial statements of the Superannuation Fund in respect of the year ended 30 June 2020 thereon be adopted.

TRUSTEE'S DECLARATION:

It was resolved that the trustee's declaration of the Superannuation Fund be

signed.

ANNUAL RETURN:

Being satisfied that the Fund had complied with the requirements of the Superannuation Industry (Supervision) Act 1993 (SISA) and Regulations during the year ended 30 June 2020, it was resolved that the annual return be approved, signed and lodged with the Australian Taxation Office.

TRUST DEED:

It was resolved that the advice received from the Fund's legal adviser confirming that the fund's trust deed is consistent with all relevant superannuation and trust

INVESTMENT STRATEGY:

The allocation of the Fund's assets and the Fund's investment performance over the financial year were reviewed and found to be within the acceptable ranges outlined in the investment strategy. After considering the risk, rate of return, diversification and liquidity of the investments and the ability of the Fund to discharge its existing liabilities, it was resolved that the investment strategy continues to reflect the purposes and circumstances of the Fund and its members. Accordingly, no changes in the investment strategy were required.

INSURANCE COVER:

The trustee(s) reviewed the current life and total and permanent disability insurance coverage on offer to the members and resolved that the current insurance arrangements were appropriate for the Fund.

ALLOCATION OF INCOME:

It was resolved that the income of the Fund would be allocated to the members based on their average daily balance (an alternative allocation basis may be percentage of opening balance).

INVESTMENT ACQUISITIONS:

It was resolved to ratify the investment acquisitions throughout the financial year ended 30 June 2020.

INVESTMENT DISPOSALS:

It was resolved to ratify the investment disposals throughout the financial year ended 30 June 2020.

TRUSTEE STATUS:

Each of the trustee(s) confirmed that they are qualified to act as trustee(s) of the Fund and that they are not disqualified persons as defined by s 120 of the SISA.

CONTRIBUTIONS RECEIVED:

It was resolved that the contributions during the year be allocated to members on the basis of the schedule provided by the principal Fund employer.

ACCEPTANCE OF ROLLOVERS:

The trustee has ensured that any rollover made to the Fund, meets the requirements of the Fund's deed and does not breach the superannuation laws in relation to:

- 1. making rollover between Funds; and,
- 2. breaching the Fund or the member investment strategy.

The trustee has reviewed the rollover and received advice that the rollover is in accordance with the Trust Deed and the rules of the Fund and the

Memorandum of Resolutions of the Director(s) of



Panic Super Pty Ltd ACN: 061703795 ATF PANIC SUPERANNUATION FUND

superannuation laws. As such the trustee has resolved to accept the rollover on behalf of the member.

PAYMENT OF BENEFITS:

The trustee has ensured that any payment of benefits made from the Fund, meets the requirements of the Fund's deed and does not breach the superannuation laws in relation to:

- 1. making payments to members; and,
- 2. breaching the Fund or the member investment strategy.

The trustee has reviewed the payment of the benefit and received advice that the transfer is in accordance with the Deed and the superannuation laws. As such the trustee has resolved to allow the payment of the benefits on behalf of the member.

CLOSURE:	Signed as a true record –
	Nicola Valente
	1 1
	Patricia Valente



Nicola Valente 2504/12 Cunningham Street Newstead, Queensland, 4006, Australia

Your Details

Date of Birth : Provided Age: 67

Tax File Number: Provided

Date Joined Fund: 13/10/2009

Service Period Start Date: 25/06/1979

Date Left Fund:

Member Code: VALNIC00001P

Account Start Date 31/08/2014

Account Phase: Retirement Phase

Account Description: Pension

Nominated Beneficiaries N/A

Vested Benefits 1,818,507
Total Death Benefit 1,818,507

0

Current Salary 0
Previous Salary 0

Your Detailed Account Summary

Disability Benefit

Management Fees Member Expenses

Internal Transfer Out

Closing balance at

Benefits Paid/Transfers Out Superannuation Surcharge Tax

30/06/2020

Your Balance

Total Benefits 1,818,507

Preservation Components

Preserved

Unrestricted Non Preserved 1,818,507

Restricted Non Preserved

Tax Components

Tax Free (0.01%) 198

Taxable 1,818,309

		This Year	Last Year
Opening balance at	01/07/2019	1,882,626	1,950,442
Increases to Member a	account during the period		
Employer Contribution	S		
Personal Contributions	s (Concessional)		
Personal Contributions	s (Non Concessional)		
Government Co-Contr	ibutions		
Other Contributions			
Proceeds of Insurance	Policies		
Transfers In			
Net Earnings		(17,049)	30,174
Internal Transfer In			
Decreases to Member	account during the period		
Pensions Paid		47,070	97,990
Contributions Tax			
Income Tax			
No TFN Excess Contri	butions Tax		
Excess Contributions	Тах		
Refund Excess Contrib	outions		
Division 293 Tax			
Insurance Policy Prem	iums Paid		

1,882,626

1,818,507



Trustee's Disclaimer

Signed by all the trustees of the fund	
Nicola Valente Director	
Patricia Valente Director	



Nicola Valente

2504/12 Cunningham Street

Newstead, Queensland, 4006, Australia

Your Details Nominated Beneficiaries Vested Benefits Date of Birth: Provided **Total Death Benefit** Age: 67 Provided **Current Salary** Tax File Number: Date Joined Fund: 13/10/2009 **Previous Salary** Service Period Start Date: 13/10/2009 Disability Benefit

Date Left Fund: 31/12/2019

Member Code: VALNIC00003P

Account Start Date 31/08/2014

Account Phase: Retirement Phase

Account Phase: Retirement Phase

Account Description: Pension

Your Balance

Total Benefits

Preservation Components

Preserved

Unrestricted Non Preserved Restricted Non Preserved

Tax Components

Tax Free (0.14%) (42)
Taxable 42

Your Detailed Account Summary

This Year Last Year balance at 01/07/2019

N/A

0

n

0

0

Opening balance at 01/07/2019

Increases to Member account during the period

Employer Contributions

Personal Contributions (Concessional)
Personal Contributions (Non Concessional)

Government Co-Contributions

Other Contributions

Proceeds of Insurance Policies

Transfers In
Net Earnings
Internal Transfer In

Decreases to Member account during the period

Pensions Paid Contributions Tax Income Tax

No TFN Excess Contributions Tax

Excess Contributions Tax
Refund Excess Contributions

Division 293 Tax

Insurance Policy Premiums Paid

Management Fees Member Expenses

Benefits Paid/Transfers Out Superannuation Surcharge Tax

Internal Transfer Out

Closing balance at 30/06/2020

0 0



Trustee's Disclaimer

Signed by all the trustees of the fund	
Nicola Valente Director	
Patricia Valente Director	•



Nicola Valente

2504/12 Cunningham Street

Newstead, Queensland, 4006, Australia

Your Details Nominated Beneficiaries Vested Benefits Date of Birth: Provided **Total Death Benefit** Age: 67

Provided **Current Salary** n Tax File Number: Date Joined Fund: 13/10/2009 **Previous Salary** 0 Service Period Start Date: 13/10/2009 Disability Benefit 0 Date Left Fund: 31/12/2019

Member Code: VALNIC00004P Account Start Date 27/08/2014

Account Phase: Retirement Phase

Pension Account Description:

Your Balance Your Detailed Account Summary

Total Benefits This Year Last Year

Opening balance at 01/07/2019 **Preservation Components**

Preserved Increases to Member account during the period

Unrestricted Non Preserved **Employer Contributions**

Restricted Non Preserved Personal Contributions (Concessional) Personal Contributions (Non Concessional)

Tax Components

Government Co-Contributions Tax Free (0.09%) (8) Other Contributions

Taxable 8 Proceeds of Insurance Policies

Transfers In **Net Earnings** Internal Transfer In

Decreases to Member account during the period

N/A

0

Pensions Paid Contributions Tax Income Tax

No TFN Excess Contributions Tax

Excess Contributions Tax Refund Excess Contributions

Division 293 Tax

Insurance Policy Premiums Paid

Management Fees Member Expenses

Benefits Paid/Transfers Out Superannuation Surcharge Tax

Internal Transfer Out

Closing balance at 30/06/2020 0 0



Trustee's Disclaimer

Signed by all the trustees of the fund	
Nicola Valente Director	
Patricia Valente Director	•



Nicola Valente

2504/12 Cunningham Street

Newstead, Queensland, 4006, Australia

Your Details Nominated Beneficiaries N/A Vested Benefits Date of Birth: Provided **Total Death Benefit** 0 Age: 67 Provided **Current Salary** n Tax File Number: Date Joined Fund: 13/10/2009 **Previous Salary** Service Period Start Date: 13/10/2009 Disability Benefit 0 Date Left Fund: 31/12/2019 Member Code: VALNIC00005P

22/04/2015

Pension

Retirement Phase

Your Balance

Account Description:

Account Start Date

Account Phase:

Total Benefits

Preservation Components

Preserved

Unrestricted Non Preserved Restricted Non Preserved

Tax Components

Tax Free (0.09%) (7)
Taxable 7

Your Detailed Account Summary

This Year Last Year

Opening balance at 01/07/2019

Increases to Member account during the period

Employer Contributions

Personal Contributions (Concessional)
Personal Contributions (Non Concessional)

Government Co-Contributions

Other Contributions

Proceeds of Insurance Policies

Transfers In
Net Earnings
Internal Transfer In

Decreases to Member account during the period

Pensions Paid Contributions Tax Income Tax

No TFN Excess Contributions Tax

Excess Contributions Tax
Refund Excess Contributions

Division 293 Tax

Insurance Policy Premiums Paid

Management Fees Member Expenses

Benefits Paid/Transfers Out Superannuation Surcharge Tax

Internal Transfer Out

Closing balance at 30/06/2020

0

0



Trustee's Disclaimer

Signed by all the trustees of the fund	
Nicola Valente Director	
Patricia Valente Director	



Nicola Valente

2504/12 Cunningham Street

Newstead, Queensland, 4006, Australia

Your Details Nominated Beneficiaries Vested Benefits Date of Birth: Provided **Total Death Benefit** Age: 67 Provided **Current Salary** Tax File Number: Date Joined Fund: 13/10/2009 **Previous Salary** Service Period Start Date: 13/10/2009 Disability Benefit Date Left Fund: 31/12/2019

VALNIC00006P

Retirement Phase

05/06/2015

Account Description: Pension

Your Balance

Member Code:

Account Phase:

Account Start Date

Total Benefits

Preservation Components

Preserved

Unrestricted Non Preserved Restricted Non Preserved

Tax Components

Tax Free (0.09%) (9)

Taxable

Your Detailed Account Summary

N/A

0

n

0

0

This Year Last Year

Opening balance at 01/07/2019

Increases to Member account during the period

Employer Contributions

Personal Contributions (Concessional)
Personal Contributions (Non Concessional)

Government Co-Contributions

Other Contributions

Proceeds of Insurance Policies

Transfers In
Net Earnings
Internal Transfer In

Decreases to Member account during the period

Pensions Paid Contributions Tax Income Tax

No TFN Excess Contributions Tax

Excess Contributions Tax
Refund Excess Contributions

Division 293 Tax

Insurance Policy Premiums Paid

Management Fees Member Expenses

Benefits Paid/Transfers Out Superannuation Surcharge Tax

Internal Transfer Out

Closing balance at 30/06/2020

0 0



Trustee's Disclaimer

Signed by all the trustees of the fund	
Nicola Valente Director	
Patricia Valente Director	



Nicola Valente 2504/12 Cunningham Street Newstead, Queensland, 4006, Australia

Your Details

Provided

Date of Birth:

Age:

67

Tax File Number:

Provided

Date Joined Fund:

13/10/2009

Service Period Start Date:

25/06/1979

Date Left Fund: Member Code:

VALNIC00007A

Account Start Date

13/10/2009

Account Phase:

Accumulation Phase

Account Description:

Accumulation

Nominated Beneficiaries

N/A

Vested Benefits

2,877,789

Your Balance

Total Benefits 2,877,789

Preservation Components

Preserved

200,152

Unrestricted Non Preserved

2,677,637

Restricted Non Preserved

Tax Components

Tax Free 345,895 2,531,894

Taxable

Your Detailed Account Summary

Personal Contributions (Concessional)

Other Contributions

This Year Last Year Opening balance at 01/07/2019 2,758,681 2,616,295 Increases to Member account during the period **Employer Contributions** Personal Contributions (Non Concessional) **Government Co-Contributions** Proceeds of Insurance Policies Transfers In 295,000 317,500 **Net Earnings** (26,671)42,817 Internal Transfer In Decreases to Member account during the period Pensions Paid Contributions Tax Income Tax 16,536 9,677 No TFN Excess Contributions Tax **Excess Contributions Tax** Refund Excess Contributions Division 293 Tax Insurance Policy Premiums Paid Management Fees Member Expenses Benefits Paid/Transfers Out 132,685 208,255 Superannuation Surcharge Tax Internal Transfer Out Closing balance at 30/06/2020 2,877,789 2,758,680



Trustee's Disclaimer

Signed by all the trustees of the fund	
Nicola Valente Director	
Patricia Valente Director	



Nicola Valente

2504/12 Cunningham Street

Newstead, Queensland, 4006, Australia

Your Details

Provided

N/A

Date of Birth:

67

Age: Tax File Number:

Provided

Date Joined Fund:

13/10/2009

Service Period Start Date: Date Left Fund:

25/06/1979 31/12/2019

Member Code:

VALNIC00011P

Account Start Date

28/07/2015

Account Phase:

Retirement Phase

Account Description:

Account Based Pension 7

Your Balance

Total Benefits

Preservation Components

Preserved

Unrestricted Non Preserved

319

Restricted Non Preserved

(319)

Tax Components

Tax Free (0.11%)

(2)

Taxable

Your Detailed Account Summary

01/07/2019

This Year Last Year

Opening balance at

Nominated Beneficiaries

Vested Benefits

Employer Contributions

Personal Contributions (Concessional)

Personal Contributions (Non Concessional)

Increases to Member account during the period

Government Co-Contributions

Other Contributions

Proceeds of Insurance Policies

Transfers In

Net Earnings

Internal Transfer In

Decreases to Member account during the period

Pensions Paid

Contributions Tax

Income Tax

No TFN Excess Contributions Tax

Excess Contributions Tax

Refund Excess Contributions

Division 293 Tax

Insurance Policy Premiums Paid

Management Fees

Member Expenses

Benefits Paid/Transfers Out

Superannuation Surcharge Tax

Internal Transfer Out

Closing balance at 30/06/2020 0

Page 30 of 60

0



Trustee's Disclaimer

Signed by all the trustees of the fund	
Nicola Valente Director	
Patricia Valente Director	



Nicola Valente

2504/12 Cunningham Street

Newstead, Queensland, 4006, Australia

Your Details

Provided

Date of Birth : Age:

67

Tax File Number:

Provided

Date Joined Fund:

13/10/2009

Service Period Start Date:

Date Left Fund:

31/12/2019

Member Code:

VALNIC00012P

Account Start Date

31/08/2015

Account Phase:

Retirement Phase

Account Description:

Account Based Pension 8

Your Balance

Total Benefits

Preservation Components

Preserved

Unrestricted Non Preserved

Restricted Non Preserved

Tax Components

Tax Free (0.11%)

Taxable

(13) 13 Your Detailed Account Summary

N/A

This Year

Last Year

Opening balance at

Nominated Beneficiaries

Vested Benefits

Increases to Member account during the period

01/07/2019

Employer Contributions

Personal Contributions (Concessional)

Personal Contributions (Non Concessional)

Government Co-Contributions

Other Contributions

Proceeds of Insurance Policies

Transfers In

Net Earnings

Internal Transfer In

Decreases to Member account during the period

Pensions Paid

Contributions Tax

Income Tax

No TFN Excess Contributions Tax

Excess Contributions Tax

Refund Excess Contributions

Division 293 Tax

Insurance Policy Premiums Paid

Management Fees

Member Expenses

Benefits Paid/Transfers Out Superannuation Surcharge Tax

Internal Transfer Out

Closing balance at 30/06/2020

0

ŭΙ

0



Trustee's Disclaimer

Signed by all the trustees of the fund	
Nicola Valente Director	-
Patricia Valente Director	-



Patricia Valente 2504/12 Cunningham Street Newstead, Queensland, 4006, Australia

Your Details

Date of Birth: Provided

Age: 65

Tax File Number: Provided

Date Joined Fund: 13/10/2009

25/06/1979

Date Left Fund:

Your Balance

Service Period Start Date:

Member Code: VALPAT00002P
Account Start Date 31/08/2014
Account Phase: Retirement Phase

Account Description: Pension

Nominated Beneficiaries N/A

Vested Benefits 572,133

Total Death Benefit 572,133

Current Salary 0

Previous Salary

Disability Benefit

0

Total Benefits	572,133
Preservation Components	
Preserved	
Unrestricted Non Preserved	572,133
Restricted Non Preserved	
Tax Components	
Tax Free (0.06%)	336
Taxable	571,797

Your Detailed Account Summary		
	This Year	Last Year
Opening balance at 01/07/2019	589,346	604,082
Increases to Member account during the period		
Employer Contributions		
Personal Contributions (Concessional)		
Personal Contributions (Non Concessional)		
Government Co-Contributions		
Other Contributions		
Proceeds of Insurance Policies		
Transfers In		
Net Earnings	(5,423)	9,424
Internal Transfer In		
Decreases to Member account during the period		
Pensions Paid	11,790	24,160
Contributions Tax		
Income Tax		
No TFN Excess Contributions Tax		
Excess Contributions Tax		
Refund Excess Contributions		
Division 293 Tax		
Insurance Policy Premiums Paid		
Management Fees		
Member Expenses		
Benefits Paid/Transfers Out		
Superannuation Surcharge Tax		
Internal Transfer Out		
Closing balance at 30/06/2020	572,133	589,346



Trustee's Disclaimer

Signed by all the trustees of the fund	
Nicola Valente	
Director	
Patricia Valente	
Director	



Patricia Valente 2504/12 Cunningham Street Newstead, Queensland, 4006, Australia

Your Details

Date of Birth: Provided

65

Tax File Number: Provided

Date Joined Fund: 13/10/2009

Service Period Start Date: 25/06/1979

Date Left Fund:

Age:

Member Code: VALPAT00003P

Account Start Date 31/08/2014

Account Phase: Retirement Phase

Account Description: Pension

Nominated Beneficiaries N/A
Vested Benefits 615,125

Total Death Benefit 615,125

Current Salary 0
Previous Salary 0
Disability Benefit 0

Your Balance

Total Benefits 615,125

Preservation Components

Preserved

Unrestricted Non Preserved 615,125

Restricted Non Preserved

Tax Components

Tax Free (0.07%) 415 Taxable 614,710 Your Detailed Account Summary

Opening balance at 01/07/2019 This Year Last Year 649,376

(5,729)

12,670

Increases to Member account during the period

Employer Contributions

Personal Contributions (Concessional)

Personal Contributions (Non Concessional)

Government Co-Contributions

Other Contributions

Proceeds of Insurance Policies

Transfers In Net Earnings

Transiers in

Internal Transfer In

Decreases to Member account during the period

Pensions Paid

Contributions Tax

Income Tax

No TFN Excess Contributions Tax

Excess Contributions Tax
Refund Excess Contributions

Division 293 Tax

Insurance Policy Premiums Paid

Management Fees

Member Expenses

Benefits Paid/Transfers Out Superannuation Surcharge Tax

Internal Transfer Out

Closing balance at 30/06/2020 615,125 633,525

10,129

25,980



Trustee's Disclaimer

Signed by all the trustees of the fund	
Nicola Valente Director	
Patricia Valente Director	



Patricia Valente

2504/12 Cunningham Street

Newstead, Queensland, 4006, Australia

Your Details Nominated Beneficiaries N/A

Vested Benefits Date of Birth: Provided **Total Death Benefit** 0 65 Age: Provided **Current Salary** n Tax File Number: Date Joined Fund: 13/10/2009 **Previous Salary** 0

Service Period Start Date: 13/10/2009 Date Left Fund: 31/12/2019 Member Code: VALPAT00004P Account Start Date 27/08/2014

Account Phase: Retirement Phase

Pension Account Description:

Your Balance Your Detailed Account Summary

Total Benefits This Year Last Year

Disability Benefit

0

Opening balance at 01/07/2019 **Preservation Components**

Preserved Increases to Member account during the period

Unrestricted Non Preserved **Employer Contributions**

Restricted Non Preserved Personal Contributions (Concessional) Personal Contributions (Non Concessional)

Tax Components

Government Co-Contributions Tax Free (54.70%) (4,775)Other Contributions

Taxable 4,775 Proceeds of Insurance Policies

Transfers In **Net Earnings** Internal Transfer In

Decreases to Member account during the period

Pensions Paid Contributions Tax

Income Tax

No TFN Excess Contributions Tax

Excess Contributions Tax

Refund Excess Contributions

Division 293 Tax

Insurance Policy Premiums Paid

Management Fees

Member Expenses

Benefits Paid/Transfers Out Superannuation Surcharge Tax

Internal Transfer Out

Closing balance at 30/06/2020 0 0



Trustee's Disclaimer

Signed by all the trustees of the fund	
Nicola Valente Director	_
Patricia Valente Director	_



Patricia Valente 2504/12 Cunningham Street Newstead, Queensland, 4006, Australia

Your Details

Date of Birth: Provided

Age: 65

Tax File Number: Provided

13/10/2009

25/06/1979

65,698

Service Period Start Date:

Date Left Fund:

Date Joined Fund:

Your Balance

Taxable

Member Code: VALPAT00005P

Account Start Date 22/04/2015

Account Phase: Retirement Phase

Account Description: Pension

Nominated Beneficiaries N/A

Vested Benefits 65,740

Total Death Benefit 65,740

Current Salary 0

Previous Salary 0

0

Disability Benefit

Total Benefits 65,740

Preservation Components

Preserved
Unrestricted Non Preserved 65,740

Restricted Non Preserved

Tax Components

Tax Free (0.07%) 43

Your Detailed Account Summary This Year Last Year Opening balance at 01/07/2019 67,705 69,404 Increases to Member account during the period **Employer Contributions** Personal Contributions (Concessional) Personal Contributions (Non Concessional) **Government Co-Contributions** Other Contributions Proceeds of Insurance Policies Transfers In **Net Earnings** (615)1,081 Internal Transfer In Decreases to Member account during the period Pensions Paid 1,350 2,780 Contributions Tax Income Tax No TFN Excess Contributions Tax **Excess Contributions Tax** Refund Excess Contributions Division 293 Tax Insurance Policy Premiums Paid Management Fees Member Expenses Benefits Paid/Transfers Out Superannuation Surcharge Tax Internal Transfer Out Closing balance at 30/06/2020 65,740 67,705



Trustee's Disclaimer

Signed by all the trustees of the fund	
Nicola Valente Director	
Patricia Valente Director	-



Patricia Valente

2504/12 Cunningham Street

Newstead, Queensland, 4006, Australia

Your Details Nominated Beneficiaries N/A Vested Benefits Date of Birth: Provided **Total Death Benefit** 0 65 Age: Provided **Current Salary** n Tax File Number: Date Joined Fund: 13/10/2009 **Previous Salary** Service Period Start Date: 13/10/2009 Disability Benefit 0 Date Left Fund: 31/12/2019 Member Code: VALPAT00006P

05/06/2015

Retirement Phase

Account Description: Pension

Your Balance

Account Start Date

Account Phase:

Total Benefits

Preservation Components

Preserved

Unrestricted Non Preserved Restricted Non Preserved

Tax Components

Tax Free (0.07%) (7)
Taxable 7

Your Detailed Account Summary

This Year Last Year

Opening balance at 01/07/2019

Increases to Member account during the period

Employer Contributions

Personal Contributions (Concessional)
Personal Contributions (Non Concessional)

Government Co-Contributions

Other Contributions

Proceeds of Insurance Policies

Transfers In
Net Earnings
Internal Transfer In

Decreases to Member account during the period

Pensions Paid Contributions Tax Income Tax

No TFN Excess Contributions Tax

Excess Contributions Tax
Refund Excess Contributions

Division 293 Tax

Insurance Policy Premiums Paid

Management Fees Member Expenses

Benefits Paid/Transfers Out Superannuation Surcharge Tax

Internal Transfer Out

Closing balance at 30/06/2020

0 0



Trustee's Disclaimer

Signed by all the trustees of the fund	
Nicola Valente Director	
Patricia Valente Director	



Patricia Valente 2504/12 Cunningham Street Newstead, Queensland, 4006, Australia

Your Details

Provided

Date of Birth : Age:

65

Tax File Number:

Provided

Date Joined Fund:

13/10/2009

Service Period Start Date:

25/06/1979

Date Left Fund:

Member Code:

VALPAT00007A

Account Start Date

13/10/2009

Account Phase:

Your Balance

Accumulation Phase

Account Description:

Accumulation

Nominated Beneficiaries

N/A

Vested Benefits

1,105,124

Total Benefits	1,105,124
Preservation Components	
Preserved	196,735
Unrestricted Non Preserved	935,695
Restricted Non Preserved	(27,306)
Tax Components	
Tax Free	26,360
Taxable	1,078,764

Your Detailed Account Summary		
	This Year	Last Year
Opening balance at 01/07/2019	936,831	807,152
Increases to Member account during the period		
Employer Contributions		
Personal Contributions (Concessional)	25,000	
Personal Contributions (Non Concessional)		
Government Co-Contributions Other Contributions		
Proceeds of Insurance Policies		
Transfers In	295,000	317,500
Net Earnings	(9,553)	14,441
Internal Transfer In		
Decreases to Member account during the period		
Pensions Paid		
Contributions Tax	3,750	
Income Tax	5,719	3,262
No TFN Excess Contributions Tax		
Excess Contributions Tax		
Refund Excess Contributions		
Division 293 Tax		
Insurance Policy Premiums Paid		
Management Fees		
Member Expenses		
Benefits Paid/Transfers Out	132,685	199,000
Superannuation Surcharge Tax		
Internal Transfer Out		
Closing balance at 30/06/2020	1,105,124	936,831



Trustee's Disclaimer

Signed by all the trustees of the fund	
Nicola Valente Director	
Patricia Valente Director	



Patricia Valente

2504/12 Cunningham Street

Newstead, Queensland, 4006, Australia

Your Details

Provided

N/A

Date of Birth: Age:

65

Tax File Number:

Provided

Date Joined Fund:

13/10/2009

Service Period Start Date:

25/06/1979

Date Left Fund:

31/12/2019

Member Code:

VALPAT00010P

Account Start Date

28/07/2015

Account Phase:

Retirement Phase

Account Description:

Account Based Pension 7

Your Balance

Total Benefits

Preservation Components

Preserved

(3,728)

Unrestricted Non Preserved

3,728

Restricted Non Preserved

Tax Components

Tax Free (0.07%)

Taxable

(1)

Your Detailed Account Summary

01/07/2019

This Year

Last Year

Opening balance at

Employer Contributions

Nominated Beneficiaries

Vested Benefits

Personal Contributions (Concessional)

Personal Contributions (Non Concessional)

Increases to Member account during the period

Government Co-Contributions

Other Contributions

Proceeds of Insurance Policies

Transfers In

Net Earnings

Internal Transfer In

Decreases to Member account during the period

Pensions Paid

Contributions Tax

Income Tax

No TFN Excess Contributions Tax

Excess Contributions Tax

Refund Excess Contributions

Division 293 Tax

Insurance Policy Premiums Paid

Management Fees

Member Expenses

Benefits Paid/Transfers Out Superannuation Surcharge Tax

Internal Transfer Out

Closing balance at 30/06/2020 0

Page 46 of 60

0



Trustee's Disclaimer

Signed by all the trustees of the fund	
Nicola Valente Director	
Patricia Valente Director	



Patricia Valente

2504/12 Cunningham Street

Newstead, Queensland, 4006, Australia

Your Details

Provided

Date of Birth : Age:

65

Tax File Number:

Provided

Date Joined Fund:

13/10/2009

Service Period Start Date:

Date Left Fund:

31/12/2019

Member Code:

VALPAT00011P

Account Start Date

31/08/2015

Account Phase:

Retirement Phase

Account Description:

Account Based Pension 8

Your Balance

Total Benefits

Total Deficitio

Preservation Components

Preserved

Unrestricted Non Preserved

Restricted Non Preserved

Tax Components

Tax Free (0.07%)

Taxable

(8) 8 Your Detailed Account Summary

This Year

Last Year

Opening balance at

Nominated Beneficiaries

Vested Benefits

01/07/2019

N/A

Increases to Member account during the period

Employer Contributions

Personal Contributions (Concessional)

Personal Contributions (Non Concessional)

Government Co-Contributions

Other Contributions

Proceeds of Insurance Policies

Transfers In

Net Earnings

Internal Transfer In

Decreases to Member account during the period

Pensions Paid

Contributions Tax

Income Tax

No TFN Excess Contributions Tax

Excess Contributions Tax

Refund Excess Contributions

Division 293 Tax

Insurance Policy Premiums Paid

Management Fees

Member Expenses

Benefits Paid/Transfers Out Superannuation Surcharge Tax

Internal Transfer Out

Closing balance at 30/06/2020

0

Page 48 of 60

0



Trustee's Disclaimer

Signed by all the trustees of the fund	
Nicola Valente Director	
Patricia Valente Director	



Patricia Valente 2504/12 Cunningham Street Newstead, Queensland, 4006, Australia

Your Details

Date of Birth : Provided Age: 65

Tax File Number: Provided

Date Joined Fund: 13/10/2009

Service Period Start Date:

Date Left Fund:

Your Balance

Total Benefits

Member Code: VALPAT00014P

Account Start Date 17/08/2016

Account Phase: Retirement Phase

Account Description: Account Based Pension 11

25/06/1979

258,121

Nominated Beneficiaries N/A
Vested Benefits 258,121

Preservation Components	
Preserved	
Unrestricted Non Preserved	258,121
Restricted Non Preserved	
Tax Components	
Tax Free (87.33%)	225,410
Taxable	32,711

Your Detailed Account Summary		
	This Year	Last Year
Opening balance at 01/07/2019	265,852	272,475
Increases to Member account during the period		
Employer Contributions		
Personal Contributions (Concessional)		
Personal Contributions (Non Concessional)		
Government Co-Contributions		
Other Contributions		
Proceeds of Insurance Policies		
Transfers In		
Net Earnings	(2,411)	4,277
Internal Transfer In		
Decreases to Member account during the period		
Pensions Paid	5,320	10,900
Contributions Tax		
Income Tax		
No TFN Excess Contributions Tax		
Excess Contributions Tax		
Refund Excess Contributions		
Division 293 Tax		
Insurance Policy Premiums Paid		
Management Fees		
Member Expenses		
Benefits Paid/Transfers Out		
Superannuation Surcharge Tax		
Internal Transfer Out		
Closing balance at 30/06/2020	258,121	265,852



Trustee's Disclaimer

Signed by all the trustees of the fund	
Nicola Valente Director	•
Patricia Valente Director	



Patricia Valente 2504/12 Cunningham Street Newstead, Queensland, 4006, Australia

Your Details

Age: 65

Tax File Number: Provided

Date Joined Fund: 13/10/2009

Service Period Start Date: 25/06/1979

Date Left Fund:

Date of Birth:

Member Code: VALPAT00015P

Account Start Date 17/08/2016

Account Phase: Retirement Phase

Account Description: Account Based Pension 12

Provided

Nominated Beneficiaries N/A
Vested Benefits 312,230

Your Balance

Total Benefits 312,230

Preservation Components

Preserved

Unrestricted Non Preserved 312,230

Restricted Non Preserved

Tax Components

Tax Free (100.00%) 312,230

Taxable

Your Detailed Account Summary		
Opening balance at 01/07/2019	This Year 321,621	Last Year 329,653
Increases to Member account during the period		
Employer Contributions		
Personal Contributions (Concessional)		
Personal Contributions (Non Concessional)		
Government Co-Contributions Other Contributions		
Proceeds of Insurance Policies		
Transfers In		
Net Earnings	(2,961)	5,158
Internal Transfer In		
Decreases to Member account during the period		
Pensions Paid	6,430	13,190
Contributions Tax		
Income Tax		
No TFN Excess Contributions Tax		
Excess Contributions Tax		
Refund Excess Contributions		
Division 293 Tax		
Insurance Policy Premiums Paid		
Management Fees		
Member Expenses		
Benefits Paid/Transfers Out		
Superannuation Surcharge Tax		
Internal Transfer Out		
Closing balance at 30/06/2020	312,230	321,621



Trustee's Disclaimer

Signed by all the trustees of the fund	
Nicola Valente Director	
Patricia Valente Director	

Investment Income Report

As at 30 June 2020



Investme	nt	Total Income	Franked	Unfranked	Interest/ Other	Franking Credits	Foreign Income	A Foreign Credits * 1	ssessable Income (Excl. Capital Gains) * 2	Other TFN Deductions Credits	Distributed Capital Gains	Non- Assessable Payments
Bank												
	Bell Potter Lending Facility	110.11			110.11	0.00	0.00	0.00	110.11		0.00	0.00
	Bell Potter Trading Account	619.26			619.26	0.00	0.00	0.00	619.26		0.00	0.00
	NAB Cash Manager	285.07			285.07	0.00	0.00	0.00	285.07		0.00	0.00
	NAB Share Trading account	1.68			1.68	0.00	0.00	0.00	1.68		0.00	0.00
		1,016.12			1,016.12	0.00	0.00	0.00	1,016.12		0.00	0.00
Shares in	Listed Companies (Australia	n)										
BFG.AX	Bell Financial Group Limited	115,670.65	115,670.65	0.00		49,573.14			165,243.79	0.00		
BHP.AX	BHP Group Limited	4,970.18	4,970.18	0.00		2,130.08			7,100.26	0.00		
OFX.AX	OFX Group Limited	1,175.00	411.25	763.75		176.25			1,351.25	0.00		
		121,815.83	121,052.08	763.75		51,879.47			173,695.30	0.00		
Shares in	Unlisted Private Companies	(Australian)										
JUGG	Juggle Street Pty Ltd	488.22		488.22					488.22	0.00		
		488.22		488.22					488.22	0.00		
Shares in	Unlisted Private Companies	(Overseas)										
Morpheus	Morpheus Ventures Holdings GP, LLC	49,593.50			40,119.00	0.00	0.00	0.00	40,119.00	0.00	9,474.50	0.00
		49,593.50			40,119.00	0.00	0.00	0.00	40,119.00	0.00	9,474.50	0.00
Units in U	nlisted Unit Trusts (Australia	ın)										
ALCMOO	Alceon Moorooka Retail Trust	20,713.27				0.00	0.00	0.00	0.00	0.00	13,811.35	6,901.92
ALCNO.3	Alceon QLD RE Trust No.3	43,882.47			43,882.47	0.00	0.00	0.00	43,882.47	0.00	0.00	0.00
ALCNO.4	Alceon QLD RE Trust No.4	11,268.36			11,268.36	0.00	0.00	0.00	11,268.36	0.00	0.00	0.00
ALCERE9	Alceon RE Trust No. 9	25,623.01			25,623.01	0.00	0.00	0.00	25,623.01	0.00	0.00	0.00
CARSEL.A	Carseldine Gardens Retirement Village Fund	14,898.34				0.00	0.00	0.00	0.00	0.00	0.00	14,898.34
		116,385.45			80,773.84	0.00	0.00	0.00	80,773.84	0.00	13,811.35	21,800.26

Investment Income Report





							A	Assessable Income	Other	Distributed	Non-
	Total			Interest/	Franking	Foreign	Foreign	(Excl. Capital	Other TFN Deductions	Capital	Assessable
Investment	Income	Franked	Unfranked	Other	Credits	Income	Credits * 1	Gains) * 2	Credits	Gains	Payments
•	289,299.12	121,052.08	1,251.97	121,908.96	51,879.47	0.00	0.00	296,092.48	0.00	23,285.85	21,800.26

Total Assessable Income	327,140.28	
Net Capital Gain	31,047.80	
Assessable Income (Excl. Capital Gains)	296,092.48	

^{* 1} Includes foreign credits from foreign capital gains.

^{*} Assessable Income in the SMSF Annual Return will be different as capital gains and losses from disposals of assets have not been included. For a breakdown of Distributed Capital Gains and Non-Assessable Payments refer to Distributions Reconciliation Report.

PANIC SUPERANNUATION FUND Investment Summary Report



As at 30 June 2020

Investment	Units	Market Price	Market Value	Average Cost	Accounting Cost	Unrealised Gain/(Loss)	Gain/ (Loss)%	Portfolio Weight%
Cash/Bank Accounts								
Bell Potter Lending Facil	lity	29,532.420000	29,532.42	29,532.42	29,532.42			0.39 %
Bell Potter Trading Acco	unt	124,168.850000	124,168.85	124,168.85	124,168.85			1.65 %
Club Investible Cash Acc	count	1,750.300000	1,750.30	1,750.30	1,750.30			0.02 %
NAB Cash Manager		92.030000	92.03	92.03	92.03			0.00 %
NAB Share Trading acco	ount	1,416.400000	1,416.40	1,416.40	1,416.40			0.02 %
			156,960.00		156,960.00		0.00 %	2.08 %
Derivatives (Options, Hybrids	, Future Contracts)							
IMUOC.AX Imugene Limited	153,333.00	0.011000	1,686.66	0.00	0.00	1,686.66	0.00 %	0.02 %
			1,686.66		0.00	1,686.66	0.00 %	0.02 %
Other Assets								
BUCKIT BuckitDream Inc	537,033.00	0.035200	18,903.56	0.25	133,394.08	(114,490.52)	(85.83) %	0.25 %
VOYA Voyajoy Inc	50,000.00	1.363884	68,194.20	1.35	67,595.00	599.20	0.89 %	0.90 %
			87,097.76		200,989.08	(113,891.32)	(56.67) %	1.15 %
Shares in Listed Companies (Australian)							
ANO.AX Advance Nanotek Limite	rd 7,300.00	4.250000	31,025.00	6.18	45,146.58	(14,121.58)	(31.28) %	0.41 %
AMG.AX Ausmex Mining Group L	imited 170,000.00	0.027000	4,590.00	0.15	24,785.58	(20,195.58)	(81.48) %	0.06 %
AVL.AX Australian Vanadium Lin	1,000,000.00	0.009000	9,000.00	0.05	51,056.10	(42,056.10)	(82.37) %	0.12 %
AVH.AX Avita Therapeutics, Inc.	4,000.00	9.000000	36,000.00	10.36	41,426.60	(5,426.60)	(13.10) %	0.48 %
BFG.AX Bell Financial Group Lim	nited 1,298,208.00	1.170000	1,518,903.36	0.93	1,206,184.27	312,719.09	25.93 %	20.14 %
BFGN.AX Bell Financial Group Lim	nited 60,000.00	0.875000	52,500.00	0.68	40,800.00	11,700.00	28.68 %	0.70 %
BHP.AX BHP Group Limited	2,500.00	35.820000	89,550.00	28.39	70,963.17	18,586.83	26.19 %	1.19 %
CDT.AX Castle Minerals Limited	2,000,000.00	0.009000	18,000.00	0.05	92,101.20	(74,101.20)	(80.46) %	0.24 %
CLT.AX Cellnet Group Limited	1,000,000.00	0.036000	36,000.00	0.29	287,311.51	(251,311.51)	(87.47) %	0.48 %
CLA.AX Celsius Resources Limit	ed. 250,000.00	0.014000	3,500.00	0.09	21,773.93	(18,273.93)	(83.93) %	0.05 %
COE.AX Cooper Energy Limited	20,000.00	0.375000	7,500.00	0.49	9,819.95	(2,319.95)	(23.62) %	0.10 %
DRO.AX Droneshield Limited	80,000.00	0.120000	9,600.00	0.31	24,860.99	(15,260.99)	(61.39) %	0.13 %
12:24:02 11/05/2021								

Investment Summary Report

As at 30 June 2020

Investmen	t	Units	Market Price	Market Value	Average Cost	Accounting Cost	Unrealised Gain/(Loss)	Gain/ (Loss)%	Portfolio Weight%
EOS.AX	Electro Optic Systems Holdings Limited	16,000.00	4.680000	74,880.00	4.78	76,407.86	(1,527.86)	(2.00) %	0.99 %
FFR.AX	Firefly Resources Limited	33,333.00	0.080000	2,666.64	1.50	50,055.00	(47,388.36)	(94.67) %	0.04 %
IPD.AX	Impedimed Limited	5,220,000.00	0.062000	323,640.00	0.07	363,902.24	(40,262.24)	(11.06) %	4.29 %
KAI.AX	Kairos Minerals Limited	1,000,000.00	0.043000	43,000.00	0.08	76,083.60	(33,083.60)	(43.48) %	0.57 %
MLL.AX	Mali Lithium Limited	64,000.00	0.105000	6,720.00	0.79	50,327.79	(43,607.79)	(86.65) %	0.09 %
MTL.AX	Manalto Limited	5,100,000.00	0.001000	5,100.00	0.04	206,198.79	(201,098.79)	(97.53) %	0.07 %
OFX.AX	OFX Group Limited	25,000.00	1.405000	35,125.00	2.23	55,634.54	(20,509.54)	(36.86) %	0.47 %
PBH.AX	Pointsbet Holdings Limited	8,500.00	5.300000	45,050.00	3.43	29,146.44	15,903.56	54.56 %	0.60 %
RFX.AX	Redflow Limited	1,200,600.00	0.023000	27,613.80	0.15	182,621.89	(155,008.09)	(84.88) %	0.37 %
RNU.AX	Renascor Resources Limited	1,800,000.00	0.009000	16,200.00	0.03	59,991.83	(43,791.83)	(73.00) %	0.21 %
SZL.AX	Sezzle Inc.	10,600.00	3.760000	39,856.00	1.26	13,400.45	26,455.55	197.42 %	0.53 %
SUDOC.AX	Suda Pharmaceuticals Ltd	280,000.00	0.040000	11,200.00	0.08	21,126.50	(9,926.50)	(46.99) %	0.15 %
STM.AX	Sunstone Metals Ltd	2,700,000.00	0.007000	18,900.00	0.04	110,134.71	(91,234.71)	(82.84) %	0.25 %
SLC.AX	Superloop Limited	141,667.00	0.990000	140,250.33	1.24	175,556.53	(35,306.20)	(20.11) %	1.86 %
SL1.AX	Symbol Mining Limited	1,000,000.00	0.007000	7,000.00	0.03	29,159.50	(22,159.50)	(75.99) %	0.09 %
THD.AX	Thred Limited	5,100,000.00	0.002000	10,200.00	0.03	142,517.05	(132,317.05)	(92.84) %	0.14 %
TNG.AX	Tng Limited - Ordinary Fully Paid	964,723.00	0.062000	59,812.83	0.14	134,258.82	(74,445.99)	(55.45) %	0.79 %
TRT.AX	Todd River Resources Limited	27,360.00	0.026000	711.36	0.22	6,013.70	(5,302.34)	(88.17) %	0.01 %
WPL.AX	Woodside Petroleum Ltd	4,500.00	21.650000	97,425.00	22.81	102,666.58	(5,241.58)	(5.11) %	1.29 %
				2,781,519.32		3,801,433.70	(1,019,914.38)	(26.83) %	36.88 %
Shares in	Unlisted Private Companie	es (Australian)							
CARNEXT	Car Next Door Pty Ltd	371.00	142.654744	52,924.91	87.23	32,364.00	20,560.91	63.53 %	0.70 %
CROWD	Crowd & Co	7,142.00	0.000000	0.00	0.60	4,286.00	(4,286.00)	(100.00) %	0.00 %
CYBR5	Cybr5 Pty Ltd	500.00	260.000000	130,000.00	100.00	50,000.00	80,000.00	160.00 %	1.72 %
DISRUPT	Disrupt Industries	6,667.00	0.000000	0.00	1.00	6,667.00	(6,667.00)	(100.00) %	0.00 %
FINGPANI	Fingerprint4Success Pty Ltd	50.00	864.864800	43,243.24	500.00	25,000.00	18,243.24	72.97 %	0.57 %

12:24:02 11/05/2021

Investment Summary Report

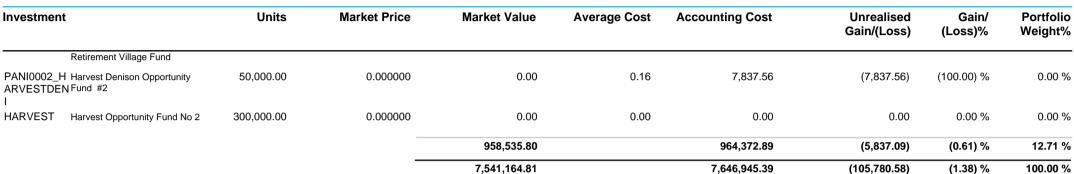
As at 30 June 2020

Investment	t	Units	Market Price	Market Value	Average Cost	Accounting Cost	Unrealised Gain/(Loss)	Gain/ (Loss)%	Portfolio Weight%
Geosnapsho	t GeoSnapShot Pty Ltd	6,195.00	1.786925	11,070.00	1.47	9,135.78	1,934.22	21.17 %	0.15 %
Groupee	Groupee Pty Ltd	7,299.00	1.242704	9,070.50	1.24	9,070.50	0.00	0.00 %	0.12 %
headsafe	Headsafe IP Pty Ltd	4,484.00	5.412480	24,269.56	4.03	18,055.00	6,214.56	34.42 %	0.32 %
INAMO	Inamo Group Pty Ltd	50,000.00	1.000000	50,000.00	1.00	50,000.00	0.00	0.00 %	0.66 %
IVYLAB	Ivy Lab	21,667.00	1.682345	36,451.37	1.69	36,514.42	(63.05)	(0.17) %	0.48 %
JUGG	Juggle Street Pty Ltd	325,821.00	0.260000	84,713.46	0.35	114,851.33	(30,137.87)	(26.24) %	1.12 %
LVG	Lake Victoria Gold Ltd	1,166,667.00	0.100000	116,666.70	0.09	110,000.00	6,666.70	6.06 %	1.55 %
Manettas	Manettas Seafood Pty Ltd	15,951.00	4.968269	79,248.86	1.51	24,137.00	55,111.86	228.33 %	1.05 %
NORTHSTA R	Northstar Energy Ltd	2,500,000.00	0.100000	250,000.00	0.10	250,000.00	0.00	0.00 %	3.32 %
Shopof.u	Shopof.u Pty Ltd	6,945.00	0.999921	6,944.45	1.00	6,945.00	(0.55)	(0.01) %	0.09 %
TANZOZ	Tanzoz Australia Pty Ltd	55,715.00	1.050000	58,500.75	2.69	150,000.00	(91,499.25)	(61.00) %	0.78 %
TRITIU	Tritium	226,895.00	4.443100	1,008,117.17	1.21	275,010.00	733,107.17	266.57 %	13.37 %
TRITIPAN	Tritium Pty Ltd - C Class Shares	20,618.00	4.443100	91,607.84	1.21	24,990.00	66,617.84	266.58 %	1.21 %
				2,052,828.81		1,197,026.03	855,802.78	71.49 %	27.22 %
Shares in l	Jnlisted Private Compani	es (Overseas)							
Amalfi	Amalfi Capital Investments Limited	65,000.00	1.083973	70,458.25	1.10	71,349.27	(891.02)	(1.25) %	0.93 %
Morpheus	Morpheus Ventures Holdings GP, LLC	1,000,000.00	1.363884	1,363,884.00	1.18	1,183,487.74	180,396.26	15.24 %	18.09 %
VOYAJOY	Voyajoy Inc	29,070.00	2.345862	68,194.21	2.45	71,326.68	(3,132.47)	(4.39) %	0.90 %
				1,502,536.46		1,326,163.69	176,372.77	13.30 %	19.92 %
Units in Un	nlisted Unit Trusts (Austra	alian)							
ALCAT	Alceon Assembly Trust	100,000.00	0.470000	47,000.00	0.45	45,000.00	2,000.00	4.44 %	0.62 %
ALCNO.3	Alceon QLD RE Trust No.3	300,000.00	0.968896	290,668.80	0.97	290,668.74	0.06	0.00 %	3.85 %
ALCNO.4	Alceon QLD RE Trust No.4	100,000.00	0.595470	59,547.00	0.60	59,547.02	(0.02)	(0.00) %	0.79 %
ALCNO.5	Alceon QLD RE Trust No.5	100,000.00	1.000000	100,000.00	1.00	100,000.00	0.00	0.00 %	1.33 %
ALCERE9	Alceon RE Trust No. 9	150,000.00	1.000000	150,000.00	1.00	150,000.00	0.00	0.00 %	1.99 %
CARSEL.AX	Carseldine Gardens	500,000.00	0.622640	311,320.00	0.62	311,319.57	0.43	0.00 %	4.13 %

12:24:02 11/05/2021

Investment Summary Report

As at 30 June 2020



7,646,945.39

7,541,164.81



100.00 %

(1.38) %

Statement of Taxable Income



For the year ended 30 June 2020

	2020 \$
Benefits accrued as a result of operations	408,077.00
Less	
Non Taxable Transfer In	590,000.00
Exempt current pension income	195,107.00
Realised Accounting Capital Gains	97,783.00
Accounting Trust Distributions	165,979.00
	1,048,869.00
Add	
Decrease in MV of investments	494,955.00
SMSF non deductible expenses	2,742.00
Pension Payments	84,630.00
Franking Credits	51,879.00
Net Capital Gains	96,236.00
Taxable Trust Distributions	120,893.00
	851,335.00
SMSF Annual Return Rounding	2.00
Taxable Income or Loss	210,545.00
Income Tax on Taxable Income or Loss	31,581.75
Less	
Franking Credits	51,879.47
Tax Adjustment - Non-refundable carry forward tax offsets (D)	5,576.00
CURRENT TAX OR REFUND	(25.072.72)
	(25,873.72)
Supervisory Levy	259.00
Income Tax Instalments Paid	(2,806.00)
AMOUNT DUE OR REFUNDABLE	(28,420.72)