## Self-managed superannuation fund annual return

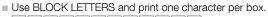
#### Who should complete this annual return?

Only self-managed superannuation funds (SMSFs) can complete this annual return. All other funds must complete the *Fund income tax return 2018* (NAT 71287).

The Self-managed superannuation fund annual return instructions 2018 (NAT 71606) (the instructions) can assist you to complete this annual return.

#### To complete this annual return

Print clearly, using a BLACK pen only.



SMITH ST

Place |X| in ALL applicable boxes.

## Section A: Fund information

#### 1 Tax file number (TFN)

To assist processing, write the fund's TFN at the top of pages 3, 5 and 7.

2018

The ATO is authorised by law to request your TFN. You are not obliged to quote your TFN but not quoting it could increase the chance of delay or error in processing your annual return. See the Privacy note in the Declaration.

A No

Yes

Yes

#### 2 Name of self-managed superannuation fund (SMSF)

3 Australian business number (ABN) (if applicable)

#### 4 Current postal address

Suburb/town

State/territory Postcode

5	Annual return status
	Is this an amendment to the SMSF's 2018 return?

Is this the first required return for a newly registered SMSF? **B** No

6 SMSF auditor Auditor's name		
Title: Mr Mrs Miss Ms Other		
Family name		
First given name Other given names		
SMSF Auditor Number Auditor's phone number		
Postal address		
Suburb/town	State/territory	Postcode
Day Month Year		
Date audit was completed <b>A</b> / /		
Was Part B of the audit report qualified? B No Yes		
If the audit report was qualified, have the reported compliance issues been rectified?		

#### 7 Electronic funds transfer (EFT)

We need your self-managed super fund's financial institution details to pay any super payments and tax refunds owing to you.

#### A Financial institution details for super payments and tax refunds

You must provide the financial institution details of your fund's nominated super account. If you would like your fund's tax refunds paid to a different account, you can provide additional financial institution details at **B**.

Fund BSB number (must be six digits)Fund account numberFund account name (for example, J&Q Citizen ATF J&Q Family SF)

#### B Financial institution details for tax refunds only

If you would like your fund's tax refunds paid to a different account, provide additional financial institution details. Tax refunds cannot be paid to a trustee's personal account. (See relevant instructions.)

BSB number (must be six digits) Account number Account name (for example, J&Q Citizen ATF J&Q Family SF)

#### C Electronic service address alias

We will use your electronic service address alias to communicate with your fund about ATO super payments.

8	Stat	us of S	MSF	Australian superannuation f	und	A N	0	Yes	Fund benefit structure <b>B</b> Code
				e fund trust deed allow acceptanc vernment's Super Co-contribution Low Income Super Contributi	and	CN	0	Yes	
9	Was	the fu	nd wo	ound up during the income y	ear?				
	No	Yes	)	If yes, provide the date on which the fund was wound up	/	Month	/	Year	Have all tax lodgment and payment obligations been met? No Yes
10	Exe	mpt cu	rrent	pension income					
	Did t	he fund p	oay ret	irement phase superannuation inc	ome s	strean	n ben	efits to on	e or more members in the income year?
				exemption for current pension inc pt current pension income at Labe		you n	nust p	bay at leas	t the minimum benefit payment under the law.
	No	Go	to Sec	tion B: Income.					
	Yes	Exe	mpt c	urrent pension income amount	\$				
		Whi	ich me	thod did you use to calculate your	exem	npt cu	irrent	pension ir	icome?
				Segregated assets method	3				
				Unsegregated assets method	; )	Was	an ac	tuarial cer	tificate obtained? <b>D</b> Yes
	Did t	he fund ł	nave a	ny other income that was assessa	ble?				
	ΕY	/es	Go to	Section B: Income.					
	Ν			sing 'No' means that you do not ha Section C: Deductions and non-d					e, including no-TFN quoted contributions. ot complete Section B: Income.)
		lf you a	re enti	tled to claim any tax offsets, you c	an list				

If you are entitled to claim any tax offsets, you can list these at Section D: Income tax calculation statement.

## Section B: Income

Do not complete this section if all superannuation interests in the SMSF were supporting superannuation income streams in the retirement phase for the entire year, there was no other income that was assessable, and you have not realised a deferred notional gain. If you are entitled to claim any tax offsets, you can record these at Section D: Income tax calculation statement.

1 Income		ve a capital gains tax vent during the year?	<b>G</b> No	Yes	If the total capital loss or total capit \$10,000 or you elected to use the the deferred notional gain has beer attach a <i>Capital gains tax (CGT)</i> sc Code	CGT relief in 2017 and 1 realised, complete and
	e	Have you applied an xemption or rollover?	M No	Yes	Coub	
			Net cap	oital gain	A \$	
	Gro	ss rent and other leasi	ng and hiring	income	В\$	
			Gross	s interest	C \$	
		Forestry	managed inv scheme	estment income	<b>X</b> \$	
	Gross foreig	gn income				Loss
D1 \$			Net foreign	income	D \$	
Δ	ustralian frai	nking credits from a Ne	ew Zealand c	ompany	E \$	N under au
				ers from gn funds	F \$	Number
r			oss payment ABN not		Н\$	Loss
1		able contributions	Gross dis from part		I \$	LUSS
R1 \$			*Unfranked		J \$	
plus Asses	ssable perso	nal contributions	*Franked	dividend	К\$	
	o-TFN-quote	d contributions	*Dividend		L \$	
R3 \$ (an am	nount must be	included even if it is zero)		credit css trust	M \$	Code
less Transf		to life insurance		ributions		
R6 \$	company	01 231	contri (R	essable ibutions 1 plus R2 3 less R6)	<b>R</b> \$	
		m's length income ate company dividends	*Other	r income	S \$	Code
	n-arm's lengt	h trust distributions	*Assessable due to char status		Т\$	
<i>plus</i> *Net c U3 \$	other non-arr	n's length income		n-arm's income % tax rate) 2 plus <b>U3</b> )	U \$	
#This is a ma label.	indatory		GROSS II (Sum of label:	NCOME s A to U)	w	Loss
*lf an amoun entered at th		Exempt cur	rrent pension	income	<b>Y</b> \$	
check the ins to ensure the tax treatmen	e correct	TOTAL ASSESSABL	E INCOME (W less Y)	V \$		Loss

## Section C: Deductions and non-deductible expenses

### 12 Deductions and non-deductible expenses

#This is a mandatory

label.

Under 'Deductions' list all expenses and allowances you are entitled to claim a deduction for. Under 'Non-deductible expenses', list all other expenses or normally allowable deductions that you cannot claim as a deduction (for example, all expenses related to exempt current pension income should be recorded in the 'Non-deductible expenses' column).

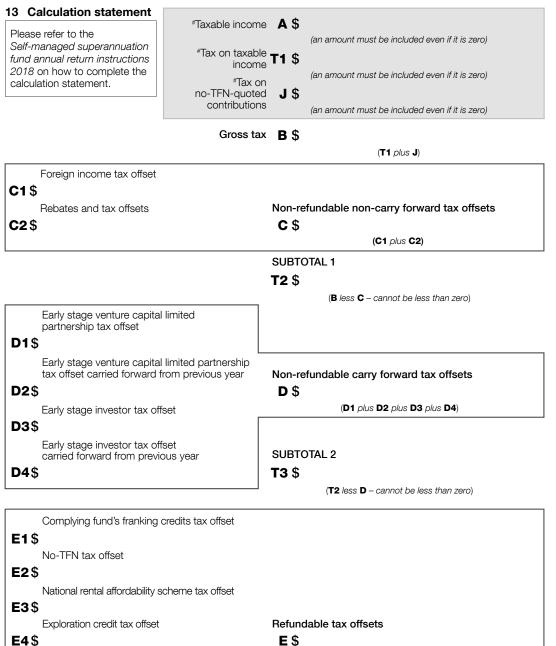
	DEDUCTIONS	NON-DEDUCTIBLE EXPENSES
Interest expenses within Australia	A1 \$	A2 \$
Interest expenses overseas	B1 \$	<b>B2</b> \$
Capital works expenditure		D2 \$
Decline in value of depreciating assets	E1 \$	E2 \$
Insurance premiums – members	F1 \$	F2 \$
Death benefit increase	G1 \$	
SMSF auditor fee	H1 \$	H2 \$
Investment expenses	l1 \$	12 \$
Management and administration expenses	J1 \$	<b>J2</b> \$
Forestry managed investment scheme expense	U1 \$	U2 \$ Code Code
Other amounts	L1 \$	L2 \$
Tax losses deducted	M1 \$	

TOTAL DEDUCTIONS	TOTAL NON-DEDUCTIBLE EXPENSES
N \$	<b>Y</b> \$
(Total <b>A1</b> to <b>M1</b> )	(Total <b>A2</b> to <b>L2</b> )
*TAXABLE INCOME OR LOSS	LOSS TOTAL SMSF EXPENSES
<b>O</b> \$	Z \$
(TOTAL ASSESSABLE INCOME less TOTAL DEDUCTIONS)	(N plus Y)

## Section D: Income tax calculation statement

#### #Important:

Section B label R3, Section C label O and Section D labels A,T1, J, T5 and I are mandatory. If you leave these labels blank, you will have specified a zero amount.



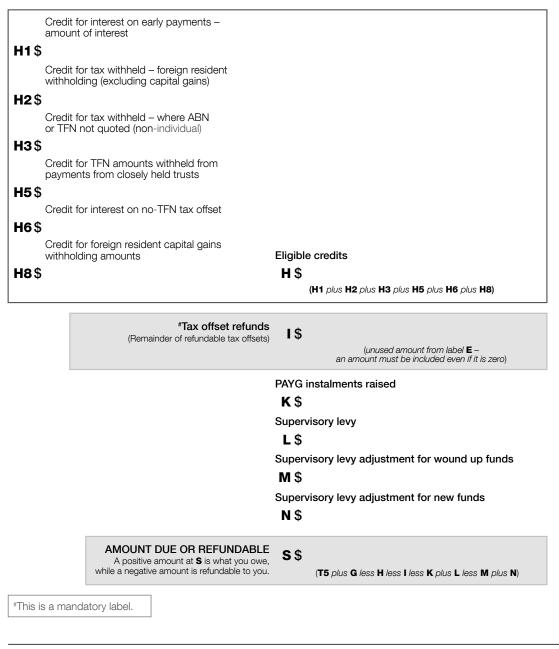
(E1 plus E2 plus E3 plus E4)

\*TAX PAYABLE **T5** \$

(T3 less E – cannot be less than zero)

Section 102AAM interest charge

**G**\$



## Section E: Losses



Tax losses carried forward to later income years Net capital losses carried forward to later income years **V** \$

## Section F: Member information

#### MEMBER 1

Title: Mr Mrs Miss Ms Other Family name

First given name

Other given names

## Member's TFN See the Privacy note in the Declaration.

Member's TFN See the Privacy note in the D	eclaration.			Date of birth	Day	/	Nonth /	Year /
Contributions	OPENING ACCO	UNT BALANCE	\$					]
Refer to instructions for completing	Employ	ver contributions	<b>A</b> \$					_
these labels.	ABN of principal	employer A1						
	Persor	nal contributions	В\$					
CGT	ment exemption	<b>C</b> \$						
CGT small	business 15-year exe	emption amount	<b>D</b> \$					
	al injury election	E \$						
	ild contributions	F \$						
Other third party contribu			<b>G</b> \$					
Assessable	e foreign superannuati	on fund amount	I \$					
Non-assessable	e foreign superannuati	on fund amount	J \$					
Tran	sfer from reserve: ass	essable amount	К\$					
Transfer t	from reserve: non-ass	essable amount	L \$					
Co	ntributions from non-o and previously non-o		Т\$					
Any other contributio	ons (including Super C and Low Income Supe	Co-contributions er Contributions)	М\$					
		NTRIBUTIONS	N \$					
Other transactions	All	ocated earnings or losses	<b>o</b> \$					Loss
Accumulation phase	account balance	Inward rollovers and transfers	Р\$					
Retirement phase ac – Non CDBIS	count balance	Outward rollovers and transfers	<b>Q</b> \$					Code
S2 \$		Lump Sum payment	R1 \$					0000
Retirement phase ac – CDBIS <b>S3 \$</b>	count balance	Income stream payment	R2 \$					Code
TRIS Count	CLOSING ACCO		<b>S</b> \$					7
			-Ψ	(S1 plus S2 plus	<b>S3</b> )			

Accumulation phase value X1 \$

Retirement phase value X2 \$

#### MEMBER 2

Title: Mr Mrs Miss Ms Other Family name

First given name

Other given names

Day

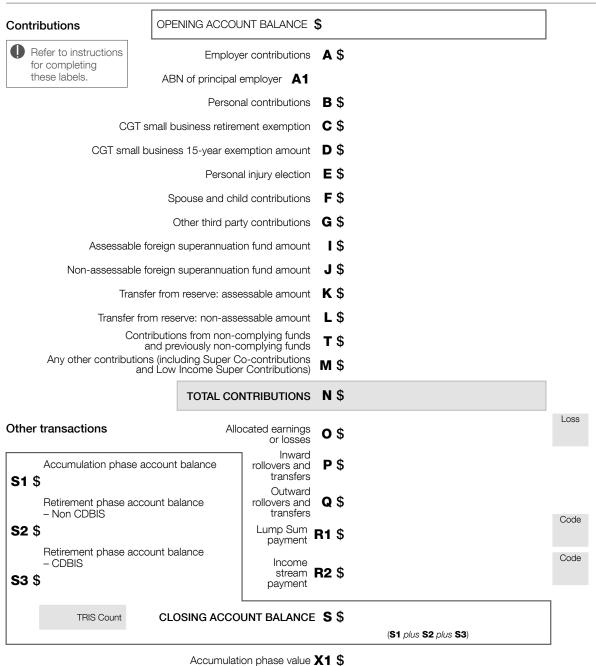
Date of birth

Month

Year

Member's TFN	
Cas the Drives ( pate	:

See the Privacy note in the Declaration.



Retirement phase value X2 \$

	ction H: <b>Assets and liabiliti</b> Asseтs	82								
5a	Australian managed investments			List	əd trus	sts ,	A	\$		
				Unlist	ed trus	sts	В	\$		
			In	suran	ce poli	су	С	\$		
	Othe	er ma	anage	ed inve	estmer	nts	D	\$		
5b	Australian direct investments	Casl	h and	term	depos	its	E	\$		
	Limited recourse borrowing arrangements Australian residential real property	]	[	Debt s	ecuriti	es	F	\$		
	J1 \$				Loa	ns (	G	\$		
	Australian non-residential real property			Liste	d shar	es	H	\$		
	J2 \$ Overseas real property		ι	Jnliste	d shar	es	I	\$		
	J3 \$		Lir	nited	recour	~~~			 	 
	Australian shares	oorro			gemer		J	\$		
	J4 \$		1		esident prope		κ	\$		
	Overseas shares J5 \$			Re	esident prope	ial	L	\$		
	Other		Co	ollecta	bles a	nd 🖕	M	\$		
	J6 \$		perso		e asse er asse	15	_			
		_		Oth	1 0000		_	Ψ	 	 
5c	Overseas direct investments		O١	versea	s shar	es	Ρ	\$		
	Overseas non	-resi	identia	al real	prope	rty (	Q	\$		
	Overseas	resi	identia	al real	prope	rty	R	\$		
	Oversea	s ma	anage	ed inve	estmer	nts	S	\$		
		Ot	her ov	/ersea	is asse	ets	т	\$		
	TOTAL AUSTRALIAN AND (Sum of labels			EAS A	SSET	S	U	\$		
5d	In-house assets									
	Did the fund have a loan to, lease to or investment in, related parties (known as in-house assets) at the end of the income year?	<b>A</b> Þ	No	,	Yes	•		\$		
5e	Limited recourse borrowing arrangements If the fund had an LRBA were the LRBA borrowings from a licensed financial institution?	<b>A</b> N	No		Yes					
	Did the members or related parties of the fund use personal guarantees or other security for the LRBA?	BN	No	•	Yes					

#### **16 LIABILITIES**

Borrowings for limited recourse borrowing arrangements			
V1 \$			
Permissible temporary borrowings			
V2 \$			
Other borrowings			
V3 \$	Borrowings	V	\$
Total member of total of all CLOSING ACCOUNT BALANCE	closing account balances s from Sections F and G)	w	\$
	Reserve accounts	X	\$
	Other liabilities	Y	\$
	TOTAL LIABILITIES	5 <b>Z</b>	\$

## Section I: Taxation of financial arrangements

#### 17 Taxation of financial arrangements (TOFA)

Total TOFA gains H \$

Total TOFA losses

## Section J: Other information

#### Family trust election status

	ranny rast cicculon status
	If the trust or fund has made, or is making, a family trust election, write the four-digit <b>income yea</b> <b>specified</b> of the election (for example, for the 2017–18 income year, write <b>2018</b> )
	If revoking or varying a family trust election, print <b>R</b> for revoke or print <b>V</b> for variation and complete and attach the <i>Family trust election, revocation or variation 2018</i>
	Interposed entity election status
g C	If the trust or fund has an existing election, write the earliest income year specified. If the trus or fund is making one or more elections this year, write the earliest income year being specified and complete an <i>Interposed entity election or revocation 2018</i> for each election
e 3. D	If revoking an interposed entity election, print <b>R</b> , and complete and attach the <i>Interposed entity election or revocation 2018</i>
	, A , B , C

## Section K: Declarations

Penalties may be imposed for false or misleading information in addition to penalties relating to any tax shortfalls.

#### Important

Before making this declaration check to ensure that all income has been disclosed and the annual return, all attached schedules and any additional documents are true and correct in every detail. If you leave labels blank, you will have specified a zero amount or the label was not applicable to you. If you are in doubt about any aspect of the annual return, place all the facts before the ATO.

#### Privacy

The ATO is authorised by the *Taxation Administration Act 1953* to request the provision of tax file numbers (TFNs). We will use the TFN to identify the entity in our records. It is not an offence not to provide the TFN. However if you do not provide the TFN, the processing of this form may be delayed.

Taxation law authorises the ATO to collect information and disclose it to other government agencies. For information about your privacy go to ato.gov.au/privacy

#### TRUSTEE'S OR DIRECTOR'S DECLARATION:

I declare that current trustees and directors have authorised this annual return and it is documented as such in the SMSF's records. I have received the audit report and I am aware of any matters raised. I declare that the information on this annual return, including any attached schedules and additional documentation is true and correct. I also authorise the ATO to make any tax refunds to the nominated bank account (if applicable).

Authorised trustee's, director's or public officer's signature

	Date	y Month /	Year /
Preferred trustee or director contact details:	Dale	/	/
Title: Mr Mrs Miss Ms Other Family name			
First given name Other given names			
Phone number Email address			
Non-individual trustee name (if applicable)			
ABN of non-individual trustee			
Time taken to prepare and complete this annual return	Hrs		
The Commissioner of Taxation, as Registrar of the Australian Business Register, may you provide on this annual return to maintain the integrity of the register. For further	ay use the AB r information,	N and busin refer to the i	iess details which nstructions.
<b>TAX AGENT'S DECLARATION:</b> I declare that the <i>Self-managed superannuation fund annual return 2018</i> has been prepared by the trustees, that the trustees have given me a declaration stating that the information the trustees have authorised me to lodge this annual return. Tax agent's signature	red in accorda provided to m	ance with info ne is true and	ormation provide d correct, and th
	Date	y Month	Year
Tax agent's contact details			
Title: Mr Mrs Miss Ms Other Family name			
First given name Other given names			
Tax agent's practice			
Tax agent's phone number Reference number	-	Tax agent nu	umber
Postal address for annual returns: Australian Taxation Office, GPO Box 9845, IN	I YOUR CAPI	TAL CITY	

Page 18

#### PART A

#### Electronic Lodgment Declaration (Form P, T, F, SMSF or EX)

This declaration is to be completed where the tax return is to be lodged via an approved ATO electronic channel. It is the responsibility of the taxpayer to retain this declaration for a period of five years after the declaration is made, penalties may apply for failure to do so.

#### Privacy

The ATO is authorised by the Taxation Administration Act 1953 to request the provision of tax file numbers (TFNs). The ATO will use the TFNs to identify each partner or beneficiary or entity in our records. It is not an offence not to provide the TFNs. However, you cannot lodge your tax return electronically if you do not quote your TFN.

Taxation law authorises the ATO to collect information and disclose it to other government agencies, including personal information about the person authorised to sign the declaration. For information about privacy go to ato.gov.au/privacy

#### The Australian Business Register

The Commissioner of Taxation, as Registrar of the Australian Business Register, may use the ABN and business details which you provide on this tax return to maintain the integrity of the register.

Please refer to the privacy statement on the Australian Business Register (ABR) website (www.abr.gov.au) for further information - it outlines our commitment to safeguarding your details.

#### Electronic funds transfer - direct debit

Where you have requested an EFT direct debit some of your details will be provided to your financial institution and the Tax Office's sponsor bank to facilitate the payment of your taxation liability from your nominated account.

Tax File Number	Name of Partnership, Trust, Fund or Entity	Year
-----------------	--------------------------------------------	------

I authorise my tax agent to electronically transmit this tax return via an approved ATO electronic channel.

#### Important

Before making this declaration please check to ensure that all income has been disclosed and the tax return is true and correct in every detail. If you are in doubt about any aspect of the tax return, place all the facts before the Tax Office. The tax law provides heavy penalties for false or misleading statements on tax returns.

**Declaration:** I declare that:

- the information provided to the agent for the preparation of this tax return, including any applicable schedules is true and correct; and
- the agent is authorised to lodge this tax return.

Signature of Partner, Trustee, or Director	Date	/	1	

#### PART B

#### ELECTRONIC FUNDS TRANSFER CONSENT

## This declaration is to be completed when an electronic funds transfer (EFT) of a refund is requested and the tax return is being lodged through an approved ATO electronic channel.

This declaration must be signed by the partner, trustee, director or public officer prior to the EFT details being transmitted to the Tax Office. If you elect for an EFT, all details below must be completed.

Important: Care should be taken when completing EFT details as the payment of any refund will be made to the account specified.

#### Agent's reference number

#### Account name

I authorise the refund to be deposited directly to the specified account

Signature

1

Date

/

### PART D

#### Tax Agent's Certificate (shared facilities only)

I declare that:

- I have prepared this tax return in accordance with the information supplied by the partner, trustee, director or public officer
- I have received a declaration made by the entity that the information provided to me for the preparation of this tax return is true and correct; and
- I am authorised by the partner, trustee, director or public officer to lodge this tax return, including any applicable schedules.

Agent's signature	Date / /
Contact name	Client Reference
Agent's Phone Number	Agent's Reference Number

## Capital gains tax (CGT) schedule

#### When completing this form

Print clearly, using a black or dark blue pen only.



- Do not use correction fluid or covering stickers.
- Sign next to any corrections with your full signature (not initials).
- Use in conjunction with company, trust, fund income tax return or the self-managed superannuation fund annual return.
- Refer to the Guide to capital gains tax 2018 available on our website at ato.gov.au for instructions on how to complete this schedule.

#### Tax file number (TFN)

We are authorised by law to request your TFN. You do not have to quote your TFN. However, if you don't it could increase the chance of delay or error in processing your form.

#### Australian business number (ABN)

#### Taxpayer's name

#### 1 Current year capital gains and capital losses

		Capital gain	Capital loss
Shares in companies listed on an Australian securities exchange	A \$		K \$
Other shares	в\$		L \$
Units in unit trusts listed on an Australian securities exchange	C \$		M\$
Other units	D \$		N \$
Real estate situated in Australia	E \$		O \$
Other real estate	F \$		P \$
Amount of capital gains from a trust (including a managed fund)	G \$		
Collectables	H\$		Q \$
Other CGT assets and any other CGT events			R \$
Amount of capital gain previously deferred under transitional CGT relief for superannuation funds	S \$		Add the amounts at labels <b>K</b> to <b>R</b> and write the total in item <b>2</b> label <b>A</b> – <b>Total current year</b> <b>capital losses</b> .
Total current year capital gains	J \$		

# 2018

2	Capital losses	
	Total current year capital losses	A \$
	Total current year capital losses applied	B \$
	Total prior year net capital losses applied	C \$
	Total capital losses transferred in applied (only for transfers involving a foreign bank branch or permanent establishment of a foreign financial entity)	D \$
	Total capital losses applied	E \$
		Add amounts at <b>B</b> , <b>C</b> and <b>D</b> .
3	Unapplied net capital losses carried forward	
	Net capital losses from collectables carried forward to later income years	A \$
	Other net capital losses carried forward to later income years	В\$
		Add amounts at <b>A</b> and <b>B</b> and transfer the total to label <b>V</b> – <b>Net capital losses carried forward to later income years</b> on your tax return.
4	CGT discount	
	Total CGT discount applied	A \$
5	CGT concessions for small business	
	Small business active asset reduction	A \$
	Small business retirement exemption	В\$
	Small business rollover	C \$
	Total small business concessions applied	D \$
6	Net capital gain	
	Net capital gain	A \$

1J less 2E less 4A less 5D (cannot be less than zero). Transfer the amount at A to label A – Net capital gain on your tax return.

7	Earnout arrangements		
	Are you a party to an earnout arrangement? <b>A</b> Yes, as a buyer (Print $\mathcal{X}$ in the appropriate box.)	Yes, as a seller	No
	If you are a party to more than one earnout arrangement, copy and details requested here for each additional earnout arrangement.	d attach a separate sheet to this schedule provic	ling the
	How many years does the earnout arrangement run for?	В	
	What year of that arrangement are you in?	C	
	If you are the seller, what is the total estimated capital proceeds from the earnout arrangement?	D \$	
	Amount of any capital gain or loss you made under your non-qualifying arrangement in the income year.	E \$	LOSS
	Request for amendment		
	If you received or provided a financial benefit under a look-through earr to seek an amendment to that earlier income year, complete the followi		'ou wish
	Income year earnout right created	F	
	Amended net capital gain or capital losses carried forward	G \$	LOSS
8	Other CGT information required (if applicable)		CODE
	Small business 15 year exemption - exempt capital gains	A \$	/
	Capital gains disregarded by a foreign resident	В\$	
	Capital gains disregarded as a result of a scrip for scrip rollover	C \$	
	Capital gains disregarded as a result of an inter-company asset rollover	D \$	
	Capital gains disregarded by a demerging entity	E \$	

## **Taxpayer's declaration**

If the schedule is not lodged with the income tax return you are required to sign and date the schedule.

#### Important

Before making this declaration check to ensure that all the information required has been provided on this form and any attachments to this form, and that the information provided is true and correct in every detail. If you are in doubt about any aspect of the tax return, place all the facts before the ATO. The income tax law imposes heavy penalties for false or misleading statements.

#### Privacy

Taxation law authorises the ATO to collect information and disclose it to other government agencies. This includes personal information of the person authorised to sign the declaration. For information about your privacy go to ato.gov.au/privacy

I declare that the information on this form is true and correct.						
Signature						
	Date					
	Day		Month		Year	
		/		/		
Contact name						
Daytime contact number (include area code)						

# 2018

## Losses schedule

Companies and trusts that do not join consolidated groups should complete and attach this schedule to their 2018 tax return. Superannuation funds should complete and attach this schedule to their 2018 tax return. Print neatly in BLOCK LETTERS with a black or blue ballpoint pen only. Print one letter or number in each box. Do not use correction fluid or tape. Place  $\overline{X}$  in all applicable boxes.

Refer to *Losses schedule instructions 2018*, available on our website **ato.gov.au** for instructions on how to complete this schedule.

Tax file number (TFN)

Name of entity

Australian business number

## Part A - Losses carried forward to the 2018-19 income year - excludes film losses

Year of loss	
2017–18	В
2016–17	С
2015–16	D
2014–15	Е
2013–14	F
2012–13 and earlier income years	G
Total	U

Transfer the amount at U to the Tax losses carried forward to later income years label on your tax return.

#### 2 Net capital losses carried forward to later income years

1 Tax losses carried forward to later income years

	Year of loss
н	2017–18
I	2016–17
J	2015–16
Κ	2014–15
L	2013–14
Μ	2012–13 and earlier income years
V	Total

Transfer the amount at V to the Net capital losses carried forward to later income years label on your tax return.

## Part B - Ownership and business continuity test - company and listed widely held trust only

Complete item 3 of Part B if a loss is being carried forward to later income years and the business continuity test has to be satisfied in relation to that loss.

Do not complete items 1 or 2 of Part B if, in the 2017-18 income year, no loss has been claimed as a deduction, applied against a net capital gain or, in the case of companies, losses have not been transferred in or out.

Whether continuity of majority	Year of loss			
ownership test passed	2017–18	A	Yes	No
<b>Note:</b> If the entity has deducted, applied, transferred in or transferred out (as applicable) in the 2017–18 income year a loss incurred in	2016–17	В	Yes	No
any of the listed years, print <b>X</b> in the <b>Yes</b> or <b>No</b> box to indicate whether the entity has satisfied	2015–16	С	Yes	No
the continuity of majority ownership test in respect of that loss.	2014–15	D	Yes	No
	2013–14	Е	Yes	No
	2012–13 and earlier income years	F	Yes	No

2 Amount of losses deducted/applied for which the continuity of majority ownership test is not passed but the business continuity test is satisfied - excludes film losses

Tax losses	G
Net capital losses	н

No

3 Losses carried forward for which the business continuity test must be satisfied before they can be deducted/ applied in later years - excludes film losses

	Tax losses	I		
	Net capital losses	J		
4	<b>Do current year loss provisions apply?</b> Is the company required to calculate its taxable income or tax loss for the year under Subdivision 165-B or its net capital gain or net capital loss for the year under Subdivision 165-CB of the <i>Income Tax Assessment Act</i> <i>1997</i> (ITAA 1997)?	ĸ	Yes	r

#### Part C - Unrealised losses - company only

Note: These guestions relate to the operation of Subdivision 165-CC of ITAA 1997.	7		
Has a changeover time occurred in relation to the company after 1.00pm by legal time in the Australian Capital Territory on 11 November 1999?	L	Yes	No
If you printed <b>X</b> in the <b>No</b> box at <b>L</b> , do not complete <b>M</b> , <b>N</b> or <b>O</b> .			
At the changeover time did the company satisfy the maximum net asset value test under section 152-15 of ITAA 1997?	М	Yes	No
If you printed <b>X</b> in the <b>No</b> box at <b>M</b> , has the company determined it had an unrealised net loss at the changeover time?	N	Yes	No
If you printed <b>X</b> in the <b>Yes</b> box at <b>N</b> , what was the amount of unrealised net loss calculated under section 165-115E of ITAA 1997?	0		

## Part D – Life insurance companies

Complying superannuation class tax losses carried forward to later income years	Ρ
Complying superannuation net capital losses carried forward to later income years	Q

## Part E – Controlled foreign company losses

- Current year CFC losses
  - CFC losses deducted N
- CFC losses carried forward **O**

#### Part F – Tax losses reconciliation statement

 Balance of tax losses brought forward from the prior income year
 A

 ADD Uplift of tax losses of designated infrastructure project entities
 B

 SUBTRACT Net forgiven amount of debt
 C

 ADD Tax loss incurred (if any) during current year
 D

 ADD Tax loss amount from conversion of excess franking offsets
 E

 SUBTRACT Net exempt income
 F

 SUBTRACT Tax losses forgone
 G

 SUBTRACT Tax losses deducted
 H

 SUBTRACT Tax losses deducted
 I

 Conly for transfers involving a foreign bank branch or a PE of a foreign financial entity
 I

 Total tax losses carried forward to later income years
 J

Transfer the amount at J to the Tax losses carried forward to later income years label on your tax return.

#### If the schedule is not lodged with the income tax return you are required to sign and date the schedule.

#### Important

Before making this declaration check to ensure that all the information required has been provided on this form and any attachments to this form, and that the information provided is true and correct in every detail. If you are in doubt about any aspect of the tax return, place all the facts before the ATO. The income tax law imposes heavy penalties for false or misleading statements.

#### Privacy

Taxation law authorises the ATO to collect information and disclose it to other government agencies. This includes personal information of the person authorised to sign the declaration. For information about your privacy go to **ato.gov.au/privacy** 

#### Taxpayer's declaration

I declare that the information on this form is true and correct.

Signature

	Day	Month		Year
Date	/	1	/	

Contact person

Daytime contact number (include area code)