WILLIS FAMILY SUPERANNUATION FUND Fact Finder - 2018

As at 30 June 2018

Fund Details

Postal Address	CLEAVE ACCOUNTING PTY LTD PO Box 165, VIRGINIA BC, Queensland 4014
Date Formed	31/05/2007
Trust Deed Source	
Deed Last Modified	

Members

I	Name	Age	Date of Birth	Member Accounts	Pension Accounts	Death Benefit Nomination
I	RODNEY WILLIS	77	31/12/1940	1	0	No
I	ROSLYN WILLIS	76	02/12/1941	1	1	No

Accumulation Member Details

Super Reform Measure	Concessional Contributions	Div 293 Tax	Member Balance / Catch up CC / TSB	Non-concessional Contributions	Non-concessional Bring Forward
ROSLYN WILLIS		No	Pension Balance - \$474,973.00 Total Fund Balance - \$474,973.00 Total Superannuation Balance - \$0.00		No
RODNEY WILLIS		No	Accumulation Balance - \$813,802.65 Total Fund Balance - \$813,802.65 Total Superannuation Balance - \$0.00		No
Opportunity/Planning	From 01/07/2017 the new concessional contribution cap will be \$25,000 <i>Refer to contribution</i> <i>breakdown report</i>	From 01/07/2017 the threshold at which high income earners pay an additional 15% tax on their concessional contributions will be reduced from \$300,000 to \$250,000 Refer to Member Statement report	Members with a total member balance of less than \$500,000 as at 01/07/2018 can use any unused amount of the \$25,000 Concessional Contribution Cap on a rolling basis up to 5 years Refer to combined member statement report	From 01/07/2017 the annual non- concessional contribution cap is reduced to \$100,000 when the members transfer balance cap is less than \$1.6 million Refer to contribution breakdown report	Where the member has triggered the bring forward rule in 2015-16 or 2016-17 but has not fully utilised it as at 30/06/2017 transitional arrangement will apply. (e.g.– if the member triggers the bring forward rule in 2016-17 year the transitional cap is \$380,000 that is the



Refer to contribution breakdown report

Pension Member Details

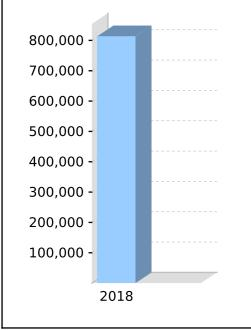
Super Reform Measure	Value of Existing ABP Income stream	Value of Existing MLP income stream	Value of Existing pension in TRIS (retirement phase)	Total Pension Payment for the Year
ROSLYN WILLIS	Account Based Pension - \$474,973.00 Tax-free - 58.99%			Account Based Pension - \$28,600.00 Above Minimum
	Reversionary - No			
	Total ABP balance = \$474,973.00			
Opportunity/Planning	Member balances in excess of \$1.6 million transfer balance cap needs to be commuted as a lump sum or rolled back to accumulation phase.	Member balances in excess of \$1.6 million transfer balance cap needs to be commuted as a lump sum or rolled back to accumulation phase.	TRIS balances in retirement phase will be exempt for tax purposes and will be treated as per an account based pension	Refer to Pension Summary report
	Refer to Pension Summary report	Refer to Pension Summary report		

Members Statement

RODNEY ALEXANDER WILLIS 32 WESTBOURNE DRIVE WIGHTS MOUNTAIN, Queensland, 4520, Australia

Your Details		Nominated Beneficiaries	N/A	
Date of Birth :	31/12/1940	Vested Benefits	813,802.65	
Age:	77	Total Death Benefit	813,802.65	
Tax File Number:	Provided			
Date Joined Fund:	31/05/2007			
Service Period Start Date:	31/05/2007			
Date Left Fund:				
Member Code:	WILROD00005A			
Account Start Date	30/06/2017			
Account Phase:	Accumulation Phase			
Account Description:	Accumulation			

Your Balance		Your Detailed Account Summary
Total Benefits	813,802.65	This Year
		Opening balance at 01/07/2017 776,129.77
Preservation Components		
Preserved	776,129.77	Increases to Member account during the period
Unrestricted Non Preserved	37,672.88	Employer Contributions
Restricted Non Preserved		Personal Contributions (Concessional)
Tax Components		Personal Contributions (Non Concessional)
•		Government Co-Contributions
Tax Free	457,732.01	Other Contributions
Taxable	356,070.64	Proceeds of Insurance Policies
		Transfers In
		Net Earnings 45,688.13
		Internet The other ha



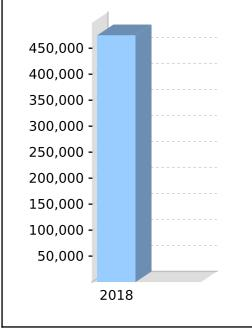
	This Year						
Opening balance at 01/07/2017	776,129.77						
Increases to Member account during the period							
Employer Contributions							
Personal Contributions (Concessional)							
Personal Contributions (Non Concessio	nal)						
Government Co-Contributions							
Other Contributions							
Proceeds of Insurance Policies							
Transfers In							
Net Earnings	45,688.13						
Internal Transfer In							
Decreases to Member account during the	ne period						
Pensions Paid							
Contributions Tax							
Income Tax	8,015.25						
No TFN Excess Contributions Tax							
Excess Contributions Tax							
Refund Excess Contributions							
Division 293 Tax							
Insurance Policy Premiums Paid							
Management Fees							
Member Expenses							
Benefits Paid/Transfers Out							
Superannuation Surcharge Tax							
Internal Transfer Out							
Closing balance at 30/06/2018	813,802.65						

Members Statement

ROSLYN LISTER WILLIS 32 WESTBOURNE DRIVE WIGHTS MOUNTAIN, Queensland, 4520, Australia

Your Details		Nominated Beneficiaries	N/A
Date of Birth :	02/12/1941	Vested Benefits	474,973.00
Age:	76	Total Death Benefit	474,973.00
Tax File Number:	Provided		
Date Joined Fund:	31/05/2007		
Service Period Start Date:	31/05/2007		
Date Left Fund:			
Member Code:	WILROS00004P		
Account Start Date	01/07/2016		
Account Phase:	Retirement Phase		
Account Description:	Account Based Pension		

Your Balance		Your Detailed Account Summary
Total Benefits	474,973.00	This Year
Preservation Components		Opening balance at 01/07/2017 475,629.97
Preserved		Increases to Member account during the period
Unrestricted Non Preserved	474,973.00	Employer Contributions
Restricted Non Preserved		Personal Contributions (Concessional)
Tax Components		Personal Contributions (Non Concessional)
Tax Free (58.99%)	280,183.29	Government Co-Contributions
Taxable	194,789.71	Other Contributions
	134,703.71	Proceeds of Insurance Policies
		Transfers In
		Net Earnings 27,943.03
		Internal Transfer In



		This Year	
Opening balance at	01/07/2017	475,629.97	
Increases to Member a	account during the period		
Employer Contribution	S		
Personal Contributions	s (Concessional)		
Personal Contributions	s (Non Concessional)		
Government Co-Contr Other Contributions	ibutions		
Proceeds of Insurance	Policies		
Transfers In			
Net Earnings		27,943.03	
Internal Transfer In			
Decreases to Member	account during the period		
Pensions Paid		28,600.00	
Contributions Tax			
Income Tax			
No TFN Excess Contri	butions Tax		
Excess Contributions	Гах		
Refund Excess Contrib	outions		
Division 293 Tax			
Insurance Policy Prem	iums Paid		
Management Fees			
Member Expenses			
Benefits Paid/Transfer	s Out		
Superannuation Surch	arge Tax		
Internal Transfer Out			
Closing balance at	30/06/2018	474,973.00	

WILLIS FAMILY SUPERANNUATION FUND Yearly Projected Pension Calculation Report

As at 01 July 2018

Member Name	Member Code	Pension Type	Pension Start/ Conversion Date	Age (as at 01/07/2018)	Opening Balance	Minimum Amount	Maximum Amount	Tax Free %	Min Tax Free Payments	Min Taxable Payments
WILLIS, ROSLYN	WILROS00004P	Account Based Pension	01/07/2016	76	474,973.00	28,500.00	N/A	58.99	16,812.15	11,687.85
					474,973.00	28,500.00			16,812.15	11,687.85
				_	474,973.00	28,500.00			16,812.15	11,687.85



Pension Summary Report

As at 30/06/2018

Member Name : WILLIS, ROSLYN

Member Age : 75 (Date of Birth : 02/12/1941)

Member Code	Pension Type	Pension Start Date	Tax Free	Min / PF	Minimum	Maximum	Gross Pension Payments	PAYG	Net Pension Payment	Amount to reach Minimum
WILROS0 0004P	Account Based Pension	01/07/2016	58.99%	6.00%	\$28,540.00	N/A	\$28,600.00	\$0.00	\$28,600.00	NIL
					\$28,540.00	\$0.00	\$28,600.00	\$0.00	\$28,600.00	\$0.00

Total :

\$28,540.00 \$0.00 \$28,600.00 \$0.00 \$28,600.00 \$0.00 \$28,600.00 \$0.00				\$28,540.00	\$0.00	\$28,600.00	\$0.00	\$28,600.00	\$0.00
-----------------------------------------------------------------------------	--	--	--	-------------	--------	-------------	--------	-------------	--------

WILLIS FAMILY SUPERANNUATION FUND Statement of Financial Position

As at 30 June 2018

	Note	2018	2017
		\$	\$
Assets			
Investments			
Fixed Interest Securities (Australian) - Unitised	2	10,103.00	10,315.00
Shares in Listed Companies (Australian)	3	1,002,382.14	946,477.49
Total Investments	-	1,012,485.14	956,792.49
Other Assets			
Cash at bank - Westpac #204038		9,457.13	10,775.85
Cash at bank - Term Deposit		100,000.00	200,000.00
Cash at bank - Westpac #269827		126,838.36	37,555.84
Cash at bank - Westpac #269819		24,027.48	23,775.77
Income Tax Refundable		15,967.54	22,859.79
Total Other Assets	-	276,290.51	294,967.25
Total Assets		1,288,775.65	1,251,759.74
Net assets available to pay benefits	-	1,288,775.65	1,251,759.74
Represented by:			
Liability for accrued benefits allocated to members' accounts	5, 6		
WILLIS, RODNEY - Accumulation		813,802.65	776,129.77
WILLIS, ROSLYN - Pension (Account Based Pension)		474,973.00	475,629.97
Total Liability for accrued benefits allocated to members' accounts	-	1,288,775.65	1,251,759.74



WILLIS FAMILY SUPERANNUATION FUND Detailed Statement of Financial Position

As at 30 June 2018

	Note	2018	2017
		\$	\$
Assets			
Investments			
Fixed Interest Securities (Australian) - Unitised	2		
Suncorp Group Limited		10,103.00	10,315.00
Shares in Listed Companies (Australian)	3		
Sigma Healthcare Limited		81,000.00	89,500.00
Bank Of Queensland		30,570.00	22,900.00
Cybg Plc		9,852.50	8,242.50
Medibank Private Limited		12,129.68	11,631.20
Australia And New Zealand Banking Group Limited - Cap Note 3-Bbsw+4.70% Perp Non		20,923.80	20,950.00
National Australia Bank Limited		219,280.00	207,130.00
National Australia Bank \$100 Cony. Pref. Shares II		20,600.00	20,400.00
Westpac Banking Corporation		234,400.00	222,875.55
Santos Limited		55,226.16	26,688.24
Suncorp Group Limited		58,360.00	59,280.00
Australia And New Zealand Banking Group Limited		225,920.00	229,760.00
Insurance Australia Group Limited		34,120.00	27,120.00
Total Investments		1,012,485.14	956,792.49
Other Assets			
Bank Accounts	4		
Cash at bank - Westpac #204038		9,457.13	10,775.85
Cash at bank - Westpac #269827		126,838.36	37,555.84
Cash at bank - Westpac #269819		24,027.48	23,775.77
Term Deposits	4		
Cash at bank - Term Deposit		100,000.00	200,000.00
Income Tax Refundable		15,967.54	22,859.79
Total Other Assets		276,290.51	294,967.25
Total Assets		1,288,775.65	1,251,759.74
Net assets available to pay benefits		1,288,775.65	1,251,759.74
Represented By :			
Liability for accrued benefits allocated to members' accounts	5, 6		
WILLIS, RODNEY - Accumulation		813,802.65	776,129.77
WILLIS, ROSLYN - Pension (Account Based Pension)		474,973.00	475,629.97

cleave

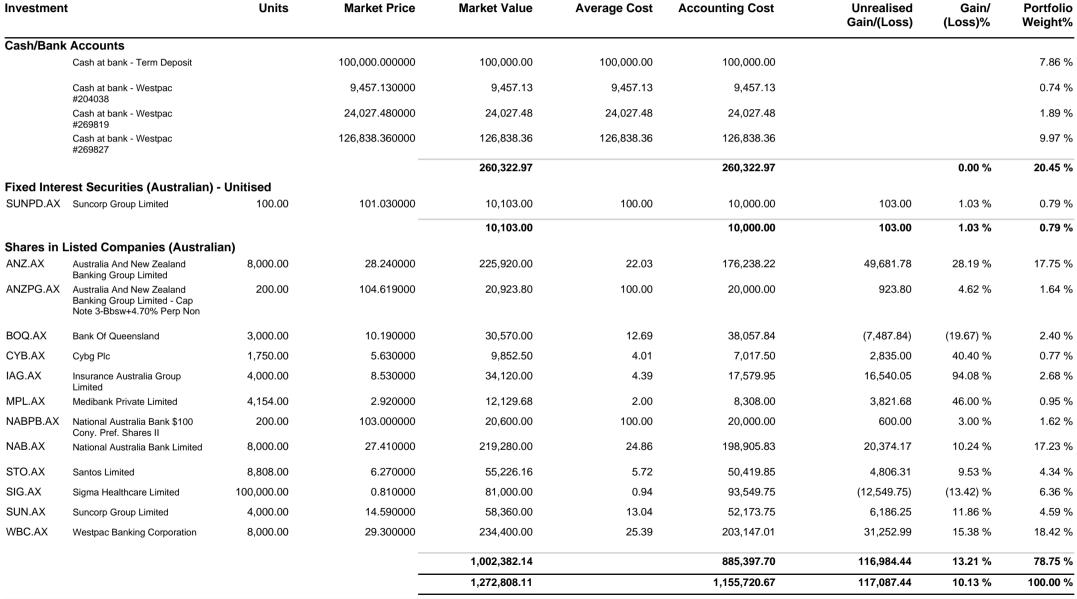
WILLIS FAMILY SUPERANNUATION FUND Detailed Statement of Financial Position

As at 30 June 2018

	Note	2018	2017
		\$	\$
Total Liability for accrued benefits allocated to members' accounts		1,288,775.65	1,251,759.74

WILLIS FAMILY SUPERANNUATION FUND Investment Summary Report

As at 30 June 2018



WILLIS FAMILY SUPERANNUATION FUND Operating Statement

cleave
ACCOUNTING

	Note	2018	2017
		\$	\$
Income			
Investment Income			
Dividends Received	8	55,990.15	76,199.30
Interest Received		8,716.07	5,375.95
Total Income		64,706.22	81,575.25
Expenses			
Accountancy Fees		1,595.00	726.00
Administration Costs		0.00	99.00
ATO Supervisory Levy		259.00	259.00
Auditor's Remuneration		550.00	550.00
Bank Charges		18.00	17.50
Member Payments			
Pensions Paid		28,600.00	66,300.00
Investment Losses			
Changes in Market Values	9	12,635.85	(59,793.69)
Total Expenses		43,657.85	8,157.81
Benefits accrued as a result of operations before income tax		21,048.37	73,417.44
Income Tax Expense	10	(15,967.54)	0.00
Benefits accrued as a result of operations		37,015.91	73,417.44

WILLIS FAMILY SUPERANNUATION FUND Detailed Operating Statement

cleave
ACCOUNTING

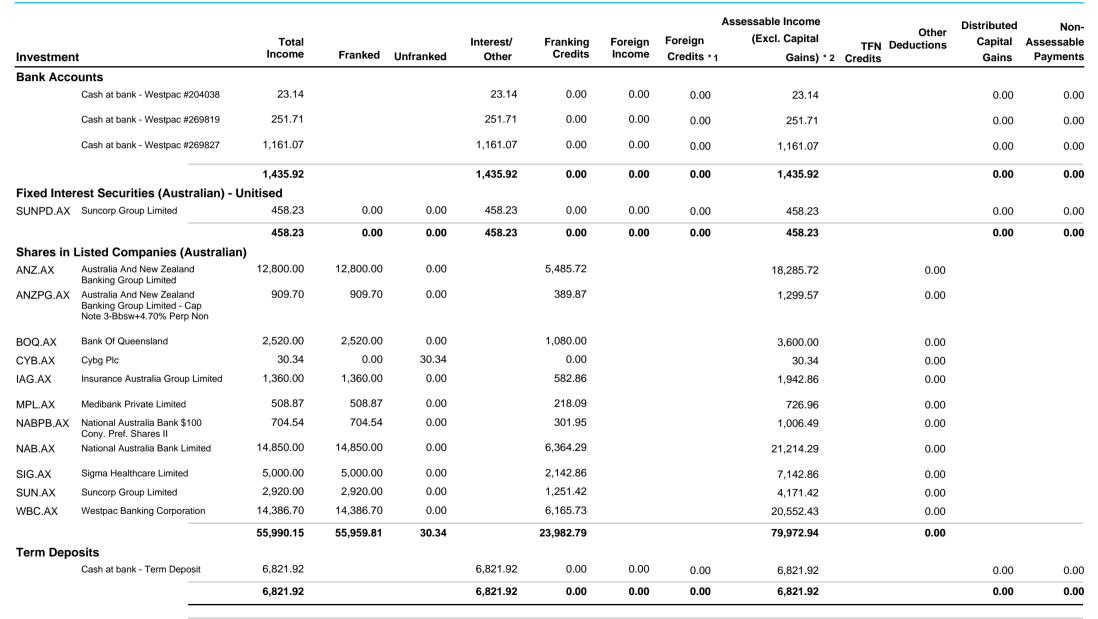
	2018	2017
	\$	\$
Income		
Investment Income		
Dividends Received		
Australia And New Zealand Banking Group Limited	12,800.00	18,285.72
Australia And New Zealand Banking Group Limited	0.00	290.18
Australia And New Zealand Banking Group Limited - Cap Note 3- Bbsw+4.70% Perp Non	909.70	944.14
Bank Of Queensland	2,520.00	2,171.43
Cybg Plc	30.34	0.00
Insurance Australia Group Limited	1,360.00	1,485.71
Medibank Private Limited	508.87	667.61
National Australia Bank \$100 Cony. Pref. Shares II	704.54	1,021.09
National Australia Bank Limited	14,850.00	19,800.00
Sigma Healthcare Limited	5,000.00	7,857.14
Suncorp Group Limited	2,920.00	4,057.14
Westpac Banking Corporation	14,386.70	19,619.14
	55,990.15	76,199.30
Interest Received		
Cash at bank - Term Deposit	6,821.92	0.00
Cash at bank - Westpac #204038	23.14	1,237.58
Cash at bank - Westpac #269819	251.71	286.45
Cash at bank - Westpac #269827	1,161.07	3,386.84
Suncorp Group Limited	458.23	465.08
	8,716.07	5,375.95
Total Income	64,706.22	81,575.25
Expenses		
Accountancy Fees	1,595.00	726.00
Administration Costs	0.00	99.00
ATO Supervisory Levy	259.00	259.00
Auditor's Remuneration	550.00	550.00
Bank Charges	18.00	17.50
	2,422.00	1,651.50
Member Payments		
Pensions Paid		
WILLIS, ROSLYN - Pension (Account Based Pension)	28,600.00	22,300.00
WILLIS, RODNEY - Pension (Account Based Pension)	0.00	44,000.00
	28,600.00	66,300.00
Investment Losses		
Unrealised Movements in Market Value		
Fixed Interest Securities (Australian) - Unitised		
Suncorp Group Limited	212.00	0.00
	212.00	0.00
Shares in Listed Companies (Australian)		0.00
Shares in Listed Companies (Australian) Australia And New Zealand Banking Group Limited	3 840 00	()())
Australia And New Zealand Banking Group Limited	3,840.00 26,20	0.00 0.00
	3,840.00 26.20	0.00

WILLIS FAMILY SUPERANNUATION FUND Detailed Operating Statement

	2018	2017
	\$	\$
Cybg Plc	(1,610.00)	0.00
Insurance Australia Group Limited	(7,000.00)	0.00
Medibank Private Limited	(498.48)	0.00
National Australia Bank \$100 Cony. Pref. Shares II	(200.00)	0.00
National Australia Bank Limited	19,524.80	0.00
Santos Limited	(28,537.92)	0.00
Sigma Healthcare Limited	8,500.00	0.00
Suncorp Group Limited	920.00	0.00
Westpac Banking Corporation	11,679.30	0.00
	12,423.85	0.00
Other Revaluations	0.00	(59,793.69)
	0.00	(59,793.69)
Changes in Market Values	12,635.85	(59,793.69)
Total Expenses	43,657.85	8,157.81
Benefits accrued as a result of operations before income tax	21,048.37	73,417.44
Income Tax Expense		
Income Tax Expense	(15,967.54)	0.00
Total Income Tax	(15,967.54)	0.00
Benefits accrued as a result of operations	37,015.91	73,417.44

WILLIS FAMILY SUPERANNUATION FUND Investment Income Report

As at 30 June 2018



cleave

64,706.22 55,95	9.81 30.34	8,716.07	23,982.79	0.00	0.00	88,689.01	0.00	0.00	0.00
-----------------	------------	----------	-----------	------	------	-----------	------	------	------

Total Assessable Income	88,689.01
Net Capital Gain	0.00
Assessable Income (Excl. Capital Gains)	88,689.01

*1 Includes foreign credits from foreign capital gains.

* 2 Assessable Income in the SMSF Annual Return will be different as capital gains and losses from disposals of assets have not been included. For a breakdown of Distributed Capital Gains and Non-Assessable Payments refer to Distributions Reconciliation Report.

WILLIS FAMILY SUPERANNUATION FUND Contributions Breakdown Report

For The Period 01 July 2017 - 30 June 2018

Summary

Member	D.O.B	Age (at 30/06/2017)	Total Super Balance (at 30/06/2017)*1	Concessional	Non-Concessional	Other	Reserves	Total
WILLIS, RODNEY	31/12/1940	76 *3	776,129.77	0.00	0.00	0.00	0.00	0.00
All Members				0.00	0.00	0.00	0.00	0.00
ta Tatal Que en Dalance is non individual serves fu	a da suidhin a finns							

*1 Total Super Balance is per individual across funds within a firm.

*3 Members aged 75 or over generally can't accept non-mandated contributions. Only mandated employer contribution can be accepted.

Contribution Caps

Member	Contribution Type	Contributions	Сар	Current Position	
WILLIS, RODNEY	Concessional	0.00	25,000.00	25,000.00 Below Cap	
	Non-Concessional	0.00	100,000.00	100,000.00 Below Cap	
NCC Bring Forward Cape	5				
Member	Bring Forward Cap	2015 2	016 2017	2018 Total Curr	rent Positic

Member	Bring Forward Cap	2015	2016	2017	2018	Total Current Position
WILLIS, RODNEY	N/A	0.00	0.00	0.00	0.00	N/A Bring Forward Not Triggered

Total for all members	0.00	0.00	0.00	0.00



	_	4	ustralian Income			Foreign Income		Withh	eld	
Date	Net Payment Received	Unfranked	Franked	Franking Credits	Foreign Income	Foreign Credits	NZ Credits	TFN Withheld	Non-Resident	LIC Deduction
Fixed Interest Securi	ties (Australian) - Unitised									
SUNPD.AX Suncorp	Group Limited									
22/08/2017	115.57	0.00	0.00	0.00						
22/11/2017	114.81	0.00	0.00	0.00						
22/02/2018	115.32	0.00	0.00	0.00						
22/05/2018	112.53	0.00	0.00	0.00						
	458.23	0.00	0.00	0.00						
	458.23	0.00	0.00	0.00						
Shares in Listed Con	npanies (Australian)									
ANZ.AX Australia An	d New Zealand Banking Group Lir	mited								
03/07/2017	6,400.00	0.00	6,400.00	2,742.86						
18/12/2017	6,400.00	0.00	6,400.00	2,742.86						
	12,800.00	0.00	12,800.00	5,485.72						
ANZPG.AX Australia	And New Zealand Banking Group	Limited								
20/09/2017	226.54	0.00	226.54	97.09						
20/12/2017	223.74	0.00	223.74	95.89						
20/03/2018	224.22	0.00	224.22	96.09						
01/02/2010 15:27:	27									



	_	Α	ustralian Income			Foreign Income		Withh	eld	
Date	Net Payment Received	Unfranked	Franked	Franking Credits	Foreign Income	Foreign Credits	NZ Credits	TFN Withheld	Non-Resident	LIC Deduction
20/06/2018	235.20	0.00	235.20	100.80						
	909.70	0.00	909.70	389.87						
BOQ.AX Bank Of Quee	ensland Limited.									
23/11/2017	1,380.00	0.00	1,380.00	591.43						
17/05/2018	1,140.00	0.00	1,140.00	488.57						
	2,520.00	0.00	2,520.00	1,080.00						
CYB.AX Cybg Plc										
16/02/2018	30.34	30.34	0.00	0.00						
	30.34	30.34	0.00	0.00						
IAG.AX Insurance Aust	ralia Group Limited									
09/10/2017	800.00	0.00	800.00	342.86						
29/03/2018	560.00	0.00	560.00	240.00						
	1,360.00	0.00	1,360.00	582.86						
MPL.AX Medibank Priva	ate Limited									
28/09/2017	280.40	0.00	280.40	120.17						
28/03/2018	228.47	0.00	228.47	97.92						
	508.87	0.00	508.87	218.09						

	_	Α	ustralian Income			Foreign Income		Withh	eld	
Date	Net Payment Received	Unfranked	Franked	Franking Credits	Foreign Income	Foreign Credits	NZ Credits	TFN Withheld	Non-Resident	LIC Deduction
NAB.AX National Aust	ralia Bank Limited									
05/07/2017	6,930.00	0.00	6,930.00	2,970.00						
13/12/2017	7,920.00	0.00	7,920.00	3,394.29						
	14,850.00	0.00	14,850.00	6,364.29						
NABPB.AX National A	ustralia Bank Limited									
18/09/2017	173.48	0.00	173.48	74.35						
18/12/2017	173.48	0.00	173.48	74.35						
19/03/2018	175.56	0.00	175.56	75.24						
18/06/2018	182.02	0.00	182.02	78.01						
	704.54	0.00	704.54	301.95						
SIG.AX Sigma Healtho	are Limited									
05/10/2017	2,500.00	0.00	2,500.00	1,071.43						
20/04/2018	2,500.00	0.00	2,500.00	1,071.43						
	5,000.00	0.00	5,000.00	2,142.86						
SUN.AX Suncorp Grou	up Limited									
20/09/2017	1,600.00	0.00	1,600.00	685.71						
05/04/2018	1,320.00	0.00	1,320.00	565.71						

For The Period 01 July 2017 - 30 June 2018

	_	Α	ustralian Income			Foreign Income		Withh	eld	
Date	Net Payment Received	Unfranked	Franked	Franking Credits	Foreign Income	Foreign Credits	NZ Credits	TFN Withheld	Non-Resident	LIC Deduction
	2,920.00	0.00	2,920.00	1,251.42						
WBC.AX Westpac Bar	nking Corporation									
04/07/2017	6,866.70	0.00	6,866.70	2,942.87						
22/12/2017	7,520.00	0.00	7,520.00	3,222.86						
	14,386.70	0.00	14,386.70	6,165.73						
_	55,990.15	30.34	55,959.81	23,982.79						
TOTAL	56,448.38	30.34	55,959.81	23,982.79						

Tax Return Reconciliation

	Totals	Tax Return Label
Unfranked	30.34	J
Franked Dividends	55,959.81	К
Franking Credits	23,982.79	L

Date	Payment Amount	Gross Interest	TFN Withheld	Foreign Income	Foreign Credits	
Bank Accounts						
WBC4038 Cash at bank - Westpac #204038						
31/07/2017	0.22	0.22				
31/08/2017	0.26	0.26				
29/09/2017	0.25	0.25				
31/10/2017	0.31	0.31				
30/11/2017	0.19	0.19				
29/12/2017	2.89	2.89				
31/01/2018	6.33	6.33				
28/02/2018	5.38	5.38				
29/03/2018	5.59	5.59				
30/04/2018	1.22	1.22				
31/05/2018	0.30	0.30				
29/06/2018	0.20	0.20				
	23.14	23.14				
WBC9819 Cash at bank - Westpac #269819						
31/07/2017	21.20	21.20				
31/08/2017	21.22	21.22				
29/09/2017	19.87	19.87				
31/10/2017	22.61	22.61				
30/11/2017	21.50	21.50				



Date	Payment Amount	Gross Interest	TFN Withheld	Foreign Income	Foreign Credits	
29/12/2017	19.92	19.92				
31/01/2018	22.69	22.69				
28/02/2018	19.27	19.27				
29/03/2018	19.97	19.97				
30/04/2018	22.05	22.05				
31/05/2018	21.39	21.39				
29/06/2018	20.02	20.02				
	251.71	251.71				
NBC9827 Cash at bank - Westpac #269827						
31/07/2017	39.87	39.87				
31/08/2017	39.91	39.91				
29/09/2017	97.34	97.34				
31/10/2017	144.69	144.69				
30/11/2017	95.94	95.94				
29/12/2017	85.50	85.50				
31/01/2018	97.39	97.39				
28/02/2018	82.73	82.73				
29/03/2018	85.76	85.76				
30/04/2018	131.72	131.72				
31/05/2018	134.38	134.38				
29/06/2018	125.84	125.84				
01/02/2019 15:37:37						

	Payment	Gross	TFN	Foreign	Foreign	
Date	Amount	Interest	Withheld	Income	Credits	
	1,161.07	1,161.07				
	1,435.92	1,435.92				
Fixed Interest Securities (Australian) - Unitised						
SUNPD.AX Suncorp Group Limited						
22/08/2017	115.57	115.57				
22/11/2017	114.81	114.81				
22/02/2018	115.32	115.32				
22/05/2018	112.53	112.53				
	458.23	458.23				
	458.23	458.23				
Term Deposits						
WBCTD Cash at bank - Term Deposit						
12/09/2017	3,000.00	3,000.00				
15/12/2017	2,700.00	2,700.00				
15/06/2018	1,121.92	1,121.92				
	6,821.92	6,821.92				
	6,821.92	6,821.92				

For The Period 01 July 2017 - 30 June 2018

Date	Payment Amount	Gross Interest	TFN Withheld	Foreign Income	Foreign Credits	
TOTAL	8,716.07	8,716.07				

Tax Return Reconciliation

	Totals	Tax Return Label
Gross Interest	8,716.07	11C

				\$
- Income - Gross interest				
31/0	7/2017	25000/WBC9819	Cash at bank - Westpac #269819	21.20
31/0	7/2017	25000/WBC9827	Cash at bank - Westpac #269827	39.87
31/0	7/2017	25000/WBC4038	Cash at bank - Westpac #204038	0.22
22/08	8/2017	25000/SUNPD.AX	Suncorp Group Limited	115.57
31/04	8/2017	25000/WBC9819	Cash at bank - Westpac #269819	21.22
31/04	8/2017	25000/WBC9827	Cash at bank - Westpac #269827	39.91
31/04	8/2017	25000/WBC4038	Cash at bank - Westpac #204038	0.26
12/09	9/2017	25000/WBCTD	Cash at bank - Term Deposit	3,000.00
29/09	9/2017	25000/WBC9819	Cash at bank - Westpac #269819	19.87
29/09	9/2017	25000/WBC9827	Cash at bank - Westpac #269827	97.34
29/09	9/2017	25000/WBC4038	Cash at bank - Westpac #204038	0.25
31/10	0/2017	25000/WBC9819	Cash at bank - Westpac #269819	22.67
31/10	0/2017	25000/WBC9827	Cash at bank - Westpac #269827	144.69
31/10	0/2017	25000/WBC4038	Cash at bank - Westpac #204038	0.31
22/1	1/2017	25000/SUNPD.AX	Suncorp Group Limited	114.87
30/1	1/2017	25000/WBC9819	Cash at bank - Westpac #269819	21.50
30/1	1/2017	25000/WBC9827	Cash at bank - Westpac #269827	95.94
30/1	1/2017	25000/WBC4038	Cash at bank - Westpac #204038	0.19
15/1:	2/2017	25000/WBCTD	Cash at bank - Term Deposit	2,700.00
29/1:	2/2017	25000/WBC9819	Cash at bank - Westpac #269819	19.92
29/1:	2/2017	25000/WBC9827	Cash at bank - Westpac #269827	85.50
29/1:	2/2017	25000/WBC4038	Cash at bank - Westpac #204038	2.89
31/0	1/2018	25000/WBC9819	Cash at bank - Westpac #269819	22.69
31/0	1/2018	25000/WBC9827	Cash at bank - Westpac #269827	97.39
31/0	1/2018	25000/WBC4038	Cash at bank - Westpac #204038	6.33
22/0	2/2018	25000/SUNPD.AX	Suncorp Group Limited	115.32
28/0	2/2018	25000/WBC9819	Cash at bank - Westpac #269819	19.27
28/0	2/2018	25000/WBC9827	Cash at bank - Westpac #269827	82.73
28/0	2/2018	25000/WBC4038	Cash at bank - Westpac #204038	5.38
29/0:	3/2018	25000/WBC9819	Cash at bank - Westpac #269819	19.97
29/0:	3/2018	25000/WBC9827	Cash at bank - Westpac #269827	85.76
29/0:	3/2018	25000/WBC4038	Cash at bank - Westpac #204038	5.59
30/0-	4/2018	25000/WBC9819	Cash at bank - Westpac #269819	22.05
30/0-	4/2018	25000/WBC9827	Cash at bank - Westpac #269827	131.72
30/0/	4/2018	25000/WBC4038	Cash at bank - Westpac #204038	1.22
22/0	5/2018	25000/SUNPD.AX	Suncorp Group Limited	112.53
31/0	5/2018	25000/WBC9819	Cash at bank - Westpac #269819	21.39
	5/2018	25000/WBC9827	Cash at bank - Westpac #269827	134.38
	5/2018	25000/WBC4038	Cash at bank - Westpac #204038	0.30
	6/2018	25000/WBCTD	Cash at bank - Term Deposit	1,121.92
	6/2018	25000/WBC9819	Cash at bank - Westpac #269819	20.02
	6/2018	25000/WBC9827	Cash at bank - Westpac #269827	125.84
	6/2018	25000/WBC4038	Cash at bank - Westpac #204038	0.20

Tax Reconciliation Report

Tax Return Label	Date	Account Code	Account Name	Amoun
C - Income - Gross interest				
Sub-Total				8,716.0
Ignore Cents				0.07
Total				8,716.00
J - Unfranked dividend amount				
	16/02/2018	23900/CYB.AX	Cybg Plc	30.34
Sub-Total				30.34
Ignore Cents				0.34
Total				30.00
K - Franked dividend amount				
	03/07/2017	23900/ANZ.AX	Australia And New Zealand Banking Group Limited	6,400.00
	04/07/2017	23900/WBC.AX	Westpac Banking Corporation	6,866.70
	05/07/2017	23900/NAB.AX	National Australia Bank Limited	6,930.00
	18/09/2017	23900/NABPB.AX	National Australia Bank \$100 Cony. Pref. Shares II	173.48
	20/09/2017	23900/SUN.AX	Suncorp Group Limited	1,600.00
	20/09/2017	23900/ANZPG.AX	Australia And New Zealand Banking Group Limited - Cap Note 3-Bbsw	226.54
	28/09/2017	23900/MPL.AX	Medibank Private Limited	280.40
	05/10/2017	23900/SIG.AX	Sigma Healthcare Limited	2,500.00
	09/10/2017	23900/IAG.AX	Insurance Australia Group Limited	800.00
	23/11/2017	23900/BOQ.AX	Bank Of Queensland	1,380.00
	13/12/2017	23900/NAB.AX	National Australia Bank Limited	7,920.00
	18/12/2017	23900/NABPB.AX	National Australia Bank \$100 Cony. Pref. Shares II	173.48
	18/12/2017	23900/ANZ.AX	Australia And New Zealand Banking Group Limited	6,400.00
	20/12/2017	23900/ANZPG.AX	Australia And New Zealand Banking Group Limited - Cap Note 3-Bbsw	223.74
	22/12/2017	23900/WBC.AX	Westpac Banking Corporation	7,520.00
	19/03/2018	23900/NABPB.AX	National Australia Bank \$100 Cony. Pref. Shares II	175.56
	20/03/2018	23900/ANZPG.AX	Australia And New Zealand Banking Group Limited - Cap Note 3-Bbsw	224.22
	28/03/2018	23900/MPL.AX	Medibank Private Limited	228.47
	29/03/2018	23900/IAG.AX	Insurance Australia Group Limited	560.00
	05/04/2018	23900/SUN.AX	Suncorp Group Limited	1,320.00
	20/04/2018	23900/SIG.AX	Sigma Healthcare Limited	2,500.00
	17/05/2018	23900/BOQ.AX	Bank Of Queensland	1,140.00
	18/06/2018	23900/NABPB.AX	National Australia Bank \$100 Cony. Pref. Shares II	182.02
	20/06/2018	23900/ANZPG.AX	Australia And New Zealand Banking Group Limited - Cap Note 3-Bbsw	235.20
Sub-Total				55,959.81
Ignore Cents				0.81
Total				55,959.00
L - Income - Dividend franking credit				
	03/07/2017	23900/ANZ.AX	Australia And New Zealand Banking	2,742.86

Tax Return Label	Date	Account Code	Account Name	Amoun
L - Income - Dividend franking	credit			
			Group Limited	
	04/07/2017	23900/WBC.AX	Westpac Banking Corporation	2,942.8
	05/07/2017	23900/NAB.AX	National Australia Bank Limited	2,970.0
	18/09/2017	23900/NABPB.AX	National Australia Bank \$100 Cony. Pref. Shares II	74.3
	20/09/2017	23900/SUN.AX	Suncorp Group Limited	685.7
	20/09/2017	23900/ANZPG.AX	Australia And New Zealand Banking Group Limited - Cap Note 3-Bbsw	97.0
	28/09/2017	23900/MPL.AX	Medibank Private Limited	120.1
	05/10/2017	23900/SIG.AX	Sigma Healthcare Limited	1,071.4
	09/10/2017	23900/IAG.AX	Insurance Australia Group Limited	342.8
	23/11/2017	23900/BOQ.AX	Bank Of Queensland	591.4
	13/12/2017	23900/NAB.AX	National Australia Bank Limited	3,394.2
	18/12/2017	23900/NABPB.AX	National Australia Bank \$100 Cony. Pref. Shares II	74.3
	18/12/2017	23900/ANZ.AX	Australia And New Zealand Banking Group Limited	2,742.8
	20/12/2017	23900/ANZPG.AX	Australia And New Zealand Banking Group Limited - Cap Note 3-Bbsw	95.8
	22/12/2017	23900/WBC.AX	Westpac Banking Corporation	3,222.8
	19/03/2018	23900/NABPB.AX	National Australia Bank \$100 Cony. Pref. Shares II	75.2
	20/03/2018	23900/ANZPG.AX	Australia And New Zealand Banking Group Limited - Cap Note 3-Bbsw	96.0
	28/03/2018	23900/MPL.AX	Medibank Private Limited	97.9
	29/03/2018	23900/IAG.AX	Insurance Australia Group Limited	240.0
	05/04/2018	23900/SUN.AX	Suncorp Group Limited	565.7
	20/04/2018	23900/SIG.AX	Sigma Healthcare Limited	1,071.4
	17/05/2018	23900/BOQ.AX	Bank Of Queensland	488.5
	18/06/2018	23900/NABPB.AX	National Australia Bank \$100 Cony. Pref. Shares II	78.0
	20/06/2018	23900/ANZPG.AX	Australia And New Zealand Banking Group Limited - Cap Note 3-Bbsw	100.8
Sub-Total				23,982.7
Ignore Cents				0.7
Total				23,982.0
W - GROSS INCOME (Sum of I	abels A to U)			88,687.0
Sub-Total				88,687.0
Ignore Cents				0.0
Total				88,687.0
Y - Income - Exempt current pe	ension income			00.050.0
0 1 7 <i>1</i> 1				33,652.0
Sub-Total				33,652.0
Ignore Cents				0.0
Total				33,652.0

WILLIS FAMILY SUPERANNUATION FUND

Tax Reconciliation Report

Tax Return Label	Date	Account Code	Account Name	Amoun
V - TOTAL ASSESSABLE INCO	ME (W less Y)			
				55,035.0
Sub-Total				55,035.0
gnore Cents				0.0
Total				55,035.0
H1 - Expenses - SMSF auditor f	fee			
	12/12/2017	30700	Auditor's Remuneration	341.3
Sub-Total				341.3
gnore Cents				0.3
Total				341.0
H2 - Expenses - SMSF auditor f	fee non deductible			
	12/12/2017	30700	Auditor's Remuneration	208.7
Sub-Total				208.7
Ignore Cents				0.7
Total				208.0
J1 - Expenses - Management a	nd administration expens	ies		
	03/07/2017	31500	Bank Charges	1.2
	01/08/2017	31500	Bank Charges	0.9
	01/09/2017	31500	Bank Charges	0.3
	02/10/2017	31500	Bank Charges	1.5
	01/11/2017	31500	Bank Charges	0.6
	01/12/2017	31500	Bank Charges	0.9
	12/12/2017	30100	Accountancy Fees	989.7
	02/01/2018	31500	Bank Charges	2.1
	01/03/2018	31500	Bank Charges	0.6
	03/04/2018	31500	Bank Charges	1.2
	01/05/2018	31500	Bank Charges	0.9
	01/06/2018	31500	Bank Charges	0.6
	08/12/2017	30400	ATO Supervisory Levy	259.0
Sub-Total				1,259.9
Ignore Cents				0.9
Total				1,259.0
J2 - Expenses - Management a	nd administration expens	es non deductible		
- -	03/07/2017	31500	Bank Charges	0.7
	01/08/2017	31500	Bank Charges	0.5
	01/09/2017	31500	Bank Charges	0.1
	02/10/2017	31500	Bank Charges	0.9
	01/11/2017	31500	Bank Charges	0.3
	01/12/2017	31500	Bank Charges	0.5
	12/12/2017	30100	Accountancy Fees	605.2
	02/01/2018	31500	Bank Charges	1.3
	01/03/2018	31500	Bank Charges	0.3

Tax Return Label	Date	Account Code	Account Name	Amoun
J2 - Expenses - Management an	d administration expens	es non deductible		
	03/04/2018	31500	Bank Charges	0.7
	01/05/2018	31500	Bank Charges	0.5
	01/06/2018	31500	Bank Charges	0.38
Sub-Total				612.0
Ignore Cents				0.05
Total				612.00
N - TOTAL DEDUCTIONS				
				1,600.00
Sub-Total				1,600.00
Ignore Cents				0.00
Total				1,600.00
Y - TOTAL NON DEDUCTIBLE E	XPENSES			820.00
Sub-Total				820.00
Ignore Cents				0.00
Total				820.00
O - TAXABLE INCOME OR LOSS	6			
				53,435.00
Sub-Total				53,435.00
Ignore Cents				0.00
Total				53,435.00
Z - TOTAL SMSF EXPENSES				
				2,420.00
Sub-Total				2,420.00
Ignore Cents				0.00
Total				2,420.00
A - Taxable income				50,405,00
Sub-Total				53,435.00
Ignore Cents				53,435.00 0.00
Total				53,435.00
T1 - Tax on taxable income				
				8,015.25
Sub-Total				8,015.25
Ignore Cents				0.00
Total				8,015.25
B - Gross Tax				

WILLIS FAMILY SUPERANNUATION FUND

Tax Reconciliation Report

Tax Return Label Date	Account Code	Account Name	Amoun
3 - Gross Tax			
Sub-Total			8,015.2
gnore Cents			0.0
Fotal			8,015.2
2 - SUBTOTAL			
			8,015.2
Sub-Total			8,015.2
gnore Cents			0.0
Fotal			8,015.2
3 - SUBTOTAL 2			
			8,015.2
Sub-Total			8,015.2
gnore Cents			0.0
Fotal			8,015.2
E1 - Complying fund's franking credits tax offset			
03/07/2017	23900/ANZ.AX	Australia And New Zealand Banking Group Limited	2,742.8
04/07/2017	23900/WBC.AX	Westpac Banking Corporation	2,942.8
05/07/2017	23900/NAB.AX	National Australia Bank Limited	2,970.0
18/09/2017	23900/NABPB.AX	National Australia Bank \$100 Cony. Pref. Shares II	74.3
20/09/2017	23900/SUN.AX	Suncorp Group Limited	685.7
20/09/2017	23900/ANZPG.AX	Australia And New Zealand Banking Group Limited - Cap Note 3-Bbsw	97.0
28/09/2017	23900/MPL.AX	Medibank Private Limited	120.1
05/10/2017	23900/SIG.AX	Sigma Healthcare Limited	1,071.4
09/10/2017	23900/IAG.AX	Insurance Australia Group Limited	342.8
23/11/2017	23900/BOQ.AX	Bank Of Queensland	591.4
13/12/2017	23900/NAB.AX	National Australia Bank Limited	3,394.2
18/12/2017	23900/NABPB.AX	National Australia Bank \$100 Cony. Pref. Shares II	74.3
18/12/2017	23900/ANZ.AX	Australia And New Zealand Banking Group Limited	2,742.8
20/12/2017	23900/ANZPG.AX	Australia And New Zealand Banking Group Limited - Cap Note 3-Bbsw	95.8
22/12/2017	23900/WBC.AX	Westpac Banking Corporation	3,222.8
19/03/2018	23900/NABPB.AX	National Australia Bank \$100 Cony. Pref. Shares II	75.2
20/03/2018	23900/ANZPG.AX	Australia And New Zealand Banking Group Limited - Cap Note 3-Bbsw	96.0
28/03/2018	23900/MPL.AX	Medibank Private Limited	97.9
29/03/2018	23900/IAG.AX	Insurance Australia Group Limited	240.0
05/04/2018	23900/SUN.AX	Suncorp Group Limited	565.7
20/04/2018	23900/SIG.AX	Sigma Healthcare Limited	1,071.4
17/05/2018	23900/BOQ.AX	Bank Of Queensland	488.5
18/06/2018	23900/NABPB.AX	National Australia Bank \$100 Cony. Pref. Shares II	78.0
20/06/2018	23900/ANZPG.AX	Australia And New Zealand Banking Group Limited - Cap Note 3-Bbsw	100.8

WILLIS FAMILY SUPERANNUATION FUND

Tax Reconciliation Report

Tax Return Label	Date	Account Code	Account Name	Amount
E1 - Complying fund's frankin	g credits tax offset			\$
Sub-Total	g			23,982.79
Ignore Cents				0.00
Total				23,982.79
E - Refundable tax offsets				
				23,982.79
Sub-Total				23,982.79
Ignore Cents				0.00
Total				23,982.79
I - Remainder of refundable ta	x offsets			
				15,967.54
Sub-Total				15,967.54
Ignore Cents				0.00
Total				15,967.54
L - Supervisory levy				
				259.00
Sub-Total				259.00
Ignore Cents				0.00
Total				259.00
S - AMOUNT DUE OR REFUN	DABLE			
				(15,708.54)
Sub-Total				(15,708.54)
Ignore Cents				0.00
Total				(15,708.54)

Create Entries Report

For the period 01 July 2017 to 30 June 2018

Create Entries Financial Year Summary 01 July 2017 - 30 June 2018

Total Profit	Amount
Income	52,070.37
Less Expense	31,022.00
Total Profit	21,048.37
Tax Summary	Amount
Fund Tax Rate	15.00 %
Total Profit	21,048.37
Less Permanent Differences	(12,635.85)
Less Timing Differences	0.00
Less Exempt Pension Income	33,652.00
Less Other Non Taxable Income	(28,600.00)
Less LIC Deductions	0.00
Add SMSF Non Deductible Expenses	820.00
Add Other Non Deductible Expenses	0.00
Add Total Franking/Foreign/TFN/FRW Credits	23,982.79
Less Realised Accounting Capital Gains	0.00
Less Tax Losses Deducted	0.00
Add SMSF Annual Return Rounding	(0.01)
Taxable Income	53,435.00
Income Tax on Taxable Income or Loss	8,015.25
Profit/(Loss) Available for Allocation	Amount
Total Available Profit	49,648.37
Franking Credits	23,982.79
TFN Credits	0.00
Foreign Credits	0.00
FRW Credits	0.00
Total	73,631.16
Income Tax Expense Available for Allocation	Amount
Total Income Tax Expense Allocation	8,015.25
Calculation of Non Deductible Expense Percentage(s)	Amount

cleav

ACCOUNTING

'e

Calculation of Non Deductible Expense Percentage(s)	Amount
General Expense Calculation	
Gross Interest	8,716.00
Unfranked Dividend	30.00
Franked Dividend	55,959.00
Dividend Franking Credit	23,982.00
Less exempt pension income	33,652.00
Total Assessable Income (A)	55,035.00
Total Assessable Income	55,035.00
Exempt Pension Income	33,652.00
Total Income (B)	88,687.00
Non Deductible Gen Exp% = 1-(A/B)	60,001100
Non Deductible General Expense Percentage	37.945%
Investment Expense Calculation	
Gross Interest	8,716.00
Unfranked Dividend	30.00
Franked Dividend	55,959.00
Dividend Franking Credit	23,982.00
Total Investment Income (B)	88,687.00
Less Non-Assessable Investment Income	33,652.00
Total Investment Assessable Income (A)	55,035.00
Non Deductible Inv Exp% = $1-(A/B)$	55,055.00
Non-Deductible Investment Expense Percentage	37.945%

Final Segment 1 from 01 July 2017 to 30 June 2018

De el Neme			
Total F	Unsegregated Pool		Amount
Total I	Income		52,070.37
	Less Expense		31,022.00
	Total Profit		21,048.37
Create	Entries Summary		Amount
erouto	Fund Tax Rate		15.00 %
	Total Profit		21,048.37
	Less Permanent Differences		(12,635.85)
	Less Timing Differences		0.00
	Less Exempt Pension Income		33,653.93
	Less Other Non Taxable Income		(28,600.00)
	Add SMSF Non Deductible Expenses		23,680.54
	Add Other Non Deductible Expenses		0.00
	Add Total Franking/Foreign/TFN/FRW Cre	dits	23,982.79
	Less Realised Accounting Capital Gains		0.00
	Less Tax Losses Deducted		0.00
	Add Taxable Income Adjustment		(22,858.62)
	Taxable Income		53,435.00
	Income Tax on Taxable Income or Loss		8,015.25
Membe	er Weighted Balance Summary	Weighting%	Amount
	RODNEY WILLIS(WILROD00005A)	62.05	776,129.77
	ROSLYN WILLIS(WILROS00004P)	37.95	474,611.34
Profit/	(Loss) Available for Allocation		
	Total Available Profit		49,648.37
	Franking Credits		23,982.79
	TFN Credits		0.00
	FRW Credits		0.00
	Total		73,631.16
All	location to Members	Weighting%	Amount
	RODNEY WILLIS(WILROD00005A)	62.05	45,688.13
	ROSLYN WILLIS(WILROS00004P)	37.95	27,943.03
Accum	nulation Weighted Balance Summary	Weighting%	Amount
	RODNEY WILLIS(WILROD00005A)	100.00	776,129.77
	ROSLYN WILLIS(WILROS00004P)	0.00	474,611.34
Incom	e Tax Expense Available for Allocation		Amount
	Total Income Tax Expense Allocation		8,015.25
All	ocation to Members	Weighting%	Amount
	RODNEY WILLIS(WILROD00005A)	100.00	8,015.25
	ROSLYN WILLIS(WILROS00004P)	0.00	0.00

Calculation of daily member weighted balances

Calculation of daily member weighted balances

RODNEY WILLIS (WILROD00005A)

Member Balance

01/07/2017	50010	Opening Balance	776,129.77	776,129.77
		Total Amount (Weighted)		776,129.77

ROSLYN WILLIS (WILROS00004P)

Member Balance	

01/07/2017	50010	Opening Balance	475,629.97	475,629.97
18/06/2018	54160	Pensions Paid	(28,600.00)	(1,018.63)
		Total Amount (Weighted)		474,611.34

Calculation of Net Capital Gains

Capital gains from Unsegregated Pool	0.00
Capital gains from Unsegregated Pool - Collectables	0.00
Capital Gain Adjustment from prior segments	0.00
Realised Notional gains	0.00
Carried forward losses from prior years	0.00
Current year capital losses from Unsegregated Pool	0.00
Current year capital losses from Unsegregated Pool - Collectables	0.00
Total CGT Discount Applied	0.00
Capital Gain /(Losses carried forward)	0.00
CGT allocated in prior segments	0.00
Allocations of Net Capital Gains to Pools	
Capital Gain Proportion - Unsegregated Pool (0/0)=100.00%	0.00

Foreign Tax Offset Calculations

	egment 01 July 2017 to 30 June 2018			
Claimable FTO - Unsegregated Pool				
	Claimable FTO	0.00		
Total Claimable Foreign Credits for the Year				
Foreign Tax Offset (Label C1)				
Applied/Claimed FTO				
Allocations of Foreign Tax Offset to Members				
	RODNEY WILLIS(WILROD00005A) - 100.00 %	0.00		

ROSLYN WILLIS(WILROS00004P) - 0.00 %0.00Total Foreign Tax Offset Allocated to Members0.00

Cannot generate Depreciation Schedule report. ERROR - There are no depreciation records. Depreciation Schedule Report cannot be displayed.

Cannot generate Realised Capital Gain report. Realised Capital Gain has no data to prepare