Financial statements and reports for the year ended 30 June 2019

BADG Superannuation Fund

Prepared for: BADG Superannuation Pty Ltd

BADG Superannuation Fund Reports Index

Statement of Financial Position

Detailed Statement of Financial Position

Operating Statement

Detailed Operating Statement

Notes to the Financial Statements

Statement of Taxable Income

Trustees Declaration

Investment Summary with Market Movement

Investment Strategy Comparison

Trustee Minute / Resolution

Members Summary

Members Statement

BADG Superannuation Fund Statement of Financial Position

As at 30 June 2019

	Note	2019	2018
		\$	\$
Assets			
Investments			
Interests in Partnerships (Australian)	2	225,000.00	0.00
Loans	3	209,505.16	324,684.23
Shares in Unlisted Private Companies (Australian)	4	62,006.55	50,000.00
Units in Unlisted Unit Trusts (Australian)	5	21,821.32	31,126.20
Total Investments	-	518,333.03	405,810.43
Other Assets			
Bank of Queensland #2243		740,042.15	702,199.38
Total Other Assets	-	740,042.15	702,199.38
Total Assets	-	1,258,375.18	1,108,009.81
Less:			
Liabilities			
Income Tax Payable		10,290.18	11,758.15
PAYG Payable		2,107.00	0.00
Sundry Creditors		12,554.70	0.00
Total Liabilities	-	24,951.88	11,758.15
Net assets available to pay benefits	-	1,233,423.30	1,096,251.66
Represented by:			
Liability for accrued benefits allocated to members' accounts	6, 7		
Carbone, Donato - Accumulation		561,143.12	500,934.08
		670 000 10	E0E 217 E0
Carbone, Andrea - Accumulation		672,280.18	595,317.58

BADG Superannuation Fund Detailed Statement of Financial Position

As at 30 June 2019

	Note	2019	2018
		\$	\$
Assets			
Investments			
Interests in Partnerships (Australian)	2		
BADG Superannuation Fund & TAJN Superannuation Fund		225,000.00	0.00
Loans	3		
Loan - 557 Gregory Terrace Pty Ltd		200,931.51	0.00
Loan - Bright Star 501		4,928.23	4,928.23
Loan - De Felicis Enterprises		0.00	75,000.00
Loan - The Cardef Property Trust		3,645.42	244,756.00
Shares in Unlisted Private Companies (Australian)	4		
Lifestylepanel Holdings Ltd		62,006.55	0.00
Lifestylepanel Holdings Ltd - Convertible Notes		0.00	50,000.00
Units in Unlisted Unit Trusts (Australian)	5		
Bright Star 501 Ann Street Unit Trust		21,796.32	31,101.20
The Cardef Property Trust		25.00	25.00
Total Investments		518,333.03	405,810.43
Other Assets			
Bank Accounts			
Bank of Queensland #2243		740,042.15	702,199.38
Total Other Assets		740,042.15	702,199.38
Total Assets		1,258,375.18	1,108,009.81
Less:			
Liabilities			
Income Tax Payable		10,290.18	11,758.15
PAYG Payable		2,107.00	0.00
Sundry Creditors		12,554.70	0.00
Total Liabilities		24,951.88	11,758.15
Net assets available to pay benefits		1,233,423.30	1,096,251.66
Represented By :			
Liability for accrued benefits allocated to members' accounts	6, 7		
Carbone, Donato - Accumulation		561,143.12	500,934.08
Carbone, Andrea - Accumulation		672,280.18	595,317.58
Total Liability for accrued benefits allocated to members' accounts		1,233,423.30	1,096,251.66

BADG Superannuation Fund Operating Statement

For the year ended 30 June 2019

	Note	2019	2018
		\$	\$
Income			
Investment Income			
Dividends Received		12,480.00	0.00
Interest Received		45,811.84	73,630.06
Investment Gains			
Changes in Market Values	9	63,945.11	(113,393.80)
Contribution Income			
Employer Contributions		20,158.04	50,000.00
Personal Concessional		29,387.07	0.00
Personal Non Concessional		10,098.00	0.00
Total Income	-	181,880.06	10,236.26
Expenses			
Accountancy Fees		12,342.00	0.00
ATO Supervisory Levy		259.00	0.00
Auditor's Remuneration		486.00	0.00
Bank Charges		2.24	4.15
Regulatory Fees		53.00	48.00
Member Payments			
Life Insurance Premiums		12,847.20	10,939.62
Total Expenses	-	25,989.44	10,991.77
Benefits accrued as a result of operations before income tax	-	155,890.62	(755.51)
Income Tax Expense	10	18,718.98	16,898.70
Benefits accrued as a result of operations	-	137,171.64	(17,654.21)

BADG Superannuation Fund Detailed Operating Statement

For the year ended 30 June 2019

	2019	2018
	\$	\$
Income		
Investment Income Dividends Received		
Australia And New Zealand Banking Group Limited	12,480.00	0.00
	12,480.00	0.00
Interest Received		
Bank of Queensland #2243	11,399.78	109.06
Lifestylepanel Holdings Ltd - Convertible Notes	12,007.00	0.00
Loan - 557 Gregory Terrace Pty Ltd	931.51	0.00
Loan - Bright Star 501	0.00	4,928.00
Loan - De Felicis Enterprises	15,000.00	0.00
Loan - The Cardef Property Trust	6,473.55	68,593.00 73,630.06
	45,811.84	73,630.06
Contribution Income		
Employer Contributions - Concessional	0 472 40	25 000 00
Andrea Carbone Donato Carbone	8,473.12 11,684.92	25,000.00 25,000.00
	20,158.04	50,000.00
	20,158.04	50,000.00
Personal Contributions - Concessional		
Andrea Carbone	16,296.70	0.00
Donato Carbone	13,090.37	0.00
	29,387.07	0.00
Personal Contributions - Non Concessional		
Andrea Carbone	5,049.00	0.00
Donato Carbone	5,049.00	0.00
	10,098.00	0.00
Investment Gains		
Realised Movements in Market Value		
Shares in Listed Companies (Australian)		
Australia And New Zealand Banking Group Limited	58,666.11	0.00
BHP Group Limited	14,584.33	0.00
	73,250.44	0.00
Unrealised Movements in Market Value		
Shares in Unlisted Private Companies (Australian)	()	
Lifestylepanel Holdings Ltd	(0.45)	0.00
	(0.45)	0.00
Units in Unlisted Unit Trusts (Australian)		
Bright Star 501 Ann Street Unit Trust	(9,304.88)	0.00
	(9,304.88)	0.00
Other Revaluations	0.00	(113,393.80)
	0.00	(113,393.80)
Changes in Market Values	63,945.11	(113,393.80)
-		
Total Income	181,880.06	10,236.26
Expenses		

Expenses

BADG Superannuation Fund Detailed Operating Statement

For the year ended 30 June 2019

	2019	2018
	\$	\$
Accountancy Fees	12,342.00	0.00
ATO Supervisory Levy	259.00	0.00
Auditor's Remuneration	486.00	0.00
Bank Charges	2.24	4.15
Regulatory Fees	53.00	48.00
	13,142.24	52.15
Member Payments		
Life Insurance Premiums		
Carbone, Andrea - Accumulation (Accumulation)	1,686.92	1,437.28
Carbone, Donato - Accumulation (Accumulation)	11,160.28	9,502.34
	12,847.20	10,939.62
Total Expenses	25,989.44	10,991.77
Benefits accrued as a result of operations before income tax	155,890.62	(755.51)
Income Tax Expense		
Income Tax Expense	18,718.18	16,898.70
Prior Years Under/Over Provision for Income Tax	0.80	0.00
Total Income Tax	18,718.98	16,898.70
Benefits accrued as a result of operations	137,171.64	(17,654.21)

Notes to the Financial Statements

For the year ended 30 June 2019

Note 1: Summary of Significant Accounting Policies

The trustees have prepared the financial statements on the basis that the Superannuation Fund is a non-reporting entity because there are no users dependent on general purpose financial statements. The financial statements are therefore special purpose financial statements that have been prepared in order to meet the requirements of the Superannuation Industry (Supervision) Act 1993 and associated Regulations, the trust deed of the Fund and the needs of members.

The financial statements have been prepared on a cash basis and are based on historical costs, except for investments which have been measured at market value.

The following significant accounting policies, which are consistent with the policies applied in the previous period unless otherwise stated, have been adopted in the preparation of the financial statements.

The financial statements were authorised for issue by the Director(s).

a. Measurement of Investments

The Fund initially recognises:

- (i) an investment when it controls the future economic benefits expected to flow from the asset. For financial assets, the trade date is considered to be the date on which control of the future economic benefits attributable to the asset passes to the Fund; and
- (ii) a financial liability on the date it becomes a party to the contractual provisions of the instrument.

Investments of the Fund have been measured at market value, which refers to the amount that a willing buyer could reasonably be expected to pay to acquire an asset from a willing seller if the following assumptions were made:

- that the buyer and the seller deal with each other at arm's length in relation to the sale;
- that the sale occurred after proper marketing of the asset; and
- that the buyer and the seller acted knowledgeably and prudentially in relation to the sale.

Market value has been determined as follows:

- (i) shares and other securities listed on the Australian Securities Exchange by reference to the relevant market quotations at the end of the reporting period;
- (ii) units in managed funds by reference to the unit redemption price at the end of the reporting period;
- (iii) fixed-interest securities by reference to the redemption price at the end of the reporting period;
- (iv) unlisted investments are stated at trustees' assessment based on estimated market value at balance date or where necessary, an external valuer's opinion; and
- (v) investment properties at the trustees' assessment of the market value or where necessary a qualified independent valuer's opinion at the end of reporting period.

Financial liabilities, such as trade creditors and other payables, are measured at the gross value of the outstanding balance at the end of the reporting period. The trustees have determined that the gross values of the Fund's financial liabilities is equivalent to their market values. Any remeasurement changes in the gross values of non-current financial liabilities (including liabilities for members' accrued benefits) are recognised in the operating statement in the periods in which they occur.

b. Cash and Cash Equivalents

Cash and cash equivalents include cash on hand and at call, deposits with banks and short-term, highly liquid investments that are readily convertible to cash and subject to an insignificant risk of change in value.

c. Revenue

Revenue is recognised to the extent that it is probable that the economic benefits will flow to the Fund and the revenue can be reliably measured. Revenue is recognised at the fair value of the consideration received or receivable.

Notes to the Financial Statements

For the year ended 30 June 2019

Interest revenue

Interest revenue is recognised in respect of fixed-interest securities, and cash and cash equivalent balances. Interest revenue is recognised upon receipt.

Dividend revenue

Dividend revenue is recognised when the dividend has been paid or, in the case of dividend reinvestment schemes, when the dividend is credited to the benefit of the fund.

Rental revenue

Rental revenue arising from operating leases on investment properties is recognised upon receipt.

Distribution revenue

Distributions from unit trusts and managed funds are recognised as at the date the unit value is quoted ex-distribution and if not received at the end of the reporting period, are reflected in the statement of financial position as a receivable at market value.

Remeasurement changes in market values

Remeasurement changes in the market values of assets are recognised as income and determined as the difference between the market value at year-end or consideration received (if sold during the year) and the market value as at the prior year-end or cost (if acquired during the period).

Contributions

Contributions and transfers in are recognised when the control and the benefits from the revenue have been attained and are recorded by the Fund, gross of any taxes, in the period to which they relate.

d. Liability for Accrued Benefits

The liability for accrued benefits represents the Fund's present obligation to pay benefits to members and beneficiaries, and has been calculated as the difference between the carrying amount of the assets and the carrying amount of the other payables and income tax liabilities as at the end of the reporting period.

e. Critical Accounting Estimates and Judgements

The preparation of financial statements requires the trustees to make judgements, estimates and assumptions that affect the application of accounting policies and the reported amounts of assets and liabilities, income and expenses. Actual results may differ from these estimates.

Estimates and underlying assumptions are reviewed on an ongoing basis. Revisions to accounting estimates are recognised in the period in which the estimate is revised and in any future period affected.

Note 2: Interests in Partnerships (Australian)

	2019 \$	2018 \$
BADG Superannuation Fund & TAJN Superannuation Fund	225,000.00	0.00
	225,000.00	0.00
Note 3: Loans	2019	2018

\$

\$

Notes to the Financial Statements

For the year ended 30 June 2019

0.00	200,931.51	Loan - 557 Gregory Terrace Pty Ltd
4,928.23	4,928.23	Loan - Bright Star 501
244,756.00	3,645.42	Loan - The Cardef Property Trust
75,000.00	0.00	Loan - De Felicis Enterprises
324,684.23	209,505.16	
2018 \$	2019 \$	Note 4: Shares in Unlisted Private Companies (Australian)
50,000.00	0.00	Lifestylepanel Holdings Ltd - Convertible Notes
0.00	62,006.55	Lifestylepanel Holdings Ltd
50,000.00	62,006.55	
2018 \$	2019 \$	Note 5: Units in Unlisted Unit Trusts (Australian)
31,101.20	21,796.32	Bright Star 501 Ann Street Unit Trust
25.00	25.00	The Cardef Property Trust
31,126.20	21,821.32	
2018	2019	Note 6: Liability for Accrued Benefits
\$	\$	
0.00	1,096,251.66	Liability for accrued benefits at beginning of year
(17,654.21)	137,172.44	Benefits accrued as a result of operations
1,113,905.87	(0.80)	Current year member movements

Note 7: Vested Benefits

Vested benefits are benefits that are not conditional upon continued membership of the fund (or any factor other than resignation from the plan) and include benefits which members were entitled to receive had they terminated their fund membership as at the end of the reporting period.

	2019 \$	2018 \$
Vested Benefits	1,233,423.30	1,096,251.66

Note 8: Guaranteed Benefits

Notes to the Financial Statements

For the year ended 30 June 2019

No guarantees have been made in respect of any part of the liability for accrued benefits.

Note 9:Unrealised Movements in Market Value	2019 \$	2018 \$
Other Revaluations		
Other Revaluations	0.00	(113,393.80)
	0.00	(113,393.80)
Shares in Unlisted Private Companies (Australian)		
Lifestylepanel Holdings Ltd	(0.45)	0.00
	(0.45)	0.00
Units in Unlisted Unit Trusts (Australian)		
Bright Star 501 Ann Street Unit Trust	(9,304.88)	0.00
	(9,304.88)	0.00
Total Unrealised Movement	(9,305.33)	(113,393.80)
Realised Movements in Market Value	2019 \$	2018 \$
Shares in Listed Companies (Australian)		
Australia And New Zealand Banking Group Limited	58,666.11	0.00
BHP Group Limited	14,584.33	0.00
	73,250.44	0.00
Total Realised Movement	73,250.44	0.00
Changes in Market Values	63,945.11	(113,393.80)
Note 10: Income Tax Expense		
The components of tax expense comprise	2019 \$	2018 \$
Current Tax	18,718.18	16,898.70
Prior Year Over/Under Provision for Income Tax	0.80	0.00
Income Tax Expense	18,718.98	16,898.70

Notes to the Financial Statements

For the year ended 30 June 2019

The prima facie tax on benefits accrued before income tax is reconciled to the income tax as follows:					
Prima facie tax payable on benefits accrued before income tax at 15%	23,383.59	0.00			
Less: Tax effect of:					
Non Taxable Contributions	1,514.70	0.00			
Realised Accounting Capital Gains	10,987.57	0.00			
Add: Tax effect of:					
Decrease in MV of Investments	1,395.80	0.00			
Franking Credits	802.29	0.00			
Net Capital Gains	10,987.50	0.00			
Rounding	(0.16)	0.00			
Income Tax on Taxable Income or Loss	24,066.75	0.00			
Less credits:					
Franking Credits	5,348.57	0.00			
Current Tax or Refund	18,718.18	0.00			

BADG Superannuation Fund Statement of Taxable Income

For the year ended 30 June 2019

	2019
	\$
Benefits accrued as a result of operations	155,890.62
Less	
Realised Accounting Capital Gains	73,250.44
Non Taxable Contributions	10,098.00
	83,348.44
Add	
Decrease in MV of investments	9,305.33
Franking Credits	5,348.57
Net Capital Gains	73,250.00
	87,903.90
SMSF Annual Return Rounding	(1.08)
Taxable Income or Loss	160,445.00
Income Tax on Taxable Income or Loss	24,066.75
Less	
Franking Credits	5,348.57
CURRENT TAX OR REFUND	18,718.18
Supervisory Levy	259.00
Income Tax Instalments Paid	(8,428.00)
AMOUNT DUE OR REFUNDABLE	10,549.18

* Distribution tax components review process has not been completed for the financial year.

The directors of the trustee company have determined that the Fund is not a reporting entity and that these special purpose financial statements should be prepared in accordance with the accounting policies described in Note 1 to the financial statements.

The directors of the trustee company declare that:

- the financial statements and notes to the financial statements for the year ended 30 June 2019 present fairly, in all material respects, the financial position of the Superannuation Fund at 30 June 2019 and the results of its operations for the year ended on that date in accordance with the accounting policies described in Note 1 to the financial statements;
- (ii) the financial statements and notes to the financial statements have been prepared in accordance with the requirements of the trust deed; and
- (iii) the operation of the superannuation fund has been carried out in accordance with its trust deed and in compliance with the requirements of the Superannuation Industry (Supervision) Act 1993 and associated Regulations during the year ended 30 June 2019.

Specifically, the directors of the trustee company declare that:

- in accordance with s120 of the Superannuation Industry (Supervision) Act 1993, no individual trustee has been or is a disqualified person;
- the Fund has satisfactory title to all assets, all assets are unencumbered and free from charge as prescribed by s50 of the Superannuation Industry (Supervision) Act 1993 and reg13.14 of the Superannuation Industry (Supervision) Act 1994; and
- to the knowledge of the directors of the trustee company, there have been no events or transactions subsequent to the balance date which could have a material impact on the Fund. Where such events have occurred, the effect of such events has been accounted and noted in the Fund's financial statements.

Signed in accordance with a resolution of the directors of the trustee company by:

Donato Carbone BADG Superannuation Pty Ltd Director

Andrea Carbone BADG Superannuation Pty Ltd Director

Dated this day of

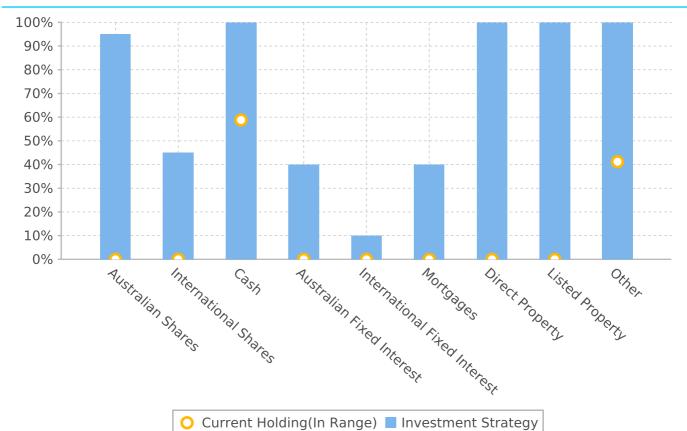
BADG Superannuation Fund Investment Summary with Market Movement

As at 30 June 2019

Investmer	nt	Units	Market	Market	Average	Accounting	Unrealised		Realised
			Price	Value	Cost	Cost	Overall	Current Year	Movement
Cash/Ban	k Accounts								
	Bank of Queensland #2243		740,042.150000	740,042.15	740,042.15	740,042.15			
				740,042.15		740,042.15			
Interests i	n Partnerships (Australian)								
BA&DJSF	BADG Superannuation Fund & TAJN Superannuation Fund	0.00	0.000000	0.00	0.00	0.00	0.00	225,000.00	0.00
				0.00		0.00	0.00	225,000.00	0.00
Loans									
	Loan - 557 Gregory Terrace Pty Ltd		200,931.510000	200,931.51	200,931.51	200,931.51			
	Loan - Bright Star 501		4,928.230000	4,928.23	4,928.23	4,928.23			
	Loan - The Cardef Property Trust		3,645.420000	3,645.42	3,645.42	3,645.42			
				209,505.16		209,505.16			
Shares in	Listed Companies (Australian)					·			
ANZ.AX	Australia And New Zealand Banking Group Limited	0.00	28.210000	0.00	0.00	0.00	0.00	0.00	58,666.11
BHP.AX	BHP Group Limited	0.00	41.160000	0.00	0.00	0.00	0.00	0.00	14,584.33
				0.00		0.00	0.00	0.00	73,250.44
Shares in	Unlisted Private Companies (Au	ustralian)							
Lifestylepar	el Lifestylepanel Holdings Ltd	826,754.00	0.075000	62,006.55	0.08	62,007.00	(0.45)	(0.45)	0.00
				62,006.55		62,007.00	(0.45)	(0.45)	0.00
Units in U	nlisted Unit Trusts (Australian)								
IP2- CARB040	Bright Star 501 Ann Street Unit Trust	520,000.00	0.041916	21,796.32	0.52	269,295.00	(247,498.68)	(9,304.88)	0.00
IP3- CARB040	The Cardef Property Trust	25.00	1.000000	25.00	1.00	25.00	0.00	0.00	0.00
				21,821.32		269,320.00	(247,498.68)	(9,304.88)	0.00
				1,033,375.18		1,280,874.31	(247,499.13)	215,694.67	73,250.44

BADG Superannuation Fund Investment Strategy Comparison Report

For the year ended 30 June 2019



	Current Holding		Investment Strategy		Portfolio Position	
Asset Type	\$	%	Min %	Max %		
Australian Shares	0.00	0.00%	0.00%	95.00%	Within Range	
International Shares	0.00	0.00%	0.00%	45.00%	Within Range	
Cash	740,042.15	58.81%	0.00%	100.00%	Within Range	
Australian Fixed Interest	0.00	0.00%	0.00%	40.00%	Within Range	
International Fixed Interest	0.00	0.00%	0.00%	10.00%	Within Range	
Mortgages	0.00	0.00%	0.00%	40.00%	Within Range	
Direct Property	0.00	0.00%	0.00%	100.00%	Within Range	
Listed Property	0.00	0.00%	0.00%	100.00%	Within Range	
Other	518,333.03	41.19%	0.00%	100.00%	Within Range	
-	1 250 275 10					

1,258,375.18

Memorandum of Resolutions of the Director(s) of BADG Superannuation Pty Ltd ACN: 603226259

ATF BADG Superannuation Fund

FINANCIAL STATEMENTS OF SUPERANNUATION FUND:	It was resolved that the financial statements would be prepared as special purpose financial statements as, in the opinion of the trustee(s), the Superannuation Fund is a non-reporting entity and therefore is not required to comply with all Australian Accounting Standards.
	It was further resolved that the financial statements and notes to the financial statements of the Superannuation Fund in respect of the year ended 30 June 2019 thereon be adopted.
TRUSTEE'S DECLARATION:	It was resolved that the trustee's declaration of the Superannuation Fund be signed.
ANNUAL RETURN:	Being satisfied that the Fund had complied with the requirements of the Superannuation Industry (Supervision) Act 1993 (SISA) and Regulations during the year ended 30 June 2019, it was resolved that the annual return be approved, signed and lodged with the Australian Taxation Office.
INVESTMENT STRATEGY:	The allocation of the Fund's assets and the Fund's investment performance over the financial year were reviewed and found to be within the acceptable ranges outlined in the investment strategy. After considering the risk, rate of return, diversification and liquidity of the investments and the ability of the Fund to discharge its existing liabilities, it was resolved that the investment strategy continues to reflect the purposes and circumstances of the Fund and its members. Accordingly, no changes in the investment strategy were required.
INSURANCE COVER:	The trustee(s) reviewed the current life and total and permanent disability insurance coverage on offer to the members and resolved that the current insurance arrangements were appropriate for the Fund.
ALLOCATION OF INCOME:	It was resolved that the income of the Fund would be allocated to the members based on their average daily balance (an alternative allocation basis may be percentage of opening balance).
INVESTMENT ACQUISITIONS:	It was resolved to ratify the investment acquisitions throughout the financial year ended 30 June 2019.
INVESTMENT DISPOSALS:	It was resolved to ratify the investment disposals throughout the financial year ended 30 June 2019.
AUDITORS:	It was resolved that
	Tony Boys
	of
	PO Box 3376, Rundle Mall, South Australia 5000
	act as auditors of the Fund for the next financial year.
TAX AGENTS:	It was resolved that
	Acorns To Oak Trees Pty Ltd
	act as tax agents of the Fund for the next financial year.
TRUSTEE STATUS:	Each of the trustee(s) confirmed that they are qualified to act as trustee(s) of the Fund and that they are not disqualified persons as defined by s 120 of the SISA.

Memorandum of Resolutions of the Director(s) of BADG Superannuation Pty Ltd ACN: 603226259

ATF BADG Superannuation Fund

CONTRIBUTIONS RECEIVED:	It was resolved that the contributions during the year be allocated to members on the basis of the schedule provided by the principal Fund employer.
CLOSURE:	Signed as a true record –
	Donato Carbone
	/ /
	Andrea Carbone / /

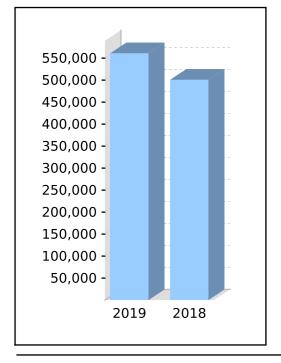
BADG Superannuation Fund Members Summary Report As at 30 June 2019

		Increas	es		Decreases						
Opening Balance	Contributions	Transfers In	Net Earnings	Insurance Proceeds	Pensions Paid	Contributions Tax	Taxes Paid	Benefits Paid/ Transfers Out	Insurance Premiums	Member Expenses	Closing Balance
Donato Carbone	e (Age: 51)										
CARDON00001A	- Accumulation										
500,934.08	29,824.29		52,025.92			3,716.28	6,764.61		11,160.28		561,143.12
500,934.08	29,824.29		52,025.92			3,716.28	6,764.61		11,160.28		561,143.12
Andrea Carbone	e (Age: 49)										
CARAND00001A	- Accumulation										
595,317.58	29,818.82		62,417.36			3,715.48	9,871.18		1,686.92		672,280.18
595,317.58	29,818.82		62,417.36			3,715.48	9,871.18		1,686.92		672,280.18
1,096,251.66	59,643.11		114,443.28			7,431.76	16,635.79		12.847.20		1,233,423.30

Donato Carbone 94 Minimine Street Stafford, Queensland, 4053, Australia

Your Details		Nominated Beneficiaries	N/A
Date of Birth :	06/06/1968	Vested Benefits	561,143.12
Age:	51	Total Death Benefit	3,582,347.12
Tax File Number:	Provided	Disability Benefit	1,995,000.00
Date Joined Fund:	20/07/2007		
Service Period Start Date:	23/03/1988		
Date Left Fund:			
Member Code:	CARDON00001A		
Account Start Date	20/07/2007		
Account Phase:	Accumulation Phase		
Account Description:	Accumulation		

Your Balance		Your Detailed Account Summary		
Total Benefits	561,143.12		This Year	Last Year
Preservation Components		Opening balance at 01/07/2018	500,934.08	500,934.08
Preserved	561,143.12	Increases to Member account during the period		
Unrestricted Non Preserved		Employer Contributions	11,684.92	
Restricted Non Preserved		Personal Contributions (Concessional)	13,090.37	
Tax Components		Personal Contributions (Non Concessional)	5,049.00	
Tax Free	109,676.91	Government Co-Contributions		
Taxable	451,466.21	Other Contributions		
Ιαλαμιε	401,400.21	Proceeds of Insurance Policies		
		Transfers In		
		Next Example as	50 005 00	1 1



Opening balance at 01/07/2018	This Year 500,934.08	Last Year 500,934.08				
Increases to Member account during the period						
Employer Contributions	11,684.92					
Personal Contributions (Concessional)	13,090.37					
Personal Contributions (Non Concessional)	5,049.00					
Government Co-Contributions						
Other Contributions						
Proceeds of Insurance Policies						
Transfers In						
Net Earnings	52,025.92					
Internal Transfer In						
Decreases to Member account during the period						
Pensions Paid						
Contributions Tax	3,716.28					
Income Tax	6,764.61					
No TFN Excess Contributions Tax						
Excess Contributions Tax						
Refund Excess Contributions						
Division 293 Tax						
Insurance Policy Premiums Paid	11,160.28					
Management Fees						
Member Expenses						
Benefits Paid/Transfers Out						
Superannuation Surcharge Tax						
Internal Transfer Out						
Closing balance at 30/06/2019	561,143.12	500,934.08				

Trustee's Disclaimer

This statement has been prepared by the Trustee for the member whose name appears at the top of this statement. Every effort has been made by the Trustee to ensure the accuracy and completeness of this Statement. The Trustee does not accept any liability for any error, omission or misprint. All amounts shown in relation to benefits do not take into account any amounts which may be withheld to satisfy the requirements imposed by the Income Tax Assessment Act 1936.

Signed by all the trustees of the fund

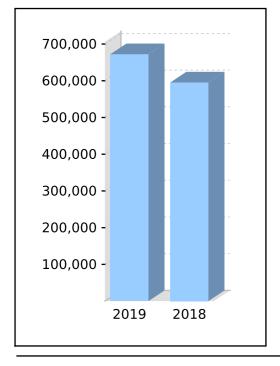
Donato Carbone Director

Andrea Carbone Director

Andrea Carbone 94 Minimine Street Stafford, Queensland, 4053, Australia

Your Details		Nominated Beneficiaries	Donato Carbone
Date of Birth :	23/03/1970	Vested Benefits	672,280.18
Age:	49	Total Death Benefit	1,163,927.18
Tax File Number:	Provided	Disability Benefit	491,647.00
Date Joined Fund:	20/07/2007		
Service Period Start Date:	15/02/1990		
Date Left Fund:			
Member Code:	CARAND00001A		
Account Start Date	20/07/2007		
Account Phase:	Accumulation Phase		
Account Description:	Accumulation		

Your Balance		Your Detailed Account Summary		
Total Benefits	672,280.18		This Year	Last Year
Preservation Components		Opening balance at 01/07/2018	595,317.58	595,317.58
Preserved	672,280.18	Increases to Member account during the period		
Unrestricted Non Preserved		Employer Contributions	8,473.12	
Restricted Non Preserved		Personal Contributions (Concessional)	16,296.70	
<u>Tax Components</u> Tax Free Taxable	110,650.91 561,629.27	Personal Contributions (Non Concessional) Government Co-Contributions Other Contributions Proceeds of Insurance Policies Transfers In	5,049.00	



Opening balance at 01/07/2018	This Year 595,317.58	Last Year 595,317.58				
Increases to Member account during the period						
Employer Contributions	8,473.12					
Personal Contributions (Concessional)	16,296.70					
Personal Contributions (Non Concessional)	5,049.00					
Government Co-Contributions						
Other Contributions						
Proceeds of Insurance Policies						
Transfers In						
Net Earnings	62,417.36					
Internal Transfer In						
Decreases to Member account during the period						
Pensions Paid						
Contributions Tax	3,715.48					
Income Tax	9,871.18					
No TFN Excess Contributions Tax	No TFN Excess Contributions Tax					
Excess Contributions Tax						
Refund Excess Contributions						
Division 293 Tax						
Insurance Policy Premiums Paid	1,686.92					
Management Fees	Management Fees					
Member Expenses						
Benefits Paid/Transfers Out						
Superannuation Surcharge Tax						
Internal Transfer Out						
Closing balance at 30/06/2019	672,280.18	595,317.58				

Trustee's Disclaimer

This statement has been prepared by the Trustee for the member whose name appears at the top of this statement. Every effort has been made by the Trustee to ensure the accuracy and completeness of this Statement. The Trustee does not accept any liability for any error, omission or misprint. All amounts shown in relation to benefits do not take into account any amounts which may be withheld to satisfy the requirements imposed by the Income Tax Assessment Act 1936.

Signed by all the trustees of the fund

Donato Carbone Director

Andrea Carbone Director