# O'SULLIVAN FAMILY SUPERANNUATION FUND Reports Index

Statement of Financial Position	1
Operating Statement	2
Notes to the Financial Statements	3
Trustees Declaration	10
Compilation Report	11
Members Statement	12
Trustee Minute / Resolution	18
Statement of Taxable Income	20
Investment Summary	21
Investment Income	23
Realised Capital Gains	25
SMSF Annual Return	
Capital Gains Schedule	
Losses Schedule	
General Ledger - Audit View	28
Trial Balance	80

## **O'SULLIVAN FAMILY SUPERANNUATION FUND Statement of Financial Position**

	Note	2021	2020
		\$	\$
Assets			
Investments			
Managed Investments (Australian)	2	1,234,173.51	940,850.56
Shares in Listed Companies (Australian)	3	15,327.98	11,909.56
Units in Unlisted Unit Trusts (Australian)	4	5,978.72	1,608.43
Total Investments		1,255,480.21	954,368.55
Other Assets			
Distributions Receivable		42,545.38	37,586.92
Macquarie #5605		83,271.44	54,946.25
GST Refundable		249.26	0.00
Income Tax Refundable		3,529.60	4,102.50
Total Other Assets	-	129,595.68	96,635.67
Total Assets		1,385,075.89	1,051,004.22
Net assets available to pay benefits	-	1,385,075.89	1,051,004.22
Represented by:			
Liability for accrued benefits allocated to members' accounts	6, 7		
O'Sullivan, Terence - Pension (ABP (01/07/2007))		222,567.89	230,456.69
O'Sullivan, Terence - Pension (ABP (09/01/2015))		0.00	160,403.56
O'Sullivan, Terence - Pension (Account Based Pension 3)		485,414.27	0.00
O'Sullivan, Judith - Pension (ABP (30/06/2009))		677,093.73	655,002.20
Howes, Christina Jean - Accumulation		0.00	5,141.77
Total Liability for accrued benefits allocated to members' accounts	•	1,385,075.89	1,051,004.22
	•		

## O'SULLIVAN FAMILY SUPERANNUATION FUND Operating Statement

For the year ended 30 June 2021

	Note	2021	2020
		\$	\$
Income			
Investment Income			
Trust Distributions	9	58,449.51	53,657.70
Dividends Received	8	580.48	792.49
Interest Received		97.77	257.25
Investment Gains			
Changes in Market Values	10	111,453.77	(14,455.33)
Contribution Income			
Other Contributions		300,000.00	0.00
Total Income		470,581.53	40,252.11
Expenses			
Accountancy Fees		6,655.00	3,751.00
Administration Costs		3,607.00	825.00
ATO Supervisory Levy		259.00	259.00
Auditor's Remuneration		495.00	297.00
Bank Charges		0.00	20.00
Investment Expenses		13,494.05	19,362.08
		24,510.05	24,514.08
Member Payments			
Pensions Paid		110,000.00	110,568.29
Benefits Paid/Transfers Out		5,529.41	0.00
Total Expenses		140,039.46	135,082.37
Benefits accrued as a result of operations before income tax		330,542.07	(94,830.26)
Income Tax Expense		(3,529.60)	(4,102.50)
Benefits accrued as a result of operations		334,071.67	(90,727.76)

For the year ended 30 June 2021

### Note 1: Summary of Significant Accounting Policies

The trustees have prepared the financial statements on the basis that the Superannuation Fund is a non-reporting entity because there are no users dependent on general purpose financial statements. The financial statements are therefore special purpose financial statements that have been prepared in order to meet the requirements of the Superannuation Industry (Supervision) Act 1993 and associated Regulations, the trust deed of the Fund and the needs of members.

The financial statements have been prepared on a cash basis and are based on historical costs, except for investments which have been measured at market value.

The following significant accounting policies, which are consistent with the policies applied in the previous period unless otherwise stated, have been adopted in the preparation of the financial statements.

The financial statements were authorised for issue by the Trustee(s).

### a. Measurement of Investments

The Fund initially recognises:

- (i) an investment when it controls the future economic benefits expected to flow from the asset. For financial assets, the trade date is considered to be the date on which control of the future economic benefits attributable to the asset passes to the Fund; and
- (ii) a financial liability on the date it becomes a party to the contractual provisions of the instrument.

Investments of the Fund have been measured at market value, which refers to the amount that a willing buyer could reasonably be expected to pay to acquire an asset from a willing seller if the following assumptions were made:

- that the buyer and the seller deal with each other at arm's length in relation to the sale;
- that the sale occurred after proper marketing of the asset; and
- that the buyer and the seller acted knowledgeably and prudentially in relation to the sale.

Market value has been determined as follows:

- (i) shares and other securities listed on the Australian Securities Exchange by reference to the relevant market quotations at the end of the reporting period;
- (ii) units in managed funds by reference to the unit redemption price at the end of the reporting period;
- (iii) fixed-interest securities by reference to the redemption price at the end of the reporting period;
- (iv) unlisted investments are stated at trustees' assessment based on estimated market value at balance date or where necessary, an external valuer's opinion; and
- (v) investment properties at the trustees' assessment of the market value or where necessary a qualified independent valuer's opinion at the end of reporting period.

Financial liabilities, such as trade creditors and other payables, are measured at the gross value of the outstanding balance at the end of the reporting period. The trustees have determined that the gross values of the Fund's financial liabilities is equivalent to their market values. Any remeasurement changes in the gross values of non-current financial liabilities (including liabilities for members' accrued benefits) are recognised in the operating statement in the periods in which they occur.

### b. Cash and Cash Equivalents

Cash and cash equivalents include cash on hand and at call, deposits with banks and short-term, highly liquid investments that are readily convertible to cash and subject to an insignificant risk of change in value.

### c. Revenue

Revenue is recognised to the extent that it is probable that the economic benefits will flow to the Fund and the revenue can be reliably measured. Revenue is recognised at the fair value of the consideration received or receivable.

For the year ended 30 June 2021

### Interest revenue

Interest revenue is recognised in respect of fixed-interest securities, and cash and cash equivalent balances. Interest revenue is recognised upon receipt.

### **Dividend revenue**

Dividend revenue is recognised when the dividend has been paid or, in the case of dividend reinvestment schemes, when the dividend is credited to the benefit of the fund.

#### **Rental revenue**

Rental revenue arising from operating leases on investment properties is recognised upon receipt.

#### **Distribution revenue**

Distributions from unit trusts and managed funds are recognised as at the date the unit value is quoted ex-distribution and if not received at the end of the reporting period, are reflected in the statement of financial position as a receivable at market value.

### Remeasurement changes in market values

Remeasurement changes in the market values of assets are recognised as income and determined as the difference between the market value at year-end or consideration received (if sold during the year) and the market value as at the prior year-end or cost (if acquired during the period).

#### Contributions

Contributions and transfers in are recognised when the control and the benefits from the revenue have been attained and are recorded by the Fund, gross of any taxes, in the period to which they relate.

### d. Liability for Accrued Benefits

The liability for accrued benefits represents the Fund's present obligation to pay benefits to members and beneficiaries, and has been calculated as the difference between the carrying amount of the assets and the carrying amount of the other payables and income tax liabilities as at the end of the reporting period.

### e. Goods and Services Tax (GST)

Revenues, expenses and assets are recognised net of the amount of GST, except where the amount of GST incurred is not recoverable from the Australian Taxation Office (ATO).

The net amount of GST recoverable from, or payable to, the ATO is included with other receivables or other payables in the statement of financial position.

#### f. Critical Accounting Estimates and Judgements

The preparation of financial statements requires the trustees to make judgements, estimates and assumptions that affect the application of accounting policies and the reported amounts of assets and liabilities, income and expenses. Actual results may differ from these estimates.

Estimates and underlying assumptions are reviewed on an ongoing basis. Revisions to accounting estimates are recognised in the period in which the estimate is revised and in any future period affected.

Note 2: Managed Investments (Australian)	2021 \$	2020 \$
APN AREIT Fund	66,974.62	38,319.13
Hyperion Small Growth Companies Fd	72,434.82	63,829.96

For the year ended 30 June 2021

Bentham Global Income Fund	50,181.45	48,106.88
PIMCO Aust Bond Fd -Ws Class	54,341.79	25,178.93
PIMCO Global Bond Fd - Ws Class	95,137.61	41,108.54
SGHICE	0.00	30,103.79
Fidelity Aust Equities Fd	103,374.15	65,544.76
Franklin Global Growth Fund-Cl W	73,987.38	60,797.07
Greencape High Conviction Fund	121,115.64	67,800.68
Ardea Real Outcome Fund	29,848.66	0.00
Janus Henderson Aust Fixed Interest	26,263.96	26,099.84
Lazard Global Listed Infrastructure	65,945.31	54,323.80
IFP Global Franchise Fund	105,878.57	57,826.82
Walter Scott Glob Equity Fund	0.00	56,313.97
Arrowstreet Glob Equity Fund	44,782.37	42,787.00
Magellan Global Fd	111,337.88	58,789.28
Platinum International Fund	0.00	44,891.25
Pendal Small Comps Fund	38,320.49	33,855.47
Resolution Cap Glbl Prop Sec Fund	74,354.36	61,876.54
Plato Aust Shares Income Fund CI A	99,894.45	63,296.85
	1,234,173.51	940,850.56
Note 3: Shares in Listed Companies (Australian)	2021 \$	2020 \$
BHP Group Limited	8,839.74	6,519.24
Suncorp Group Limited - Ordinary Fully Paid	6,488.24	5,390.32
	15,327.98	11,909.56
Note 4: Units in Unlisted Unit Trusts (Australian)	2021 \$	2020 \$
APN AREIT Fund	(1,338.21)	0.00
SGH ICE	2,399.57	0.00
Franklin Global Growth Fund - Class W	650.38	0.00
Greencape High Conviction Fund	2,608.15	0.00
Janus Henderson Aust Fixed Interest Fund	(193.52)	0.00
Lazard Global Listed Infrastructure Fund	(4,011.54)	0.00

For the year ended 30 June 2021

Pendal Small Comps Fund	2,230.05	0.00
Resolution Cap Glbl Prop Sec Fund - Class A	2,242.48	0.00
Plato Australian Shares Income Fund	2,372.44	0.00
Arrowstreet Glob Equity Fund	(1,866.70)	0.00
Lm - Mortgage Income Fund	1,148.88	1,608.43
Pimco Australian Bond Fund	(263.26)	0.00
	5,978.72	1,608.43

### Note 5: Banks and Term Deposits

Banks	2021 \$	2020 \$
Macquarie #5605	83,271.44	54,946.25
	83,271.44	54,946.25

### Note 6: Liability for Accrued Benefits

	2021 \$	2020 \$
Liability for accrued benefits at beginning of year	1,051,004.22	1,141,731.98
Benefits accrued as a result of operations	334,071.67	(90,727.76)
Current year member movements	0.00	0.00
Liability for accrued benefits at end of year	1,385,075.89	1,051,004.22

### Note 7: Vested Benefits

Vested benefits are benefits that are not conditional upon continued membership of the fund (or any factor other than resignation from the plan) and include benefits which members were entitled to receive had they terminated their fund membership as at the end of the reporting period.

Vested Benefits	<b>2021</b> <b>\$</b> 1,385,075.89	<b>2020</b> \$ 1,051,004.22
Note 8: Dividends	2021 \$	2020 \$
BHP Group Limited	376.00	387.85
Suncorp Group Limited - Ordinary Fully Paid	204.48	404.64

For the year ended 30 June 2021

	580.48	792.49
Note 9: Trust Distributions	2021 \$	2020 \$
Resolution Cap Glbl Prop Sec Fund	1,260.06	1,278.68
Fidelity Aust Equities Fd	4,293.59	4,450.10
Bentham Global Income Fund	2,999.49	1,987.60
Plato Aust Shares Income Fund Cl A	3,310.50	3,669.45
PIMCO Global Bond Fd - Ws Class	1,558.93	1,407.05
Greencape High Conviction Fund	10,121.91	772.14
Hyperion Small Growth Companies Fd	5,854.97	7,486.51
IFP Global Franchise Fund	6,066.74	6,155.17
Janus Henderson Aust Fixed Interest	1,098.73	1,283.53
Magellan Global Fd	3,206.25	2,352.82
Lazard Global Listed Infrastructure	1,960.27	5,113.31
PIMCO Aust Bond Fd -Ws Class	530.86	722.01
Arrowstreet Glob Equity Fund	8,316.48	4,170.48
APN AREIT Fund	2,693.64	3,025.96
Pendal Small Comps Fund	5,177.09	647.22
Platinum International Fund	0.00	2,053.03
Lm - Mortgage Income Fund	0.00	1,866.93
Franklin Global Growth Fund-Cl W	0.00	3,663.77
SGH ICE	0.00	272.90
Walter Scott Glob Equity Fund	0.00	749.47
Multiplex Dev & Opportunity Fund	0.00	76.79
Antares High Growth Shares Fund	0.00	452.78
	58,449.51	53,657.70

### Note 10: Changes in Market Values

### **Unrealised Movements in Market Value**

	2021 \$	2020 \$
Managed Investments (Australian) APN AREIT Fund	8,655.49	(14,459.49)
Antares High Growth Shares Fund	0.00	3,740.30
Ardea Real Outcome Fund	(151.34)	0.00

For the year ended 30 June 2021

Arrowstreet Glob Equity Fund	1,995.37	827.25
Bentham Global Income Fund	2,074.57	(2,036.33)
Fidelity Aust Equities Fd	12,829.39	(5,798.70)
Franklin Global Growth Fund-Cl W	13,190.31	11,097.68
Greencape High Conviction Fund	13,314.96	(569.74)
Hyperion Small Growth Companies Fd	8,604.86	8,264.62
IFP Global Franchise Fund	3,051.75	3,810.34
Janus Henderson Aust Fixed Interest	164.12	411.52
Lazard Global Listed Infrastructure	1,621.51	(3,990.80)
Magellan Global Fd	2,548.60	2,934.38
Multiplex Dev & Opportunity Fund	0.00	8,148.60
PIMCO Aust Bond Fd -Ws Class	(837.14)	506.83
PIMCO Global Bond Fd - Ws Class	(970.93)	1,120.63
Pendal Small Comps Fund	4,465.02	(1,736.85)
Platinum Asia Fund	0.00	(542.60)
Platinum International Fund	(33.65)	(2,444.30)
Plato Aust Shares Income Fund CI A	11,597.60	(8,944.60)
Resolution Cap Glbl Prop Sec Fund	12,477.82	(7,684.51)
SGH ICE	(103.79)	(432.20)
Walter Scott Glob Equity Fund	(21,756.48)	(5,333.86)
	72,738.04	(13,111.83)
Shares in Listed Companies (Australian)		
BHP Group Limited	2,320.50	(971.88)
Suncorp Group Limited - Ordinary Fully Paid	1,097.92	(2,248.40)
	3,418.42	(3,220.28)
Units in Unlisted Unit Trusts (Australian) APN AREIT Fund	(1,338.21)	0.00
Arrowstreet Glob Equity Fund	(1,866.70)	0.00
Franklin Global Growth Fund - Class W	650.38	0.00
Greencape High Conviction Fund	2,608.15	0.00
Janus Henderson Aust Fixed Interest Fund	(193.52)	0.00
Lazard Global Listed Infrastructure Fund	(4,011.54)	0.00
Lm - Mortgage Income Fund	(459.55)	(2,290.75)

For the year ended 30 June 2021

Pendal Small Comps Fund	2,230.05	0.00
Pimco Australian Bond Fund	(263.26)	0.00
Plato Australian Shares Income Fund	2,372.44	0.00
Resolution Cap Glbl Prop Sec Fund - Class A	2,242.48	0.00
SGH ICE	2,399.57	0.00
	4,370.29	(2,290.75)
Total Unrealised Movement	80,526.75	(18,622.86)
Realised Movements in Market Value	2021 \$	2020 \$
Managed Investments (Australian) Antares High Growth Shares Fund	0.00	(3,183.87)
Arrowstreet Glob Equity Fund	0.00	264.92
Franklin Global Growth Fund-Cl W	0.00	1,039.32
Magellan Global Fd	0.00	2,747.49
Multiplex Dev & Opportunity Fund	0.00	(8,223.22)
Platinum Asia Fund	0.00	1,965.40
Platinum International Fund	(1,345.22)	0.00
SGH ICE	2,636.58	0.00
Walter Scott Glob Equity Fund	29,635.66	9,557.49
	30,927.02	4,167.52
Fotal Realised Movement	30,927.02	4,167.52
Changes in Market Values	111,453.77	(14,455.34)

### Note 11: Subsequent Event - COVID-19

The Coronavirus (Covid-19) pandemic is expected to cause material decline in the market value of the fund investments. The trustees are aware of the uncertainty surrounding the global markets during this time and the effects it will have on the value of the fund investments after the reporting date.

The trustees have determined that the Fund is not a reporting entity and that these special purpose financial statements should be prepared in accordance with the accounting policies described in Note 1 to the financial statements.

The trustees declare that:

- the financial statements and notes to the financial statements for the year ended 30 June 2021 present fairly, in all material respects, the financial position of the Superannuation Fund at 30 June 2021 and the results of its operations for the year ended on that date in accordance with the accounting policies described in Note 1 to the financial statements;
- (ii) the financial statements and notes to the financial statements have been prepared in accordance with the requirements of the trust deed; and
- (iii) the operation of the superannuation fund has been carried out in accordance with its trust deed and in compliance with the requirements of the Superannuation Industry (Supervision) Act 1993 and associated Regulations during the year ended 30 June 2021.

Specifically, the trustees declare that:

- in accordance with s120 of the Superannuation Industry (Supervision) Act 1993, no individual trustee has been or is a disqualified person;
- the Fund has satisfactory title to all assets, all assets are unencumbered and free from charge as prescribed by s50 of the Superannuation Industry (Supervision) Act 1993 and reg13.14 of the Superannuation Industry (Supervision) Regulations 1994; and
- to the knowledge of the trustees, there have been no events or transactions subsequent to the balance date which could have a material impact on the Fund. Where such events have occurred, the effect of such events has been accounted and noted in the Fund's financial statements.

Signed in accordance with a resolution of the trustees by:

Terence O'Sullivan

Trustee

Judith O'Sullivan

Trustee

26 April 2022

## O'SULLIVAN FAMILY SUPERANNUATION FUND Compilation Report

We have compiled the accompanying special purpose financial statements of the O'SULLIVAN FAMILY SUPERANNUATION FUND which comprise the statement of financial position as at 30/06/2021 the operating statement for the year then ended, a summary of significant accounting policies and other explanatory notes. The specific purpose for which the special purpose financial statements have been prepared is set out in Note 1 to the financial statements.

### The Responsibility of the Trustee(s)

The Trustee(s) of O'SULLIVAN FAMILY SUPERANNUATION FUND are solely responsible for the information contained in the special purpose financial statements, the reliability, accuracy and completeness of the information and for the determination that the financial reporting framework used is appropriate to meet their needs and for the purpose that the financial statements were prepared.

### **Our Responsibility**

On the basis of information provided by the Trustee(s), we have compiled the accompanying special purpose financial statements in accordance with the financial reporting framework as described in Note 1 to the financial statements and APES 315: Compilation of Financial Information.

We have applied our expertise in accounting and financial reporting to compile these financial statements in accordance with the financial reporting framework described in Note 1 to the financial statements. We have complied with the relevant ethical requirements of APES 110: Code of Ethics for Professional Accountants.

### Assurance Disclaimer

Since a compilation engagement is not an assurance engagement, we are not required to verify the reliability, accuracy or completeness of the information provided to us by management to compile these financial statements. Accordingly, we do not express an audit opinion or a review conclusion on these financial statements.

The special purpose financial statements were compiled exclusively for the benefit of the trustees who are responsible for the reliability, accuracy and completeness of the information used to compile them. We do not accept responsibility for the contents of the special purpose financial statements.

Michelle Gargar

of

Superannuation Professionals Pty Ltd Suite 2A, Ground Floor Suite 2A, Ground Floor, 140 Bundall Road, Bundall, Queensland 4217

Signed:

Dated: 26/04/2022

## Terence O'Sullivan 17/136 Macquarie Street ST LUCIA, Queensland, 4067, Australia

Your Details		Nominated Beneficiaries	N/A
Date of Birth :	Provided	Vested Benefits	
Age:	80		
Tax File Number:	Provided		
Date Joined Fund:	21/03/2001		
Service Period Start Date:	21/03/2001		
Date Left Fund:	31/03/2021		
Member Code:	O'STER00002A		
Account Start Date:	21/03/2001		
Account Phase:	Accumulation Phase		
Account Description:	Accumulation		

## Your Balance Total Benefits

Preservation Components Preserved Unrestricted Non Preserved Restricted Non Preserved

Tax Components Tax Free Taxable

Your Detailed Account Summary	
	This Year
Opening balance at 01/07/2020	
Increases to Member account during the period	
Employer Contributions	
Personal Contributions (Concessional)	
Personal Contributions (Non Concessional)	
Government Co-Contributions	
Other Contributions	300,000.00
Proceeds of Insurance Policies	
Transfers In	
Net Earnings	
Internal Transfer In	167,749.99
Decreases to Member account during the period	
Pensions Paid	
Contributions Tax	
Income Tax	
No TFN Excess Contributions Tax	
Excess Contributions Tax	
Refund Excess Contributions	
Division 293 Tax	
Insurance Policy Premiums Paid	
Management Fees	
Member Expenses	
Benefits Paid/Transfers Out	
Superannuation Surcharge Tax	
Internal Transfer Out	467,749.99
Closing balance at 30/06/2021	0.00

## Terence O'Sullivan 17/136 Macquarie Street ST LUCIA, Queensland, 4067, Australia

Your Details		Nominated Beneficiaries	Judith O'Sullivan
Date of Birth :	Provided	Vested Benefits	222,567.89
Age:	80		
Tax File Number:	Provided		
Date Joined Fund:	21/03/2001		
Service Period Start Date:	21/03/2001		
Date Left Fund:			
Member Code:	O'STER00001P		
Account Start Date:	01/07/2007		
Account Phase:	Retirement Phase		
Account Description:	ABP (01/07/2007)		

Your Balance		Your Detailed Account Summary	
Total Benefits	222,567.89		This Year
		Opening balance at 01/07/2020	230,456.69
Preservation Components			
Preserved		Increases to Member account during the period	
Unrestricted Non Preserved	222,567.89	Employer Contributions	
Restricted Non Preserved		Personal Contributions (Concessional)	
Tax Components		Personal Contributions (Non Concessional)	
Tax Free (40.03%)	89,093.06	Government Co-Contributions	
Taxable	133,474.83	Other Contributions	
	100,474.00	Proceeds of Insurance Policies	
		Transfers In	
		Net Earnings	28,921.20
		Internal Transfer In	
		Decreases to Member account during the period	
		Pensions Paid	36,810.00
		Contributions Tax	
		Income Tax	
		No TFN Excess Contributions Tax	
		Excess Contributions Tax	
		Refund Excess Contributions	
		Division 293 Tax	
		Insurance Policy Premiums Paid	
		Management Fees	
		Member Expenses	
		Benefits Paid/Transfers Out	
		Superannuation Surcharge Tax	
		Internal Transfer Out	
		Closing balance at 30/06/2021	222,567.89

## Terence O'Sullivan 17/136 Macquarie Street ST LUCIA, Queensland, 4067, Australia

Your Details		Nominated Beneficiaries	Judith O'Sullivan
Date of Birth :	Provided	Vested Benefits	
Age:	80		
Tax File Number:	Provided		
Date Joined Fund:	21/03/2001		
Service Period Start Date:	21/03/2001		
Date Left Fund:	31/03/2021		
Member Code:	O'STER00003P		
Account Start Date:	09/01/2015		
Account Phase:	Retirement Phase		
Account Description:	ABP (09/01/2015)		

## Your Balance Total Benefits

### Preservation Components Preserved Unrestricted Non Preserved Restricted Non Preserved

Tax Components Tax Free (100.00%) Taxable

### Your Detailed Account Summary

Opening balance at 01/07/2020	This Year 160,403.56
Increases to Member account during the period	
Employer Contributions	
Personal Contributions (Concessional)	
Personal Contributions (Non Concessional)	
Government Co-Contributions	
Other Contributions	
Proceeds of Insurance Policies	
Transfers In	
Net Earnings	12,156.43
Internal Transfer In	
Decreases to Member account during the period	
Pensions Paid	4,810.00
Contributions Tax	4,010.00
No TFN Excess Contributions Tax	
Excess Contributions Tax	
Refund Excess Contributions	
Division 293 Tax	
Insurance Policy Premiums Paid	
Management Fees	
Member Expenses	
Benefits Paid/Transfers Out	
Superannuation Surcharge Tax	
Internal Transfer Out	167,749.99
Closing balance at 30/06/2021	0.00

## Terence O'Sullivan 17/136 Macquarie Street ST LUCIA, Queensland, 4067, Australia

Your Details		Nominated Beneficiaries	Judith O'Sullivan
Date of Birth :	Provided	Vested Benefits	485,414.27
Age:	80		
Tax File Number:	Provided		
Date Joined Fund:	21/03/2001		
Service Period Start Date:	21/03/2001		
Date Left Fund:			
Member Code:	O'STER00076P		
Account Start Date:	31/03/2021		
Account Phase:	Retirement Phase		
Account Description:	Account Based Pension 3		

Your Balance		Your Detailed Account Summary	
Total Benefits	485,414.27		This Year
		Opening balance at 01/07/2020	This Year
Preservation Components			
Preserved		Increases to Member account during the period	
Unrestricted Non Preserved	485,414.27	Employer Contributions	
Restricted Non Preserved		Personal Contributions (Concessional)	
Tax Components		Personal Contributions (Non Concessional)	
Tax Free (100.00%)	485,414.27	Government Co-Contributions	
Taxable	405,414.27	Other Contributions	
Taxable		Proceeds of Insurance Policies	
		Transfers In	
		Net Earnings	25,164.28
		Internal Transfer In	467,749.99
		Decreases to Member account during the period	
		Pensions Paid	7,500.00
		Contributions Tax	
		Income Tax	
		No TFN Excess Contributions Tax	
		Excess Contributions Tax	
		Refund Excess Contributions	
		Division 293 Tax	
		Insurance Policy Premiums Paid	
		Management Fees	
		Member Expenses	
		Benefits Paid/Transfers Out	
		Superannuation Surcharge Tax	
		Internal Transfer Out	
		Closing balance at 30/06/2021	485,414.27

## Judith O'Sullivan 17/136 Macquarie Street ST LUCIA, Queensland, 4067, Australia

Your Details		Nominated Beneficiaries	Terence O'Sullivan
Date of Birth :	Provided	Vested Benefits	677,093.73
Age:	77		
Tax File Number:	Provided		
Date Joined Fund:	21/03/2001		
Service Period Start Date:	21/03/2001		
Date Left Fund:			
Member Code:	O'SJUD00001P		
Account Start Date:	30/06/2009		
Account Phase:	Retirement Phase		
Account Description:	ABP (30/06/2009)		

Your Balance		Your Detailed Account Summary	
Total Benefits	677,093.73	-	This Year
		Opening balance at 01/07/2020	655,002.20
Preservation Components			
Preserved		Increases to Member account during the period	
Unrestricted Non Preserved	677,093.73	Employer Contributions	
Restricted Non Preserved		Personal Contributions (Concessional)	
Tax Components		Personal Contributions (Non Concessional)	
Tax Free (74.54%)	504,814.29	Government Co-Contributions	
Taxable	172,279.44	Other Contributions	
	112,210.11	Proceeds of Insurance Policies	
		Transfers In	
		Net Earnings	82,971.53
		Internal Transfer In	
		Decreases to Member account during the period	
		Pensions Paid	60,880.00
		Contributions Tax	
		Income Tax	
		No TFN Excess Contributions Tax	
		Excess Contributions Tax	
		Refund Excess Contributions	
		Division 293 Tax	
		Insurance Policy Premiums Paid	
		Management Fees	
		Member Expenses	
		Benefits Paid/Transfers Out	
		Superannuation Surcharge Tax	
		Internal Transfer Out	
		Closing balance at 30/06/2021	677,093.73

## Christina Jean Howes 16 Currawang Street THE GAP, Queensland, 4061, Australia

Your Details		Nominated Beneficiaries	N/A
Date of Birth :	Provided	Vested Benefits	
Age:	40		
Tax File Number:	Provided		
Date Joined Fund:	05/04/2002		
Service Period Start Date:	05/04/2002		
Date Left Fund:	31/03/2021		
Member Code:	HOWCHR00001A		
Account Start Date:	05/04/2002		
Account Phase:	Accumulation Phase		
Account Description:	Accumulation		

## Your Balance Total Benefits

Preservation Components Preserved Unrestricted Non Preserved Restricted Non Preserved

Tax Components Tax Free Taxable

Your Detailed Account Summary	
	This Year
Opening balance at 01/07/2020	5,141.77
Increases to Member account during the period	
Increases to Member account during the period	
Employer Contributions	
Personal Contributions (Concessional)	
Personal Contributions (Non Concessional)	
Government Co-Contributions	
Other Contributions	
Proceeds of Insurance Policies	
Transfers In	
Net Earnings	387.64
Internal Transfer In	
Decreases to Member account during the period	
Pensions Paid	
Contributions Tax	
Income Tax	
No TFN Excess Contributions Tax	
Excess Contributions Tax	
Refund Excess Contributions	
Division 293 Tax	
Insurance Policy Premiums Paid	
Management Fees	
Member Expenses	
Benefits Paid/Transfers Out	5,529.41
Superannuation Surcharge Tax	
Internal Transfer Out	
	0.00
Closing balance at 30/06/2021	0.00

## Memorandum of Resolutions of

Terence O'Sullivan and Judith O'Sullivan ATF O'SULLIVAN FAMILY SUPERANNUATION FUND

FINANCIAL STATEMENTS OF SUPERANNUATION FUND:	It was resolved that the financial statements would be prepared as special purpose financial statements as, in the opinion of the trustee(s), the Superannuation Fund is a non-reporting entity and therefore is not required to comply with all Australian Accounting Standards. It was further resolved that the financial statements and notes to the financial statements of the Superannuation Fund in respect of the year ended 30 June 2021 thereon be adopted.
ANNUAL RETURN:	Being satisfied that the Fund had complied with the requirements of the Superannuation Industry (Supervision) Act 1993 (SISA) and Regulations during the year ended 30 June 2021, it was resolved that the annual return be approved, signed and lodged with the Australian Taxation Office.
INVESTMENT STRATEGY:	The allocation of the Fund's assets and the Fund's investment performance over the financial year were reviewed and found to be within the acceptable ranges outlined in the investment strategy. After considering the risk, rate of return, diversification and liquidity of the investments and the ability of the Fund to discharge its existing liabilities, it was resolved that the investment strategy continues to reflect the purposes and circumstances of the Fund and its members. Accordingly, no changes in the investment strategy were required.
INSURANCE COVER:	The trustee(s) reviewed the current life and total and permanent disability insurance coverage on offer to the members and resolved that the current insurance arrangements were appropriate for the Fund.
ALLOCATION OF INCOME:	It was resolved that the income of the Fund would be allocated to the members based on their average daily balance (an alternative allocation basis may be percentage of opening balance).
INVESTMENT ACQUISITIONS:	It was resolved to ratify the investment acquisitions throughout the financial year ended 30 June 2021.
INVESTMENT DISPOSALS:	It was resolved to ratify the investment disposals throughout the financial year ended 30 June 2021.
AUDITORS:	It was resolved that
	Tony Boys
	of
	GPO Box 3376, Rundle Mall, South Australia 5000
	act as auditors of the Fund for the next financial year.
TAX AGENTS:	It was resolved that
	Superannuation Professionals Pty Ltd
	act as tax agents of the Fund for the next financial year.
PAYMENT OF BENEFITS:	The trustee has ensured that any payment of benefits made from the Fund, meets the requirements of the Fund's deed and does not breach the superannuation laws in relation to:
	1. making payments to members; and,
	2. breaching the Fund or the member investment strategy.
	The trustee has reviewed the payment of the benefit and received advice that

## Memorandum of Resolutions of

Terence O'Sullivan and Judith O'Sullivan ATF O'SULLIVAN FAMILY SUPERANNUATION FUND

	the transfer is in accordance with the Deed and the superannuation laws. As such the trustee has resolved to allow the payment of the benefits on behalf of the member.
CLOSURE:	Signed as a true record –
	Terence O'Sullivan
	26 April 2022
	Judith O'Sullivan
	26 April 2022

## O'SULLIVAN FAMILY SUPERANNUATION FUND Statement of Taxable Income

For the year ended 30 June 2021

	2021
	\$
Benefits accrued as a result of operations	330,542.07
Less	
Increase in MV of investments	80,526.75
Exempt current pension income	23,340.00
Realised Accounting Capital Gains	30,927.02
Accounting Trust Distributions	58,449.51
Non Taxable Contributions	300,000.00
	493,243.28
Add	
SMSF non deductible expenses	14,262.00
Pension Payments	110,000.00
Franking Credits	3,529.60
Foreign Credits	825.49
Net Capital Gains	949.00
Taxable Trust Distributions	8,197.60
Distributed Foreign income	9,174.93
Benefits Paid/Transfers Out	5,529.41
	152,468.03
SMSF Annual Return Rounding	(0.82)
Taxable Income or Loss	(10,234.00)
Income Tax on Taxable Income or Loss	0.00
Less	
Franking Credits	3,529.60
CURRENT TAX OR REFUND	(3,529.60)
Supervisory Levy	259.00
AMOUNT DUE OR REFUNDABLE	(3,270.60)

## O'SULLIVAN FAMILY SUPERANNUATION FUND Investment Summary Report

Investment	Units	Market Price	Market Value	Average Cost	Accounting Cost	Unrealised Gain/(Loss)	Gain/ (Loss)%	Portfolio Weight%
Cash/Bank Accounts								
Macquarie #5605		83,271.440000	83,271.44	83,271.44	83,271.44			6.24 %
			83,271.44		83,271.44			6.24 %
Managed Investments (Australian)								
APN0008AU APN AREIT Fund	43,625.99	1.535200	66,974.62	1.60	70,000.00	(3,025.38)	(4.32) %	5.02 %
HOW0098AU Ardea Real Outcome Fund	31,529.16	0.946700	29,848.66	0.95	30,000.00	(151.34)	(0.50) %	2.24 %
MAQ0464AU Arrowstreet Glob Equity Fund	38,446.40	1.164800	44,782.37	1.05	40,264.92	4,517.45	11.22 %	3.36 %
CSA0038AU Bentham Global Income Fund	47,800.96	1.049800	50,181.45	1.06	50,578.19	(396.74)	(0.78) %	3.76 %
FID0008AU Fidelity Aust Equities Fd	2,648.48	39.031500	103,374.15	32.09	85,000.00	18,374.15	21.62 %	7.75 %
FRT0009AU Franklin Global Growth Fund-Cl	30,554.36	2.421500	73,987.38	1.51	46,039.32	27,948.06	60.70 %	5.55 %
HOW0035AU Greencape High Conviction Fund	73,248.04	1.653500	121,115.64	1.50	110,000.00	11,115.64	10.11 %	9.08 %
BNT0101AU Hyperion Small Growth Companies Fd	13,342.94	5.428700	72,434.82	3.75	50,000.00	22,434.82	44.87 %	5.43 %
MAQ0404AU IFP Global Franchise Fund	43,417.77	2.438600	105,878.57	2.19	95,000.00	10,878.57	11.45 %	7.94 %
IOF0046AU Janus Henderson Aust Fixed Interest	24,495.39	1.072200	26,263.96	1.02	25,000.00	1,263.96	5.06 %	1.97 %
LAZ0014AU Lazard Global Listed	48,986.26	1.346200	65,945.31	1.33	65,000.00	945.31	1.45 %	4.94 %
MGE0001AU Magellan Global Fd	41,426.51	2.687600	111,337.88	2.24	92,747.49	18,590.39	20.04 %	8.35 %
RFA0819AU Pendal Small Comps Fund	16,385.38	2.338700	38,320.49	2.44	40,000.00	(1,679.51)	(4.20) %	2.87 %
ETL0015AU PIMCO Aust Bond Fd -Ws Class	54,647.82	0.994400	54,341.79	1.01	55,000.00	(658.21)	(1.20) %	4.07 %
ETL0018AU PIMCO Global Bond Fd - Ws Class	95,290.08	0.998400	95,137.61	1.00	95,000.00	137.61	0.14 %	7.13 %
WHT0039AU Plato Aust Shares Income Fund CI A	76,005.82	1.314300	99,894.45	1.25	95,000.00	4,894.45	5.15 %	7.49 %
WHT0015AU Resolution Cap Glbl Prop Sec Fund	40,044.36	1.856800	74,354.36	1.62	65,000.00	9,354.36	14.39 %	5.57 %
ZZTFSSAND Tfs Sandalwood Project 2008 (PR 2008/4)	3.00	0.000000	0.00	0.00	0.00	0.00	0.00 %	0.00 %

## O'SULLIVAN FAMILY SUPERANNUATION FUND Investment Summary Report

Investmer	nt	Units	Market Price	Market Value	Average Cost	Accounting Cost	Unrealised Gain/(Loss)	Gain/ (Loss)%	Portfolio Weight%
				1,234,173.51		1,109,629.92	124,543.59	11.22 %	92.52 %
Shares in	Listed Companies (Austral	ian)							
BHP.AX	BHP Group Limited	182.00	48.570000	8,839.74	28.46	5,178.86	3,660.88	70.69 %	0.66 %
SUN.AX	Suncorp Group Limited - Ordinary Fully Paid	584.00	11.110000	6,488.24	9.22	5,383.91	1,104.33	20.51 %	0.49 %
				15,327.98		10,562.77	4,765.21	45.11 %	1.15 %
Units in U	nlisted Unit Trusts (Austral	lian)							
LMI0004AU	Lm - Mortgage Income Fund	28,721.95	0.040000	1,148.88	0.99	28,368.04	(27,219.16)	(95.95) %	0.09 %
				1,148.88		28,368.04	(27,219.16)	(95.95) %	0.09 %
				1,333,921.81		1,231,832.17	102,089.64	8.29 %	100.00 %

## O'SULLIVAN FAMILY SUPERANNUATION FUND Investment Income Report

		Total			Interest/	Franking	Foreign	A: Foreign	ssessable Income (Excl. Capital		Other Deductions	Distributed Capital	Non- Assessable
Investme	nt	Income	Franked	Unfranked	Other	Credits	Income	Credits * 1	Gains) * 2		eductions	Gains	Payments
Bank Acc	ounts												
	Macquarie #5605	97.77			97.77	0.00	0.00	0.00	97.77			0.00	0.00
		97.77			97.77	0.00	0.00	0.00	97.77			0.00	0.00
Managed	Investments (Australian)												
APN0008A	J APN AREIT Fund	2,693.64	0.00	0.00	356.75	0.00	10.12	1.79	368.66	0.00	0.00	2,420.64	(93.87)
MAQ0464A	U Arrowstreet Glob Equity Fund	8,316.48			115.45	0.00	920.64	131.28	1,167.37		0.00	7,280.39	0.00
CSA0038A	J Bentham Global Income Fund	2,999.49			355.81	0.00	2,613.78	0.01	2,969.60		0.00	0.00	29.90
FID0008AU	Fidelity Aust Equities Fd	4,293.59	1,187.48	167.08	20.72	773.33	2.28	0.14	2,151.03	0.00	0.00	2,916.02	0.01
HOW0035A	UGreencape High Conviction Fund	10,121.91	1,056.48	251.85	174.60	703.44	137.34	28.84	2,352.55		0.00	8,488.08	13.56
BNT0101A	J Hyperion Small Growth Companies Fd	5,854.97	0.00	0.00	0.00	130.57	0.00	0.00	1.44	0.00	129.13	5,854.98	129.12
MAQ0404A	U IFP Global Franchise Fund	6,066.74			5.48	0.00	1,447.80	277.52	1,730.80		0.00	4,613.46	0.00
IOF0046AU	Janus Henderson Aust Fixed Interest	1,098.73			1,009.10	0.00	75.36	1.17	1,085.63		0.00	13.92	0.35
LAZ0014AL	J Lazard Global Listed Infrastructure	1,960.27	1.00		83.20	9.38	1,118.55	166.42	1,378.55		0.00	757.52	0.00
MGE0001A	U Magellan Global Fd	3,206.25	0.00	0.00	0.00	0.00	0.00	0.00	0.00	0.00	0.00	1,576.16	1,630.09
RFA0819AU	J Pendal Small Comps Fund	5,177.09	175.53	22.94	2.23	249.10	19.67	14.06	483.53		0.00	4,868.69	88.03
ETL0015AL	J PIMCO Aust Bond Fd -Ws Class	530.86			47.94	0.00	47.87	0.00	95.81		0.00	0.00	435.05
ETL0018AU	J PIMCO Global Bond Fd - Ws Class	1,558.93	0.00	0.00	28.20	0.00	1,530.73	0.00	1,558.93	0.00	0.00	0.00	0.00
WHT0039A	U Plato Aust Shares Income Fund CI A	3,310.50	2,803.29	287.10	124.03	1,415.00	52.37	10.10	4,691.89		0.00	0.00	43.71
WHT0015A	U Resolution Cap Glbl Prop Sec Fund	1,260.06	1.31		49.16	0.00	1,198.42	194.16	1,443.05		0.00	0.00	11.17
		58,449.51	5,225.09	728.97	2,372.67	3,280.82	9,174.93	825.49	21,478.84	0.00	129.13	38,789.86	2,287.12
Shares in	Listed Companies (Australian	n)											
BHP.AX	BHP Group Limited	376.00	376.00	0.00		161.15			537.15		0.00		
SUN.AX	Suncorp Group Limited - Ordinary Fully Paid	204.48	204.48	0.00		87.63			292.11		0.00		

## O'SULLIVAN FAMILY SUPERANNUATION FUND Investment Income Report

As at 30 June 2021

Investment	Total Income	Franked	Unfranked	Interest/ Other	Franking Credits	Foreign Income	Foreign Credits * 1	Assessable Income (Excl. Capital Gains) * 2	TFN Deduction	Other ductions	Distributed Capital Gains	Non- Assessable Payments
	580.48	580.48	0.00		248.78			829.26		0.00		
	59,127.76	5,805.57	728.97	2,470.44	3,529.60	9,174.93	825.49	22,405.87	0.00	129.13	38,789.86	2,287.12

Total Assessable Income	51,055.97
Net Capital Gain	28,650.10
Assessable Income (Excl. Capital Gains)	22,405.87

\* 1 Includes foreign credits from foreign capital gains.

\* 2 Assessable Income in the SMSF Annual Return will be different as capital gains and losses from disposals of assets have not been included.

For a breakdown of Distributed Capital Gains and Non-Assessable Payments refer to Distributions Reconciliation Report.

## O'SULLIVAN FAMILY SUPERANNUATION FUND Realised Capital Gains Report

For The Period 01 July 2020 - 30 June 2021

Investment Accounting Treatment Tax Treatment Tax Treatment								ent				
Purchase Contract Date	Disposal Contract Date	Units	Cost	Proceeds	Accounting Profit/(Loss)	Adjusted Cost Base	Reduced Cost Base	Indexed Cost Base	Indexed Gains	Discounted Gains (Gross)	Other Gains	Capita Los
Managed Invo	estments (Austra	alian)										
APN0008A	U - APN AREIT F	und										
		0.00	0.00	0.00	0.00	0.00	0.00	0.00	0.00	2,346.94	73.70	0.00
		0.00	0.00	0.00	0.00	0.00	0.00	0.00	0.00	2,346.94	73.70	0.00
BNT0101A	.U3 - Hyperion Sm	nall Growth Co	mpanies Fd									
		0.00	0.00	0.00	0.00	0.00	0.00	0.00	0.00	5,854.98	0.00	0.00
		0.00	0.00	0.00	0.00	0.00	0.00	0.00	0.00	5,854.98	0.00	0.00
ETL0062A	U3 - SGH ICE											
12/07/2016	29/09/2020	15,491.07	30,000.00	32,636.58	2,636.58	29,868.48	29,868.48	0.00	0.00	2,768.10	0.00	0.00
		15,491.07	30,000.00	32,636.58	2,636.58	29,868.48	29,868.48	0.00	0.00	2,768.10	0.00	0.00
FID0008AL	J15 - Fidelity Aust	Equities Fd										
		0.00	0.00	0.00	0.00	0.00	0.00	0.00	0.00	2,916.02	0.00	0.00
		0.00	0.00	0.00	0.00	0.00	0.00	0.00	0.00	2,916.02	0.00	0.00
HOW0035/	AU13 - Greencape	e High Convict	tion Fund									
		0.00	0.00	0.00	0.00	0.00	0.00	0.00	0.00	5,435.62	3,052.46	0.00
		0.00	0.00	0.00	0.00	0.00	0.00	0.00	0.00	5,435.62	3,052.46	0.00
IOF0046AU	J12 - Janus Hend	erson Aust Fix	ed Interest									
		0.00	0.00	0.00	0.00	0.00	0.00	0.00	0.00	13.92	0.00	0.00
		0.00	0.00	0.00	0.00	0.00	0.00	0.00	0.00	13.92	0.00	0.00
LAZ0014A	U13 - Lazard Glob	oal Listed Infra	structure									
		0.00	0.00	0.00	0.00	0.00	0.00	0.00	0.00	757.52	0.00	0.00

## O'SULLIVAN FAMILY SUPERANNUATION FUND Realised Capital Gains Report

For The Period 01 July 2020 - 30 June 2021

nvestment		Acc	counting Treatme	nt					Tax Treatme	ent		
Purchase Contract Date	Disposal Contract Date	Units	Cost	Proceeds	Accounting Profit/(Loss)	Adjusted Cost Base	Reduced Cost Base	Indexed Cost Base	Indexed Gains	Discounted Gains (Gross)	Other Gains	Capita Loss
Managed Inve	estments (Austi	ralian)										
		0.00	0.00	0.00	0.00	0.00	0.00	0.00	0.00	757.52	0.00	0.0
MAQ0404A	AU3 - IFP Global	Franchise Fun	d									
		0.00	0.00	0.00	0.00	0.00	0.00	0.00	0.00	4,613.46	0.00	0.0
		0.00	0.00	0.00	0.00	0.00	0.00	0.00	0.00	4,613.46	0.00	0.0
MAQ0410A	U4 - Walter Sco	tt Glob Equity F	Fund									
12/01/2015	04/05/2021	19,392.53	34,557.49	64,193.15	29,635.66	34,557.49	34,557.49	0.00	0.00	29,635.66	0.00	0.0
		19,392.53	34,557.49	64,193.15	29,635.66	34,557.49	34,557.49	0.00	0.00	29,635.66	0.00	0.0
MAQ0464A	U2 - Arrowstree	t Glob Equity F	und									
		0.00	0.00	0.00	0.00	0.00	0.00	0.00	0.00	2,260.66	5,019.73	0.0
		0.00	0.00	0.00	0.00	0.00	0.00	0.00	0.00	2,260.66	5,019.73	0.0
MGE0001A	AU3 - Magellan G	Global Fd										
		0.00	0.00	0.00	0.00	0.00	0.00	0.00	0.00	1,576.16	0.00	0.0
		0.00	0.00	0.00	0.00	0.00	0.00	0.00	0.00	1,576.16	0.00	0.0
PLA0002A	U6 - Platinum Int	ernational Fund	d									
13/11/2019	28/09/2020	4,930.24	10,000.00	8,805.90	(1,194.10)	10,000.00	10,000.00	0.00	0.00	0.00	0.00	(1,194.10
30/06/2006	28/09/2020	2,057.57	3,977.00	3,675.03	(301.97)	3,977.00	3,977.00	0.00	0.00	0.00	0.00	(301.97
30/06/2007	28/09/2020	1,805.86	3,361.60	3,225.45	(136.15)	3,361.60	3,361.60	0.00	0.00	0.00	0.00	(136.15
30/06/2004	28/09/2020	575.00	1,068.00	1,027.01	(40.99)	1,068.00	1,068.00	0.00	0.00	0.00	0.00	(40.99
07/01/2004	28/09/2020	14,152.00	25,000.00	25,276.89	276.89	25,000.00	25,000.00	0.00	0.00	276.89	0.00	0.0
30/06/2005	28/09/2020	841.00	1,451.00	1,502.11	51.11	1,451.00	1,451.00	0.00	0.00	51.11	0.00	0.0

## O'SULLIVAN FAMILY SUPERANNUATION FUND Realised Capital Gains Report

For The Period 01 July 2020 - 30 June 2021

Investment		Acc	ounting Treatme	ent		Tax Treatment							
Purchase Contract Date	Disposal Contract Date	Units	Cost	Proceeds	Accounting Profit/(Loss)	Adjusted Cost Base	Reduced Cost Base	Indexed Cost Base	Indexed Gains	Discounted Gains (Gross)	Other Gains	Capital Loss	
Managed Inve	estments (Austra	lian)											
		24,361.67	44,857.60	43,512.39	(1,345.21)	44,857.60	44,857.60	0.00	0.00	328.00	0.00	(1,673.21)	
RFA0819A	U14 - Pendal Sma	all Comps Fun	d										
		0.00	0.00	0.00	0.00	0.00	0.00	0.00	0.00	4,644.00	224.69	0.00	
		0.00	0.00	0.00	0.00	0.00	0.00	0.00	0.00	4,644.00	224.69	0.00	
		59,245.27	109,415.09	140,342.12	30,927.03	109,283.57	109,283.57	0.00	0.00	63,151.04	8,370.58	(1,673.21)	
		59,245.27	109,415.09	140,342.12	30,927.03	109,283.57	109,283.57	0.00	0.00	63,151.04	8,370.58	(1,673.21)	

## Self-managed superannuation 2021 fund annual return

#### Who should complete this annual return?

Only self-managed superannuation funds (SMSFs) can complete this annual return. All other funds must complete the Fund income tax return 2021 (NAT 71287).

The Self-managed superannuation fund annual return instructions 2021 (NAT 71606) (the instructions) can assist you to complete this annual return.

The SMSF annual return cannot be used to notify us of a change in fund membership. You must update fund details via ABR.gov.au or complete the Change of details for superannuation entities form (NAT 3036).

#### To complete this annual return

- Print clearly, using a BLACK pen only.
- Use BLOCK LETTERS and print one character per box.



Place  $|\mathcal{X}|$  in ALL applicable boxes.

Postal address for annual returns:

Australian Taxation Office GPO Box 9845 [insert the name and postcode of your capital city]

For example;

Australian Taxation Office GPO Box 9845 SYDNEY NSW 2001

## Section A: Fund information

#### Tax file number (TFN) 1

To assist processing, write the fund's TFN at the top of pages 3, 5, 7 and 9.

The ATO is authorised by law to request your TFN. You are not obliged to quote your TFN but not quoting it could increase the chance of delay or error in processing your annual return. See the Privacy note in the Declaration.

#### Name of self-managed superannuation fund (SMSF) 2

#### Australian business number (ABN) (if applicable) 3

#### **Current postal address** 4

Sub	urb/town	State/territory	Postcode		
5	Annual return status Is this an amendment to the SMSF's 2021 return?	A No	Yes		
	Is this the first required return for a newly registered SMSF?	<b>B</b> No	Yes		

6 SMSF auditor Auditor's name Title: Mr Mrs Miss Ms Other				
Family name				
First given name	Other given	names		
SMSF Auditor Number Auditor's phone r	number			
Postal address				
Suburb/town			State/territory	Postcode
Date audit was completed A / /	Year			
Was Part A of the audit report qualified?	No	Yes		
Was Part B of the audit report qualified?	No	Yes		
If Part B of the audit report was qualified, have the reported issues been rectified?	No	Yes		

### 7 Electronic funds transfer (EFT)

We need your self-managed super fund's financial institution details to pay any super payments and tax refunds owing to you.

### A Fund's financial institution account details

This account is used for super contributions and rollovers. Do not provide a tax agent account here.Fund BSB numberFund account numberFund account name

I would like my tax refunds made to this account. Go to C.

#### B Financial institution account details for tax refunds

This account is used for tax refunds. You can provide a tax agent account here.BSB numberAccount numberAccount nameAccount number

### C Electronic service address alias

Provide the electronic service address alias (ESA) issued by your SMSF messaging provider. (For example, SMSFdataESAAlias). See instructions for more information.

						ation		-	No			Yes			Fui		enefit	Struc	luie	В	, (	ode
	the Gove		rust dee t's Sup Low Ine	er Co-	contrik	outior	n and	С	No	I		Yes										
Nas the	fund wou	und u	o duri	ng the	e inco	ome	year	?														
No N	res ) <sup>lf</sup> w	yes, pr hich th	ovide th e fund v	e date vas wo	on ound up	Da D	y /	Mo	nth	/		Year	)			ar	nd pa	ymer	nt NL	D	Yes	i
Exempt	current p	ensio	n inco	ome																		
Did the fu	nd pay retire	ement	phase	supera	annuati	ion in	come	stre	am	ben	efits	to o	ne or	mo	ore m	emb	ers ir	the i	ncon	ne ye	ear?	
-		•			•			, you	u mu	ust p	bay a	at lea	st the	m	inimu	m be	enefit	payn	nent	unde	er the la	₹W.
No )	Go to Sectio	on B:	ncome																			
/es	Exempt cur	rent p	ension i	ncome	e amou	unt	4\$															
	Which meth	nod die	l you u	se to c	alculat	e you	ur exe	mpt	curr	rent	pen	ision	incon	ne?	)							
		Seg	egated	assets	s meth	od	В															
	L	Jnseg	egated	assets	s meth	od	С	Wa	as a	n ac	tua	rial ce	ertifica	ate	obtai	nedî	, D	Yes	3			
Did the fu	nd have any	/ othe	incom	e that v	was as	sess	able?															
E Yes	Go to S	ection	B: Inco	ome.																		
No																					tions.	
	Exempt Did the fu To c Rec lo ) res ) dthe fu ) res ) Ves No	<ul> <li>Exempt current p</li> <li>Did the fund pay retire</li> <li>To claim a tax e Record exempt</li> <li>Go to Section</li> <li>Go to Section</li> <li>Exempt curry</li> <li>Which meth</li> <li>Und the fund have any</li> <li>Yes Go to S</li> <li>No Choosing</li> </ul>	<ul> <li>Exempt current pension</li> <li>Did the fund pay retirement</li> <li>To claim a tax exempt Record exempt current Record exempt current</li> <li>Go to Section B: I</li> <li>Yes</li> <li>Exempt current personal</li> <li>Which method did Segrection</li> <li>Unsegrection</li> <li>Section</li> <li>Yes</li> <li>Go to Section</li> </ul>	<ul> <li>Exempt current pension incoming the fund pay retirement phase with the fund pay retirement phase with the fund have any other income the fund</li></ul>	<ul> <li>Exempt current pension income</li> <li>bid the fund pay retirement phase supera</li> <li>To claim a tax exemption for curren Record exempt current pension income</li> <li>Go to Section B: Income.</li> <li>Go to Section B: Income.</li> <li>Which method did you use to c Segregated assets</li> <li>Unsegregated assets</li> <li>Unsegregated assets</li> <li>bid the fund have any other income that the fund have any other income.</li> <li>No</li> <li>Choosing 'No' means that y Go to Section C: Deduction</li> </ul>	<ul> <li>Exempt current pension income</li> <li>bid the fund pay retirement phase superannuat</li> <li>To claim a tax exemption for current pension income a Record exempt current pension income a</li> <li>Go to Section B: Income.</li> <li>Yes Go to Section B: Income that was as</li> <li>Yes Go to Section B: Income.</li> <li>No Choosing 'No' means that you do Go to Section C: Deductions and</li> </ul>	<ul> <li>In Yes If yes, provide the date on which the fund was wound up</li> <li>Exempt current pension income</li> <li>Did the fund pay retirement phase superannuation in</li> <li>To claim a tax exemption for current pension in Record exempt current pension income at Lab</li> <li>Io Go to Section B: Income.</li> <li>It is the fund have any other income that was assess</li> <li>Yes Go to Section B: Income.</li> <li>In the fund have any other income that was assess</li> <li>Yes Go to Section B: Income.</li> <li>No Choosing 'No' means that you do not her income ther income ther income that you do not her income that you do</li></ul>	<ul> <li>Io Yes ) If yes, provide the date on which the fund was wound up / which the fund was wound up</li> <li>Exempt current pension income</li> <li>Did the fund pay retirement phase superannuation income Record exempt current pension income at Label A.</li> <li>Io ) Go to Section B: Income.</li> <li>Ices ) Exempt current pension income amount A \$ Which method did you use to calculate your exe Segregated assets method B Unsegregated assets method C</li> <li>Did the fund have any other income that was assessable?</li> <li>Ives ) Go to Section B: Income.</li> <li>Ives ) Go to Section B: Income that was assessable?</li> </ul>	<ul> <li>Yes ) If yes, provide the date on which the fund was wound up /</li> <li>Exempt current pension income</li> <li>Did the fund pay retirement phase superannuation income stre</li> <li>To claim a tax exemption for current pension income, you Record exempt current pension income at Label A.</li> <li>Io ) Go to Section B: Income.</li> <li>Yes ) Exempt current pension income amount A \$</li> <li>Unsegregated assets method B</li> <li>Unsegregated assets method C ) Wat the fund have any other income that was assessable?</li> <li>Yes ) Go to Section B: Income.</li> </ul>	<ul> <li>Io Yes If yes, provide the date on which the fund was wound up</li> <li>Exempt current pension income</li> <li>Did the fund pay retirement phase superannuation income stream</li> <li>To claim a tax exemption for current pension income, you mure Record exempt current pension income at Label A.</li> <li>Io Go to Section B: Income.</li> <li>Ies Exempt current pension income amount A \$</li> <li>Which method did you use to calculate your exempt current Segregated assets method B</li> <li>Unsegregated assets method C Was a</li> <li>Did the fund have any other income that was assessable?</li> <li>Yes Go to Section B: Income.</li> <li>No Choosing 'No' means that you do not have any assest on the period of the state of the</li></ul>	<ul> <li>Io Yes If yes, provide the date on which the fund was wound up</li> <li>Exempt current pension income</li> <li>Did the fund pay retirement phase superannuation income stream ben</li> <li>To claim a tax exemption for current pension income, you must precord exempt current pension income at Label A.</li> <li>Io Go to Section B: Income.</li> <li>Ies Exempt current pension income amount A \$</li> <li>Which method did you use to calculate your exempt current Segregated assets method B</li> <li>Unsegregated assets method C Was an action of the fund have any other income that was assessable?</li> <li>Yes Go to Section B: Income.</li> <li>No Choosing 'No' means that you do not have any assessable</li> </ul>	<ul> <li>In Yes I fives, provide the date on which the fund was wound up</li> <li>Exempt current pension income</li> <li>Did the fund pay retirement phase superannuation income stream benefits</li> <li>To claim a tax exemption for current pension income, you must pay a Record exempt current pension income at Label A.</li> <li>Io Go to Section B: Income.</li> <li>Its Exempt current pension income amount A \$</li> <li>Which method did you use to calculate your exempt current pension Segregated assets method B</li> <li>Unsegregated assets method C Was an actuate bid the fund have any other income that was assessable?</li> <li>Yes Go to Section B: Income.</li> <li>No Choosing 'No' means that you do not have any assessable i Go to Section C: Deductions and non-deductible expenses.</li> </ul>	<ul> <li>In Yes If yes, provide the date on which the fund was wound up</li> <li>Exempt current pension income</li> <li>Did the fund pay retirement phase superannuation income stream benefits to or</li> <li>To claim a tax exemption for current pension income, you must pay at lea Record exempt current pension income at Label A.</li> <li>Io Go to Section B: Income.</li> <li>Ies Exempt current pension income amount A \$</li> <li>Which method did you use to calculate your exempt current pension in Segregated assets method B</li> <li>Unsegregated assets method C Was an actuarial central data the fund have any other income that was assessable?</li> <li>Yes Go to Section B: Income.</li> <li>No Choosing 'No' means that you do not have any assessable income Go to Section C: Deductions and non-deductible expenses. (Do reference to the section C: Deductions and non-deductible expenses. (Do reference to the section C: Deductions and non-deductible expenses. (Do reference to the section C: Deductions and non-deductible expenses.)</li> </ul>	<ul> <li>Io Yes If yes, provide the date on which the fund was wound up</li> <li>A fixempt current pension income</li> <li>bid the fund pay retirement phase superannuation income stream benefits to one or</li> <li>To claim a tax exemption for current pension income, you must pay at least the Record exempt current pension income at Label A.</li> <li>Io Go to Section B: Income.</li> <li>Yes Exempt current pension income amount A \$</li> <li>Which method did you use to calculate your exempt current pension income Segregated assets method B</li> <li>Unsegregated assets method C Was an actuarial certification of the fund have any other income that was assessable?</li> <li>Yes Go to Section B: Income.</li> <li>No Choosing 'No' means that you do not have any assessable income, income and one deductible expenses. (Do not come and the spenses.)</li> </ul>	<ul> <li>In Yes If yes, provide the date on which the fund was wound up / / / o</li> <li>Exempt current pension income</li> <li>Did the fund pay retirement phase superannuation income stream benefits to one or more and the fund pay retirement phase superannuation income, you must pay at least the method exempt current pension income at Label A.</li> <li>In O Go to Section B: Income.</li> <li>Did the method did you use to calculate your exempt current pension income? Segregated assets method B</li> <li>Unsegregated assets method C Was an actuarial certificate</li> <li>Did the fund have any other income that was assessable?</li> <li>E Yes Go to Section B: Income.</li> <li>No Choosing 'No' means that you do not have any assessable income, including the fund have and the fund because the fund have and the fund because the fund have any other income that was assessable income, including the fund have any other income that was assessable?</li> </ul>	<ul> <li>In Yes If yes, provide the date on which the fund was wound up /// obligat</li> <li>Exempt current pension income</li> <li>Did the fund pay retirement phase superannuation income stream benefits to one or more m</li> <li>To claim a tax exemption for current pension income, you must pay at least the minimu Record exempt current pension income at Label A.</li> <li>Io Go to Section B: Income.</li> <li>Which method did you use to calculate your exempt current pension income? Segregated assets method B</li> <li>Unsegregated assets method C Was an actuarial certificate obtained the fund have any other income that was assessable?</li> <li>Yes Go to Section B: Income.</li> <li>No Choosing 'No' means that you do not have any assessable income, including r Go to Section C: Deductions and non-deductible expenses. (Do not complete complete</li></ul>	<ul> <li>Is Yes If yes, provide the date on which the fund was wound up obligations</li> <li>Exempt current pension income</li> <li>Did the fund pay retirement phase superannuation income stream benefits to one or more memb</li> <li>To claim a tax exemption for current pension income, you must pay at least the minimum be Record exempt current pension income at Label A.</li> <li>Is Go to Section B: Income.</li> <li>Which method did you use to calculate your exempt current pension income? Segregated assets method B</li> <li>Unsegregated assets method C Was an actuarial certificate obtained?</li> <li>Did the fund have any other income that was assessable?</li> <li>Yes Go to Section B: Income.</li> <li>No Choosing 'No' means that you do not have any assessable income, including no-TF Go to Section C: Deductions and non-deductible expenses. (Do not complete Section C)</li> </ul>	<ul> <li>In Yes</li> <li>If yes, provide the date on which the fund was wound up</li> <li>If yes, provide the date on obligations beer</li> <li>is exempt current pension income</li> <li>is the fund pay retirement phase superannuation income stream benefits to one or more members in</li> <li>To claim a tax exemption for current pension income, you must pay at least the minimum benefit Record exempt current pension income at Label A.</li> <li>In Go to Section B: Income.</li> <li>is Exempt current pension income amount A \$</li> <li>Which method did you use to calculate your exempt current pension income? Segregated assets method B</li> <li>Unsegregated assets method C Was an actuarial certificate obtained? D</li> <li>Ind the fund have any other income that was assessable?</li> <li>is Yes Go to Section B: Income.</li> <li>No Choosing 'No' means that you do not have any assessable income, including no-TFN que Go to Section C: Deductions and non-deductible expenses. (Do not complete Section B)</li> </ul>	<ul> <li>In Yes If yes, provide the date on which the fund was wound up /// obligations been met is the fund pay retirement phase superannuation income stream benefits to one or more members in the i</li> <li>To claim a tax exemption for current pension income, you must pay at least the minimum benefit pays Record exempt current pension income at Label A.</li> <li>Go to Section B: Income.</li> <li>Exempt current pension income amount A \$</li> <li>Which method did you use to calculate your exempt current pension income? Segregated assets method B</li> <li>Unsegregated assets method C Was an actuarial certificate obtained? D Yes</li> <li>O to Section B: Income.</li> <li>Yes Go to Section B: Income that was assessable?</li> <li>Yes Go to Section B: Income.</li> <li>No Choosing 'No' means that you do not have any assessable income, including no-TFN quoted Go to Section C: Deductions and non-deductible expenses. (Do not complete Section B: Income)</li> </ul>	<ul> <li>No</li> <li>Yes</li> <li>If yes, provide the date on which the fund was wound up</li> <li>If yes, provide the date on which the fund was wound up</li> <li>If yes, provide the fund have any other income and payment and payment with the fund have any other income.</li> <li>If yes</li> <li>If yes</li> <li>If yes, provide the fund was wound up</li> <li>If yes</li> <li>If yes, provide the fund was wound up</li> <li>If yes</li> <li>If yes, provide the fund have any other income that was assessable?</li> <li>If yes</li> <li>If yes, provide the fund have any other income.</li> <li>If yes</li> <li>If yes, provide the fund have and payment income.</li> <li>If yes</li> <li>If yes</li> <li>If yes, provide the fund have any other income that was and non-deductible expenses. (Do not complete Section B: Income.</li> <li>If yes</li> &lt;</ul>	<ul> <li>No</li> <li>Yes</li> <li>If yes, provide the date on which the fund was wound up</li> <li>()</li> <li>()&lt;</li></ul>	<ul> <li>Ves If yes, provide the date on which the fund was wound up / / is obligations been met? No Yes obligations been met?</li> <li>Ves If yes, provide the date on which the fund was wound up / / is obligations been met?</li> <li>Ves obligations been met? No Yes</li> <li>Exempt current pension income</li> <li>To claim a tax exemption for current pension income stream benefits to one or more members in the income year?</li> <li>To claim a tax exemption for current pension income, you must pay at least the minimum benefit payment under the la Record exempt current pension income at Label A.</li> <li>Go to Section B: Income.</li> <li>Exempt current pension income amount A \$</li> <li>Which method did you use to calculate your exempt current pension income? Segregated assets method B</li> <li>Unsegregated assets method C Was an actuarial certificate obtained? D Yes</li> <li>Ves Go to Section B: Income.</li> <li>Yes Go to Section B: Income that was assessable?</li> <li>Yes Go to Section B: Income.</li> <li>No Choosing 'No' means that you do not have any assessable income, including no-TFN quoted contributions. Go to Section B: Income.</li> </ul>

these at Section D: Income tax calculation statement.

#### Section B: Income Do not complete this section if all superannuation interests in the SMSF were supporting superannuation income streams in the retirement phase for the entire year, there was no other income that was assessable, and you have not realised a deferred notional gain. If you are entitled to claim any tax offsets, you can record these at Section D: Income tax calculation statement. If the total capital loss or total capital gain is greater than 11 Income \$10,000 or you elected to use the transitional CGT relief in Did you have a capital gains tax G No Yes 2017 and the deferred notional gain has been realised, (CGT) event during the year? complete and attach a Capital gains tax (CGT) schedule 2021. Code Have you applied an M No Yes exemption or rollover? Net capital gain **A** \$ Gross rent and other leasing and hiring income **B**\$ **C** \$ Gross interest Forestry managed investment **X**\$ scheme income Gross foreign income Loss **D1**\$ Net foreign income D\$ E \$ Australian franking credits from a New Zealand company Number Transfers from **F**\$ foreign funds Gross payments where **H** \$ ABN not quoted Loss Calculation of assessable contributions Gross distribution Assessable employer contributions 1\$ from partnerships **R1**\$ Unfranked dividend J \$ amount plus Assessable personal contributions \*Franked dividend **R2**\$ **K** \$ amount plus \*\*No-TFN-quoted contributions \*Dividend franking L \$ credit **R3** \$ Code \*Gross trust (an amount must be included even if it is zero) **M**\$ distributions less Transfer of liability to life insurance company or PST Assessable contributions **R6**\$ **R** \$ (R1 plus R2 plus R3 less R6) Calculation of non-arm's length income Code \*Net non-arm's length private company dividends \*Other income **S** \$ U1 \$ \*Assessable income plus \*Net non-arm's length trust distributions due to changed tax Т\$ status of fund U2 \$ Net non-arm's plus \*Net other non-arm's length income (subject to 45% tax rate) (U1 plus U2 plus U3) **U**\$ **U3** \$ Loss \*This is a mandatory **GROSS INCOME W** \$ label. (Sum of labels A to U) \*If an amount is **Y**\$ Exempt current pension income entered at this label. check the instructions Loss TOTAL ASSESSABLE to ensure the correct V \$ INCOME (W less Y) tax treatment has

been applied.

**OFFICIAL: Sensitive** (when completed)

Code

## Section C: Deductions and non-deductible expenses

### 12 Deductions and non-deductible expenses

Under 'Deductions' list all expenses and allowances you are entitled to claim a deduction for. Under 'Non-deductible expenses', list all other expenses or normally allowable deductions that you cannot claim as a deduction (for example, all expenses related to exempt current pension income should be recorded in the 'Non-deductible expenses' column).

	DEDUCTIONS	NON-DEDUCTIBLE EXPENSE	S
Interest expenses within Australia	A1 \$	A2 \$	
Interest expenses overseas	B1 \$	B2 \$	
Capital works expenditure		D2 \$	
Decline in value of depreciating assets	E1 \$	E2 \$	
Insurance premiums – members	F1 \$	F2 \$	
SMSF auditor fee	H1 \$	H2 \$	
Investment expenses	l1 \$	12 \$	
Management and administration expenses	J1 \$	<b>J2</b> \$	
Forestry managed investment scheme expense	U1 \$	U2 \$	
Other amounts	L1 \$	L2 \$	

Tax losses deducted M1 \$

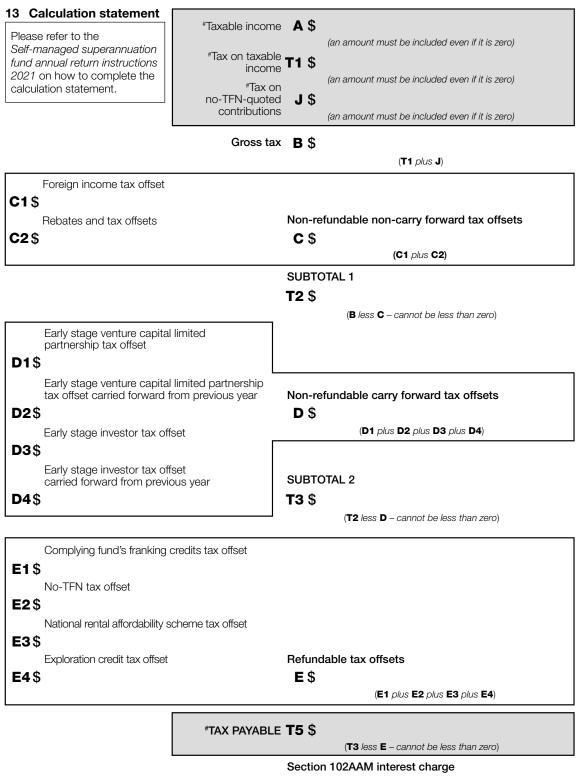
TOTAL DEDUCTIONS	TOTAL NON-DEDUCTIBLE EXPENSES
N \$	<b>Y</b> \$
(Total <b>A1</b> to <b>M1</b> )	(Total <b>A2</b> to <b>L2</b> )
*TAXABLE INCOME OR LOSS	Loss TOTAL SMSF EXPENSES
<b>O</b> \$	<b>Z</b> \$
(TOTAL ASSESSABLE INCOME less TOTAL DEDUCTIONS)	(N plus Y)

<sup>#</sup>This is a mandatory label.

## Section D: Income tax calculation statement

### #Important:

Section B label **R3**, Section C label **O** and Section D labels **A**,**T1**, **J**, **T5** and **I** are mandatory. If you leave these labels blank, you will have specified a zero amount.



**G**\$

	Credit for interest on early payments -	
	amount of interest	
H1\$		
	Credit for tax withheld – foreign resident withholding (excluding capital gains)	
H2\$		
	Credit for tax withheld – where ABN or TFN not quoted (non-individual)	
<b>H3</b> \$		
	Credit for TFN amounts withheld from payments from closely held trusts	
<b>H5</b> \$		
	Credit for interest on no-TFN tax offset	
<b>H6</b> \$		
	Credit for foreign resident capital gains withholding amounts	Eligible credits
<b>H8</b> \$		Н\$
		(H1 plus H2 plus H3 plus H5 plus H6 plus H8)
	<b>*Tax offset refunds</b> (Remainder of refundable tax offsets)	
		(unused amount from label <b>E</b> – an amount must be included even if it is zero)
		PAYG instalments raised
		К\$
		Supervisory levy
		L \$
		Supervisory levy adjustment for wound up funds
		<b>+</b>

### М\$

Supervisory levy adjustment for new funds

### N \$

AMOUNT DUE OR REFUNDABLE A positive amount at **S** is what you owe, while a negative amount is refundable to you. (T5 *plus* G

(T5 plus G less H less I less K plus L less M plus N)

\*This is a mandatory label.

## Section E: Losses

14 Losses

If total loss is greater than \$100,000, complete and attach a Losses schedule 2021. Tax losses carried forward to later income years **U** \$

Net capital losses carried forward to later income years

## Section F: Member information

### MEMBER 1

Title: Mr Mrs Miss Ms Other Family name

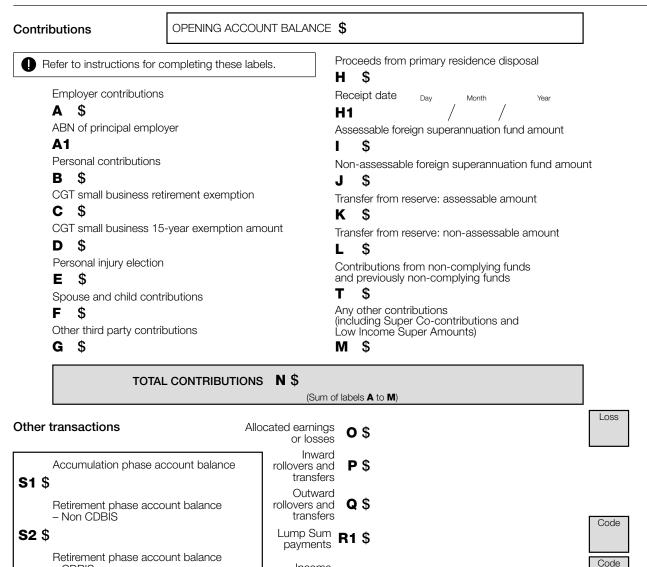
First given name

Other given names

#### Member's TFN

See the Privacy note in the Declaration.

Date of birth



(S1 plus S2 plus S3)

Accumulation phase value X1 \$

Retirement phase value X2 \$

Income stream **R2** \$

payments

Outstanding limited recourse borrowing arrangement amount

CLOSING ACCOUNT BALANCE **S**\$

OFFICIAL: Sensitive (when completed)

- CDBIS

TRIS Count

**S3**\$

#### **MEMBER 2**

Title: Mr Mrs Miss Ms Other Family name

First given name

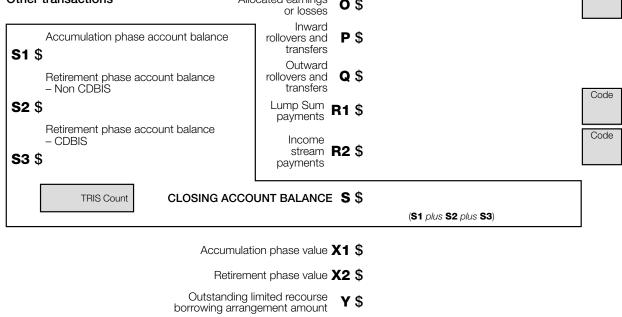
Other given names

#### Member's TFN

See the Privacy note in the Declaration.

Date of birth

ontributions OPENING ACCOUNT B	ALANCE \$	
Refer to instructions for completing these labels.	Proceeds from primary residence disposal	
	H \$	
mployer contributions	Receipt date Day Month Year	
<b>A</b> \$	H1 / /	
BN of principal employer	Assessable foreign superannuation fund amount	
<b>N1</b>	I \$	
Personal contributions	Non-assessable foreign superannuation fund amount	
<b>3</b> \$	J \$	
CGT small business retirement exemption	Transfer from reserve: assessable amount	
	К \$	
CGT small business 15-year exemption amount	Transfer from reserve: non-assessable amount	
<b>D</b> \$	L \$	
Personal injury election	Contributions from non-complying funds	
E \$	and previously non-complying funds	
Spouse and child contributions	Т\$	
\$	Any other contributions (including Super Co-contributions and	
Other third party contributions	Low Income Super Amounts)	
G \$	M \$	
TOTAL CONTRIBUTIONS N \$		
(St	um of labels <b>A</b> to <b>M</b> )	
her transactions Allocated	d earnings <b>O</b> \$	



OFFICIAL: Sensitive (when completed)

Code

Code

Section G: Supplementary m	ember information
MEMBER 5	Code
Title: Mr Mrs Miss Ms Other	Account status
Family name	
First given name	Other given names
Member's TFN     Date of Day       See the Privacy note in the Declaration.     Day	f birth If deceased, date of death Month Year
Contributions OPENING ACCOU	NT BALANCE \$
Refer to instructions for completing these labe	Proceeds from primary residence disposal <b>H</b>
Employer contributions <ul> <li>A \$</li> <li>ABN of principal employer</li> <li>A1</li> <li>Personal contributions</li> </ul>	Receipt date Day Month Year H1 / / Assessable foreign superannuation fund amount I \$ Non-assessable foreign superannuation fund amount
<ul> <li>B \$</li> <li>CGT small business retirement exemption</li> <li>C \$</li> </ul>	J \$ Transfer from reserve: assessable amount K \$
CGT small business 15-year exemption amo <b>D</b> \$ Personal injury election <b>E</b> \$	Dunt Transfer from reserve: non-assessable amount L \$ Contributions from non-complying funds and previously non-complying funds
Spouse and child contributions <b>F</b> \$ Other third party contributions	<b>T \$</b> Any other contributions (including Super Co-contributions and Low Income Super Amounts)
G \$ TOTAL CONTRIBUTIONS	•
Other transactions Allo	(Sum of labels A to M) Loss or losses O \$
Accumulation phase account balance S1 \$	Inward rollovers and <b>P</b> \$ transfers

### S1 \$ Retirement phase account balance - Non CDBIS S2 \$ Retirement phase account balance - CDBIS S3 \$ TRIS Count CLOSING ACCOUNT BALANCE \$ (S1 plus S2 plus S3)

Accumulation phase value  $\pmb{X1}$   $\pmb{\$}$ 

Retirement phase value X2 \$

Outstanding limited recourse borrowing arrangement amount

Sectio 15 <b>Assi</b>	n H: <b>Assets and liabilitie</b>	es			
	tralian managed investments	Listed trusts	A	;	
		Unlisted trusts	B	5	
		Insurance policy	C	5	
	Othe	r managed investments	D	;	
5b Aust	tralian direct investments	Cash and term deposits	E	6	
	nited recourse borrowing arrangements stralian residential real property	Debt securities	F	5	
	I \$	Loans	G	5	
	stralian non-residential real property	Listed shares	H	5	
	<b>2 \$</b> erseas real property	Unlisted shares	I	5	
	3\$	Limited recourse		<b>.</b>	
		orrowing arrangements	J	)	
	1\$	Non-residential real property	K	;	
	erseas shares	Residential	L	1	
Oth	5\$	real property			
	5 \$	Collectables and personal use assets	M	5	
	pperty count	Other assets	0	5	
J7					
5c Othe	er investments	Crypto-Currency	N	3	
5d Over	rseas direct investments	Overseas shares	P	;	
	Overseas non-	residential real property	Q	6	
	Overseas	residential real property	R	5	
	Oversea	s managed investments	S	5	
		Other overseas assets	Т	;	
	TOTAL AUSTRALIAN AND	OVERSEAS ASSETS	U		

### 15e In-house assets

Did the fund have a loan to, lease to or investment in, related parties (known as in-house assets) at the end of the income year?

Yes 🕨 \$

15f	Limited recourse borrowing arrangements If the fund had an LRBA were the LRBA borrowings from a licensed financial institution?	A No Yes			
	Did the members or related parties of the fund use personal guarantees or other security for the LRBA?	<b>B</b> No Yes			
16	LIABILITIES	_			
	Borrowings for limited recourse borrowing arrangements				
	V1 \$				
	Permissible temporary borrowings				
	V2 \$				
	Other borrowings				-
	V3 \$	Borrowings	V	\$	
	Total member closi (total of all <b>CLOSING ACCOUNT BALANCE</b> s fro	ing account balances om Sections F and G)		\$	
		Reserve accounts	Х	\$	
		Other liabilities	Y	\$	
		TOTAL LIABILITIE	s Z	\$	

# Section I: Taxation of financial arrangements

17 Taxation of financial arrangements (TOFA)

Total TOFA gains H \$

Total TOFA losses

### Section J: Other information

#### Family trust election status

A	If the trust or fund has made, or is making, a family trust election, write the four-digit <b>income year specified</b> of the election (for example, for the 2020–21 income year, write <b>2021</b> ).
В	If revoking or varying a family trust election, print <b>R</b> for revoke or print <b>V</b> for variation, and complete and attach the <i>Family trust election, revocation or variation 2021.</i>
	Interposed entity election status
С	If the trust or fund has an existing election, write the earliest income year specified. If the trust or fund is making one or more elections this year, write the earliest income year being specified and complete an <i>Interposed entity election or revocation 2021</i> for each election.
D	If revoking an interposed entity election, print <b>R</b> , and complete and attach the <i>Interposed entity election or revocation 2021</i> .

### Section K: Declarations

Penalties may be imposed for false or misleading information in addition to penalties relating to any tax shortfalls.

#### Important

Before making this declaration check to ensure that all income has been disclosed and the annual return, all attached schedules and any additional documents are true and correct in every detail. If you leave labels blank, you will have specified a zero amount or the label was not applicable to you. If you are in doubt about any aspect of the annual return, place all the facts before the ATO.

#### Privacy

The ATO is authorised by the *Taxation Administration Act 1953* to request the provision of tax file numbers (TFNs). We will use the TFN to identify the entity in our records. It is not an offence not to provide the TFN. However if you do not provide the TFN, the processing of this form may be delayed.

Taxation law authorises the ATO to collect information and disclose it to other government agencies. For information about your privacy go to **ato.gov.au/privacy** 

#### TRUSTEE'S OR DIRECTOR'S DECLARATION:

I declare that, the current trustees and directors have authorised this annual return and it is documented as such in the SMSF's records. I have received a copy of the audit report and are aware of any matters raised therein. The information on this annual return, including any attached schedules and additional documentation is true and correct.

Authorised trustee's, director's or public officer's signature

	Day		Month		Year
Date		/		/	

#### Preferred trustee or director contact details:

Title:	Mr	Mrs	Miss	Ms	Other
Family I	name				

First given name

Other given names

Phone number Email address

Non-individual trustee name (if applicable)

ABN of non-individual trustee

Time taken to prepare and complete this annual return

Hrs

Day

Month

Year

The Commissioner of Taxation, as Registrar of the Australian Business Register, may use the ABN and business details which you provide on this annual return to maintain the integrity of the register. For further information, refer to the instructions.

#### TAX AGENT'S DECLARATION:

I declare that the *Self-managed superannuation fund annual return 2021* has been prepared in accordance with information provided by the trustees, that the trustees have given me a declaration stating that the information provided to me is true and correct, and that the trustees have authorised me to lodge this annual return.

Tax agent's signature

		Date	/	/
Tax agent's contact details				
Title: Mr Mrs Miss Ms Other Family name				
First given name	Other given names			
Tax agent's practice				
Tax agent's phone number	Reference number	Tax	agent numbe	r

### Capital gains tax (CGT) schedule



Print clearly, using a black or dark blue pen only.



- Do not use correction fluid or covering stickers.
- Sign next to any corrections with your full signature (not initials).
- Use in conjunction with company, trust, fund income tax return or the self-managed superannuation fund annual return.
- Refer to the Guide to capital gains tax 202F available on our website at ato.gov.au for instructions on how to complete this schedule.

#### Tax file number (TFN)

We are authorised by law to request your TFN. You do not have to quote your TFN. However, if you don't it could increase the chance of delay or error in processing your form.

#### Australian business number (ABN)

#### Taxpayer's name

#### 1 Current year capital gains and capital losses

Shares in companies listed on an Australian securities exchange	A \$	Capital gain	К\$	Capital loss
Other shares	В\$		L \$	
Units in unit trusts listed on an Australian securities exchange	C \$		M\$	
Other units	D \$		N \$	
Real estate situated in Australia	Е\$		<b>O</b> \$	
Other real estate	F \$		P \$	
Amount of capital gains from a trust (including a managed fund)	G \$			
Collectables	Н\$		Q \$	
Other CGT assets and any other CGT events			R \$	
Amount of capital gain previously deferred under transitional CGT relief for superannuation funds	S \$			: labels <b>K</b> to <b>R</b> and write bel <b>A – Total current year</b>
Total current year capital gains	J \$			

# 202%

2	Capital losses	
	Total current year capital losses	A \$
	Total current year capital losses applied	В\$
	Total prior year net capital losses applied	C \$
	Total capital losses transferred in applied (only for transfers involving a foreign bank branch or permanent establishment of a foreign financial entity)	D \$
	Total capital losses applied	E \$
		Add amounts at <b>B</b> , <b>C</b> and <b>D</b> .
3	Unapplied net capital losses carried forward	
	Net capital losses from collectables carried forward to later income years	A \$
	Other net capital losses carried forward to later income years	в\$
		Add amounts at <b>A</b> and <b>B</b> and transfer the total to label <b>V</b> – <b>Net capital losses carried forward</b> <b>to later income years</b> on your tax return.
4	CGT discount	
	Total CGT discount applied	A \$
5	CGT concessions for small business	
-	Small business active asset reduction	A \$
	Small business retirement exemption	В\$
	Small business rollover	C \$
	Total small business concessions applied	D \$
6	Net capital gain	
	Net capital gain	A \$
		1.1 less 2E less 44 less 5D (cannot be less than

1J less 2E less 4A less 5D (cannot be less than zero). Transfer the amount at A to label A – Net capital gain on your tax return.

Are you a party to an earnout arrangement?       A Yes, as a buyer       Yes, as a seller       No         (Pint []] in the appropriate box.)       If you are a party to more than one earnout arrangement, copy and attach a separate sheet to this schedule providing the details requested here for each additional earnout arrangement.       No       If you are a party to more than one earnout arrangement, copy and attach a separate sheet to this schedule providing the details requested here for each additional earnout arrangement run for?       B         What year of that arrangement are you in?       C       If you are the seller, what is the total estimated capital proceeds p \$       D \$         Amount of any capital gain or loss you made under       E \$       /	7	Earnout arrangements		
details requested here for each additional earnout arrangement. How many years does the earnout arrangement run for? B What year of that arrangement are you in? C If you are the seller, what is the total estimated capital proceeds from the earnout arrangement? D \$ Amount of any capital gain or loss you made under your non-qualifying arrangement in the income year. Request for amendment If you received or provided a financial benefit under a look-through earnout right created in an earlier income year and you wish to seek an amendment to that earlier income year, complete the following: Income year earnout right created F Amended net capital gain or capital losses carried forward G \$ Mended net capital gain or capital losses carried forward G \$ Mended net capital gain or capital losses carried forward G \$ Capital gains disregarded by a foreign resident B \$ Capital gains disregarded as a result of an inter-company asset rollover D \$			Yes, as a seller	No
What year of that arrangement are you in? C If you are the seller, what is the total estimated capital proceeds from the earnout arrangement? D\$ Amount of any capital gain or loss you made under your non-qualifying arrangement in the income year. E \$ () Request for amendment If you received or provided a financial benefit under a look-through earnout right created in an earlier income year and you wish to seek an amendment to that earlier income year, complete the following: Income year earnout right created F Amended net capital gain or capital losses carried forward G\$ () Method (If applicable) Small business 15 year exemption – exempt capital gains Capital gains disregarded by a foreign resident B\$ Capital gains disregarded as a result of an inter-company asset rollover C\$			d attach a separate sheet to this schedule provic	ling the
If you are the seller, what is the total estimated capital proceeds from the earnout arrangement? <b>D</b> \$ Amount of any capital gain or loss you made under your non-qualifying arrangement in the income year. <b>E</b> \$ // <sup>Loss</sup> <b>Pequest for amendment</b> If you received or provided a financial benefit under a look-through earnout right created in an earlier income year and you wish to seek an amendment to that earlier income year, complete the following: Income year earnout right created <b>F</b> Amended net capital gain or capital losses carried forward <b>G</b> \$ // <b>8 Other CGT information required (if applicable)</b> Small business 15 year exemption – exempt capital gains <b>A</b> \$ Capital gains disregarded by a foreign resident <b>B</b> \$ Capital gains disregarded as a result of a scrip for scrip rollover <b>C</b> \$ Capital gains disregarded as a result of an inter-company asset rollover <b>D</b> \$		How many years does the earnout arrangement run for?	В	
from the earnout arrangement? D \$ Amount of any capital gain or loss you made under your non-qualifying arrangement in the income year. E \$ Amount of any capital gain or loss you made under your non-qualifying arrangement in the income year. E \$ Amount of amount of any capital benefit under a look-through earnout right created in an earlier income year and you wish to seek an amendment to that earlier income year, complete the following: Income year earnout right created F Amended net capital gain or capital losses carried forward G \$ Amount of a gains disregarded (if applicable) Small business 15 year exemption – exempt capital gains A \$ Capital gains disregarded by a foreign resident B \$ Capital gains disregarded as a result of a scrip for scrip rollover C \$ Capital gains disregarded as a result of an inter-company asset rollover D \$		What year of that arrangement are you in?	C	
Amount of any capital gain or loss you made under estimation of the series of the seri		If you are the seller, what is the total estimated capital proceeds from the earnout arrangement?	D \$	
If you received or provided a financial benefit under a look-through earnout right created in an earlier income year and you wish to seek an amendment to that earlier income year, complete the following: Income year earnout right created <b>F</b> Amended net capital gain or capital losses carried forward <b>G \$</b> <b>8 Other CGT information required (if applicable)</b> Small business 15 year exemption – exempt capital gains <b>A \$</b> Capital gains disregarded by a foreign resident <b>B \$</b> Capital gains disregarded as a result of a scrip for scrip rollover <b>C \$</b> Capital gains disregarded as a result of an inter-company asset rollover <b>D \$</b>		Amount of any capital gain or loss you made under your non-qualifying arrangement in the income year.	E \$	LOSS
Amended net capital gain or capital losses carried forward <b>G</b> \$ 8 Other CGT information required (if applicable) Small business 15 year exemption – exempt capital gains <b>A</b> \$ Capital gains disregarded by a foreign resident <b>B</b> \$ Capital gains disregarded as a result of a scrip for scrip rollover <b>C</b> \$ Capital gains disregarded as a result of an inter-company asset rollover <b>D</b> \$		If you received or provided a financial benefit under a look-through earr		′ou wish
Amended net capital gain or capital losses carried forward <b>G</b> \$ / 8 Other CGT information required (if applicable) Small business 15 year exemption – exempt capital gains <b>A</b> \$ / Capital gains disregarded by a foreign resident <b>B</b> \$ Capital gains disregarded as a result of a scrip for scrip rollover <b>C</b> \$ Capital gains disregarded as a result of an inter-company asset rollover <b>D</b> \$		Income year earnout right created	F	
Small business 15 year exemption – exempt capital gains <b>A</b> \$ / Capital gains disregarded by a foreign resident <b>B</b> \$ Capital gains disregarded as a result of a scrip for scrip rollover <b>C</b> \$ Capital gains disregarded as a result of an inter-company asset rollover <b>D</b> \$		Amended net capital gain or capital losses carried forward	G \$	LOSS
Capital gains disregarded by a foreign resident <b>B</b> \$ Capital gains disregarded as a result of a scrip for scrip rollover <b>C</b> \$ Capital gains disregarded as a result of an inter-company asset rollover <b>D</b> \$	8	Other CGT information required (if applicable)		CODE
Capital gains disregarded as a result of a scrip for scrip rollover <b>C</b> \$ Capital gains disregarded as a result of an inter-company asset rollover <b>D</b> \$		Small business 15 year exemption - exempt capital gains	A \$	/
Capital gains disregarded as a result of an inter-company asset rollover <b>D</b> \$		Capital gains disregarded by a foreign resident	В\$	
		Capital gains disregarded as a result of a scrip for scrip rollover	C \$	
Capital gains disregarded by a demerging entity <b>E \$</b>		Capital gains disregarded as a result of an inter-company asset rollover	D \$	
		Capital gains disregarded by a demerging entity	E \$	

### Taxpayer's declaration

If the schedule is not lodged with the income tax return you are required to sign and date the schedule.

#### Important


Before making this declaration check to ensure that all the information required has been provided on this form and any attachments to this form, and that the information provided is true and correct in every detail. If you are in doubt about any aspect of the tax return, place all the facts before the ATO. The income tax law imposes heavy penalties for false or misleading statements.

#### Privacy

Taxation law authorises the ATO to collect information and disclose it to other government agencies. This includes personal information of the person authorised to sign the declaration. For information about your privacy go to ato.gov.au/privacy

I declare that the information on this form is true and correct.			
Signature			
	Date		
	Dav	Month	Year
		/ /	
Contact name			
Daytime contact number (include area code)			

### Losses schedule



Companies and trusts that do not join consolidated groups should complete and attach this schedule to their 202F tax return. Superannuation funds should complete and attach this schedule to their 202F tax return. Print neatly in BLOCK LETTERS with a black or blue ballpoint pen only. Print one letter or number in each box. Do not use correction fluid or tape. Place  $\overline{X}$  in all applicable boxes.

Refer to *Losses schedule instructions 202F*, available on our website **ato.gov.au** for instructions on how to complete this schedule.

1 Tax losses carried forward to later income years

Tax file number (TFN)

Name of entity

Australian business number

### Part A - Losses carried forward to the 202%-2& income year - excludes film losses

Year of loss	
20 <b>G€</b> –2F	В
201J–G€	С
201Ì –1J	D
201Ï –1Ì	Е
201Î –1Ï	F
201Í –1Î and earlier income years	G
Total	U

Transfer the amount at U to the Tax losses carried forward to later income years label on your tax return.

2	Net capital losses carried forward to later income years		
		Year of loss	
		2020–21	Η
		2019–20	I
		201Ì –19	J
		201ï –1Ì	Κ
		201Î –1Ï	L
	earlie	201Í –1Î and r income years	Μ
		Total	V
	Transfer the amount at V to the Net canital I	Decos carried fr	

Transfer the amount at V to the Net capital losses carried forward to later income years label on your tax return.

OFFICIAL: Sensitive (when completed)

### Part B – Ownership and business continuity test - company and listed widely held trust only

Complete item **3** of **Part B** if a loss is being carried forward to later income years and the business continuity test has to be satis ied in relation to that loss.

Do not complete items **1** or **2** of **Part B** if, in the 2020–21 income year, no loss has been claimed as a deduction, applied against a net capital gain or, in the case of companies, losses have not been transferred in or out.

Whether continuity of majority	Year of loss			
ownership test passed	2020–21	Α	Yes	No
<b>Note:</b> If the entity has deducted, applied, transferred in or transferred out (as applicable) in the 2020–21 income year a loss incurred in	2019–20	В	Yes	No
any of the listed years, print <b>X</b> in the <b>Yes</b> or <b>No</b> box to indicate whether the entity has satisfied	2018–19	С	Yes	No
he continuity of majority ownership test in espect of that loss.	2017–18	D	Yes	No
	2016–17	Е	Yes	No
	2015–16 and earlier income years	F	Yes	No

2 Amount of losses deducted/applied for which the continuity of majority ownership test is not passed but the business continuity test is satisfied - excludes film losses

Tax losses	G
Net capital losses	н

3 Losses carried forward for which the business continuity test must be satisfied before they can be deducted/ applied in later years - excludes film losses

	Tax losses	I		
	Net capital losses	J		
4	<b>Do current year loss provisions apply?</b> Is the company required to calculate its taxable income or tax loss for the year under Subdivision 165-B or its net capital gain or net capital loss for the year under Subdivision 165-CB of the <i>Income Tax Assessment Act</i> <i>1997</i> (ITAA 1997)?	K	Yes	No

### Part C - Unrealised losses - company only

Note: These questions relate to the operation of Subdivision 165-CC of ITAA 1997.			
Has a changeover time occurred in relation to the company after 1.00pm by legal time in the Australian Capital Territory on 11 November 1999?	L	Yes	No
If you printed <b>X</b> in the <b>No</b> box at <b>L</b> , do not complete <b>M</b> , <b>N</b> or <b>O</b> .			
At the changeover time did the company satisfy the maximum net asset value test under section 152-15 of ITAA 1997?	М	Yes	No
If you printed <b>X</b> in the <b>No</b> box at <b>M</b> , has the company determined it had an unrealised net loss at the changeover time?	Ν	Yes	No
If you printed <b>X</b> in the <b>Yes</b> box at <b>N</b> , what was the amount of unrealised net loss calculated under section 165-115E of ITAA 1997?	ο		

### Part D – Life insurance companies

Complying superannuation class tax losses carried forward to later income years	Ρ
Complying superannuation net capital losses carried forward to later income years	Q

### Part E – Controlled foreign company losses

- Current year CFC losses
  - CFC losses deducted N
- CFC losses carried forward **O**

### Part F – Tax losses reconciliation statement

 Balance of tax losses brought forward from the prior income year
 A

 ADD Uplift of tax losses of designated infrastructure project entities
 B

 SUBTRACT Net forgiven amount of debt
 C

 ADD Tax loss incurred (if any) during current year
 D

 ADD Tax loss amount from conversion of excess franking offsets
 E

 SUBTRACT Net exempt income
 F

 SUBTRACT Tax losses forgone
 G

 SUBTRACT Tax losses deducted
 H

 Conly for transfers involving a foreign bank branch or a PE of a foreign financial entity
 I

 Total tax losses carried forward to later income years
 J

Transfer the amount at J to the Tax losses carried forward to later income years label on your tax return.

#### If the schedule is not lodged with the income tax return you are required to sign and date the schedule.

#### Important

Before making this declaration check to ensure that all the information required has been provided on this form and any attachments to this form, and that the information provided is true and correct in every detail. If you are in doubt about any aspect of the tax return, place all the facts before the ATO. The income tax law imposes heavy penalties for false or misleading statements.

#### Privacy

Taxation law authorises the ATO to collect information and disclose it to other government agencies. This includes personal information of the person authorised to sign the declaration. For information about your privacy go to **ato.gov.au/privacy** 

#### Taxpayer's declaration

I declare that the information on this form is true and correct.

Signature

	Day	Month		Year
Date	/	1	/	

Contact person

Daytime contact number (include area code)

Transaction Date	Transaction Source	Processed Date	Last Modified By	Transaction Type	Description	Units A	mount \$	Balance \$
Distributions Re	eceived (23800)							
APN AREIT F	und (APN0008AU)							
10/08/2020	Bank Data Service	02/03/2022	michelle@pamilyaacco untants.com.au	Bank Statement	APNFM LTD CLRACC AREIT04111 Distrib 50	(	208.68)	(208.68)
10/09/2020	Bank Data Service	02/03/2022	michelle@pamilyaacco untants.com.au	Bank Statement	APNFM LTD CLRACC AREIT04111 Distrib 50	(	208.68)	(417.36)
12/10/2020	Bank Data Service	02/03/2022	michelle@pamilyaacco untants.com.au	Bank Statement	APNFM LTD CLRACC AREIT04111 Distrib 50	(	208.68)	(626.04)
10/11/2020	Bank Data Service	02/03/2022	michelle@pamilyaacco untants.com.au	Bank Statement	APNFM LTD CLRACC AREIT04111 Distrib 50	(	208.68)	(834.72)
10/12/2020	Bank Data Service	02/03/2022	michelle@pamilyaacco untants.com.au	Bank Statement	APNFM LTD CLRACC AREIT04111 Distrib 50	(	208.68)	(1,043.40)
11/01/2021	Bank Data Service	02/03/2022	michelle@pamilyaacco untants.com.au	Bank Statement	APNFM LTD CLRACC AREIT04111 Distrib 50	(	208.68)	(1,252.08)
10/02/2021	Bank Data Service	02/03/2022	michelle@pamilyaacco untants.com.au	Bank Statement	APNFM LTD CLRACC AREIT04111 Distrib 50	(	208.68)	(1,460.76)
10/03/2021	Bank Data Service	02/03/2022	michelle@pamilyaacco untants.com.au	Bank Statement	APNFM LTD CLRACC AREIT04111 Distrib 50	(	208.68)	(1,669.44)
12/04/2021	Bank Data Service	02/03/2022	michelle@pamilyaacco untants.com.au	Bank Statement	APNFM LTD CLRACC AREIT04111 Distrib 50	(	208.68)	(1,878.12)
10/05/2021	Bank Data Service	02/03/2022	michelle@pamilyaacco untants.com.au	Bank Statement	APNFM LTD CLRACC AREIT04111 Distrib 50	(	208.68)	(2,086.80)
10/06/2021	Bank Data Service	02/03/2022	michelle@pamilyaacco untants.com.au	Bank Statement	APNFM LTD CLRACC AREIT04111 Distrib 50	(	303.42)	(2,390.22)
30/06/2021	michelle@pamilyaacco untants.com.au	02/03/2022	michelle@pamilyaacco untants.com.au	General Journal	APN AREIT Fund Distributions Received	(	303.42)	(2,693.64)
30/06/2021	michelle@pamilyaacco untants.com.au	02/03/2022		General Journal	APN0008AU - APN AREIT Fund - Generate Tax Data - 30/06/2021		0.00	(2,693.64)
						(2,	693.64)	(2,693.64)
Hyperion Sma	Il Growth Companies Fd (	(BNT0101AU3)						
07/10/2020	Bank Data Service	02/03/2022	michelle@pamilyaacco untants.com.au	Bank Statement	RBC IST Distr aubqB26G0000096D DVND 56 [System Matched Income Data]		(62.51)	(62.51)
08/04/2021	Bank Data Service	02/03/2022	michelle@pamilyaacco untants.com.au	Bank Statement	RBC IST Distr aubqB26G000009FF DVND 56		(2.24)	(64.75)
30/06/2021	michelle@pamilyaacco untants.com.au	02/03/2022	michelle@pamilyaacco untants.com.au	General Journal	Hyperion Small Growth Companies Fund Distribution Received	(5,	790.22)	(5,854.97)
30/06/2021	michelle@pamilyaacco untants.com.au	02/03/2022		General Journal	BNT0101AU3 - Hyperion Small Growth Companies Fd - Generate Tax Data - 30/06/2021		0.00	(5,854.97)

Transaction Date	Transaction Source	Processed Date	Last Modified By	Transaction Type	Description	Units	Amount \$	Balance \$
							(5,854.97)	(5,854.97)
Bentham Glob	oal Income Fund (CSA003	8AU12)						
14/07/2020	Bank Data Service	02/03/2022	michelle@pamilyaacco untants.com.au	Bank Statement	FPSL DISTRIBUTIO FPL DI 400216884 50		(352.58)	(352.58)
07/08/2020	Bank Data Service	02/03/2022	michelle@pamilyaacco untants.com.au	Bank Statement	FPSL DISTRIBUTIO FPL DI 400216884 50		(139.29)	(491.87)
04/09/2020	Bank Data Service	02/03/2022	michelle@pamilyaacco untants.com.au	Bank Statement	FPSL DISTRIBUTIO FPL DI 400216884 50		(141.02)	(632.89)
08/10/2020	Bank Data Service	02/03/2022	michelle@pamilyaacco untants.com.au	Bank Statement	FPSL DISTRIBUTIO FPL DI 400216884 50		(142.46)	(775.35)
06/11/2020	Bank Data Service	02/03/2022	michelle@pamilyaacco untants.com.au	Bank Statement	FPSL DISTRIBUTIO FPL DI 400216884 50		(142.67)	(918.02)
07/12/2020	Bank Data Service	02/03/2022	michelle@pamilyaacco untants.com.au	Bank Statement	FPSL DISTRIBUTIO FPL DI 400216884 50		(143.50)	(1,061.52)
11/01/2021	Bank Data Service	02/03/2022	michelle@pamilyaacco untants.com.au	Bank Statement	FPSL DISTRIBUTIO FPL DI 400216884 50		(146.40)	(1,207.92)
05/02/2021	Bank Data Service	02/03/2022	michelle@pamilyaacco untants.com.au	Bank Statement	FPSL DISTRIBUTIO FPL DI 400216884 50		(147.79)	(1,355.71)
05/03/2021	Bank Data Service	02/03/2022	michelle@pamilyaacco untants.com.au	Bank Statement	FPSL DISTRIBUTIO FPL DI 400216884 50		(148.76)	(1,504.47)
01/04/2021	michelle@pamilyaacco untants.com.au	02/03/2022		General Journal	adjust incorrect coding of Bentham distribution		352.58	(1,151.89)
12/04/2021	Bank Data Service	02/03/2022	michelle@pamilyaacco untants.com.au	Bank Statement	FPSL DISTRIBUTIO FPL DI 400216884 50		(431.93)	(1,583.82)
11/05/2021	Bank Data Service	02/03/2022	michelle@pamilyaacco untants.com.au	Bank Statement	FPSL DISTRIBUTIO FPL DI 400216884 50		(438.69)	(2,022.51)
07/06/2021	Bank Data Service	02/03/2022	michelle@pamilyaacco untants.com.au	Bank Statement	FPSL DISTRIBUTIO FPL DI 400216884 50		(434.42)	(2,456.93)
30/06/2021	michelle@pamilyaacco untants.com.au	02/03/2022	michelle@pamilyaacco untants.com.au	General Journal	Bentham Global Income Fund Distribution Received		(542.56)	(2,999.49)
30/06/2021	michelle@pamilyaacco untants.com.au	02/03/2022		General Journal	CSA0038AU12 - Bentham Global Income Fund - Custom Tax Data - 30/06/2021		0.00	(2,999.49)
							(2,999.49)	(2,999.49)
PIMCO Aust E	Bond Fd -Ws Class (ETL0	<u>015AU9)</u>						
05/10/2020	Bank Data Service	02/03/2022	michelle@pamilyaacco untants.com.au	Bank Statement	PIMCO Funds 300130143 DVND 56		(276.72)	(276.72)
06/01/2021	Bank Data Service	02/03/2022	michelle@pamilyaacco untants.com.au	Bank Statement	PIMCO Funds 300130143 DVND 56		(226.78)	(503.50)
30/06/2021	michelle@pamilyaac	02/03/2022	michelle@pamilyaac	General Journal	Pimco Australian Bond Fund Distribution		(27.36)	(530.86)

Balance	Amount \$	Units	Description	Transaction Type	Last Modified By	Processed Date	Transaction Source	Transaction Date
			Received		countants.com.au		countants.com.au	
(530.86	0.00		ETL0015AU9 - PIMCO Aust Bond Fd -Ws Class - Custom Tax Data - 30/06/2021	General Journal		02/03/2022	michelle@pamilyaacco untants.com.au	30/06/2021
(530.86	(530.86)					<u>_0018AU12)</u>	<u>I Bond Fd - Ws Class (ETI</u>	PIMCO Global
(576.09	(576.09)		PIMCO Funds 300130143 DVND 56	Bank Statement	michelle@pamilyaacco untants.com.au	02/03/2022	Bank Data Service	05/10/2020
(1,408.41	(832.32)		PIMCO Funds 300130143 DVND 56	Bank Statement	michelle@pamilyaacco untants.com.au	02/03/2022	Bank Data Service	06/01/2021
(1,436.30	(27.89)		PIMCO Funds 300130143 DVND 56	Bank Statement	michelle@pamilyaacco untants.com.au	02/03/2022	Bank Data Service	07/04/2021
(1,558.93	(122.63)		Pimco Global Bond Fund Distribution Received	General Journal	michelle@pamilyaacco untants.com.au	02/03/2022	michelle@pamilyaacco untants.com.au	30/06/2021
(1,558.93	0.00		ETL0018AU12 - PIMCO Global Bond Fd - Ws Class - Generate Tax Data - 30/06/2021	General Journal		02/03/2022	michelle@pamilyaacco untants.com.au	30/06/2021
(1,558.93	(1,558.93)					)	quities Fd (FID0008AU15	Fidelity Aust F
(544.00	(544.00)			Dank Ctatamant	mishalla @aamihaaaaa			-
(511.92	(511.92)		FIL RESPONSIBLE FIL0003573979 50 [System Matched Income Data]	Bank Statement	michelle@pamilyaacco untants.com.au	02/03/2022	Bank Data Service	13/11/2020
(614.16	(102.24)		FIL RESPONSIBLE FIL0003690223 50	Bank Statement	michelle@pamilyaacco untants.com.au	02/03/2022	Bank Data Service	12/04/2021
(4,293.59	(3,679.43)		Fidelity Australian Equities Fund Distribution Received	General Journal	michelle@pamilyaacco untants.com.au	02/03/2022	michelle@pamilyaacco untants.com.au	30/06/2021
(4,293.59	0.00		FID0008AU15 - Fidelity Aust Equities Fd - Generate Tax Data - 30/06/2021	General Journal		02/03/2022	michelle@pamilyaacco untants.com.au	30/06/2021
(4,293.59	(4,293.59)							
						<u>(0035AU13)</u>	gh Conviction Fund (HOW	Greencape Hig
(422.70	(422.70)		FPL DISTRIBUTION FPL DI 400276557 50	Bank Statement	michelle@pamilyaacco untants.com.au	02/03/2022	Bank Data Service	12/10/2020
(547.69	(124.99)		FPL DISTRIBUTION FPL DI 400276557 50	Bank Statement	michelle@pamilyaacco untants.com.au	02/03/2022	Bank Data Service	13/01/2021
(1,106.34	(558.65)		FPL DISTRIBUTION FPL DI 400276557 50	Bank Statement	michelle@pamilyaacco untants.com.au	02/03/2022	Bank Data Service	13/04/2021
(10,121.91	(9,015.57)		Greencape High Conviction Fund Distribution Received	General Journal	michelle@pamilyaacco untants.com.au	02/03/2022	michelle@pamilyaacco untants.com.au	30/06/2021
(10,121.91	0.00		HOW0035AU13 - Greencape High Conviction Fund - Custom Tax Data - 30/06/2021	General Journal		02/03/2022	michelle@pamilyaacco untants.com.au	30/06/2021

Transaction Date	Transaction Source	Processed Date	Last Modified By	Transaction Type	Description	Units	Amount \$	Balance \$
							(10,121.91)	(10,121.91)
Janus Hender	rson Aust Fixed Interest (I	<u>OF0046AU12)</u>						
08/10/2020	Bank Data Service	02/03/2022	michelle@pamilyaacc untants.com.au	o Bank Statement	Janus Henderson 200084077 DVND 56		(358.78)	(358.78)
08/01/2021	Bank Data Service	02/03/2022	michelle@pamilyaacc untants.com.au	o Bank Statement	Janus Henderson 200084077 DVND 56		(118.27)	(477.05)
09/04/2021	Bank Data Service	02/03/2022	michelle@pamilyaacc untants.com.au	o Bank Statement	Janus Henderson 200084077 DVND 56		(130.08)	(607.13)
30/06/2021	michelle@pamilyaacco untants.com.au	02/03/2022	michelle@pamilyaacc untants.com.au	o General Journal	Janus Henderson Australian Fixed Interest Fund Distributions Received		(491.60)	(1,098.73)
30/06/2021	michelle@pamilyaacco untants.com.au	02/03/2022		General Journal	IOF0046AU12 - Janus Henderson Aust Fixed Interest - Custom Tax Data - 30/06/2021		0.00	(1,098.73)
							(1,098.73)	(1,098.73)
Lazard Global	Listed Infrastructure (LAZ	<u>20014AU13)</u>						
06/10/2020	Bank Data Service	02/03/2022	michelle@pamilyaacc untants.com.au	o Bank Statement	LAZARD DD025 DOSULLIVA-00 50		(326.82)	(326.82)
08/01/2021	Bank Data Service	02/03/2022	michelle@pamilyaacc untants.com.au	o Bank Statement	LAZARD DD025 DOSULLIVA-00 50		(171.29)	(498.11)
08/04/2021	Bank Data Service	02/03/2022	michelle@pamilyaacc untants.com.au	o Bank Statement	LAZARD DD025 DOSULLIVA-00 50 [System Matched Income Data]		(68.50)	(566.61)
30/06/2021	michelle@pamilyaacco untants.com.au	02/03/2022	michelle@pamilyaacc untants.com.au	o General Journal	Lazard Global Listed Infrastructure Fund Distribution Received		(1,393.66)	(1,960.27)
30/06/2021	michelle@pamilyaacco untants.com.au	02/03/2022		General Journal	LAZ0014AU13 - Lazard Global Listed Infrastructure - Custom Tax Data - 30/06/2021		0.00	(1,960.27)
							(1,960.27)	(1,960.27)
IFP Global Fra	anchise Fund (MAQ0404A	<u>\U3)</u>						
30/06/2021	michelle@pamilyaacco untants.com.au	02/03/2022	michelle@pamilyaacc untants.com.au	o General Journal	IFP Global Franchise Fund Distributions Received		(6,066.74)	(6,066.74)
30/06/2021	michelle@pamilyaacco untants.com.au	02/03/2022		General Journal	MAQ0404AU3 - IFP Global Franchise Fund - Custom Tax Data - 30/06/2021		0.00	(6,066.74)
							(6,066.74)	(6,066.74)
Arrowstreet G	lob Equity Fund (MAQ046	64AU2)						
12/01/2021	Bank Data Service	02/03/2022	michelle@pamilyaacc untants.com.au	o Bank Statement	MIML 1 87757 14077 50		(105.28)	(105.28)
30/06/2021	michelle@pamilyaacco untants.com.au	02/03/2022	michelle@pamilyaacc untants.com.au	o General Journal	Arrowstreet Global Equity Fund Distributions Received		(8,211.20)	(8,316.48)

Balance	Amount \$	Units	Description	Transaction Type	Last Modified By	Processed Date	Transaction Source	Transaction Date
(8,316.48)	0.00		MAQ0464AU2 - Arrowstreet Glob Equity Fund - Custom Tax Data - 30/06/2021	General Journal		02/03/2022	michelle@pamilyaacco untants.com.au	30/06/2021
(8,316.48)	(8,316.48)							
							<u>bal Fd (MGE0001AU3)</u>	Magellan Glob
(1,093.50)	(1,093.50)		MAGELLAN MAGELLAN0002114129 50 [System Matched Income Data]	Bank Statement	michelle@pamilyaacco untants.com.au	02/03/2022	Bank Data Service	19/11/2020
(3,206.25)	(2,112.75)		Magellan Global Fund Distribution Received	General Journal	michelle@pamilyaacco untants.com.au	02/03/2022	michelle@pamilyaacco untants.com.au	30/06/2021
(3,206.25)	0.00		MGE0001AU3 - Magellan Global Fd - Generate Tax Data - 30/06/2021	General Journal		02/03/2022	michelle@pamilyaacco untants.com.au	30/06/2021
(3,206.25)	(3,206.25)							
						<u>J14)</u>	Comps Fund (RFA0819AL	Pendal Small (
(819.27)	(819.27)		BT SWT C13864529 50	Bank Statement	michelle@pamilyaacco untants.com.au	02/03/2022	Bank Data Service	16/11/2020
(5,177.09)	(4,357.82)		Pendal Smaller Companies Fund Distribution Received	General Journal	michelle@pamilyaacco untants.com.au	02/03/2022	michelle@pamilyaacco untants.com.au	30/06/2021
(5,177.09)	0.00		RFA0819AU14 - Pendal Small Comps Fund - Custom Tax Data - 30/06/2021	General Journal		02/03/2022	michelle@pamilyaacco untants.com.au	30/06/2021
(5,177.09)	(5,177.09)							
						<u> IT0015AU26)</u>	p Glbl Prop Sec Fund (WH	Resolution Ca
(711.25)	(711.25)		RBC IST Distr aubqB26G000009C3 DVND 56	Bank Statement	michelle@pamilyaacco untants.com.au	02/03/2022	Bank Data Service	15/01/2021
(968.00)	(256.75)		RBC IST Distr aubqB26G00000A4E DVND 56	Bank Statement	michelle@pamilyaacco untants.com.au	02/03/2022	Bank Data Service	16/04/2021
(1,260.06)	(292.06)		Resolution Capital Global Property Sec Fund Distribution Received	General Journal	michelle@pamilyaacco untants.com.au	02/03/2022	michelle@pamilyaacco untants.com.au	30/06/2021
(1,260.06)	0.00		WHT0015AU26 - Resolution Cap Glbl Prop Sec Fund - Custom Tax Data - 30/06/2021	General Journal		02/03/2022	michelle@pamilyaacco untants.com.au	30/06/2021
(1,260.06)	(1,260.06)							
						<u>HT0039AU14)</u>	ares Income Fund CI A (W	Plato Aust Sha
(1,339.52)	(1,339.52)		RBC IST Distr aubqB26G00000954 DVND 56 [System Matched Income Data]	Bank Statement	michelle@pamilyaacco untants.com.au	02/03/2022	Bank Data Service	07/10/2020
(1,717.34)	(377.82)		RBC IST Distr aubqB26G0000099F DVND 56 [System Matched Income Data]	Bank Statement	michelle@pamilyaacco untants.com.au	02/03/2022	Bank Data Service	08/01/2021
(3,172.14)	(1,454.80)		RBC IST Distr aubqB26G00000A30 DVND 56 [System Matched Income Data]	Bank Statement	michelle@pamilyaacco	02/03/2022	Bank Data Service	09/04/2021

Transaction Date	Transaction Source	Processed Date	Last Modified By	Transaction Type	Description	Units	Amount \$	Balance \$
30/06/2021	michelle@pamilyaacco	02/03/2022	michelle@pamilyaacco	General Journal	Plato Australian Shares Income Fund Distribution Received		(138.36)	(3,310.50)
30/06/2021	untants.com.au michelle@pamilyaacco untants.com.au	02/03/2022	untants.com.au	General Journal	WHT0039AU14 - Plato Aust Shares Income Fund CI A - Custom Tax Data - 30/06/2021		0.00	(3,310.50)
							(3,310.50)	(3,310.50)
Dividends Rece	<u>vived (23900)</u>							
BHP Group Li	mited (BHP.AX)							
22/09/2020	Bank Data Service	23/09/2020		Bank Statement	BHP GROUP DIV AF382/00866372 DVND 56 [System Matched Income Data]		(137.33)	(137.33)
23/03/2021	Bank Data Service	23/03/2021		Bank Statement	BHP GROUP DIV Al383/00864464 DVND 56 [System Matched Income Data]		(238.67)	(376.00)
							(376.00)	(376.00)
Suncorp Grou	p Limited - Ordinary Fully	Paid (SUN.AX)						
21/10/2020	Bank Data Service	22/10/2020		Bank Statement	SUN FINAL DIV 001250990572 DVND 56		(56.80)	(56.80)
01/04/2021	Bank Data Service	02/04/2021		Bank Statement	SUN INTERIM DIV 001255869850 DVND 56		(147.68)	(204.48)
							(204.48)	(204.48)
Contributions (2	<u>24200)</u>							
(Contributions	s) O'Sullivan, Terence - Ac	cumulation (O'S	<u>STER00002A)</u>					
29/03/2021	Bank Data Service	29/03/2021		Bank Statement	SAME DAY DEPOSIT J J OSullivan RD [SAME DAY DEPOSIT J J OSullivan RD - Downsizer		(300,000.00)	(300,000.00)
					contribution]		(300,000.00)	(300,000.00)
Changes in Mar	ket Values of Investmen	ts (24700)						
-	arket Values of Investmer							
31/07/2020	tax@finprof.com.au	24/08/2020	tax@finprof.com.au	System Journal	Revaluation - 28/07/2020 @ \$1.014500 (Exit) -		(344.16)	(344.16)
					47,800.958100 Units on hand (CSA0038AU)			
31/07/2020	tax@finprof.com.au	24/08/2020	tax@finprof.com.au	System Journal	Revaluation - 29/07/2020 @ \$1.007000 (Exit) - 24,603.211200 Units on hand (ETL0015AU)		401.04	56.88
	tax@finprof.com.au	24/08/2020	tax@finprof.com.au	System Journal	Revaluation - 29/07/2020 @ \$2.935900 (Exit) -		(1,621.77)	(1,564.89)
31/07/2020	lax@mproi.com.au				28,058.360000 Units on hand (MAQ0410AU)			

Transaction Date	Transaction Source	Processed Date	Last Modified By	Transaction Type	Description	Units	Amount \$	Balance \$
					(Exit) - 24,254.180000 Units on hand (MAQ0404AU)			
31/07/2020	tax@finprof.com.au	24/08/2020	tax@finprof.com.au	System Journal	Revaluation - 29/07/2020 @ \$1.212600 (Exit) - 41,484.387000 Units on hand (LAZ0014AU)		3,517.87	8,077.16
31/07/2020	tax@finprof.com.au	24/08/2020	tax@finprof.com.au	System Journal	Revaluation - 29/07/2020 @ \$1.036400 (Exit) - 47,741.810000 Units on hand (MAQ0464AU)		2,955.22	11,032.38
31/07/2020	tax@finprof.com.au	24/08/2020	tax@finprof.com.au	System Journal	Revaluation - 28/07/2020 @ \$1.268100 (Exit) - 30,004.800000 Units on hand (APN0008AU)		606.09	11,638.47
31/07/2020	tax@finprof.com.au	24/08/2020	tax@finprof.com.au	System Journal	Revaluation - 29/07/2020 @ \$4.316000 (Exit) - 13,342.940300 Units on hand (BNT0101AU)		6,902.30	18,540.77
31/07/2020	tax@finprof.com.au	24/08/2020	tax@finprof.com.au	System Journal	Revaluation - 29/07/2020 @ \$1.580700 (Exit) - 40,044.356800 Units on hand (WHT0015AU)		(2,370.62)	16,170.15
31/07/2020	tax@finprof.com.au	24/08/2020	tax@finprof.com.au	System Journal	Revaluation - 29/07/2020 @ \$31.641500 (Exit) - 1,733.630000 Units on hand (FID0008AU)		1,681.80	17,851.95
31/07/2020	tax@finprof.com.au	24/08/2020	tax@finprof.com.au	System Journal	Revaluation - 29/07/2020 @ \$1.147000 (Exit) - 48,516.212500 Units on hand (WHT0039AU)		(1,198.35)	16,653.60
31/07/2020	tax@finprof.com.au	24/08/2020	tax@finprof.com.au	System Journal	Revaluation - 29/07/2020 @ \$0.939000 (Exit) - 45,609.693600 Units on hand (PPL0106AU)		(542.75)	16,110.85
31/07/2020	tax@finprof.com.au	24/08/2020	tax@finprof.com.au	System Journal	Revaluation - 29/07/2020 @ \$1.995900 (Exit) - 15,491.066800 Units on hand (ETL0062AU)		(901.58)	15,209.27
31/07/2020	tax@finprof.com.au	24/08/2020	tax@finprof.com.au	System Journal	Revaluation - 29/07/2020 @ \$1.051100 (Exit) - 24,495.394800 Units on hand (IOF0046AU)		340.49	15,549.76
31/07/2020	tax@finprof.com.au	24/08/2020	tax@finprof.com.au	System Journal	Revaluation - 29/07/2020 @ \$2.097200 (Exit) - 16,385.380000 Units on hand (RFA0819AU)		(634.12)	14,915.64
31/07/2020	tax@finprof.com.au	24/08/2020	tax@finprof.com.au	System Journal	Revaluation - 29/07/2020 @ \$2.715800 (Exit) - 12,244.460000 Units on hand (PLA0004AU)		1,621.17	16,536.81
31/07/2020	tax@finprof.com.au	24/08/2020	tax@finprof.com.au	System Journal	Revaluation - 30/07/2020 @ \$37.830000 (System Price) - 182.000000 Units on hand (BHP.AX)		(445.90)	16,090.91
31/07/2020	tax@finprof.com.au	24/08/2020	tax@finprof.com.au	System Journal	Revaluation - 29/07/2020 @ \$1.917900 (Exit) - 33,182.900000 Units on hand		1,081.77	17,172.68

Transaction Date	Transaction Source	Processed Date	Last Modified By	Transaction Type	Description	Units	Amount \$	Balance \$
					(FRT0009AU)			
31/07/2020	tax@finprof.com.au	24/08/2020	tax@finprof.com.au	System Journal	Revaluation - 30/07/2020 @ \$8.750000 (System Price) - 584.000000 Units on hand (SUN.AX)		274.48	17,447.16
31/07/2020	tax@finprof.com.au	24/08/2020	tax@finprof.com.au	System Journal	Revaluation - 29/07/2020 @ \$1.424500 (Exit) - 41,465.100200 Units on hand (HOW0035AU)		(1,107.12)	16,340.04
24/08/2020	tax@finprof.com.au	24/08/2020	tax@finprof.com.au	System Journal	Revaluation - 19/08/2020 @ \$1.011500 (Ex- Distribution) - 47,800.958100 Units on hand (CSA0038AU)		143.40	16,483.44
24/08/2020	tax@finprof.com.au	24/08/2020	tax@finprof.com.au	System Journal	Revaluation - 20/08/2020 @ \$1.012600 (Exit) - 24,603.211200 Units on hand (ETL0015AU)		(137.78)	16,345.66
24/08/2020	tax@finprof.com.au	24/08/2020	tax@finprof.com.au	System Journal	Revaluation - 20/08/2020 @ \$2.957800 (Exit) - 28,058.360000 Units on hand (MAQ0410AU)		(614.48)	15,731.18
24/08/2020	tax@finprof.com.au	24/08/2020	tax@finprof.com.au	System Journal	Revaluation - 20/08/2020 @ \$2.166400 (Exit) - 24,254.180000 Units on hand (MAQ0404AU)		(1,416.45)	14,314.73
24/08/2020	tax@finprof.com.au	24/08/2020	tax@finprof.com.au	System Journal	Revaluation - 20/08/2020 @ \$1.200700 (Exit) - 41,484.387000 Units on hand (LAZ0014AU)		493.67	14,808.40
24/08/2020	tax@finprof.com.au	24/08/2020	tax@finprof.com.au	System Journal	Revaluation - 20/08/2020 @ \$1.059200 (Exit) - 47,741.810000 Units on hand (MAQ0464AU)		(1,088.52)	13,719.88
24/08/2020	tax@finprof.com.au	24/08/2020	tax@finprof.com.au	System Journal	Revaluation - 20/08/2020 @ \$1.243700 (Ex- Distribution) - 30,004.800000 Units on hand (APN0008AU)		732.12	14,452.00
24/08/2020	tax@finprof.com.au	24/08/2020	tax@finprof.com.au	System Journal	Revaluation - 20/08/2020 @ \$4.729500 (Exit) - 13,342.940300 Units on hand (BNT0101AU)		(5,517.31)	8,934.69
24/08/2020	tax@finprof.com.au	24/08/2020	tax@finprof.com.au	System Journal	Revaluation - 30/06/2020 @ \$0.069000 (Net Asset Value) - 28,721.950000 Units on hand (LMI0004AU)		201.06	9,135.75
24/08/2020	tax@finprof.com.au	24/08/2020	tax@finprof.com.au	System Journal	Revaluation - 20/08/2020 @ \$1.577500 (Exit) - 40,044.356800 Units on hand (WHT0015AU)		128.14	9,263.89
24/08/2020	tax@finprof.com.au	24/08/2020	tax@finprof.com.au	System Journal	Revaluation - 20/08/2020 @ \$32.681900 (Exit) - 1,733.630000 Units on hand (FID0008AU)		(1,803.67)	7,460.22
24/08/2020	tax@finprof.com.au	24/08/2020	tax@finprof.com.au	System Journal	Revaluation - 20/08/2020 @ \$1.171200 (Exit) - 48,516.212500 Units on hand		(1,174.09)	6,286.13

Transaction Date	Transaction Source	Processed Date	Last Modified By	Transaction Type	Description	Units	Amount \$	Balance \$
					(WHT0039AU)			
24/08/2020	tax@finprof.com.au	24/08/2020	tax@finprof.com.au	System Journal	Revaluation - 20/08/2020 @ \$0.965600 (Exit) - 45,609.693600 Units on hand (PPL0106AU)		(1,213.22)	5,072.91
24/08/2020	tax@finprof.com.au	24/08/2020	tax@finprof.com.au	System Journal	Revaluation - 20/08/2020 @ \$2.092600 (Exit) - 15,491.066800 Units on hand (ETL0062AU)		(1,497.99)	3,574.92
24/08/2020	tax@finprof.com.au	24/08/2020	tax@finprof.com.au	System Journal	Revaluation - 20/08/2020 @ \$1.057100 (Exit) - 24,495.394800 Units on hand (IOF0046AU)		(146.97)	3,427.95
24/08/2020	tax@finprof.com.au	24/08/2020	tax@finprof.com.au	System Journal	Revaluation - 20/08/2020 @ \$2.194600 (Exit) - 16,385.380000 Units on hand (RFA0819AU)		(1,595.93)	1,832.02
24/08/2020	tax@finprof.com.au	24/08/2020	tax@finprof.com.au	System Journal	Revaluation - 20/08/2020 @ \$2.752500 (Exit) - 12,244.460000 Units on hand (PLA0004AU)		(449.38)	1,382.64
24/08/2020	tax@finprof.com.au	24/08/2020	tax@finprof.com.au	System Journal	Revaluation - 21/08/2020 @ \$38.360000 (System Price) - 182.000000 Units on hand (BHP.AX)		(96.46)	1,286.18
24/08/2020	tax@finprof.com.au	24/08/2020	tax@finprof.com.au	System Journal	Revaluation - 20/08/2020 @ \$1.970100 (Exit) - 33,182.900000 Units on hand (FRT0009AU)		(1,732.15)	(445.97)
24/08/2020	tax@finprof.com.au	24/08/2020	tax@finprof.com.au	System Journal	Revaluation - 21/08/2020 @ \$9.650000 (System Price) - 584.000000 Units on hand (SUN.AX)		(525.60)	(971.57)
24/08/2020	tax@finprof.com.au	24/08/2020	tax@finprof.com.au	System Journal	Revaluation - 20/08/2020 @ \$1.460700 (Exit) - 41,465.100200 Units on hand (HOW0035AU)		(1,501.03)	(2,472.60)
28/09/2020	Bank Data Service	28/09/2020		Bank Statement	PLATINUM INVEST PLAT20518PIF CWDL 50 (PLA0002AU)		1,345.22	(1,127.38)
28/09/2020	SYSTEM	31/03/2021		System Journal	Unrealised Gain writeback as at 28/09/2020 (PLA0002AU)		33.65	(1,093.73)
29/09/2020	Bank Data Service	30/09/2020		Bank Statement	SGH SGH0002062274 50 (ETL0062AU)		(2,636.58)	(3,730.31)
29/09/2020	SYSTEM	31/03/2021		System Journal	Unrealised Gain writeback as at 29/09/2020 (ETL0062AU)		103.79	(3,626.52)
30/03/2021	Michelle Gargar	02/03/2022		System Journal	Revaluation - 30/03/2021 @ \$1.013500 (Exit) - 24,495.394800 Units on hand (IOF0046AU)		1,273.76	(2,352.76)
30/03/2021	Michelle Gargar	02/03/2022		System Journal	Revaluation - 30/03/2021 @ \$1.637600 (Exit) - 58,652.058400 Units on hand (HOW0035AU)		(13,247.93)	(15,600.69)

Transaction Date	Transaction Source	Processed Date	Last Modified By	Transaction Type	Description	Units	Amount \$	Balance \$
30/03/2021	Michelle Gargar	02/03/2022		System Journal	Revaluation - 30/03/2021 @ \$5.129000 (Exit) - 13,342.940300 Units on hand (BNT0101AU)		(4,605.98)	(20,206.67)
30/03/2021	Michelle Gargar	02/03/2022		System Journal	Revaluation - 30/03/2021 @ \$0.000000 - 0.000000 Units on hand (PPL0106AU)		1,755.97	(18,450.70)
30/03/2021	Michelle Gargar	02/03/2022		System Journal	Revaluation - 30/03/2021 @ \$1.280800 (Exit) - 41,484.387000 Units on hand (LAZ0014AU)		1,190.60	(17,260.10)
30/03/2021	Michelle Gargar	02/03/2022		System Journal	Revaluation - 30/03/2021 @ \$2.422200 (Exit) - 31,188.350000 Units on hand (MAQ0404AU)		(2,717.60)	(19,977.70)
30/03/2021	Michelle Gargar	02/03/2022		System Journal	Revaluation - 30/03/2021 @ \$2.221500 (Exit) - 30,554.360000 Units on hand (FRT0009AU)		(7,079.44)	(27,057.14)
30/03/2021	Michelle Gargar	02/03/2022		System Journal	Revaluation - 30/03/2021 @ \$2.536200 (Exit) - 22,407.868500 Units on hand (MGE0001AU)		1,958.44	(25,098.70)
30/03/2021	Michelle Gargar	02/03/2022		System Journal	Revaluation - 30/03/2021 @ \$1.410000 (Exit) - 30,004.800000 Units on hand (APN0008AU)		(3,987.64)	(29,086.34)
30/03/2021	Michelle Gargar	02/03/2022		System Journal	Revaluation - 30/03/2021 @ \$0.000000 - 0.000000 Units on hand (MAQ0404AU)		(4,707.73)	(33,794.07)
30/03/2021	Michelle Gargar	02/03/2022		System Journal	Revaluation - 30/03/2021 @ \$0.978900 (Exit) - 34,380.291200 Units on hand (ETL0015AU)		1,524.06	(32,270.01)
30/03/2021	Michelle Gargar	02/03/2022		System Journal	Revaluation - 30/03/2021 @ \$0.991400 (Exit) - 55,036.480000 Units on hand (ETL0018AU)		1,545.37	(30,724.64)
30/03/2021	Michelle Gargar	02/03/2022		System Journal	Revaluation - 30/03/2021 @ \$44.910000 (System Price) - 182.000000 Units on hand (BHP.AX)		(1,112.02)	(31,836.66)
30/03/2021	Michelle Gargar	02/03/2022		System Journal	Revaluation - 30/03/2021 @ \$0.000000 - 0.000000 Units on hand (CSA0038AU)		200.76	(31,635.90)
30/03/2021	Michelle Gargar	02/03/2022		System Journal	Revaluation - 30/03/2021 @ \$9.750000 (System Price) - 584.000000 Units on hand (SUN.AX)		(52.56)	(31,688.46)
30/03/2021	Michelle Gargar	02/03/2022		System Journal	Revaluation - 30/03/2021 @ \$0.000000 - 0.000000 Units on hand (PLA0004AU)		(1,171.79)	(32,860.25)
30/03/2021	Michelle Gargar	02/03/2022		System Journal	Revaluation - 30/03/2021 @ \$2.377400 (Exit) - 16,385.380000 Units on hand (RFA0819AU)		(5,099.13)	(37,959.38)
30/03/2021	Michelle Gargar	02/03/2022		System Journal	Revaluation - 30/03/2021 @ \$0.000000 -		2,236.25	(35,723.13)

Transaction Date	Transaction Source	Processed Date	Last Modified By	Transaction Type	Description	Units	Amount \$	Balance \$
					0.000000 Units on hand (MAQ0410AU)			
30/03/2021	Michelle Gargar	02/03/2022		System Journal	Revaluation - 30/03/2021 @ \$1.249500 (Exit) - 56,344.001100 Units on hand (WHT0039AU)		(7,104.98)	(42,828.11)
30/03/2021	Michelle Gargar	02/03/2022		System Journal	Revaluation - 30/03/2021 @ \$3.223300 (Exit) - 19,392.530000 Units on hand (MAQ0410AU)		(6,193.97)	(49,022.08)
30/03/2021	Michelle Gargar	02/03/2022		System Journal	Revaluation - 30/03/2021 @ \$1.731800 (Exit) - 40,044.356800 Units on hand (WHT0015AU)		(7,472.28)	(56,494.36)
30/03/2021	Michelle Gargar	02/03/2022		System Journal	Revaluation - 30/03/2021 @ \$0.000000 - 0.000000 Units on hand (BNT0101AU)		(1,384.99)	(57,879.35)
30/03/2021	Michelle Gargar	02/03/2022		System Journal	Revaluation - 30/03/2021 @ \$1.281300 (Exit) - 38,446.400000 Units on hand (MAQ0464AU)		(6,474.37)	(64,353.72)
30/03/2021	Michelle Gargar	02/03/2022		System Journal	Revaluation - 30/06/2020 @ \$0.056000 (Custom) - 28,721.950000 Units on hand (LMI0004AU)		(201.06)	(64,554.78)
30/03/2021	Michelle Gargar	02/03/2022		System Journal	Revaluation - 30/03/2021 @ \$1.088000 (Exit) - 47,800.958100 Units on hand (CSA0038AU)		(3,900.56)	(68,455.34)
30/03/2021	Michelle Gargar	02/03/2022		System Journal	Revaluation - 30/03/2021 @ \$0.000000 - 0.000000 Units on hand (FID0008AU)		121.87	(68,333.47)
30/03/2021	Michelle Gargar	02/03/2022		System Journal	Revaluation - 30/03/2021 @ \$36.436000 (Exit) - 2,008.050000 Units on hand (FID0008AU)		(7,620.55)	(75,954.02)
31/03/2021	Julie Chapman	31/03/2021		System Journal	Revaluation - 29/03/2021 @ \$1.018700 (Exit) - 24,495.394800 Units on hand (IOF0046AU)		1,146.38	(74,807.64)
31/03/2021	Julie Chapman	31/03/2021		System Journal	Revaluation - 29/03/2021 @ \$1.649000 (Exit) - 58,652.058400 Units on hand (HOW0035AU)		(13,916.56)	(88,724.20)
31/03/2021	Julie Chapman	31/03/2021		System Journal	Revaluation - 29/03/2021 @ \$5.153800 (Exit) - 13,342.940300 Units on hand (BNT0101AU)		(4,936.89)	(93,661.09)
31/03/2021	Julie Chapman	31/03/2021		System Journal	Revaluation - 31/03/2021 @ \$0.000000 - 0.000000 Units on hand (PPL0106AU)		1,755.97	(91,905.12)
31/03/2021	Julie Chapman	31/03/2021		System Journal	Revaluation - 29/03/2021 @ \$1.289400 (Exit) - 41,484.387000 Units on hand (LAZ0014AU)		833.83	(91,071.29)
31/03/2021	Julie Chapman	31/03/2021		System Journal	Revaluation - 29/03/2021 @ \$2.426100 (Exit) - 31,188.350000 Units on hand		(2,839.24)	(93,910.53)

Transaction Date	Transaction Source	Processed Date	Last Modified By	Transaction Type	Description	Units	Amount \$	Balance \$
					(MAQ0404AU)			
31/03/2021	Julie Chapman	31/03/2021		System Journal	Revaluation - 29/03/2021 @ \$2.213700 (Exit) - 30,554.360000 Units on hand (FRT0009AU)		(6,841.12)	(100,751.65)
31/03/2021	Julie Chapman	31/03/2021		System Journal	Revaluation - 26/03/2021 @ \$2.527500 (Exit) - 22,407.868500 Units on hand (MGE0001AU)		2,153.39	(98,598.26)
31/03/2021	Julie Chapman	31/03/2021		System Journal	Revaluation - 29/03/2021 @ \$1.412800 (Exit) - 30,004.800000 Units on hand (APN0008AU)		(4,071.65)	(102,669.91)
31/03/2021	Julie Chapman	31/03/2021		System Journal	Revaluation - 31/03/2021 @ \$0.000000 - 0.000000 Units on hand (MAQ0404AU)		(4,707.73)	(107,377.64)
31/03/2021	Julie Chapman	31/03/2021		System Journal	Revaluation - 29/03/2021 @ \$0.984000 (Exit) - 34,380.291200 Units on hand (ETL0015AU)		1,348.72	(106,028.92)
31/03/2021	Julie Chapman	31/03/2021		System Journal	Revaluation - 29/03/2021 @ \$0.992900 (Exit) - 55,036.480000 Units on hand (ETL0018AU)		1,462.82	(104,566.10)
31/03/2021	Julie Chapman	31/03/2021		System Journal	Revaluation - 30/03/2021 @ \$44.910000 (System Price) - 182.000000 Units on hand (BHP.AX)		(1,112.02)	(105,678.12)
31/03/2021	Julie Chapman	31/03/2021		System Journal	Revaluation - 31/03/2021 @ \$0.000000 - 0.000000 Units on hand (CSA0038AU)		200.76	(105,477.36)
31/03/2021	Julie Chapman	31/03/2021		System Journal	Revaluation - 30/03/2021 @ \$9.750000 (System Price) - 584.000000 Units on hand (SUN.AX)		(52.56)	(105,529.92)
31/03/2021	Julie Chapman	31/03/2021		System Journal	Revaluation - 31/03/2021 @ \$0.000000 - 0.000000 Units on hand (PLA0004AU)		(1,171.79)	(106,701.71)
31/03/2021	Julie Chapman	31/03/2021		System Journal	Revaluation - 29/03/2021 @ \$2.403400 (Exit) - 16,385.380000 Units on hand (RFA0819AU)		(5,525.15)	(112,226.86)
31/03/2021	Julie Chapman	31/03/2021		System Journal	Revaluation - 31/03/2021 @ \$0.000000 - 0.000000 Units on hand (MAQ0410AU)		2,236.25	(109,990.61)
31/03/2021	Julie Chapman	31/03/2021		System Journal	Revaluation - 29/03/2021 @ \$1.259900 (Exit) - 56,344.001100 Units on hand (WHT0039AU)		(7,690.96)	(117,681.57)
31/03/2021	Julie Chapman	31/03/2021		System Journal	Revaluation - 29/03/2021 @ \$3.221300 (Exit) - 19,392.530000 Units on hand (MAQ0410AU)		(6,155.19)	(123,836.76)
31/03/2021	Julie Chapman	31/03/2021		System Journal	Revaluation - 29/03/2021 @ \$1.722900 (Exit) - 40,044.356800 Units on hand (WHT0015AU)		(7,115.88)	(130,952.64)

Transaction Date	Transaction Source	Processed Date	Last Modified By	Transaction Type	Description	Units	Amount \$	Balance \$
31/03/2021	Julie Chapman	31/03/2021		System Journal	Revaluation - 31/03/2021 @ \$0.000000 - 0.000000 Units on hand (BNT0101AU)		(1,384.99)	(132,337.63)
31/03/2021	Julie Chapman	31/03/2021		System Journal	Revaluation - 29/03/2021 @ \$1.274100 (Exit) - 38,446.400000 Units on hand (MAQ0464AU)		(6,197.56)	(138,535.19)
31/03/2021	Julie Chapman	31/03/2021		System Journal	Revaluation - 30/06/2020 @ \$0.056000 (Custom) - 28,721.950000 Units on hand (LMI0004AU)		(201.06)	(138,736.25)
31/03/2021	Julie Chapman	31/03/2021		System Journal	Revaluation - 26/03/2021 @ \$1.086000 (Exit) - 47,800.958100 Units on hand (CSA0038AU)		(3,804.96)	(142,541.21)
31/03/2021	Julie Chapman	31/03/2021		System Journal	Revaluation - 31/03/2021 @ \$0.000000 - 0.000000 Units on hand (FID0008AU)		121.87	(142,419.34)
31/03/2021	Julie Chapman	31/03/2021		System Journal	Revaluation - 29/03/2021 @ \$36.777000 (Exit) - 2,008.050000 Units on hand (FID0008AU)		(8,305.29)	(150,724.63)
31/03/2021	Michelle Gargar	02/03/2022		System Journal	Revaluation - 31/03/2021 @ \$1.013400 (Exit) - 24,495.394800 Units on hand (IOF0046AU)		(1,143.93)	(151,868.56)
31/03/2021	Michelle Gargar	02/03/2022		System Journal	Revaluation - 31/03/2021 @ \$1.653100 (Exit) - 58,652.058400 Units on hand (HOW0035AU)		13,007.45	(138,861.11)
31/03/2021	Michelle Gargar	02/03/2022		System Journal	Revaluation - 31/03/2021 @ \$5.182100 (Exit) - 13,342.940300 Units on hand (BNT0101AU)		4,228.38	(134,632.73)
31/03/2021	Michelle Gargar	02/03/2022		System Journal	Revaluation - 31/03/2021 @ \$0.000000 - 0.000000 Units on hand (PPL0106AU)		(1,755.97)	(136,388.70)
31/03/2021	Michelle Gargar	02/03/2022		System Journal	Revaluation - 31/03/2021 @ \$1.287700 (Exit) - 41,484.387000 Units on hand (LAZ0014AU)		(1,120.08)	(137,508.78)
31/03/2021	Michelle Gargar	02/03/2022		System Journal	Revaluation - 31/03/2021 @ \$2.406200 (Exit) - 31,188.350000 Units on hand (MAQ0404AU)		3,338.25	(134,170.53)
31/03/2021	Michelle Gargar	02/03/2022		System Journal	Revaluation - 31/03/2021 @ \$2.232400 (Exit) - 30,554.360000 Units on hand (FRT0009AU)		6,508.08	(127,662.45)
31/03/2021	Michelle Gargar	02/03/2022		System Journal	Revaluation - 31/03/2021 @ \$2.535300 (Exit) - 22,407.868500 Units on hand (MGE0001AU)		(2,133.22)	(129,795.67)
31/03/2021	Michelle Gargar	02/03/2022		System Journal	Revaluation - 31/03/2021 @ \$1.427700 (Exit) - 30,004.800000 Units on hand (APN0008AU)		3,540.57	(126,255.10)

Transaction Date	Transaction Source	Processed Date	Last Modified By	Transaction Type	Description	Units	Amount \$	Balance \$
31/03/2021	Michelle Gargar	02/03/2022		System Journal	Revaluation - 31/03/2021 @ \$0.000000 - 0.000000 Units on hand (MAQ0404AU)		4,707.73	(121,547.37)
31/03/2021	Michelle Gargar	02/03/2022		System Journal	Revaluation - 31/03/2021 @ \$0.979000 (Exit) - 34,380.291200 Units on hand (ETL0015AU)		(1,352.16)	(122,899.53)
31/03/2021	Michelle Gargar	02/03/2022		System Journal	Revaluation - 31/03/2021 @ \$0.991200 (Exit) - 55,036.480000 Units on hand (ETL0018AU)		(1,451.81)	(124,351.34)
31/03/2021	Michelle Gargar	02/03/2022		System Journal	Revaluation - 31/03/2021 @ \$45.300000 (System Price) - 182.000000 Units on hand (BHP.AX)		1,041.04	(123,310.30)
31/03/2021	Michelle Gargar	02/03/2022		System Journal	Revaluation - 31/03/2021 @ \$0.000000 - 0.000000 Units on hand (CSA0038AU)		(200.76)	(123,511.06)
31/03/2021	Michelle Gargar	02/03/2022		System Journal	Revaluation - 31/03/2021 @ \$9.900000 (System Price) - 584.000000 Units on hand (SUN.AX)		(35.04)	(123,546.10)
31/03/2021	Michelle Gargar	02/03/2022		System Journal	Revaluation - 31/03/2021 @ \$0.000000 - 0.000000 Units on hand (PLA0004AU)		1,171.79	(122,374.31)
31/03/2021	Michelle Gargar	02/03/2022		System Journal	Revaluation - 31/03/2021 @ \$2.393900 (Exit) - 16,385.380000 Units on hand (RFA0819AU)		5,254.79	(117,119.52)
31/03/2021	Michelle Gargar	02/03/2022		System Journal	Revaluation - 31/03/2021 @ \$0.000000 - 0.000000 Units on hand (MAQ0410AU)		(2,236.25)	(119,355.77)
31/03/2021	Michelle Gargar	02/03/2022		System Journal	Revaluation - 31/03/2021 @ \$1.257900 (Exit) - 56,344.001100 Units on hand (WHT0039AU)		7,217.67	(112,138.10)
31/03/2021	Michelle Gargar	02/03/2022		System Journal	Revaluation - 31/03/2021 @ \$3.215400 (Exit) - 19,392.530000 Units on hand (MAQ0410AU)		6,308.39	(105,829.71)
31/03/2021	Michelle Gargar	02/03/2022		System Journal	Revaluation - 31/03/2021 @ \$1.715300 (Exit) - 40,044.356800 Units on hand (WHT0015AU)		7,776.61	(98,053.10)
31/03/2021	Michelle Gargar	02/03/2022		System Journal	Revaluation - 31/03/2021 @ \$0.000000 - 0.000000 Units on hand (BNT0101AU)		1,384.99	(96,668.11)
31/03/2021	Michelle Gargar	02/03/2022		System Journal	Revaluation - 31/03/2021 @ \$1.279400 (Exit) - 38,446.400000 Units on hand (MAQ0464AU)		6,270.61	(90,397.50)
31/03/2021	Michelle Gargar	02/03/2022		System Journal	Revaluation - 30/06/2020 @ \$0.056000 (Custom) - 28,721.950000 Units on hand (LMI0004AU)		201.06	(90,196.44)
31/03/2021	Michelle Gargar	02/03/2022		System Journal	Revaluation - 31/03/2021 @ \$1.088600 (Exit) - 47,800.958100 Units on hand		3,776.28	(86,420.16)

Transaction Date	Transaction Source	Processed Date	Last Modified By	Transaction Type	Description	Units	Amount \$	Balance \$
					(CSA0038AU)			
31/03/2021	Michelle Gargar	02/03/2022		System Journal	Revaluation - 31/03/2021 @ \$0.000000 - 0.000000 Units on hand (FID0008AU)		(121.87)	(86,542.03)
31/03/2021	Michelle Gargar	02/03/2022		System Journal	Revaluation - 31/03/2021 @ \$36.694800 (Exit) - 2,008.050000 Units on hand (FID0008AU)		7,785.61	(78,756.42)
30/04/2021	SYSTEM	29/04/2021		System Journal	Revaluation - 28/04/2021 @ \$1.016800 (Exit) - 24,495.394800 Units on hand (IOF0046AU)		46.54	(78,709.88)
30/04/2021	SYSTEM	29/04/2021		System Journal	Revaluation - 28/04/2021 @ \$1.702200 (Exit) - 58,652.058400 Units on hand (HOW0035AU)		(3,120.29)	(81,830.17)
30/04/2021	SYSTEM	29/04/2021		System Journal	Revaluation - 28/04/2021 @ \$5.605900 (Exit) - 13,342.940300 Units on hand (BNT0101AU)		(6,032.34)	(87,862.51)
30/04/2021	SYSTEM	29/04/2021		System Journal	Revaluation - 28/04/2021 @ \$1.311700 (Exit) - 41,484.387000 Units on hand (LAZ0014AU)		(925.10)	(88,787.61)
30/04/2021	SYSTEM	29/04/2021		System Journal	Revaluation - 28/04/2021 @ \$2.452500 (Exit) - 31,188.350000 Units on hand (MAQ0404AU)		(823.37)	(89,610.98)
30/04/2021	SYSTEM	29/04/2021		System Journal	Revaluation - 27/04/2021 @ \$2.334600 (Exit) - 30,554.360000 Units on hand (FRT0009AU)		(3,694.02)	(93,305.00)
30/04/2021	SYSTEM	29/04/2021		System Journal	Revaluation - 27/04/2021 @ \$2.625200 (Exit) - 22,407.868500 Units on hand (MGE0001AU)		(2,189.25)	(95,494.25)
30/04/2021	SYSTEM	29/04/2021		System Journal	Revaluation - 27/04/2021 @ \$1.450200 (Exit) - 30,004.800000 Units on hand (APN0008AU)		(1,122.18)	(96,616.43)
30/04/2021	SYSTEM	29/04/2021		System Journal	Revaluation - 28/04/2021 @ \$0.986600 (Exit) - 34,380.291200 Units on hand (ETL0015AU)		(89.39)	(96,705.82)
30/04/2021	SYSTEM	29/04/2021		System Journal	Revaluation - 28/04/2021 @ \$0.994300 (Exit) - 55,036.480000 Units on hand (ETL0018AU)		(77.05)	(96,782.87)
30/04/2021	SYSTEM	29/04/2021		System Journal	Revaluation - 29/04/2021 @ \$48.660000 (System Price) - 182.000000 Units on hand (BHP.AX)		(682.50)	(97,465.37)
30/04/2021	SYSTEM	29/04/2021		System Journal	Revaluation - 29/04/2021 @ \$10.640000 (System Price) - 584.000000 Units on hand (SUN.AX)		(519.76)	(97,985.13)

Transaction Date	Transaction Source	Processed Date	Last Modified By	Transaction Type	Description	Units	Amount \$	Balance \$
30/04/2021	SYSTEM	29/04/2021		System Journal	Revaluation - 28/04/2021 @ \$2.525800 (Exit) - 16,385.380000 Units on hand (RFA0819AU)		(2,005.57)	(99,990.70)
30/04/2021	SYSTEM	29/04/2021		System Journal	Revaluation - 28/04/2021 @ \$1.271400 (Exit) - 56,344.001100 Units on hand (WHT0039AU)		(647.95)	(100,638.65)
30/04/2021	SYSTEM	29/04/2021		System Journal	Revaluation - 28/04/2021 @ \$3.302500 (Exit) - 19,392.530000 Units on hand (MAQ0410AU)		(1,574.67)	(102,213.32)
30/04/2021	SYSTEM	29/04/2021		System Journal	Revaluation - 28/04/2021 @ \$1.790000 (Exit) - 40,044.356800 Units on hand (WHT0015AU)		(2,686.98)	(104,900.30)
30/04/2021	SYSTEM	29/04/2021		System Journal	Revaluation - 28/04/2021 @ \$1.310800 (Exit) - 38,446.400000 Units on hand (MAQ0464AU)		(1,410.98)	(106,311.28)
30/04/2021	SYSTEM	29/04/2021		System Journal	Revaluation - 27/04/2021 @ \$1.077500 (Exit) - 47,800.958100 Units on hand (CSA0038AU)		406.31	(105,904.97)
30/04/2021	SYSTEM	29/04/2021		System Journal	Revaluation - 28/04/2021 @ \$38.646500 (Exit) - 2,008.050000 Units on hand (FID0008AU)		(3,754.05)	(109,659.02)
04/05/2021	Bank Data Service	23/02/2022	michelle@pamilyaacco	Bank Statement	MIML 1 87757 14268 50 (MAQ0410AU)		(29,635.66)	(139,294.68)
04/05/2021	SYSTEM	23/02/2022	untants.com.au	System Journal	Unrealised Gain writeback as at 04/05/2021		29,486.34	(109,808.34)
30/06/2021	Michelle Gargar	02/03/2022		System Journal	(MAQ0410AU) Revaluation - 30/06/2021 @ \$1.072200 (Custom) - 24,495.394800 Units on hand (IOF0046AU)		(1,486.87)	(111,295.21)
30/06/2021	Michelle Gargar	02/03/2022		System Journal	Revaluation - 30/06/2021 @ \$1.653500 (Custom) - 73,248.041600 Units on hand (HOW0035AU)		3,962.37	(107,332.84)
30/06/2021	Michelle Gargar	02/03/2022		System Journal	Revaluation - 30/06/2021 @ \$5.428700 (Custom) - 13,342.940300 Units on hand (BNT0101AU)		2,741.97	(104,590.87)
30/06/2021	Michelle Gargar	02/03/2022		System Journal	Revaluation - 30/06/2021 @ \$1.346200 (Custom) - 48,986.262000 Units on hand (LAZ0014AU)		(1,600.76)	(106,191.63)
30/06/2021	Michelle Gargar	02/03/2022		System Journal	Revaluation - 30/06/2021 @ \$2.438600 (Custom) - 43,417.770000 Units on hand (MAQ0404AU)		(9.79)	(106,201.42)
30/06/2021	Michelle Gargar	02/03/2022		System Journal	Revaluation - 30/06/2021 @ \$2.421500 (Custom) - 30,554.360000 Units on hand		(2,083.81)	(108,285.23)

Transaction Date	Transaction Source	Processed Date	Last Modified By	Transaction Type	Description	Units	Amount \$	Balance \$
					(FRT0009AU)			
30/06/2021	Michelle Gargar	02/03/2022		System Journal	Revaluation - 30/06/2021 @ \$2.687600 (Custom) - 41,426.506800 Units on hand (MGE0001AU)		(2,337.96)	(110,623.19)
30/06/2021	Michelle Gargar	02/03/2022		System Journal	Revaluation - 30/06/2021 @ \$1.535200 (Custom) - 43,625.990000 Units on hand (APN0008AU)		(3,014.59)	(113,637.78)
30/06/2021	Michelle Gargar	02/03/2022		System Journal	Revaluation - 30/06/2021 @ \$0.994400 (Custom) - 54,647.822600 Units on hand (ETL0015AU)		(594.09)	(114,231.87)
30/06/2021	Michelle Gargar	02/03/2022		System Journal	Revaluation - 30/06/2021 @ \$0.998400 (Custom) - 95,290.077700 Units on hand (ETL0018AU)		(508.40)	(114,740.27)
30/06/2021	Michelle Gargar	02/03/2022		System Journal	Revaluation - 30/06/2021 @ \$48.570000 (System Price) - 182.000000 Units on hand (BHP.AX)		87.36	(114,652.91)
30/06/2021	Michelle Gargar	02/03/2022		System Journal	Revaluation - 30/06/2021 @ \$11.110000 (System Price) - 584.000000 Units on hand (SUN.AX)		(186.88)	(114,839.79)
30/06/2021	Michelle Gargar	02/03/2022		System Journal	Revaluation - 30/06/2021 @ \$0.946700 (Custom) - 31,529.164500 Units on hand (HOW0098AU)		151.34	(114,688.45)
30/06/2021	Michelle Gargar	02/03/2022		System Journal	Revaluation - 30/06/2021 @ \$2.338700 (Custom) - 16,385.380000 Units on hand (RFA0819AU)		2,910.04	(111,778.41)
30/06/2021	Michelle Gargar	02/03/2022		System Journal	Revaluation - 30/06/2021 @ \$1.314300 (Custom) - 76,005.817900 Units on hand (WHT0039AU)		(3,371.38)	(115,149.79)
30/06/2021	Michelle Gargar	02/03/2022		System Journal	Revaluation - 30/06/2021 @ \$0.000000 -		(114.42)	(115,264.21)
30/06/2021	Michelle Gargar	02/03/2022		System Journal	0.000000 Units on hand (MAQ0410AU) Revaluation - 30/06/2021 @ \$1.856800 (Custom) - 40,044.356800 Units on hand (WHT0015AU)		(2,979.29)	(118,243.50)
30/06/2021	Michelle Gargar	02/03/2022		System Journal	Revaluation - 30/06/2021 @ \$1.164800 (Custom) - 38,446.400000 Units on hand (MAQ0464AU)		5,816.93	(112,426.57)
30/06/2021	Michelle Gargar	02/03/2022		System Journal	Revaluation - 30/06/2021 @ \$0.040000 (Custom) - 28,721.950000 Units on hand (LMI0004AU)		459.55	(111,967.02)
30/06/2021	Michelle Gargar	02/03/2022		System Journal	Revaluation - 30/06/2021 @ \$1.049800 (Custom) - 47,800.958100 Units on hand (CSA0038AU)		1,448.36	(110,518.66)

Balance	Amount \$	Units	Description	Transaction Type	Last Modified By	Processed Date	Transaction Source	Transaction Date
(111,453.77)	(935.11)		Revaluation - 30/06/2021 @ \$39.031500 (Custom) - 2,648.480000 Units on hand (FID0008AU)	System Journal		02/03/2022	Michelle Gargar	30/06/2021
(111,453.77)	(111,453.77)							
							<u>ed (25000)</u>	nterest Receive
							<u>605 (MBL960895605)</u>	Macquarie #56
(3.10)	(3.10)		MACQUARIE CMA INTEREST PAID INTR 73	Bank Statement		24/08/2020	Bank Data Service	31/07/2020
(6.33)	(3.23)		MACQUARIE CMA INTEREST PAID INTR 73	Bank Statement		01/09/2020	Bank Data Service	31/08/2020
(9.41)	(3.08)		MACQUARIE CMA INTEREST PAID INTR 73	Bank Statement		01/10/2020	Bank Data Service	30/09/2020
(25.98)	(16.57)		MACQUARIE CMA INTEREST PAID INTR 73	Bank Statement		01/01/2021	Bank Data Service	31/12/2020
(33.49)	(7.51)		MACQUARIE CMA INTEREST PAID INTR 73	Bank Statement		30/01/2021	Bank Data Service	29/01/2021
(38.92)	(5.43)		MACQUARIE CMA INTEREST PAID INTR 73	Bank Statement		28/02/2021	Bank Data Service	26/02/2021
(72.36)	(33.44)		MACQUARIE CMA INTEREST PAID INTR 73	Bank Statement	michelle@pamilyaacco untants.com.au	24/08/2021	Bank Data Service	30/04/2021
(88.69)	(16.33)		MACQUARIE CMA INTEREST PAID INTR 73	Bank Statement	michelle@pamilyaacco untants.com.au	24/08/2021	Bank Data Service	31/05/2021
(97.77)	(9.08)		MACQUARIE CMA INTEREST PAID INTR 73	Bank Statement	michelle@pamilyaacco untants.com.au	24/08/2021	Bank Data Service	30/06/2021
(97.77)	(97.77)							
							ees (30100)	ccountancy Fe
							Fees (30100)	Accountancy F
2,306.25	2,306.25		TRANSACT FUNDS TFR TO SUPERANNUATION PRO TD	Bank Statement		03/02/2021	Bank Data Service	04/02/2021
2,475.00	168.75		amend the GST claimed on annual accounting fees	General Journal	michelle@pamilyaacco untants.com.au	02/03/2022	michelle@pamilyaacco untants.com.au	01/04/2021
6,325.00	3,850.00		SP TAX & ACC IN#2838 2859 DT	Bank Statement	michelle@pamilyaacco untants.com.au	24/08/2021	Bank Data Service	19/04/2021
6,655.00	330.00		FUNDS TFR TO FINANCIAL PROFESSIONALS DD	Bank Statement	michelle@pamilyaacco untants.com.au	02/03/2022	Bank Data Service	03/05/2021
6,655.00	6,655.00							
							<u>Costs (30200)</u>	dministration (
							<u>Costs (30200)</u>	Administration
275.00	275.00		TRANSACT FUNDS TFR TO	Bank Statement		03/02/2021	Bank Data Service	04/02/2021

Transaction Date	Transaction Source	Processed Date	Last Modified By	Transaction Type	Description	Units	Amount \$	Balance \$
					SUPERANNUATION PRO TD			
13/04/2021	Bank Data Service	24/08/2021	michelle@pamilyaacco untants.com.au	Bank Statement	FUNDS TFR TO FINANCIAL PROFESSIONALS DD		462.00	737.00
19/04/2021	Bank Data Service	24/08/2021	michelle@pamilyaacco untants.com.au	Bank Statement	SP TAX & ACC IN#2838 2859 DT		2,870.00	3,607.00
							3,607.00	3,607.00
	<u>ory Levy (30400)</u>							
ATO Supervis	<u>sory Levy (30400)</u>							
19/04/2021	Bank Data Service	19/04/2021		Bank Statement	ATO ATO007000014313809 50		259.00	259.00
							259.00	259.00
Auditor's Remu	<u>ineration (30700)</u>							
Auditor's Ren	nuneration (30700)							
04/02/2021	Bank Data Service	03/02/2021		Bank Statement	TRANSACT FUNDS TFR TO SUPERANNUATION PRO TD		495.00	495.00
01/04/2021	michelle@pamilyaacco untants.com.au	02/03/2022	michelle@pamilyaacco untants.com.au	General Journal	amend the GST claimed on annual accounting fees		0.00	495.00
	unano.oom.aa		unanto.com.au				495.00	495.00
Investment Exp	<u>enses (37500)</u>							
Investment E	<u>xpenses (00003)</u>							
15/07/2020	Bank Data Service	28/01/2021	tax@finprof.com.au	Bank Statement	JUNE 2020 IMS FEE DT		3,312.07	3,312.07
15/10/2020	Bank Data Service	28/01/2021	tax@finprof.com.au	Bank Statement	30 SEPTEMBER 2020 IMS FEE DT		3,341.48	6,653.55
15/01/2021	Bank Data Service	15/01/2021		Bank Statement	DECEMBER 2020 IMS FEE DT		3,426.02	10,079.57
01/04/2021	michelle@pamilyaacco untants.com.au	02/03/2022	michelle@pamilyaacco untants.com.au	General Journal	amend amounts not posted correctly in the period up to closure - GST for prior year not accounted for in the prior year		(5,137.00)	4,942.57
15/04/2021	Bank Data Service	23/02/2022	michelle@pamilyaacco untants.com.au	Bank Statement	MARCH 2021 IMS FEE DT		4,031.23	8,973.80
							8,973.80	8,973.80
Investment P	rofessionals Fees (00005)	)						
18/05/2021	Bank Data Service	24/08/2021	michelle@pamilyaacco	Bank Statement	IP PLACEMENT FEE INV#10285 DT		4,520.25	4,520.25
			untants.com.au				4,520.25	4,520.25
							, -	, <del>-</del>

Transaction Date	Transaction Source	Processed Date	Last Modified By	Transaction Type	Description	Units	Amount \$	Balance \$
Pensions Paid	<u>(41600)</u>							
(Pensions Pa	id) O'Sullivan, Judith - Pe	ension (ABP (30,	/06/2009)) (O'SJUD00001)	<u>P)</u>				
15/07/2020	Bank Data Service	24/08/2020	tax@finprof.com.au	Bank Statement	PP TO TE & JJ OSULLIVAN 46		4,713.00	4,713.00
14/08/2020	Bank Data Service	26/03/2021	tax@finprof.com.au	Bank Statement	PP TO TE & JJ OSULLIVAN 46		4,713.00	9,426.00
15/09/2020	Bank Data Service	15/09/2020		Bank Statement	PP TO TE & JJ OSULLIVAN 46		4,713.00	14,139.00
15/10/2020	Bank Data Service	16/10/2020		Bank Statement	PP TO TE & JJ OSULLIVAN 46		4,713.00	18,852.00
13/11/2020	Bank Data Service	13/11/2020		Bank Statement	PP TO TE & JJ OSULLIVAN 46		4,713.00	23,565.00
15/12/2020	Bank Data Service	15/12/2020		Bank Statement	PP TO TE & JJ OSULLIVAN 46		4,713.00	28,278.00
15/01/2021	Bank Data Service	15/01/2021		Bank Statement	PP TO TE & JJ OSULLIVAN 46		4,713.00	32,991.00
15/02/2021	Bank Data Service	15/02/2021		Bank Statement	PP TO TE & JJ OSULLIVAN 46		4,713.00	37,704.00
15/03/2021	Bank Data Service	15/03/2021		Bank Statement	PP TO TE & JJ OSULLIVAN 46		4,713.00	42,417.00
15/04/2021	Bank Data Service	02/03/2022	michelle@pamilyaacco untants.com.au	Bank Statement	PP TO TE & JJ OSULLIVAN 46		3,750.00	46,167.00
23/04/2021	Bank Data Service	02/03/2022	michelle@pamilyaacco untants.com.au	Bank Statement	TRANSACT FUNDS TFR TO TE AND JJ O'SULLIV TD		10,000.00	56,167.00
14/05/2021	Bank Data Service	24/08/2021	michelle@pamilyaacco untants.com.au	Bank Statement	PP TO TE & JJ OSULLIVAN 46		4,713.00	60,880.00
							60,880.00	60,880.00
(Pensions Pa	id) O'Sullivan, Terence -	Pension (ABP ((	01/07/2007)) (O'STER0000	<u>01P)</u>				
15/07/2020	Bank Data Service	24/08/2020	tax@finprof.com.au	Bank Statement	PP TO TE & JJ OSULLIVAN 46		1,650.00	1,650.00
14/08/2020	Bank Data Service	26/03/2021	tax@finprof.com.au	Bank Statement	PP TO TE & JJ OSULLIVAN 46		1,650.00	3,300.00
15/09/2020	Bank Data Service	15/09/2020		Bank Statement	PP TO TE & JJ OSULLIVAN 46		1,650.00	4,950.00
15/10/2020	Bank Data Service	16/10/2020		Bank Statement	PP TO TE & JJ OSULLIVAN 46		1,650.00	6,600.00
13/11/2020	Bank Data Service	13/11/2020		Bank Statement	PP TO TE & JJ OSULLIVAN 46		2,525.00	9,125.00
15/12/2020	Bank Data Service	15/12/2020		Bank Statement	PP TO TE & JJ OSULLIVAN 46		2,787.00	11,912.00
15/01/2021	Bank Data Service	15/01/2021		Bank Statement	PP TO TE & JJ OSULLIVAN 46		2,787.00	14,699.00
15/02/2021	Bank Data Service	15/02/2021		Bank Statement	PP TO TE & JJ OSULLIVAN 46		2,787.00	17,486.00
15/03/2021	Bank Data Service	15/03/2021		Bank Statement	PP TO TE & JJ OSULLIVAN 46		2,787.00	20,273.00
15/04/2021	Bank Data Service	02/03/2022	michelle@pamilyaacco untants.com.au	Bank Statement	PP TO TE & JJ OSULLIVAN 46		3,750.00	24,023.00
23/04/2021	Bank Data Service	02/03/2022	michelle@pamilyaac	Bank Statement	TRANSACT FUNDS TFR TO TE AND JJ		10,000.00	34,023.00

Transaction Date	Transaction Source	Processed Date	Last Modified By	Transaction Type	Description	Units	Amount \$	Balance \$
			countants.com.au		O'SULLIV TD			
14/05/2021	Bank Data Service	24/08/2021	michelle@pamilyaacc untants.com.au	o Bank Statement	PP TO TE & JJ OSULLIVAN 46		2,787.00	36,810.00
			unanis.com.au				36,810.00	36,810.00
<u>(Pensions Pa</u>	id) O'Sullivan, Terence -	Pension (ABP (	09/01/2015)) (O'STER00	<u>003P)</u>				
15/07/2020	Bank Data Service	24/08/2020	tax@finprof.com.au	Bank Statement	PP TO TE & JJ OSULLIVAN 46		1,137.00	1,137.00
14/08/2020	Bank Data Service	26/03/2021	tax@finprof.com.au	Bank Statement	PP TO TE & JJ OSULLIVAN 46		1,137.00	2,274.00
15/09/2020	Bank Data Service	15/09/2020		Bank Statement	PP TO TE & JJ OSULLIVAN 46		1,137.00	3,411.00
15/10/2020	Bank Data Service	16/10/2020		Bank Statement	PP TO TE & JJ OSULLIVAN 46		1,137.00	4,548.00
13/11/2020	Bank Data Service	13/11/2020		Bank Statement	PP TO TE & JJ OSULLIVAN 46		262.00	4,810.00
							4,810.00	4,810.00
<u>(Pensions Pa</u>	id) O'Sullivan, Terence -	Pension (Accou	nt Based Pension 3) (O'S	STER00076P)				
15/06/2021	Bank Data Service	24/08/2021	michelle@pamilyaacc untants.com.au	o Bank Statement	PP TO TE & JJ OSULLIVAN 46		7,500.00	7,500.00
							7,500.00	7,500.00
	ransfers Out (46000)	Christing loop	Assumulation (LIOM/CLI	200014)				
	d/Transfers Out) Howes, (		,	- F			5 500 44	
01/04/2021	tax@finprof.com.au	12/04/2021	tax@finprof.com.au	Bank Statement	Christina Howes - Rollover to Hesta		5,529.41	5,529.41
							5,529.41	5,529.41
ncome Tax Ex								
Income Tax E	<u>Expense (48500)</u>							
30/03/2021	Michelle Gargar	25/04/2022		System Journal	Create Entries - Franking Credits Adjustment - 30/03/2021		(185.49)	(185.49)
30/06/2021	Michelle Gargar	26/04/2022		System Journal	Create Entries - Franking Credits Adjustment - 30/06/2021		(3,344.11)	(3,529.60)
							(3,529.60)	(3,529.60)
Profit/Loss Allo	ocation Account (49000)							
Profit/Loss Al	location Account (49000)							
15/07/2020	SYSTEM	28/01/2021		System Journal	System Member Journals		(4,713.00)	(4,713.00)
15/07/2020	SYSTEM	28/01/2021		System Journal	System Member Journals		(1,650.00)	(6,363.00)

Transaction Date	Transaction Source	Processed Date	Last Modified By	Transaction Type	Description	Units	Amount \$	Balance \$
15/07/2020	SYSTEM	28/01/2021		System Journal	System Member Journals		(1,137.00)	(7,500.00)
31/07/2020	tax@finprof.com.au	24/08/2020	tax@finprof.com.au	System Journal	Profit/Loss Allocation - 31/07/2020		(3,222.46)	(10,722.46)
31/07/2020	tax@finprof.com.au	24/08/2020	tax@finprof.com.au	System Journal	Profit/Loss Allocation - 31/07/2020		(9,203.88)	(19,926.34)
31/07/2020	tax@finprof.com.au	24/08/2020	tax@finprof.com.au	System Journal	Profit/Loss Allocation - 31/07/2020		(64.74)	(19,991.08)
31/07/2020	tax@finprof.com.au	24/08/2020	tax@finprof.com.au	System Journal	Profit/Loss Allocation - 31/07/2020		(2,223.35)	(22,214.43)
14/08/2020	SYSTEM	26/03/2021		System Journal	System Member Journals		(4,713.00)	(26,927.43)
14/08/2020	SYSTEM	26/03/2021		System Journal	System Member Journals		(1,650.00)	(28,577.43)
14/08/2020	SYSTEM	26/03/2021		System Journal	System Member Journals		(1,137.00)	(29,714.43)
24/08/2020	tax@finprof.com.au	24/08/2020	tax@finprof.com.au	System Journal	Profit/Loss Allocation - 24/08/2020		4,119.97	(25,594.46)
24/08/2020	tax@finprof.com.au	24/08/2020	tax@finprof.com.au	System Journal	Profit/Loss Allocation - 24/08/2020		11,767.31	(13,827.15)
24/08/2020	tax@finprof.com.au	24/08/2020	tax@finprof.com.au	System Journal	Profit/Loss Allocation - 24/08/2020		82.77	(13,744.38)
24/08/2020	tax@finprof.com.au	24/08/2020	tax@finprof.com.au	System Journal	Profit/Loss Allocation - 24/08/2020		2,842.59	(10,901.79)
15/09/2020	SYSTEM	26/03/2021		System Journal	System Member Journals		(4,713.00)	(15,614.79)
15/09/2020	SYSTEM	26/03/2021		System Journal	System Member Journals		(1,650.00)	(17,264.79)
15/09/2020	SYSTEM	26/03/2021		System Journal	System Member Journals		(1,137.00)	(18,401.79)
15/10/2020	SYSTEM	26/03/2021		System Journal	System Member Journals		(4,713.00)	(23,114.79)
15/10/2020	SYSTEM	26/03/2021		System Journal	System Member Journals		(1,650.00)	(24,764.79)
15/10/2020	SYSTEM	26/03/2021		System Journal	System Member Journals		(1,137.00)	(25,901.79)
13/11/2020	SYSTEM	26/03/2021		System Journal	System Member Journals		(4,713.00)	(30,614.79)
13/11/2020	SYSTEM	26/03/2021		System Journal	System Member Journals		(2,525.00)	(33,139.79)
13/11/2020	SYSTEM	26/03/2021		System Journal	System Member Journals		(262.00)	(33,401.79)
15/12/2020	SYSTEM	26/03/2021		System Journal	System Member Journals		(4,713.00)	(38,114.79)
15/12/2020	SYSTEM	26/03/2021		System Journal	System Member Journals		(2,787.00)	(40,901.79)
15/01/2021	SYSTEM	26/03/2021		System Journal	System Member Journals		(4,713.00)	(45,614.79)
15/01/2021	SYSTEM	26/03/2021		System Journal	System Member Journals		(2,787.00)	(48,401.79)
15/02/2021	SYSTEM	26/03/2021		System Journal	System Member Journals		(4,713.00)	(53,114.79)
15/02/2021	SYSTEM	26/03/2021		System Journal	System Member Journals		(2,787.00)	(55,901.79)
15/03/2021	SYSTEM	26/03/2021		System Journal	System Member Journals		(4,713.00)	(60,614.79)
15/03/2021	SYSTEM	26/03/2021		System Journal	System Member Journals		(2,787.00)	(63,401.79)

Transaction Date	Transaction Source	Processed Date	Last Modified By	Transaction Type	Description	Units	Amount \$	Balance \$
29/03/2021	SYSTEM	31/03/2021		System Journal	System Member Journals		300,000.00	236,598.21
30/03/2021	Michelle Gargar	25/04/2022		System Journal	Create Entries - Profit/Loss Allocation - 30/03/2021		165.19	236,763.40
30/03/2021	Michelle Gargar	25/04/2022		System Journal	Create Entries - Profit/Loss Allocation - 30/03/2021		15,426.00	252,189.40
30/03/2021	Michelle Gargar	25/04/2022		System Journal	Create Entries - Profit/Loss Allocation - 30/03/2021		10,921.35	263,110.75
30/03/2021	Michelle Gargar	25/04/2022		System Journal	Create Entries - Profit/Loss Allocation - 30/03/2021		44,117.00	307,227.75
30/03/2021	Michelle Gargar	25/04/2022		System Journal	Create Entries - Profit/Loss Allocation - 30/03/2021		357.40	307,585.15
31/03/2021	Michelle Gargar	25/04/2022		System Journal	Create Entries - Profit/Loss Allocation - 31/03/2021		0.28	307,585.43
31/03/2021	Michelle Gargar	25/04/2022		System Journal	Create Entries - Profit/Loss Allocation - 31/03/2021		466.88	308,052.31
31/03/2021	Michelle Gargar	25/04/2022		System Journal	Create Entries - Profit/Loss Allocation - 31/03/2021		964.31	309,016.62
31/03/2021	Michelle Gargar	25/04/2022		System Journal	Create Entries - Profit/Loss Allocation - 31/03/2021		1,359.44	310,376.06
31/03/2021	Michelle Gargar	25/04/2022		System Journal	Create Entries - Profit/Loss Allocation - 31/03/2021		11.49	310,387.55
31/03/2021	Michelle Gargar	25/04/2022		System Journal	Create Entries - Profit allocation adjustment - 31/03/2021		(165.47)	310,222.08
31/03/2021	Michelle Gargar	25/04/2022		System Journal	Create Entries - Profit allocation adjustment - 31/03/2021		513.22	310,735.30
31/03/2021	Michelle Gargar	25/04/2022		System Journal	Create Entries - Profit allocation adjustment - 31/03/2021		615.84	311,351.14
31/03/2021	Michelle Gargar	25/04/2022		System Journal	Create Entries - Profit allocation adjustment - 31/03/2021		(964.31)	310,386.83
31/03/2021	Michelle Gargar	25/04/2022		System Journal	Create Entries - Profit allocation adjustment - 31/03/2021		0.72	310,387.55
01/04/2021	SYSTEM	12/04/2021		System Journal	System Member Journals		(5,529.41)	304,858.14
15/04/2021	SYSTEM	02/03/2022		System Journal	System Member Journals		(3,750.00)	301,108.14
15/04/2021	SYSTEM	02/03/2022		System Journal	System Member Journals		(3,750.00)	297,358.14
23/04/2021	SYSTEM	02/03/2022		System Journal	System Member Journals		(10,000.00)	287,358.14
23/04/2021	SYSTEM	02/03/2022		System Journal	System Member Journals		(10,000.00)	277,358.14
14/05/2021	SYSTEM	24/08/2021		System Journal	System Member Journals		(2,787.00)	274,571.14
14/05/2021	SYSTEM	24/08/2021		System Journal	System Member Journals		(4,713.00)	269,858.14

Transaction Date	Transaction Source	Processed Date	Last Modified By	Transaction Type	Description	Units	Amount \$	Balance \$
15/06/2021	SYSTEM	24/08/2021		System Journal	System Member Journals		(7,500.00)	262,358.14
30/06/2021	Michelle Gargar	26/04/2022		System Journal	Create Entries - Profit/Loss Allocation - 30/06/2021		11,617.59	273,975.73
30/06/2021	Michelle Gargar	26/04/2022		System Journal	Create Entries - Profit/Loss Allocation - 30/06/2021		25,164.28	299,140.01
30/06/2021	Michelle Gargar	26/04/2022		System Journal	Create Entries - Profit/Loss Allocation - 30/06/2021		34,931.66	334,071.67
							334,071.67	334,071.67
Opening Balan	<u>ce (50010)</u>							
(Opening Bal	ance) Howes, Christina J	ean - Accumulat	ion (HOWCHR00001A)					
01/07/2020	Opening Balance				Opening Balance			(5,048.52)
01/07/2020	86306	26/03/2021		System Journal	Close Period Journal		(93.25)	(5,141.77)
							(93.25)	(5,141.77)
(Opening Bal	ance) O'Sullivan, Judith -	Pension (ABP (	30/06/2009)) (O'SJUD00	<u>0001P)</u>				
01/07/2020	Opening Balance				Opening Balance			(714,114.72)
01/07/2020	86306	26/03/2021		System Journal	Close Period Journal		59,112.52	(655,002.20)
							59,112.52	(655,002.20)
(Opening Bal	ance) O'Sullivan, Terence	e - Pension (ABF	<u> (01/07/2007)) (O'STER</u>	<u>R00001P)</u>				
01/07/2020	Opening Balance				Opening Balance			(250,091.82)
01/07/2020	86306	26/03/2021		System Journal	Close Period Journal		19,635.13	(230,456.69)
							19,635.13	(230,456.69)
(Opening Bal	ance) O'Sullivan, Terence	e - Pension (ABF	<u> (09/01/2015)) (O'STER</u>	<u>R00003P)</u>				
01/07/2020	Opening Balance				Opening Balance			(172,476.92)
01/07/2020	86306	26/03/2021		System Journal	Close Period Journal		12,073.36	(160,403.56)
							12,073.36	(160,403.56)
<u>Contributions (</u>	(52420)							
(Contributions	<u>s) O'Sullivan, Terence - A</u>	ccumulation (O'	STER00002A)					
29/03/2021	SYSTEM	31/03/2021		System Journal	System Member Journals		(300,000.00)	(300,000.00)
							(300,000.00)	(300,000.00)

Transaction Date	Transaction Source	Processed Date	Last Modified By	Transaction Type	Description	Units	Amount \$	Balance \$
are of Profit/(	Loss) (53100)							
(Share of Prof	it/(Loss)) Howes, Christir	na Jean - Accum	nulation (HOWCHR0000	<u>1A)</u>				
01/07/2020	Opening Balance				Opening Balance			(93.25)
01/07/2020	86306	26/03/2021		System Journal	Close Period Journal		93.25	0.00
31/07/2020	tax@finprof.com.au	24/08/2020	tax@finprof.com.au	System Journal	Profit/Loss Allocation - 31/07/2020		64.74	64.74
24/08/2020	tax@finprof.com.au	24/08/2020	tax@finprof.com.au	System Journal	Profit/Loss Allocation - 24/08/2020		(82.77)	(18.03)
30/03/2021	Michelle Gargar	25/04/2022		System Journal	Create Entries - Profit/Loss Allocation - 30/03/2021		(357.40)	(375.43)
31/03/2021	Michelle Gargar	25/04/2022		System Journal	Create Entries - Profit/Loss Allocation - 31/03/2021		(11.49)	(386.92)
31/03/2021	Michelle Gargar	25/04/2022		System Journal	Create Entries - Profit allocation adjustment - 31/03/2021		(0.72)	(387.64)
							(294.39)	(387.64)
(Share of Prof	it/(Loss)) O'Sullivan, Jud	ith - Pension (Al	<u>3P (30/06/2009)) (O'SJU</u>	<u>D00001P)</u>				
01/07/2020	Opening Balance				Opening Balance			(12,378.51)
01/07/2020	86306	26/03/2021		System Journal	Close Period Journal		12,378.51	0.00
31/07/2020	tax@finprof.com.au	24/08/2020	tax@finprof.com.au	System Journal	Profit/Loss Allocation - 31/07/2020		9,203.88	9,203.88
24/08/2020	tax@finprof.com.au	24/08/2020	tax@finprof.com.au	System Journal	Profit/Loss Allocation - 24/08/2020		(11,767.31)	(2,563.43)
30/03/2021	Michelle Gargar	25/04/2022		System Journal	Create Entries - Profit/Loss Allocation - 30/03/2021		(44,117.00)	(46,680.43)
31/03/2021	Michelle Gargar	25/04/2022		System Journal	Create Entries - Profit/Loss Allocation - 31/03/2021		(1,359.44)	(48,039.87)
30/06/2021	Michelle Gargar	26/04/2022		System Journal	Create Entries - Profit/Loss Allocation - 30/06/2021		(34,931.66)	(82,971.53)
							(70,593.02)	(82,971.53)
(Share of Prof	it/(Loss)) O'Sullivan, Tere	ence - Pension (	ABP (01/07/2007)) (O'S	<u>TER00001P)</u>				
01/07/2020	Opening Balance				Opening Balance			(4,353.01)
01/07/2020	86306	26/03/2021		System Journal	Close Period Journal		4,353.01	0.00
31/07/2020	tax@finprof.com.au	24/08/2020	tax@finprof.com.au	System Journal	Profit/Loss Allocation - 31/07/2020		3,222.46	3,222.46
24/08/2020	tax@finprof.com.au	24/08/2020	tax@finprof.com.au	System Journal	Profit/Loss Allocation - 24/08/2020		(4,119.97)	(897.51)
30/03/2021	Michelle Gargar	25/04/2022		System Journal	Create Entries - Profit/Loss Allocation - 30/03/2021		(15,426.00)	(16,323.51)

For The Period 01 July 2020 - 30 June 2021

Transaction Date	Transaction Source	Processed Date	Last Modified By	Transaction Type	Description	Units Amou	nt Balance \$ \$
31/03/2021	Michelle Gargar	25/04/2022		System Journal	Create Entries - Profit/Loss Allocation - 31/03/2021	(466.	38) (16,790.39)
31/03/2021	Michelle Gargar	25/04/2022		System Journal	Create Entries - Profit allocation adjustment - 31/03/2021	(513.	22) (17,303.61)
30/06/2021	Michelle Gargar	26/04/2022		System Journal	Create Entries - Profit/Loss Allocation - 30/06/2021	(11,617.	59) (28,921.20)
						(24,568.	19) (28,921.20)
(Share of Prot	fit/(Loss)) O'Sullivan, Ter	ence - Accumul	ation (O'STER00002A)				
30/03/2021	Michelle Gargar	25/04/2022		System Journal	Create Entries - Profit/Loss Allocation - 30/03/2021	(165.	19) (165.19)
31/03/2021	Michelle Gargar	25/04/2022		System Journal	Create Entries - Profit/Loss Allocation - 31/03/2021	(0.	28) (165.47)
31/03/2021	Michelle Gargar	25/04/2022		System Journal	Create Entries - Profit allocation adjustment - 31/03/2021	165	47 0.00
						C	00 0.00
(Share of Prot	fit/(Loss)) O'Sullivan, Ter	ence - Pension	(ABP (09/01/2015)) (O'S	<u>TER00003P)</u>			
01/07/2020	Opening Balance				Opening Balance		(3,015.76)
01/07/2020	86306	26/03/2021		System Journal	Close Period Journal	3,015	76 0.00
31/07/2020	tax@finprof.com.au	24/08/2020	tax@finprof.com.au	System Journal	Profit/Loss Allocation - 31/07/2020	2,223	35 2,223.35
24/08/2020	tax@finprof.com.au	24/08/2020	tax@finprof.com.au	System Journal	Profit/Loss Allocation - 24/08/2020	(2,842.	59) (619.24)
30/03/2021	Michelle Gargar	25/04/2022		System Journal	Create Entries - Profit/Loss Allocation - 30/03/2021	(10,921.	35) (11,540.59)
31/03/2021	Michelle Gargar	25/04/2022		System Journal	Create Entries - Profit allocation adjustment - 31/03/2021	(615.	34) (12,156.43)
						(9,140.	67) (12,156.43)
(Share of Pro	fit/(Loss)) O'Sullivan, Ter	ence - Pension	(Account Based Pension	3) (O'STER00076P)			
31/03/2021	Michelle Gargar	25/04/2022		System Journal	Create Entries - Profit/Loss Allocation - 31/03/2021	(964.	31) (964.31)
31/03/2021	Michelle Gargar	25/04/2022		System Journal	Create Entries - Profit allocation adjustment - 31/03/2021	964	31 0.00
30/06/2021	Michelle Gargar	26/04/2022		System Journal	Create Entries - Profit/Loss Allocation - 30/06/2021	(25,164.	28) (25,164.28)
						(25,164.	28) (25,164.28)

#### Pensions Paid (54160)

(Pensions Paid) O'Sullivan, Judith - Pension (ABP (30/06/2009)) (O'SJUD00001P)

Transaction Date	Transaction Source	Processed Date	Last Modified By	Transaction Type	Description	Units Amount \$	Balance \$
01/07/2020	Opening Balance				Opening Balance		71,491.03
01/07/2020	86306	26/03/2021		System Journal	Close Period Journal	(71,491.03)	0.00
15/07/2020	SYSTEM	28/01/2021		System Journal	System Member Journals	4,713.00	4,713.00
14/08/2020	SYSTEM	26/03/2021		System Journal	System Member Journals	4,713.00	9,426.00
15/09/2020	SYSTEM	26/03/2021		System Journal	System Member Journals	4,713.00	14,139.00
15/10/2020	SYSTEM	26/03/2021		System Journal	System Member Journals	4,713.00	18,852.00
13/11/2020	SYSTEM	26/03/2021		System Journal	System Member Journals	4,713.00	23,565.00
15/12/2020	SYSTEM	26/03/2021		System Journal	System Member Journals	4,713.00	28,278.00
15/01/2021	SYSTEM	26/03/2021		System Journal	System Member Journals	4,713.00	32,991.00
15/02/2021	SYSTEM	26/03/2021		System Journal	System Member Journals	4,713.00	37,704.00
15/03/2021	SYSTEM	26/03/2021		System Journal	System Member Journals	4,713.00	42,417.00
15/04/2021	SYSTEM	02/03/2022		System Journal	System Member Journals	3,750.00	46,167.00
23/04/2021	SYSTEM	02/03/2022		System Journal	System Member Journals	10,000.00	56,167.00
14/05/2021	SYSTEM	24/08/2021		System Journal	System Member Journals	4,713.00	60,880.00
						(10,611.03)	60,880.00
<u>(Pensions Pa</u>	iid) O'Sullivan, Terence -	Pension (ABP ((	01/07/2007)) (O'STER00	<u>0001P)</u>			
01/07/2020	Opening Balance				Opening Balance		23,988.14
01/07/2020	86306	26/03/2021		System Journal	Close Period Journal	(23,988.14)	0.00
15/07/2020	SYSTEM	28/01/2021		System Journal	System Member Journals	1,650.00	1,650.00
4 4 100 10000	SYSTEM						
14/08/2020	OTOTEM	26/03/2021		System Journal	System Member Journals	1,650.00	3,300.00
14/08/2020 15/09/2020	SYSTEM	26/03/2021 26/03/2021		System Journal	System Member Journals System Member Journals	1,650.00 1,650.00	-
						,	4,950.00
15/09/2020	SYSTEM	26/03/2021		System Journal	System Member Journals	1,650.00	4,950.00 6,600.00
15/09/2020 15/10/2020	SYSTEM SYSTEM	26/03/2021 26/03/2021		System Journal System Journal	System Member Journals System Member Journals	1,650.00 1,650.00	4,950.00 6,600.00 9,125.00
15/09/2020 15/10/2020 13/11/2020	SYSTEM SYSTEM SYSTEM	26/03/2021 26/03/2021 26/03/2021		System Journal System Journal System Journal	System Member Journals System Member Journals System Member Journals	1,650.00 1,650.00 2,525.00	4,950.00 6,600.00 9,125.00 11,912.00
15/09/2020 15/10/2020 13/11/2020 15/12/2020	SYSTEM SYSTEM SYSTEM SYSTEM	26/03/2021 26/03/2021 26/03/2021 26/03/2021		System Journal System Journal System Journal System Journal	System Member Journals System Member Journals System Member Journals System Member Journals	1,650.00 1,650.00 2,525.00 2,787.00	4,950.00 6,600.00 9,125.00 11,912.00 14,699.00
15/09/2020 15/10/2020 13/11/2020 15/12/2020 15/01/2021	SYSTEM SYSTEM SYSTEM SYSTEM SYSTEM	26/03/2021 26/03/2021 26/03/2021 26/03/2021 26/03/2021		System Journal System Journal System Journal System Journal System Journal	System Member Journals System Member Journals System Member Journals System Member Journals System Member Journals	1,650.00 1,650.00 2,525.00 2,787.00 2,787.00	4,950.00 6,600.00 9,125.00 11,912.00 14,699.00 17,486.00
15/09/2020 15/10/2020 13/11/2020 15/12/2020 15/01/2021 15/02/2021	SYSTEM SYSTEM SYSTEM SYSTEM SYSTEM	26/03/2021 26/03/2021 26/03/2021 26/03/2021 26/03/2021 26/03/2021		System Journal System Journal System Journal System Journal System Journal	System Member Journals System Member Journals System Member Journals System Member Journals System Member Journals System Member Journals	1,650.00 1,650.00 2,525.00 2,787.00 2,787.00 2,787.00	3,300.00 4,950.00 6,600.00 9,125.00 11,912.00 14,699.00 17,486.00 20,273.00 24,023.00

For The Period 01 July 2020 - 30 June 2021

Transaction Date	Transaction Source	Processed Date	Last Modified By	Transaction Type	Description	Units Amount \$	Balance \$
14/05/2021	SYSTEM	24/08/2021		System Journal	System Member Journals	2,787.00	36,810.00
						12,821.86	36,810.00
(Pensions Pa	id) O'Sullivan, Terence -	Pension (ABP (C	9/01/2015)) (O'STER0	<u>0003P)</u>			
01/07/2020	Opening Balance				Opening Balance		15,089.12
01/07/2020	86306	26/03/2021		System Journal	Close Period Journal	(15,089.12)	0.00
15/07/2020	SYSTEM	28/01/2021		System Journal	System Member Journals	1,137.00	1,137.00
14/08/2020	SYSTEM	26/03/2021		System Journal	System Member Journals	1,137.00	2,274.00
15/09/2020	SYSTEM	26/03/2021		System Journal	System Member Journals	1,137.00	3,411.00
15/10/2020	SYSTEM	26/03/2021		System Journal	System Member Journals	1,137.00	4,548.00
13/11/2020	SYSTEM	26/03/2021		System Journal	System Member Journals	262.00	4,810.00
						(10,279.12)	4,810.00
(Pensions Pa	id) O'Sullivan, Terence -	Pension (Accour	nt Based Pension 3) (O	STER00076P)			
15/06/2021	SYSTEM	24/08/2021		System Journal	System Member Journals	7,500.00	7,500.00
						7,500.00	7,500.00
Benefits Paid/T	ransfers Out (54500)						
(Benefits Paid	d/Transfers Out) Howes,	Christina Jean -	Accumulation (HOWCH	IR00001A)			
01/04/2021	SYSTEM	12/04/2021	,	System Journal	System Member Journals	5,529.41	5,529.41
0.00.000	0.0.1					5,529.41	5,529.41
nternal Transfe	ars In (56100)					0,0_0111	0,020111
	. ,	naa Aaaumulat					
	sfers In) O'Sullivan, Tere		<u>ion (USTER00002A)</u>	- ··· ·		·····	<i></i>
31/03/2021	tax@finprof.com.au	31/03/2021		General Journal	Commutation	(167,749.99)	(167,749.99)
						(167,749.99)	(167,749.99)
(Internal Tran	sfers In) O'Sullivan, Tere	nce - Pension (A	Account Based Pension	<u>3) (O'STER00076P)</u>			
31/03/2021	tax@finprof.com.au	31/03/2021		General Journal	New Pension Member	(467,749.99)	(467,749.99)
						(467,749.99)	(467,749.99)
nternal Transfe	ers Out (57100)						

(Internal Transfers Out) O'Sullivan, Terence - Accumulation (O'STER00002A)

Transaction Date	Transaction Source	Processed Date	Last Modified By	Transaction Type	Description	Units	Amount \$	Balance \$
31/03/2021	tax@finprof.com.au	31/03/2021		General Journal	New Pension Member		467,749.99	467,749.99
							467,749.99	467,749.99
(Internal Trans	<u>sfers Out) O'Sullivan, Ter</u>	rence - Pension	(ABP (09/01/2015)) (O'ST	<u>ER00003P)</u>				
31/03/2021	tax@finprof.com.au	31/03/2021		General Journal	Commutation		167,749.99	167,749.99
							167,749.99	167,749.99
ank Accounts	<u>(60400)</u>							
Macquarie #5	<u>605 (MBL960895605)</u>							
01/07/2020	Opening Balance				Opening Balance			54,946.25
07/07/2020	Bank Data Service	24/08/2020	tax@finprof.com.au	Bank Statement	FRANKLIN TEMPLET FT0003473977 50		3,663.77	58,610.02
09/07/2020	Bank Data Service	24/08/2020	tax@finprof.com.au	Bank Statement	MIML 1 87757 13693 50		3,949.25	62,559.27
09/07/2020	Bank Data Service	24/08/2020	tax@finprof.com.au	Bank Statement	MIML 1 87757 13695 50		6,155.17	68,714.44
09/07/2020	Bank Data Service	24/08/2020	tax@finprof.com.au	Bank Statement	MIML 1 87757 13696 50		749.47	69,463.91
10/07/2020	Bank Data Service	26/03/2021	tax@finprof.com.au	Bank Statement	PIMCO Funds 300130143 DVND 56		514.22	69,978.13
10/07/2020	Bank Data Service	28/01/2021	tax@finprof.com.au	Bank Statement	PIMCO Funds 300130143 DVND 56		1,091.13	71,069.26
10/07/2020	Bank Data Service	02/03/2022	michelle@pamilyaacco untants.com.au	Bank Statement	RBC IST Distr aubqB26G00000872 DVND 56		571.67	71,640.93
10/07/2020	Bank Data Service	24/08/2020	tax@finprof.com.au	Bank Statement	RBC IST Distr aubqB26G00000903 DVND 56		472.97	72,113.90
10/07/2020	Bank Data Service	24/08/2020	tax@finprof.com.au	Bank Statement	APNFM LTD CLRACC AREIT04111 Distrib 50		208.68	72,322.58
14/07/2020	Bank Data Service	24/08/2020	tax@finprof.com.au	Bank Statement	MAGELLAN MAGELLAN0000986235 50 [Amount Receivable ref 170800076]		2,352.82	74,675.40
14/07/2020	Bank Data Service	24/08/2020	tax@finprof.com.au	Bank Statement	SGH SGH0000999658 50		72.91	74,748.31
14/07/2020	Bank Data Service	02/03/2022	michelle@pamilyaacco untants.com.au	Bank Statement	FPSL DISTRIBUTIO FPL DI 400216884 50		352.58	75,100.89
14/07/2020	Bank Data Service	24/08/2020	tax@finprof.com.au	Bank Statement	C-PLATINUM INVEST PIF 20518CPAMdis20 50		2,053.03	77,153.92
15/07/2020	Bank Data Service	24/08/2020	tax@finprof.com.au	Bank Statement	PP TO TE & JJ OSULLIVAN 46		(7,500.00)	69,653.92
15/07/2020	Bank Data Service	28/01/2021	tax@finprof.com.au	Bank Statement	JUNE 2020 IMS FEE DT		(3,554.42)	66,099.50
15/07/2020	Bank Data Service	28/01/2021	tax@finprof.com.au	Bank Statement	LAZARD DD025 DOSULLIVA-00 50 [Amount Receivable ref 170843729]		4,395.68	70,495.18
15/07/2020	Bank Data Service	24/08/2020	tax@finprof.com.au	Bank Statement	RBC IST Distr aubqB26G0000091C DVND 56		7,297.03	77,792.21
15/07/2020	Bank Data Service	24/08/2020	tax@finprof.com.au	Bank Statement	Janus Henderson 200084077 DVND 56		464.44	78,256.65
16/07/2020	Bank Data Service	26/03/2021	tax@finprof.com.au	Bank Statement	FIL RESPONSIBLE FIL0003480421 50		3,222.10	81,478.75

Transaction Date	Transaction Source	Processed Date	Last Modified By	Transaction Type	Description	Units	Amount \$	Balance \$
31/07/2020	Bank Data Service	24/08/2020		Bank Statement	MACQUARIE CMA INTEREST PAID INTR 73		3.10	81,481.85
07/08/2020	Bank Data Service	02/03/2022	michelle@pamilyaacco untants.com.au	Bank Statement	FPSL DISTRIBUTIO FPL DI 400216884 50		139.29	81,621.14
10/08/2020	Bank Data Service	02/03/2022	michelle@pamilyaacco untants.com.au	Bank Statement	APNFM LTD CLRACC AREIT04111 Distrib 50		208.68	81,829.82
14/08/2020	Bank Data Service	26/03/2021	tax@finprof.com.au	Bank Statement	PP TO TE & JJ OSULLIVAN 46		(7,500.00)	74,329.82
31/08/2020	Bank Data Service	01/09/2020		Bank Statement	MACQUARIE CMA INTEREST PAID INTR 73		3.23	74,333.05
04/09/2020	Bank Data Service	02/03/2022	michelle@pamilyaacco untants.com.au	Bank Statement	FPSL DISTRIBUTIO FPL DI 400216884 50		141.02	74,474.07
10/09/2020	Bank Data Service	02/03/2022	michelle@pamilyaacco untants.com.au	Bank Statement	APNFM LTD CLRACC AREIT04111 Distrib 50		208.68	74,682.75
15/09/2020	Bank Data Service	15/09/2020		Bank Statement	PP TO TE & JJ OSULLIVAN 46		(7,500.00)	67,182.75
22/09/2020	Bank Data Service	23/09/2020		Bank Statement	BHP GROUP DIV AF382/00866372 DVND 56 [System Matched Income Data]		137.33	67,320.08
28/09/2020	Bank Data Service	28/09/2020		Bank Statement	PLATINUM INVEST PLAT20518PIF CWDL 50		43,512.38	110,832.46
29/09/2020	Bank Data Service	30/09/2020		Bank Statement	SGH SGH0002062274 50		32,636.58	143,469.04
30/09/2020	Bank Data Service	30/09/2020		Bank Statement	PIMCO AUSTRALIAN BOND FUND - WHOLESALE C DD		(10,000.00)	133,469.04
30/09/2020	Bank Data Service	30/09/2020		Bank Statement	PIMCO GLOBAL BOND FUND - WHOLESALE CLASS DD		(15,000.00)	118,469.04
30/09/2020	Bank Data Service	30/09/2020		Bank Statement	IFP GLOBAL FRANCHISE FUND DD		(15,000.00)	103,469.04
30/09/2020	Bank Data Service	30/09/2020		Bank Statement	FPL WHOLESALE AP FPL DD 400276557 13		(15,000.00)	88,469.04
30/09/2020	Bank Data Service	01/10/2020		Bank Statement	MACQUARIE CMA INTEREST PAID INTR 73		3.08	88,472.12
05/10/2020	Bank Data Service	02/03/2022	michelle@pamilyaacco untants.com.au	Bank Statement	PIMCO Funds 300130143 DVND 56		276.72	88,748.84
05/10/2020	Bank Data Service	02/03/2022	michelle@pamilyaacco untants.com.au	Bank Statement	PIMCO Funds 300130143 DVND 56		576.09	89,324.93
06/10/2020	Bank Data Service	02/03/2022	michelle@pamilyaacco untants.com.au	Bank Statement	LAZARD DD025 DOSULLIVA-00 50		326.82	89,651.75
07/10/2020	Bank Data Service	02/03/2022	michelle@pamilyaacco untants.com.au	Bank Statement	RBC IST Distr aubqB26G00000954 DVND 56 [System Matched Income Data]		1,339.52	90,991.27
07/10/2020	Bank Data Service	02/03/2022	michelle@pamilyaacco untants.com.au	Bank Statement	RBC IST Distr aubqB26G0000096D DVND 56 [System Matched Income Data]		62.51	91,053.78
08/10/2020	Bank Data Service	02/03/2022	michelle@pamilyaacco untants.com.au		Janus Henderson 200084077 DVND 56		358.78	91,412.56
08/10/2020	Bank Data Service	02/03/2022	michelle@pamilyaacco untants.com.au	Bank Statement	FPSL DISTRIBUTIO FPL DI 400216884 50		142.46	91,555.02

Transaction Date	Transaction Source	Processed Date	Last Modified By	Transaction Type	Description	Units	Amount \$	Balance \$
12/10/2020	Bank Data Service	02/03/2022	michelle@pamilyaacco untants.com.au	Bank Statement	FPL DISTRIBUTION FPL DI 400276557 50		422.70	91,977.72
12/10/2020	Bank Data Service	02/03/2022	michelle@pamilyaacco untants.com.au	Bank Statement	APNFM LTD CLRACC AREIT04111 Distrib 50		208.68	92,186.40
15/10/2020	Bank Data Service	16/10/2020		Bank Statement	PP TO TE & JJ OSULLIVAN 46		(7,500.00)	84,686.40
15/10/2020	Bank Data Service	28/01/2021	tax@finprof.com.au	Bank Statement	30 SEPTEMBER 2020 IMS FEE DT		(3,585.98)	81,100.42
21/10/2020	Bank Data Service	22/10/2020		Bank Statement	SUN FINAL DIV 001250990572 DVND 56		56.80	81,157.22
06/11/2020	Bank Data Service	02/03/2022	michelle@pamilyaacco untants.com.au	Bank Statement	FPSL DISTRIBUTIO FPL DI 400216884 50		142.67	81,299.89
10/11/2020	Bank Data Service	02/03/2022	michelle@pamilyaacco untants.com.au	Bank Statement	APNFM LTD CLRACC AREIT04111 Distrib 50		208.68	81,508.57
13/11/2020	Bank Data Service	13/11/2020		Bank Statement	PP TO TE & JJ OSULLIVAN 46		(7,500.00)	74,008.57
13/11/2020	Bank Data Service	02/03/2022	michelle@pamilyaacco untants.com.au	Bank Statement	FIL RESPONSIBLE FIL0003573979 50 [System Matched Income Data]		511.92	74,520.49
16/11/2020	Bank Data Service	02/03/2022	michelle@pamilyaacco untants.com.au	Bank Statement	BT SWT C13864529 50		819.27	75,339.76
19/11/2020	Bank Data Service	02/03/2022	michelle@pamilyaacco untants.com.au	Bank Statement	MAGELLAN MAGELLAN0002114129 50 [System Matched Income Data]		1,093.50	76,433.26
07/12/2020	Bank Data Service	02/03/2022	michelle@pamilyaacco untants.com.au	Bank Statement	FPSL DISTRIBUTIO FPL DI 400216884 50		143.50	76,576.76
10/12/2020	Bank Data Service	02/03/2022	michelle@pamilyaacco untants.com.au	Bank Statement	APNFM LTD CLRACC AREIT04111 Distrib 50		208.68	76,785.44
15/12/2020	Bank Data Service	15/12/2020		Bank Statement	PP TO TE & JJ OSULLIVAN 46		(7,500.00)	69,285.44
31/12/2020	Bank Data Service	01/01/2021		Bank Statement	MACQUARIE CMA INTEREST PAID INTR 73		16.57	69,302.01
06/01/2021	Bank Data Service	02/03/2022	michelle@pamilyaacco untants.com.au	Bank Statement	PIMCO Funds 300130143 DVND 56		226.78	69,528.79
06/01/2021	Bank Data Service	02/03/2022	michelle@pamilyaacco untants.com.au	Bank Statement	PIMCO Funds 300130143 DVND 56		832.32	70,361.11
08/01/2021	Bank Data Service	02/03/2022	michelle@pamilyaacco untants.com.au	Bank Statement	LAZARD DD025 DOSULLIVA-00 50		171.29	70,532.40
08/01/2021	Bank Data Service	02/03/2022	michelle@pamilyaacco untants.com.au	Bank Statement	RBC IST Distr aubqB26G0000099F DVND 56 [System Matched Income Data]		377.82	70,910.22
08/01/2021	Bank Data Service	02/03/2022	michelle@pamilyaacco untants.com.au	Bank Statement	Janus Henderson 200084077 DVND 56		118.27	71,028.49
11/01/2021	Bank Data Service	02/03/2022	michelle@pamilyaacco untants.com.au	Bank Statement	APNFM LTD CLRACC AREIT04111 Distrib 50		208.68	71,237.17
11/01/2021	Bank Data Service	02/03/2022	michelle@pamilyaacco untants.com.au	Bank Statement	FPSL DISTRIBUTIO FPL DI 400216884 50		146.40	71,383.57

Transaction Date	Transaction Source	Processed Date	Last Modified By	Transaction Type	Description	Units	Amount \$	Balance \$
12/01/2021	Bank Data Service	02/03/2022	michelle@pamilyaacco untants.com.au	Bank Statement	MIML 1 87757 14077 50		105.28	71,488.85
13/01/2021	Bank Data Service	02/03/2022	michelle@pamilyaacco untants.com.au	Bank Statement	FPL DISTRIBUTION FPL DI 400276557 50		124.99	71,613.84
15/01/2021	Bank Data Service	15/01/2021		Bank Statement	PP TO TE & JJ OSULLIVAN 46		(7,500.00)	64,113.84
15/01/2021	Bank Data Service	15/01/2021		Bank Statement	DECEMBER 2020 IMS FEE DT		(3,676.71)	60,437.13
15/01/2021	Bank Data Service	02/03/2022	michelle@pamilyaaccc untants.com.au	Bank Statement	RBC IST Distr aubqB26G000009C3 DVND 56		711.25	61,148.38
29/01/2021	Bank Data Service	30/01/2021		Bank Statement	MACQUARIE CMA INTEREST PAID INTR 73		7.51	61,155.89
04/02/2021	Bank Data Service	03/02/2021		Bank Statement	TRANSACT FUNDS TFR TO SUPERANNUATION PRO TD		(3,245.00)	57,910.89
05/02/2021	Bank Data Service	02/03/2022	michelle@pamilyaacco untants.com.au	Bank Statement	FPSL DISTRIBUTIO FPL DI 400216884 50		147.79	58,058.68
10/02/2021	Bank Data Service	10/02/2021		Bank Statement	ATO ATO563642644801001 50		6,042.00	64,100.68
10/02/2021	Bank Data Service	02/03/2022	michelle@pamilyaaccc untants.com.au	Bank Statement	APNFM LTD CLRACC AREIT04111 Distrib 50		208.68	64,309.36
15/02/2021	Bank Data Service	15/02/2021		Bank Statement	PP TO TE & JJ OSULLIVAN 46		(7,500.00)	56,809.36
26/02/2021	Bank Data Service	28/02/2021		Bank Statement	MACQUARIE CMA INTEREST PAID INTR 73		5.43	56,814.79
05/03/2021	Bank Data Service	02/03/2022	michelle@pamilyaaccc untants.com.au	Bank Statement	FPSL DISTRIBUTIO FPL DI 400216884 50		148.76	56,963.55
10/03/2021	Bank Data Service	02/03/2022	michelle@pamilyaacco untants.com.au	Bank Statement	APNFM LTD CLRACC AREIT04111 Distrib 50		208.68	57,172.23
15/03/2021	Bank Data Service	15/03/2021		Bank Statement	PP TO TE & JJ OSULLIVAN 46		(7,500.00)	49,672.23
23/03/2021	Bank Data Service	23/03/2021		Bank Statement	BHP GROUP DIV AI383/00864464 DVND 56 [System Matched Income Data]		238.67	49,910.90
29/03/2021	Bank Data Service	29/03/2021		Bank Statement	SAME DAY DEPOSIT J J OSullivan RD [SAME DAY DEPOSIT J J OSullivan RD - Downsizer contribution]		300,000.00	349,910.90
01/04/2021	Bank Data Service	02/04/2021		Bank Statement	SUN INTERIM DIV 001255869850 DVND 56		147.68	350,058.58
01/04/2021	tax@finprof.com.au	12/04/2021	tax@finprof.com.au	Bank Statement	Christina Howes - Rollover to Hesta		(5,529.41)	344,529.17
07/04/2021	Bank Data Service	02/03/2022	michelle@pamilyaaccc untants.com.au	Bank Statement	PIMCO Funds 300130143 DVND 56		27.89	344,557.06
08/04/2021	Bank Data Service	02/03/2022	michelle@pamilyaaccc untants.com.au	Bank Statement	LAZARD DD025 DOSULLIVA-00 50 [System Matched Income Data]		68.50	344,625.56
08/04/2021	Bank Data Service	02/03/2022	michelle@pamilyaaccc untants.com.au	Bank Statement	RBC IST Distr aubqB26G000009FF DVND 56		2.24	344,627.80
09/04/2021	Bank Data Service	02/03/2022	michelle@pamilyaacco untants.com.au	Bank Statement	RBC IST Distr aubqB26G00000A30 DVND 56 [System Matched Income Data]		1,454.80	346,082.60

Transaction Date	Transaction Source	Processed Date	Last Modified By	Transaction Type	Description	Units	Amount \$	Balance \$
09/04/2021	Bank Data Service	02/03/2022	michelle@pamilyaacco untants.com.au	Bank Statement	Janus Henderson 200084077 DVND 56		130.08	346,212.68
12/04/2021	Bank Data Service	02/03/2022	michelle@pamilyaacco untants.com.au	Bank Statement	FIL RESPONSIBLE FIL0003690223 50		102.24	346,314.92
12/04/2021	Bank Data Service	02/03/2022	michelle@pamilyaacco untants.com.au	Bank Statement	APNFM LTD CLRACC AREIT04111 Distrib 50		208.68	346,523.60
12/04/2021	Bank Data Service	02/03/2022	michelle@pamilyaacco untants.com.au	Bank Statement	FPSL DISTRIBUTIO FPL DI 400216884 50		431.93	346,955.53
13/04/2021	Bank Data Service	24/08/2021	michelle@pamilyaacco untants.com.au	Bank Statement	FUNDS TFR TO FINANCIAL PROFESSIONALS DD		(462.00)	346,493.53
13/04/2021	Bank Data Service	02/03/2022	michelle@pamilyaacco untants.com.au	Bank Statement	FPL DISTRIBUTION FPL DI 400276557 50		558.65	347,052.18
15/04/2021	Bank Data Service	02/03/2022	michelle@pamilyaacco untants.com.au	Bank Statement	PP TO TE & JJ OSULLIVAN 46		(7,500.00)	339,552.18
15/04/2021	Bank Data Service	23/02/2022	michelle@pamilyaacco untants.com.au	Bank Statement	MARCH 2021 IMS FEE DT		(4,326.20)	335,225.98
16/04/2021	Bank Data Service	02/03/2022	michelle@pamilyaacco untants.com.au	Bank Statement	RBC IST Distr aubqB26G00000A4E DVND 56		256.75	335,482.73
19/04/2021	Bank Data Service	24/08/2021	michelle@pamilyaacco untants.com.au	Bank Statement	SP TAX & ACC IN#2838 2859 DT		(6,930.00)	328,552.73
19/04/2021	Bank Data Service	19/04/2021		Bank Statement	ATO ATO007000014313809 50		3,843.50	332,396.23
20/04/2021	Bank Data Service	02/03/2022	michelle@pamilyaacco untants.com.au	Bank Statement	TRANSACT FUNDS TFR TO HESTA TD - transferred twice??		(5,529.41)	326,866.82
21/04/2021	Bank Data Service	02/03/2022	michelle@pamilyaacco untants.com.au	Bank Statement	RETURNED TRANSFER 14413615 SMSF 50		5,529.41	332,396.23
23/04/2021	Bank Data Service	02/03/2022	michelle@pamilyaacco untants.com.au	Bank Statement	TRANSACT FUNDS TFR TO TE AND JJ O'SULLIV TD		(20,000.00)	312,396.23
28/04/2021	Bank Data Service	28/04/2021		Bank Statement	ATO ATO563642644801001 50		419.00	312,815.23
30/04/2021	Bank Data Service	24/08/2021	michelle@pamilyaacco untants.com.au	Bank Statement	MACQUARIE CMA INTEREST PAID INTR 73		33.44	312,848.67
03/05/2021	Bank Data Service	02/03/2022	michelle@pamilyaacco untants.com.au	Bank Statement	FUNDS TFR TO FINANCIAL PROFESSIONALS DD		(330.00)	312,518.67
04/05/2021	Bank Data Service	23/02/2022	michelle@pamilyaacco untants.com.au	Bank Statement	FIDELITY AUSTRALIAN EQUITIES FUND DD		(25,000.00)	287,518.67
04/05/2021	Bank Data Service	23/02/2022	michelle@pamilyaacco untants.com.au	Bank Statement	PLATO AUSTRALIAN SHARES INCOME FUND DD		(25,000.00)	262,518.67
04/05/2021	Bank Data Service	23/02/2022	michelle@pamilyaacco untants.com.au	Bank Statement	MAGELLAN GLOBAL FUND DD		(50,000.00)	212,518.67
04/05/2021	Bank Data Service	23/02/2022	michelle@pamilyaacco untants.com.au	Bank Statement	LAZARD GLOBAL LISTED INFRASTRUCTURE FUND DD		(10,000.00)	202,518.67

For The Period 01 July 2020 - 30 June 2021

Transaction Date	Transaction Source	Processed Date	Last Modified By	Transaction Type	Description	Units	Amount \$	Balance \$
04/05/2021	Bank Data Service	23/02/2022	michelle@pamilyaacco untants.com.au	Bank Statement	IFP GLOBAL FRANCHISE FUND DD		(30,000.00)	172,518.67
04/05/2021	Bank Data Service	23/02/2022	michelle@pamilyaacco untants.com.au	Bank Statement	MIML 1 87757 14268 50		64,193.15	236,711.82
04/05/2021	Bank Data Service	23/02/2022	michelle@pamilyaacco untants.com.au	Bank Statement	APN Funds Manage AREIT04111 13		(20,000.00)	216,711.82
05/05/2021	Bank Data Service	23/02/2022	michelle@pamilyaacco untants.com.au	Bank Statement	FPL WHOLESALE AP FPL DD 400276557 13		(25,000.00)	191,711.82
05/05/2021	Bank Data Service	23/02/2022	michelle@pamilyaacco untants.com.au	Bank Statement	FPL WHOLESALE AP FPL DD 400334240 13		(30,000.00)	161,711.82
05/05/2021	Bank Data Service	23/02/2022	michelle@pamilyaacco untants.com.au	Bank Statement	RETURNED TRANSFER OSULLIVANFAMILYSUP 50		25,000.00	186,711.82
10/05/2021	Bank Data Service	02/03/2022	michelle@pamilyaacco untants.com.au	Bank Statement	APNFM LTD CLRACC AREIT04111 Distrib 50		208.68	186,920.50
11/05/2021	Bank Data Service	02/03/2022	michelle@pamilyaacco untants.com.au	Bank Statement	FPSL DISTRIBUTIO FPL DI 400216884 50		438.69	187,359.19
14/05/2021	Bank Data Service	24/08/2021	michelle@pamilyaacco untants.com.au	Bank Statement	PP TO TE & JJ OSULLIVAN 46		(7,500.00)	179,859.19
17/05/2021	Bank Data Service	23/02/2022	michelle@pamilyaacco untants.com.au	Bank Statement	PIMCO AUSTRALIAN BOND FUND WHOLESALE DD		(20,000.00)	159,859.19
17/05/2021	Bank Data Service	23/02/2022	michelle@pamilyaacco untants.com.au	Bank Statement	PIMCO GLOBAL BOND FUND WHOLESALE CLASS DD		(40,000.00)	119,859.19
18/05/2021	Bank Data Service	24/08/2021	michelle@pamilyaacco untants.com.au	Bank Statement	IP PLACEMENT FEE INV#10285 DT		(4,851.00)	115,008.19
20/05/2021	Bank Data Service	23/02/2022	michelle@pamilyaacco untants.com.au	Bank Statement	FUNDS TFR TO PINNACLE APPLICATION DD		(25,000.00)	90,008.19
31/05/2021	Bank Data Service	24/08/2021	michelle@pamilyaacco untants.com.au	Bank Statement	MACQUARIE CMA INTEREST PAID INTR 73		16.33	90,024.52
07/06/2021	Bank Data Service	02/03/2022	michelle@pamilyaacco untants.com.au	Bank Statement	FPSL DISTRIBUTIO FPL DI 400216884 50		434.42	90,458.94
10/06/2021	Bank Data Service	02/03/2022	michelle@pamilyaacco untants.com.au	Bank Statement	APNFM LTD CLRACC AREIT04111 Distrib 50		303.42	90,762.36
15/06/2021	Bank Data Service	24/08/2021	michelle@pamilyaacco untants.com.au	Bank Statement	PP TO TE & JJ OSULLIVAN 46		(7,500.00)	83,262.36
30/06/2021	Bank Data Service	24/08/2021	michelle@pamilyaacco untants.com.au	Bank Statement	MACQUARIE CMA INTEREST PAID INTR 73		9.08	83,271.44
							28,325.19	83,271.44

#### **Distributions Receivable (61800)**

APN AREIT Fund (APN0008AU)

Transaction Date	Transaction Source	Processed Date	Last Modified By	Transaction Type	Description	Units	Amount \$	Balance \$
01/07/2020	Opening Balance				Opening Balance			208.68
10/07/2020	Bank Data Service	24/08/2020	tax@finprof.com.au	Bank Statement	APNFM LTD CLRACC AREIT04111 Distrib 50		(208.68)	0.00
30/06/2021	michelle@pamilyaacco untants.com.au	02/03/2022	michelle@pamilyaacco untants.com.au	General Journal	APN AREIT Fund Distributions Received		303.42	303.42
							94.74	303.42
Hyperion Sma	all Growth Companies Fd	<u>(BNT0101AU3)</u>	1					
01/07/2020	Opening Balance				Opening Balance			7,297.03
15/07/2020	Bank Data Service	24/08/2020	tax@finprof.com.au	Bank Statement	RBC IST Distr aubqB26G0000091C DVND 56		(7,297.03)	0.00
30/06/2021	michelle@pamilyaacco untants.com.au	02/03/2022	michelle@pamilyaacco untants.com.au	General Journal	Hyperion Small Growth Companies Fund Distribution Received		5,790.22	5,790.22
							(1,506.81)	5,790.22
	bal Income Fund (CSA003	<u>38AU12)</u>						
01/07/2020	Opening Balance				Opening Balance			352.58
01/04/2021	michelle@pamilyaacco untants.com.au	02/03/2022		General Journal	adjust incorrect coding of Bentham distribution		(352.58)	0.00
30/06/2021	michelle@pamilyaacco untants.com.au	02/03/2022	michelle@pamilyaacco untants.com.au	General Journal	Bentham Global Income Fund Distribution Received		542.56	542.56
							189.98	542.56
PIMCO Aust E	Bond Fd -Ws Class (ETL0	<u>0015AU9)</u>						
01/07/2020	Opening Balance				Opening Balance			514.22
10/07/2020	Bank Data Service	26/03/2021	tax@finprof.com.au	Bank Statement	PIMCO Funds 300130143 DVND 56		(514.22)	0.00
30/06/2021	michelle@pamilyaacco untants.com.au	02/03/2022	michelle@pamilyaacco untants.com.au	General Journal	Pimco Australian Bond Fund Distribution Received		27.36	27.36
							(486.86)	27.36
PIMCO Globa	<u>I Bond Fd - Ws Class (ET</u>	<u>L0018AU12)</u>						
01/07/2020	Opening Balance				Opening Balance			1,091.13
10/07/2020	Bank Data Service	28/01/2021	tax@finprof.com.au	Bank Statement	PIMCO Funds 300130143 DVND 56		(1,091.13)	0.00
30/06/2021	michelle@pamilyaacco untants.com.au	02/03/2022	michelle@pamilyaacco untants.com.au	General Journal	Pimco Global Bond Fund Distribution Received		122.63	122.63
							(968.50)	122.63
SGH ICE (ETI	L0062AU3)							
01/07/2020	Opening Balance				Opening Balance			72.91

Transaction Date	Transaction Source	Processed Date	Last Modified By	Transaction Type	Description	Units	Amount \$	Balance \$
14/07/2020	Bank Data Service	24/08/2020	tax@finprof.com.au	Bank Statement	SGH SGH0000999658 50		(72.91)	0.00
							(72.91)	0.00
Fidelity Aust I	Equities Fd (FID0008AU1	<u>5)</u>						
01/07/2020	Opening Balance				Opening Balance			3,222.10
16/07/2020	Bank Data Service	26/03/2021	tax@finprof.com.au	Bank Statement	FIL RESPONSIBLE FIL0003480421 50		(3,222.10)	0.00
30/06/2021	michelle@pamilyaacco untants.com.au	02/03/2022	michelle@pamilyaacco untants.com.au	General Journal	Fidelity Australian Equities Fund Distribution Received		3,679.43	3,679.43
							457.33	3,679.43
Franklin Glob	al Growth Fund-CI W (FR	<u>T0009AU12)</u>						
01/07/2020	Opening Balance				Opening Balance			3,663.77
07/07/2020	Bank Data Service	24/08/2020	tax@finprof.com.au	Bank Statement	FRANKLIN TEMPLET FT0003473977 50		(3,663.77)	0.00
							(3,663.77)	0.00
Greencape H	igh Conviction Fund (HOV	<u>V0035AU13)</u>						
30/06/2021	michelle@pamilyaacco untants.com.au	02/03/2022	michelle@pamilyaacco untants.com.au	General Journal	Greencape High Conviction Fund Distribution Received		9,015.57	9,015.57
							9,015.57	9,015.57
Janus Hende	rson Aust Fixed Interest (I	OF0046AU12)						
01/07/2020	Opening Balance				Opening Balance			464.44
15/07/2020	Bank Data Service	24/08/2020	tax@finprof.com.au	Bank Statement	Janus Henderson 200084077 DVND 56		(464.44)	0.00
30/06/2021	michelle@pamilyaacco untants.com.au	02/03/2022	michelle@pamilyaacco untants.com.au	General Journal	Janus Henderson Australian Fixed Interest Fund Distributions Received		491.60	491.60
							27.16	491.60
Lazard Globa	I Listed Infrastructure (LAZ	<u>Z0014AU13)</u>						
01/07/2020	Opening Balance				Opening Balance			4,395.68
15/07/2020	Bank Data Service	28/01/2021	tax@finprof.com.au	Bank Statement	LAZARD DD025 DOSULLIVA-00 50 [Amount Receivable ref 170843729]		(4,395.68)	0.00
30/06/2021	michelle@pamilyaacco untants.com.au	02/03/2022	michelle@pamilyaacco untants.com.au	General Journal	Lazard Global Listed Infrastructure Fund Distribution Received		1,393.66	1,393.66
							(3,002.02)	1,393.66
IFP Global Fr	anchise Fund (MAQ0404/	<u>AU3)</u>						
01/07/2020	Opening Balance				Opening Balance			6,155.17

Transaction Date	Transaction Source	Processed Date	Last Modified By	Transaction Type	Description	Units	Amount \$	Balance \$
09/07/2020	Bank Data Service	24/08/2020	tax@finprof.com.au	Bank Statement	MIML 1 87757 13695 50		(6,155.17)	0.00
30/06/2021	michelle@pamilyaacco untants.com.au	02/03/2022	michelle@pamilyaacco untants.com.au	General Journal	IFP Global Franchise Fund Distributions Received		6,066.74	6,066.74
Walter Scott	Glob Equity Fund (MAQ04	10AU4)					(88.43)	6,066.74
01/07/2020	Opening Balance	<u> </u>			Opening Balance			749.47
09/07/2020	Bank Data Service	24/08/2020	tax@finprof.com.au	Bank Statement	MIML 1 87757 13696 50		(749.47)	0.00
00,01,2020							(749.47)	0.00
Arrowstreet G	Glob Equity Fund (MAQ046	<u>54AU2)</u>						
01/07/2020	Opening Balance				Opening Balance			3,949.25
09/07/2020	Bank Data Service	24/08/2020	tax@finprof.com.au	Bank Statement	MIML 1 87757 13693 50		(3,949.25)	0.00
30/06/2021	michelle@pamilyaacco untants.com.au	02/03/2022	michelle@pamilyaacco untants.com.au	General Journal	Arrowstreet Global Equity Fund Distributions Received		8,211.20	8,211.20
							4,261.95	8,211.20
Magellan Glo	<u>bal Fd (MGE0001AU3)</u>							
01/07/2020	Opening Balance				Opening Balance			2,352.82
14/07/2020	Bank Data Service	24/08/2020	tax@finprof.com.au	Bank Statement	MAGELLAN MAGELLAN0000986235 50 [Amount Receivable ref 170800076]		(2,352.82)	0.00
30/06/2021	michelle@pamilyaacco untants.com.au	02/03/2022	michelle@pamilyaacco untants.com.au	General Journal	Magellan Global Fund Distribution Received		2,112.75	2,112.75
	unants.com.au		unants.com.au				(240.07)	2,112.75
Platinum Inte	rnational Fund (PLA0002A	<u>(U6)</u>						
01/07/2020	Opening Balance				Opening Balance			2,053.03
14/07/2020	Bank Data Service	24/08/2020	tax@finprof.com.au	Bank Statement	C-PLATINUM INVEST PIF 20518CPAMdis20 50		(2,053.03)	0.00
							(2,053.03)	0.00
Pendal Small	Comps Fund (RFA0819A	<u>U14)</u>						
30/06/2021	michelle@pamilyaacco	02/03/2022	michelle@pamilyaacco	General Journal	Pendal Smaller Companies Fund Distribution		4,357.82	4,357.82
	untants.com.au		untants.com.au		Received		4,357.82	4,357.82
							.,	1,007.02

Balanc	Amount \$	Units	Description	Transaction Type	Last Modified By	Processed Date	Transaction Source	Transaction Date
571.6			Opening Balance				Opening Balance	01/07/2020
0.0	(571.67)		RBC IST Distr aubqB26G00000872 DVND 56	Bank Statement	michelle@pamilyaacco untants.com.au	02/03/2022	Bank Data Service	10/07/2020
292.0	292.06		Resolution Capital Global Property Sec Fund Distribution Received	General Journal	michelle@pamilyaacco untants.com.au	02/03/2022	michelle@pamilyaacco untants.com.au	30/06/2021
292.0	(279.61)							
						<u>/HT0039AU14)</u>	ares Income Fund CI A (W	Plato Aust Sha
472.9			Opening Balance				Opening Balance	01/07/2020
0.0	(472.97)		RBC IST Distr aubqB26G00000903 DVND 56	Bank Statement	tax@finprof.com.au	24/08/2020	Bank Data Service	10/07/2020
138.3	138.36		Plato Australian Shares Income Fund Distribution Received	General Journal	michelle@pamilyaacco untants.com.au	02/03/2022	michelle@pamilyaacco untants.com.au	30/06/2021
138.3	(334.61)							
						1	esidual Account (62550)	Reinvestment R
						<u>/HT0039AU14)</u>	ares Income Fund CI A (W	Plato Aust Sha
25,000.0	25,000.00		PLATO AUSTRALIAN SHARES INCOME FUND DD	Bank Statement	michelle@pamilyaacco untants.com.au	23/02/2022	Bank Data Service	04/05/2021
0.0	(25,000.00)		RETURNED TRANSFER OSULLIVANFAMILYSUP 50	Bank Statement	michelle@pamilyaacco untants.com.au	23/02/2022	Bank Data Service	05/05/2021
0.0	0.00							
							<u>es (66000)</u>	Prepaid Expense
							<u>nses (66000)</u>	Prepaid Exper
5,529.4	5,529.41		TRANSACT FUNDS TFR TO HESTA TD - transferred twice??	Bank Statement	michelle@pamilyaacco untants.com.au	02/03/2022	Bank Data Service	20/04/2021
0.0	(5,529.41)		RETURNED TRANSFER 14413615 SMSF 50	Bank Statement	michelle@pamilyaacco untants.com.au	02/03/2022	Bank Data Service	21/04/2021
0.0	0.00							
						<u>)0)</u>	ments (Australian) (7470	Managed Invest
							<u>und (APN0008AU)</u>	APN AREIT Fu
38,319.1		30,004.80	Opening Balance				Opening Balance	01/07/2020
42,306.7	3,987.64		Revaluation - 30/03/2021 @ \$1.410000 (Exit) - 30,004.800000 Units on hand	System Journal		02/03/2022	Michelle Gargar	30/03/2021
46,378.4	4,071.65		Revaluation - 29/03/2021 @ \$1.412800 (Exit) - 30,004.800000 Units on hand	System Journal		31/03/2021	Julie Chapman	31/03/2021

Transaction Date	Transaction Source	Processed Date	Last Modified By	Transaction Type	Description	Units	Amount \$	Balance \$
31/03/2021	Michelle Gargar	02/03/2022		System Journal	Revaluation - 31/03/2021 @ \$1.427700 (Exit) - 30.004.800000 Units on hand		(3,540.57)	42,837.85
30/04/2021	SYSTEM	29/04/2021		System Journal	Revaluation - 27/04/2021 @ \$1.450200 (Exit) - 30,004.800000 Units on hand		1,122.18	43,960.03
04/05/2021	Bank Data Service	23/02/2022	michelle@pamilyaacco untants.com.au	Bank Statement	APN Funds Manage AREIT04111 13	13,621.19	20,000.00	63,960.03
30/06/2021	Michelle Gargar	02/03/2022		System Journal	Revaluation - 30/06/2021 @ \$1.535200 (Custom) - 43,625.990000 Units on hand		3,014.59	66,974.62
						43,625.99	28,655.49	66,974.62
Hyperion Sma	all Growth Companies Fd	(BNT0101AU3)	1					
01/07/2020	Opening Balance				Opening Balance	13,342.94		63,829.96
30/03/2021	Michelle Gargar	02/03/2022		System Journal	Revaluation - 30/03/2021 @ \$5.129000 (Exit) - 13,342.940300 Units on hand		4,605.98	68,435.94
31/03/2021	Julie Chapman	31/03/2021		System Journal	Revaluation - 29/03/2021 @ \$5.153800 (Exit) - 13,342.940300 Units on hand		4,936.89	73,372.83
31/03/2021	Michelle Gargar	02/03/2022		System Journal	Revaluation - 31/03/2021 @ \$5.182100 (Exit) - 13,342.940300 Units on hand		(4,228.38)	69,144.45
30/04/2021	SYSTEM	29/04/2021		System Journal	Revaluation - 28/04/2021 @ \$5.605900 (Exit) - 13,342.940300 Units on hand		6,032.34	75,176.79
30/06/2021	Michelle Gargar	02/03/2022		System Journal	Revaluation - 30/06/2021 @ \$5.428700 (Custom) - 13,342.940300 Units on hand		(2,741.97)	72,434.82
						13,342.94	8,604.86	72,434.82
Bentham Glob	bal Income Fund (CSA00	<u>38AU12)</u>						
01/07/2020	Opening Balance				Opening Balance	47,800.96		48,106.88
30/03/2021	Michelle Gargar	02/03/2022		System Journal	Revaluation - 30/03/2021 @ \$1.088000 (Exit) - 47,800.958100 Units on hand		3,900.56	52,007.44
31/03/2021	Julie Chapman	31/03/2021		System Journal	Revaluation - 26/03/2021 @ \$1.086000 (Exit) - 47,800.958100 Units on hand		3,804.96	55,812.40
31/03/2021	Michelle Gargar	02/03/2022		System Journal	Revaluation - 31/03/2021 @ \$1.088600 (Exit) - 47,800.958100 Units on hand		(3,776.28)	52,036.12
30/04/2021	SYSTEM	29/04/2021		System Journal	Revaluation - 27/04/2021 @ \$1.077500 (Exit) - 47,800.958100 Units on hand		(406.31)	51,629.81
30/06/2021	Michelle Gargar	02/03/2022		System Journal	Revaluation - 30/06/2021 @ \$1.049800 (Custom) - 47,800.958100 Units on hand		(1,448.36)	50,181.45
						47,800.96	2,074.57	50,181.45
PIMCO Aust E	Bond Fd -Ws Class (ETL	<u>0015AU9)</u>						
01/07/2020	Opening Balance				Opening Balance	24,603.21		25,178.93

Transaction Date	Transaction Source	Processed Date	Last Modified By	Transaction Type	Description	Units	Amount \$	Balance \$
30/09/2020	Bank Data Service	30/09/2020		Bank Statement	PIMCO AUSTRALIAN BOND FUND - WHOLESALE C DD	9,777.08	10,000.00	35,178.93
30/03/2021	Michelle Gargar	02/03/2022		System Journal	Revaluation - 30/03/2021 @ \$0.978900 (Exit) - 34,380.291200 Units on hand		(1,524.06)	33,654.87
31/03/2021	Julie Chapman	31/03/2021		System Journal	Revaluation - 29/03/2021 @ \$0.984000 (Exit) - 34,380.291200 Units on hand		(1,348.72)	32,306.15
31/03/2021	Michelle Gargar	02/03/2022		System Journal	Revaluation - 31/03/2021 @ \$0.979000 (Exit) - 34,380.291200 Units on hand		1,352.16	33,658.31
30/04/2021	SYSTEM	29/04/2021		System Journal	Revaluation - 28/04/2021 @ \$0.986600 (Exit) - 34,380.291200 Units on hand		89.39	33,747.70
17/05/2021	Bank Data Service	23/02/2022	michelle@pamilyaacco untants.com.au	Bank Statement	PIMCO AUSTRALIAN BOND FUND WHOLESALE DD	20,267.53	20,000.00	53,747.70
30/06/2021	Michelle Gargar	02/03/2022		System Journal	Revaluation - 30/06/2021 @ \$0.994400 (Custom) - 54,647.822600 Units on hand		594.09	54,341.79
						54,647.82	29,162.86	54,341.79
PIMCO Globa	al Bond Fd - Ws Class (E	<u>TL0018AU12)</u>						
01/07/2020	Opening Balance				Opening Balance	40,310.39		41,108.54
30/09/2020	Bank Data Service	30/09/2020		Bank Statement	PIMCO GLOBAL BOND FUND - WHOLESALE CLASS DD	14,726.09	15,000.00	56,108.54
30/03/2021	Michelle Gargar	02/03/2022		System Journal	Revaluation - 30/03/2021 @ \$0.991400 (Exit) - 55,036.480000 Units on hand		(1,545.37)	54,563.17
31/03/2021	Julie Chapman	31/03/2021		System Journal	Revaluation - 29/03/2021 @ \$0.992900 (Exit) - 55,036.480000 Units on hand		(1,462.82)	53,100.35
31/03/2021	Michelle Gargar	02/03/2022		System Journal	Revaluation - 31/03/2021 @ \$0.991200 (Exit) - 55,036.480000 Units on hand		1,451.81	54,552.16
30/04/2021	SYSTEM	29/04/2021		System Journal	Revaluation - 28/04/2021 @ \$0.994300 (Exit) - 55,036.480000 Units on hand		77.05	54,629.21
17/05/2021	Bank Data Service	23/02/2022	michelle@pamilyaacco untants.com.au	Bank Statement	PIMCO GLOBAL BOND FUND WHOLESALE CLASS DD	40,253.60	40,000.00	94,629.21
30/06/2021	Michelle Gargar	02/03/2022		System Journal	Revaluation - 30/06/2021 @ \$0.998400 (Custom) - 95,290.077700 Units on hand		508.40	95,137.61
						95,290.08	54,029.07	95,137.61
<u>SGH ICE (ET</u>	L0062AU3)							
01/07/2020	Opening Balance				Opening Balance	15,491.07		30,103.79
29/09/2020	Bank Data Service	30/09/2020		Bank Statement	SGH SGH0002062274 50	(15,491.07)	(30,000.00)	103.79
29/09/2020	SYSTEM	31/03/2021		System Journal	Unrealised Gain writeback as at 29/09/2020		(103.79)	0.00
						0.00	(30,103.79)	0.00

Transaction Date	Transaction Source	Processed Date	Last Modified By	Transaction Type	Description	Units	Amount \$	Balance \$
Fidelity Aust E	Equities Fd (FID0008AU1	<u>5)</u>						
01/07/2020	Opening Balance				Opening Balance	2,008.05		65,544.76
30/03/2021	Michelle Gargar	02/03/2022		System Journal	Revaluation - 30/03/2021 @ \$36.436000 (Exit) - 2,008.050000 Units on hand		7,620.55	73,165.31
31/03/2021	Julie Chapman	31/03/2021		System Journal	Revaluation - 29/03/2021 @ \$36.777000 (Exit) - 2,008.050000 Units on hand		8,305.29	81,470.60
31/03/2021	Michelle Gargar	02/03/2022		System Journal	Revaluation - 31/03/2021 @ \$36.694800 (Exit) - 2,008.050000 Units on hand		(7,785.61)	73,684.99
30/04/2021	SYSTEM	29/04/2021		System Journal	Revaluation - 28/04/2021 @ \$38.646500 (Exit) - 2,008.050000 Units on hand		3,754.05	77,439.04
04/05/2021	Bank Data Service	23/02/2022	michelle@pamilyaacco untants.com.au	Bank Statement	FIDELITY AUSTRALIAN EQUITIES FUND DD	640.43	25,000.00	102,439.04
30/06/2021	Michelle Gargar	02/03/2022		System Journal	Revaluation - 30/06/2021 @ \$39.031500 (Custom) - 2,648.480000 Units on hand		935.11	103,374.15
						2,648.48	37,829.39	103,374.15
Franklin Glob	al Growth Fund-CI W (FR	<u>T0009AU12)</u>						
01/07/2020	Opening Balance				Opening Balance	30,554.36		60,797.07
30/03/2021	Michelle Gargar	02/03/2022		System Journal	Revaluation - 30/03/2021 @ \$2.221500 (Exit) - 30,554.360000 Units on hand		7,079.44	67,876.51
31/03/2021	Julie Chapman	31/03/2021		System Journal	Revaluation - 29/03/2021 @ \$2.213700 (Exit) - 30,554.360000 Units on hand		6,841.12	74,717.63
31/03/2021	Michelle Gargar	02/03/2022		System Journal	Revaluation - 31/03/2021 @ \$2.232400 (Exit) - 30,554.360000 Units on hand		(6,508.08)	68,209.55
30/04/2021	SYSTEM	29/04/2021		System Journal	Revaluation - 27/04/2021 @ \$2.334600 (Exit) - 30,554.360000 Units on hand		3,694.02	71,903.57
30/06/2021	Michelle Gargar	02/03/2022		System Journal	Revaluation - 30/06/2021 @ \$2.421500 (Custom) - 30,554.360000 Units on hand		2,083.81	73,987.38
						30,554.36	13,190.31	73,987.38
<u>Greencape Hi</u>	igh Conviction Fund (HO	W0035AU13)						
01/07/2020	Opening Balance				Opening Balance	48,031.09		67,800.68
30/09/2020	Bank Data Service	30/09/2020		Bank Statement	FPL WHOLESALE AP FPL DD 400276557 13	10,620.97	15,000.00	82,800.68
30/03/2021	Michelle Gargar	02/03/2022		System Journal	Revaluation - 30/03/2021 @ \$1.637600 (Exit) - 58,652.058400 Units on hand		13,247.93	96,048.61
31/03/2021	Julie Chapman	31/03/2021		System Journal	Revaluation - 29/03/2021 @ \$1.649000 (Exit) - 58,652.058400 Units on hand		13,916.56	109,965.17
31/03/2021	Michelle Gargar	02/03/2022		System Journal	Revaluation - 31/03/2021 @ \$1.653100 (Exit) - 58,652.058400 Units on hand		(13,007.45)	96,957.72

Transaction Date	Transaction Source	Processed Date	Last Modified By	Transaction Type	Description	Units	Amount \$	Balance \$
30/04/2021	SYSTEM	29/04/2021		System Journal	Revaluation - 28/04/2021 @ \$1.702200 (Exit) - 58,652.058400 Units on hand		3,120.29	100,078.01
05/05/2021	Bank Data Service	23/02/2022	michelle@pamilyaacco untants.com.au	Bank Statement	FPL WHOLESALE AP FPL DD 400276557 13	14,595.98	25,000.00	125,078.01
30/06/2021	Michelle Gargar	02/03/2022	unaneloomaa	System Journal	Revaluation - 30/06/2021 @ \$1.653500 (Custom) - 73.248.041600 Units on hand		(3,962.37)	121,115.64
						73,248.04	53,314.96	121,115.64
Ardea Real O	utcome Fund (HOW0098	<u>AU14)</u>						
05/05/2021	Bank Data Service	23/02/2022	michelle@pamilyaacco untants.com.au	Bank Statement	FPL WHOLESALE AP FPL DD 400334240 13	31,529.16	30,000.00	30,000.00
30/06/2021	Michelle Gargar	02/03/2022		System Journal	Revaluation - 30/06/2021 @ \$0.946700 (Custom) - 31,529.164500 Units on hand		(151.34)	29,848.66
						31,529.16	29,848.66	29,848.66
Janus Hender	son Aust Fixed Interest (	IOF0046AU12)						
01/07/2020	Opening Balance				Opening Balance	24,495.39		26,099.84
30/03/2021	Michelle Gargar	02/03/2022		System Journal	Revaluation - 30/03/2021 @ \$1.013500 (Exit) - 24,495.394800 Units on hand		(1,273.76)	24,826.08
31/03/2021	Julie Chapman	31/03/2021		System Journal	Revaluation - 29/03/2021 @ \$1.018700 (Exit) - 24,495.394800 Units on hand		(1,146.38)	23,679.70
31/03/2021	Michelle Gargar	02/03/2022		System Journal	Revaluation - 31/03/2021 @ \$1.013400 (Exit) - 24,495.394800 Units on hand		1,143.93	24,823.63
30/04/2021	SYSTEM	29/04/2021		System Journal	Revaluation - 28/04/2021 @ \$1.016800 (Exit) - 24,495.394800 Units on hand		(46.54)	24,777.09
30/06/2021	Michelle Gargar	02/03/2022		System Journal	Revaluation - 30/06/2021 @ \$1.072200 (Custom) - 24,495.394800 Units on hand		1,486.87	26,263.96
						24,495.39	164.12	26,263.96
Lazard Globa	Listed Infrastructure (LA	<u>Z0014AU13)</u>						
01/07/2020	Opening Balance				Opening Balance	41,484.39		54,323.80
30/03/2021	Michelle Gargar	02/03/2022		System Journal	Revaluation - 30/03/2021 @ \$1.280800 (Exit) - 41,484.387000 Units on hand		(1,190.60)	53,133.20
31/03/2021	Julie Chapman	31/03/2021		System Journal	Revaluation - 29/03/2021 @ \$1.289400 (Exit) - 41,484.387000 Units on hand		(833.83)	52,299.37
31/03/2021	Michelle Gargar	02/03/2022		System Journal	Revaluation - 31/03/2021 @ \$1.287700 (Exit) - 41,484.387000 Units on hand		1,120.08	53,419.45
30/04/2021	SYSTEM	29/04/2021		System Journal	Revaluation - 28/04/2021 @ \$1.311700 (Exit) - 41,484.387000 Units on hand		925.10	54,344.55
04/05/2021	Bank Data Service	23/02/2022	michelle@pamilyaac	Bank Statement	LAZARD GLOBAL LISTED INFRASTRUCTURE	7,501.88	10,000.00	64,344.55

Transaction Date	Transaction Source	Processed Date	Last Modified By	Transaction Type	Description	Units	Amount \$	Balance \$
			countants.com.au		FUND DD			
30/06/2021	Michelle Gargar	02/03/2022		System Journal	Revaluation - 30/06/2021 @ \$1.346200 (Custom) - 48,986.262000 Units on hand		1,600.76	65,945.31
						48,986.26	11,621.51	65,945.31
IFP Global Fra	anchise Fund (MAQ0404	<u>AU3)</u>						
01/07/2020	Opening Balance				Opening Balance	24,254.18		57,826.82
30/09/2020	Bank Data Service	30/09/2020		Bank Statement	IFP GLOBAL FRANCHISE FUND DD	6,934.17	15,000.00	72,826.82
30/03/2021	Michelle Gargar	02/03/2022		System Journal	Revaluation - 30/03/2021 @ \$2.422200 (Exit) - 31,188.350000 Units on hand		2,717.60	75,544.42
31/03/2021	Julie Chapman	31/03/2021		System Journal	Revaluation - 29/03/2021 @ \$2.426100 (Exit) - 31,188.350000 Units on hand		2,839.24	78,383.66
31/03/2021	Michelle Gargar	02/03/2022		System Journal	Revaluation - 31/03/2021 @ \$2.406200 (Exit) - 31,188.350000 Units on hand		(3,338.25)	75,045.41
30/04/2021	SYSTEM	29/04/2021		System Journal	Revaluation - 28/04/2021 @ \$2.452500 (Exit) - 31,188.350000 Units on hand		823.37	75,868.78
04/05/2021	Bank Data Service	23/02/2022	michelle@pamilyaacco untants.com.au	Bank Statement	IFP GLOBAL FRANCHISE FUND DD	12,229.42	30,000.00	105,868.78
30/06/2021	Michelle Gargar	02/03/2022		System Journal	Revaluation - 30/06/2021 @ \$2.438600 (Custom) - 43,417.770000 Units on hand		9.79	105,878.57
						43,417.77	48,051.75	105,878.57
Walter Scott G	Glob Equity Fund (MAQ0-	<u>410AU4)</u>						
01/07/2020	Opening Balance				Opening Balance	19,392.53		56,313.97
30/03/2021	Michelle Gargar	02/03/2022		System Journal	Revaluation - 30/03/2021 @ \$3.223300 (Exit) - 19,392.530000 Units on hand		6,193.97	62,507.94
31/03/2021	Julie Chapman	31/03/2021		System Journal	Revaluation - 29/03/2021 @ \$3.221300 (Exit) - 19,392.530000 Units on hand		6,155.19	68,663.13
31/03/2021	Michelle Gargar	02/03/2022		System Journal	Revaluation - 31/03/2021 @ \$3.215400 (Exit) - 19,392.530000 Units on hand		(6,308.39)	62,354.74
30/04/2021	SYSTEM	29/04/2021		System Journal	Revaluation - 28/04/2021 @ \$3.302500 (Exit) - 19,392.530000 Units on hand		1,574.67	63,929.41
04/05/2021	Bank Data Service	23/02/2022	michelle@pamilyaacco untants.com.au	Bank Statement	MIML 1 87757 14268 50	(19,392.53)	(34,557.49)	29,371.92
04/05/2021	SYSTEM	23/02/2022		System Journal	Unrealised Gain writeback as at 04/05/2021		(29,486.34)	(114.42)
30/06/2021	Michelle Gargar	02/03/2022		System Journal	Revaluation - 30/06/2021 @ \$0.000000 - 0.000000 Units on hand		114.42	0.00
						0.00	(56,313.97)	0.00

Transaction Date	Transaction Source	Processed Date	Last Modified By	Transaction Type	Description	Units	Amount \$	Balance \$
Arrowstreet G	lob Equity Fund (MAQ04	64AU2)						
01/07/2020	Opening Balance				Opening Balance	38,446.40		42,787.00
30/03/2021	Michelle Gargar	02/03/2022		System Journal	Revaluation - 30/03/2021 @ \$1.281300 (Exit) - 38,446.400000 Units on hand		6,474.37	49,261.37
31/03/2021	Julie Chapman	31/03/2021		System Journal	Revaluation - 29/03/2021 @ \$1.274100 (Exit) - 38,446.400000 Units on hand		6,197.56	55,458.93
31/03/2021	Michelle Gargar	02/03/2022		System Journal	Revaluation - 31/03/2021 @ \$1.279400 (Exit) - 38,446.400000 Units on hand		(6,270.61)	49,188.32
30/04/2021	SYSTEM	29/04/2021		System Journal	Revaluation - 28/04/2021 @ \$1.310800 (Exit) - 38,446.400000 Units on hand		1,410.98	50,599.30
30/06/2021	Michelle Gargar	02/03/2022		System Journal	Revaluation - 30/06/2021 @ \$1.164800 (Custom) - 38,446.400000 Units on hand		(5,816.93)	44,782.37
						38,446.40	1,995.37	44,782.37
Magellan Glob	<u> </u>							
01/07/2020	Opening Balance				Opening Balance	22,407.87		58,789.28
30/03/2021	Michelle Gargar	02/03/2022		System Journal	Revaluation - 30/03/2021 @ \$2.536200 (Exit) - 22,407.868500 Units on hand		(1,958.44)	56,830.84
31/03/2021	Julie Chapman	31/03/2021		System Journal	Revaluation - 26/03/2021 @ \$2.527500 (Exit) - 22,407.868500 Units on hand		(2,153.39)	54,677.45
31/03/2021	Michelle Gargar	02/03/2022		System Journal	Revaluation - 31/03/2021 @ \$2.535300 (Exit) - 22,407.868500 Units on hand		2,133.22	56,810.67
30/04/2021	SYSTEM	29/04/2021		System Journal	Revaluation - 27/04/2021 @ \$2.625200 (Exit) - 22,407.868500 Units on hand		2,189.25	58,999.92
04/05/2021	Bank Data Service	23/02/2022	michelle@pamilyaacco untants.com.au	Bank Statement	MAGELLAN GLOBAL FUND DD	19,018.64	50,000.00	108,999.92
30/06/2021	Michelle Gargar	02/03/2022		System Journal	Revaluation - 30/06/2021 @ \$2.687600 (Custom) - 41,426.506800 Units on hand		2,337.96	111,337.88
						41,426.51	52,548.60	111,337.88
Platinum Inter	national Fund (PLA0002	<u>AU6)</u>						
01/07/2020	Opening Balance				Opening Balance	24,361.67		44,891.25
28/09/2020	Bank Data Service	28/09/2020		Bank Statement	PLATINUM INVEST PLAT20518PIF CWDL 50	(24,361.67)	(44,857.60)	33.65
28/09/2020	SYSTEM	31/03/2021		System Journal	Unrealised Gain writeback as at 28/09/2020		(33.65)	0.00
						0.00	(44,891.25)	0.00
Pendal Small	Comps Fund (RFA08194	<u>\U14)</u>						
01/07/2020	Opening Balance				Opening Balance	16,385.38		33,855.47

Transaction Date	Transaction Source	Processed Date	Last Modified By	Transaction Type	Description	Units	Amount \$	Balance \$
30/03/2021	Michelle Gargar	02/03/2022		System Journal	Revaluation - 30/03/2021 @ \$2.377400 (Exit) - 16.385.380000 Units on hand		5,099.13	38,954.60
31/03/2021	Julie Chapman	31/03/2021		System Journal	Revaluation - 29/03/2021 @ \$2.403400 (Exit) - 16,385.380000 Units on hand		5,525.15	44,479.75
31/03/2021	Michelle Gargar	02/03/2022		System Journal	Revaluation - 31/03/2021 @ \$2.393900 (Exit) - 16,385.380000 Units on hand		(5,254.79)	39,224.96
30/04/2021	SYSTEM	29/04/2021		System Journal	Revaluation - 28/04/2021 @ \$2.525800 (Exit) - 16,385.380000 Units on hand		2,005.57	41,230.53
30/06/2021	Michelle Gargar	02/03/2022		System Journal	Revaluation - 30/06/2021 @ \$2.338700 (Custom) - 16,385.380000 Units on hand		(2,910.04)	38,320.49
						16,385.38	4,465.02	38,320.49
Resolution Ca	ap Glbl Prop Sec Fund (V	<u>VHT0015AU26)</u>						
01/07/2020	Opening Balance				Opening Balance	40,044.36		61,876.54
30/03/2021	Michelle Gargar	02/03/2022		System Journal	Revaluation - 30/03/2021 @ \$1.731800 (Exit) - 40,044.356800 Units on hand		7,472.28	69,348.82
31/03/2021	Julie Chapman	31/03/2021		System Journal	Revaluation - 29/03/2021 @ \$1.722900 (Exit) - 40,044.356800 Units on hand		7,115.88	76,464.70
31/03/2021	Michelle Gargar	02/03/2022		System Journal	Revaluation - 31/03/2021 @ \$1.715300 (Exit) - 40,044.356800 Units on hand		(7,776.61)	68,688.09
30/04/2021	SYSTEM	29/04/2021		System Journal	Revaluation - 28/04/2021 @ \$1.790000 (Exit) - 40,044.356800 Units on hand		2,686.98	71,375.07
30/06/2021	Michelle Gargar	02/03/2022		System Journal	Revaluation - 30/06/2021 @ \$1.856800 (Custom) - 40,044.356800 Units on hand		2,979.29	74,354.36
						40,044.36	12,477.82	74,354.36
Plato Aust Sh	ares Income Fund CI A (	WHT0039AU14)	1					
01/07/2020	Opening Balance				Opening Balance	56,344.00		63,296.85
30/03/2021	Michelle Gargar	02/03/2022		System Journal	Revaluation - 30/03/2021 @ \$1.249500 (Exit) - 56,344.001100 Units on hand		7,104.98	70,401.83
31/03/2021	Julie Chapman	31/03/2021		System Journal	Revaluation - 29/03/2021 @ \$1.259900 (Exit) - 56,344.001100 Units on hand		7,690.96	78,092.79
31/03/2021	Michelle Gargar	02/03/2022		System Journal	Revaluation - 31/03/2021 @ \$1.257900 (Exit) - 56,344.001100 Units on hand		(7,217.67)	70,875.12
30/04/2021	SYSTEM	29/04/2021		System Journal	Revaluation - 28/04/2021 @ \$1.271400 (Exit) - 56,344.001100 Units on hand		647.95	71,523.07
20/05/2021	Bank Data Service	23/02/2022	michelle@pamilyaacco untants.com.au	Bank Statement	FUNDS TFR TO PINNACLE APPLICATION DD	19,661.82	25,000.00	96,523.07
30/06/2021	Michelle Gargar	02/03/2022		System Journal	Revaluation - 30/06/2021 @ \$1.314300 (Custom) - 76,005.817900 Units on hand		3,371.38	99,894.45

Transaction Date	Transaction Source	Processed Date	Last Modified By	Transaction Type	Description	Units	Amount \$	Balance
						76,005.82	36,597.60	99,894.45
Tfs Sandalwo	od Project 2008 (PR 200	18/4) (ZZTFSSAI	<u>NDYYPljasE)</u>					
01/07/2020	Opening Balance				Opening Balance	3.00		0.00
						3.00	0.00	0.00
hares in Listed	d Companies (Australia	in <u>) (77600)</u>						
BHP Group Li	mited (BHP.AX)							
01/07/2020	Opening Balance				Opening Balance	182.00		6,519.24
31/07/2020	tax@finprof.com.au	24/08/2020	tax@finprof.com.au	System Journal	Revaluation - 30/07/2020 @ \$37.830000 (System Price) - 182.000000 Units on hand		445.90	6,965.14
24/08/2020	tax@finprof.com.au	24/08/2020	tax@finprof.com.au	System Journal	Revaluation - 21/08/2020 @ \$38.360000 (System Price) - 182.000000 Units on hand		96.46	7,061.60
30/03/2021	Michelle Gargar	02/03/2022		System Journal	Revaluation - 30/03/2021 @ \$44.910000 (System Price) - 182.000000 Units on hand		1,112.02	8,173.62
31/03/2021	Julie Chapman	31/03/2021		System Journal	Revaluation - 30/03/2021 @ \$44.910000 (System Price) - 182.000000 Units on hand		1,112.02	9,285.64
31/03/2021	Michelle Gargar	02/03/2022		System Journal	Revaluation - 31/03/2021 @ \$45.300000 (System Price) - 182.000000 Units on hand		(1,041.04)	8,244.60
30/04/2021	SYSTEM	29/04/2021		System Journal	Revaluation - 29/04/2021 @ \$48.660000 (System Price) - 182.000000 Units on hand		682.50	8,927.10
30/06/2021	Michelle Gargar	02/03/2022		System Journal	Revaluation - 30/06/2021 @ \$48.570000 (System Price) - 182.000000 Units on hand		(87.36)	8,839.74
						182.00	2,320.50	8,839.74
Suncorp Grou	p Limited - Ordinary Full	<u>y Paid (SUN.AX</u>	)					
01/07/2020	Opening Balance				Opening Balance	584.00		5,390.32
31/07/2020	tax@finprof.com.au	24/08/2020	tax@finprof.com.au	System Journal	Revaluation - 30/07/2020 @ \$8.750000 (System Price) - 584.000000 Units on hand		(274.48)	5,115.84
24/08/2020	tax@finprof.com.au	24/08/2020	tax@finprof.com.au	System Journal	Revaluation - 21/08/2020 @ \$9.650000 (System Price) - 584.000000 Units on hand		525.60	5,641.44
30/03/2021	Michelle Gargar	02/03/2022		System Journal	Revaluation - 30/03/2021 @ \$9.750000 (System Price) - 584.000000 Units on hand		52.56	5,694.00
31/03/2021	Julie Chapman	31/03/2021		System Journal	Revaluation - 30/03/2021 @ \$9.750000 (System Price) - 584.000000 Units on hand		52.56	5,746.56
31/03/2021	Michelle Gargar	02/03/2022		System Journal	Revaluation - 31/03/2021 @ \$9.900000 (System Price) - 584.000000 Units on hand		35.04	5,781.60
30/04/2021	SYSTEM	29/04/2021		System Journal	Revaluation - 29/04/2021 @ \$10.640000 (System Price) - 584.000000 Units on hand		519.76	6,301.36

For The Period 01 July 2020 - 30 June 2021

Transaction Date	Transaction Source	Processed Date	Last Modified By	Transaction Type	Description	Units	Amount \$	Balance
30/06/2021	Michelle Gargar	02/03/2022		System Journal	Revaluation - 30/06/2021 @ \$11.110000 (System Price) - 584.000000 Units on hand		186.88	6,488.24
						584.00	1,097.92	6,488.24
nits in Unliste	ed Unit Trusts (Australia	an) (78400)						
APN AREIT F	Fund (APN0008AU1)							
31/07/2020	tax@finprof.com.au	24/08/2020	tax@finprof.com.au	System Journal	Revaluation - 28/07/2020 @ \$1.268100 (Exit) - 30,004.800000 Units on hand		(606.09)	(606.09)
24/08/2020	tax@finprof.com.au	24/08/2020	tax@finprof.com.au	System Journal	Revaluation - 20/08/2020 @ \$1.243700 (Ex- Distribution) - 30,004.800000 Units on hand		(732.12)	(1,338.21)
						0.00	(1,338.21)	(1,338.21)
SGH ICE (ET	<u>L0062AU1)</u>							
31/07/2020	tax@finprof.com.au	24/08/2020	tax@finprof.com.au	System Journal	Revaluation - 29/07/2020 @ \$1.995900 (Exit) - 15,491.066800 Units on hand		901.58	901.58
24/08/2020	tax@finprof.com.au	24/08/2020	tax@finprof.com.au	System Journal	Revaluation - 20/08/2020 @ \$2.092600 (Exit) - 15,491.066800 Units on hand		1,497.99	2,399.57
						0.00	2,399.57	2,399.57
Fidelity Austra	alian Equities Fund (FIDC	0008AU11)						
31/07/2020	tax@finprof.com.au	24/08/2020	tax@finprof.com.au	System Journal	Revaluation - 29/07/2020 @ \$31.641500 (Exit) - 1,733.630000 Units on hand		(1,681.80)	(1,681.80)
24/08/2020	tax@finprof.com.au	24/08/2020	tax@finprof.com.au	System Journal	Revaluation - 20/08/2020 @ \$32.681900 (Exit) - 1,733.630000 Units on hand		1,803.67	121.87
30/03/2021	Michelle Gargar	02/03/2022		System Journal	Revaluation - 30/03/2021 @ \$0.000000 - 0.000000 Units on hand		(121.87)	0.00
31/03/2021	Julie Chapman	31/03/2021		System Journal	Revaluation - 31/03/2021 @ \$0.000000 - 0.000000 Units on hand		(121.87)	(121.87)
31/03/2021	Michelle Gargar	02/03/2022		System Journal	Revaluation - 31/03/2021 @ \$0.000000 - 0.000000 Units on hand		121.87	0.00
						0.00	0.00	0.00
Franklin Glob	al Growth Fund - Class V	V (FRT0009AU1	<u>1)</u>					
31/07/2020	tax@finprof.com.au	24/08/2020	tax@finprof.com.au	System Journal	Revaluation - 29/07/2020 @ \$1.917900 (Exit) - 33,182.900000 Units on hand		(1,081.77)	(1,081.77)
24/08/2020	tax@finprof.com.au	24/08/2020	tax@finprof.com.au	System Journal	Revaluation - 20/08/2020 @ \$1.970100 (Exit) - 33,182.900000 Units on hand		1,732.15	650.38
						0.00	650.38	650.38

Greencape High Conviction Fund (HOW0035AU11)

Transaction Date	Transaction Source	Processed Date	Last Modified By	Transaction Type	Description	Units	Amount \$	Balance \$
31/07/2020	tax@finprof.com.au	24/08/2020	tax@finprof.com.au	System Journal	Revaluation - 29/07/2020 @ \$1.424500 (Exit) - 41.465.100200 Units on hand		1,107.12	1,107.12
24/08/2020	tax@finprof.com.au	24/08/2020	tax@finprof.com.au	System Journal	Revaluation - 20/08/2020 @ \$1.460700 (Exit) - 41.465.100200 Units on hand		1,501.03	2,608.15
						0.00	2,608.15	2,608.15
Janus Hende	rson Aust Fixed Interest	Fund (IOF0046A	<u>\U11)</u>					
31/07/2020	tax@finprof.com.au	24/08/2020	tax@finprof.com.au	System Journal	Revaluation - 29/07/2020 @ \$1.051100 (Exit) - 24,495.394800 Units on hand		(340.49)	(340.49)
24/08/2020	tax@finprof.com.au	24/08/2020	tax@finprof.com.au	System Journal	Revaluation - 20/08/2020 @ \$1.057100 (Exit) - 24,495.394800 Units on hand		146.97	(193.52)
						0.00	(193.52)	(193.52)
Lazard Globa	I Listed Infrastructure Fu	nd (LAZ0014AU	<u>11)</u>					
31/07/2020	tax@finprof.com.au	24/08/2020	tax@finprof.com.au	System Journal	Revaluation - 29/07/2020 @ \$1.212600 (Exit) - 41,484.387000 Units on hand		(3,517.87)	(3,517.87)
24/08/2020	tax@finprof.com.au	24/08/2020	tax@finprof.com.au	System Journal	Revaluation - 20/08/2020 @ \$1.200700 (Exit) - 41,484.387000 Units on hand		(493.67)	(4,011.54)
						0.00	(4,011.54)	(4,011.54)
Pendal Small	Comps Fund (RFA0819	<u>AU11)</u>						
31/07/2020	tax@finprof.com.au	24/08/2020	tax@finprof.com.au	System Journal	Revaluation - 29/07/2020 @ \$2.097200 (Exit) - 16,385.380000 Units on hand		634.12	634.12
24/08/2020	tax@finprof.com.au	24/08/2020	tax@finprof.com.au	System Journal	Revaluation - 20/08/2020 @ \$2.194600 (Exit) - 16,385.380000 Units on hand		1,595.93	2,230.05
						0.00	2,230.05	2,230.05
Resolution Ca	ap Glbl Prop Sec Fund -	Class A (WHT00	<u>015AU19)</u>					
31/07/2020	tax@finprof.com.au	24/08/2020	tax@finprof.com.au	System Journal	Revaluation - 29/07/2020 @ \$1.580700 (Exit) - 40,044.356800 Units on hand		2,370.62	2,370.62
24/08/2020	tax@finprof.com.au	24/08/2020	tax@finprof.com.au	System Journal	Revaluation - 20/08/2020 @ \$1.577500 (Exit) - 40,044.356800 Units on hand		(128.14)	2,242.48
						0.00	2,242.48	2,242.48
Plato Australia	an Shares Income Fund	(WHT0039AU1	1)					
31/07/2020	tax@finprof.com.au	24/08/2020	tax@finprof.com.au	System Journal	Revaluation - 29/07/2020 @ \$1.147000 (Exit) - 48,516.212500 Units on hand		1,198.35	1,198.35
24/08/2020	tax@finprof.com.au	24/08/2020	tax@finprof.com.au	System Journal	Revaluation - 20/08/2020 @ \$1.171200 (Exit) - 48,516.212500 Units on hand		1,174.09	2,372.44
						0.00	2,372.44	2,372.44

Transaction Date	Transaction Source	Processed Date	Last Modified By	Transaction Type	Description	Units	Amount \$	Balance \$
Antares High (	Growth Shares Fund (ZZ	ANTHGS)						
31/07/2020	tax@finprof.com.au	24/08/2020	tax@finprof.com.au	System Journal	Revaluation - 29/07/2020 @ \$0.939000 (Exit) - 45,609.693600 Units on hand		542.75	542.75
24/08/2020	tax@finprof.com.au	24/08/2020	tax@finprof.com.au	System Journal	Revaluation - 20/08/2020 @ \$0.965600 (Exit) - 45,609.693600 Units on hand		1,213.22	1,755.97
30/03/2021	Michelle Gargar	02/03/2022		System Journal	Revaluation - 30/03/2021 @ \$0.000000 - 0.000000 Units on hand		(1,755.97)	0.00
31/03/2021	Julie Chapman	31/03/2021		System Journal	Revaluation - 31/03/2021 @ \$0.000000 - 0.000000 Units on hand		(1,755.97)	(1,755.97)
31/03/2021	Michelle Gargar	02/03/2022		System Journal	Revaluation - 31/03/2021 @ \$0.000000 - 0.000000 Units on hand		1,755.97	0.00
						0.00	0.00	0.00
Arrowstreet G	lob Equity Fund (ZZARR	<u>OW)</u>						
31/07/2020	tax@finprof.com.au	24/08/2020	tax@finprof.com.au	System Journal	Revaluation - 29/07/2020 @ \$1.036400 (Exit) - 47,741.810000 Units on hand		(2,955.22)	(2,955.22)
24/08/2020	tax@finprof.com.au	24/08/2020	tax@finprof.com.au	System Journal	Revaluation - 20/08/2020 @ \$1.059200 (Exit) - 47,741.810000 Units on hand		1,088.52	(1,866.70)
						0.00	(1,866.70)	(1,866.70)
Bentham Who	lesale Global Income Fu	nd (ZZBEN.AX)						
31/07/2020	tax@finprof.com.au	24/08/2020	tax@finprof.com.au	System Journal	Revaluation - 28/07/2020 @ \$1.014500 (Exit) - 47,800.958100 Units on hand		344.16	344.16
24/08/2020	tax@finprof.com.au	24/08/2020	tax@finprof.com.au	System Journal	Revaluation - 19/08/2020 @ \$1.011500 (Ex- Distribution) - 47,800.958100 Units on hand		(143.40)	200.76
30/03/2021	Michelle Gargar	02/03/2022		System Journal	Revaluation - 30/03/2021 @ \$0.000000 - 0.000000 Units on hand		(200.76)	0.00
31/03/2021	Julie Chapman	31/03/2021		System Journal	Revaluation - 31/03/2021 @ \$0.000000 - 0.000000 Units on hand		(200.76)	(200.76)
31/03/2021	Michelle Gargar	02/03/2022		System Journal	Revaluation - 31/03/2021 @ \$0.000000 - 0.000000 Units on hand		200.76	0.00
						0.00	0.00	0.00
Hyperion Sma	all Growth Companies Fd	(ZZHYPER)						
31/07/2020	tax@finprof.com.au	24/08/2020	tax@finprof.com.au	System Journal	Revaluation - 29/07/2020 @ \$4.316000 (Exit) - 13,342.940300 Units on hand		(6,902.30)	(6,902.30)
24/08/2020	tax@finprof.com.au	24/08/2020	tax@finprof.com.au	System Journal	Revaluation - 20/08/2020 @ \$4.729500 (Exit) - 13,342.940300 Units on hand		5,517.31	(1,384.99)
30/03/2021	Michelle Gargar	02/03/2022		System Journal	Revaluation - 30/03/2021 @ \$0.000000 - 0.000000 Units on hand		1,384.99	0.00

Transaction Date	Transaction Source	Processed Date	Last Modified By	Transaction Type	Description	Units	Amount \$	Balance \$
31/03/2021	Julie Chapman	31/03/2021		System Journal	Revaluation - 31/03/2021 @ \$0.000000 - 0.000000 Units on hand		1,384.99	1,384.99
31/03/2021	Michelle Gargar	02/03/2022		System Journal	Revaluation - 31/03/2021 @ \$0.000000 - 0.000000 Units on hand		(1,384.99)	0.00
						0.00	0.00	0.00
Ifp Global Fran	nchise Fund (ZZIFPGLO	<u>)BA)</u>						
31/07/2020	tax@finprof.com.au	24/08/2020	tax@finprof.com.au	System Journal	Revaluation - 29/07/2020 @ \$2.108000 (Exit) - 24,254.180000 Units on hand		(6,124.18)	(6,124.18)
24/08/2020	tax@finprof.com.au	24/08/2020	tax@finprof.com.au	System Journal	Revaluation - 20/08/2020 @ \$2.166400 (Exit) - 24,254.180000 Units on hand		1,416.45	(4,707.73)
30/03/2021	Michelle Gargar	02/03/2022		System Journal	Revaluation - 30/03/2021 @ \$0.000000 - 0.000000 Units on hand		4,707.73	0.00
31/03/2021	Julie Chapman	31/03/2021		System Journal	Revaluation - 31/03/2021 @ \$0.000000 - 0.000000 Units on hand		4,707.73	4,707.73
31/03/2021	Michelle Gargar	02/03/2022		System Journal	Revaluation - 31/03/2021 @ \$0.000000 - 0.000000 Units on hand		(4,707.73)	0.00
						0.00	0.00	0.00
Lm - Mortgage	e Income Fund (ZZLMFN	<u>/IIF)</u>						
01/07/2020	Opening Balance				Opening Balance	28,721.95		1,608.43
24/08/2020	tax@finprof.com.au	24/08/2020	tax@finprof.com.au	System Journal	Revaluation - 30/06/2020 @ \$0.069000 (Net Asset Value) - 28,721.950000 Units on hand		(201.06)	1,407.37
30/03/2021	Michelle Gargar	02/03/2022		System Journal	Revaluation - 30/06/2020 @ \$0.056000 (Custom) - 28,721.950000 Units on hand		201.06	1,608.43
31/03/2021	Julie Chapman	31/03/2021		System Journal	Revaluation - 30/06/2020 @ \$0.056000 (Custom) - 28,721.950000 Units on hand		201.06	1,809.49
31/03/2021	Michelle Gargar	02/03/2022		System Journal	Revaluation - 30/06/2020 @ \$0.056000 (Custom) - 28.721.950000 Units on hand		(201.06)	1,608.43
30/06/2021	Michelle Gargar	02/03/2022		System Journal	Revaluation - 30/06/2021 @ \$0.040000 (Custom) - 28.721.950000 Units on hand		(459.55)	1,148.88
					-,	28,721.95	(459.55)	1,148.88
Pimco Australi	ian Bond Fund (ZZPIMA	<u>.BF)</u>						
31/07/2020	tax@finprof.com.au	24/08/2020	tax@finprof.com.au	System Journal	Revaluation - 29/07/2020 @ \$1.007000 (Exit) - 24,603.211200 Units on hand		(401.04)	(401.04)
24/08/2020	tax@finprof.com.au	24/08/2020	tax@finprof.com.au	System Journal	Revaluation - 20/08/2020 @ \$1.012600 (Exit) - 24.603.211200 Units on hand		137.78	(263.26)
						0.00	(263.26)	(263.26)

Transaction Date	Transaction Source	Processed Date	Last Modified By	Transaction Type	Description	Units	Amount \$	Balance
Platinum Asia	Fund (ZZPLATASIA)							
31/07/2020	tax@finprof.com.au	24/08/2020	tax@finprof.com.au	System Journal	Revaluation - 29/07/2020 @ \$2.715800 (Exit) - 12,244.460000 Units on hand		(1,621.17)	(1,621.17)
24/08/2020	tax@finprof.com.au	24/08/2020	tax@finprof.com.au	System Journal	Revaluation - 20/08/2020 @ \$2.752500 (Exit) - 12,244.460000 Units on hand		449.38	(1,171.79)
30/03/2021	Michelle Gargar	02/03/2022		System Journal	Revaluation - 30/03/2021 @ \$0.000000 - 0.000000 Units on hand		1,171.79	0.00
31/03/2021	Julie Chapman	31/03/2021		System Journal	Revaluation - 31/03/2021 @ \$0.000000 - 0.000000 Units on hand		1,171.79	1,171.79
31/03/2021	Michelle Gargar	02/03/2022		System Journal	Revaluation - 31/03/2021 @ \$0.000000 - 0.000000 Units on hand		(1,171.79)	0.00
						0.00	0.00	0.00
Walter Scott C	Glob Equity Fund (ZZWAL	<u>AX)</u>						
31/07/2020	tax@finprof.com.au	24/08/2020	tax@finprof.com.au	System Journal	Revaluation - 29/07/2020 @ \$2.935900 (Exit) - 28,058.360000 Units on hand		1,621.77	1,621.77
24/08/2020	tax@finprof.com.au	24/08/2020	tax@finprof.com.au	System Journal	Revaluation - 20/08/2020 @ \$2.957800 (Exit) - 28,058.360000 Units on hand		614.48	2,236.25
30/03/2021	Michelle Gargar	02/03/2022		System Journal	Revaluation - 30/03/2021 @ \$0.000000 - 0.000000 Units on hand		(2,236.25)	0.00
31/03/2021	Julie Chapman	31/03/2021		System Journal	Revaluation - 31/03/2021 @ \$0.000000 - 0.000000 Units on hand		(2,236.25)	(2,236.25)
31/03/2021	Michelle Gargar	02/03/2022		System Journal	Revaluation - 31/03/2021 @ \$0.000000 - 0.000000 Units on hand		2,236.25	0.00
						0.00	0.00	0.00
ST Payable/Re	efundable (84000)							
GST Payable/	<u> (Refundable (84000)</u>							
15/07/2020	Bank Data Service	28/01/2021	tax@finprof.com.au	Bank Statement	JUNE 2020 IMS FEE DT		242.35	242.35
15/10/2020	Bank Data Service	28/01/2021	tax@finprof.com.au	Bank Statement	30 SEPTEMBER 2020 IMS FEE DT		244.50	486.85
15/01/2021	Bank Data Service	15/01/2021		Bank Statement	DECEMBER 2020 IMS FEE DT		250.69	737.54
04/02/2021	Bank Data Service	03/02/2021		Bank Statement	TRANSACT FUNDS TFR TO SUPERANNUATION PRO TD		168.75	906.29
10/02/2021	Bank Data Service	10/02/2021		Bank Statement	ATO ATO563642644801001 50		(6,042.00)	(5,135.71)
01/04/2021	michelle@pamilyaacco untants.com.au	02/03/2022	michelle@pamilyaacco untants.com.au	General Journal	amend amounts not posted correctly in the period up to closure - GST for prior year not accounted for in the prior year		5,137.00	1.29
01/04/2021	michelle@pamilyaac	02/03/2022	michelle@pamilyaac	General Journal	amend the GST claimed on annual		(168.75)	(167.46)

Transaction Date	Transaction Source	Processed Date	Last Modified By	Transaction Type	Description	Units	Amount \$	Balance \$
	countants.com.au		countants.com.au		accounting fees			
15/04/2021	Bank Data Service	23/02/2022	michelle@pamilyaacco untants.com.au	Bank Statement	MARCH 2021 IMS FEE DT		294.97	127.51
19/04/2021	Bank Data Service	24/08/2021	michelle@pamilyaacco untants.com.au	Bank Statement	SP TAX & ACC IN#2838 2859 DT		210.00	337.51
28/04/2021	Bank Data Service	28/04/2021		Bank Statement	ATO ATO563642644801001 50		(419.00)	(81.49)
18/05/2021	Bank Data Service	24/08/2021	michelle@pamilyaacco untants.com.au	Bank Statement	IP PLACEMENT FEE INV#10285 DT		330.75	249.26
							249.26	249.26
Income Tax Pa	yable/Refundable (8500	<u>0)</u>						
Income Tax F	Payable/Refundable (8500	<u>) (00</u>						
01/07/2020	Opening Balance				Opening Balance			4,102.50
30/03/2021	Michelle Gargar	25/04/2022		System Journal	Create Entries - Franking Credits Adjustment - 30/03/2021		185.49	4,287.99
19/04/2021	Bank Data Service	19/04/2021		Bank Statement	ATO ATO007000014313809 50		(4,102.50)	185.49
30/06/2021	Michelle Gargar	26/04/2022		System Journal	Create Entries - Franking Credits Adjustment - 30/06/2021		3,344.11	3,529.60
							(572.90)	3,529.60

Last Year	Code	Account Name	Units	Debits	Credits
				\$	\$
	23800	Distributions Received			
(3,025.96)	23800/APN0008AU	APN AREIT Fund			2,693.64
(7,486.51)	23800/BNT0101AU3	Hyperion Small Growth Companies Fd			5,854.97
(1,987.60)	23800/CSA0038AU12	Bentham Global Income Fund			2,999.49
(722.01)	23800/ETL0015AU9	PIMCO Aust Bond Fd -Ws Class			530.86
(1,407.05)	23800/ETL0018AU12	PIMCO Global Bond Fd - Ws Class			1,558.93
(272.90)	23800/ETL0062AU3	SGH ICE			
(4,450.10)	23800/FID0008AU15	Fidelity Aust Equities Fd			4,293.59
(3,663.77)	23800/FRT0009AU12	Franklin Global Growth Fund-Cl W			
(772.14)	23800/HOW0035AU13	Greencape High Conviction Fund			10,121.91
(1,283.53)	23800/IOF0046AU12	Janus Henderson Aust Fixed Interest			1,098.73
(5,113.31)	23800/LAZ0014AU13	Lazard Global Listed Infrastructure			1,960.27
(6,155.17)	23800/MAQ0404AU3	IFP Global Franchise Fund			6,066.74
(749.47)	23800/MAQ0410AU4	Walter Scott Glob Equity Fund			
(4,170.48)	23800/MAQ0464AU2	Arrowstreet Glob Equity Fund			8,316.48
(2,352.82)	23800/MGE0001AU3	Magellan Global Fd			3,206.25
(76.79)	23800/MTP0001AU1	Multiplex Dev & Opportunity Fund			
(2,053.03)	23800/PLA0002AU6	Platinum International Fund			
(452.78)	23800/PPL0106AU1	Antares High Growth Shares Fund			
(647.22)	23800/RFA0819AU14	Pendal Small Comps Fund			5,177.09
(1,278.68)	23800/WHT0015AU26	Resolution Cap Glbl Prop Sec Fund			1,260.06
(3,669.45)	23800/WHT0039AU14	Plato Aust Shares Income Fund CI A			3,310.50
(1,866.93)	23800/ZZLMFMIF	Lm - Mortgage Income Fund			
	23900	Dividends Received			
(387.85)	23900/BHP.AX	BHP Group Limited			376.00
(404.64)	23900/SUN.AX	Suncorp Group Limited - Ordinary Fully Paid			204.48
	24200	Contributions			
	24200/O'STER00002A	(Contributions) O'Sullivan, Terence - Accumulation			300,000.00

_ast Year	Code	Account Name	Units Debits	Credits
		<u></u>	\$	\$
14,455.33	24700	Changes in Market Values of Investments		111,453.77
	25000	Interest Received		
(210.75)	25000/MBL960895605	Macquarie #5605		97.77
(46.50)	25000/OSULTF_ATO	ATO		
3,751.00	30100	Accountancy Fees	6,655.00	
825.00	30200	Administration Costs	3,607.00	
259.00	30400	ATO Supervisory Levy	259.00	
297.00	30700	Auditor's Remuneration	495.00	
20.00	31500	Bank Charges		
	37500	Investment Expenses		
14,536.08	37500/00003	Investment Expenses	8,973.80	
	37500/00005	Investment Professionals Fees	4,520.25	
4,826.00	37500/ZZTFSSANDYY PljasE	Tfs Sandalwood Project 2008 (PR 2008/4)		
	41600	Pensions Paid		
71,491.03	41600/O'SJUD00001P	(Pensions Paid) O'Sullivan, Judith - Pension (ABP (30/06/2009))	60,880.00	
23,988.14	41600/O'STER00001P	(Pensions Paid) O'Sullivan, Terence - Pension (ABP (01/07/2007))	36,810.00	
15,089.12	41600/O'STER00003P	(Pensions Paid) O'Sullivan, Terence - Pension (ABP (09/01/2015))	4,810.00	
	41600/O'STER00076P	(Pensions Paid) O'Sullivan, Terence - Pension (Account Based Pension 3)	7,500.00	
	46000	Benefits Paid/Transfers Out		
	46000/HOWCHR00001 A	(Benefits Paid/Transfers Out) Howes, Christina Jean - Accumulation	5,529.41	
(4,102.50)	48500	Income Tax Expense		3,529.60
(90,727.76)	49000	Profit/Loss Allocation Account	334,071.67	
	50010	Opening Balance		
(5,048.52)	50010/HOWCHR00001 A	(Opening Balance) Howes, Christina Jean - Accumulation		5,141.77
(714,114.72)	50010/O'SJUD00001P	(Opening Balance) O'Sullivan, Judith - Pension (ABP (30/06/2009))		655,002.20
(250,091.82)	50010/O'STER00001P	(Opening Balance) O'Sullivan, Terence - Pension (ABP (01/07/2007))		230,456.69

Credit	Debits	Units	Account Name	Code	_ast Year
160,403.5	\$		(Opening Balance) O'Sullivan, Terence - Pension (ABP (09/01/2015))	50010/O'STER00003P	(172,476.92)
			Contributions	52420	
300,000.0			(Contributions) O'Sullivan, Terence - Accumulation	52420/O'STER00002A	0.00
			Share of Profit/(Loss)	53100	
387.6			(Share of Profit/(Loss)) Howes, Christina Jean - Accumulation	53100/HOWCHR00001 A	(93.25)
82,971.5			(Share of Profit/(Loss)) O'Sullivan, Judith - Pension (ABP (30/06/2009))	53100/O'SJUD00001P	(12,378.51)
28,921.2			(Share of Profit/(Loss)) O'Sullivan, Terence - Pension (ABP (01/07/2007))	53100/O'STER00001P	(4,353.01)
12,156.4			(Share of Profit/(Loss)) O'Sullivan, Terence - Pension (ABP (09/01/2015))	53100/O'STER00003P	(3,015.76)
25,164.28			(Share of Profit/(Loss)) O'Sullivan, Terence - Pension (Account Based Pension 3)	53100/O'STER00076P	
			Pensions Paid	54160	
	60,880.00		(Pensions Paid) O'Sullivan, Judith - Pension (ABP (30/06/2009))	54160/O'SJUD00001P	71,491.03
	36,810.00		(Pensions Paid) O'Sullivan, Terence - Pension (ABP (01/07/2007))	54160/O'STER00001P	23,988.14
	4,810.00		(Pensions Paid) O'Sullivan, Terence - Pension (ABP (09/01/2015))	54160/O'STER00003P	15,089.12
	7,500.00		(Pensions Paid) O'Sullivan, Terence - Pension (Account Based Pension 3)	54160/O'STER00076P	
			Benefits Paid/Transfers Out	54500	
	5,529.41		(Benefits Paid/Transfers Out) Howes, Christina Jean - Accumulation	54500/HOWCHR00001 A	
			Internal Transfers In	56100	
167,749.9			(Internal Transfers In) O'Sullivan, Terence - Accumulation	56100/O'STER00002A	
467,749.9			(Internal Transfers In) O'Sullivan, Terence - Pension (Account Based Pension 3)	56100/O'STER00076P	
			Internal Transfers Out	57100	
	467,749.99		(Internal Transfers Out) O'Sullivan, Terence - Accumulation	57100/O'STER00002A	0.00
	167,749.99		(Internal Transfers Out) O'Sullivan, Terence - Pension (ABP (09/01/2015))	57100/O'STER00003P	
			Bank Accounts		

Last Year	Code	Account Name	Units	Debits	Credits
54,946.25	60400/MBL960895605	Macquarie #5605		\$ 83,271.44	\$
	61800	Distributions Receivable			
208.68	61800/APN0008AU	APN AREIT Fund		303.42	
7,297.03	61800/BNT0101AU3	Hyperion Small Growth Companies Fd		5,790.22	
352.58	61800/CSA0038AU12	Bentham Global Income Fund		542.56	
514.22	61800/ETL0015AU9	PIMCO Aust Bond Fd -Ws Class		27.36	
1,091.13	61800/ETL0018AU12	PIMCO Global Bond Fd - Ws Class		122.63	
72.91	61800/ETL0062AU3	SGH ICE			0.00
3,222.10	61800/FID0008AU15	Fidelity Aust Equities Fd		3,679.43	
3,663.77	61800/FRT0009AU12	Franklin Global Growth Fund-Cl W			0.00
0.00	61800/HOW0035AU13	Greencape High Conviction Fund		9,015.57	
464.44	61800/IOF0046AU12	Janus Henderson Aust Fixed Interest		491.60	
4,395.68	61800/LAZ0014AU13	Lazard Global Listed Infrastructure		1,393.66	
6,155.17	61800/MAQ0404AU3	IFP Global Franchise Fund		6,066.74	
749.47	61800/MAQ0410AU4	Walter Scott Glob Equity Fund			0.00
3,949.25	61800/MAQ0464AU2	Arrowstreet Glob Equity Fund		8,211.20	
2,352.82	61800/MGE0001AU3	Magellan Global Fd		2,112.75	
2,053.03	61800/PLA0002AU6	Platinum International Fund			0.00
0.00	61800/RFA0819AU14	Pendal Small Comps Fund		4,357.82	
571.67	61800/WHT0015AU26	Resolution Cap Glbl Prop Sec Fund		292.06	
472.97	61800/WHT0039AU14	Plato Aust Shares Income Fund CI A		138.36	
	74700	Managed Investments (Australian)			
38,319.13	74700/APN0008AU	APN AREIT Fund	43,625.9900	66,974.62	
63,829.96	74700/BNT0101AU3	Hyperion Small Growth Companies Fd	13,342.9403	72,434.82	
48,106.88	74700/CSA0038AU12	Bentham Global Income Fund	47,800.9581	50,181.45	
25,178.93	74700/ETL0015AU9	PIMCO Aust Bond Fd -Ws Class	54,647.8226	54,341.79	
41,108.54	74700/ETL0018AU12	PIMCO Global Bond Fd - Ws Class	95,290.0777	95,137.61	
30,103.79	74700/ETL0062AU3	SGH ICE	0.0000		0.00

Credits	Debits	Units	Account Name	Last Year
\$	<b>\$</b> 103,374.15	2,648.4800	Fidelity Aust Equities Fd	65,544.76
	73,987.38	30,554.3600	Franklin Global Growth Fund-Cl W	60,797.07
	121,115.64	73,248.0416	Greencape High Conviction Fund	67,800.68
	29,848.66	31,529.1645	Ardea Real Outcome Fund	
	26,263.96	24,495.3948	Janus Henderson Aust Fixed Interest	26,099.84
	65,945.31	48,986.2620	Lazard Global Listed Infrastructure	54,323.80
	105,878.57	43,417.7700	IFP Global Franchise Fund	57,826.82
0.00		0.0000	Walter Scott Glob Equity Fund	56,313.97
	44,782.37	38,446.4000	Arrowstreet Glob Equity Fund	42,787.00
	111,337.88	41,426.5068	Magellan Global Fd	58,789.28
0.00		0.0000	Platinum International Fund	44,891.25
	38,320.49	16,385.3800	Pendal Small Comps Fund	33,855.47
	74,354.36	40,044.3568	Resolution Cap Glbl Prop Sec Fund	61,876.54
	99,894.45	76,005.8179	Plato Aust Shares Income Fund CI A	63,296.85
0.00		3.0000	Tfs Sandalwood Project 2008 (PR 2008/4)	0.00
			Shares in Listed Companies (Australian)	
	8,839.74	182.0000	BHP Group Limited	6,519.24
	6,488.24	584.0000	Suncorp Group Limited - Ordinary Fully Paid	5,390.32
			Units in Unlisted Unit Trusts (Australian)	
1,338.21			APN AREIT Fund	0.00
	2,399.57		SGHICE	0.00
	650.38		Franklin Global Growth Fund - Class W	0.00
	2,608.15		Greencape High Conviction Fund	0.00
193.52			Janus Henderson Aust Fixed Interest Fund	0.00
4,011.54			Lazard Global Listed Infrastructure	0.00
	2,230.05		Pendal Small Comps Fund	0.00
	2,242.48		Resolution Cap Glbl Prop Sec Fund - Class A	0.00

As at 30 June 2021

Credits	Debits	Units	Account Name	Code	Last Year
\$	\$				
	2,372.44		Plato Australian Shares Income Fund	78400/WHT0039AU11	0.00
1,866.70			Arrowstreet Glob Equity Fund	78400/ZZARROW	0.00
	1,148.88	28,721.9500	Lm - Mortgage Income Fund	78400/ZZLMFMIF	1,608.43
263.26			Pimco Australian Bond Fund	78400/ZZPIMABF	0.00
	249.26		GST Payable/Refundable	84000	
	3,529.60		Income Tax Payable/Refundable	85000	4,102.50
2,617,889.64	2,617,889.64	-			

Current Year Profit/(Loss): 330,542.07