K & A McNeill Super Fund Reports Index

Statement of Financial Position
Operating Statement
Notes to the Financial Statements
Trustees Declaration
Compilation Report
Members Statement
Trustee Minute / Resolution
Statement of Taxable Income
Investment Summary
Investment Income
Realised Capital Gains
SMSF Annual Return
Capital Gains Schedule
Losses Schedule
General Ledger - Audit View
Trial Balance

Statement of Financial Position

As at 30 June 2021

	Note	2021	2020
		\$	\$
Assets			
Investments			
Managed Investments (Australian)	2	169,347.33	172,041.73
Total Investments	_	169,347.33	172,041.73
Other Assets			
Distributions Receivable		4,308.80	7,386.00
Macquarie CMA		4,506.67	4,153.08
GST Refundable		218.07	141.50
Income Tax Refundable		406.03	588.83
Total Other Assets	_	9,439.57	12,269.41
Total Assets	_	178,786.90	184,311.14
Net assets available to pay benefits	_ =	178,786.90	184,311.14
Represented by:			
Liability for accrued benefits allocated to members' accounts	4, 5		
McNeill, Kevin George - Pension (Account Based Pension 2)		99,328.26	100,974.35
Mcneill, Ann Josephine - Pension (Pension)		79,458.64	83,336.79
Total Liability for accrued benefits allocated to members' accounts	_	178,786.90	184,311.14

Operating Statement

For the year ended 30 June 2021

	Note	2021	2020
		\$	\$
Income			
Investment Income			
Trust Distributions	7	7,944.88	9,886.26
Interest Received		8.48	49.48
Investment Gains			
Changes in Market Values	8	17,305.60	(575.73)
Total Income	<u>-</u>	25,258.96	9,360.01
Expenses			
Accountancy Fees		2,310.00	2,982.75
Administration Costs		275.00	685.00
ATO Supervisory Levy		259.00	259.00
Auditor's Remuneration		495.00	495.00
Investment Expenses		2,973.33	1,890.35
	_	6,312.33	6,312.10
Member Payments			
Pensions Paid		24,876.90	35,602.15
Total Expenses	-	31,189.23	41,914.25
Benefits accrued as a result of operations before income tax	-	(5,930.27)	(32,554.24)
Income Tax Expense	9	(406.03)	(588.83)
Benefits accrued as a result of operations	_	(5,524.24)	(31,965.41)

Notes to the Financial Statements

For the year ended 30 June 2021

Note 1: Summary of Significant Accounting Policies

The trustees have prepared the financial statements on the basis that the superannuation fund is a non-reporting entity because there are no users dependent on general purpose financial statements. The financial statements are therefore special purpose financial statements that have been prepared in order to meet the requirements of the Superannuation Industry (Supervision) Act 1993 and accompanying Regulations, the trust deed of the fund and the needs of members.

The financial statements have also been prepared on a cash basis and are based on historical costs, except for investments, which have been measured at market values.

The following significant accounting policies, which are consistent with the policies applied in the previous period unless otherwise stated, have been adopted in the preparation of the financial statements.

The financial statements were authorised for issue by the Director(s).

a. Measurement of Investments

The fund initially recognises:

- an investment when it controls the future economic benefits expected to flow from the asset. For financial assets, the trade date is considered to be the date on which control of the future economic benefits attributable to the asset passes to the fund; and
- (ii) a financial liability on the date it becomes a party to the contractual provisions of the instrument.

Investments of the fund have been measured at their market values, which refers to the amount that a willing buyer could reasonably be expected to pay to acquire the asset from a willing seller if the following assumptions were made:

- that the buyer and the seller deal with each other at arm's length in relation to the sale;
- that the sale occurred after proper marketing of the asset; and
- that the buyer and the seller acted knowledgeably and prudentially in relation to the sale.

Market values have been determined as follows:

- shares and other securities listed on the Australian Securities Exchange by reference to the relevant market quotations at the end of the reporting period;
- (ii) units in managed funds by reference to the unit redemption price at the end of the reporting period;
- (iii) fixed-interest securities by reference to the redemption price at the end of the reporting period;
- (iv) unlisted investments are stated at trustees' assessment based on estimated market value at balance date or where necessary, an external valuer's opinion; and
- (v) investment properties at the trustees' assessment of the market value or where necessary a qualified independent valuer's opinion at the end of reporting period.

Financial liabilities, such as trade creditors and other payables, are measured at the gross value of the outstanding balance at the end of the reporting period. The trustees have determined that the gross values of the fund's financial liabilities are equivalent to their market values. Any remeasurement changes in the gross values of non-current financial liabilities (including liabilities for members' accrued benefits) are recognised in the operating statement in the periods in which they occur.

b. Cash and Cash Equivalents

Cash and cash equivalents include cash on hand and at call, deposits with banks and short-term, highly liquid investments that are readily convertible to cash and subject to an insignificant risk of change in value.

c. Revenue

Revenue is recognised at the fair value of the consideration received or receivable.

Interest revenue

Interest revenue is recognised in respect of fixed-interest securities, and cash and cash equivalent balances. Interest revenue is recognised upon receipt.

Notes to the Financial Statements

For the year ended 30 June 2021

Dividend revenue

Dividend revenue is recognised when the dividend has been paid or, in the case of dividend reinvestment schemes, when the dividend is credited to the benefit of the fund.

Rental revenue

Rental revenue arising from operating leases on investment properties is recognised upon receipt.

Distribution revenue

Distributions from unit trusts and managed funds are recognised as at the date the unit value is quoted ex-distribution and if not received at the end of the reporting period, are reflected in the statement of financial position as a receivable at market value.

Remeasurement changes in market values

Remeasurement changes in the market values of assets are recognised as income and are determined as the difference between the market value at year-end or consideration received (if sold during the year) and the market value as at the prior year-end or cost (if the investment was acquired during the period).

d. Liability for Accrued Benefits

The liability for accrued benefits represents the fund's present obligation to pay benefits to members and beneficiaries and has been calculated as the difference between the carrying amount of the assets and the carrying amount of the other payables and income tax liabilities as at the end of the reporting period.

e. Goods and Services Tax (GST)

Revenues, expenses and assets are recognised net of the amount of GST, except where the amount of GST incurred is not recoverable from the Australian Taxation Office (ATO).

The net amount of GST recoverable from, or payable to, the ATO is included with other receivables or other payables in the statement of financial position.

f. Critical Accounting Estimates and Judgements

The preparation of financial statements requires the trustees to make judgements, estimates and assumptions that affect the application of accounting policies and the reported amounts of assets and liabilities, income and expenses. Actual results may differ from these estimates.

Estimates and underlying assumptions are reviewed on an ongoing basis. Revisions to accounting estimates are recognised in the period in which the estimate is revised and in any future period affected.

Note 2: Managed Investments (Australian)

Note 2. Managed investments (Adstrainary	2021 \$	2020 \$
APN AREIT Fund	10,846.00	9,022.56
APN Asian REIT Fund	9,348.45	8,551.90
Hyperion Small Growth Companies Fund	16,194.64	23,232.08
Bentham Global Income Fund	9,912.19	9,502.41
Pimco Aust Bond Fund - Wholesale	9,701.99	9,984.93
Pimco Global Bond Fund - Wholesale	9,744.44	9,953.30

Notes to the Financial Statements

For the year ended 30 June 2021

Greencape Wsale Broadcap Fund	25,463.19	21,495.24
IFP Global Franchise	19,950.09	19,505.04
Magellan Global Fund	22,884.04	22,339.11
Platinum - International Fund	9,770.84	17,620.01
Schroder Wholesale Aust Equity Fund	25,531.46	20,835.15
	169,347.33	172,041.73

Note 4: Liability for Accrued Benefits

ote 4. Liability for Accided Bellenits	2021 \$	2020 \$
Liability for accrued benefits at beginning of year	184,311.14	216,276.55
Benefits accrued as a result of operations	(5,524.24)	(31,965.41)
Current year member movements	0.00	0.00
Liability for accrued benefits at end of year	178,786.90	184,311.14

Note 5: Vested Benefits

Vested benefits are benefits which are not conditional upon continued membership of the fund (or any factor other than resignation from the plan) and include benefits which members were entitled to receive had they terminated their fund membership as at the end of the reporting period.

	2021 \$	2020 \$
Vested Benefits	178,786.90	184,311.14

Note 6: Guaranteed Benefits

No guarantees have been made in respect of any part of the liability for accrued benefits.

Notes to the Financial Statements

For the year ended 30 June 2021

2020 \$	2021 \$	Note 7: Trust Distributions
286.33	147.77	Pimco Aust Bond Fund - Wholesale
2,731.72	1,317.80	Hyperion Small Growth Companies Fund
521.64	521.64	APN Asian REIT Fund
805.83	290.41	Platinum - International Fund
340.68	267.27	Pimco Global Bond Fund - Wholesale
392.60	592.48	Bentham Global Income Fund
878.52	589.68	APN AREIT Fund
255.30	1,643.30	Greencape Wsale Broadcap Fund
703.46	581.64	Schroder Wholesale Aust Equity Fund
894.04	849.77	Magellan Global Fund
2,076.14	1,143.12	IFP Global Franchise
9,886.26	7,944.88	
\$	\$	
•	Ų	
(4,377.70)	1,823.44	Managed Investments (Australian) APN AREIT Fund
·		
(4,377.70)	1,823.44	APN AREIT Fund
(4,377.70) (1,626.85)	1,823.44 796.55	APN AREIT Fund APN Asian REIT Fund
(4,377.70) (1,626.85) (402.23)	1,823.44 796.55 409.78	APN AREIT Fund APN Asian REIT Fund Bentham Global Income Fund
(4,377.70) (1,626.85) (402.23) 302.93	1,823.44 796.55 409.78 3,967.95	APN AREIT Fund APN Asian REIT Fund Bentham Global Income Fund Greencape Wsale Broadcap Fund
(4,377.70) (1,626.85) (402.23) 302.93 3,028.88	1,823.44 796.55 409.78 3,967.95 1,123.19	APN AREIT Fund APN Asian REIT Fund Bentham Global Income Fund Greencape Wsale Broadcap Fund Hyperion Small Growth Companies Fund
(4,377.70) (1,626.85) (402.23) 302.93 3,028.88 1,285.22	1,823.44 796.55 409.78 3,967.95 1,123.19 445.05	APN AREIT Fund APN Asian REIT Fund Bentham Global Income Fund Greencape Wsale Broadcap Fund Hyperion Small Growth Companies Fund IFP Global Franchise
(4,377.70) (1,626.85) (402.23) 302.93 3,028.88 1,285.22 607.57	1,823.44 796.55 409.78 3,967.95 1,123.19 445.05 544.93	APN AREIT Fund APN Asian REIT Fund Bentham Global Income Fund Greencape Wsale Broadcap Fund Hyperion Small Growth Companies Fund IFP Global Franchise Magellan Global Fund
(4,377.70) (1,626.85) (402.23) 302.93 3,028.88 1,285.22 607.57 200.98	1,823.44 796.55 409.78 3,967.95 1,123.19 445.05 544.93 (282.94)	APN AREIT Fund APN Asian REIT Fund Bentham Global Income Fund Greencape Wsale Broadcap Fund Hyperion Small Growth Companies Fund IFP Global Franchise Magellan Global Fund Pimco Aust Bond Fund - Wholesale
(4,377.70) (1,626.85) (402.23) 302.93 3,028.88 1,285.22 607.57 200.98 271.33	1,823.44 796.55 409.78 3,967.95 1,123.19 445.05 544.93 (282.94) (208.86)	APN Asian REIT Fund Bentham Global Income Fund Greencape Wsale Broadcap Fund Hyperion Small Growth Companies Fund IFP Global Franchise Magellan Global Fund Pimco Aust Bond Fund - Wholesale Pimco Global Bond Fund - Wholesale
(4,377.70) (1,626.85) (402.23) 302.93 3,028.88 1,285.22 607.57 200.98 271.33 (752.53)	1,823.44 796.55 409.78 3,967.95 1,123.19 445.05 544.93 (282.94) (208.86) 2,668.77	APN AREIT Fund APN Asian REIT Fund Bentham Global Income Fund Greencape Wsale Broadcap Fund Hyperion Small Growth Companies Fund IFP Global Franchise Magellan Global Fund Pimco Aust Bond Fund - Wholesale Pimco Global Bond Fund - Wholesale Platinum - International Fund

Realised Movements in Market Value 2021 2020

Notes to the Financial Statements

For the year ended 30 June 2021

	\$	\$
Managed Investments (Australian) APN AREIT Fund	0.00	1,174.40
Hyperion Small Growth Companies Fund	1,839.37	643.34
Magellan Global Fund	0.00	1,993.35
Platinum - International Fund	(517.94)	0.00
	1,321.42	3,811.08
Total Realised Movement	1,321.42	3,811.08
Fotal Market Movement	17,305.59	(575.74)
Note 9: Income Tax Expense	2024	2020
The components of tax expense comprise	2021 \$	2020 \$
Current Tax	(406.03)	(588.83)
Income Tax Expense	(406.03)	(588.83)
		(666.88)
The prima facie tax on benefits accrued before income tax is reconciled to Prima facie tax payable on benefits accrued before income tax at 15% Less:		(4,883.14)
The prima facie tax on benefits accrued before income tax is reconciled to Prima facie tax payable on benefits accrued before income tax at 15%	the income tax as follows:	
The prima facie tax on benefits accrued before income tax is reconciled to Prima facie tax payable on benefits accrued before income tax at 15% Less:	the income tax as follows:	
The prima facie tax on benefits accrued before income tax is reconciled to Prima facie tax payable on benefits accrued before income tax at 15% Less: Tax effect of:	the income tax as follows: (889.54)	(4,883.14)
The prima facie tax on benefits accrued before income tax is reconciled to Prima facie tax payable on benefits accrued before income tax at 15% Less: Tax effect of: Increase in MV of Investments	2,397.63	(4,883.14)
The prima facie tax on benefits accrued before income tax is reconciled to Prima facie tax payable on benefits accrued before income tax at 15% Less: Tax effect of: Increase in MV of Investments Exempt Pension Income	2,397.63 439.05	(4,883.14) 0.00 519.00
The prima facie tax on benefits accrued before income tax is reconciled to Prima facie tax payable on benefits accrued before income tax at 15% Less: Tax effect of: Increase in MV of Investments Exempt Pension Income Realised Accounting Capital Gains	2,397.63 439.05 198.21	(4,883.14) 0.00 519.00 571.66
The prima facie tax on benefits accrued before income tax is reconciled to Prima facie tax payable on benefits accrued before income tax at 15% Less: Tax effect of: Increase in MV of Investments Exempt Pension Income Realised Accounting Capital Gains Accounting Trust Distributions	2,397.63 439.05 198.21 1,191.73	(4,883.14) 0.00 519.00 571.66 1,482.94
The prima facie tax on benefits accrued before income tax is reconciled to Prima facie tax payable on benefits accrued before income tax at 15% Less: Tax effect of: Increase in MV of Investments Exempt Pension Income Realised Accounting Capital Gains Accounting Trust Distributions Other Non Taxable Income Add:	2,397.63 439.05 198.21 1,191.73	(4,883.14) 0.00 519.00 571.66 1,482.94
The prima facie tax on benefits accrued before income tax is reconciled to Prima facie tax payable on benefits accrued before income tax at 15% Less: Tax effect of: Increase in MV of Investments Exempt Pension Income Realised Accounting Capital Gains Accounting Trust Distributions Other Non Taxable Income Add: Tax effect of:	2,397.63 439.05 198.21 1,191.73 4.33	0.00 519.00 571.66 1,482.94
The prima facie tax on benefits accrued before income tax is reconciled to Prima facie tax payable on benefits accrued before income tax at 15% Less: Tax effect of: Increase in MV of Investments Exempt Pension Income Realised Accounting Capital Gains Accounting Trust Distributions Other Non Taxable Income Add: Tax effect of: Decrease in MV of Investments	2,397.63 439.05 198.21 1,191.73 4.33	0.00 519.00 571.66 1,482.94 0.00
The prima facie tax on benefits accrued before income tax is reconciled to Prima facie tax payable on benefits accrued before income tax at 15% Less: Tax effect of: Increase in MV of Investments Exempt Pension Income Realised Accounting Capital Gains Accounting Trust Distributions Other Non Taxable Income Add: Tax effect of: Decrease in MV of Investments Pension non deductible expenses	2,397.63 439.05 198.21 1,191.73 4.33	0.00 519.00 571.66 1,482.94 0.00 658.02 946.65

Notes to the Financial Statements

For the year ended 30 June 2021

Taxable Trust Distributions	141.73	237.02
Distributed Foreign Income	221.15	168.97
Rounding	(0.21)	(0.09)
Less credits:		
Franking Credits	406.03	588.83
Current Tax or Refund	(406.03)	(588.83)

K & A McNeill Super Fund K & A McNeill Pty Ltd ACN: 151796959

Trustees Declaration

The directors of the trustee company have determined that the fund is not a reporting entity and that the special purpose financial statements should be prepared in accordance with the accounting policies described in Note 1 to the financial statements.

In the opinion of the directors of the trustee company:

- (i) the financial statements and notes to the financial statements for the year ended 30 June 2021 present fairly, in all material respects, the financial position of the superannuation fund at 30 June 2021 and the results of its operations for the year then ended in accordance with the accounting policies described in Note 1 to the financial statements;
- (ii) the financial statements and notes to the financial statements have been prepared in accordance with the requirements of the trust deed; and
- (iii) the operation of the superannuation fund has been carried out in accordance with its trust deed and in compliance with the requirements of the Superannuation Industry (Supervision) Act 1993 and associated Regulations during the year ended 30 June 2021.

Kevin George McNeill
K & A McNeill Pty Ltd
Director

Ann Josephine Mcneill
K & A McNeill Pty Ltd

Dated thisday of2021

Director

Signed in accordance with a resolution of the directors of the trustee company by:

Compilation Report

We have compiled the accompanying special purpose financial statements of the K & A McNeill Super Fund which comprise the

statement of financial position as at 30/06/2021 the operating statement for the year then ended, a summary of significant accounting policies and other explanatory notes. The specific purpose for which the special purpose financial statements have been prepared is set

out in Note 1 to the financial statements.

The Responsibility of the Trustee

The Trustee of K & A McNeill Super Fund are solely responsible for the information contained in the special purpose financial

statements, the reliability, accuracy and completeness of the information and for the determination that the financial reporting

framework used is appropriate to meet their needs and for the purpose that the financial statements were prepared.

Our Responsibility

On the basis of information provided by the Trustee, we have compiled the accompanying special purpose financial statements in

accordance with the financial reporting framework as described in Note 1 to the financial statements and APES 315: Compilation of

Financial Information.

We have applied our expertise in accounting and financial reporting to compile these financial statements in accordance with the

financial reporting framework described in Note 1 to the financial statements. We have complied with the relevant ethical requirements

of APES 110: Code of Ethics for Professional Accountants.

Assurance Disclaimer

Since a compilation engagement is not an assurance engagement, we are not required to verify the reliability, accuracy or

completeness of the information provided to us by management to compile these financial statements. Accordingly, we do not express

an audit opinion or a review conclusion on these financial statements.

The special purpose financial statements were compiled exclusively for the benefit of the directors of the trustee company who are

responsible for the reliability, accuracy and completeness of the information used to compile them. We do not accept responsibility for

the contents of the special purpose financial statements.

Julie Chapman

of

Superannuation Professionals Pty Ltd Suite 2A, 140 Bundall Road, BUNDALL, Queensland 4217

Signed:

Dated: 08/11/2021

Members Statement

Kevin George McNeill 102/1 The Inlet Drive

Carrara, Queensland, 4211, Australia

You		

Date of Birth: Provided
Age: 81
Tax File Number: Provided
Date Joined Fund: 01/07/2011

Service Period Start Date:

Date Left Fund:

Member Code: MCNKEV00002A

Account Start Date 01/07/2011

Account Phase: Accumulation Phase

Account Description: Accumulation

Nominated Beneficiaries N/A

Vested Benefits

Total Death Benefit 0.00

Current Salary 0.00

Previous Salary 0.00

Disability Benefit 0.00

Your Balance

Total Benefits

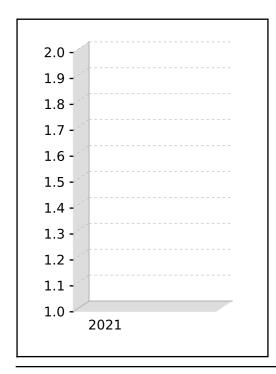
Preservation Components

Preserved

Unrestricted Non Preserved Restricted Non Preserved

Tax Components

Tax Free Taxable



Your Detailed Account Summary

This Year

Opening balance at 01/07/2020

Increases to Member account during the period

Employer Contributions

Personal Contributions (Concessional)

Personal Contributions (Non Concessional)

Government Co-Contributions

Other Contributions

Proceeds of Insurance Policies

Transfers In

Net Earnings

Internal Transfer In

Decreases to Member account during the period

Pensions Paid

Contributions Tax

Income Tax

No TFN Excess Contributions Tax

Excess Contributions Tax

Refund Excess Contributions

Division 293 Tax

Insurance Policy Premiums Paid

Management Fees

Member Expenses

Benefits Paid/Transfers Out

Superannuation Surcharge Tax

Internal Transfer Out

Closing balance at 30/06/2021

0.00

Members Statement

Kevin George McNeill 102/1 The Inlet Drive

Carrara, Queensland, 4211, Australia

Your	Dei	taı	IS

Date of Birth: Provided
Age: 81
Tax File Number: Provided
Date Joined Fund: 01/07/2011

Service Period Start Date:

Date Left Fund:

Member Code: MCNKEV00003P

Account Start Date 01/07/2016

Account Phase: Retirement Phase

Account Description: Account Based Pension 2

Nominated Beneficiaries

N/A

Vested Benefits 99,328.26
Total Death Benefit 99,328.26

Current Salary 0.00
Previous Salary 0.00

Disability Benefit 0.00

Your Balance

Total Benefits 99,328.26

Preservation Components

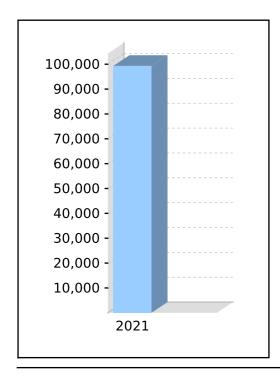
Preserved

Unrestricted Non Preserved 99,328.26

Restricted Non Preserved

Tax Components

Tax Free (60.11%) 59,701.80 Taxable 39,626.46



Your Detailed Account Summary

This Year

Opening balance at 01/07/2020 100,974.35

Increases to Member account during the period

Employer Contributions

Personal Contributions (Concessional)

Personal Contributions (Non Concessional)

Government Co-Contributions

Other Contributions

Proceeds of Insurance Policies

Transfers In

Net Earnings 10,674.93

Internal Transfer In

Decreases to Member account during the period

Pensions Paid 12,321.02

Contributions Tax

Income Tax

No TFN Excess Contributions Tax

Excess Contributions Tax

Refund Excess Contributions

Division 293 Tax

Insurance Policy Premiums Paid

Management Fees

Member Expenses

Benefits Paid/Transfers Out

Superannuation Surcharge Tax

Internal Transfer Out

Closing balance at 30/06/2021 99,328.26

Members Statement

Ann Josephine Mcneill 102/1 The Inlet Drive Carrara, Queensland, 4211, Australia

Your Details

Date of Birth: Provided
Age: 79
Tax File Number: Provided
Date Joined Fund: 01/07/2011
Service Period Start Date: 06/01/1988

Date Left Fund:

Member Code: MCNANN00001P

Account Start Date 24/10/2011

Account Phase: Retirement Phase

Account Description: Pension

Nominated Beneficiaries

N/A

Vested Benefits

79,458.64

Total Death Benefit

79,458.64

Current Salary

0.00

Previous Salary

0.00

Your Balance

Total Benefits 79,458.64

Preservation Components

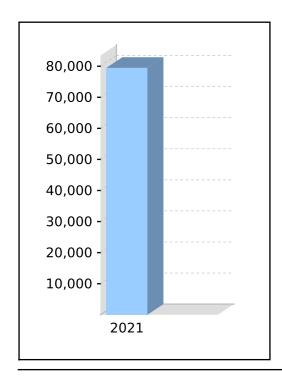
Preserved

Unrestricted Non Preserved 79,458.64

Restricted Non Preserved

Tax Components

Tax Free (62.67%) 49,797.18 Taxable 29,661.46



Your Detailed Account Summary

This Year
Opening balance at 01/07/2020 83,336.79

0.00

Increases to Member account during the period

Employer Contributions

Disability Benefit

Personal Contributions (Concessional)

Personal Contributions (Non Concessional)

Government Co-Contributions

Other Contributions

Proceeds of Insurance Policies

Transfers In

Net Earnings 8,677.73

Internal Transfer In

Decreases to Member account during the period

Pensions Paid 12,555.88

Contributions Tax

Income Tax

No TFN Excess Contributions Tax

Excess Contributions Tax

Refund Excess Contributions

Division 293 Tax

Insurance Policy Premiums Paid

Management Fees

Member Expenses

Benefits Paid/Transfers Out

Superannuation Surcharge Tax

Internal Transfer Out

Closing balance at 30/06/2021 79,458.64

Members Statement

Ann Josephine Mcneill 102/1 The Inlet Drive

Carrara, Queensland, 4211, Australia

Your Details

Date of Birth: Provided
Age: 79
Tax File Number: Provided
Date Joined Fund: 01/07/2011

Service Period Start Date:

Date Left Fund:

Member Code: MCNANN00002A

Account Start Date 01/07/2011

Account Phase: Accumulation Phase

Account Description: Accumulation

Nominated Beneficiaries

N/A

Vested Benefits

Your Balance

Total Benefits

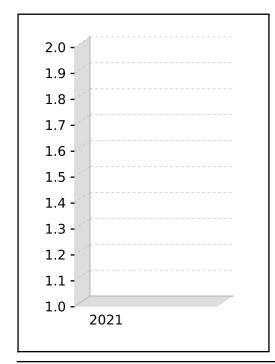
Preservation Components

Preserved

Unrestricted Non Preserved Restricted Non Preserved

Tax Components

Tax Free Taxable



Your Detailed Account Summary

This Year

Opening balance at 01/07/2020

Increases to Member account during the period

Employer Contributions

Personal Contributions (Concessional)

Personal Contributions (Non Concessional)

Government Co-Contributions

Other Contributions

Proceeds of Insurance Policies

Transfers In

Net Earnings

Internal Transfer In

Decreases to Member account during the period

Pensions Paid

Contributions Tax

Income Tax

No TFN Excess Contributions Tax

Excess Contributions Tax

Refund Excess Contributions

Division 293 Tax

Insurance Policy Premiums Paid

Management Fees

Member Expenses

Benefits Paid/Transfers Out

Superannuation Surcharge Tax

Internal Transfer Out

Closing balance at 30/06/2021

0.00

Memorandum of Resolutions of the Director(s) of

K & A McNeill Pty Ltd ACN: 151796959

ATF K & A McNeill Super Fund

FINANCIAL STATEMENTS OF SUPERANNUATION FUND:

It was resolved that the financial statements would be prepared as special purpose financial statements as, in the opinion of the trustee(s), the superannuation fund is a non-reporting entity and therefore is not required to comply with all Australian Accounting Standards.

The Chair tabled the financial statements and notes to the financial statements of the superannuation fund in respect of the year ended 30 June 2021 and it was resolved that such statements be and are hereby adopted as tabled.

ANNUAL RETURN: Being satisfied that the fund had complied with the requirements of the

Superannuation Industry (Supervision) Act 1993 (SISA) and Regulations during the year ended 30 June 2021, it was resolved that the annual return be

approved, signed and lodged with the Australian Taxation Office.

INVESTMENT STRATEGY: The allocation of the fund's assets and the fund's investment performance over

the financial year were reviewed and found to be within the acceptable ranges outlined in the investment strategy. After considering the risk, rate of return and liquidity of the investments and the ability of the fund to discharge its existing liabilities, it was resolved that the investment strategy continues to reflect the purposes and circumstances of the fund and its members. Accordingly, no

changes in the investment strategy were required.

INSURANCE COVER: The trustee(s) reviewed the current life and total and permanent disability

insurance coverage on offer to the members and resolved that the current

insurance arrangements were appropriate for the fund.

ALLOCATION OF INCOME: It was resolved that the income of the fund would be allocated to the members

based on their average daily balance (an alternative allocation basis may be

percentage of opening balance).

INVESTMENT ACQUISITIONS: It was resolved to ratify the investment acquisitions throughout the financial year

ended 30 June 2021.

INVESTMENT DISPOSALS: It was resolved to ratify the investment disposals throughout the financial year

ended 30 June 2021.

AUDITORS: It was resolved that

Tony Boys

of

GPO Box 3376. Rundle Mall. South Australia 5000

act as auditors of the Fund for the next financial year.

TAX AGENTS: It was resolved that

Superannuation Professionals Pty Ltd

act as tax agents of the Fund for the next financial year.

PAYMENT OF BENEFITS: The trustee has ensured that any payment of benefits made from the Fund,

meets the requirements of the Fund's deed and does not breach the

superannuation laws in relation to:

1. making payments to members; and,

2. breaching the Fund or the member investment strategy.

The trustee has reviewed the payment of the benefit and received advice that

Memorandum of Resolutions of the Director(s) of K & A McNeill Pty Ltd ACN: 151796959

ATF K & A McNeill Super Fund

	the transfer is in accordance with the Deed and the superannuation laws. As such the trustee has resolved to allow the payment of the benefits on behalf of the member.
CLOSURE:	Signed as a true record –
	Kevin George McNeill
	08 November 2021
	Ann Josephine Mcneill
	08 November 2021

Statement of Taxable Income

For the year ended 30 June 2021

	2021
	\$
Benefits accrued as a result of operations	(5,930.27)
Less	
Other Non Taxable Income	28.89
Increase in MV of investments	15,984.17
Exempt current pension income	2,927.00
Realised Accounting Capital Gains	1,321.43
Accounting Trust Distributions	7,944.88
	28,206.37
Add	
SMSF non deductible expenses	6,341.00
Pension Payments	24,876.90
Franking Credits	406.03
Foreign Credits	94.84
Taxable Trust Distributions	944.85
Distributed Foreign income	1,474.36
	34,137.98
SMSF Annual Return Rounding	(1.34)
Taxable Income or Loss	0.00
Income Tax on Taxable Income or Loss	0.00
Less	
Franking Credits	406.03
CURRENT TAX OR REFUND	(406.03)
Supervisory Levy	259.00

K & A McNeill Super Fund
Investment Summary Report

As at 30 June 2021

Investment	Units	Market Price	Market Value	Average Cost	Accounting Cost	Unrealised Gain/(Loss)	Gain/ (Loss)%	Portfolio Weight%
Cash/Bank Accounts								
Macquarie CMA		4,506.670000	4,506.67	4,506.67	4,506.67			2.59 %
			4,506.67		4,506.67		0.00 %	2.59 %
Managed Investments (Australian)								
APN0008AU APN AREIT Fund	7,064.88	1.535200	10,846.00	1.35	9,548.50	1,297.50	13.59 %	6.24 %
APN0023AU APN Asian REIT Fund	5,216.48	1.792100	9,348.45	1.92	10,000.00	(651.55)	(6.52) %	5.38 %
CSA0038AU Bentham Global Income Fund	9,441.98	1.049800	9,912.19	1.06	10,000.00	(87.81)	(0.88) %	5.70 %
HOW0034AU Greencape Wsale Broadcap Fund	14,222.07	1.790400	25,463.19	1.42	20,129.85	5,333.34	26.49 %	14.65 %
BNT0101AU Hyperion Small Growth Companies Fund	2,983.15	5.428700	16,194.64	4.18	12,482.71	3,711.93	29.74 %	9.32 %
MAQ0404AU IFP Global Franchise	8,180.96	2.438600	19,950.09	2.44	20,000.00	(49.91)	(0.25) %	11.48 %
MGE0001AU Magellan Global Fund	8,514.68	2.687600	22,884.04	1.71	14,549.88	8,334.16	57.28 %	13.16 %
ETL0015AU Pimco Aust Bond Fund - Wholesale	9,756.63	0.994400	9,701.99	1.00	9,794.68	(92.69)	(0.95) %	5.58 %
ETL0018AU Pimco Global Bond Fund - Wholesale	9,760.05	0.998400	9,744.44	1.01	9,854.89	(110.45)	(1.12) %	5.60 %
PLA0002AU Platinum - International Fund	4,533.40	2.155300	9,770.84	2.09	9,482.06	288.78	3.05 %	5.62 %
SCH0101AU Schroder Wholesale Aust Equity Fund	17,595.77	1.451000	25,531.46	1.15	20,233.38	5,298.08	26.18 %	14.69 %
			169,347.33		146,075.95	23,271.38	15.93 %	97.41 %
			173,854.00		150,582.62	23,271.38	15.45 %	100.00 %

K & A McNeill Super Fund Investment Income Report

As at 30 June 2021

Investment	Total Income	Franked	Unfranked	Interest/ Other	Franking Credits	Foreign Income	Foreign Credits * 1	assessable Income (Excl. Capital Gains) * 2		Other Deductions	Distributed Capital Gains	Non- Assessable Payments
Bank Accounts												
Macquarie CMA	8.48			8.48	0.00	0.00	0.00	8.48			0.00	0.00
	8.48			8.48	0.00	0.00	0.00	8.48			0.00	0.00
Managed Investments (Australian)												
APN0008AU APN AREIT Fund	589.68	0.00	0.00	78.10	0.00	2.22	0.39	80.71	0.00	0.00	529.91	(20.55)
APN0023AU APN Asian REIT Fund	521.64				0.00	356.57	32.59	389.16		0.00	146.94	18.13
CSA0038AU Bentham Global Income Fund	592.48			70.28	0.00	516.29	0.00	586.57		0.00	0.00	5.91
HOW0034AUGreencape Wsale Broadcap Fund	1,643.30	208.75	38.92	44.80	153.86	21.86	5.13	473.32		0.00	1,318.41	10.56
BNT0101AU Hyperion Small Growth Companies Fund	1,317.80	0.00			29.39	0.00	0.00	29.39		28.89	1,317.82	28.87
MAQ0404AU IFP Global Franchise	1,143.12		0.00	1.03	0.00	272.81	52.29	326.13		0.00	869.28	0.00
MGE0001AU Magellan Global Fund	849.77	0.00	0.00	0.00	0.00	0.00	0.00	0.00	0.00	0.00	399.26	450.51
ETL0015AU Pimco Aust Bond Fund - Wholesale	147.77			13.51	0.00	13.58	0.00	27.09		0.00	0.00	120.68
ETL0018AU Pimco Global Bond Fund - Wholesale	267.27			3.49	0.00	263.78	0.00	267.27		0.00	0.00	0.00
PLA0002AU Platinum - International Fund	290.41	0.00	0.00	0.00	0.58	0.00	0.00	0.58	0.00	0.00	290.41	0.00
SCH0101AU Schroder Wholesale Aust Equity Fund	581.64	386.05	49.79	50.13	222.20	27.25	4.44	739.86		0.00	882.68	(814.26)
	7,944.88	594.80	88.71	261.34	406.03	1,474.36	94.84	2,920.08	0.00	28.89	5,754.71	(200.15)
	7,953.36	594.80	88.71	269.82	406.03	1,474.36	94.84	2,928.56	0.00	28.89	5,754.71	(200.15)

Total Assessable Income	6,887.17
Net Capital Gain	3,958.61
Assessable Income (Excl. Capital Gains)	2,928.56

For a breakdown of Distributed Capital Gains and Non-Assessable Payments refer to Distributions Reconciliation Report.

^{* 1} Includes foreign credits from foreign capital gains.

^{* 2} Assessable Income in the SMSF Annual Return will be different as capital gains and losses from disposals of assets have not been included.

K & A McNeill Super Fund

Realised Capital Gains Report

For The Period 01 July 2020 - 30 June 2021

nvestment		Acc	ounting Treatme	nt					Tax Treatme	ent		
Purchase Contract Date	Disposal Contract Date	Units	Cost	Proceeds	Accounting Profit/(Loss)	Adjusted Cost Base	Reduced Cost Base	Indexed Cost Base	Indexed Gains	Discounted Gains (Gross)	Other Gains	Capital Loss
Managed Inve	estments (Austra	lian)										
APN AREI	T Fund											
		0.00	0.00	0.00	0.00	0.00	0.00	0.00	0.00	513.78	16.13	0.00
		0.00	0.00	0.00	0.00	0.00	0.00	0.00	0.00	513.78	16.13	0.00
APN Asian	REIT Fund											
		0.00	0.00	0.00	0.00	0.00	0.00	0.00	0.00	146.94	0.00	0.00
		0.00	0.00	0.00	0.00	0.00	0.00	0.00	0.00	146.94	0.00	0.00
BNT0101A Companies	NU - Hyperion Sma s Fund	all Growth										
31/05/2019	23/12/2020	1,117.92	5,000.00	5,967.78	967.78	4,993.35	4,993.35	0.00	0.00	974.43	0.00	0.00
20/04/2015	23/12/2020	755.34	3,160.63	4,032.22	871.58	3,156.14	3,156.14	0.00	0.00	876.07	0.00	0.00
		1,873.26	8,160.63	10,000.00	1,839.36	8,149.49	8,149.49	0.00	0.00	1,850.50	0.00	0.00
Greencape	e Wsale Broadcap	Fund										
		0.00	0.00	0.00	0.00	0.00	0.00	0.00	0.00	969.26	349.15	0.00
		0.00	0.00	0.00	0.00	0.00	0.00	0.00	0.00	969.26	349.15	0.00
Hyperion S Fund	Small Growth Com	panies										
		0.00	0.00	0.00	0.00	0.00	0.00	0.00	0.00	1,317.81	0.00	0.00
		0.00	0.00	0.00	0.00	0.00	0.00	0.00	0.00	1,317.81	0.00	0.00
IFP Global	Franchise											
		0.00	0.00	0.00	0.00	0.00	0.00	0.00	0.00	869.28	0.00	0.00
		0.00	0.00	0.00	0.00	0.00	0.00	0.00	0.00	869.28	0.00	0.00

K & A McNeill Super Fund

Realised Capital Gains Report

For The Period 01 July 2020 - 30 June 2021

Investment		Acc	ounting Treatme	nt					Tax Treatme	ent		
Purchase Contract Date	Disposal Contract Date	Units	Cost	Proceeds	Accounting Profit/(Loss)	Adjusted Cost Base	Reduced Cost Base	Indexed Cost Base	Indexed Gains	Discounted Gains (Gross)	Other Gains	Capital Loss
Managed Inv	estments (Austra	lian)										
Magellan	Global Fund											
		0.00	0.00	0.00	0.00	0.00	0.00	0.00	0.00	399.25	0.00	0.00
		0.00	0.00	0.00	0.00	0.00	0.00	0.00	0.00	399.25	0.00	0.00
PLA0002 <i>F</i> Fund	AU - Platinum - Inte	ernational										
04/03/2014	22/12/2020	5,028.66	10,517.94	10,000.00	(517.94)	10,517.94	10,517.94	0.00	0.00	0.00	0.00	(517.94)
		0.00	0.00	0.00	0.00	0.00	0.00	0.00	0.00	291.00	0.00	0.00
		5,028.66	10,517.94	10,000.00	(517.94)	10,517.94	10,517.94	0.00	0.00	291.00	0.00	(517.94)
Schroder V	Wholesale Aust Ed	quity										
		0.00	0.00	0.00	0.00	0.00	0.00	0.00	0.00	882.68	0.00	0.00
		0.00	0.00	0.00	0.00	0.00	0.00	0.00	0.00	882.68	0.00	0.00
		6,901.92	18,678.57	20,000.00	1,321.42	18,667.43	18,667.43	0.00	0.00	7,240.50	365.28	(517.94)
		6,901.92	18,678.57	20,000.00	1,321.42	18,667.43	18,667.43	0.00	0.00	7,240.50	365.28	(517.94)

Page 1

Self-managed superannuation fund annual return 2021

To complete this annual return
■ Print clearly, using a BLACK pen only.

■ Use BLOCK LETTERS and print one character per box.

	The Self-managed superannuation fund annual return instructions 2021 (NAT 71606) (the instructions) can assist you to complete this annual return. The SMSF annual return cannot be used to notify us of a change in fund membership. You must update fund details via ABR.gov.au or complete the Change of details for superannuation entities form (NAT 3036).	■ Place in ALL applicable boxes. Postal address for annual returns: Australian Taxation Office GPO Box 9845 [insert the name and postcode of your capital city] For example; Australian Taxation Office GPO Box 9845 SYDNEY NSW 2001							
_ Se	ection A: Fund information								
		To assist proce							
1	Tax file number (TFN) The ATO is authorised by law to request your TFN. You are the chance of delay or error in processing your annual returns.		quote your		it could increase				
2	Name of self-managed superannuation fund (SMSF	·)							
 3	Australian business number (ABN) (if applicable)								
4	Current postal address								
Sub	ourb/town			State/territory	Postcode				
 5	Annual return status Is this an amendment to the SMSF's 2021 return?	A No	Yes						
	Is this the first required return for a newly registered SMSF?	B No	Yes						

Who should complete this annual return?
Only self-managed superannuation funds (SMSFs) can complete

this annual return. All other funds must complete the Fund

OFFICIAL: Sensitive (when completed)

6 Audi Title: Famil	tor's Mr		Other					
First	given	name		Other giver	n names			
SMS	SF Au	uditor Number	Auditor's phone r	umber				
Post	al ad	ddress						
Subu	rb/tov	wn					State/territory	Postcode
Date	aud	lit was completed A	Month /	Year				
Was	Part	A of the audit report qualified	l? B	No	Yes			
Was	Part	: B of the audit report qualified	i? C	No	Yes			
		of the audit report was qualified reported issues been rectified?		No	Yes			
7		ctronic funds transfer (E need your self-managed super		nstitution (details to pay any	super payments	and tax refunds o	wing to you.
	Α	Fund's financial instituti	ion account de	etails				
		This account is used for superfund BSB number Fund account name	er contributions a		ers. Do not provid account number	_	count here.	
		I would like my tax refunds m	nade to this acco	unt.	Go to C.			
	В	Financial institution acc This account is used for tax in BSB number Account name		provide a				

C Electronic service address alias

Provide the electronic service address alias (ESA) issued by your SMSF messaging provider. (For example, SMSFdataESAAlias). See instructions for more information.

8	Status	of SMSF	Australian superar	nnuation fund	A No	Yes	Fund benefit structure	B Code				
		Does the Go	ne fund trust deed allow a overnment's Super Co-cor Low Income Sup	ntribution and	C No	Yes						
9	Was the		ound up during the ir If yes, provide the date on which the fund was wound	Day /	? Month	Year	Have all tax lodgment and payment obligations been met?	Yes				
10	Exemp	t current	pension income									
	Did the fund pay retirement phase superannuation income stream benefits to one or more members in the income year?											
			k exemption for current penpt current pension incom		, you must	pay at leas	t the minimum benefit payment u	nder the law.				
	No	Go to Se	ction B: Income.									
	Yes Exempt current pension income amount A\$											
		Which method did you use to calculate your exempt current pension income?										
			Segregated assets m	ethod B								
	Unsegregated assets method C Was an actuarial certificate obtained? D Yes											
	Did the fund have any other income that was assessable?											
	E Yes	Go to	Section B: Income.									
	No Choosing 'No' means that you do not have any assessable income, including no-TFN quoted contributions. Go to Section C: Deductions and non-deductible expenses. (Do not complete Section B: Income.)											
			itled to claim any tax offse ion D: Income tax calcula									

Section B: Income

Do not complete this section if all superannuation interests in the SMSF were supporting superannuation income streams in the retirement phase for the entire year, there was no other income that was assessable, and you have not realised a deferred notional gain. If you are entitled to claim any tax offsets, you can record these at Section D: Income tax calculation statement. If the total capital loss or total capital gain is greater than 11 Income \$10,000 or you elected to use the transitional CGT relief in Did you have a capital gains tax G No Yes 2017 and the deferred notional gain has been realised, (CGT) event during the year? complete and attach a Capital gains tax (CGT) schedule 2021. Have you applied an M No Yes exemption or rollover? Net capital gain Gross rent and other leasing and hiring income **B** \$ Gross interest Forestry managed investment **X** \$ scheme income Gross foreign income Loss **D1**\$ Net foreign income **D** \$ **E** \$ Australian franking credits from a New Zealand company Number Transfers from F\$ foreign funds Gross payments where **H** \$ ABN not quoted Loss Calculation of assessable contributions Gross distribution Assessable employer contributions I \$ from partnerships **R1**\$ *Unfranked dividend **J** \$ amount sula Assessable personal contributions *Franked dividend **R2** \$ **K** \$ amount plus **No-TFN-quoted contributions *Dividend franking credit **R3** \$ Code *Gross trust (an amount must be included even if it is zero) **M** \$ distributions Transfer of liability to life insurance company or PST Assessable contributions **R6**\$ R\$ (R1 plus R2 plus R3 less R6) Calculation of non-arm's length income Code *Net non-arm's length private company dividends *Other income S\$ **U1** \$ *Assessable income plus *Net non-arm's length trust distributions due to changed tax T \$ status of fund Net non-arm's plus *Net other non-arm's length income length income (subject to 45% tax rate) (U1 plus U2 plus U3) U\$ **U3** \$ Loss #This is a mandatory **GROSS INCOME W** \$ label. (Sum of labels A to U) *If an amount is **Y**\$ Exempt current pension income entered at this label. check the instructions Loss TOTAL ASSESSABLE to ensure the correct INCOME (W less Y)

OFFICIAL: Sensitive (when completed)

Page 4

tax treatment has been applied.

Section C: Deductions and non-deductible expenses

12 Deductions and non-deductible expenses

■ Under 'Deductions' list all expenses and allowances you are entitled to claim a deduction for. Under 'Non-deductible expenses', list all other expenses or normally allowable deductions that you cannot claim as a deduction (for example, all expenses related to exempt current pension income should be recorded in the 'Non-deductible expenses' column).

	DEDUCTIONS	NON-DEDUCTIBLE EXPENSES	;
Interest expenses within Australia	A1 \$	A2 \$	
Interest expenses overseas	B1 \$	B2 \$	
Capital works expenditure	DID	D2 \$	
Decline in value of depreciating assets	E1 \$	E2 \$	
Insurance premiums – members	F1 \$	F2 \$	
SMSF auditor fee	H1 \$	H2 \$	
Investment expenses	I1 \$	I2 \$	
Management and administration expenses	J1 \$	J2 \$	
Forestry managed investment scheme expense	U1 \$	U2 \$	Code
Other amounts	L1 \$	L2 \$	Code
Tax losses deducted	M1 \$		

TOTAL DEDUCTIONS N\$

(Total A1 to M1)

***TAXABLE INCOME OR LOSS** Loss

#This is a mandatory (TOTAL ASSESSABLE INCOME less TOTAL DEDUCTIONS label.

TOTAL SMSF EXPENSES Z\$

Y\$

(N plus Y)

TOTAL NON-DEDUCTIBLE EXPENSES

(Total A2 to L2)

Section D: Income tax calculation statement

#Important:

Section B label R3, Section C label O and Section D labels A,T1, J, T5 and I are mandatory. If you leave these labels blank, you will have specified a zero amount.

13 Calculation statement

Please refer to the Self-managed superannuation fund annual return instructions 2021 on how to complete the calculation statement.

#Taxable income A\$

(an amount must be included even if it is zero)

#Tax on taxable income T1\$

(an amount must be included even if it is zero)

#Tax on no-TFN-quoted contributions

(an amount must be included even if it is zero)

Gross tax **B** \$

(T1 plus J)

Foreign income tax offset

C1 \$

Rebates and tax offsets

Non-refundable non-carry forward tax offsets

C2 \$

(C1 plus C2)

SUBTOTAL 1

T2\$

(B less C - cannot be less than zero)

Early stage venture capital limited partnership tax offset

D1\$

Early stage venture capital limited partnership tax offset carried forward from previous year

D2\$

Early stage investor tax offset

D3\$

Early stage investor tax offset carried forward from previous year

D4\$

Non-refundable carry forward tax offsets

D\$

(D1 plus D2 plus D3 plus D4)

SUBTOTAL 2

T3 \$

(T2 less D - cannot be less than zero)

Complying fund's franking credits tax offset

E1\$

No-TFN tax offset

E2\$

National rental affordability scheme tax offset

E3\$

E4\$

Exploration credit tax offset

Refundable tax offsets

E\$

(E1 plus E2 plus E3 plus E4)

*TAX PAYABLE **T5** \$

(T3 less E - cannot be less than zero)

Section 102AAM interest charge

G\$

Credit for interest on early payments amount of interest

H1\$

Credit for tax withheld – foreign resident withholding (excluding capital gains)

H2\$

Credit for tax withheld - where ABN or TFN not quoted (non-individual)

H3\$

Credit for TFN amounts withheld from payments from closely held trusts

H5\$

Credit for interest on no-TFN tax offset

H6\$

Credit for foreign resident capital gains withholding amounts

H8\$

Eligible credits

H\$

(H1 plus H2 plus H3 plus H5 plus H6 plus H8)

*Tax offset refunds

(Remainder of refundable tax offsets)

1\$

(unused amount from label E an amount must be included even if it is zero)

PAYG instalments raised

K\$

Supervisory levy

Supervisory levy adjustment for wound up funds

M \$

Supervisory levy adjustment for new funds

N\$

AMOUNT DUE OR REFUNDABLE

A positive amount at **S** is what you owe, while a negative amount is refundable to you.

S\$

(T5 plus G less H less I less K plus L less M plus N)

*This is a mandatory label.

Section E: Losses

14 Losses

If total loss is greater than \$100,000, complete and attach a Losses schedule 2021.

Tax losses carried forward to later income years

Net capital losses carried **V** \$ forward to later income years

Section F: Member information **MEMBER 1** Title: Mr Mrs Miss Ms Other Family name First given name Other given names Member's TFN Date of birth See the Privacy note in the Declaration. OPENING ACCOUNT BALANCE \$ Contributions Proceeds from primary residence disposal Refer to instructions for completing these labels. **H** \$ Employer contributions Receipt date ABN of principal employer Assessable foreign superannuation fund amount Δ1 Personal contributions Non-assessable foreign superannuation fund amount **B** \$ J CGT small business retirement exemption Transfer from reserve: assessable amount K CGT small business 15-year exemption amount Transfer from reserve: non-assessable amount Personal injury election Contributions from non-complying funds and previously non-complying funds Spouse and child contributions Any other contributions (including Super Co-contributions and Low Income Super Amounts) Other third party contributions **G** \$ M \$ TOTAL CONTRIBUTIONS N \$ (Sum of labels A to M) Loss Other transactions Allocated earnings **o** \$ or losses Inward Accumulation phase account balance rollovers and **P**\$ transfers **S1**\$ Outward **Q**\$ Retirement phase account balance rollovers and Non CDBİS transfers Code Lump Sum R1 \$ **S2** \$ Retirement phase account balance Code - CDBIS Income stream R2 \$ **S3**\$ payments

Accumulation phase value X1 \$

CLOSING ACCOUNT BALANCE \$\$

Retirement phase value X2 \$

(**S1** plus **S2** plus **S3**)

Outstanding limited recourse borrowing arrangement amount

TRIS Count

MEMBER 2 Title: Mr Mrs Miss Ms Other Family name First given name Other given names Member's TFN Date of birth See the Privacy note in the Declaration. OPENING ACCOUNT BALANCE \$ Contributions Proceeds from primary residence disposal Refer to instructions for completing these labels. **H** \$ Employer contributions Receipt date ABN of principal employer Assessable foreign superannuation fund amount Α1 Personal contributions Non-assessable foreign superannuation fund amount **B** \$ J CGT small business retirement exemption Transfer from reserve: assessable amount K CGT small business 15-year exemption amount Transfer from reserve: non-assessable amount Personal injury election Contributions from non-complying funds and previously non-complying funds Т Spouse and child contributions Any other contributions \$ (including Super Co-contributions and Low Income Super Amounts) Other third party contributions G \$ M \$ TOTAL CONTRIBUTIONS N \$ (Sum of labels A to M) Loss Allocated earnings Other transactions 0\$ or losses Inward Accumulation phase account balance rollovers and **P**\$ transfers **S1**\$ Outward **Q**\$ Retirement phase account balance rollovers and Non CDBİS transfers Code Lump Sum R1 \$ **S2** \$ Retirement phase account balance Code - CDBIS Income stream R2 \$ **S3**\$ payments CLOSING ACCOUNT BALANCE \$\$ TRIS Count (**S1** plus **S2** plus **S3**)

Accumulation phase value X1 \$

Retirement phase value X2 \$

Outstanding limited recourse borrowing arrangement amount **Y** \$

Section H: Assets and liabilities 15 ASSETS Listed trusts A \$ 15a Australian managed investments Unlisted trusts **B** \$ Insurance policy C\$ Other managed investments **D** \$ 15b Australian direct investments Cash and term deposits **E**\$ Limited recourse borrowing arrangements Debt securities **F**\$ Australian residential real property Loans G\$ **J1**\$ Australian non-residential real property Listed shares **H** \$ **J2**\$ Unlisted shares | | \$ Overseas real property **J3**\$ Limited recourse **J**\$ borrowing arrangements Australian shares Non-residential K \$ **J4**\$ real property Overseas shares Residential **J5**\$ real property Collectables and personal use assets **M** \$ Other **J6**\$ Other assets **O** \$ Property count J7 Crypto-Currency N \$ 15c Other investments 15d Overseas direct investments Overseas shares **P** \$ Overseas non-residential real property Q \$ Overseas residential real property **R** \$ Overseas managed investments **S** \$ Other overseas assets **T** \$ TOTAL AUSTRALIAN AND OVERSEAS ASSETS U\$ (Sum of labels A to T) 15e In-house assets Did the fund have a loan to, lease to A No \$ Yes or investment in, related parties (known as in-house assets)

at the end of the income year?

15f	Limited recourse borrowing arrangements If the fund had an LRBA were the LRBA borrowings from a licensed financial institution?	A NO Tes
	Did the members or related parties of the fund use personal guarantees or other security for the LRBA?	Yes
16	LIABILITIES	
	Borrowings for limited recourse borrowing arrangements	
	V1 \$	
	Permissible temporary borrowings	
	V2\$	
	Other borrowings	
	V3 \$	Borrowings V \$
	Total member clos (total of all CLOSING ACCOUNT BALANCE s fr	osing account balances from Sections F and G) W \$
		Reserve accounts X \$
		Other liabilities Y \$
		TOTAL LIABILITIES Z \$
	ction I: Taxation of financia	
17	Taxation of financial arrangements (TOF	FA) Total TOFA gains H \$
		· ·
		Total TOFA losses \$
Se	ction J: Other information	
Fam	ily trust election status	
	f the trust or fund has made, or is making, a fam	mily trust election, write the four-digit income year xample, for the 2020–21 income year, write 2021).
	If revoking or varying a family trust and complete and attach the <i>I</i>	t election, print R for revoke or print V for variation, Family trust election, revocation or variation 2021.
Inte	posed entity election status	
	or fund is making one or more elect	, write the earliest income year specified. If the trust ctions this year, write the earliest income year being entity election or revocation 2021 for each election.
		an interposed entity election, print R , and complete to the <i>Interposed entity election or revocation 2021</i> .

Section K: **Declarations**



Penalties may be imposed for false or misleading information in addition to penalties relating to any tax shortfalls.

Important

Before making this declaration check to ensure that all income has been disclosed and the annual return, all attached schedules and any additional documents are true and correct in every detail. If you leave labels blank, you will have specified a zero amount or the label was not applicable to you. If you are in doubt about any aspect of the annual return, place all the facts before the ATO.

The ATO is authorised by the Taxation Administration Act 1953 to request the provision of tax file numbers (TFNs). We will use the TFN to identify the entity in our records. It is not an offence not to provide the TFN. However if you do not provide the TFN, the processing of this form may be delayed.

Taxation law authorises the ATO to collect information and disclose it to other government agencies. For information about your privacy go to ato.gov.au/privacy

TRUSTEE'S OR DIRECTOR'S DECLARATION:

I declare that, the current trustees and directors have authorised this annual return and it is documented as such in the SMSF's records. I have received a copy of the audit report and are aware of any matters raised therein. The information on this annual return, including any attached schedules and additional documentation is true and correct.

Authorised trustee's director's or nublic officer's sign

Authorised trustee's, dir	rectors	or public	onicers si	gnature					
					Date	Day	Monti	1 /	Year
Preferred trustee o	r dire	ctor con	tact deta	ails:					
Title: Mr Mrs Family name	Miss	Ms	Other						
First given name				Other given names					
Phone number Email address									
Non-individual trustee n	name (it	f applicab	le)						
ABN of non-individual tr	rustee 						ı		
	Т	ime taker	n to prepar	re and complete this annual return	I	Hrs			
				the Australian Business Register, may u egrity of the register. For further informa					hich you
provided by the trustees	nanage s, that t	d superan	es have giv	nd annual return 2021 has been preperen me a declaration stating that the isologe this annual return.					
					Date	Day	Month	1 /	Year
Tax agent's contact	t deta	ils							
Title: Mr Mrs Family name	Miss	Ms	Other						
First given name				Other given names					
Tax agent's practice									
Tax agent's phone num	ber			Reference number		Tax ac	ent numb	oer	

OFFICIAL: Sensitive (when completed) Page 18

Capital gains tax (CGT) schedule

202%

When	comp	letina	thie	form
wileii	COILID	ıeuna	นแจ	101111

- Print clearly, using a black or dark blue pen only.
- Use BLOCK LETTERS and print one character in each box.

 SM/77H S77
- Do not use correction fluid or covering stickers.
- Sign next to any corrections with your **full signature** (not initials).
- Use in conjunction with company, trust, fund income tax return or the self-managed superannuation fund annual return.
- Refer to the *Guide to capital gains tax 202F* available on our website at ato.gov.au for instructions on how to complete this schedule.

Tax file number (TFN)

We are authorised by law to request your TFN. You do not have to quote your TFN. However, if you don't it could increase the chance of delay or error in processing your form.

Australian business number (ABN)

Taxpayer's name

1 Current year ca	pital gains and	capital losses	
Shares in companies listed on an Australian securities exchange	A \$	Capital gain	Capital loss
Other shares	В\$		L \$
Units in unit trusts listed on an Australian securities exchange	C \$		M\$
Other units	D\$		N \$
Real estate situated in Australia			o \$
Other real estate	F \$		P \$
Amount of capital gains from a trust (including a managed fund)	G \$		
Collectables	H \$		Q \$
Other CGT assets and any other CGT events			R \$
Amount of capital gain previously deferred under transitional CGT relief for superannuation funds	s \$		Add the amounts at labels K to R and write the total in item 2 label A – Total current year capital losses .
Total current year capital gains	J \$		

2	Total current year capital losses Total current year capital losses applied Total prior year net capital losses applied Total capital losses transferred in applied (only for transfers involving a foreign bank branch or permanent establishment of a foreign financial entity)	B \$ C \$
	Total capital losses applied	E \$
		Add amounts at B, C and D.
3	Unapplied net capital losses carried forward	
	Net capital losses from collectables carried forward to later income years	A \$
	Other net capital losses carried forward to later income years	B \$
		Add amounts at A and B and transfer the total to label V – Net capital losses carried forward to later income years on your tax return.
4	CGT discount	
	Total CGT discount applied	A \$
5	CGT concessions for small business	
	Small business active asset reduction	A \$
	Small business retirement exemption	B \$
	Small business rollover	C \$
	Total small business concessions applied	D \$
6	Net capital gain	
-	Net capital gain	A \$
	. sa sapital gain	1J less 2E less 4A less 5D (cannot be less than zero). Transfer the amount at A to label A – Net capital gain on your tax return.

1	Earnout arrangements		
	Are you a party to an earnout arrangement? \mathbf{A} Yes, as a buyer (Print $\overline{\mathcal{X}}$ in the appropriate box.)	Yes, as a seller	No
	If you are a party to more than one earnout arrangement, copy an details requested here for each additional earnout arrangement.	d attach a separate sheet to this schedule pro	viding the
	How many years does the earnout arrangement run for?	В	
	What year of that arrangement are you in?	C	
	If you are the seller, what is the total estimated capital proceeds from the earnout arrangement?	D \$	
	Amount of any capital gain or loss you made under your non-qualifying arrangement in the income year.	E \$	LOSS
	Request for amendment		
	If you received or provided a financial benefit under a look-through earn to seek an amendment to that earlier income year, complete the follow	,	d you wish
	Income year earnout right created	F	
	Amended net capital gain or capital losses carried forward	G \$	LOSS
8	Other CGT information required (if applicable)		CODE
	Small business 15 year exemption - exempt capital gains	A \$	/
	Capital gains disregarded by a foreign resident	В\$	
	Capital gains disregarded as a result of a scrip for scrip rollover	C \$	
	Capital gains disregarded as a result of an inter-company asset rollover	D \$	
	Capital gains disregarded by a demerging entity	E \$	

Taxpayer's declaration



If the schedule is not lodged with the income tax return you are required to sign and date the schedule.

Important

Before making this declaration check to ensure that all the information required has been provided on this form and any attachments to this form, and that the information provided is true and correct in every detail. If you are in doubt about any aspect of the tax return, place all the facts before the ATO. The income tax law imposes heavy penalties for false or misleading statements.

Privacy

Taxation law authorises the ATO to collect information and disclose it to other government agencies. This includes personal information of the person authorised to sign the declaration. For information about your privacy go to ato.gov.au/privacy

I declare that the information on this form is true and correct.					
Signature					
	Date Day	Montl	1 /	Year	
Contact name					

Daytime contact number (include area code)

Losses schedule

202%

Companies and trusts that do not join consolidated groups should complete and attach this schedule to their 202F tax return. Superannuation funds should complete and attach this schedule to their 202F tax return.

Print neatly in BLOCK LETTERS with a black or blue ballpoint pen only. Print one letter or number in each box. Do not use correction fluid or tape.

Place X in all applicable boxes.

Refer to Losses schedule instructions 202F, available on our website ato.gov.au for instructions on how to complete this schedule.

Tax file number (TFN)

Name of entity

Australian business number

Part A - Losses carried forward to the 202%-2& income year - excludes film losses

1 Tax losses carried forward to later income years

Year of loss

20**Œ**-2F **B**

201J-Œ **C**

201Ì –1J **D**

201Ï –1Ì **E**

201Î –1Ï **F**

201Í -1Î and earlier income years

Total **U**

Transfer the amount at U to the Tax losses carried forward to later income years label on your tax return.

2 Net capital losses carried forward to later income years

Year of loss

2020–21 **H**

2019–20

201ì –19 **J**

201Ï –1Ì **K**

201Î –1Ï **L**

201Í -1Î and earlier income years

Total V

Transfer the amount at V to the Net capital losses carried forward to later income years label on your tax return.

Part B - Ownership and business continuity test - company and listed widely held trust only

Complete item 3 of Part B if a loss is being carried forward to later income years and the business continuity test has to be satis ied in relation to that loss.

Do not complete items 1 or 2 of Part B if, in the 2020–21 income year, no loss has been claimed as a deduction, applied against a net capital gain or, in the case of companies, losses have not been transferred in or out.

 Whether continuity of majority ownership test passed

Note: If the entity has deducted, applied, transferred in or transferred out (as applicable) in the 2020–21 income year a loss incurred in any of the listed years, print **X** in the **Yes** or **No** box to indicate whether the entity has satisfied the continuity of majority ownership test in respect of that loss.

r of loss			
2020–21 /	١	Yes	No
2019–20 E	3	Yes	No
2018–19 (;	Yes	No
2017–18 [)	Yes	No
2016–17	=	Yes	No
nd earlier me years	=	Yes	No

2 Amount of losses deducted/applied for which the continuity of majority ownership test is not passed but the business continuity test is satisfied – excludes film losses

Tax losses **G**

Net capital losses H

3 Losses carried forward for which the business continuity test must be satisfied before they can be deducted/ applied in later years – excludes film losses

Tax losses

Net capital losses

4 Do current year loss provisions apply?

Is the company required to calculate its taxable income or tax loss for the year under Subdivision 165-B or its net capital gain or net capital loss for the year under Subdivision 165-CB of the *Income Tax Assessment Act* 1997 (ITAA 1997)?

K Yes No

Part C - Unrealised losses - company only

Note: These questions relate to the operation of Subdivision 165-CC of ITAA 1997.

Has a changeover time occurred in relation to the company after 1.00pm by legal time in the Australian Capital Territory on 11 November 1999?

. Yes No

If you printed X in the No box at L, do not complete M, N or O.

At the changeover time did the company satisfy the maximum net asset value test under section 152-15 of ITAA 1997?

V Yes No

If you printed ${\bf X}$ in the ${\bf No}$ box at ${\bf M}$, has the company determined it had an unrealised net loss at the changeover time?

N Yes No

If you printed **X** in the **Yes** box at **N**, what was the amount of unrealised net loss calculated under section 165-115E of ITAA 1997?

^

Part D - Life insurance companies

- Complying superannuation class tax losses carried forward to later income years
- Complying superannuation net capital losses carried forward to later income years

Part E - Controlled foreign company losses

- Current year CFC losses M
 - CFC losses deducted N
- CFC losses carried forward O

Part F - Tax losses reconciliation statement

- Balance of tax losses brought forward from the prior income year A
- ADD Uplift of tax losses of designated infrastructure project entities **B**
 - SUBTRACT Net forgiven amount of debt C
 - ADD Tax loss incurred (if any) during current year D
 - ADD Tax loss amount from conversion of excess franking offsets
 - SUBTRACT Net exempt income | |
 - SUBTRACT Tax losses forgone **G**
 - SUBTRACT Tax losses deducted |
- **SUBTRACT** Tax losses transferred out under Subdivision 170-A (only for transfers involving a foreign bank branch or a PE of a foreign financial entity)
 - Total tax losses carried forward to later income years **J**

Transfer the amount at **J** to the **Tax losses carried forward to later income years** label on your tax return.

If the schedule is not lodged with the income tax return you are required to sign and date the schedule.

Important

Before making this declaration check to ensure that all the information required has been provided on this form and any attachments to this form, and that the information provided is true and correct in every detail. If you are in doubt about any aspect of the tax return, place all the facts before the ATO. The income tax law imposes heavy penalties for false or misleading statements.

Privacy

Taxation law authorises the ATO to collect information and disclose it to other government agencies. This includes personal information of the person authorised to sign the declaration. For information about your privacy go to ato.gov.au/privacy

Taxpayer's declaration

I declare that the information on this form is true and correct.

Signature						
			Day	Month		Year
		Date	,	/	/	
Contact person	Dayti	me contact	number	(include a	area co	de)

K & A McNeill Super Fund

Transaction Date	Transaction Source	Processed Date	Last Modified By	Transaction Type	Description	Units	Amount \$	Balance \$
Distributions Re	eceived (23800)							
APN AREIT F	und (APN0008AU)							
10/08/2020	Bank Data Service	03/11/2021	michelle@pamilyaacco untants.com.au	Bank Statement	APNFM LTD CLRACC AREIT02058 Distrib 50		(49.14)	(49.14)
10/09/2020	Bank Data Service	03/11/2021	michelle@pamilyaacco untants.com.au	Bank Statement	APNFM LTD CLRACC AREIT02058 Distrib 50		(49.14)	(98.28)
12/10/2020	Bank Data Service	03/11/2021	michelle@pamilyaacco untants.com.au	Bank Statement	APNFM LTD CLRACC AREIT02058 Distrib 50		(49.14)	(147.42)
10/11/2020	Bank Data Service	03/11/2021	michelle@pamilyaacco untants.com.au	Bank Statement	APNFM LTD CLRACC AREIT02058 Distrib 50		(49.14)	(196.56)
10/12/2020	Bank Data Service	03/11/2021	michelle@pamilyaacco untants.com.au	Bank Statement	APNFM LTD CLRACC AREIT02058 Distrib 50		(49.14)	(245.70)
11/01/2021	Bank Data Service	03/11/2021	michelle@pamilyaacco untants.com.au	Bank Statement	APNFM LTD CLRACC AREIT02058 Distrib 50		(49.14)	(294.84)
10/02/2021	Bank Data Service	03/11/2021	michelle@pamilyaacco untants.com.au	Bank Statement	APNFM LTD CLRACC AREIT02058 Distrib 50		(49.14)	(343.98)
10/03/2021	Bank Data Service	03/11/2021	michelle@pamilyaacco untants.com.au	Bank Statement	APNFM LTD CLRACC AREIT02058 Distrib 50 [System Matched Income Data]		(49.14)	(393.12)
12/04/2021	Bank Data Service	03/11/2021	michelle@pamilyaacco untants.com.au	Bank Statement	APNFM LTD CLRACC AREIT02058 Distrib 50		(49.14)	(442.26)
10/05/2021	Bank Data Service	03/11/2021	michelle@pamilyaacco untants.com.au	Bank Statement	APNFM LTD CLRACC AREIT02058 Distrib 50		(49.14)	(491.40)
10/06/2021	Bank Data Service	03/11/2021	michelle@pamilyaacco untants.com.au	Bank Statement	APNFM LTD CLRACC AREIT02058 Distrib 50		(49.14)	(540.54)
30/06/2021	michelle@pamilyaacco untants.com.au	03/11/2021	michelle@pamilyaacco untants.com.au	General Journal	APN AREIT Fund Distribution Receivable		(49.14)	(589.68)
30/06/2021	michelle@pamilyaacco untants.com.au	03/11/2021		General Journal	APN0008AU - APN AREIT Fund - Generate Tax Data - 30/06/2021		0.00	(589.68)
							(589.68)	(589.68)
APN Asian RE	EIT Fund (APN0023AU1)							
10/08/2020	Bank Data Service	03/11/2021	michelle@pamilyaacco untants.com.au	Bank Statement	APNFM LTD CLRACC ARI00377 Distribut 50 [System Matched Income Data]		(43.47)	(43.47)
10/09/2020	Bank Data Service	03/11/2021	michelle@pamilyaacco untants.com.au	Bank Statement	APNFM LTD CLRACC ARI00377 Distribut 50		(43.47)	(86.94)
12/10/2020	Bank Data Service	03/11/2021	michelle@pamilyaacco untants.com.au	Bank Statement	APNFM LTD CLRACC ARI00377 Distribut 50		(43.47)	(130.41)
10/11/2020	Bank Data Service	03/11/2021	michelle@pamilyaacco untants.com.au	Bank Statement	APNFM LTD CLRACC ARI00377 Distribut 50		(43.47)	(173.88)

General Ledger - Audit View

Transaction Date	Transaction Source	Processed Date	Last Modified By	Transaction Type	Description	Units	Amount \$	Balance
10/12/2020	Bank Data Service	03/11/2021	michelle@pamilyaacco untants.com.au	Bank Statement	APNFM LTD CLRACC ARI00377 Distribut 50		(43.47)	(217.35)
11/01/2021	Bank Data Service	03/11/2021	michelle@pamilyaacco untants.com.au	Bank Statement	APNFM LTD CLRACC ARI00377 Distribut 50		(43.47)	(260.82)
10/02/2021	Bank Data Service	03/11/2021	michelle@pamilyaacco untants.com.au	Bank Statement	APNFM LTD CLRACC ARI00377 Distribut 50		(43.47)	(304.29)
10/03/2021	Bank Data Service	03/11/2021	michelle@pamilyaacco untants.com.au	Bank Statement	APNFM LTD CLRACC ARI00377 Distribut 50 [System Matched Income Data]		(43.47)	(347.76)
12/04/2021	Bank Data Service	03/11/2021	michelle@pamilyaacco untants.com.au	Bank Statement	APNFM LTD CLRACC ARI00377 Distribut 50		(43.47)	(391.23)
10/05/2021	Bank Data Service	03/11/2021	michelle@pamilyaacco untants.com.au	Bank Statement	APNFM LTD CLRACC ARI00377 Distribut 50 [System Matched Income Data]		(43.47)	(434.70)
10/06/2021	Bank Data Service	03/11/2021	michelle@pamilyaacco untants.com.au	Bank Statement	APNFM LTD CLRACC ARI00377 Distribut 50		(43.47)	(478.17)
30/06/2021	michelle@pamilyaacco untants.com.au	03/11/2021	michelle@pamilyaacco untants.com.au	General Journal	APN Asian REIT Fund Distribution Receivable		(43.47)	(521.64)
30/06/2021	michelle@pamilyaacco untants.com.au	03/11/2021		General Journal	APN0023AU1 - APN Asian REIT Fund - Custom Tax Data - 30/06/2021		0.00	(521.64)
							(521.64)	(521.64)
Hyperion Sma	all Growth Companies Fun	<u>d (BNT0101AL</u>	<u>J)</u>					
07/10/2020	Bank Data Service	03/11/2021	michelle@pamilyaacco untants.com.au	Bank Statement	RBC IST Distr aubqB26G00000973 DVND 56		(22.75)	(22.75)
08/04/2021	Bank Data Service	03/11/2021	michelle@pamilyaacco	Bank Statement	RBC IST Distr aubqB26G00000A05 DVND 56		(0.50)	
			untants.com.au				(0.50)	(23.25)
30/06/2021	michelle@pamilyaacco untants.com.au	03/11/2021	michelle@pamilyaacco untants.com.au	General Journal	Hyperion Small Growth Companies Fund Distribution Receivable		(1,294.55)	(23.25)
30/06/2021	' '		michelle@pamilyaacco	General Journal				
	untants.com.au michelle@pamilyaacco		michelle@pamilyaacco		Distribution Receivable BNT0101AU - Hyperion Small Growth Companies		(1,294.55)	(1,317.80)
30/06/2021	untants.com.au michelle@pamilyaacco	03/11/2021	michelle@pamilyaacco		Distribution Receivable BNT0101AU - Hyperion Small Growth Companies		(1,294.55)	(1,317.80) (1,317.80)
30/06/2021	untants.com.au michelle@pamilyaacco untants.com.au	03/11/2021	michelle@pamilyaacco untants.com.au michelle@pamilyaacco	General Journal	Distribution Receivable BNT0101AU - Hyperion Small Growth Companies		(1,294.55)	(1,317.80) (1,317.80)
30/06/2021 Bentham Glob	untants.com.au michelle@pamilyaacco untants.com.au	03/11/2021 88AU3)	michelle@pamilyaacco untants.com.au	General Journal Bank Statement	Distribution Receivable BNT0101AU - Hyperion Small Growth Companies Fund - Custom Tax Data - 30/06/2021		(1,294.55) 0.00 (1,317.80)	(1,317.80) (1,317.80) (1,317.80)
30/06/2021 Bentham Glot 07/08/2020	untants.com.au michelle@pamilyaacco untants.com.au bal Income Fund (CSA003 Bank Data Service	03/11/2021 88AU3) 03/11/2021	michelle@pamilyaacco untants.com.au michelle@pamilyaacco untants.com.au michelle@pamilyaacco	General Journal Bank Statement Bank Statement	Distribution Receivable BNT0101AU - Hyperion Small Growth Companies Fund - Custom Tax Data - 30/06/2021 FPSL DISTRIBUTIO FPL DI 400288008 50		(1,294.55) 0.00 (1,317.80) (27.51)	(1,317.80) (1,317.80) (1,317.80) (27.51)

General Ledger - Audit View

Transaction Date	Transaction Source	Processed Date	Last Modified By	Transaction Type	Description	Units	Amount \$	Balance \$
07/12/2020	Bank Data Service	03/11/2021	michelle@pamilyaacco untants.com.au	Bank Statement	FPSL DISTRIBUTIO FPL DI 400288008 50		(28.35)	(140.04)
11/01/2021	Bank Data Service	03/11/2021	michelle@pamilyaacco untants.com.au	Bank Statement	FPSL DISTRIBUTIO FPL DI 400288008 50		(28.92)	(168.96)
05/02/2021	Bank Data Service	03/11/2021	michelle@pamilyaacco untants.com.au	Bank Statement	FPSL DISTRIBUTIO FPL DI 400288008 50		(29.19)	(198.15)
05/03/2021	Bank Data Service	03/11/2021	michelle@pamilyaacco untants.com.au	Bank Statement	FPSL DISTRIBUTIO FPL DI 400288008 50		(29.38)	(227.53)
12/04/2021	Bank Data Service	03/11/2021	michelle@pamilyaacco untants.com.au	Bank Statement	FPSL DISTRIBUTIO FPL DI 400288008 50		(85.32)	(312.85)
11/05/2021	Bank Data Service	03/11/2021	michelle@pamilyaacco untants.com.au	Bank Statement	FPSL DISTRIBUTIO FPL DI 400288008 50		(86.65)	(399.50)
07/06/2021	Bank Data Service	03/11/2021	michelle@pamilyaacco untants.com.au	Bank Statement	FPSL DISTRIBUTIO FPL DI 400288008 50		(85.81)	(485.31)
30/06/2021	michelle@pamilyaacco untants.com.au	03/11/2021	michelle@pamilyaacco untants.com.au	General Journal	Bentham Global Income Fund Distribution Receivable		(107.17)	(592.48)
30/06/2021	michelle@pamilyaacco untants.com.au	03/11/2021		General Journal	CSA0038AU3 - Bentham Global Income Fund - Custom Tax Data - 30/06/2021		0.00	(592.48)
							(592.48)	(592.48)
Pimco Aust B	ond Fund - Wholesale (ET	<u>L0015AU)</u>						
05/10/2020	Bank Data Service	03/11/2021	michelle@pamilyaacco untants.com.au	Bank Statement	PIMCO Funds 300117199 DVND 56		(78.53)	(78.53)
06/01/2021	Bank Data Service	03/11/2021	michelle@pamilyaacco untants.com.au	Bank Statement	PIMCO Funds 300117199 DVND 56		(64.36)	(142.89)
30/06/2021	michelle@pamilyaacco	03/11/2021	michelle@pamilyaacco	General Journal	PIMCO Australian BondFund Distribution			
	untants.com.au		untants.com.au		Receivable		(4.88)	(147.77)
30/06/2021	michelle@pamilyaacco untants.com.au	03/11/2021	untants.com.au	General Journal			(4.88) 0.00	(147.77) (147.77)
	michelle@pamilyaacco	03/11/2021	untants.com.au	General Journal	Receivable ETL0015AU - Pimco Aust Bond Fund - Wholesale		, ,	, ,
30/06/2021	michelle@pamilyaacco		untants.com.au	General Journal	Receivable ETL0015AU - Pimco Aust Bond Fund - Wholesale		0.00	(147.77)
30/06/2021	michelle@pamilyaacco untants.com.au		untants.com.au michelle@pamilyaacco untants.com.au		Receivable ETL0015AU - Pimco Aust Bond Fund - Wholesale		0.00	(147.77)
30/06/2021 Pimco Global 05/10/2020	michelle@pamilyaacco untants.com.au Bond Fund - Wholesale (f	ETL0018AU)	michelle@pamilyaacco	Bank Statement	Receivable ETL0015AU - Pimco Aust Bond Fund - Wholesale - Custom Tax Data - 30/06/2021		0.00 (147.77)	(147.77) (147.77)
30/06/2021 Pimco Global 05/10/2020 06/01/2021	michelle@pamilyaacco untants.com.au Bond Fund - Wholesale (Bank Data Service	ETL0018AU) 03/11/2021	michelle@pamilyaacco untants.com.au michelle@pamilyaacco	Bank Statement Bank Statement	Receivable ETL0015AU - Pimco Aust Bond Fund - Wholesale - Custom Tax Data - 30/06/2021 PIMCO Funds 300117199 DVND 56		0.00 (147.77) (102.16)	(147.77) (147.77) (102.16)
30/06/2021 Pimco Global	michelle@pamilyaacco untants.com.au Bond Fund - Wholesale (I Bank Data Service Bank Data Service	03/11/2021 03/11/2021 03/11/2021	michelle@pamilyaacco untants.com.au michelle@pamilyaacco untants.com.au michelle@pamilyaacco	Bank Statement Bank Statement Bank Statement	Receivable ETL0015AU - Pimco Aust Bond Fund - Wholesale - Custom Tax Data - 30/06/2021 PIMCO Funds 300117199 DVND 56 PIMCO Funds 300117199 DVND 56		0.00 (147.77) (102.16) (147.60)	(147.77) (147.77) (102.16) (249.76)

General Ledger - Audit View

Transaction Date	Transaction Source	Processed Date	Last Modified By	Transaction Type	Description	Units	Amount \$	Balance
	countants.com.au				Wholesale - Custom Tax Data - 30/06/2021			
							(267.27)	(267.27)
Greencape W	sale Broadcap Fund (HO	<u> W0034AU)</u>						
12/10/2020	Bank Data Service	03/11/2021	michelle@pamilyaacco untants.com.au	Bank Statement	FPL DISTRIBUTION FPL DI 400198306 50		(51.44)	(51.44)
26/11/2020	Bank Data Service	03/11/2021	michelle@pamilyaacco untants.com.au	Bank Statement	FPL DISTRIBUTION FPL DI 400198306 50		(829.18)	(880.62)
13/01/2021	Bank Data Service	03/11/2021	michelle@pamilyaacco untants.com.au	Bank Statement	FPL DISTRIBUTION FPL DI 400198306 50		(47.16)	(927.78)
13/04/2021	Bank Data Service	03/11/2021	michelle@pamilyaacco untants.com.au	Bank Statement	FPL DISTRIBUTION FPL DI 400198306 50		(93.18)	(1,020.96)
30/06/2021	michelle@pamilyaacco untants.com.au	03/11/2021	michelle@pamilyaacco untants.com.au	General Journal	Greencape Broadcap Fund Distribution Receivable		(622.34)	(1,643.30)
30/06/2021	michelle@pamilyaacco untants.com.au	03/11/2021		General Journal	HOW0034AU - Greencape Wsale Broadcap Fund - Custom Tax Data - 30/06/2021		0.00	(1,643.30)
							(1,643.30)	(1,643.30)
IFP Global Fra	anchise (MAQ0404AU1)							
30/06/2021	michelle@pamilyaacco untants.com.au	03/11/2021	michelle@pamilyaacco untants.com.au	General Journal	IFP Global Fund Distribution Receivable		(1,143.12)	(1,143.12)
30/06/2021	michelle@pamilyaacco untants.com.au	03/11/2021		General Journal	MAQ0404AU1 - IFP Global Franchise - Custom Tax Data - 30/06/2021		0.00	(1,143.12)
							(1,143.12)	(1,143.12)
Magellan Glob	oal Fund (MGE0001AU)							
19/11/2020	Bank Data Service	03/11/2021	michelle@pamilyaacco untants.com.au	Bank Statement	MAGELLAN MAGELLAN0002113235 50 [System Matched Income Data]		(415.52)	(415.52)
30/06/2021	michelle@pamilyaacco untants.com.au	03/11/2021	michelle@pamilyaacco untants.com.au	General Journal	Magellan Global Fund Fund Distribution Receivable		(434.25)	(849.77)
30/06/2021	michelle@pamilyaacco untants.com.au	03/11/2021	michelle@pamilyaacco untants.com.au	General Journal	MGE0001AU - Magellan Global Fund - Generate Tax Data - 30/06/2021		0.00	(849.77)
30/06/2021	michelle@pamilyaacco untants.com.au	03/11/2021		General Journal	MGE0001AU - Magellan Global Fund - Generate Tax Data - 30/06/2021		0.00	(849.77)
							(849.77)	(849.77)
Platinum - Inte	ernational Fund (PLA0002	AU)						
30/06/2021	michelle@pamilyaacco untants.com.au	03/11/2021	michelle@pamilyaacco untants.com.au	General Journal	Platinum International Fund Distribution Receivable		(290.41)	(290.41)
30/06/2021	michelle@pamilyaacco untants.com.au	03/11/2021		General Journal	PLA0002AU - Platinum - International Fund - Generate Tax Data - 30/06/2021		0.00	(290.41)

K & A McNeill Super Fund

Transaction Date	Transaction Source	Processed Date	Last Modified By	Transaction Type	Description	Units	Amount \$	Balance \$
							(290.41)	(290.41)
Schroder Who	olesale Aust Equity Fund (SCH0101AU)						
07/01/2021	Bank Data Service	03/11/2021	michelle@pamilyaacco untants.com.au	Bank Statement	SCHRODER INVESTM SCH0003615367 50		(274.71)	(274.71)
30/06/2021	michelle@pamilyaacco untants.com.au	03/11/2021	michelle@pamilyaacco untants.com.au	General Journal	Schroder Wholesale Australian Equity Fund Distribution Receivable		(306.93)	(581.64)
30/06/2021	michelle@pamilyaacco untants.com.au	03/11/2021		General Journal	SCH0101AU - Schroder Wholesale Aust Equity Fund - Custom Tax Data - 30/06/2021		0.00	(581.64)
							(581.64)	(581.64)
	ket Values of Investmen							
Changes in M	arket Values of Investmer	<u>nts (24700)</u>						
31/10/2020	SYSTEM	30/10/2020		System Journal	Revaluation - 29/10/2020 @ \$1.008900 (Exit) - 9,760.052300 Units on hand (ETL0018AU)		106.38	106.38
31/10/2020	SYSTEM	30/10/2020		System Journal	Revaluation - 29/10/2020 @ \$4.978800 (Exit) - 4,856.408000 Units on hand (BNT0101AU)		(947.00)	(840.62)
31/10/2020	SYSTEM	30/10/2020		System Journal	Revaluation - 29/10/2020 @ \$1.556100 (Exit) - 14,222.070200 Units on hand (HOW0034AU)		(635.72)	(1,476.34)
31/10/2020	SYSTEM	30/10/2020		System Journal	Revaluation - 29/10/2020 @ \$1.815300 (Exit) - 9,562.060000 Units on hand (PLA0002AU)		262.00	(1,214.34)
31/10/2020	SYSTEM	30/10/2020		System Journal	Revaluation - 29/10/2020 @ \$1.016800 (Exit) - 9,756.629100 Units on hand (ETL0015AU)		64.39	(1,149.95)
31/10/2020	SYSTEM	30/10/2020		System Journal	Revaluation - 29/10/2020 @ \$2.096200 (Exit) - 8,180.960000 Units on hand (MAQ0404AU)		2,356.11	1,206.16
31/10/2020	SYSTEM	30/10/2020		System Journal	Revaluation - 29/10/2020 @ \$1.159100 (Exit) - 17,595.771500 Units on hand (SCH0101AU)		439.89	1,646.05
31/10/2020	SYSTEM	30/10/2020		System Journal	Revaluation - 29/10/2020 @ \$2.653800 (Exit) - 8,514.676400 Units on hand (MGE0001AU)		(257.14)	1,388.91
31/10/2020	SYSTEM	30/10/2020		System Journal	Revaluation - 28/10/2020 @ \$1.324600 (Exit) - 7,064.880000 Units on hand (APN0008AU)		(335.58)	1,053.33
31/10/2020	SYSTEM	30/10/2020		System Journal	Revaluation - 28/10/2020 @ \$1.032500		(246.43)	806.90

K & A McNeill Super Fund

Balance	Amount \$	Units	Description	Transaction Type	Last Modified By	Processed Date	Transaction Source	Transaction Date
			(Exit) - 9,441.979000 Units on hand (CSA0038AU)					
870.54	63.64		Revaluation - 28/10/2020 @ \$1.627200 (Exit) - 5,216.480000 Units on hand (APN0023AU)	System Journal		30/10/2020	SYSTEM	31/10/2020
785.63	(84.91)		Revaluation - 26/11/2020 @ \$1.017600 (Exit) - 9,760.052300 Units on hand (ETL0018AU)	System Journal		29/11/2020	SYSTEM	30/11/2020
351.95	(433.68)		Revaluation - 26/11/2020 @ \$5.068100 (Exit) - 4,856.408000 Units on hand (BNT0101AU)	System Journal		29/11/2020	SYSTEM	30/11/2020
(1,357.55)	(1,709.50)		Revaluation - 26/11/2020 @ \$1.676300 (Exit) - 14,222.070200 Units on hand (HOW0034AU)	System Journal		29/11/2020	SYSTEM	30/11/2020
(3,248.92)	(1,891.37)		Revaluation - 26/11/2020 @ \$2.013100 (Exit) - 9,562.060000 Units on hand (PLA0002AU)	System Journal		29/11/2020	SYSTEM	30/11/2020
(4,308.35)	(1,059.43)		Revaluation - 25/11/2020 @ \$2.225700 (Exit) - 8,180.960000 Units on hand (MAQ0404AU)	System Journal		29/11/2020	SYSTEM	30/11/2020
(7,449.19)	(3,140.84)		Revaluation - 26/11/2020 @ \$1.337600 (Exit) - 17,595.771500 Units on hand (SCH0101AU)	System Journal		29/11/2020	SYSTEM	30/11/2020
(6,598.57)	850.62		Revaluation - 26/11/2020 @ \$2.553900 (Exit) - 8,514.676400 Units on hand (MGE0001AU)	System Journal		29/11/2020	SYSTEM	30/11/2020
(7,545.97)	(947.40)		Revaluation - 26/11/2020 @ \$1.458700 (Exit) - 7,064.880000 Units on hand (APN0008AU)	System Journal		29/11/2020	SYSTEM	30/11/2020
(7,741.42)	(195.45)		Revaluation - 25/11/2020 @ \$1.053200 (Exit) - 9,441.979000 Units on hand (CSA0038AU)	System Journal		29/11/2020	SYSTEM	30/11/2020
(7,753.41)	(11.99)		Revaluation - 26/11/2020 @ \$1.629500 (Exit) - 5,216.480000 Units on hand (APN0023AU)	System Journal		29/11/2020	SYSTEM	30/11/2020
(9,592.78)	(1,839.37)		PLATINUM INVEST PLAT71486PIF CWDL 50 (Auto reprocessed due to distribution entered / deleted on 30/06/2021) (BNT0101AU)	co Bank Statement	michelle@pamilyaaccuntants.com.au	29/10/2021	Bank Data Service	24/12/2020
(8,061.66)	1,531.12		Unrealised Gain writeback as at 24/12/2020 (BNT0101AU)	System Journal		29/10/2021	SYSTEM	24/12/2020
(7,543.72)	517.94		RBC IST Red aubqB261000001C9 50 (Auto reprocessed due to distribution entered /	co Bank Statement	michelle@pamilyaaccuntants.com.au	29/10/2021	Bank Data Service	30/12/2020

K & A McNeill Super Fund

Transaction Date	Transaction Source	Processed Date	Last Modified By	Transaction Type	Description	Units	Amount \$	Balance \$
					deleted on 30/06/2021) (PLA0002AU)			
30/12/2020	SYSTEM	29/10/2021		System Journal	Unrealised Gain writeback as at 30/12/2020 (PLA0002AU)		(394.75)	(7,938.47)
30/06/2021	Michelle Gargar	08/11/2021		System Journal	Revaluation - 30/06/2021 @ \$0.998400 (Custom) - 9,760.052300 Units on hand (ETL0018AU)		187.39	(7,751.08)
30/06/2021	Michelle Gargar	08/11/2021		System Journal	Revaluation - 30/06/2021 @ \$5.428700 (Custom) - 2,983.152500 Units on hand (BNT0101AU)		(1,273.63)	(9,024.71)
30/06/2021	Michelle Gargar	08/11/2021		System Journal	Revaluation - 30/06/2021 @ \$1.790400 (Custom) - 14,222.070200 Units on hand (HOW0034AU)		(1,622.73)	(10,647.44)
30/06/2021	Michelle Gargar	08/11/2021		System Journal	Revaluation - 30/06/2021 @ \$2.155300 (Custom) - 4,533.400000 Units on hand (PLA0002AU)		(644.65)	(11,292.09)
30/06/2021	Michelle Gargar	08/11/2021		System Journal	Revaluation - 30/06/2021 @ \$0.994400 (Custom) - 9,756.629100 Units on hand (ETL0015AU)		218.55	(11,073.54)
30/06/2021	Michelle Gargar	08/11/2021		System Journal	Revaluation - 30/06/2021 @ \$2.438600 (Custom) - 8,180.960000 Units on hand (MAQ0404AU)		(1,741.73)	(12,815.27)
30/06/2021	Michelle Gargar	08/11/2021		System Journal	Revaluation - 30/06/2021 @ \$1.451000 (Custom) - 17,595.771500 Units on hand (SCH0101AU)		(1,995.36)	(14,810.63)
30/06/2021	Michelle Gargar	08/11/2021		System Journal	Revaluation - 30/06/2021 @ \$2.687600 (Custom) - 8,514.676400 Units on hand (MGE0001AU)		(1,138.41)	(15,949.04)
30/06/2021	Michelle Gargar	08/11/2021		System Journal	Revaluation - 30/06/2021 @ \$1.535200 (Custom) - 7,064.880000 Units on hand (APN0008AU)		(540.46)	(16,489.50)
30/06/2021	Michelle Gargar	08/11/2021		System Journal	Revaluation - 30/06/2021 @ \$1.049800 (Custom) - 9,441.979000 Units on hand (CSA0038AU)		32.10	(16,457.40)
30/06/2021	Michelle Gargar	08/11/2021		System Journal	Revaluation - 30/06/2021 @ \$1.792100 (Exit) - 5,216.480000 Units on hand (APN0023AU)		(848.20)	(17,305.60)
							(17,305.60)	(17,305.60)
terest Receive	ed (25000)							
Macquarie CN	MA (MBL962754107)							
31/07/2020	Bank Data Service	29/10/2021	michelle@pamilyaac	Bank Statement	MACQUARIE CMA INTEREST PAID INTR 73		(0.28)	(0.28)

General Ledger - Audit View

Transaction Date	Transaction Source	Processed Date	Last Modified By	Transaction Type	Description	Units	Amount \$	Balance \$
			countants.com.au					
31/08/2020	Bank Data Service	29/10/2021	michelle@pamilyaacco untants.com.au	Bank Statement	MACQUARIE CMA INTEREST PAID INTR 73		(0.35)	(0.63)
30/09/2020	Bank Data Service	29/10/2021	michelle@pamilyaacco untants.com.au	Bank Statement	MACQUARIE CMA INTEREST PAID INTR 73		(0.27)	(0.90)
31/12/2020	Bank Data Service	29/10/2021	michelle@pamilyaacco untants.com.au	Bank Statement	MACQUARIE CMA INTEREST PAID INTR 73		(1.66)	(2.56)
29/01/2021	Bank Data Service	29/10/2021	michelle@pamilyaacco untants.com.au	Bank Statement	MACQUARIE CMA INTEREST PAID INTR 73		(1.89)	(4.45)
26/02/2021	Bank Data Service	29/10/2021	michelle@pamilyaacco untants.com.au	Bank Statement	MACQUARIE CMA INTEREST PAID INTR 73		(1.18)	(5.63)
31/03/2021	Bank Data Service	29/10/2021	michelle@pamilyaacco untants.com.au	Bank Statement	MACQUARIE CMA INTEREST PAID INTR 73		(0.92)	(6.55)
30/04/2021	Bank Data Service	29/10/2021	michelle@pamilyaacco untants.com.au	Bank Statement	MACQUARIE CMA INTEREST PAID INTR 73		(0.74)	(7.29)
31/05/2021	Bank Data Service	29/10/2021	michelle@pamilyaacco untants.com.au	Bank Statement	MACQUARIE CMA INTEREST PAID INTR 73		(0.63)	(7.92)
30/06/2021	Bank Data Service	29/10/2021	michelle@pamilyaacco untants.com.au	Bank Statement	MACQUARIE CMA INTEREST PAID INTR 73		(0.56)	(8.48)
							(8.48)	(8.48)
Accountancy Fo	<u>ees (30100)</u>							
Accountancy	Fees (30100)							
27/10/2020	Bank Data Service	08/11/2021	michelle@pamilyaacco untants.com.au	Bank Statement	TRANSACT FUNDS TFR TO SUPERANNUATION PRO TD		1,870.00	1,870.00
06/11/2020	Bank Data Service	08/11/2021	michelle@pamilyaacco untants.com.au	Bank Statement	SP TAX & ACCOUNTING INV 2780 2781 DT		440.00	2,310.00
							2,310.00	2,310.00
Administration	Costs (30200)							
Administration	n Costs (30200)							
27/10/2020	Bank Data Service	08/11/2021	michelle@pamilyaacco untants.com.au	Bank Statement	TRANSACT FUNDS TFR TO SUPERANNUATION PRO TD		275.00	275.00
			u.na.ne.ee.maa				275.00	275.00
ATO Supervisor	ry Levy (30400)							
ATO Supervis	sory Levy (30400)							
05/11/2020	Bank Data Service	29/10/2021	michelle@pamilyaacco untants.com.au	Bank Statement	ATO ATO002000014055424 50		259.00	259.00

K & A McNeill Super Fund

Transaction Date	Transaction Source	Processed Date	Last Modified By	Transaction Type	Description	Units	Amount \$	Balance \$
							259.00	259.00
uditor's Remu	<u>ineration (30700)</u>							
Auditor's Rem	nuneration (30700)							
27/10/2020	Bank Data Service	08/11/2021	michelle@pamilyaacco	Bank Statement	TRANSACT FUNDS TFR TO		495.00	495.00
			untants.com.au		SUPERANNUATION PRO TD		495.00	495.00
vestment Exp	<u>penses (37500)</u>						100.00	100.00
-	xpenses (00003)							
15/07/2020	Bank Data Service	29/10/2021	michelle@pamilyaacco	Bank Statement	JUNE 2020 IMS FEE DT		737.59	737.59
15/10/2020	Bank Data Service	29/10/2021	untants.com.au michelle@pamilyaacco	Bank Statement	30 SEPTEMBER 2020 IMS FEE DT		740.49	1,478.08
13/10/2020	Darik Data Service		untants.com.au		30 SET TEMBER 2020 IMS TEE DT			•
15/01/2021	Bank Data Service	29/10/2021	michelle@pamilyaacco untants.com.au	Bank Statement	DECEMBER 2020 IMS FEE DT		770.20	2,248.28
15/04/2021	Bank Data Service	29/10/2021	michelle@pamilyaacco	Bank Statement	MARCH 2021 IMS FEE DT		725.05	2,973.33
			untants.com.au				2,973.33	2,973.33
ensions Paid	<u>(41600)</u>							
(Pensions Pa	id) Mcneill, Ann Josephin	e - Pension (Pe	nsion) (MCNANN00001P)					
01/07/2020	Bank Data Service	07/08/2020		Bank Statement	PP TO K & A MCNEILL SPRP 46		275.00	275.00
15/07/2020	Bank Data Service	07/08/2020		Bank Statement	PP TO K & A MCNEILL SPRP 46		275.00	550.00
29/07/2020	Bank Data Service	07/08/2020		Bank Statement	PP TO K & A MCNEILL SPRP 46		275.00	825.00
12/08/2020	Bank Data Service	13/08/2020		Bank Statement	PP TO K & A MCNEILL SPRP 46		275.00	1,100.00
26/08/2020	Bank Data Service	03/11/2021	michelle@pamilyaacco	Bank Statement	PP TO K & A MCNEILL SPRP 46		255.88	1,355.88
09/09/2020	Bank Data Service	11/09/2020	untants.com.au	Bank Statement	PP TO K & A MCNEILL SPRP 46		275.00	1,630.88
23/09/2020	Bank Data Service	24/09/2020		Bank Statement	PP TO K & A MCNEILL SPRP 46		275.00	1,905.88
07/10/2020	Bank Data Service	08/10/2020		Bank Statement	PP TO K & A MCNEILL SPRP 46		275.00	2,180.88
21/10/2020	Bank Data Service	22/10/2020		Bank Statement	PP TO K & A MCNEILL SPRP 46		275.00	2,455.88
04/11/2020	Bank Data Service	05/11/2020		Bank Statement	PP TO K & A MCNEILL SPRP 46		275.00	2,730.88
18/11/2020	Bank Data Service	19/11/2020		Bank Statement	PP TO K & A MCNEILL SPRP 46		275.00	3,005.88

K & A McNeill Super Fund

Balance	Amount \$	Units	Description	Transaction Type	Last Modified By	Processed Date	Transaction Source	Transaction Date
3,230.8	225.00		PP TO K & A MCNEILL SPRP 46	Bank Statement	michelle@pamilyaacco untants.com.au	08/11/2021	Bank Data Service	30/12/2020
7,230.8	4,000.00		TRANSACT TFR TO 966357675 KEVIN GEORGE M DT	Bank Statement	michelle@pamilyaacco untants.com.au	03/11/2021	Bank Data Service	04/01/2021
7,505.8	275.00		PP TO K & A MCNEILL SPRP 46	Bank Statement		14/01/2021	Bank Data Service	13/01/2021
7,780.8	275.00		PP TO K & A MCNEILL SPRP 46	Bank Statement		28/01/2021	Bank Data Service	27/01/2021
8,055.8	275.00		PP TO K & A MCNEILL SPRP 46	Bank Statement		11/02/2021	Bank Data Service	10/02/2021
9,305.88	1,250.00		TRANSACT FUNDS TFR TO J K & A J McNEILL TD	Bank Statement	michelle@pamilyaacco untants.com.au	08/11/2021	Bank Data Service	22/02/2021
9,580.8	275.00		PP TO K & A MCNEILL SPRP 46	Bank Statement		25/02/2021	Bank Data Service	24/02/2021
10,080.8	500.00		TRANSACT FUNDS TFR TO ANZ CMA - A & K M TD	Bank Statement	michelle@pamilyaacco untants.com.au	08/11/2021	Bank Data Service	03/03/2021
10,355.8	275.00		PP TO K & A MCNEILL SPRP 46	Bank Statement		11/03/2021	Bank Data Service	10/03/2021
10,630.8	275.00		PP TO K & A MCNEILL SPRP 46	Bank Statement		25/03/2021	Bank Data Service	24/03/2021
10,905.8	275.00		PP TO K & A MCNEILL SPRP 46	Bank Statement		08/04/2021	Bank Data Service	07/04/2021
11,180.8	275.00		PP TO K & A MCNEILL SPRP 46	Bank Statement		22/04/2021	Bank Data Service	21/04/2021
11,455.8	275.00		PP TO K & A MCNEILL SPRP 46	Bank Statement		06/05/2021	Bank Data Service	05/05/2021
11,730.8	275.00		PP TO K & A MCNEILL SPRP 46	Bank Statement		20/05/2021	Bank Data Service	19/05/2021
12,005.8	275.00		PP TO K & A MCNEILL SPRP 46	Bank Statement		03/06/2021	Bank Data Service	02/06/2021
12,280.8	275.00		PP TO K & A MCNEILL SPRP 46	Bank Statement		17/06/2021	Bank Data Service	16/06/2021
12,555.8	275.00		PP TO K & A MCNEILL SPRP 46	Bank Statement		01/07/2021	Bank Data Service	30/06/2021
12,555.8	12,555.88							
				CNKEV00003P)	ount Based Pension 2) (MC	- Pension (Acco	d) McNeill, Kevin George	(Pensions Paid
275.0	275.00		PP TO K & A MCNEILL SPRP 46	Bank Statement		07/08/2020	Bank Data Service	01/07/2020
550.0	275.00		PP TO K & A MCNEILL SPRP 46	Bank Statement		07/08/2020	Bank Data Service	15/07/2020
825.0	275.00		PP TO K & A MCNEILL SPRP 46	Bank Statement		07/08/2020	Bank Data Service	29/07/2020
1,100.0	275.00		PP TO K & A MCNEILL SPRP 46	Bank Statement		13/08/2020	Bank Data Service	12/08/2020
1,355.8	255.87		PP TO K & A MCNEILL SPRP 46	Bank Statement	michelle@pamilyaacco untants.com.au	03/11/2021	Bank Data Service	26/08/2020
1,630.8	275.00		PP TO K & A MCNEILL SPRP 46	Bank Statement		11/09/2020	Bank Data Service	09/09/2020
1,905.8	275.00		PP TO K & A MCNEILL SPRP 46	Bank Statement		24/09/2020	Bank Data Service	23/09/2020
1,671.0	(234.85)		MCARE BENEFITS 895016862 EYWQ 50	Bank Statement		25/09/2020	Bank Data Service	24/09/2020

K & A McNeill Super Fund

Transaction Date	Transaction Source	Processed Date	Last Modified By	Transaction Type	Description	Units	Amount \$	Balance
07/10/2020	Bank Data Service	08/10/2020		Bank Statement	PP TO K & A MCNEILL SPRP 46		275.00	1,946.02
21/10/2020	Bank Data Service	22/10/2020		Bank Statement	PP TO K & A MCNEILL SPRP 46		275.00	2,221.02
04/11/2020	Bank Data Service	05/11/2020		Bank Statement	PP TO K & A MCNEILL SPRP 46		275.00	2,496.02
18/11/2020	Bank Data Service	19/11/2020		Bank Statement	PP TO K & A MCNEILL SPRP 46		275.00	2,771.02
30/12/2020	Bank Data Service	08/11/2021	michelle@pamilyaacco untants.com.au	Bank Statement	PP TO K & A MCNEILL SPRP 46		225.00	2,996.02
04/01/2021	Bank Data Service	03/11/2021	michelle@pamilyaacco untants.com.au	Bank Statement	TRANSACT TFR TO 966357675 KEVIN GEORGE M DT		4,000.00	6,996.02
13/01/2021	Bank Data Service	14/01/2021		Bank Statement	PP TO K & A MCNEILL SPRP 46		275.00	7,271.02
27/01/2021	Bank Data Service	28/01/2021		Bank Statement	PP TO K & A MCNEILL SPRP 46		275.00	7,546.02
10/02/2021	Bank Data Service	11/02/2021		Bank Statement	PP TO K & A MCNEILL SPRP 46		275.00	7,821.02
22/02/2021	Bank Data Service	08/11/2021	michelle@pamilyaacco untants.com.au	Bank Statement	TRANSACT FUNDS TFR TO J K & A J McNEILL TD		1,250.00	9,071.02
24/02/2021	Bank Data Service	25/02/2021		Bank Statement	PP TO K & A MCNEILL SPRP 46		275.00	9,346.02
03/03/2021	Bank Data Service	08/11/2021	michelle@pamilyaacco untants.com.au	Bank Statement	TRANSACT FUNDS TFR TO ANZ CMA - A & K M TD		500.00	9,846.02
10/03/2021	Bank Data Service	11/03/2021		Bank Statement	PP TO K & A MCNEILL SPRP 46		275.00	10,121.02
24/03/2021	Bank Data Service	25/03/2021		Bank Statement	PP TO K & A MCNEILL SPRP 46		275.00	10,396.02
07/04/2021	Bank Data Service	08/04/2021		Bank Statement	PP TO K & A MCNEILL SPRP 46		275.00	10,671.02
21/04/2021	Bank Data Service	22/04/2021		Bank Statement	PP TO K & A MCNEILL SPRP 46		275.00	10,946.02
05/05/2021	Bank Data Service	06/05/2021		Bank Statement	PP TO K & A MCNEILL SPRP 46		275.00	11,221.02
19/05/2021	Bank Data Service	20/05/2021		Bank Statement	PP TO K & A MCNEILL SPRP 46		275.00	11,496.02
02/06/2021	Bank Data Service	03/06/2021		Bank Statement	PP TO K & A MCNEILL SPRP 46		275.00	11,771.02
16/06/2021	Bank Data Service	17/06/2021		Bank Statement	PP TO K & A MCNEILL SPRP 46		275.00	12,046.02
30/06/2021	Bank Data Service	01/07/2021		Bank Statement	PP TO K & A MCNEILL SPRP 46		275.00	12,321.02
							12,321.02	12,321.02
ncome Tax Exp	<u>ense (48500)</u>							
Income Tax E	xpense (48500)							
30/06/2021	Michelle Gargar	08/11/2021		System Journal	Create Entries - Franking Credits Adjustment - 30/06/2021		(406.03)	(406.03)
							(406.03)	(406.03)
rofit/Loss Allo	cation Account (49000)	!						

K & A McNeill Super Fund

Balance	Amount \$	Units	Description	Transaction Type	Last Modified By	Processed Date	Transaction Source	Transaction Date
							ocation Account (49000)	Profit/Loss Allo
(275.00	(275.00)		System Member Journals	System Journal		07/08/2020	SYSTEM	01/07/2020
(550.00	(275.00)		System Member Journals	System Journal		07/08/2020	SYSTEM	01/07/2020
(825.00	(275.00)		System Member Journals	System Journal		07/08/2020	SYSTEM	15/07/2020
(1,100.00	(275.00)		System Member Journals	System Journal		07/08/2020	SYSTEM	15/07/2020
(1,375.00	(275.00)		System Member Journals	System Journal		07/08/2020	SYSTEM	29/07/2020
(1,650.00	(275.00)		System Member Journals	System Journal		07/08/2020	SYSTEM	29/07/2020
(1,925.00	(275.00)		System Member Journals	System Journal		13/08/2020	SYSTEM	12/08/2020
(2,200.00	(275.00)		System Member Journals	System Journal		13/08/2020	SYSTEM	12/08/2020
(2,455.87	(255.87)		System Member Journals	System Journal		03/11/2021	SYSTEM	26/08/2020
(2,711.75	(255.88)		System Member Journals	System Journal		03/11/2021	SYSTEM	26/08/2020
(2,986.75	(275.00)		System Member Journals	System Journal		11/09/2020	SYSTEM	09/09/2020
(3,261.75	(275.00)		System Member Journals	System Journal		11/09/2020	SYSTEM	09/09/2020
(3,536.75	(275.00)		System Member Journals	System Journal		24/09/2020	SYSTEM	23/09/2020
(3,811.75	(275.00)		System Member Journals	System Journal		24/09/2020	SYSTEM	23/09/2020
(3,576.90	234.85		System Member Journals	System Journal		13/10/2020	SYSTEM	24/09/2020
(3,851.90	(275.00)		System Member Journals	System Journal		08/10/2020	SYSTEM	07/10/2020
(4,126.90	(275.00)		System Member Journals	System Journal		08/10/2020	SYSTEM	07/10/2020
(4,401.90	(275.00)		System Member Journals	System Journal		22/10/2020	SYSTEM	21/10/2020
(4,676.90	(275.00)		System Member Journals	System Journal		22/10/2020	SYSTEM	21/10/2020
(4,951.90	(275.00)		System Member Journals	System Journal		05/11/2020	SYSTEM	04/11/2020
(5,226.90	(275.00)		System Member Journals	System Journal		05/11/2020	SYSTEM	04/11/2020
(5,501.90	(275.00)		System Member Journals	System Journal		19/11/2020	SYSTEM	18/11/2020
(5,776.90	(275.00)		System Member Journals	System Journal		19/11/2020	SYSTEM	18/11/2020
(6,001.90	(225.00)		System Member Journals	System Journal		08/11/2021	SYSTEM	30/12/2020
(6,226.90	(225.00)		System Member Journals	System Journal		08/11/2021	SYSTEM	30/12/2020
(10,226.90	(4,000.00)		System Member Journals	System Journal		03/11/2021	SYSTEM	04/01/2021
(14,226.90	(4,000.00)		System Member Journals	System Journal		03/11/2021	SYSTEM	04/01/2021
(14,501.90	(275.00)		System Member Journals	System Journal		14/01/2021	SYSTEM	13/01/2021

K & A McNeill Super Fund

Balance (Amount \$	Units	Description	Transaction Type	Last Modified By	Processed Date	Transaction Source	Transaction Date
(14,776.90)	(275.00)		System Member Journals	System Journal		14/01/2021	SYSTEM	13/01/2021
(15,051.90)	(275.00)		System Member Journals	System Journal		28/01/2021	SYSTEM	27/01/2021
(15,326.90)	(275.00)		System Member Journals	System Journal		28/01/2021	SYSTEM	27/01/2021
(15,601.90)	(275.00)		System Member Journals	System Journal		11/02/2021	SYSTEM	10/02/2021
(15,876.90)	(275.00)		System Member Journals	System Journal		11/02/2021	SYSTEM	10/02/2021
(17,126.90)	(1,250.00)		System Member Journals	System Journal		08/11/2021	SYSTEM	22/02/2021
(18,376.90)	(1,250.00)		System Member Journals	System Journal		08/11/2021	SYSTEM	22/02/2021
(18,651.90)	(275.00)		System Member Journals	System Journal		25/02/2021	SYSTEM	24/02/2021
(18,926.90)	(275.00)		System Member Journals	System Journal		25/02/2021	SYSTEM	24/02/2021
(19,426.90)	(500.00)		System Member Journals	System Journal		08/11/2021	SYSTEM	03/03/2021
(19,926.90)	(500.00)		System Member Journals	System Journal		08/11/2021	SYSTEM	03/03/2021
(20,201.90)	(275.00)		System Member Journals	System Journal		11/03/2021	SYSTEM	10/03/2021
(20,476.90)	(275.00)		System Member Journals	System Journal		11/03/2021	SYSTEM	10/03/2021
(20,751.90)	(275.00)		System Member Journals	System Journal		25/03/2021	SYSTEM	24/03/2021
(21,026.90)	(275.00)		System Member Journals	System Journal		25/03/2021	SYSTEM	24/03/2021
(21,301.90)	(275.00)		System Member Journals	System Journal		08/04/2021	SYSTEM	07/04/2021
(21,576.90)	(275.00)		System Member Journals	System Journal		08/04/2021	SYSTEM	07/04/2021
(21,851.90)	(275.00)		System Member Journals	System Journal		22/04/2021	SYSTEM	21/04/2021
(22,126.90)	(275.00)		System Member Journals	System Journal		22/04/2021	SYSTEM	21/04/2021
(22,401.90)	(275.00)		System Member Journals	System Journal		06/05/2021	SYSTEM	05/05/2021
(22,676.90)	(275.00)		System Member Journals	System Journal		06/05/2021	SYSTEM	05/05/2021
(22,951.90)	(275.00)		System Member Journals	System Journal		20/05/2021	SYSTEM	19/05/2021
(23,226.90)	(275.00)		System Member Journals	System Journal		20/05/2021	SYSTEM	19/05/2021
(23,501.90)	(275.00)		System Member Journals	System Journal		03/06/2021	SYSTEM	02/06/2021
(23,776.90)	(275.00)		System Member Journals	System Journal		03/06/2021	SYSTEM	02/06/2021
(24,051.90)	(275.00)		System Member Journals	System Journal		17/06/2021	SYSTEM	16/06/2021
(24,326.90)	(275.00)		System Member Journals	System Journal		17/06/2021	SYSTEM	16/06/2021
(24,601.90)	(275.00)		System Member Journals	System Journal		01/07/2021	SYSTEM	30/06/2021
(24,876.90)	(275.00)		System Member Journals	System Journal		01/07/2021	SYSTEM	30/06/2021

General Ledger - Audit View

Transaction Date	Transaction Source	Processed Date	Last Modified By	Transaction Type	Description	Units Amount	Balance \$
30/06/2021	Michelle Gargar	08/11/2021		System Journal	Create Entries - Profit/Loss Allocation - 30/06/2021	10,674.9	3 (14,201.97)
30/06/2021	Michelle Gargar	08/11/2021		System Journal	Create Entries - Profit/Loss Allocation - 30/06/2021	8,677.73	3 (5,524.24)
						(5,524.24	(5,524.24)
Opening Baland	ce (50010)						
(Opening Bala	ance) Mcneill, Ann Josep	hine - Pension ((Pension) (MCNANN000	001P)			
01/07/2020	Opening Balance				Opening Balance		(98,619.62)
01/07/2020	99625	21/10/2021		System Journal	Close Period Journal	15,282.8	(83,336.79)
						15,282.8	8 (83,336.79)
(Opening Bala	ance) McNeill, Kevin Geo	orge - Pension (A	Account Based Pension	2) (MCNKEV00003P)			
01/07/2020	Opening Balance				Opening Balance		(117,656.93)
01/07/2020	99625	21/10/2021		System Journal	Close Period Journal	16,682.5	(100,974.35)
						16,682.5	3 (100,974.35)
Share of Profit/	(Loss) (53100)						
(Share of Pro	fit/(Loss)) Mcneill, Ann Jo	osephine - Pens	ion (Pension) (MCNANN	<u>100001P)</u>			
01/07/2020	Opening Balance				Opening Balance		(1,664.17)
01/07/2020	99625	21/10/2021		System Journal	Close Period Journal	1,664.1	0.00
30/06/2021	Michelle Gargar	08/11/2021		System Journal	Create Entries - Profit/Loss Allocation -	(8,677.73	(8,677.73)
					30/06/2021	(7,013.56) (8,677.73)
(Share of Pro	fit/(Loss)) McNeill, Kevin	George - Pensi	on (Account Based Pens	sion 2) (MCNKEV00003F	2)	•	,
01/07/2020	Opening Balance	-			Opening Balance		(1,972.57)
01/07/2020	99625	21/10/2021		System Journal	Close Period Journal	1,972.5	
30/06/2021	Michelle Gargar	08/11/2021		System Journal	Create Entries - Profit/Loss Allocation - 30/06/2021	(10,674.93	(10,674.93)
					30/00/2021	(8,702.36	(10,674.93)
Pensions Paid	<u>(54160)</u>						
(Pensions Pa	id) Mcneill, Ann Josephin	ne - Pension (Pe	ension) (MCNANN00001	<u>P)</u>			
01/07/2020	Opening Balance				Opening Balance		16,947.00

K & A McNeill Super Fund

Balance	Amount \$	Units	Description	Transaction Type	Last Modified By	Processed Date	Transaction Source	Transaction Date
17,222.00	275.00		System Member Journals	System Journal		07/08/2020	SYSTEM	01/07/2020
275.00	(16,947.00)		Close Period Journal	System Journal		21/10/2021	99625	01/07/2020
550.00	275.00		System Member Journals	System Journal		07/08/2020	SYSTEM	15/07/2020
825.00	275.00		System Member Journals	System Journal		07/08/2020	SYSTEM	29/07/2020
1,100.00	275.00		System Member Journals	System Journal		13/08/2020	SYSTEM	12/08/2020
1,355.88	255.88		System Member Journals	System Journal		03/11/2021	SYSTEM	26/08/2020
1,630.88	275.00		System Member Journals	System Journal		11/09/2020	SYSTEM	09/09/2020
1,905.88	275.00		System Member Journals	System Journal		24/09/2020	SYSTEM	23/09/2020
2,180.88	275.00		System Member Journals	System Journal		08/10/2020	SYSTEM	07/10/2020
2,455.88	275.00		System Member Journals	System Journal		22/10/2020	SYSTEM	21/10/2020
2,730.88	275.00		System Member Journals	System Journal		05/11/2020	SYSTEM	04/11/2020
3,005.88	275.00		System Member Journals	System Journal		19/11/2020	SYSTEM	18/11/2020
3,230.88	225.00		System Member Journals	System Journal		08/11/2021	SYSTEM	30/12/2020
7,230.88	4,000.00		System Member Journals	System Journal		03/11/2021	SYSTEM	04/01/2021
7,505.88	275.00		System Member Journals	System Journal		14/01/2021	SYSTEM	13/01/2021
7,780.88	275.00		System Member Journals	System Journal		28/01/2021	SYSTEM	27/01/2021
8,055.88	275.00		System Member Journals	System Journal		11/02/2021	SYSTEM	10/02/2021
9,305.88	1,250.00		System Member Journals	System Journal		08/11/2021	SYSTEM	22/02/2021
9,580.88	275.00		System Member Journals	System Journal		25/02/2021	SYSTEM	24/02/2021
10,080.88	500.00		System Member Journals	System Journal		08/11/2021	SYSTEM	03/03/2021
10,355.88	275.00		System Member Journals	System Journal		11/03/2021	SYSTEM	10/03/2021
10,630.88	275.00		System Member Journals	System Journal		25/03/2021	SYSTEM	24/03/2021
10,905.88	275.00		System Member Journals	System Journal		08/04/2021	SYSTEM	07/04/2021
11,180.88	275.00		System Member Journals	System Journal		22/04/2021	SYSTEM	21/04/2021
11,455.88	275.00		System Member Journals	System Journal		06/05/2021	SYSTEM	05/05/2021
11,730.88	275.00		System Member Journals	System Journal		20/05/2021	SYSTEM	19/05/2021
12,005.88	275.00		System Member Journals	System Journal		03/06/2021	SYSTEM	02/06/2021
12,280.88	275.00		System Member Journals	System Journal		17/06/2021	SYSTEM	16/06/2021
12,555.88	275.00		System Member Journals	System Journal		01/07/2021	SYSTEM	30/06/2021

K & A McNeill Super Fund

Balance	Amount \$	Units	Description	Transaction Type	Last Modified By	Processed Date	Transaction Source	Transaction Date
12,555.88	(4,391.12)							
				(MCNKEV00003P)	ount Based Pension 2) (- Pension (Acco	d) McNeill, Kevin George	(Pensions Paid
18,655.15			Opening Balance				Opening Balance	01/07/2020
18,930.15	275.00		System Member Journals	System Journal		07/08/2020	SYSTEM	01/07/2020
275.00	(18,655.15)		Close Period Journal	System Journal		21/10/2021	99625	01/07/2020
550.00	275.00		System Member Journals	System Journal		07/08/2020	SYSTEM	15/07/2020
825.00	275.00		System Member Journals	System Journal		07/08/2020	SYSTEM	29/07/2020
1,100.00	275.00		System Member Journals	System Journal		13/08/2020	SYSTEM	12/08/2020
1,355.87	255.87		System Member Journals	System Journal		03/11/2021	SYSTEM	26/08/2020
1,630.87	275.00		System Member Journals	System Journal		11/09/2020	SYSTEM	09/09/2020
1,905.87	275.00		System Member Journals	System Journal		24/09/2020	SYSTEM	23/09/2020
1,671.02	(234.85)		System Member Journals	System Journal		13/10/2020	SYSTEM	24/09/2020
1,946.02	275.00		System Member Journals	System Journal		08/10/2020	SYSTEM	07/10/2020
2,221.02	275.00		System Member Journals	System Journal		22/10/2020	SYSTEM	21/10/2020
2,496.02	275.00		System Member Journals	System Journal		05/11/2020	SYSTEM	04/11/2020
2,771.02	275.00		System Member Journals	System Journal		19/11/2020	SYSTEM	18/11/2020
2,996.02	225.00		System Member Journals	System Journal		08/11/2021	SYSTEM	30/12/2020
6,996.02	4,000.00		System Member Journals	System Journal		03/11/2021	SYSTEM	04/01/2021
7,271.02	275.00		System Member Journals	System Journal		14/01/2021	SYSTEM	13/01/2021
7,546.02	275.00		System Member Journals	System Journal		28/01/2021	SYSTEM	27/01/2021
7,821.02	275.00		System Member Journals	System Journal		11/02/2021	SYSTEM	10/02/2021
9,071.02	1,250.00		System Member Journals	System Journal		08/11/2021	SYSTEM	22/02/2021
9,346.02	275.00		System Member Journals	System Journal		25/02/2021	SYSTEM	24/02/2021
9,846.02	500.00		System Member Journals	System Journal		08/11/2021	SYSTEM	03/03/2021
10,121.02	275.00		System Member Journals	System Journal		11/03/2021	SYSTEM	10/03/2021
10,396.02	275.00		System Member Journals	System Journal		25/03/2021	SYSTEM	24/03/2021
10,671.02	275.00		System Member Journals	System Journal		08/04/2021	SYSTEM	07/04/2021
10,946.02	275.00		System Member Journals	System Journal		22/04/2021	SYSTEM	21/04/2021
11,221.02	275.00		System Member Journals	System Journal		06/05/2021	SYSTEM	05/05/2021

General Ledger - Audit View

Transaction Date	Transaction Source	Processed Date	Last Modified By	Transaction Type	Description	Units	Amount \$	Balance \$
19/05/2021	SYSTEM	20/05/2021		System Journal	System Member Journals		275.00	11,496.02
02/06/2021	SYSTEM	03/06/2021		System Journal	System Member Journals		275.00	11,771.02
16/06/2021	SYSTEM	17/06/2021		System Journal	System Member Journals		275.00	12,046.02
30/06/2021	SYSTEM	01/07/2021		System Journal	System Member Journals		275.00	12,321.02
							(6,334.13)	12,321.02
Bank Accounts	<u>(60400)</u>							
Macquarie CM	MA (MBL962754107)							
01/07/2020	Opening Balance				Opening Balance			4,153.08
01/07/2020	Bank Data Service	07/08/2020		Bank Statement	PP TO K & A MCNEILL SPRP 46		(550.00)	3,603.08
07/07/2020	Bank Data Service	29/10/2021	michelle@pamilyaaccountants.com.au	Bank Statement	SCHRODER INVESTM SCH0003471129 50		323.76	3,926.84
09/07/2020	Bank Data Service	29/10/2021	michelle@pamilyaaccountants.com.au	Bank Statement	MIML 1 12343 13694 50		2,076.14	6,002.98
10/07/2020	Bank Data Service	29/10/2021	michelle@pamilyaaccountants.com.au	Bank Statement	PIMCO Funds 300117199 DVND 56		203.92	6,206.90
10/07/2020	Bank Data Service	29/10/2021	michelle@pamilyaaccountants.com.au	Bank Statement	PIMCO Funds 300117199 DVND 56		264.19	6,471.09
10/07/2020	Bank Data Service	29/10/2021	michelle@pamilyaaccountants.com.au	Bank Statement	APNFM LTD CLRACC ARI00377 Distribut 50 [System Matched Income Data]		43.47	6,514.56
10/07/2020	Bank Data Service	29/10/2021	michelle@pamilyaaccountants.com.au	Bank Statement	APNFM LTD CLRACC AREIT02058 Distrib 50		49.14	6,563.70
14/07/2020	Bank Data Service	01/11/2021	michelle@pamilyaaccountants.com.au	Bank Statement	ATO ATO007000012369487 50		141.00	6,704.70
14/07/2020	Bank Data Service	29/10/2021	michelle@pamilyaaccountants.com.au	Bank Statement	PLATINUM INVEST PIF 71486CPAMdis20 50		805.83	7,510.53
14/07/2020	Bank Data Service	29/10/2021	michelle@pamilyaaccountants.com.au	Bank Statement	MAGELLAN MAGELLAN0000985299 50		894.04	8,404.57
14/07/2020	Bank Data Service	29/10/2021	michelle@pamilyaaccountants.com.au	Bank Statement	FPSL DISTRIBUTIO FPL DI 400288008 50		69.64	8,474.21
15/07/2020	Bank Data Service	07/08/2020		Bank Statement	PP TO K & A MCNEILL SPRP 46		(550.00)	7,924.21
15/07/2020	Bank Data Service	29/10/2021	michelle@pamilyaaccountants.com.au	Bank Statement	JUNE 2020 IMS FEE DT		(791.56)	7,132.65
15/07/2020	Bank Data Service	29/10/2021	michelle@pamilyaaccountants.com.au	Bank Statement	RBC IST Distr aubqB26G00000922 DVND 56		2,655.89	9,788.54
29/07/2020	Bank Data Service	07/08/2020		Bank Statement	PP TO K & A MCNEILL SPRP 46		(550.00)	9,238.54
31/07/2020	Bank Data Service	29/10/2021	michelle@pamilyaac	Bank Statement	MACQUARIE CMA INTEREST PAID INTR 73		0.28	9,238.82

K & A McNeill Super Fund

Transaction Date	Transaction Source	Processed Date	Last Modified By	Transaction Type	Description	Units	Amount \$	Balance \$
			countants.com.au					
07/08/2020	Bank Data Service	03/11/2021	michelle@pamilyaacco untants.com.au	Bank Statement	FPSL DISTRIBUTIO FPL DI 400288008 50		27.51	9,266.33
10/08/2020	Bank Data Service	03/11/2021	michelle@pamilyaacco untants.com.au	Bank Statement	APNFM LTD CLRACC ARI00377 Distribut 50 [System Matched Income Data]		43.47	9,309.80
10/08/2020	Bank Data Service	03/11/2021	michelle@pamilyaacco untants.com.au	Bank Statement	APNFM LTD CLRACC AREIT02058 Distrib 50		49.14	9,358.94
12/08/2020	Bank Data Service	13/08/2020		Bank Statement	PP TO K & A MCNEILL SPRP 46		(550.00)	8,808.94
17/08/2020	Bank Data Service	03/11/2021	michelle@pamilyaacco untants.com.au	Bank Statement	MCARE BENEFITS 867016761 EYWQ 50 - banked into incorrect account		38.25	8,847.19
26/08/2020	Bank Data Service	03/11/2021	michelle@pamilyaacco untants.com.au	Bank Statement	PP TO K & A MCNEILL SPRP 46		(550.00)	8,297.19
31/08/2020	Bank Data Service	29/10/2021	michelle@pamilyaacco untants.com.au	Bank Statement	MACQUARIE CMA INTEREST PAID INTR 73		0.35	8,297.54
03/09/2020	Bank Data Service	08/11/2021	michelle@pamilyaacco untants.com.au	Bank Statement	TRANSACT FUNDS TFR TO J K & A J MCNEILL TD		(2,000.00)	6,297.54
04/09/2020	Bank Data Service	03/11/2021	michelle@pamilyaacco untants.com.au	Bank Statement	FPSL DISTRIBUTIO FPL DI 400288008 50		27.86	6,325.40
09/09/2020	Bank Data Service	11/09/2020		Bank Statement	PP TO K & A MCNEILL SPRP 46		(550.00)	5,775.40
10/09/2020	Bank Data Service	03/11/2021	michelle@pamilyaacco untants.com.au	Bank Statement	APNFM LTD CLRACC ARI00377 Distribut 50		43.47	5,818.87
10/09/2020	Bank Data Service	03/11/2021	michelle@pamilyaacco untants.com.au	Bank Statement	APNFM LTD CLRACC AREIT02058 Distrib 50		49.14	5,868.01
23/09/2020	Bank Data Service	24/09/2020		Bank Statement	PP TO K & A MCNEILL SPRP 46		(550.00)	5,318.01
24/09/2020	Bank Data Service	25/09/2020		Bank Statement	MCARE BENEFITS 895016862 EYWQ 50		234.85	5,552.86
30/09/2020	Bank Data Service	29/10/2021	michelle@pamilyaacco untants.com.au	Bank Statement	MACQUARIE CMA INTEREST PAID INTR 73		0.27	5,553.13
05/10/2020	Bank Data Service	03/11/2021	michelle@pamilyaacco untants.com.au	Bank Statement	PIMCO Funds 300117199 DVND 56		78.53	5,631.66
05/10/2020	Bank Data Service	03/11/2021	michelle@pamilyaacco untants.com.au	Bank Statement	PIMCO Funds 300117199 DVND 56		102.16	5,733.82
07/10/2020	Bank Data Service	08/10/2020		Bank Statement	PP TO K & A MCNEILL SPRP 46		(550.00)	5,183.82
07/10/2020	Bank Data Service	03/11/2021	michelle@pamilyaacco untants.com.au	Bank Statement	RBC IST Distr aubqB26G00000973 DVND 56		22.75	5,206.57
08/10/2020	Bank Data Service	03/11/2021	michelle@pamilyaacco untants.com.au	Bank Statement	FPSL DISTRIBUTIO FPL DI 400288008 50		28.14	5,234.71
12/10/2020	Bank Data Service	03/11/2021	michelle@pamilyaacco untants.com.au	Bank Statement	FPL DISTRIBUTION FPL DI 400198306 50		51.44	5,286.15
12/10/2020	Bank Data Service	03/11/2021	michelle@pamilyaac	Bank Statement	APNFM LTD CLRACC ARI00377 Distribut 50		43.47	5,329.62

K & A McNeill Super Fund

Transaction Date	Transaction Source	Processed Date	Last Modified By	Transaction Type	Description	Units	Amount \$	Balance \$
			countants.com.au					
12/10/2020	Bank Data Service	03/11/2021	michelle@pamilyaacco untants.com.au	Bank Statement	APNFM LTD CLRACC AREIT02058 Distrib 50		49.14	5,378.76
15/10/2020	Bank Data Service	29/10/2021	michelle@pamilyaacco untants.com.au	Bank Statement	30 SEPTEMBER 2020 IMS FEE DT		(794.67)	4,584.09
21/10/2020	Bank Data Service	22/10/2020		Bank Statement	PP TO K & A MCNEILL SPRP 46		(550.00)	4,034.09
27/10/2020	Bank Data Service	08/11/2021	michelle@pamilyaacco untants.com.au	Bank Statement	TRANSACT FUNDS TFR TO SUPERANNUATION PRO TD		(2,640.00)	1,394.09
28/10/2020	Bank Data Service	08/11/2021	michelle@pamilyaacco untants.com.au	Bank Statement	K McNEILL TRF 2 MACQ SMSF AC 50		2,000.00	3,394.09
04/11/2020	Bank Data Service	05/11/2020		Bank Statement	PP TO K & A MCNEILL SPRP 46		(550.00)	2,844.09
05/11/2020	Bank Data Service	29/10/2021	michelle@pamilyaacco untants.com.au	Bank Statement	ATO ATO002000014055424 50		329.83	3,173.92
06/11/2020	Bank Data Service	08/11/2021	michelle@pamilyaacco untants.com.au	Bank Statement	SP TAX & ACCOUNTING INV 2780 2781 DT		(440.00)	2,733.92
06/11/2020	Bank Data Service	03/11/2021	michelle@pamilyaacco untants.com.au	Bank Statement	FPSL DISTRIBUTIO FPL DI 400288008 50		28.18	2,762.10
10/11/2020	Bank Data Service	03/11/2021	michelle@pamilyaacco untants.com.au	Bank Statement	APNFM LTD CLRACC ARI00377 Distribut 50		43.47	2,805.57
10/11/2020	Bank Data Service	03/11/2021	michelle@pamilyaacco untants.com.au	Bank Statement	APNFM LTD CLRACC AREIT02058 Distrib 50		49.14	2,854.71
18/11/2020	Bank Data Service	19/11/2020		Bank Statement	PP TO K & A MCNEILL SPRP 46		(550.00)	2,304.71
19/11/2020	Bank Data Service	08/11/2021	michelle@pamilyaacco untants.com.au	Bank Statement	TRANSFER TO SMSF DF		1,200.00	3,504.71
19/11/2020	Bank Data Service	03/11/2021	michelle@pamilyaacco untants.com.au	Bank Statement	MAGELLAN MAGELLAN0002113235 50 [System Matched Income Data]		415.52	3,920.23
26/11/2020	Bank Data Service	03/11/2021	michelle@pamilyaacco untants.com.au	Bank Statement	FPL DISTRIBUTION FPL DI 400198306 50		829.18	4,749.41
02/12/2020	Bank Data Service	08/11/2021	michelle@pamilyaacco untants.com.au	Bank Statement	PP TO K & A MCNEILL SPRP 46		(550.00)	4,199.41
07/12/2020	Bank Data Service	03/11/2021	michelle@pamilyaacco untants.com.au	Bank Statement	FPSL DISTRIBUTIO FPL DI 400288008 50		28.35	4,227.76
10/12/2020	Bank Data Service	03/11/2021	michelle@pamilyaacco untants.com.au	Bank Statement	APNFM LTD CLRACC ARI00377 Distribut 50		43.47	4,271.23
10/12/2020	Bank Data Service	03/11/2021	michelle@pamilyaacco untants.com.au	Bank Statement	APNFM LTD CLRACC AREIT02058 Distrib 50		49.14	4,320.37
16/12/2020	Bank Data Service	08/11/2021	michelle@pamilyaacco untants.com.au	Bank Statement	PP TO K & A MCNEILL SPRP 46		(550.00)	3,770.37
24/12/2020	Bank Data Service	29/10/2021	michelle@pamilyaacco untants.com.au	Bank Statement	PLATINUM INVEST PLAT71486PIF CWDL 50 (Auto reprocessed due to distribution		10,000.00	13,770.37

K & A McNeill Super Fund

Balance \$	Amount \$	Units	Description	Transaction Type	Last Modified By	Processed Date	Transaction Source	Transaction Date
			entered / deleted on 30/06/2021)					
13,220.37	(550.00)		PP TO K & A MCNEILL SPRP 46	Bank Statement	michelle@pamilyaacco untants.com.au	08/11/2021	Bank Data Service	30/12/2020
23,220.37	10,000.00		RBC IST Red aubqB261000001C9 50 (Auto reprocessed due to distribution entered / deleted on 30/06/2021)	Bank Statement	michelle@pamilyaacco untants.com.au	29/10/2021	Bank Data Service	30/12/2020
23,222.03	1.66		MACQUARIE CMA INTEREST PAID INTR 73	Bank Statement	michelle@pamilyaacco untants.com.au	29/10/2021	Bank Data Service	31/12/2020
15,222.03	(8,000.00)		TRANSACT TFR TO 966357675 KEVIN GEORGE M DT	Bank Statement	michelle@pamilyaacco untants.com.au	03/11/2021	Bank Data Service	04/01/2021
15,286.39	64.36		PIMCO Funds 300117199 DVND 56	Bank Statement	michelle@pamilyaacco untants.com.au	03/11/2021	Bank Data Service	06/01/2021
15,433.99	147.60		PIMCO Funds 300117199 DVND 56	Bank Statement	michelle@pamilyaacco untants.com.au	03/11/2021	Bank Data Service	06/01/2021
15,708.70	274.71		SCHRODER INVESTM SCH0003615367 50	Bank Statement	michelle@pamilyaacco untants.com.au	03/11/2021	Bank Data Service	07/01/2021
15,752.17	43.47		APNFM LTD CLRACC ARI00377 Distribut 50	Bank Statement	michelle@pamilyaacco untants.com.au	03/11/2021	Bank Data Service	11/01/2021
15,801.31	49.14		APNFM LTD CLRACC AREIT02058 Distrib 50	Bank Statement	michelle@pamilyaacco untants.com.au	03/11/2021	Bank Data Service	11/01/2021
15,830.23	28.92		FPSL DISTRIBUTIO FPL DI 400288008 50	Bank Statement	michelle@pamilyaacco untants.com.au	03/11/2021	Bank Data Service	11/01/2021
15,280.23	(550.00)		PP TO K & A MCNEILL SPRP 46	Bank Statement		14/01/2021	Bank Data Service	13/01/2021
15,327.39	47.16		FPL DISTRIBUTION FPL DI 400198306 50	Bank Statement	michelle@pamilyaacco untants.com.au	03/11/2021	Bank Data Service	13/01/2021
14,500.83	(826.56)		DECEMBER 2020 IMS FEE DT	Bank Statement	michelle@pamilyaacco untants.com.au	29/10/2021	Bank Data Service	15/01/2021
13,950.83	(550.00)		PP TO K & A MCNEILL SPRP 46	Bank Statement		28/01/2021	Bank Data Service	27/01/2021
13,952.72	1.89		MACQUARIE CMA INTEREST PAID INTR 73	Bank Statement	michelle@pamilyaacco untants.com.au	29/10/2021	Bank Data Service	29/01/2021
13,981.91	29.19		FPSL DISTRIBUTIO FPL DI 400288008 50	Bank Statement	michelle@pamilyaacco untants.com.au	03/11/2021	Bank Data Service	05/02/2021
13,431.91	(550.00)		PP TO K & A MCNEILL SPRP 46	Bank Statement		11/02/2021	Bank Data Service	10/02/2021
13,475.38	43.47		APNFM LTD CLRACC ARI00377 Distribut 50	Bank Statement	michelle@pamilyaacco untants.com.au	03/11/2021	Bank Data Service	10/02/2021
13,524.52	49.14		APNFM LTD CLRACC AREIT02058 Distrib 50	Bank Statement	michelle@pamilyaacco untants.com.au	03/11/2021	Bank Data Service	10/02/2021
11,024.52	(2,500.00)		TRANSACT FUNDS TFR TO J K & A J McNEILL TD	Bank Statement	michelle@pamilyaacco untants.com.au	08/11/2021	Bank Data Service	22/02/2021
10,474.52	(550.00)		PP TO K & A MCNEILL SPRP 46	Bank Statement		25/02/2021	Bank Data Service	24/02/2021

K & A McNeill Super Fund

Transaction Date	Transaction Source	Processed Date	Last Modified By	Transaction Type	Description	Units	Amount \$	Balance \$
26/02/2021	Bank Data Service	29/10/2021	michelle@pamilyaacco untants.com.au	Bank Statement	MACQUARIE CMA INTEREST PAID INTR 73		1.18	10,475.70
03/03/2021	Bank Data Service	08/11/2021	michelle@pamilyaacco untants.com.au	Bank Statement	TRANSACT FUNDS TFR TO ANZ CMA - A & K M TD		(1,000.00)	9,475.70
05/03/2021	Bank Data Service	03/11/2021	michelle@pamilyaacco untants.com.au	Bank Statement	FPSL DISTRIBUTIO FPL DI 400288008 50		29.38	9,505.08
10/03/2021	Bank Data Service	11/03/2021		Bank Statement	PP TO K & A MCNEILL SPRP 46		(550.00)	8,955.08
10/03/2021	Bank Data Service	03/11/2021	michelle@pamilyaacco untants.com.au	Bank Statement	APNFM LTD CLRACC ARI00377 Distribut 50 [System Matched Income Data]		43.47	8,998.55
10/03/2021	Bank Data Service	03/11/2021	michelle@pamilyaacco untants.com.au	Bank Statement	APNFM LTD CLRACC AREIT02058 Distrib 50 [System Matched Income Data]		49.14	9,047.69
24/03/2021	Bank Data Service	25/03/2021		Bank Statement	PP TO K & A MCNEILL SPRP 46		(550.00)	8,497.69
31/03/2021	Bank Data Service	29/10/2021	michelle@pamilyaacco untants.com.au	Bank Statement	MACQUARIE CMA INTEREST PAID INTR 73		0.92	8,498.61
07/04/2021	Bank Data Service	08/04/2021		Bank Statement	PP TO K & A MCNEILL SPRP 46		(550.00)	7,948.61
07/04/2021	Bank Data Service	03/11/2021	michelle@pamilyaacco untants.com.au	Bank Statement	PIMCO Funds 300117199 DVND 56		4.95	7,953.56
08/04/2021	Bank Data Service	03/11/2021	michelle@pamilyaacco untants.com.au	Bank Statement	RBC IST Distr aubqB26G00000A05 DVND 56		0.50	7,954.06
12/04/2021	Bank Data Service	03/11/2021	michelle@pamilyaacco untants.com.au	Bank Statement	APNFM LTD CLRACC ARI00377 Distribut 50		43.47	7,997.53
12/04/2021	Bank Data Service	03/11/2021	michelle@pamilyaacco untants.com.au	Bank Statement	APNFM LTD CLRACC AREIT02058 Distrib 50		49.14	8,046.67
12/04/2021	Bank Data Service	03/11/2021	michelle@pamilyaacco untants.com.au	Bank Statement	FPSL DISTRIBUTIO FPL DI 400288008 50		85.32	8,131.99
13/04/2021	Bank Data Service	03/11/2021	michelle@pamilyaacco untants.com.au	Bank Statement	FPL DISTRIBUTION FPL DI 400198306 50		93.18	8,225.17
15/04/2021	Bank Data Service	29/10/2021	michelle@pamilyaacco untants.com.au	Bank Statement	MARCH 2021 IMS FEE DT		(778.11)	7,447.06
21/04/2021	Bank Data Service	22/04/2021		Bank Statement	PP TO K & A MCNEILL SPRP 46		(550.00)	6,897.06
30/04/2021	Bank Data Service	29/10/2021	michelle@pamilyaacco untants.com.au	Bank Statement	MACQUARIE CMA INTEREST PAID INTR 73		0.74	6,897.80
05/05/2021	Bank Data Service	06/05/2021		Bank Statement	PP TO K & A MCNEILL SPRP 46		(550.00)	6,347.80
10/05/2021	Bank Data Service	03/11/2021	michelle@pamilyaacco untants.com.au	Bank Statement	APNFM LTD CLRACC ARI00377 Distribut 50 [System Matched Income Data]		43.47	6,391.27
10/05/2021	Bank Data Service	03/11/2021	michelle@pamilyaacco untants.com.au	Bank Statement	APNFM LTD CLRACC AREIT02058 Distrib 50		49.14	6,440.41
11/05/2021	Bank Data Service	03/11/2021	michelle@pamilyaacco untants.com.au	Bank Statement	FPSL DISTRIBUTIO FPL DI 400288008 50		86.65	6,527.06

General Ledger - Audit View

Transaction Date	Transaction Source	Processed Date	Last Modified By	Transaction Type	Description	Units	Amount \$	Balance \$
19/05/2021	Bank Data Service	20/05/2021		Bank Statement	PP TO K & A MCNEILL SPRP 46		(550.00)	5,977.06
31/05/2021	Bank Data Service	29/10/2021	michelle@pamilyaacco untants.com.au	Bank Statement	MACQUARIE CMA INTEREST PAID INTR 73		0.63	5,977.69
02/06/2021	Bank Data Service	03/06/2021		Bank Statement	PP TO K & A MCNEILL SPRP 46		(550.00)	5,427.69
07/06/2021	Bank Data Service	03/11/2021	michelle@pamilyaacco untants.com.au	Bank Statement	FPSL DISTRIBUTIO FPL DI 400288008 50		85.81	5,513.50
10/06/2021	Bank Data Service	03/11/2021	michelle@pamilyaacco untants.com.au	Bank Statement	APNFM LTD CLRACC ARI00377 Distribut 50		43.47	5,556.97
10/06/2021	Bank Data Service	03/11/2021	michelle@pamilyaacco untants.com.au	Bank Statement	APNFM LTD CLRACC AREIT02058 Distrib 50		49.14	5,606.11
16/06/2021	Bank Data Service	17/06/2021		Bank Statement	PP TO K & A MCNEILL SPRP 46		(550.00)	5,056.11
30/06/2021	Bank Data Service	01/07/2021		Bank Statement	PP TO K & A MCNEILL SPRP 46		(550.00)	4,506.11
30/06/2021	Bank Data Service	29/10/2021	michelle@pamilyaacco untants.com.au	Bank Statement	MACQUARIE CMA INTEREST PAID INTR 73		0.56	4,506.67
							353.59	4,506.67
istributions Re	eceivable (61800)							
APN AREIT F	und (APN0008AU)							
01/07/2020	Opening Balance				Opening Balance			49.14
10/07/2020	Bank Data Service	29/10/2021	michelle@pamilyaacco untants.com.au	Bank Statement	APNFM LTD CLRACC AREIT02058 Distrib 50		(49.14)	0.00
30/06/2021	michelle@pamilyaacco untants.com.au	03/11/2021	michelle@pamilyaacco untants.com.au	General Journal	APN AREIT Fund Distribution Receivable		49.14	49.14
							0.00	49.14
APN Asian RE	EIT Fund (APN0023AU1)							
01/07/2020	Opening Balance				Opening Balance			43.47
10/07/2020	Bank Data Service	29/10/2021	michelle@pamilyaacco untants.com.au	Bank Statement	APNFM LTD CLRACC ARI00377 Distribut 50 [System Matched Income Data]		(43.47)	0.00
30/06/2021	michelle@pamilyaacco untants.com.au	03/11/2021	michelle@pamilyaacco untants.com.au	General Journal	APN Asian REIT Fund Distribution Receivable		43.47	43.47
							0.00	43.47
Hyperion Sma	III Growth Companies Fun	nd (BNT0101AL	<u>J)</u>					
01/07/2020	Opening Balance				Opening Balance			2,655.87
15/07/2020	Bank Data Service	29/10/2021	michelle@pamilyaacco untants.com.au	Bank Statement	RBC IST Distr aubqB26G00000922 DVND 56		(2,655.89)	(0.02)

General Ledger - Audit View

Transaction Date	Transaction Source	Processed Date	Last Modified By	Transaction Type	Description	Units	Amount \$	Balance
30/06/2021	michelle@pamilyaacco	03/11/2021	michelle@pamilyaacco	General Journal	Hyperion Small Growth Companies Fund		1,294.55	1,294.53
	untants.com.au		untants.com.au		Distribution Receivable		(1,361.34)	1,294.53
Bentham Glob	bal Income Fund (CSA003	<u>88AU3)</u>						
01/07/2020	Opening Balance				Opening Balance			69.64
14/07/2020	Bank Data Service	29/10/2021	michelle@pamilyaacco untants.com.au	Bank Statement	FPSL DISTRIBUTIO FPL DI 400288008 50		(69.64)	0.00
30/06/2021	michelle@pamilyaacco untants.com.au	03/11/2021	michelle@pamilyaacco untants.com.au	General Journal	Bentham Global Income Fund Distribution Receivable		107.17	107.17
							37.53	107.17
Pimco Aust B	ond Fund - Wholesale (ET	<u>[L0015AU]</u>						
01/07/2020	Opening Balance				Opening Balance			203.92
10/07/2020	Bank Data Service	29/10/2021	michelle@pamilyaacco untants.com.au	Bank Statement	PIMCO Funds 300117199 DVND 56		(203.92)	0.00
30/06/2021	michelle@pamilyaacco untants.com.au	03/11/2021	michelle@pamilyaacco untants.com.au	General Journal	PIMCO Australian BondFund Distribution Receivable		4.88	4.88
							(199.04)	4.88
Pimco Global	Bond Fund - Wholesale (ETL0018AU)						
01/07/2020	Opening Balance				Opening Balance			264.19
10/07/2020	Bank Data Service	29/10/2021	michelle@pamilyaacco untants.com.au	Bank Statement	PIMCO Funds 300117199 DVND 56		(264.19)	0.00
30/06/2021	michelle@pamilyaacco untants.com.au	03/11/2021	michelle@pamilyaacco untants.com.au	General Journal	PIMCO Global Bond Fund Distribution Receivable		12.56	12.56
							(251.63)	12.56
Greencape W	/sale Broadcap Fund (HO	W0034AU)						
30/06/2021	michelle@pamilyaacco untants.com.au	03/11/2021	michelle@pamilyaacco untants.com.au	General Journal	Greencape Broadcap Fund Distribution Receivable		622.34	622.34
							622.34	622.34
IFP Global Fra	anchise (MAQ0404AU1)							
01/07/2020	Opening Balance				Opening Balance			2,076.14
09/07/2020	Bank Data Service	29/10/2021	michelle@pamilyaacco untants.com.au	Bank Statement	MIML 1 12343 13694 50		(2,076.14)	0.00
30/06/2021	michelle@pamilyaacco untants.com.au	03/11/2021	michelle@pamilyaacco untants.com.au	General Journal	IFP Global Fund Distribution Receivable		1,143.12	1,143.12

General Ledger - Audit View

Transaction Date	Transaction Source	Processed Date	Last Modified By	Transaction Type	Description	Units	Amount \$	Balance \$
							(933.02)	1,143.12
Magellan Glob	oal Fund (MGE0001AU)							
01/07/2020	Opening Balance				Opening Balance			894.04
14/07/2020	Bank Data Service	29/10/2021	michelle@pamilyaacco untants.com.au	Bank Statement	MAGELLAN MAGELLAN0000985299 50		(894.04)	0.00
30/06/2021	michelle@pamilyaacco untants.com.au	03/11/2021	michelle@pamilyaacco untants.com.au	General Journal	Magellan Global Fund Fund Distribution Receivable		434.25	434.25
							(459.79)	434.25
Platinum - Inte	ernational Fund (PLA0002	<u>2AU)</u>						
01/07/2020	Opening Balance				Opening Balance			805.83
14/07/2020	Bank Data Service	29/10/2021	michelle@pamilyaacco untants.com.au	Bank Statement	PLATINUM INVEST PIF 71486CPAMdis20 50		(805.83)	0.00
30/06/2021	michelle@pamilyaacco untants.com.au	03/11/2021	michelle@pamilyaacco untants.com.au	General Journal	Platinum International Fund Distribution Receivable		290.41	290.41
							(515.42)	290.41
Schroder Who	olesale Aust Equity Fund	(SCH0101AU)						
01/07/2020	Opening Balance				Opening Balance			323.76
07/07/2020	Bank Data Service	29/10/2021	michelle@pamilyaacco untants.com.au	Bank Statement	SCHRODER INVESTM SCH0003471129 50		(323.76)	0.00
30/06/2021	michelle@pamilyaacco untants.com.au	03/11/2021	michelle@pamilyaacco untants.com.au	General Journal	Schroder Wholesale Australian Equity Fund Distribution Receivable		306.93	306.93
							(16.83)	306.93
correct Bank	Account Transactions (<u>63000)</u>						
McNeill Incorr	ect Bank Account (00001)						
03/09/2020	Bank Data Service	08/11/2021	michelle@pamilyaacco untants.com.au	Bank Statement	TRANSACT FUNDS TFR TO J K & A J MCNEILL TD		2,000.00	2,000.00
28/10/2020	Bank Data Service	08/11/2021	michelle@pamilyaacco untants.com.au	Bank Statement	K McNEILL TRF 2 MACQ SMSF AC 50		(2,000.00)	0.00
19/11/2020	Bank Data Service	08/11/2021	michelle@pamilyaacco untants.com.au	Bank Statement	TRANSFER TO SMSF DF		(1,200.00)	(1,200.00)
02/12/2020	Bank Data Service	08/11/2021	michelle@pamilyaacco untants.com.au	Bank Statement	PP TO K & A MCNEILL SPRP 46		550.00	(650.00)
16/12/2020	Bank Data Service	08/11/2021	michelle@pamilyaacco untants.com.au	Bank Statement	PP TO K & A MCNEILL SPRP 46		550.00	(100.00)
30/12/2020	Bank Data Service	08/11/2021	michelle@pamilyaac	Bank Statement	PP TO K & A MCNEILL SPRP 46		100.00	0.00

K & A McNeill Super Fund

Balance	Amount \$	Units	Description	Transaction Type	Last Modified By	Processed Date	Transaction Source	Transaction Date
					countants.com.au			
0.00	0.00							
						<u>00)</u>	ments (Australian) (747	anaged Investr
							und (APN0008AU)	APN AREIT Fu
9,022.56		7,064.88	Opening Balance				Opening Balance	01/07/2020
9,358.14	335.58		Revaluation - 28/10/2020 @ \$1.324600 (Exit) - 7,064.880000 Units on hand	System Journal		30/10/2020	SYSTEM	31/10/2020
10,305.54	947.40		Revaluation - 26/11/2020 @ \$1.458700 (Exit) - 7,064.880000 Units on hand	System Journal		29/11/2020	SYSTEM	30/11/2020
10,846.00	540.46		Revaluation - 30/06/2021 @ \$1.535200 (Custom) - 7,064.880000 Units on hand	System Journal		08/11/2021	Michelle Gargar	30/06/2021
10,846.00	1,823.44	7,064.88						
							EIT Fund (APN0023AU1)	APN Asian RE
8,551.90		5,216.48	Opening Balance				Opening Balance	01/07/2020
8,488.26	(63.64)		Revaluation - 28/10/2020 @ \$1.627200 (Exit) - 5,216.480000 Units on hand	System Journal		30/10/2020	SYSTEM	31/10/2020
8,500.25	11.99		Revaluation - 26/11/2020 @ \$1.629500 (Exit) - 5,216.480000 Units on hand	System Journal		29/11/2020	SYSTEM	30/11/2020
9,348.45	848.20		Revaluation - 30/06/2021 @ \$1.792100 (Exit) - 5,216.480000 Units on hand	System Journal		08/11/2021	Michelle Gargar	30/06/2021
9,348.45	796.55	5,216.48						
)	nd (BNT0101AU)	III Growth Companies Fur	Hyperion Smal
23,232.08		4,856.41	Opening Balance				Opening Balance	01/07/2020
24,179.08	947.00		Revaluation - 29/10/2020 @ \$4.978800 (Exit) - 4,856.408000 Units on hand	System Journal		30/10/2020	SYSTEM	31/10/2020
24,612.76	433.68		Revaluation - 26/11/2020 @ \$5.068100 (Exit) - 4,856.408000 Units on hand	System Journal		29/11/2020	SYSTEM	30/11/2020
16,452.13	(8,160.63)	(1,873.26)	PLATINUM INVEST PLAT71486PIF CWDL 50 (Auto reprocessed due to distribution entered / deleted on 30/06/2021)	Bank Statement	michelle@pamilyaacco untants.com.au	29/10/2021	Bank Data Service	24/12/2020
14,921.01	(1,531.12)		Unrealised Gain writeback as at 24/12/2020	System Journal		29/10/2021	SYSTEM	24/12/2020
16,194.64	1,273.63		Revaluation - 30/06/2021 @ \$5.428700 (Custom) - 2,983.152500 Units on hand	System Journal		08/11/2021	Michelle Gargar	30/06/2021
16,194.64	(7,037.44)	2,983.15						

K & A McNeill Super Fund

Transaction Date	Transaction Source	Processed Date	Last Modified By	Transaction Type	Description	Units	Amount \$	Balance
Bentham Glob	oal Income Fund (CSA00	38AU3)						
01/07/2020	Opening Balance				Opening Balance	9,441.98		9,502.41
31/10/2020	SYSTEM	30/10/2020		System Journal	Revaluation - 28/10/2020 @ \$1.032500 (Exit) - 9,441.979000 Units on hand		246.43	9,748.84
30/11/2020	SYSTEM	29/11/2020		System Journal	Revaluation - 25/11/2020 @ \$1.053200 (Exit) - 9,441.979000 Units on hand		195.45	9,944.29
30/06/2021	Michelle Gargar	08/11/2021		System Journal	Revaluation - 30/06/2021 @ \$1.049800 (Custom) - 9,441.979000 Units on hand		(32.10)	9,912.19
						9,441.98	409.78	9,912.19
Pimco Aust B	ond Fund - Wholesale (E	TL0015AU)						
01/07/2020	Opening Balance				Opening Balance	9,756.63		9,984.93
31/10/2020	SYSTEM	30/10/2020		System Journal	Revaluation - 29/10/2020 @ \$1.016800 (Exit) - 9,756.629100 Units on hand		(64.39)	9,920.54
30/06/2021	Michelle Gargar	08/11/2021		System Journal	Revaluation - 30/06/2021 @ \$0.994400 (Custom) - 9,756.629100 Units on hand		(218.55)	9,701.99
						9,756.63	(282.94)	9,701.99
Pimco Global	Bond Fund - Wholesale	(ETL0018AU)						
01/07/2020	Opening Balance				Opening Balance	9,760.05		9,953.30
31/10/2020	SYSTEM	30/10/2020		System Journal	Revaluation - 29/10/2020 @ \$1.008900 (Exit) - 9,760.052300 Units on hand		(106.38)	9,846.92
30/11/2020	SYSTEM	29/11/2020		System Journal	Revaluation - 26/11/2020 @ \$1.017600 (Exit) - 9,760.052300 Units on hand		84.91	9,931.83
30/06/2021	Michelle Gargar	08/11/2021		System Journal	Revaluation - 30/06/2021 @ \$0.998400 (Custom) - 9,760.052300 Units on hand		(187.39)	9,744.44
						9,760.05	(208.86)	9,744.44
Greencape W	sale Broadcap Fund (HC)W0034AU)						
01/07/2020	Opening Balance				Opening Balance	14,222.07		21,495.24
31/10/2020	SYSTEM	30/10/2020		System Journal	Revaluation - 29/10/2020 @ \$1.556100 (Exit) - 14,222.070200 Units on hand		635.72	22,130.96
30/11/2020	SYSTEM	29/11/2020		System Journal	Revaluation - 26/11/2020 @ \$1.676300 (Exit) - 14,222.070200 Units on hand		1,709.50	23,840.46
30/06/2021	Michelle Gargar	08/11/2021		System Journal	Revaluation - 30/06/2021 @ \$1.790400 (Custom) - 14,222.070200 Units on hand		1,622.73	25,463.19
.== 0. · · -						14,222.07	3,967.95	25,463.19
IFP Global Fra	anchise (MAQ0404AU1)							

General Ledger - Audit View

Transaction Date	Transaction Source	Processed Date	Last Modified By	Transaction Type	Description	Units	Amount \$	Balance
01/07/2020	Opening Balance				Opening Balance	8,180.96		19,505.04
31/10/2020	SYSTEM	30/10/2020		System Journal	Revaluation - 29/10/2020 @ \$2.096200 (Exit) - 8,180.960000 Units on hand		(2,356.11)	17,148.93
30/11/2020	SYSTEM	29/11/2020		System Journal	Revaluation - 25/11/2020 @ \$2.225700 (Exit) - 8,180.960000 Units on hand		1,059.43	18,208.36
30/06/2021	Michelle Gargar	08/11/2021		System Journal	Revaluation - 30/06/2021 @ \$2.438600 (Custom) - 8,180.960000 Units on hand		1,741.73	19,950.09
						8,180.96	445.05	19,950.09
Magellan Glob	oal Fund (MGE0001AU)							
01/07/2020	Opening Balance				Opening Balance	8,514.68		22,339.11
31/10/2020	SYSTEM	30/10/2020		System Journal	Revaluation - 29/10/2020 @ \$2.653800 (Exit) - 8,514.676400 Units on hand		257.14	22,596.25
30/11/2020	SYSTEM	29/11/2020		System Journal	Revaluation - 26/11/2020 @ \$2.553900 (Exit) - 8,514.676400 Units on hand		(850.62)	21,745.63
30/06/2021	Michelle Gargar	08/11/2021		System Journal	Revaluation - 30/06/2021 @ \$2.687600 (Custom) - 8,514.676400 Units on hand		1,138.41	22,884.04
						8,514.68	544.93	22,884.04
Platinum - Inte	ernational Fund (PLA000	<u>2AU)</u>						
01/07/2020	Opening Balance				Opening Balance	9,562.06		17,620.01
31/10/2020	SYSTEM	30/10/2020		System Journal	Revaluation - 29/10/2020 @ \$1.815300 (Exit) - 9,562.060000 Units on hand		(262.00)	17,358.01
30/11/2020	SYSTEM	29/11/2020		System Journal	Revaluation - 26/11/2020 @ \$2.013100 (Exit) - 9,562.060000 Units on hand		1,891.37	19,249.38
30/12/2020	Bank Data Service	29/10/2021	michelle@pamilyaacco untants.com.au	Bank Statement	RBC IST Red aubqB261000001C9 50 (Auto reprocessed due to distribution entered / deleted on 30/06/2021)	(5,028.66)	(10,517.94)	8,731.44
30/12/2020	SYSTEM	29/10/2021		System Journal	Unrealised Gain writeback as at 30/12/2020		394.75	9,126.19
30/06/2021	Michelle Gargar	08/11/2021		System Journal	Revaluation - 30/06/2021 @ \$2.155300 (Custom) - 4,533.400000 Units on hand		644.65	9,770.84
						4,533.40	(7,849.17)	9,770.84
Schroder Who	olesale Aust Equity Fund	(SCH0101AU)						
01/07/2020	Opening Balance				Opening Balance	17,595.77		20,835.15
31/10/2020	SYSTEM	30/10/2020		System Journal	Revaluation - 29/10/2020 @ \$1.159100 (Exit) - 17,595.771500 Units on hand		(439.89)	20,395.26
30/11/2020	SYSTEM	29/11/2020		System Journal	Revaluation - 26/11/2020 @ \$1.337600 (Exit) - 17,595.771500 Units on hand		3,140.84	23,536.10

General Ledger - Audit View

Transaction Date	Transaction Source	Processed Date	Last Modified By	Transaction Type	Description	Units	Amount \$	Balance \$
30/06/2021	Michelle Gargar	08/11/2021		System Journal	Revaluation - 30/06/2021 @ \$1.451000 (Custom) - 17,595.771500 Units on hand		1,995.36	25,531.46
					,	17,595.77	4,696.31	25,531.46
mounts owing	to other persons (8050	<u>)0)</u>						
Incorrect bank	Receipt to Refund (000)	02)						
17/08/2020	Bank Data Service	03/11/2021	michelle@pamilyaaccountants.com.au	Bank Statement	MCARE BENEFITS 867016761 EYWQ 50 - banked into incorrect account		(38.25)	(38.25)
26/08/2020	Bank Data Service	03/11/2021	michelle@pamilyaaccountants.com.au	Bank Statement	PP TO K & A MCNEILL SPRP 46		38.25	0.00
							0.00	0.00
SST Payable/Re	<u>fundable (84000)</u>							
GST Payable/	Refundable (84000)							
01/07/2020	Opening Balance				Opening Balance			141.50
14/07/2020	Bank Data Service	01/11/2021	michelle@pamilyaaccountants.com.au	Bank Statement	ATO ATO007000012369487 50		(141.00)	0.50
15/07/2020	Bank Data Service	29/10/2021	michelle@pamilyaaccountants.com.au	Bank Statement	JUNE 2020 IMS FEE DT		53.97	54.47
15/10/2020	Bank Data Service	29/10/2021	michelle@pamilyaaccountants.com.au		30 SEPTEMBER 2020 IMS FEE DT		54.18	108.65
15/01/2021	Bank Data Service	29/10/2021	michelle@pamilyaaccountants.com.au		DECEMBER 2020 IMS FEE DT		56.36	165.01
15/04/2021	Bank Data Service	29/10/2021	michelle@pamilyaaccountants.com.au	Bank Statement	MARCH 2021 IMS FEE DT		53.06	218.07
							76.57	218.07
ncome Tax Pay	able/Refundable (8500)	<u>0)</u>						
Income Tax Pa	ayable/Refundable (8500	00)						
01/07/2020	Opening Balance				Opening Balance			588.83
05/11/2020	Bank Data Service	29/10/2021	michelle@pamilyaaccountants.com.au	Bank Statement	ATO ATO002000014055424 50		(588.83)	0.00
30/06/2021	Michelle Gargar	08/11/2021		System Journal	Create Entries - Franking Credits Adjustment - 30/06/2021		406.03	406.03
					30/00/2021		(182.80)	406.03

Trial Balance

As at 30 June 2021

Credits	Units Debits	Account Name	Code	st Year
\$	•	Distributions Received	23800	
589.68		APN AREIT Fund	23800/APN0008AU	(878.52)
521.64		APN Asian REIT Fund	23800/APN0023AU1	(521.64)
1,317.80		Hyperion Small Growth Companies Fund	23800/BNT0101AU	(2,731.72)
592.48		Bentham Global Income Fund	23800/CSA0038AU3	(392.60)
147.77		Pimco Aust Bond Fund - Wholesale	23800/ETL0015AU	(286.33)
267.27		Pimco Global Bond Fund - Wholesale	23800/ETL0018AU	(340.68)
1,643.30		Greencape Wsale Broadcap Fund	23800/HOW0034AU	(255.30)
1,143.12		IFP Global Franchise	23800/MAQ0404AU1	(2,076.14)
849.77		Magellan Global Fund	23800/MGE0001AU	(894.04)
290.41		Platinum - International Fund	23800/PLA0002AU	(805.83)
581.64		Schroder Wholesale Aust Equity Fund	23800/SCH0101AU	(703.46)
17,305.60		Changes in Market Values of Investments	24700	575.73
		Interest Received	25000	
8.48		Macquarie CMA	25000/MBL962754107	(49.48)
	2,310.00	Accountancy Fees	30100	2,982.75
	275.00	Administration Costs	30200	685.00
	259.00	ATO Supervisory Levy	30400	259.00
	495.00	Auditor's Remuneration	30700	495.00
		Investment Expenses	37500	
	2,973.33	Investment Expenses	37500/00003	1,890.35
		Pensions Paid	41600	
	12,555.88	(Pensions Paid) Mcneill, Ann Josephine - Pension (Pension)	41600/MCNANN00001 P	16,947.00
	12,321.02	(Pensions Paid) McNeill, Kevin George - Pension (Account Based Pension 2)	41600/MCNKEV00003 P	18,655.15
406.03		Income Tax Expense	48500	(588.83)
5,524.24		Profit/Loss Allocation Account	49000	(31,965.41)
		Opening Balance	50010	
83,336.79		(Opening Balance) Mcneill, Ann Josephine - Pension (Pension)	50010/MCNANN00001 P	(98,619.62)

Trial Balance

As at 30 June 2021

Last Year	Code	Account Name	Units	Debits	Credits
(117,656.93)	50010/MCNKEV00003	(Opening Balance) McNeill, Kevin		\$	100,974.35
	Р	George - Pension (Account Based Pension 2)			
	53100	Share of Profit/(Loss)			
(1,664.17)	53100/MCNANN00001 P	(Share of Profit/(Loss)) Mcneill, Ann Josephine - Pension (Pension)			8,677.73
(1,972.57)	53100/MCNKEV00003 P	(Share of Profit/(Loss)) McNeill, Kevin George - Pension (Account Based Pension 2)			10,674.93
	54160	Pensions Paid			
16,947.00	54160/MCNANN00001 P	(Pensions Paid) Mcneill, Ann Josephine - Pension (Pension)		12,555.88	
18,655.15	54160/MCNKEV00003 P	(Pensions Paid) McNeill, Kevin George - Pension (Account Based Pension 2)		12,321.02	
	60400	Bank Accounts			
4,153.08	60400/MBL962754107	Macquarie CMA		4,506.67	
	61800	Distributions Receivable			
49.14	61800/APN0008AU	APN AREIT Fund		49.14	
43.47	61800/APN0023AU1	APN Asian REIT Fund		43.47	
2,655.87	61800/BNT0101AU	Hyperion Small Growth Companies Fund		1,294.53	
69.64	61800/CSA0038AU3	Bentham Global Income Fund		107.17	
203.92	61800/ETL0015AU	Pimco Aust Bond Fund - Wholesale		4.88	
264.19	61800/ETL0018AU	Pimco Global Bond Fund - Wholesale		12.56	
0.00	61800/HOW0034AU	Greencape Wsale Broadcap Fund		622.34	
2,076.14	61800/MAQ0404AU1	IFP Global Franchise		1,143.12	
894.04	61800/MGE0001AU	Magellan Global Fund		434.25	
805.83	61800/PLA0002AU	Platinum - International Fund		290.41	
323.76	61800/SCH0101AU	Schroder Wholesale Aust Equity Fund		306.93	
	74700	Managed Investments (Australian)			
9,022.56	74700/APN0008AU	APN AREIT Fund	7,064.8800	10,846.00	
8,551.90	74700/APN0023AU1	APN Asian REIT Fund	5,216.4800	9,348.45	
23,232.08	74700/BNT0101AU	Hyperion Small Growth Companies Fund	2,983.1525	16,194.64	
9,502.41	74700/CSA0038AU3	Bentham Global Income Fund	9,441.9790	9,912.19	
9,984.93	74700/ETL0015AU	Pimco Aust Bond Fund - Wholesale	9,756.6291	9,701.99	

Trial Balance

As at 30 June 2021

Credits	Debits	Units	Account Name	Code	Last Year
\$	\$				
	9,744.44	9,760.0523	Pimco Global Bond Fund - Wholesale	74700/ETL0018AU	9,953.30
	25,463.19	14,222.0702	Greencape Wsale Broadcap Fund	74700/HOW0034AU	21,495.24
	19,950.09	8,180.9600	IFP Global Franchise	74700/MAQ0404AU1	19,505.04
	22,884.04	8,514.6764	Magellan Global Fund	74700/MGE0001AU	22,339.11
	9,770.84	4,533.4000	Platinum - International Fund	74700/PLA0002AU	17,620.01
	25,531.46	17,595.7715	Schroder Wholesale Aust Equity Fund	74700/SCH0101AU	20,835.15
	218.07		GST Payable/Refundable	84000	141.50
	406.03		Income Tax Payable/Refundable	85000	588.83
234,853.03	234,853.03	•			

Current Year Profit/(Loss): (5,930.27)