PEPPERTREE SUPER FUND Statement of Financial Position

As at 30 June 2018

N	ote	2018	2017
		\$	\$
Assets			
Investments			
Managed Investments (Australian)	2	670,741.66	636,740.03
Shares in Listed Companies (Australian)	3	286,998.00	259,490.20
Units in Listed Unit Trusts (Australian)	4	22,400.00	19,000.00
Total Investments	-	980,139.66	915,230.23
Other Assets			
Formation Expenses		9,663.20	9,663.20
Sundry Debtors		0.00	19,739.09
Distributions Receivable		24,213.31	0.00
Macquarie Bank #8060		59,706.88	45,938.68
Member's Equity Bank		60,000.00	0.00
PAYG Withheld		5,016.00	0.00
Total Other Assets	-	158,599.39	75,340.97
Total Assets	-	1,138,739.05	990,571.20
Less:			
Liabilities			
Income Tax Payable		3,254.80	2,404.04
PAYG Payable		0.00	1,211.00
Sundry Creditors		1,254.00	0.00
Total Liabilities	-	4,508.80	3,615.04
Net assets available to pay benefits	-	1,134,230.25	986,956.16
Represented by:			
Liability for accrued benefits allocated to members' accounts	6, 7		
DUNLOP, GREGORY - Accumulation		111,351.51	56,004.91
DUNLOP, GREGORY - Pension (Transition to Retirement)		718,071.38	733,078.04
DUNLOP, JENNIFER - Accumulation		304,807.36	197,873.21
Total Liability for accrued benefits allocated to members' accounts	-	1,134,230.25	986,956.16

PEPPERTREE SUPER FUND Detailed Statement of Financial Position

As at 30 June 2018

	Note	2018	2017
		\$	\$
Assets			
Investments			
Managed Investments (Australian)	2		
SGH ICE		56,782.15	49,071.78
Investors Mutual Australian Share Fund		57,051.46	55,278.35
Platinum International Fund		53,691.36	47,000.32
Vanguard Wsale Australian Properties Securities Index Fund		106,215.00	102,953.77
Magellan Global Fund		112,233.36	96,011.51
PIMCO Global Bond Fund - Wholesale Class		39,796.99	40,246.79
Vanguard W'sale Conservative Index Fund		145,389.92	145,242.01
RARE Infrastructure Value Fund - Unhedged		46,697.90	48,378.70
Perpetual Wholesale Industrial Share Fund		52,883.52	52,556.80
Shares in Listed Companies (Australian)	3		
Bapcor Limited		35,697.50	29,920.50
Wesfarmers Limited		23,939.60	19,458.20
CSL Limited		36,597.80	26,225.70
Vocus Group Limited		9,517.20	13,884.40
Carsales.com Limited.		40,824.00	31,104.00
Als Limited		36,946.00	36,505.00
Commonwealth Bank Of Australia.		19,674.90	22,358.70
Adelaide Brighton Limited_No 1		37,530.00	30,402.00
Brambles Limited		26,640.00	29,190.00
Westpac Banking Corporation		19,631.00	20,441.70
Units in Listed Unit Trusts (Australian)	4		
Cromwell Property Group		22,400.00	19,000.00
Total Investments		980,139.66	915,230.23
Other Assets			
Bank Accounts	5		
Macquarie Bank #8060	C C	59,706.88	45,938.68
Term Deposits	5		
Member's Equity Bank	5	60,000.00	0.00
		00,000.00	0.00
Distributions Receivable		047.04	0.00
PIMCO Global Bond Fund - Wholesale Class		317.64	0.00
Cromwell Property Group		417.00	0.00
SGH ICE		2,521.09	0.00
Vanguard Wsale Australian Properties Securities Index Fund		2,928.09	0.00
Magellan Global Fund		8,009.55	0.00
Platinum International Fund		5,682.05	0.00
Investors Mutual Australian Share Fund		1,742.45	0.00



PEPPERTREE SUPER FUND Detailed Statement of Financial Position

As at 30 June 2018

S S Cher Assets RARE Infrastructure Value Fund - Unhedged 1,147.60 0.00 Perpetual Wholesale Industrial Share Fund 1,447.84 0.00 Formation Expenses 9,663.20 9,663.20 Sundry Debtors 0.00 19,739.09 PAYG Withheld 5,016.00 0.00 Total Other Assets 158,599.39 75,340.97 Total Assets 1,138,739.05 990,571.20 Less: 1,138,739.05 990,571.20 Lasset 3,254.80 2,404.04 PAYG Payable 0.00 1,211.00 Sundry Creditors 1,254.00 0.00 Total Liabilities 1,134,230.25 986,956.16 Represented By : 1,134,230.25	N	ote	2018	2017
RARE Infrastructure Value Fund - Unhedged 1,147.60 0.00 Perpetual Wholesale Industrial Share Fund 1,447.84 0.00 Formation Expenses 9,663.20 9,663.20 Sundry Debtors 0.00 19,739.09 PAYG Withheld 5,016.00 0.00 Total Assets 158,599.39 75,340.97 Total Assets 1,138,739.05 990,571.20 Less: 1 1,254.80 2,404.04 PAYG Payable 0.00 1,254.00 0.00 Sundry Creditors 1,254.00 0.00 0.00 Total Liabilities 1,134,230.25 986,956.16 986,956.16 Represented By : 1,134,230.25 986,956.16 111,351.51 56,004.91 DUNLOP, GREGORY - Accumulation 111,351.51 56,004.91 10NLOP, GREGORY - Pension (Transition to Retirement) 718,071.38 733,078.04 DUNLOP, JENNIFER - Accumulation 304,807.36 197,873.21 197,873.21			\$	\$
Perpetual Wholesale Industrial Share Fund 1,447.84 0.00 Formation Expenses 9,663.20 9,663.20 Sundry Debtors 0.00 19,739.09 PAYG Withheld 5,016.00 0.00 Total Other Assets 158,599.39 75,340.97 Total Assets 1,138,739.05 990,571.20 Less: 1 1 1 Liabilities 1 1 2,404.04 PAYG Payable 0.00 1,211.00 0.00 Sundry Creditors 1,134,230.25 986,956.16 3,615.04 Net assets available to pay benefits 1,134,230.25 986,956.16 986,956.16 Represented By : 11,1351.51 56,004.91 111,351.51 56,004.91 DUNLOP, GREGORY - Accumulation 111,351.51 56,004.91 100,00.73.078.04 100,00.73.078.04 DUNLOP, GREGORY - Pension (Transition to Retirement) 718,071.38 733,078.04 100,00.73.078.04				
Formation Expenses 9,663.20 9,663.20 Sundry Debtors 0.00 19,739.09 PAYG Withheld 5,016.00 0.00 Total Other Assets 158,599.39 75,340.97 Total Assets 1,138,739.05 990,571.20 Less: 1,138,739.05 990,571.20 Less: 1 1,254.80 2,404.04 PAYG Payable 0.00 1,211.00 0.00 Sundry Creditors 1,254.00 0.00 1,211.00 Sundry Creditors 1,134,230.25 986,956.16 Represented By : 1,134,230.25 986,956.16 Liability for accrued benefits allocated to members' accounts 6,7 111,351.51 56,004.91 DUNLOP, GREGORY - Accumulation 111,351.51 56,004.91 100,02,03,073.04 100,02,03,073.04 DUNLOP, JENNIFER - Accumulation 111,351.51 56,004.91 100,02,03,073.04 100,02,03,073.04 100,02,03,073.04 100,02,03,073.04 100,02,03,073.04 100,02,03,073.04 100,02,03,073.04 100,02,03,073.04 100,02,03,073.04 100,02,03,073.04 100,02,03,07	-			
Sundry Debtors 0.00 19,739.09 PAYG Withheld 5,016.00 0.00 Total Other Assets 158,599.39 75,340.97 Total Assets 1,138,739.05 990,571.20 Less: 1,138,739.05 990,571.20 Liabilities 1,138,739.05 990,571.20 Income Tax Payable 3,254.80 2,404.04 PAYG Payable 0.00 1,211.00 Sundry Creditors 1,254.00 0.00 Total Liabilities 1,134,230.25 986,956.16 Represented By : 1,134,230.25 986,956.16 Liability for accrued benefits allocated to members' accounts 6, 7 111,351.51 DUNLOP, GREGORY - Accumulation 111,351.51 56,004.91 DUNLOP, GREGORY - Pension (Transition to Retirement) 718,071.38 733,078.04 DUNLOP, JENNIFER - Accumulation 304,807.36 197,873.21	Perpetual Wholesale Industrial Share Fund			0.00
PAYG Withheld 5,016.00 0.00 Total Other Assets 158,599.39 75,340.97 Total Assets 1,138,739.05 990,571.20 Less: 1,138,739.05 990,571.20 Liabilities 3,254.80 2,404.04 PAYG Payable 0.00 1,211.00 Sundry Creditors 1,254.00 0.00 Total Liabilities 1,134,230.25 986,956.16 Represented By : 1,134,230.25 986,956.16 Liability for accrued benefits allocated to members' accounts 6, 7 111,351.51 56,004.91 DVNLOP, GREGORY - Accumulation 111,351.51 56,004.91 111,351.51 56,004.91 DVNLOP, JENNIFER - Accumulation 304,807.36 197,873.21	Formation Expenses		9,663.20	9,663.20
Total Other Assets 158,599.39 75,340.97 Total Assets 1,138,739.05 990,571.20 Less: 1,138,739.05 990,571.20 Liabilities 3,254.80 2,404.04 PAYG Payable 0.00 1,211.00 Sundry Creditors 1,254.00 0.00 Total Liabilities 4,508.80 3,615.04 Net assets available to pay benefits 1,134,230.25 986,956.16 Represented By : 1,134,230.25 986,956.16 Liability for accrued benefits allocated to members' accounts 6, 7 1111,351.51 DUNLOP, GREGORY - Accumulation 1111,351.51 56,004.91 DUNLOP, JENNIFER - Accumulation 304,807.36 197,873.21	Sundry Debtors		0.00	19,739.09
Total Assets 1,138,739.05 990,571.20 Less: 1,138,739.05 990,571.20 Liabilities 1 1 Income Tax Payable 3,254.80 2,404.04 PAYG Payable 0.00 1,211.00 Sundry Creditors 1,254.00 0.00 Total Liabilities 4,508.80 3,615.04 Net assets available to pay benefits 1,134,230.25 986,956.16 Represented By : 1,134,230.25 986,956.16 DUNLOP, GREGORY - Accumulation 111,351.51 56,004.91 DUNLOP, GREGORY - Pension (Transition to Retirement) 718,071.38 733,078.04 DUNLOP, JENNIFER - Accumulation 304,807.36 197,873.21	PAYG Withheld		5,016.00	0.00
Less: 1000000000000000000000000000000000000	Total Other Assets		158,599.39	75,340.97
Liabilities Income Tax Payable 3,254.80 2,404.04 PAYG Payable 0.00 1,211.00 Sundry Creditors 1,254.00 0.00 Total Liabilities 4,508.80 3,615.04 Net assets available to pay benefits 1,134,230.25 986,956.16 Represented By : 1,134,230.25 986,956.16 DUNLOP, GREGORY - Accumulation 111,351.51 56,004.91 DUNLOP, GREGORY - Pension (Transition to Retirement) 718,071.38 733,078.04 DUNLOP, JENNIFER - Accumulation 304,807.36 197,873.21	Total Assets		1,138,739.05	990,571.20
Income Tax Payable 3,254.80 2,404.04 PAYG Payable 0.00 1,211.00 Sundry Creditors 1,254.00 0.00 Total Liabilities 4,508.80 3,615.04 Net assets available to pay benefits 1,134,230.25 986,956.16 Represented By : 1,134,230.25 986,956.16 DUNLOP, GREGORY - Accumulation 111,351.51 56,004.91 DUNLOP, GREGORY - Pension (Transition to Retirement) 718,071.38 733,078.04 DUNLOP, JENNIFER - Accumulation 304,807.36 197,873.21	Less:			
PAYG Payable 0.00 1,211.00 Sundry Creditors 1,254.00 0.00 Total Liabilities 4,508.80 3,615.04 Net assets available to pay benefits 1,134,230.25 986,956.16 Represented By : 111,351.51 56,004.91 DUNLOP, GREGORY - Accumulation 111,351.51 56,004.91 DUNLOP, GREGORY - Pension (Transition to Retirement) 718,071.38 733,078.04 DUNLOP, JENNIFER - Accumulation 304,807.36 197,873.21	Liabilities			
Sundry Creditors 1,254.00 0.00 Total Liabilities 4,508.80 3,615.04 Net assets available to pay benefits 1,134,230.25 986,956.16 Represented By : 111,351.51 56,004.91 DUNLOP, GREGORY - Accumulation 111,351.51 56,004.91 DUNLOP, JENNIFER - Accumulation 718,071.38 733,078.04 DUNLOP, JENNIFER - Accumulation 304,807.36 197,873.21	Income Tax Payable		3,254.80	2,404.04
Total Liabilities 4,508.80 3,615.04 Net assets available to pay benefits 1,134,230.25 986,956.16 Represented By :	PAYG Payable		0.00	1,211.00
Net assets available to pay benefits1,134,230.25986,956.16Represented By :11	Sundry Creditors		1,254.00	0.00
Represented By :6, 7Liability for accrued benefits allocated to members' accounts6, 7DUNLOP, GREGORY - Accumulation111,351.51DUNLOP, GREGORY - Pension (Transition to Retirement)718,071.38DUNLOP, JENNIFER - Accumulation304,807.36197,873.21	Total Liabilities		4,508.80	3,615.04
Liability for accrued benefits allocated to members' accounts6, 7DUNLOP, GREGORY - Accumulation111,351.5156,004.91DUNLOP, GREGORY - Pension (Transition to Retirement)718,071.38733,078.04DUNLOP, JENNIFER - Accumulation304,807.36197,873.21	Net assets available to pay benefits		1,134,230.25	986,956.16
DUNLOP, GREGORY - Accumulation 111,351.51 56,004.91 DUNLOP, GREGORY - Pension (Transition to Retirement) 718,071.38 733,078.04 DUNLOP, JENNIFER - Accumulation 304,807.36 197,873.21	Represented By :			
DUNLOP, GREGORY - Pension (Transition to Retirement) 718,071.38 733,078.04 DUNLOP, JENNIFER - Accumulation 304,807.36 197,873.21	Liability for accrued benefits allocated to members' accounts	6, 7		
DUNLOP, JENNIFER - Accumulation 304,807.36 197,873.21	DUNLOP, GREGORY - Accumulation		111,351.51	56,004.91
	DUNLOP, GREGORY - Pension (Transition to Retirement)		718,071.38	733,078.04
Total Liability for accrued benefits allocated to members' accounts1,134,230.25986,956.16	DUNLOP, JENNIFER - Accumulation		304,807.36	197,873.21
	Total Liability for accrued benefits allocated to members' accounts		1,134,230.25	986,956.16

PEPPERTREE SUPER FUND Operating Statement

	Note	2018	2017
		\$	\$
Income			
Investment Income			
Trust Distributions	10	44,004.90	12,320.55
Dividends Received	9	8,768.24	10,185.41
Interest Received		1,181.32	2,162.29
Other Investment Income		156.99	417.88
Investment Gains			
Changes in Market Values	11	64,556.65	36,077.63
Contribution Income			
Employer Contributions		35,910.11	49,455.63
Personal Non Concessional		99,925.38	78,500.00
Other Contributions		0.00	766.10
Total Income	-	254,503.59	189,885.49
Expenses			
Accountancy Fees		2,695.00	2,200.00
ATO Supervisory Levy		259.00	518.00
Auditor's Remuneration		550.00	550.00
Advisor Fees		5,850.00	0.00
Investment Expenses		0.00	5,850.00
Member Payments			
Life Insurance Premiums		15,720.70	17,257.16
Pensions Paid		78,900.00	78,500.00
Total Expenses	-	103,974.70	104,875.16
Benefits accrued as a result of operations before income tax	-	150,528.89	85,010.33
Income Tax Expense	12	3,254.80	8,059.20
Benefits accrued as a result of operations	-	147,274.09	76,951.13

PEPPERTREE SUPER FUND Detailed Operating Statement

cleave
ACCOUNTING

	2018	2017
	\$	\$
ncome		
Investment Income		
Trust Distributions		
Cromwell Property Group	1,668.00	0.00
Distributions Received	0.00	12,320.55
Investors Mutual Australian Share Fund	2,811.66	0.00
Magellan Global Fund	8,009.55	0.00
Perpetual Wholesale Industrial Share Fund	2,567.75	0.00
PIMCO Global Bond Fund - Wholesale Class	857.95	0.00
Platinum International Fund	5,682.05	0.00
RARE Infrastructure Value Fund - Unhedged	4,866.17	0.00
SGHICE	2,873.87	0.00
Vanguard Wsale Australian Properties Securities Index Fund	14,667.90	0.00
	44,004.90	12,320.55
Dividends Received		
Adelaide Brighton Limited_No 1	1,323.00	0.00
Als Limited	784.00	0.00
Bapcor Limited	790.25	0.00
Brambles Limited	870.00	0.00
Carsales.com Limited.	1,134.00	0.00
Commonwealth Bank Of Australia.	1,161.00	0.00
CSL Limited	364.84	0.00
Dividends Received	0.00	10,185.41
Wesfarmers Limited	1,081.55	0.00
Westpac Banking Corporation	1,259.60	0.00
	8,768.24	10,185.41
Interest Received		
Macquarie Bank #8060	819.68	2,162.29
Macquarie Deposit	361.64	0.00
	1,181.32	2,162.29
Other Investment Income		
Other Income	0.50	417.88
Macquarie Bank #8060	156.49	0.00
	156.99	417.88
Contribution Income		
Employer Contributions - Concessional		
GREGORY DUNLOP	35,910.11	49,455.63
	35,910.11	49,455.63
Personal Contributions - Non Concessional	,	,
	10.050.00	0.00
	16,052.38	0.00
JENNIFER DUNLOP	83,873.00	78,500.00
	99,925.38	78,500.00
Other Contributions		
JENNIFER DUNLOP	0.00	766.10
	0.00	766.10
Investment Gains		
Unrealised Movements in Market Value		
Managed Investments (Australian)		
	1,773.11	0.00
Managed Investments (Australian)	1,773.11 16,221.85	0.00 0.00

PEPPERTREE SUPER FUND Detailed Operating Statement

	2018	2017 ¢
	\$	\$
PIMCO Global Bond Fund - Wholesale Class	(449.80)	0.00
Platinum International Fund	6,691.04	0.00
RARE Infrastructure Value Fund - Unhedged SGH ICE	(1,680.80)	0.00 0.00
Vanguard W'sale Conservative Index Fund	7,357.59 147.91	0.00
Vanguard Wsale Australian Properties Securities Index Fund	3,261.23	0.00
	33,648.85	0.00
Shares in Listed Companies (Australian)	00,010.00	0.00
Shares in Listed Companies (Australian)	7 129 00	0.00
Adelaide Brighton Limited_No 1 Als Limited	7,128.00 441.00	0.00
Bapcor Limited	5,777.00	0.00
Brambles Limited	(2,550.00)	0.00
Carsales.com Limited.	9,720.00	0.00
Commonwealth Bank Of Australia.	(2,683.80)	0.00
CSL Limited	10,372.10	0.00
Vocus Group Limited	(4,367.20)	0.00
Wesfarmers Limited	4,481.40	0.00
Westpac Banking Corporation	(810.70)	0.00
	27,507.80	0.00
Units in Listed Unit Trusts (Australian)		
Cromwell Property Group	3,400.00	0.00
	3,400.00	0.00
Other Revaluations	0.00	36,077.63
	0.00	36,077.63
Changes in Market Values	64,556.65	36,077.63
Total Income	254,503.59	189,885.49
Expenses		
Accountancy Fees	2,695.00	2,200.00
Advisor Fees	5,850.00	0.00
ATO Supervisory Levy	259.00	518.00
Auditor's Remuneration	550.00	550.00
	9,354.00	3,268.00
Investment Expenses		
Investment Expenses	0.00	5,850.00
	0.00	5,850.00
Member Payments		
Life Insurance Premiums		
	45 300 30	47.057.40
DUNLOP, GREGORY - Pension (Transition to Retirement)	15,720.70	17,257.16
	15,720.70	17,257.16
Pensions Paid		
DUNLOP, GREGORY - Pension (Transition to Retirement)	78,900.00	78,500.00
	78,900.00	78,500.00
Total Expenses	103,974.70	104,875.16
	100,014.10	

PEPPERTREE SUPER FUND Detailed Operating Statement

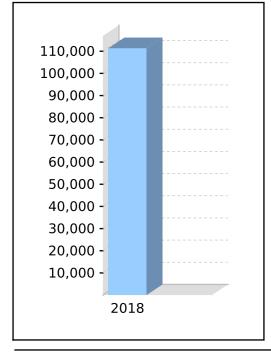
	2018 \$	2017 \$
Benefits accrued as a result of operations before income tax	پ 150,528.89	پ 85,010.33
Income Tax Expense		
Income Tax Expense	3,254.80	8,059.20
Total Income Tax	3,254.80	8,059.20
Benefits accrued as a result of operations	147,274.09	76,951.13

Members Statement

GREGORY ALLAN DUNLOP 99 ADSETTS ROAD WHITESIDE, Queensland, 4503, Australia

Your Details		Nominated Beneficiaries	N/A
Date of Birth :	08/12/1955	Vested Benefits	111,351.51
Age:	62	Total Death Benefit	111,351.51
Tax File Number:	Provided		
Date Joined Fund:	28/09/2015		
Service Period Start Date:	01/09/1983		
Date Left Fund:			
Member Code:	DUNGRE00001A		
Account Start Date	28/09/2015		
Account Phase:	Accumulation Phase		
Account Description:	Accumulation		

Your Balance		Your Detailed Account Summary	
Total Benefits	111,351.51		This Year
Preservation Components		Opening balance at 01/07/2017	56,004.91
Preserved	111,351.51	Increases to Member account during the period	
Unrestricted Non Preserved		Employer Contributions	35,910.11
Restricted Non Preserved		Personal Contributions (Concessional)	
Tax Components		Personal Contributions (Non Concessional)	16,052.38
Tax Free	16,052.38	Government Co-Contributions	
Taxable	95,299.13	Other Contributions	
Тахаріе	95,299.15	Proceeds of Insurance Policies	
		Transfers In	
		Net Farnings	9,249,24



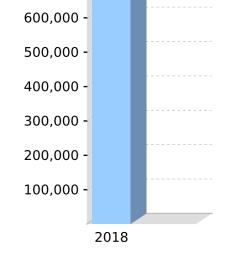
Opening balance at01/07/201756,004.91Increases to Member account during the periodEmployer Contributions35,910.11Personal Contributions (Concessional)Personal Contributions (Non Concessional)Personal Contributions (Non Concessional)Other ContributionsOther ContributionsProceeds of Insurance PoliciesTransfers In				
Employer Contributions35,910.11Personal Contributions (Concessional)16,052.38Personal Contributions (Non Concessional)16,052.38Government Co-ContributionsOther ContributionsOther ContributionsProceeds of Insurance Policies				
Personal Contributions (Concessional)Personal Contributions (Non Concessional)16,052.38Government Co-ContributionsOther ContributionsProceeds of Insurance Policies				
Personal Contributions (Non Concessional)16,052.38Government Co-Contributions0ther ContributionsProceeds of Insurance Policies16,052.38				
Government Co-Contributions Other Contributions Proceeds of Insurance Policies				
Other Contributions Proceeds of Insurance Policies				
Proceeds of Insurance Policies				
Transfers In				
Net Earnings 9,249.24				
Internal Transfer In				
Decreases to Member account during the period				
Pensions Paid				
Contributions Tax 5,386.55				
Income Tax 478.58				
No TFN Excess Contributions Tax				
Excess Contributions Tax				
Refund Excess Contributions				
Division 293 Tax				
Insurance Policy Premiums Paid				
Management Fees				
Member Expenses				
Benefits Paid/Transfers Out				
Superannuation Surcharge Tax				
Internal Transfer Out				
Closing balance at 30/06/2018 111,351.51				

Members Statement

GREGORY ALLAN DUNLOP 99 ADSETTS ROAD WHITESIDE, Queensland, 4503, Australia

Your Details		Nominated Beneficiaries	N/A
Date of Birth :	08/12/1955	Vested Benefits	718,071.38
Age:	62	Total Death Benefit	718,071.38
Tax File Number:	Provided		
Date Joined Fund:	28/09/2015		
Service Period Start Date:	01/09/1983		
Date Left Fund:			
Member Code:	DUNGRE00002P		
Account Start Date	01/07/2016		
Account Phase:	Accumulation Phase		
Account Description:	Transition to Retirement		

Your Balance		Your Detailed Account Summary				
Total Benefits	718,071.38	This Year				
Preservation Components		Opening balance at 01/07/2017 733,078.04				
Preserved	718,071.38	Increases to Member account during the period				
Unrestricted Non Preserved		Employer Contributions				
Restricted Non Preserved		Personal Contributions (Concessional)				
Tax Componente		Personal Contributions (Non Concessional)				
Tax Components	200 708 65	Government Co-Contributions				
Tax Free (41.89%)	300,798.65	Other Contributions				
Taxable	417,272.73	Proceeds of Insurance Policies				
		Transfers In				
		Net Earnings 81,471.50				
		Internal Transfer In				
700.000		Decreases to Member account during the period				
700,000 -		Pensions Paid 78,900.00				
600,000 -		Contributions Tax				
000,000		Income Tax 1,857.46				



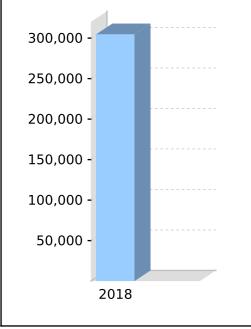
Opening balance at 01/07/2017	733,078.04							
Increases to Member account during the period								
Employer Contributions								
Personal Contributions (Concessional)								
Personal Contributions (Non Concessional)								
Government Co-Contributions								
Other Contributions								
Proceeds of Insurance Policies								
Transfers In								
Net Earnings	81,471.50							
Internal Transfer In								
Decreases to Member account during the period								
Pensions Paid	78,900.00							
Contributions Tax								
Income Tax 1,857.46								
No TFN Excess Contributions Tax								
Excess Contributions Tax								
Refund Excess Contributions								
Division 293 Tax								
Insurance Policy Premiums Paid 15,720.70								
Management Fees								
Member Expenses								
Benefits Paid/Transfers Out								
Superannuation Surcharge Tax								
Internal Transfer Out								
Closing balance at 30/06/2018	718,071.38							

Members Statement

JENNIFER THERESE DUNLOP 99 ADSETTS ROAD WHITESIDE, Queensland, 4503, Australia

Your Details		Nominated Beneficiaries	N/A	
Date of Birth :	16/06/1954	Vested Benefits	304,807.36	
Age:	64	Total Death Benefit	304,807.36	
Tax File Number:	Provided			
Date Joined Fund:	28/09/2015			
Service Period Start Date:	29/01/1990			
Date Left Fund:				
Member Code:	DUNJEN00001A			
Account Start Date	28/09/2015			
Account Phase:	Accumulation Phase			
Account Description:	Accumulation			

Your Balance		Your Detailed Account Summary			
Total Benefits	304,807.36	This Year			
Preservation Components		Opening balance at 01/07/2017 197,873.21			
Preserved	304,807.36	Increases to Member account during the period			
Unrestricted Non Preserved		Employer Contributions			
Restricted Non Preserved		Personal Contributions (Concessional)			
Tax Components		Personal Contributions (Non Concessional) 83,873.00			
Tax Free	208,886.64	Government Co-Contributions			
Taxable	,	Other Contributions			
Тахаріе	95,920.72	Proceeds of Insurance Policies			
		Transfers In			
		Net Earnings 24,319.51			
		Internal Transfer In			



Opening balance at	01/07/2017	197,873.21						
Increases to Member account during the period								
Employer Contributions								
Personal Contributions (Concessional)								
Personal Contributions	(Non Concessional)	83,873.00						
Government Co-Contri	ibutions							
Other Contributions								
Proceeds of Insurance	Policies							
Transfers In								
Net Earnings		24,319.51						
Internal Transfer In								
Decreases to Member	account during the period							
Pensions Paid								
Contributions Tax								
Income Tax	1,258.36							
No TFN Excess Contributions Tax								
Excess Contributions	Гах							
Refund Excess Contributions								
Division 293 Tax								
Insurance Policy Premiums Paid								
Management Fees								
Member Expenses								
Benefits Paid/Transfers Out								
Superannuation Surcharge Tax								
Internal Transfer Out								
Closing balance at 30/06/2018 304,807.36								

PEPPERTREE SUPER FUND Members Summary Report As at 30 June 2018



		Increas	ses				Decre	eases			
Opening Balance	Contributions	Transfers In	Net Earnings	Insurance Proceeds	Pensions Paid	Contributions Tax	Taxes Paid	Benefits Paid/ Transfers Out	Insurance Premiums	Member Expenses	Closing Balance
GREGORY ALL	AN DUNLOP (Age: 6	2)									
DUNGRE00001	A - Accumulation										
56,004.91	51,962.49	0.00	9,249.24	0.00	0.00	5,386.55	478.58	0.00	0.00	0.00	111,351.51
DUNGRE00002F	P - Transition to Retire	ement - Tax Free:	41.89%								
733,078.04	0.00	0.00	81,471.50	0.00	78,900.00	0.00	1,857.46	0.00	15,720.70	0.00	718,071.38
789,082.95	51,962.49	0.00	90,720.74	0.00	78,900.00	5,386.55	2,336.04	0.00	15,720.70	0.00	829,422.89
JENNIFER THE	RESE DUNLOP (Age	e: 64)									
DUNJEN00001A	- Accumulation										
197,873.21	83,873.00	0.00	24,319.51	0.00	0.00	0.00	1,258.36	0.00	0.00	0.00	304,807.36
197,873.21	83,873.00	0.00	24,319.51	0.00	0.00	0.00	1,258.36	0.00	0.00	0.00	304,807.36
986,956.16	135,835.49	0.00	115,040.25	0.00	78,900.00	5,386.55	3,594.40	0.00	15,720.70	0.00	1,134,230.25

PEPPERTREE SUPER FUND Contributions Summary Report

For The Period 01 July 2017 - 30 June 2018

GREGORY DUNLOP

08/12/1955 62 (at year end)		
DUNGRE00001A		
789,082.95		
	2018	2017
	35,910.11	49,455.63
-	35,910.11	49,455.63
	16,052.38	0.00
-	16,052.38	0.00
-	51,962.49	49,455.63
	62 (at year end) DUNGRE00001A	62 (at year end) DUNGRE00001A 789,082.95 2018 35,910.11 35,910.11 16,052.38 16,052.38

*1 Total Super Balance is per individual across funds within a firm.

PEPPERTREE SUPER FUND Contributions Summary Report

For The Period 01 July 2017 - 30 June 2018

JENNIFER DUNLOP

16/06/1954 64 (at year end)		
,		
	2018	2017
	83,873.00	78,500.00
	83,873.00	78,500.00
	0.00	766.10
	0.00	766.10
	83,873.00	79,266.10
		64 (at year end) DUNJEN00001A 197,873.21 2018 83,873.00 83,873.00 0.00 0.00

*1 Total Super Balance is per individual across funds within a firm.

