Trial Balance

Credits \$	Debits \$	Units	Account Name	Code	ast Year
Ψ	Ψ		Distributions Received	23800	
20,247.69			Options Account	23800/GALE0010_OP TIONS1	
			Dividends Received	23900	
1,600.00			Australia And New Zealand Banking Group Limited	23900/ANZ.AX	
1,021.80			Aurizon Holdings Limited	23900/AZJ.AX	(1,786.20)
2,310.00			Commonwealth Bank Of Australia.	23900/CBA.AX	
			Coca-cola Amatil Limited	23900/CCL.AX	(1,551.00)
840.00			Computershare Limited.	23900/CPU.AX	
60.00			Crown Resorts Limited	23900/CWN.AX	(720.00)
			Fairfax Media Limited	23900/FXJ.AX	(160.00)
			Hfa Holdings Limited - Ordinary Fully Paid	23900/HFA.AX	(453.51)
195.02			Newcrest Mining Limited	23900/NCM.AX	(114.61)
557.08			Navigator Global Investments Limited	23900/NGI.AX	(403.54)
188.60			Origin Energy Limited	23900/ORG.AX	
840.00			QBE Insurance Group Limited	23900/QBE.AX	
			Sonic Healthcare Limited	23900/SHL.AX	(936.00)
2,660.00			Telstra Corporation Limited.	23900/TLS.AX	(1,855.00)
1,880.00			Westpac Banking Corporation	23900/WBC.AX	
3,840.00			Wesfarmers Limited	23900/WES.AX	(2,787.50)
2,220.00			Woolworths Group Limited	23900/WOW.AX	(1,483.35)
2,997.92			Woodside Petroleum Ltd	23900/WPL.AX	
			Contributions	24200	
100,500.00			(Contributions) Gale, Margaret Ann - Accumulation	24200/GALMAR00002 A	(100,000.00)
100,000.00			(Contributions) Gale, Wayne - Accumulation	24200/GALWAY00002 A	(100,000.00)
12,801.16			Changes in Market Values of Investments	24700	(25,669.54)
			Interest Received	25000	
9.57			ETO Margin Account	25000/ETO Margin Account	
			Options Current Account D1085491	25000/GALE0010_OP TIONSCURR	(10.01)
0.52			ATO Interest	25000/GALEATOINT	(2.71)

Trial Balance

Credits	Debits \$	Units	Account Name	Code	st Year
2,552.57	· · · · ·		Macquarie A/c 962279501	25000/MBL962279501	(4,638.70)
358.44			Westpac Acc: 34-8634	25000/Westpac Acc: 34-8634	(593.40)
0.12			Westpac Acc:34-8642	25000/Westpac Acc:34-8642	(0.22)
			Accountancy Fees	30100	5,390.00
	819.50		Administration Costs	30200	1,012.61
	259.00		ATO Supervisory Levy	30400	259.00
			Auditor's Remuneration	30700	781.00
	24.16		Advisor Fees	30900	
	320.00		Insurance	38000	
			Pensions Paid	41600	
	99,119.18		(Pensions Paid) Gale, Margaret Ann - Pension (Pension)	41600/GALMAR00001 P	24,983.76
			(Pensions Paid) Gale, Margaret Ann - Pension (Account Based Pension)	41600/GALMAR00003 P	70,840.05
			(Pensions Paid) Gale, Margaret Ann - Pension (Account Based Pension 3)	41600/GALMAR00004 P	13,176.19
	4,000.00		(Pensions Paid) Gale, Margaret Ann - Pension (Account Based Pension 4)	41600/GALMAR00005 P	
	530.82		(Pensions Paid) Gale, Margaret Ann - Pension (Account Based Pension 5)	41600/GALMAR00056 P	
	350.00		(Pensions Paid) Gale, Margaret Ann - Pension (Account Based Pension 6)	41600/GALMAR00057 P	
	160,350.00		(Pensions Paid) Gale, Wayne - Pension (Account Based Pension)	41600/GALWAY00001 P	48,670.56
			(Pensions Paid) Gale, Wayne - Pension (Account Based Pension)	41600/GALWAY00003 P	39,550.56
			(Pensions Paid) Gale, Wayne - Pension (Account Based Pension)	41600/GALWAY00004 P	33,978.88
	5,000.00		(Pensions Paid) Gale, Wayne - Pension (Account Based Pension 2)	41600/GALWAY00005 P	
	350.00		(Pensions Paid) Gale, Wayne - Pension (Account Based Pension 5)	41600/GALWAY00034 P	
8,395.95			Income Tax Expense	48500	(3,849.22)
5,046.22			Profit/Loss Allocation Account	49000	8,371.90
			Opening Balance	50010	
102,157.27			(Opening Balance) Gale, Margaret Ann - Pension (Pension)	50010/GALMAR00001 P	(120,650.36)

Trial Balance

Credits	Debits \$	Units	Account Name	Code	Last Year
0.00			(Opening Balance) Gale, Margaret Ann - Accumulation	50010/GALMAR00002 A	(12,388.13)
0.00			(Opening Balance) Gale, Margaret Ann - Pension (Account Based Pension)	50010/GALMAR00003 P	(66,595.30)
99,289.14			(Opening Balance) Gale, Margaret Ann - Pension (Account Based Pension 4)	50010/GALMAR00005 P	
425,935.17			(Opening Balance) Gale, Wayne - Pension (Account Based Pension)	50010/GALWAY00001 P	(449,438.02)
0.00			(Opening Balance) Gale, Wayne - Accumulation	50010/GALWAY00002 A	(31,941.58)
0.00			(Opening Balance) Gale, Wayne - Pension (Account Based Pension)	50010/GALWAY00003 P	(37,284.90)
99,288.61			(Opening Balance) Gale, Wayne - Pension (Account Based Pension 2)	50010/GALWAY00005 P	
			Contributions	52420	
100,500.00			(Contributions) Gale, Margaret Ann - Accumulation	52420/GALMAR00002 A	(100,000.00)
100,000.00			(Contributions) Gale, Wayne - Accumulation	52420/GALWAY00002 A	(100,000.00)
			Share of Profit/(Loss)	53100	
8,416.22			(Share of Profit/(Loss)) Gale, Margaret Ann - Pension (Pension)	53100/GALMAR00001 P	(6,490.67)
0.00			(Share of Profit/(Loss)) Gale, Margaret Ann - Pension (Account Based Pension)	53100/GALMAR00003 P	(4,244.75)
0.00			(Share of Profit/(Loss)) Gale, Margaret Ann - Pension (Account Based Pension 3)	53100/GALMAR00004 P	(788.06)
8,895.21			(Share of Profit/(Loss)) Gale, Margaret Ann - Pension (Account Based Pension 4)	53100/GALMAR00005 P	710.86
30.82			(Share of Profit/(Loss)) Gale, Margaret Ann - Pension (Account Based Pension 5)	53100/GALMAR00056 P	
945.36			(Share of Profit/(Loss)) Gale, Margaret Ann - Pension (Account Based Pension 6)	53100/GALMAR00057 P	
36,056.45			(Share of Profit/(Loss)) Gale, Wayne - Pension (Account Based Pension)	53100/GALWAY00001 P	(25,167.71)
0.00			(Share of Profit/(Loss)) Gale, Wayne - Pension (Account Based Pension)	53100/GALWAY00003 P	(2,265.66)
0.00			(Share of Profit/(Loss)) Gale, Wayne - Pension (Account Based Pension)	53100/GALWAY00004 P	(2,037.30)
8,863.68			(Share of Profit/(Loss)) Gale, Wayne - Pension (Account Based Pension 2)	53100/GALWAY00005 P	711.39
946.04			(Share of Profit/(Loss)) Gale, Wayne - Pension (Account Based	53100/GALWAY00034 P	

Trial Balance

Credit	Debits \$	Units	Account Name	Code	st Year
	Ψ		Pension 5)		
			Pensions Paid	54160	
	99,119.18		(Pensions Paid) Gale, Margaret Ann - Pension (Pension)	54160/GALMAR00001 P	24,983.76
0.0			(Pensions Paid) Gale, Margaret Ann - Pension (Account Based Pension)	54160/GALMAR00003 P	70,840.05
0.0			(Pensions Paid) Gale, Margaret Ann - Pension (Account Based Pension 3)	54160/GALMAR00004 P	13,176.19
	4,000.00		(Pensions Paid) Gale, Margaret Ann - Pension (Account Based Pension 4)	54160/GALMAR00005 P	
	530.82		(Pensions Paid) Gale, Margaret Ann - Pension (Account Based Pension 5)	54160/GALMAR00056 P	
	350.00		(Pensions Paid) Gale, Margaret Ann - Pension (Account Based Pension 6)	54160/GALMAR00057 P	
	160,350.00		(Pensions Paid) Gale, Wayne - Pension (Account Based Pension)	54160/GALWAY00001 P	48,670.56
0.0			(Pensions Paid) Gale, Wayne - Pension (Account Based Pension)	54160/GALWAY00003 P	39,550.56
0.0			(Pensions Paid) Gale, Wayne - Pension (Account Based Pension)	54160/GALWAY00004 P	33,978.88
	5,000.00		(Pensions Paid) Gale, Wayne - Pension (Account Based Pension 2)	54160/GALWAY00005 P	
	350.00		(Pensions Paid) Gale, Wayne - Pension (Account Based Pension 5)	54160/GALWAY00034 P	
			Internal Transfers In	56100	
0.0			(Internal Transfers In) Gale, Margaret Ann - Pension (Account Based Pension 3)	56100/GALMAR00004 P	(12,388.13)
0.0			(Internal Transfers In) Gale, Margaret Ann - Pension (Account Based Pension 4)	56100/GALMAR00005 P	(100,000.00)
500.0			(Internal Transfers In) Gale, Margaret Ann - Pension (Account Based Pension 5)	56100/GALMAR00056 P	
100,000.0			(Internal Transfers In) Gale, Margaret Ann - Pension (Account Based Pension 6)	56100/GALMAR00057 P	
0.0			(Internal Transfers In) Gale, Wayne - Pension (Account Based Pension)	56100/GALWAY00004 P	(31,941.58)
0.0			(Internal Transfers In) Gale, Wayne - Pension (Account Based Pension 2)	56100/GALWAY00005 P	(100,000.00)
100,000.0			(Internal Transfers In) Gale, Wayne - Pension (Account Based Pension 5)	56100/GALWAY00034 P	
			Internal Transfers Out	57100	

Trial Balance

Cred	Units Debits	Account Name	Code	Year
	\$			
	100,500.00	(Internal Transfers Out) Gale, Margaret Ann - Accumulation	57100/GALMAR00002 A	112,388.13
	100,000.00	(Internal Transfers Out) Gale, Wayne - Accumulation	57100/GALWAY00002 A	131,941.58
		Bank Accounts	60400	
	100.00	Commonwealth A/c 10901915	60400/CBA10901915	100.00
	8,287.07	CMC Markets 16482290	60400/CMCMarkets16 482290	10,000.00
	322,454.72	Macquarie A/c 962279501	60400/MBL962279501	170,984.27
	39,627.10	Westpac Acc: 34-8634	60400/Westpac Acc: 34-8634	39,268.66
	71.87	Westpac Acc:34-8642	60400/Westpac Acc:34-8642	71.75
	51,476.63	Sundry Debtors	68000	
		Derivatives (Options, Hybrids, Future Contracts)	72300	
0.		ANZ JUL-18 CALL 29	72300/ANZJUL- 18CALL29.AX	(410.00)
0.		AZJ JUL-18 CALL 4.5	72300/AZJJUL- 18CALL4.5	(312.00)
0.		CCL JUL-18 CALL 9	72300/CCLJUL- 18CALL9	(1,039.50)
0.		CPU JUL-18 CALL 19	72300/CPUJUL- 18CALL19	(290.00)
0.		CWN JUL-18 CALL 13.75	72300/CWNJUL- 18CALL13.75	(192.00)
	7.75	ETO Margin Account	72300/ETO Margin Account	17,151.75
0.		NCM JUL-18 CALL 22.5	72300/NCMJUL- 18CALL22.5	(150.00)
0.		ORG JUL-18 CALL 10	72300/ORGJUL- 18CALL10.AX	(513.00)
0.		QBE JUL-18 CALL 10.75	72300/QBEJUL- 18CALL10.75	(27.00)
0.		SHL JUL-18 CALL 24.5	72300/SHLJUL- 18CALL24.5	(516.00)
0.		STO JUL-18 CALL 6	72300/STOJUL- 18CALL6	(1,292.00)
0.		TLS JUL-18 CALL 2.97	72300/TLSJUL- 18CALL2.97	(56.00)
0.		WBC JUL-18 CALL 29.5	72300/WBCJUL- 18CALL29.5	(810.00)
0.		WES JUL-18 CALL 45.5	72300/WESJUL- 18CALL45.5	(4,794.00)
0.		WOW JUL-18 CALL 29.5	72300/WOWJUL- 18CALL29.5	(1,830.00)
0.		WPL JUL-18 CALL 35.83	72300/WPLJUL- 18CALL35.83	(982.50)
		Shares in Listed Companies (Australian)	77600	

Trial Balance

As at 30 June 2019

Credits	Debits	Units	Account Name	Code	Last Year
\$	\$				
	56,420.00	2,000.0000	Australia And New Zealand Banking Group Limited	77600/ANZ.AX	56,480.00
0.00		0.0000	Aurizon Holdings Limited	77600/AZJ.AX	33,774.00
0.00		Coca-cola Amatil Limited 0.0000		77600/CCL.AX	30,360.00
	16,020.00	1,200.0000	Coles Group Limited.	77600/COL.AX	
0.00		0.0000	Computershare Limited.	77600/CPU.AX	36,860.00
	1,245.00	100.0000	Crown Resorts Limited	77600/CWN.AX	16,200.00
0.00		0.0000	Newcrest Mining Limited	77600/NCM.AX	13,080.00
0.00		0.0000	Navigator Global Investments Limited	77600/NGI.AX	24,030.00
	13,786.66	1,886.0000	Origin Energy Limited	77600/ORG.AX	18,916.58
	35,490.00	3,000.0000	QBE Insurance Group Limited	77600/QBE.AX	29,220.00
0.00		0.0000	Sonic Healthcare Limited	77600/SHL.AX	29,436.00
0.00		0.0000	Santos Limited	77600/STO.AX	21,907.38
0.00		0.0000	Telstra Corporation Limited.	77600/TLS.AX	18,340.00
0.00		0.0000	Westpac Banking Corporation	77600/WBC.AX	58,600.00
	43,392.00	1,200.0000	Wesfarmers Limited	77600/WES.AX	61,700.00
	66,460.00	2,000.0000	Woolworths Group Limited	77600/WOW.AX	48,679.40
	54,540.00	1,500.0000	Woodside Petroleum Ltd	77600/WPL.AX	53,190.00
	12,245.17		Income Tax Payable/Refundable	85000	8,673.44
0.00			Sundry Creditors	88000	(57,139.04)
1,462,946.63	1,462,946.63	•			

Current Year Profit/(Loss): (13,442.17)

Interest Reconciliation Report

Date	Payment Amount	Gross Interest	TFN Withheld	Foreign Income	Foreign Credits	
Bank Accounts						
MBL962279501 Macquarie A/c 962279501						
31/07/2018	145.79	145.79				
31/08/2018	125.52	125.52				
28/09/2018	111.35	111.35				
31/10/2018	122.38	122.38				
30/11/2018	109.55	109.55				
31/12/2018	185.28	185.28				
31/01/2019	200.41	200.41				
28/02/2019	276.11	276.11				
29/03/2019	335.91	335.91				
30/04/2019	325.34	325.34				
31/05/2019	327.34	327.34				
28/06/2019	287.59	287.59				
	2,552.57	2,552.57				
Westpac Acc: 34-8634 Westpac Acc: 34-8634						
31/07/2018	43.03	43.03				
31/08/2018	41.73	41.73				
28/09/2018	37.19	37.19				
31/10/2018	35.61	35.61				
30/11/2018	32.40	32.40				

Interest Reconciliation Report

Date	Payment Amount	Gross Interest	TFN Withheld	Foreign Income	Foreign Credits	
31/12/2018	33.51	33.51				
31/01/2019	33.54	33.54				
28/02/2019	30.32	30.32				
29/03/2019	23.29	23.29				
30/04/2019	17.34	17.34				
31/05/2019	16.81	16.81				
28/06/2019	13.67	13.67				
	358.44	358.44				
Westpac Acc:34-8642 Westpac Acc:34-8642						
31/07/2018	0.01	0.01				
31/08/2018	0.01	0.01				
28/09/2018	0.01	0.01				
31/10/2018	0.01	0.01				
30/11/2018	0.01	0.01				
31/12/2018	0.01	0.01				
31/01/2019	0.01	0.01				
28/02/2019	0.01	0.01				
29/03/2019	0.01	0.01				
30/04/2019	0.01	0.01				
31/05/2019	0.01	0.01				
28/06/2019	0.01	0.01				

Interest Reconciliation Report

For The Period 01 July 2018 - 30 June 2019

Date	Payment Amount	Gross Interest	TFN Withheld	Foreign Income	Foreign Credits	
	0.12	0.12				
	2,911.13	2,911.13				
Derivatives (Options, Hybrids, Future Contracts)						
ETO Margin Account ETO Margin Account						
01/08/2018	9.57	9.57				
	9.57	9.57				
	9.57	9.57				
Other Assets						
GALEATOINT ATO Interest						
03/07/2018	0.52	0.52				
	0.52	0.52				
	0.52	0.52				
TOTAL	2,921.22	2,921.22				

Tax Return Reconciliation

	Totals	Tax Return Label
Gross Interest	2,921.22	11C

Dividend Reconciliation Report

	_	A	ustralian Income			Foreign Income		Withh	eld	
Date	Net Payment Received	Unfranked	Franked	Franking Credits	Foreign Income	Foreign Credits	NZ Credits	TFN Withheld	Non-Resident	LIC Deduction
Shares in Listed Compar	nies (Australian)									
ANZ.AX Australia And Ne	ew Zealand Banking Group Lim	nited								
18/12/2018	1,600.00	0.00	1,600.00	685.71						
	1,600.00	0.00	1,600.00	685.71						
AZJ.AX Aurizon Holdings	s Limited									
24/09/2018	1,021.80	408.72	613.08	262.75						
	1,021.80	408.72	613.08	262.75						
CBA.AX Commonwealth	Bank Of Australia.									
28/09/2018	2,310.00	0.00	2,310.00	990.00						
	2,310.00	0.00	2,310.00	990.00						
CPU.AX Computershare	Limited.									
17/09/2018	420.00	0.00	420.00	180.00						
15/03/2019	420.00	294.00	126.00	54.00						
	840.00	294.00	546.00	234.00						
CWN.AX Crown Resorts	Limited									
05/10/2018	30.00	12.00	18.00	7.71						
04/04/2019	30.00	12.00	18.00	7.71						

Dividend Reconciliation Report

	_	Ai	ustralian Income			Foreign Income		Withh	eld	
Date	Net Payment Received	Unfranked	Franked	Franking Credits	Foreign Income	Foreign Credits	NZ Credits	TFN Withheld	Non-Resident	LIC Deduction
	60.00	24.00	36.00	15.42						
NCM.AX Newcrest Minir	ng Limited									
05/10/2018	90.30	0.00	90.30	38.70						
22/03/2019	104.72	0.00	104.72	44.88						
	195.02	0.00	195.02	83.58						
NGI.AX Navigator Globa	I Investments Limited									
31/08/2018	557.08	557.08	0.00	0.00						
	557.08	557.08	0.00	0.00						
ORG.AX Origin Energy I	Limited									
29/03/2019	188.60	0.00	188.60	80.83						
	188.60	0.00	188.60	80.83						
QBE.AX QBE Insurance	Group Limited									
18/04/2019	840.00	336.00	504.00	216.00						
	840.00	336.00	504.00	216.00						
TLS.AX Telstra Corporat	tion Limited.									
27/09/2018	1,540.00	0.00	1,540.00	660.00						
29/03/2019	1,120.00	0.00	1,120.00	480.00						

Dividend Reconciliation Report

	_	A	ustralian Income			Foreign Income		Withh	eld	
Date	Net Payment Received	Unfranked	Franked	Franking Credits	Foreign Income	Foreign Credits	NZ Credits	TFN Withheld	Non-Resident	LIC Deduction
	2,660.00	0.00	2,660.00	1,140.00						
WBC.AX Westpac Bank	ing Corporation									
20/12/2018	1,880.00	0.00	1,880.00	805.71						
	1,880.00	0.00	1,880.00	805.71						
WES.AX Wesfarmers Li	mited									
27/09/2018	1,440.00	0.00	1,440.00	617.14						
10/04/2019	2,400.00	0.00	2,400.00	1,028.57						
	3,840.00	0.00	3,840.00	1,645.71						
WOW.AX Woolworths G	Group Limited									
12/10/2018	1,320.00	0.00	1,320.00	565.71						
05/04/2019	900.00	0.00	900.00	385.71						
	2,220.00	0.00	2,220.00	951.42						
WPL.AX Woodside Petr	roleum Ltd									
20/09/2018	1,092.03	0.00	1,092.03	468.01						
20/03/2019	1,905.89	0.00	1,905.89	816.81						
	2,997.92	0.00	2,997.92	1,284.82						
_	21,210.42	1,619.80	19,590.62	8,395.95						

Dividend Reconciliation Report

For The Period 01 July 2018 - 30 June 2019

	-	А	Australian Income			Foreign Income			eld	
Date	Net Payment Received	Unfranked	Franked	Franking Credits	Foreign Income	Foreign Credits	NZ Credits	TFN Withheld	Non-Resident	LIC Deduction
TOTAL	21,210.42	1,619.80	19,590.62	8,395.95						

Tax Return Reconciliation

	Totals	Tax Return Label
Unfranked	1,619.80	J
Franked Dividends	19,590.62	K
Franking Credits	8,395.95	L

Distribution Reconciliation Report

		Noi	n Primary Produ	ction Income	(A) * ₁		Distribute	ed Capital Gains	(B) * ₂		Foreign In	come * 3		lon-Assessa	able	
Date	Payment Received	Franked	Unfranked	Interest/ Other	Franking Credits	Discounted (After Discount)	Rate * 5	CGT Concession	Indexed	Other	Foreign Income	Foreign Credits	Tax Exempt	Tax Free	Tax Deferred / AMIT * 6	Taxable Income
Shares in Liste	d Companies (Aւ	ıstralian)														
GALE0010_OPT	ΓΙΟΝS1 Options	Account														
26/07/2018	530.74						S			530.74					0.00	530.74
26/07/2018	421.03						S			421.03					0.00	421.03
26/07/2018	344.74						S			344.74					0.00	344.74
26/07/2018	530.74						S			530.74					0.00	530.74
26/07/2018	569.31						S			569.31					0.00	569.31
26/07/2018	331.88						S			331.88					0.00	331.88
26/07/2018	383.59						S			383.59					0.00	383.59
26/07/2018	871.45						S			871.45					0.00	871.45
27/07/2018	703.45						S			703.45					0.00	703.45
09/08/2018	842.91						S			842.91					0.00	842.91
13/08/2018	(55.66)						S			55.66					0.00	55.66
23/08/2018	172.17						S			172.17					0.00	172.17
23/08/2018	310.74						S			310.74					0.00	310.74
23/08/2018	230.74						S			230.74					0.00	230.74
30/08/2018	1,078.14						S			1,078.14					0.00	1,078.14
27/09/2018	1,076.79						S			1,076.79					0.00	1,076.79

Distribution Reconciliation Report

		Nor	Non Primary Production Income (A) * 1			Distribute	ed Capital Gains	(B) * ₂		Foreign In	come* ₃		Ion-Assessa	able		
Date	Payment Received	Franked	Unfranked	Interest/ Other	Franking Credits	Discounted (After Discount)	Rate * 5	CGT Concession	Indexed	Other	Foreign Income	Foreign Credits	Tax Exempt	Tax Free	Tax Deferred / AMIT * 6	Taxable Income
25/10/2018	3,481.70						S			3,481.70					0.00	3,481.70
29/11/2018	3,733.83						S			3,733.83					0.00	3,733.83
20/12/2018	2,107.50						S			2,107.50					0.00	2,107.50
27/12/2018	176.20						S			176.20					0.00	176.20
24/01/2019	761.48						S			761.48					0.00	761.48
14/02/2019	366.10						S			366.10					0.00	366.10
21/02/2019	175.88						S			175.88					0.00	175.88
28/03/2019	530.74						S			530.74					0.00	530.74
27/06/2019	571.50						S			571.50					0.00	571.50
	20,247.69									20,359.01					0.00	20,359.01
Net Ca	ash Distribution:	20,359.01	Variance^:	(111.32)												
_	20,247.69									20,359.01					0.00	20,359.01

Distribution Reconciliation Report

For The Period 01 July 2018 - 30 June 2019

		Nor	Non Primary Production Income (A) * 1		Distributed Capital Gains (B) * 2				Foreign In	come* ₃	Non-Assessable					
Date	Payment Received	Franked	Unfranked	Interest/ Other	Franking Credits	Discounted (After Discount)	Rate * 5	CGT Concession	Indexed	Other	Foreign Income	Foreign Credits	Tax Exempt	Tax Free	Tax Deferred / AMIT * 6	Taxable Income
TOTAL	20,247.69									20,359.01					0.00	20,359.01

Total Distributed Gains

Discount Rate	Discounted	Gross
Superfund 1/3	0.00	20,359.01
Individual 50%(I)	0.00	0.00
Total	0.00	20,359.01

^{* 1} Summary of Non Primary Production Income (A)

Tax Label	Franked	Unfranked	Interest/Other	Deduction	Credits * 7	Credits	Credits
11M Gross trust distributions					0.00		0.00

^{* 2} Forms part of the Net Capital Gains calculation for Tax Label 11A.

Taxable Income in the SMSF Annual Return will be different due to application of Capital Losses in Net Capital Gain calculation and application of different discount method.

^{* 3} Forms part of the Foreign Credits calculation for Tax Label 11D, D1, 13C1.

^{* 4} Taxable Income is designed to match Tax Statement provided by Fund Manager.

^{*5} This is the discount rate selected for the transaction. "S" being Super Funds at 1/3 and "I" being Individual at 50%.

^{*6} AMIT cost base net increase is reflected as negative amount i.e. negative tax deferred and AMIT cost base net decrease is reflected as positive amount i.e. positive tax deferred.

^{*&}lt;sub>7</sub> Sum of Income Before Credits reconciles with Taxable Trust Distributions in Statement of Taxable Income.

Variance between Payment Received and Net Cash Distribution.

Contributions Breakdown Report

For The Period 01 July 2018 - 30 June 2019

Summary

Member	D.O.B	Age (at 30/06/2018)	Total Super Balance (at 30/06/2018) *1	Concessional	Non-Concessional	Other	Reserves	Total
Gale, Margaret Ann	07/11/1954	63	201,446.41	0.00	100,000.00	500.00	0.00	100,500.00
Gale, Wayne	28/08/1954	63	525,223.78	0.00	100,000.00	0.00	0.00	100,000.00
All Members				0.00	200,000.00	500.00	0.00	200,500.00

^{*1} Total Super Balance is per individual across funds within a firm.

Contribution Caps

Member	Contribution Type	Contributions	Сар	Current Position
Gale, Margaret Ann	Concessional	0.00	25,000.00	25,000.00 Below Cap
	Non-Concessional	100,000.00	100,000.00	At Limit
Gale, Wayne	Concessional	0.00	25,000.00	25,000.00 Below Cap
	Non-Concessional	100,000.00	100,000.00	At Limit

NCC Bring Forward Caps

Member	Bring Forward Cap	2016	2017	2018	2019	Total	Current Position
Gale, Margaret Ann	N/A	8,000.00	4,000.00	100,000.00	100,000.00	N/A	Bring Forward Not Triggered
Gale, Wayne	N/A	4,500.00	1,000.00	100,000.00	100,000.00	N/A	Bring Forward Not Triggered

Gale, Margaret Ann

Total for all members

			Ledger D	Data				SuperS	tream Data		
Date	Transaction Description	Contribution Type	Concessional	Non- Concession	Other	Reserves	Contribution	Employer	Concessional	Non- Concess	Other
09/08/2018	ATO ATO0090000097201 29 50	Government Co- Contributions			500.00						
31/05/2019	MGALE RECONTRIBUTE DF	Personal - Non- Concessional		100,000.00							
Total - Gale,	Margaret Ann		0.00	100,000.0	500.00	0.00			0.00	0.00	0.00
Gale, Way			Ledger D						tream Data		
Date	Transaction Description	Contribution Type	Concessional	Non- Concession	Other	Reserves	Contribution	Employer	Concessional	Non- Concess	Other
31/05/2019	WGALE RECONTRIBUTE DF	Personal - Non- Concessional		100,000.00							
Total - Gale,	Wayne		0.00	100,000.0	0.00	0.00			0.00	0.00	0.00
											_

500.00

0.00

200,000.00

0.00

Contributions Summary Report

For The Period 01 July 2018 - 30 June 2019

mai gai ot / min oaic	Mai	rgar	et	Ann	Gale
-----------------------	-----	------	----	-----	------

 Date of Birth:
 07/11/1954

 Age:
 64 (at year end)

 Member Code:
 GALMAR00002A

 Total Super Balance*1 as at 30/06/2018:
 201,446.41

Contributions Summary	2019
------------------------------	------

Non-Concessional Contribution

Personal - Non-Concessional 100,000.00

100,000.00

Other Contribution

Government Co-Contributions 500.00

500.00

Total Contributions 100,500.00

^{*1} Total Super Balance is per individual across funds within a firm.

Contributions Summary Report

For The Period 01 July 2018 - 30 June 2019

Wayne (3ale
---------	-------------

 Date of Birth:
 28/08/1954

 Age:
 64 (at year end)

 Member Code:
 GALWAY00002A

 Total Super Balance*1 as at 30/06/2018:
 525,223.78

Contributions Summary 2019

Non-Concessional Contribution

Personal - Non-Concessional 100,000.00

100,000.00

Total Contributions 100,000.00

^{*1} Total Super Balance is per individual across funds within a firm.

Gale Family Superannuation Fund Investment Summary Report

Investmer	nt	Units	Market Price	Market Value	Average Cost	Accounting Cost	Unrealised Gain/(Loss)	Gain/ (Loss)%	Portfolio Weight%
Cash/Ban	k Accounts								
	CMC Markets 16482290		8,287.070000	8,287.07	8,287.07	8,287.07			1.26 %
	Commonwealth A/c 10901915		100.000000	100.00	100.00	100.00			0.02 %
	Macquarie A/c 962279501		322,454.720000	322,454.72	322,454.72	322,454.72			49.01 %
	Westpac Acc: 34-8634		39,627.100000	39,627.10	39,627.10	39,627.10			6.02 %
	Westpac Acc:34-8642		71.870000	71.87	71.87	71.87			0.01 %
				370,540.76		370,540.76		0.00 %	56.32 %
Derivative	es (Options, Hybrids, Future	Contracts)							
	ETO Margin Account		7.750000	7.75	7.75	7.75			0.00 %
				7.75		7.75		0.00 %	0.00 %
Shares in	Listed Companies (Australia	an)							
ANZ.AX	Australia And New Zealand Banking Group Limited	2,000.00	28.210000	56,420.00	29.23	58,452.56	(2,032.56)	(3.48) %	8.58 %
COL.AX	Coles Group Limited.	1,200.00	13.350000	16,020.00	14.23	17,081.17	(1,061.17)	(6.21) %	2.44 %
CWN.AX	Crown Resorts Limited	100.00	12.450000	1,245.00	13.84	1,383.70	(138.70)	(10.02) %	0.19 %
ORG.AX	Origin Energy Limited	1,886.00	7.310000	13,786.66	10.70	20,184.68	(6,398.02)	(31.70) %	2.10 %
QBE.AX	QBE Insurance Group Limited	3,000.00	11.830000	35,490.00	10.95	32,846.54	2,643.46	8.05 %	5.39 %
WES.AX	Wesfarmers Limited	1,200.00	36.160000	43,392.00	35.00	42,002.76	1,389.24	3.31 %	6.60 %
WPL.AX	Woodside Petroleum Ltd	1,500.00	36.360000	54,540.00	34.49	51,736.52	2,803.48	5.42 %	8.29 %
WOW.AX	Woolworths Group Limited	2,000.00	33.230000	66,460.00	28.59	57,188.42	9,271.58	16.21 %	10.10 %
				287,353.66		280,876.35	6,477.31	2.31 %	43.68 %
				657,902.17		651,424.86	6,477.31	0.99 %	100.00 %

Investment Summary with Market Movement

Investme	nt	Units	Market	Market	Average	Accounting		Unrealised	Realised
			Price	Value	Cost	Cost	Overall	Current Year	Movement
Cash/Bar	ık Accounts								
	CMC Markets 16482290		8,287.070000	8,287.07	8,287.07	8,287.07			
	Commonwealth A/c 10901915		100.000000	100.00	100.00	100.00			
	Macquarie A/c 962279501		322,454.720000	322,454.72	322,454.72	322,454.72			
	Westpac Acc: 34-8634		39,627.100000	39,627.10	39,627.10	39,627.10			
	Westpac Acc:34-8642		71.870000	71.87	71.87	71.87			
				370,540.76		370,540.76			
Derivative	es (Options, Hybrids, Future Con	tracts)							
	ETO Margin Account		7.750000	7.75	7.75	7.75			
				7.75		7.75			
	Listed Companies (Australian)								
AZJ.AX	Aurizon Holdings Limited	0.00	5.400000	0.00	0.00	0.00	0.00	4,591.86	(3,838.30)
ANZ.AX	Australia And New Zealand Banking Group Limited	2,000.00	28.210000	56,420.00	29.23	58,452.56	(2,032.56)	(2,121.85)	2,117.83
CCL.AX	Coca-cola Amatil Limited	0.00	10.220000	0.00	0.00	0.01	(0.01)	15,242.50	(15,580.85)
COL.AX	Coles Group Limited.	1,200.00	13.350000	16,020.00	14.23	17,081.17	(1,061.17)	(1,061.17)	0.00
CBA.AX	Commonwealth Bank Of Australia.	0.00	82.780000	0.00	0.00	0.00	0.00	0.00	(2,637.56)
CPU.AX	Computershare Limited.	0.00	16.210000	0.00	0.00	0.00	0.00	53.19	(4,039.80)
CWN.AX	Crown Resorts Limited	100.00	12.450000	1,245.00	13.84	1,383.70	(138.70)	265.70	145.02
NGI.AX	Navigator Global Investments Limited	0.00	3.940000	0.00	0.00	0.00	0.00	(14,337.58)	13,463.09
NCM.AX	Newcrest Mining Limited	0.00	31.950000	0.00	0.00	0.00	0.00	(2,784.06)	8,455.24
ORG.AX	Origin Energy Limited	1,886.00	7.310000	13,786.66	10.70	20,184.68	(6,398.02)	(5,129.92)	0.00
QBE.AX	QBE Insurance Group Limited	3,000.00	11.830000	35,490.00	10.95	32,846.54	2,643.46	4,891.75	(269.18)
XJO.AX	S&P/ASX 200	0.00	6,618.800000	0.00	0.00	0.00	0.00	0.00	(1,712.93)
STO.AX	Santos Limited	0.00	7.080000	0.00	0.00	0.00	0.00	4,647.02	(4,249.19)
SHL.AX	Sonic Healthcare Limited	0.00	27.100000	0.00	0.00	0.00	0.00	(8,625.96)	8,943.38
TLS.AX	Telstra Corporation Limited.	0.00	3.850000	0.00	0.00	0.00	0.00	21,543.05	(11,019.79)
WES.AX	Wesfarmers Limited	1,200.00	36.160000	43,392.00	35.00	42,002.76	1,389.24	(7,093.15)	4,019.68
WBC.AX	Westpac Banking Corporation	0.00	28.360000	0.00	0.00	0.00	0.00	(187.47)	(6,764.69)
WPL.AX	Woodside Petroleum Ltd	1,500.00	36.360000	54,540.00	34.49	51,736.52	2,803.48	1,350.00	0.00
WOW.AX	Woolworths Group Limited	2,000.00	33.230000	66,460.00	28.59	57,188.42	9,271.58	17,342.68	(8,312.88)

Investment Summary with Market Movement

Investment	Units	Market Price	Market Value	Average Cost	Accounting Cost	Overall	Unrealised Current Year	Realised Movement
			287,353.66		280,876.36	6,477.30	28,586.59	(21,280.93)
			657,902.17		651,424.87	6,477.30	28,586.59	(21,280.93)

Gale Family Superannuation Fund Investment Movement Report

nvestment	Opening Ba	alance	Additions	Disposals		Closing Balance	
	Units	Cost	Units Cost	Units Cost	Accounting Profit/(Loss)	Units Cost	Market Value
Bank Accounts							
CMC Markets	s 16482290						
		10,000.00	111,702.40	(113,415.33)		8,287.07	8,287.07
Commonwea	lth A/c 10901915						
		100.00				100.00	100.00
Macquarie A/	c 962279501						
		170,984.27	983,205.93	(831,735.48)		322,454.72	322,454.72
Westpac Acc	: 34-8634						
		39,268.66	358.44			39,627.10	39,627.10
Westpac Acc	:34-8642						
		71.75	0.12			71.87	71.87
	-	220,424.68	1,095,266.89	(945,150.81)		370,540.76	370,540.76
Derivatives (Opt	tions, Hybrids, F	uture Contracts)					
ANZ JUL-18	CALL 29						
		(410.00)	560.74	(150.74)		0.00	0.00
AZJ JUL-18 (CALL 4.5						
		(312.00)	703.45	(391.45)		0.00	0.00
CCL JUL-18	CALL 9						
		(1,039.50)	1,039.50			0.00	0.00
CPU JUL-18	CALL 19						
		(290.00)	530.74	(240.74)		0.00	0.00
CWN JUL-18	CALL 13.75						
		(192.00)	331.88	(139.88)		0.00	0.00
ETO Margin A	Account						

Investment Movement Report

As at 30 June 2019

Investment	Opening B	alance	Additions	Disposals		Clo	sing Balance	
_	Units	Cost	Units Cost	Units Cost	Accounting Profit/(Loss)	Units	Cost	Market Value
		17,151.75	23,710.06	(40,854.06)			7.75	7.75
NCM JUL-18	3 CALL 22.5							
		(150.00)	344.74	(194.74)			0.00	0.00
ORG JUL-18	3 CALL 10							
		(513.00)	513.00				0.00	0.00
QBE JUL-18	3 CALL 10.75							
		(27.00)	569.31	(542.31)			0.00	0.00
SHL JUL-18	CALL 24.5							
		(516.00)	516.00				0.00	0.00
STO JUL-18	CALL 6	(4.000.00)	4.000.00				0.00	0.00
		(1,292.00)	1,292.00				0.00	0.00
TLS JUL-18	CALL 2.97	(56.00)	383.59	(327.59)			0.00	0.00
		(56.00)	303.39	(327.39)			0.00	0.00
WBC JUL-18	8 CALL 29.5	(810.00)	810.00				0.00	0.00
WES JUL-18	2 CALL 45 5	(0.0.00)	010.00				0.00	0.00
WES JUL-10	5 CALL 45.5	(4,794.00)	4,794.00				0.00	0.00
W∩W II II -1	8 CALL 29.5	,						
WOW 00L 1	0 0/ LL 20.0	(1,830.00)	1,830.00				0.00	0.00
WPL JUL-18	3 CALL 35.83							
=		(982.50)	982.50				0.00	0.00
		3,937.75	38,911.51	(42,841.51)			7.75	7.75

Shares in Listed Companies (Australian)

Aurizon Holdings Limited

Investment Movement Report

ment	Opening Bala	ance	Additio	ns		Disposals		C	losing Balance	
	Units	Cost	Units	Cost	Units	Cost	Accounting Profit/(Loss)	Units	Cost	Market Value
	7,800.00	38,365.86			(7,800.00)	(38,365.86)	(3,838.30)		0.00	
stralia And Nev	w Zealand Ban	king Group Limite	ed							
:	2,000.00	56,390.71	2,000.00	58,452.56	(2,000.00)	(56,390.71)	2,117.83	2,000.00	58,452.56	56,420.00
ca-cola Amatil I	Limited									
;	3,300.00	45,602.51			(3,300.00)	(45,602.50)	(15,580.85)		0.01	
les Group Limit	ited.									
			1,200.00	17,081.17				1,200.00	17,081.17	16,020.00
mmonwealth Ba	Bank Of Austral	ia.								
			1,000.00	74,927.93	(1,000.00)	(74,927.93)	(2,637.56)		0.00	
mputershare Li	imited.									
;	2,000.00	36,913.19			(2,000.00)	(36,913.19)	(4,039.80)		0.00	
own Resorts Lir	mited									
	1,200.00	16,604.40			(1,100.00)	(15,220.70)	145.02	100.00	1,383.70	1,245.00
vigator Global I	Investments Li	mited								
(4,500.00	9,692.42			(4,500.00)	(9,692.42)	13,463.09		0.00	
wcrest Mining L	Limited									
	600.00	10,295.94	3,600.00	77,800.47	(4,200.00)	(88,096.41)	8,455.24		0.00	
igin Energy Lim	nited									
	1,886.00	20,184.68						1,886.00	20,184.68	13,786.66
BE Insurance Gr	Group Limited									
;	3,000.00	31,468.29	3,000.00	32,846.54	(3,000.00)	(31,468.29)	(269.18)	3,000.00	32,846.54	35,490.00
P/ASX 200										
			20.00	113,415.33	(20.00)	(113,415.33)	(1,712.93)		0.00	
ntos Limited										
; AP/ASX 200	-	31,468.29			, ,	, , ,		3,000.00		

Gale Family Superannuation Fund Investment Movement Report

Investment	Opening B	Balance	Additio	ns		Disposals		C	losing Balance	
_	Units	Cost	Units	Cost	Units	Cost	Accounting Profit/(Loss)	Units	Cost	Market Value
	3,494.00	26,554.40	2,906.00	18,583.84	(6,400.00)	(45,138.24)	(4,249.19)		0.00	
Sonic Healtl	hcare Limited									
	1,200.00	20,810.04			(1,200.00)	(20,810.04)	8,943.38		0.00	
Telstra Corp	poration Limited.									
	7,000.00	39,883.05	14,000.00	42,878.56	(21,000.00)	(82,761.61)	(11,019.79)		0.00	
Wesfarmers	s Limited									
	1,250.00	53,217.61	1,150.00	57,137.38	(1,200.00)	(68,352.23)	4,019.68	1,200.00	42,002.76	43,392.00
Westpac Ba	anking Corporation	1								
	2,000.00	58,412.53			(2,000.00)	(58,412.53)	(6,764.69)		0.00	
Woodside F	Petroleum Ltd									
	1,500.00	51,736.52						1,500.00	51,736.52	54,540.00
Woolworths	Group Limited									
	1,595.00	56,750.50	4,105.00	120,394.21	(3,700.00)	(119,956.29)	(8,312.88)	2,000.00	57,188.42	66,460.00
		572,882.65		613,517.99		(905,524.28)	(21,280.93)		280,876.36	287,353.66
		797,245.08		1,747,696.39		(1,893,516.60)	(21,280.93)		651,424.87	657,902.17

Realised Capital Gains Report

Investment		Acc	ounting Treatme	nt					Tax Treatme	ent		
	Disposal Contract Date	Units	Cost	Proceeds	Accounting Profit/(Loss)	Adjusted Cost Base	Reduced Cost Base	Indexed Cost Base	Indexed Gains	Discounted Gains (Gross)	Other Gains	Capital Loss
Shares in Liste	ed Companies (Australian)										
Aurizon Hol	dings Limited											
30/12/2013	29/01/2019	7,800.00	38,130.41	34,292.11	(3,838.30)	38,130.41	38,130.41	0.00	0.00	0.00	0.00	(3,838.30)
-		7,800.00	38,130.41	34,292.11	(3,838.30)	38,130.41	38,130.41	0.00	0.00	0.00	0.00	(3,838.30)
Australia Ar Group Limit	nd New Zealand ed	Banking										
18/05/2018	26/07/2018	2,000.00	55,829.97	57,947.80	2,117.83	55,829.97	55,829.97	0.00	0.00	0.00	2,117.83	0.00
_		2,000.00	55,829.97	57,947.80	2,117.83	55,829.97	55,829.97	0.00	0.00	0.00	2,117.83	0.00
Coca-cola A	Amatil Limited											
26/04/2013	30/07/2018	700.00	10,255.37	6,294.33	(3,961.04)	10,255.37	10,255.37	0.00	0.00	0.00	0.00	(3,961.04)
15/04/2013	30/07/2018	1,000.00	14,579.83	8,991.90	(5,587.93)	14,579.83	14,579.83	0.00	0.00	0.00	0.00	(5,587.93)
04/06/2013	30/07/2018	800.00	10,468.02	7,193.52	(3,274.50)	10,468.02	10,468.02	0.00	0.00	0.00	0.00	(3,274.50)
11/07/2013	30/07/2018	800.00	9,950.90	7,193.52	(2,757.38)	9,950.90	9,950.90	0.00	0.00	0.00	0.00	(2,757.38)
		3,300.00	45,254.12	29,673.27	(15,580.85)	45,254.12	45,254.12	0.00	0.00	0.00	0.00	(15,580.85)
Commonwe	ealth Bank Of Au	stralia.										
01/08/2018	03/12/2018	1,000.00	74,575.76	71,938.20	(2,637.56)	74,575.76	74,575.76	0.00	0.00	0.00	0.00	(2,637.56)
_		1,000.00	74,575.76	71,938.20	(2,637.56)	74,575.76	74,575.76	0.00	0.00	0.00	0.00	(2,637.56)
Computersh	nare Limited.											
18/05/2018	23/05/2019	2,000.00	36,913.19	32,873.39	(4,039.80)	36,913.19	36,913.19	0.00	0.00	0.00	0.00	(4,039.80)
_		2,000.00	36,913.19	32,873.39	(4,039.80)	36,913.19	36,913.19	0.00	0.00	0.00	0.00	(4,039.80)
Crown Reso	orts Limited											

Realised Capital Gains Report

Investment		Acc	counting Treatme	ent					Tax Treatme	ent		
Purchase Contract Date	Disposal Contract Date	Units	Cost	Proceeds	Accounting Profit/(Loss)	Adjusted Cost Base	Reduced Cost Base	Indexed Cost Base	Indexed Gains	Discounted Gains (Gross)	Other Gains	Capital Loss
Shares in List	ted Companies (Australian)										
14/10/2014	03/09/2018	1,100.00	14,960.48	15,105.50	145.02	14,960.48	14,960.48	0.00	0.00	145.02	0.00	0.00
		1,100.00	14,960.48	15,105.50	145.02	14,960.48	14,960.48	0.00	0.00	145.02	0.00	0.00
Navigator (Global Investmen	ts Limited										
10/04/2015	04/10/2018	4,500.00	9,692.42	23,155.51	13,463.09	9,692.42	9,692.42	0.00	0.00	13,463.09	0.00	0.00
		4,500.00	9,692.42	23,155.51	13,463.09	9,692.42	9,692.42	0.00	0.00	13,463.09	0.00	0.00
Newcrest N	Mining Limited											
02/05/2013	29/01/2019	600.00	10,066.75	13,188.94	3,122.19	10,066.75	10,066.75	0.00	0.00	3,122.19	0.00	0.00
10/10/2018	29/01/2019	1,600.00	30,830.61	35,170.50	4,339.89	30,830.61	30,830.61	0.00	0.00	0.00	4,339.89	0.00
30/01/2019	19/02/2019	1,000.00	22,983.93	23,480.51	496.58	22,983.93	22,983.93	0.00	0.00	0.00	496.58	0.00
30/01/2019	25/02/2019	1,000.00	22,983.93	23,480.51	496.58	22,983.93	22,983.93	0.00	0.00	0.00	496.58	0.00
		4,200.00	86,865.22	95,320.46	8,455.24	86,865.22	86,865.22	0.00	0.00	3,122.19	5,333.05	0.00
QBE Insura	ance Group Limit	ed										
18/05/2018	27/08/2018	3,000.00	30,988.98	30,719.80	(269.18)	30,988.98	30,988.98	0.00	0.00	0.00	0.00	(269.18)
		3,000.00	30,988.98	30,719.80	(269.18)	30,988.98	30,988.98	0.00	0.00	0.00	0.00	(269.18)
S&P/ASX 2	200											
07/12/2018	07/12/2018	20.00	113,375.33	111,662.40	(1,712.93)	113,375.33	113,375.33	0.00	0.00	0.00	0.00	(1,712.93)
		20.00	113,375.33	111,662.40	(1,712.93)	113,375.33	113,375.33	0.00	0.00	0.00	0.00	(1,712.93)
Santos Lim	nited											
14/10/2014	30/07/2018	1,400.00	18,382.00	8,394.03	(9,987.97)	18,382.00	18,382.00	0.00	0.00	0.00	0.00	(9,987.97)
07/02/2017	30/07/2018	1,270.00	5,000.00	7,614.58	2,614.58	5,000.00	5,000.00	0.00	0.00	2,614.58	0.00	0.00

Realised Capital Gains Report

nvestment		Acc	ounting Treatme	nt					Tax Treatme	ent		
urchase ontract Date	Disposal Contract Date	Units	Cost	Proceeds	Accounting Profit/(Loss)	Adjusted Cost Base	Reduced Cost Base	Indexed Cost Base	Indexed Gains	Discounted Gains (Gross)	Other Gains	Capita Loss
hares in List	ed Companies ((Australian)										
10/12/2015	30/07/2018	730.00	2,235.77	4,376.89	2,141.12	2,235.77	2,235.77	0.00	0.00	2,141.12	0.00	0.00
01/08/2018	27/08/2018	2,906.00	18,221.26	18,870.11	648.85	18,221.26	18,221.26	0.00	0.00	0.00	648.85	0.00
10/12/2015	27/08/2018	94.00	276.16	610.39	334.23	276.16	276.16	0.00	0.00	334.23	0.00	0.00
		6,400.00	44,115.19	39,866.00	(4,249.19)	44,115.19	44,115.19	0.00	0.00	5,089.93	648.85	(9,987.97)
Sonic Heal	thcare Limited											
27/06/2014	30/07/2018	1,200.00	20,430.16	29,373.54	8,943.38	20,430.16	20,430.16	0.00	0.00	8,943.38	0.00	0.00
		1,200.00	20,430.16	29,373.54	8,943.38	20,430.16	20,430.16	0.00	0.00	8,943.38	0.00	0.00
Telstra Cor	poration Limited											
17/02/2015	21/08/2018	3,000.00	19,357.05	8,303.79	(11,053.26)	19,357.05	19,357.05	0.00	0.00	0.00	0.00	(11,053.26)
17/05/2013	21/08/2018	4,000.00	20,142.41	11,071.71	(9,070.70)	20,142.41	20,142.41	0.00	0.00	0.00	0.00	(9,070.70)
21/08/2018	28/06/2019	14,000.00	42,372.46	51,476.63	9,104.17	42,372.46	42,372.46	0.00	0.00	0.00	9,104.17	0.00
		21,000.00	81,871.92	70,852.13	(11,019.79)	81,871.92	81,871.92	0.00	0.00	0.00	9,104.17	(20,123.96)
Wesfarmer	s Limited											
04/06/2013	30/07/2018	240.88	9,377.78	10,950.20	1,572.42	9,377.78	9,377.78	0.00	0.00	1,572.42	0.00	0.00
17/05/2013	30/07/2018	485.46	20,781.91	22,068.37	1,286.46	20,781.91	20,781.91	0.00	0.00	1,286.46	0.00	0.00
02/05/2013	30/07/2018	473.66	20,371.49	21,532.29	1,160.80	20,371.49	20,371.49	0.00	0.00	1,160.80	0.00	0.00
		1,200.00	50,531.18	54,550.86	4,019.68	50,531.18	50,531.18	0.00	0.00	4,019.68	0.00	0.00
Westpac Ba	anking Corporati	on										
28/06/2018	25/02/2019	2,000.00	57,721.79	50,957.10	(6,764.69)	57,721.79	57,721.79	0.00	0.00	0.00	0.00	(6,764.69)
		2,000.00	57,721.79	50,957.10	(6,764.69)	57,721.79	57,721.79	0.00	0.00	0.00	0.00	(6,764.69)

Realised Capital Gains Report

Investment		Ace	counting Treatme	ent					Tax Treatm	ent		
Purchase Contract Date	Disposal Contract Date	Units	Cost	Proceeds	Accounting Profit/(Loss)	Adjusted Cost Base	Reduced Cost Base	Indexed Cost Base	Indexed Gains	Discounted Gains (Gross)	Other Gains	Capital Loss
Shares in List	ted Companies	(Australian)										
Woolworth	s Group Limited											
01/08/2014	30/07/2018	900.00	33,048.18	26,526.11	(6,522.07)	33,048.18	33,048.18	0.00	0.00	0.00	0.00	(6,522.07)
14/10/2014	30/07/2018	600.00	20,591.89	17,684.07	(2,907.82)	20,591.89	20,591.89	0.00	0.00	0.00	0.00	(2,907.82)
11/07/2013	29/01/2019	95.00	2,744.46	2,884.58	140.12	2,744.46	2,744.46	0.00	0.00	140.12	0.00	0.00
01/08/2018	29/01/2019	2,105.00	62,939.36	63,916.25	976.89	62,939.36	62,939.36	0.00	0.00	0.00	976.89	0.00
		3,700.00	119,323.89	111,011.01	(8,312.88)	119,323.89	119,323.89	0.00	0.00	140.12	976.89	(9,429.89)
		64,420.00	880,580.01	859,299.08	(21,280.93)	880,580.01	880,580.01	0.00	0.00	34,923.41	18,180.79	(74,385.13)
		64,420.00	880,580.01	859,299.08	(21,280.93)	880,580.01	880,580.01	0.00	0.00	34,923.41	18,180.79	(74,385.13)

Capital Gains Reconciliation Report

	Total	Discounted	Indexed	Other	Notional
Losses available to offset					
Carried forward from prior losses	0.00				
Carried forward from prior losses - Collectables	0.00				
Current year capital losses Current year capital losses - Collectables	0.00 0.00				
Total Losses Available	0.00				
Total Losses Available - Collectables	0.00				
Capital Gains					
Capital gains from disposal of assets	0.00	0.00	0.00	0.00	0.00
Capital gains from disposal of assets - Collectables	0.00	0.00	0.00	0.00	0.00
Capital gains from trust distributions	0.00	0.00	0.00	0.00	0.00
Capital Gains Before Losses applied	0.00	0.00	0.00	0.00	0.00
Losses and discount applied					
Losses applied	0.00	0.00	0.00	0.00	0.00
Losses applied - Collectables	0.00	0.00	0.00	0.00	0.00
Capital gains after losses applied	0.00	0.00	0.00	0.00	0.00
Capital gains after losses applied - Collectables	0.00	0.00	0.00	0.00	0.00
CGT Discount applied	0.00				
CGT Discount applied - Collectables					
• •	0.00				

Capital Gains Reconciliation Report

For the period: 01 July 2018 to 30 June 2019

	Total	Discounted	Indexed	Other	Notional
Net Capital Gain					
Net capital gain	0.00				
Net capital gain - Collectables	0.00				
Total Net Capital Gain (11A)	0.00				
Net Capital Losses Carried Forward to later income					
Net Capital Losses Carried Forward to later income years	0.00				
Net Capital Losses Carried Forward to later income years - Collectables	0.00				
Total Net Capital Losses Carried Forward to later income years (14V)	0.00				

<u>Note</u>

Refer to Realised Gains Report for details of Disposals at a Security level

Refer to Distribution Reconciliation Report for Trust Distribution details at a Security level

Investment Income Comparison

			Ledger Data					ASX & UU	T Data		
Investment		Transaction Date	Income Amount	Franking Credit	Date Payabl	e Ex Div/Dist Date	Units On Hand	45 Day Qualified	Amount per share/unit	Estimated Income	Estimated Franking*
Reconciled											
Shares in Liste	ed Companies (Australian)										
ANZ.AX	Australia And New Zealand Banking Group Limited	18/12/2018	1,600.00	685.71	18/12/2018	12/11/2018	2,000.00	2,000.00	0.8000	1,600.00	685.71
AZJ.AX	Aurizon Holdings Limited	24/09/2018	1,021.80	262.75	24/09/2018	27/08/2018	7,800.00	7,800.00	0.1310	1,021.80	262.75
CBA.AX	Commonwealth Bank Of Australia.	28/09/2018	2,310.00	990.00	28/09/2018	15/08/2018	1,000.00	1,000.00	2.3100	2,310.00	990.00
CPU.AX	Computershare Limited.	17/09/2018	420.00	180.00	17/09/2018	21/08/2018	2,000.00	2,000.00	0.2100	420.00	180.00
CPU.AX	Computershare Limited.	15/03/2019	420.00	54.00	15/03/2019	19/02/2019	2,000.00	2,000.00	0.2100	420.00	54.00
CWN.AX	Crown Resorts Limited	05/10/2018	30.00	7.71	05/10/2018	20/09/2018	100.00	100.00	0.3000	30.00	7.71
CWN.AX	Crown Resorts Limited	04/04/2019	30.00	7.71	04/04/2019	20/03/2019	100.00	100.00	0.3000	30.00	7.71
NCM.AX	Newcrest Mining Limited	05/10/2018	90.30	38.70	05/10/2018	28/08/2018	600.00	600.00	0.1505	90.30	38.70
NCM.AX	Newcrest Mining Limited	22/03/2019	104.72	44.88	22/03/2019	20/02/2019	1,000.00	0.00	0.1047	104.72	0.00
NGI.AX	Navigator Global Investments Limited	31/08/2018	557.08	0.00	31/08/2018	16/08/2018	4,500.00	4,500.00	0.1238	557.08	0.00
ORG.AX	Origin Energy Limited	29/03/2019	188.60	80.83	29/03/2019	01/03/2019	1,886.00	1,886.00	0.1000	188.60	80.83
TLS.AX	Telstra Corporation Limited.	27/09/2018	1,540.00	660.00	27/09/2018	29/08/2018	14,000.00	14,000.00	0.1100	1,540.00	660.00
TLS.AX	Telstra Corporation Limited.	29/03/2019	1,120.00	480.00	29/03/2019	27/02/2019	14,000.00	14,000.00	0.0800	1,120.00	480.00
WBC.AX	Westpac Banking Corporation	20/12/2018	1,880.00	805.71	20/12/2018	13/11/2018	2,000.00	2,000.00	0.9400	1,880.00	805.71
WES.AX	Wesfarmers Limited	27/09/2018	1,440.00	617.14	27/09/2018	20/08/2018	1,200.00	1,200.00	1.2000	1,440.00	617.14
WES.AX	Wesfarmers Limited	10/04/2019	2,400.00	1,028.57	10/04/2019	26/02/2019	1,200.00	1,200.00	2.0000	2,400.00	1,028.57
WOW.AX	Woolworths Group Limited	12/10/2018	1,320.00	565.71	12/10/2018	13/09/2018	2,200.00	2,200.00	0.6000	1,320.00	565.71
WOW.AX	Woolworths Group Limited	05/04/2019	900.00	385.71	05/04/2019	28/02/2019	2,000.00	2,000.00	0.4500	900.00	385.71
WPL.AX	Woodside Petroleum Ltd	20/09/2018	1,092.03	468.01	20/09/2018	23/08/2018	1,500.00	1,500.00	0.7280	1,092.03	468.01
WPL.AX	Woodside Petroleum Ltd	20/03/2019	1,905.89	816.81	20/03/2019	22/02/2019	1,500.00	1,500.00	1.2706	1,905.89	816.81

Gale Family Superannuation Fund Investment Income Comparison

			Ledger Data					ASX & UU	IT Data		
Investment		Transaction Date	Income Amount	Franking Credit	Date Payabl	e Ex Div/Dist Date	Units On Hand	45 Day Qualified	Amount per share/unit	Estimated Income	Estimated Franking*
		-	20,370.42	8,179.95					12.1186	20,370.43	8,135.07
Unreconcile	ed										
Shares in Lis	sted Companies (Australian)										
QBE.AX	QBE Insurance Group Limited				05/10/2018	23/08/2018	3,000.00	3,000.00	0.2200	660.00	84.86
QBE.AX	QBE Insurance Group Limited	18/04/2019	840.00	216.00	18/04/2019	07/03/2019	3,000.00	3,000.00	0.2800	840.00	216.00
		_	840.00	216.00					0.5000	1,500.00	300.86
		=	21,210.42	8,395.95					12.6186	21,870.43	8,435.93

^{*}Franking credit is estimated using 45 day qualified units. The estimation might not be accurate for preference shares and hedging arrangements.

Members Summary Report As at 30 June 2019

		Increas	es				Decre	eases			
Opening Balance	Contributions	Transfers In	Net Earnings	Insurance Proceeds	Pensions Paid	Contributions Tax	Taxes Paid	Benefits Paid/ Transfers Out	Insurance Premiums	Member Expenses	Closing Balance
Wayne Gale (Ag	e: 64)										
GALWAY00001P	- Account Based Pe	ension 4 - Tax Free:	: 39.69%								
425,935.17			36,056.45		160,350.00						301,641.6
GALWAY00002A	- Accumulation										
	100,000.00							100,000.00			
GALWAY00003P	- Account Based Pe	ension 3 - Tax Free:	: 31.68%								
GALWAY00004F	- Account Based Pe	ension - Tax Free: 1	7.22%								
	- Account Based Pe										
					5,000.00						103,152.2
GALWAY00005P 99,288.61		ension 2 - Tax Free:	: 100.00% 8,863.68		5,000.00						103,152.29
GALWAY00005P 99,288.61	- Account Based Pe	ension 2 - Tax Free:	: 100.00% 8,863.68		5,000.00 350.00						
GALWAY00005P 99,288.61	- Account Based Pe	ension 2 - Tax Free: ension 5 - Tax Free:	8,863.68 100.00%					100,000.00			100,596.0
GALWAY00005P 99,288.61 GALWAY00034P	- Account Based Per - Account Based Per - 100,000.00	ension 2 - Tax Free: ension 5 - Tax Free: 100,000.00	8,863.68 100.00% 946.04		350.00			100,000.00			100,596.0
GALWAY00005P 99,288.61 GALWAY00034P 525,223.78 Margaret Ann G	- Account Based Per - Account Based Per - 100,000.00	ension 2 - Tax Free: ension 5 - Tax Free: 100,000.00	8,863.68 100.00% 946.04		350.00			100,000.00			103,152.29 100,596.04 505,389.9 9

Members Summary Report As at 30 June 2019

	Increases				Decreases						
Opening Balance	Contributions	Transfers In	Net Earnings	Insurance Proceeds	Pensions Paid	Contributions Tax	Taxes Paid	Benefits Paid/ Transfers Out	Insurance Premiums	Member Expenses	Closing Balance
GALMAR00002A	- Accumulation										
	100,500.00							100,500.00			
GALMAR00003P	? - Account Based Pe	ension 2 - Tax Free:	100.00%								
GALMAR00004P	? - Account Based Pe	ension 3 - Tax Free:	96.87%								
GALMAR00005P	· - Account Based Pe	ension 4 - Tax Free:	100.00%								
99,289.14			8,895.21		4,000.00						104,184.35
GALMAR00056P	' - Account Based Pe	ension 5 - Tax Free:	100.00%								
		500.00	30.82		530.82						
GALMAR00057P	' - Account Based Pe	ension 6 - Tax Free:	100.00%								
		100,000.00	945.36		350.00						100,595.36
201,446.41	100,500.00	100,500.00	18,287.61		104,000.00			100,500.00			216,234.02
726,670.19	200,500.00	200,500.00	64,153.78		269,700.00			200,500.00			721,623.97

Wayne Gale

27 Yaldara Street

Carseldine, Queensland, 4034, Australia

Your Details

Date of Birth: 28/08/1954

Age: 64

Tax File Number: Provided

Date Joined Fund: 20/11/2008

Service Period Start Date: 04/01/1971

Date Left Fund:

Member Code: GALWAY00001P

Account Start Date 01/07/2017

Account Phase: Retirement Phase

Account Description: Account Based Pension 4

Nominated Beneficiaries

Margaret Ann Gale

Vested Benefits 301,641.62
Total Death Benefit 301,641.62

Current Salary 0.00
Previous Salary 0.00
Disability Benefit 0.00

Your Balance

Total Benefits 301,641.62

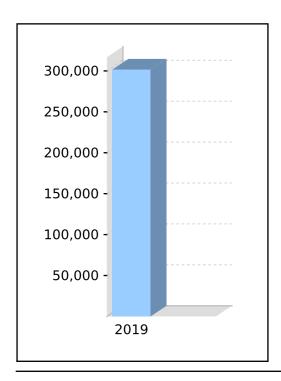
Preservation Components

Preserved (145,600.00) Unrestricted Non Preserved 447,241.62

Restricted Non Preserved

Tax Components

Tax Free (39.69%) 119,730.73 Taxable 181,910.89



Your Detailed Account Summary

This Year

Opening balance at 01/07/2018 425,935.17

Increases to Member account during the period

Employer Contributions

Personal Contributions (Concessional)
Personal Contributions (Non Concessional)

Government Co-Contributions

Other Contributions

Proceeds of Insurance Policies

Transfers In

Net Earnings 36,056.45

Internal Transfer In

Decreases to Member account during the period

Pensions Paid 160,350.00

Contributions Tax

Income Tax

No TFN Excess Contributions Tax

Excess Contributions Tax

Refund Excess Contributions

Division 293 Tax

Insurance Policy Premiums Paid

Management Fees

Member Expenses

Benefits Paid/Transfers Out

Superannuation Surcharge Tax

Internal Transfer Out

Closing balance at 30/06/2019

301,641.62

Wayne Gale

27 Yaldara Street

Carseldine, Queensland, 4034, Australia

Your Details

Date of Birth: 28/08/1954

Age: 64

Tax File Number: Provided

Date Joined Fund: 20/11/2008

Service Period Start Date: 04/01/1971

Date Left Fund:

Member Code: GALWAY00002A
Account Start Date 20/11/2008

Account Phase: Accumulation Phase

Account Description: Accumulation

Nominated Beneficiaries N/A

Vested Benefits

Total Death Benefit 0.00

Current Salary 0.00

Previous Salary 0.00

Disability Benefit 0.00

Your Balance

Total Benefits


Preservation Components

Preserved

Unrestricted Non Preserved Restricted Non Preserved

Tax Components

Tax Free Taxable



Your Detailed Account Summary

This Year

Opening balance at 01/07/2018

Increases to Member account during the period

Employer Contributions

Personal Contributions (Concessional)

Personal Contributions (Non Concessional) 100,000.00

Government Co-Contributions

Other Contributions

Proceeds of Insurance Policies

Transfers In

Net Earnings

Internal Transfer In

Decreases to Member account during the period

Pensions Paid

Contributions Tax

Income Tax

No TFN Excess Contributions Tax

Excess Contributions Tax

Refund Excess Contributions

Division 293 Tax

Insurance Policy Premiums Paid

Management Fees

Member Expenses

Benefits Paid/Transfers Out

Superannuation Surcharge Tax

Internal Transfer Out 100,000.00

Closing balance at 30/06/2019 0.00

Wayne Gale

27 Yaldara Street

Carseldine, Queensland, 4034, Australia

Ynı	ır	Det	alls

Date of Birth: 28/08/1954

Age: 64

Tax File Number: Provided

Date Joined Fund: 20/11/2008

Service Period Start Date: 04/01/1971

Date Left Fund:

Member Code: GALWAY00003P

Account Start Date 01/07/2017

Account Phase: Retirement Phase

Account Description: Account Based Pension 3

Nominated Beneficiaries

Margaret Ann Gale

Vested Benefits

Total Death Benefit 0.00

Current Salary 0.00

Previous Salary 0.00

Disability Benefit 0.00

Your Balance Total Benefits

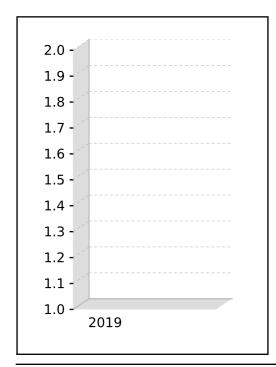
Preservation Components

Preserved (1,800.00) Unrestricted Non Preserved 1,800.00

Restricted Non Preserved

Tax Components

Tax Free (31.68%) 1.18
Taxable (1.18)



Your Detailed Account Summary

This Year

Opening balance at 01/07/2018

Increases to Member account during the period

Employer Contributions

Personal Contributions (Concessional)

Personal Contributions (Non Concessional)

Government Co-Contributions

Other Contributions

Proceeds of Insurance Policies

Transfers In

Net Earnings

Internal Transfer In

Decreases to Member account during the period

Pensions Paid

Contributions Tax

Income Tax

No TFN Excess Contributions Tax

Excess Contributions Tax

Refund Excess Contributions

Division 293 Tax

Insurance Policy Premiums Paid

Management Fees

Member Expenses

Benefits Paid/Transfers Out

Superannuation Surcharge Tax

Internal Transfer Out

Closing balance at 30/06/2019

0.00

Wayne Gale

27 Yaldara Street

Carseldine, Queensland, 4034, Australia

Your Details

28/08/1954

Margaret Ann Gale

0.00

Date of Birth:

64

Age: Tax File Number: Provided

Date Joined Fund: 20/11/2008

Service Period Start Date:

04/01/1971

Date Left Fund: Member Code:

GALWAY00004P

Account Start Date 01/07/2017

Account Phase: Retirement Phase

Account Description: **Account Based Pension** Vested Benefits Total Death Benefit 0.00 **Current Salary** 0.00 **Previous Salary** 0.00

Nominated Beneficiaries

Disability Benefit

Your Balance

Total Benefits

Preservation Components

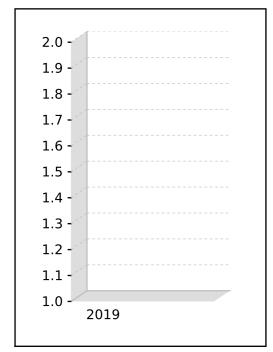
Preserved (31,941.58)

Unrestricted Non Preserved 31,941.58

Restricted Non Preserved

Tax Components

Tax Free (17.22%) (0.34)Taxable 0.34



Your Detailed Account Summary

This Year

01/07/2018 Opening balance at

Increases to Member account during the period

Employer Contributions

Personal Contributions (Concessional)

Personal Contributions (Non Concessional)

Government Co-Contributions

Other Contributions

Proceeds of Insurance Policies

Transfers In

Net Earnings

Internal Transfer In

Decreases to Member account during the period

Pensions Paid

Contributions Tax

Income Tax

No TFN Excess Contributions Tax

Excess Contributions Tax

Refund Excess Contributions

Division 293 Tax

Insurance Policy Premiums Paid

Management Fees

Member Expenses

Benefits Paid/Transfers Out

Superannuation Surcharge Tax

Internal Transfer Out

Closing balance at 30/06/2019 0.00

Members Statement

Wayne Gale

27 Yaldara Street

Carseldine, Queensland, 4034, Australia

Your Details

Date of Birth: 28/08/1954

64 Age: Tax File Number: Provided Date Joined Fund: 20/11/2008 Service Period Start Date: 04/01/1971

Date Left Fund:

Member Code: GALWAY00005P Account Start Date 25/06/2018 Account Phase: Retirement Phase Account Description: Account Based Pension 2 Nominated Beneficiaries

N/A

0.00

Vested Benefits 103,152.29

Total Death Benefit 103,152.29

Current Salary 0.00 **Previous Salary** 0.00 Disability Benefit

Your Balance

Total Benefits 103,152.29

Preservation Components

Preserved

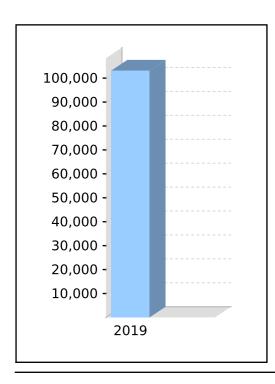
Unrestricted Non Preserved 103,152.29

Restricted Non Preserved

Tax Components

Tax Free (100.00%) 103,152.29

Taxable



Your Detailed Account Summary

This Year

01/07/2018 99,288.61 Opening balance at

Increases to Member account during the period

Employer Contributions

Personal Contributions (Concessional) Personal Contributions (Non Concessional)

Government Co-Contributions

Other Contributions

Proceeds of Insurance Policies

Transfers In

8,863.68 **Net Earnings**

Internal Transfer In

Decreases to Member account during the period

Pensions Paid 5,000.00

Contributions Tax

Income Tax

No TFN Excess Contributions Tax

Excess Contributions Tax

Refund Excess Contributions

Division 293 Tax

Insurance Policy Premiums Paid

Management Fees

Member Expenses

Benefits Paid/Transfers Out

Superannuation Surcharge Tax

Internal Transfer Out

Closing balance at 30/06/2019 103,152.29

Members Statement

Wayne Gale

27 Yaldara Street

Carseldine, Queensland, 4034, Australia

Your Details

Date of Birth: 28/08/1954

Age: 64

Tax File Number: Provided

Date Joined Fund: 20/11/2008

Service Period Start Date: 04/01/1971

Date Left Fund:

Member Code: GALWAY00034P

Account Start Date 31/05/2019

Account Phase: Retirement Phase

Account Description: Account Based Pension 5

Nominated Beneficiaries

Margaret Ann Gale

Vested Benefits 100,596.04
Total Death Benefit 100,596.04

Current Salary 0.00
Previous Salary 0.00
Disability Benefit 0.00

Your Balance

Total Benefits 100,596.04

Preservation Components

Preserved

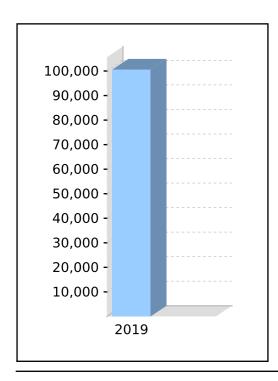
Unrestricted Non Preserved 100,596.04

Restricted Non Preserved

Tax Components

Tax Free (100.00%) 100,596.04

Taxable



Your Detailed Account Summary

This Year

Opening balance at 01/07/2018

Increases to Member account during the period

Employer Contributions

Personal Contributions (Concessional)
Personal Contributions (Non Concessional)

Government Co-Contributions

Other Contributions

Proceeds of Insurance Policies

Transfers In

Net Earnings 946.04
Internal Transfer In 100,000.00

Decreases to Member account during the period

Pensions Paid 350.00

Contributions Tax

Income Tax

No TFN Excess Contributions Tax

Excess Contributions Tax

Refund Excess Contributions

Division 293 Tax

Insurance Policy Premiums Paid

Management Fees

Member Expenses

Benefits Paid/Transfers Out

Superannuation Surcharge Tax

Internal Transfer Out

Closing balance at 30/06/2019

100,596.04

Margaret Ann Gale 27 Yaldara Street

Carseldine, Queensland, 4034, Australia

						• 1	
Y	\sim 1	ır	11	0	tつ	п	0
	LJL.	"	\boldsymbol{L}	•	ıa	ш	

Date of Birth: 07/11/1954

Age: 64

Tax File Number: Provided

Date Joined Fund: 20/11/2008

Service Period Start Date: 14/06/1977

Date Left Fund:

Member Code: GALMAR00001P

Account Start Date 07/11/2014

Account Phase: Retirement Phase

Account Description: Pension

Nominated Beneficiaries Wayne Gale
Vested Benefits 11,454.31
Total Death Benefit 11,454.31

Current Salary 0.00
Previous Salary 0.00
Disability Benefit 0.00

Your Balance

Total Benefits 11,454.31

Preservation Components

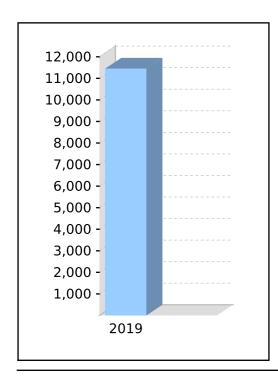
Preserved

Unrestricted Non Preserved 11,454.31

Restricted Non Preserved

Tax Components

Tax Free (32.09%) 3,675.69
Taxable 7,778.62



Your Detailed Account Summary

This Year

Opening balance at 01/07/2018 102,157.27

Increases to Member account during the period

Employer Contributions

Personal Contributions (Concessional)
Personal Contributions (Non Concessional)

Government Co-Contributions

Other Contributions

Proceeds of Insurance Policies

Transfers In

Net Earnings 8,416.22

Internal Transfer In

Decreases to Member account during the period

Pensions Paid 99,119.18

Contributions Tax

Income Tax

No TFN Excess Contributions Tax

Excess Contributions Tax

Refund Excess Contributions

Division 293 Tax

Insurance Policy Premiums Paid

Management Fees

Member Expenses

Benefits Paid/Transfers Out

Superannuation Surcharge Tax

Internal Transfer Out

Closing balance at 30/06/2019 11,454.31

Margaret Ann Gale

27 Yaldara Street

Carseldine, Queensland, 4034, Australia

Your Details

Date of Birth: 07/11/1954

Age: 64

Tax File Number: Provided

Date Joined Fund: 20/11/2008

Service Period Start Date: 14/06/1977

Date Left Fund:

Account Start Date

Member Code: GALMAR00002A

Account Phase: Accumulation Phase

20/11/2008

Account Description: Accumulation

Nominated Beneficiaries N/A

Vested Benefits

Total Death Benefit 0.00

Current Salary 0.00

Previous Salary 0.00

Disability Benefit 0.00

Your Balance

Total Benefits

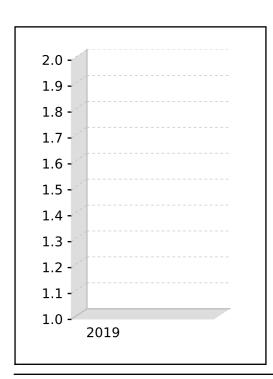
Preservation Components

Preserved

Unrestricted Non Preserved Restricted Non Preserved

Tax Components

Tax Free Taxable



Your Detailed Account Summary

This Year

Opening balance at 01/07/2018

Increases to Member account during the period

Employer Contributions

Personal Contributions (Concessional)

Personal Contributions (Non Concessional) 100,000.00
Government Co-Contributions 500.00

Other Contributions

Proceeds of Insurance Policies

Transfers In
Net Earnings

Internal Transfer In

Decreases to Member account during the period

Pensions Paid
Contributions Tax
Income Tax

No TFN Excess Contributions Tax

Excess Contributions Tax
Refund Excess Contributions

Division 293 Tax

Insurance Policy Premiums Paid

Management Fees
Member Expenses
Benefits Paid/Transfers Out
Superannuation Surcharge Tax

Internal Transfer Out 100,500.00

Closing balance at 30/06/2019 0.00

Margaret Ann Gale

27 Yaldara Street

Carseldine, Queensland, 4034, Australia

Your Details

07/11/1954

Wayne Gale

0.00

0.00

0.00

0.00

Date of Birth:

Age:

64

Tax File Number:

Provided

Date Joined Fund:

20/11/2008

Service Period Start Date:

14/06/1977

Date Left Fund: Member Code:

GALMAR00003P

Account Start Date

01/07/2017

Account Phase:

Retirement Phase

Account Description:

Account Based Pension 2

Your Detailed Account Summary

01/07/2018

This Year

Preservation Components

(1.800.00)

Unrestricted Non Preserved

1,800.00 **Employer Contributions**

Restricted Non Preserved

Opening balance at

Nominated Beneficiaries

Vested Benefits

Current Salary

Previous Salary

Disability Benefit

Total Death Benefit

Tax Components

Personal Contributions (Concessional) Personal Contributions (Non Concessional)

Increases to Member account during the period

Tax Free (100.00%)

Government Co-Contributions

Other Contributions

Proceeds of Insurance Policies

Transfers In

Net Earnings

Internal Transfer In

Decreases to Member account during the period

Pensions Paid Contributions Tax

Income Tax

No TFN Excess Contributions Tax

Excess Contributions Tax

Refund Excess Contributions

Division 293 Tax

Insurance Policy Premiums Paid

Management Fees

Member Expenses

Benefits Paid/Transfers Out

Superannuation Surcharge Tax

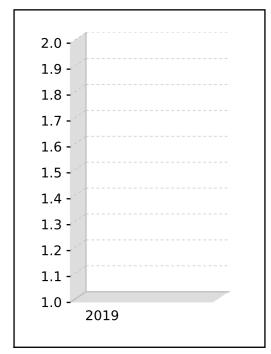
Internal Transfer Out

Closing balance at 30/06/2019 0.00

Your Balance **Total Benefits**

Preserved

Taxable



Margaret Ann Gale

27 Yaldara Street

Carseldine, Queensland, 4034, Australia

١.	•						• 1	
v	്റ	111	rı	۱)	פ	ro	п	

Date of Birth: 07/11/1954

Age: 64

Tax File Number: Provided

Date Joined Fund: 20/11/2008

Service Period Start Date: 14/06/1977

Date Left Fund:

Member Code: GALMAR00004P
Account Start Date 01/07/2017
Account Phase: Retirement Phase

Account Description: Account Based Pension 3

Nominated Beneficiaries

Wayne Gale

Vested Benefits

Total Death Benefit 0.00

Current Salary 0.00

Previous Salary 0.00

Disability Benefit 0.00

Your Balance Total Benefits

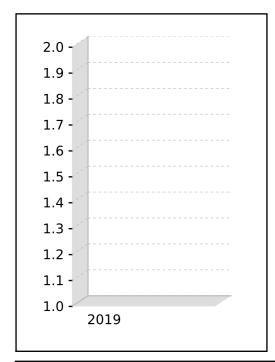
Preservation Components

Preserved

Unrestricted Non Preserved Restricted Non Preserved

Tax Components

Tax Free (96.87%) (0.39)
Taxable 0.39



Your Detailed Account Summary

This Year

Opening balance at 01/07/2018

Increases to Member account during the period

Employer Contributions

Personal Contributions (Concessional)

Personal Contributions (Non Concessional)

Government Co-Contributions

Other Contributions

Proceeds of Insurance Policies

Transfers In

Net Earnings

Internal Transfer In

Decreases to Member account during the period

Pensions Paid

Contributions Tax

Income Tax

No TFN Excess Contributions Tax

Excess Contributions Tax

Refund Excess Contributions

Division 293 Tax

Insurance Policy Premiums Paid

Management Fees

Member Expenses

Benefits Paid/Transfers Out

Superannuation Surcharge Tax

Internal Transfer Out

Closing balance at 30/06/2019

0.00

Margaret Ann Gale 27 Yaldara Street

Carseldine, Queensland, 4034, Australia

Your Details

Date of Birth: 07/11/1954

Age: 64

Tax File Number: Provided

Date Joined Fund: 20/11/2008

Service Period Start Date: 14/06/1977

Date Left Fund:

Member Code: GALMAR00005P

Account Start Date 25/06/2018

Account Phase: Retirement Phase

Account Description: Account Based Pension 4

Nominated Beneficiaries

N/A

Vested Benefits 104,184.35
Total Death Benefit 104,184.35

Current Salary 0.00
Previous Salary 0.00
Disability Benefit 0.00

Your Balance

Total Benefits 104,184.35

Preservation Components

Preserved

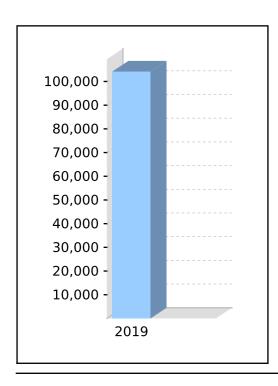
Unrestricted Non Preserved 104,184.35

Restricted Non Preserved

Tax Components

Tax Free (100.00%) 104,184.35

Taxable



Your Detailed Account Summary

This Year

Opening balance at 01/07/2018 99,289.14

Increases to Member account during the period

Employer Contributions

Personal Contributions (Concessional)
Personal Contributions (Non Concessional)

Government Co-Contributions

Other Contributions

Proceeds of Insurance Policies

Transfers In

Net Earnings 8,895.21

Internal Transfer In

Decreases to Member account during the period

Pensions Paid 4,000.00

Contributions Tax

Income Tax

No TFN Excess Contributions Tax

Excess Contributions Tax

Refund Excess Contributions

Division 293 Tax

Insurance Policy Premiums Paid

Management Fees

Member Expenses

Benefits Paid/Transfers Out

Superannuation Surcharge Tax

Internal Transfer Out

Closing balance at 30/06/2019

104,184.35

Margaret Ann Gale

27 Yaldara Street

Carseldine, Queensland, 4034, Australia

Your Details

07/11/1954

Wayne Gale

0.00

0.00

0.00

0.00

Date of Birth:

Age: 64

Tax File Number: Provided

Date Joined Fund: 20/11/2008

14/06/1977 Service Period Start Date:

Date Left Fund: Member Code:

GALMAR00056P

Account Start Date 09/08/2018

Account Phase: Retirement Phase

Account Description: Account Based Pension 5

Your Balance

Total Benefits

Preservation Components

Preserved

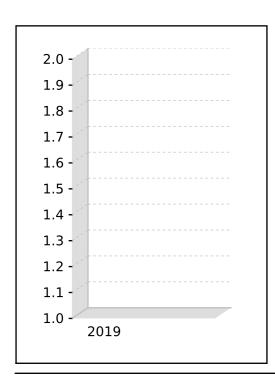
Unrestricted Non Preserved

Restricted Non Preserved

Tax Components

Tax Free (100.00%)

Taxable



Your Detailed Account Summary

This Year

0.00

01/07/2018 Opening balance at

Nominated Beneficiaries

Vested Benefits

Current Salary

Previous Salary

Disability Benefit

Total Death Benefit

Increases to Member account during the period

Employer Contributions

Personal Contributions (Concessional)

Personal Contributions (Non Concessional)

Government Co-Contributions

Other Contributions

Proceeds of Insurance Policies

Transfers In

Net Earnings 30.82

Internal Transfer In 500.00

Decreases to Member account during the period

Pensions Paid 530.82

Contributions Tax

Income Tax

No TFN Excess Contributions Tax

Excess Contributions Tax

Refund Excess Contributions

Division 293 Tax

Insurance Policy Premiums Paid

Management Fees

Member Expenses

Benefits Paid/Transfers Out

Superannuation Surcharge Tax

Internal Transfer Out

Closing balance at 30/06/2019

Margaret Ann Gale 27 Yaldara Street

Carseldine, Queensland, 4034, Australia

Your Details

Date of Birth: 07/11/1954

Age: 64

Tax File Number: Provided

Date Joined Fund: 20/11/2008

Service Period Start Date: 14/06/1977

Date Left Fund:

Member Code: GALMAR00057P

Account Start Date 31/05/2019

Account Phase: Retirement Phase

Account Description: Account Based Pension 6

Nominated Beneficiaries Wayne Gale

Vested Benefits 100,595.36

Total Death Benefit 100,595.36

Current Salary 0.00

Previous Salary 0.00

0.00

Your Balance

Total Benefits 100,595.36

Preservation Components

Preserved

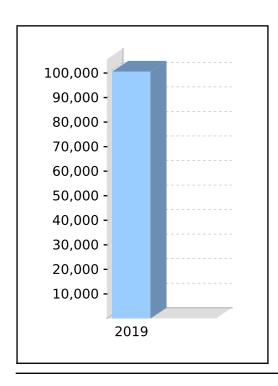
Unrestricted Non Preserved 100,595.36

Restricted Non Preserved

Tax Components

Tax Free (100.00%) 100,595.36

Taxable



Your Detailed Account Summary

This Year

Opening balance at 01/07/2018

Increases to Member account during the period

Employer Contributions

Disability Benefit

Personal Contributions (Concessional)
Personal Contributions (Non Concessional)

Government Co-Contributions

Other Contributions

Proceeds of Insurance Policies

Transfers In

Net Earnings 945.36
Internal Transfer In 100,000.00

Decreases to Member account during the period

Pensions Paid 350.00

Contributions Tax

Income Tax

No TFN Excess Contributions Tax

Excess Contributions Tax

Refund Excess Contributions

Division 293 Tax

Insurance Policy Premiums Paid

Management Fees

Member Expenses

Benefits Paid/Transfers Out

Superannuation Surcharge Tax

Internal Transfer Out

Closing balance at 30/06/2019

100,595.36

Pension Summary Report

As at 30/06/2019

Member Name : Gale, Wayne

Member Age: 64* (Date of Birth: 28/08/1954)

Member Code	Pension Type	Pension Start Date	Tax Free	Min / PF	Minimum	Maximum	Gross Pension Payments	PAYG	Net Pension Payment	Amount to reach Minimum
GALWAY 00001P	Account Based Pension	29/08/2014	39.69%	4.00%	\$17,040.00	N/A	\$160,350.00	\$0.00	\$160,350.00	NIL
GALWAY 00003P	Account Based Pension	01/07/2015	31.68%	4.00%	\$0.00	N/A	\$0.00	\$0.00	\$0.00	NIL
GALWAY 00004P	Account Based Pension	01/07/2017	17.22%	4.00%	\$0.00	N/A	\$0.00	\$0.00	\$0.00	NIL
GALWAY 00005P	Account Based Pension	25/06/2018	100.00	4.00%	\$3,970.00	N/A	\$5,000.00	\$0.00	\$5,000.00	NIL
GALWAY 00034P	Account Based Pension	31/05/2019	100.00	4.00%	\$340.00	N/A	\$350.00	\$0.00	\$350.00	NIL
					\$21,350.00	\$0.00	\$165,700.00	\$0.00	\$165,700.00	\$0.00

Member Name : Gale, Margaret Ann

Member Age: 64* (Date of Birth: 07/11/1954)

Member	Pension	Pension	Tax	Min /	Minimum	Maximum	Gross	PAYG	Net Pension	Amount to

Pension Summary Report As at 30/06/2019

Code	Туре	Start Date	Free	PF			Pension Payments		Payment	reach Minimum
GALMAR 00001P	Account Based Pension	07/11/2014	32.09%	4.00%	\$4,090.00	N/A	\$99,119.18	\$0.00	\$99,119.18	NIL
GALMAR 00003P	Account Based Pension	01/07/2015	100.00	4.00%	\$0.00	N/A	\$0.00	\$0.00	\$0.00	NIL
GALMAR 00004P	Account Based Pension	01/07/2017	96.87%	4.00%	\$0.00	N/A	\$0.00	\$0.00	\$0.00	NIL
						·				
GALMAR 00005P	Account Based Pension	25/06/2018	100.00	4.00%	\$3,970.00	N/A	\$4,000.00	\$0.00	\$4,000.00	NIL
	1	-	1	1			-		•	-
GALMAR 00056P	Account Based Pension	09/08/2018	100.00	4.00%	\$20.00	N/A	\$530.82	\$0.00	\$530.82	NIL
		·			·		·			
GALMAR 00057P	Account Based Pension	31/05/2019	100.00	4.00%	\$340.00	N/A	\$350.00	\$0.00	\$350.00	NIL
					\$8,420.00	\$0.00	\$104,000.00	\$0.00	\$104,000.00	\$0.00
Γotal :										
i otai .					\$29,770.00	\$0.00	\$269,700.00	\$0.00	\$269,700.00	\$0.00

^{*}Age as at 01/07/2018 or pension start date for new pensions.

Statement of Taxable Income

For the year ended 30 June 2019

	2019
Benefits accrued as a result of operations	(13,442.17)
Less	(13,442.17)
Increase in MV of investments	24.092.00
	34,082.09
Exempt current pension income	32,525.00
Realised Accounting Capital Gains	(21,280.93)
Accounting Trust Distributions	20,247.69
Non Taxable Contributions	200,500.00
	266,073.85
Add	
SMSF non deductible expenses	421.00
Pension Payments	269,700.00
Franking Credits	8,395.95
	278,516.95
SMSF Annual Return Rounding	(1.93)
Taxable Income or Loss	(1,001.00)
Income Tax on Taxable Income or Loss	0.00
Less	
Franking Credits	8,395.95
CURRENT TAX OR REFUND	(8,395.95)
Supervisory Levy	259.00
AMOUNT DUE OR REFUNDABLE	(8,136.95)

^{*} Distribution tax components review process has not been completed for the financial year.

Create Entries Report

For the period 31 May 2019 to 30 June 2019

ate Entries Financial Year Summary 01 July 2018 - 30 June 2019	
Total Profit	Amount
Income	257,680.49
Less Expense	271,122.66
Total Profit	(13,442.17)
Tax Summary	Amount
Fund Tax Rate	15.00 %
Total Profit	(13,442.17)
Less Permanent Differences	34,082.09
Less Timing Differences	0.00
Less Exempt Pension Income	32,525.00
Less Other Non Taxable Income	(69,200.00)
Less LIC Deductions	0.00
Add SMSF Non Deductible Expenses	421.00
Add Other Non Deductible Expenses	0.00
Add Total Franking/Foreign/TFN/FRW Credits	8,395.95
Less Realised Accounting Capital Gains	(21,280.93)
Less Accounting Trust Distributions	20,247.69
Less Tax Losses Deducted	0.00
Add SMSF Annual Return Rounding	(1.93)
Taxable Income	(1,001.00)
Income Tax on Taxable Income or Loss	0.00
Profit/(Loss) Available for Allocation	Amount
Total Available Profit	55,757.83
Franking Credits	8,395.95
TFN Credits	0.00
Foreign Credits	0.00
FRW Credits	0.00
Total	64,153.78
Income Tax Expense Available for Allocation	Amount
Total Income Tax Expense Allocation	0.00
Calculation of Non Deductible Expense Percentage(s)	Amount

Calculation of Non Deductible Expense Percentage(s)	Amount
General Expense Calculation	
Total Member Contributions	200,500.00
Gross Interest	2,921.00
Unfranked Dividend	1,619.00
Franked Dividend	19,590.00
Dividend Franking Credit	8,395.00
Less exempt pension income	32,525.00
Total Assessable Income (A)	200,500.00
Total Assessable Income	200,500.00
Exempt Pension Income	32,525.00
Total Income (B)	233,025.00
Non Deductible Gen Exp% = 1-(A/B)	
Non Deductible General Expense Percentage	13.958%
Investment Expense Calculation	
Gross Interest	2,921.00
Unfranked Dividend	1,619.00
Franked Dividend	19,590.00
Dividend Franking Credit	8,395.00
Total Investment Income (B)	32,525.00
Less Non-Assessable Investment Income	32,525.00
Total Investment Assessable Income (A)	0.00
Non Deductible Inv Exp% = 1-(A/B)	
Non-Deductible Investment Expense Percentage	100.000%

Final Segment 1 from 31 May 2019 to 30 June 2019

207,185.08		Income
202,793.70		Less Expense
4,391.38		Total Profit
Amount		Create Entries Summary
15.00 %		Fund Tax Rate
4,391.38		Total Profit
(3,136.02)		Less Permanent Differences
0.00		Less Timing Differences
645.43		Less Exempt Pension Income
(2,400.00)		Less Other Non Taxable Income
54.95		Add SMSF Non Deductible Expenses
0.00		Add Other Non Deductible Expenses
0.00	lits	Add Total Franking/Foreign/TFN/FRW Cred
9,104.17		Less Realised Accounting Capital Gains
571.50		Less Accounting Trust Distributions
0.00		Less Tax Losses Deducted
338.75		Add Taxable Income Adjustment
0.00		Taxable Income
0.00		Income Tax on Taxable Income or Loss
Amount	Weighting%	Member Weighted Balance Summary
299,671.33	41.86	Wayne Gale(GALWAY00001P)
0.00	0.00	Wayne Gale(GALWAY00002A)
0.00	0.00	Wayne Gale(GALWAY00003P)
0.00	0.00	Wayne Gale(GALWAY00004P)
102,182.48	14.28	Wayne Gale(GALWAY00005P)
99,706.45	13.93	Wayne Gale(GALWAY00034P)
11,346.33	1.59	Margaret Ann Gale(GALMAR00001P)
0.00	0.00	Margaret Ann Gale(GALMAR00002A)
0.00	0.00	Margaret Ann Gale(GALMAR00003P)
0.00	0.00	Margaret Ann Gale(GALMAR00004P)
103,205.03	14.42	Margaret Ann Gale(GALMAR00005P)
0.00	0.00	Margaret Ann Gale(GALMAR00056P)
99,650.00	13.92	Margaret Ann Gale(GALMAR00057P)
		Profit/(Loss) Available for Allocation
6,791.38		Total Available Profit
0.00		Franking Credits
0.00		TFN Credits
0.00		FRW Credits
6,791.38		Total
Amount	Weighting%	Allocation to Members

Allocation to Members	Weighting%	Amount
Wayne Gale(GALWAY00001P)	41.86	2,842.87
Wayne Gale(GALWAY00002A)	0.00	0.00
Wayne Gale(GALWAY00003P)	0.00	0.00
Wayne Gale(GALWAY00004P)	0.00	0.00
Wayne Gale(GALWAY00005P)	14.28	969.81
Wayne Gale(GALWAY00034P)	13.93	946.04
Margaret Ann Gale(GALMAR00001P)	1.59	107.98
Margaret Ann Gale(GALMAR00002A)	0.00	0.00
Margaret Ann Gale(GALMAR00003P)	0.00	0.00
Margaret Ann Gale(GALMAR00004P)	0.00	0.00
Margaret Ann Gale(GALMAR00005P)	14.42	979.32
Margaret Ann Gale(GALMAR00056P)	0.00	0.00
Margaret Ann Gale(GALMAR00057P)	13.92	945.36
Accumulation Weighted Balance Summary	Weighting%	Amount
Wayne Gale(GALWAY00001P)	41.86	299,671.33
Wayne Gale(GALWAY00002A)	0.00	0.00
Wayne Gale(GALWAY00003P)	0.00	0.00
Wayne Gale(GALWAY00004P)	0.00	0.00
Wayne Gale(GALWAY00005P)	14.28	102,182.48
Wayne Gale(GALWAY00034P)	13.93	99,706.45
Margaret Ann Gale(GALMAR00001P)	1.59	11,346.33
Margaret Ann Gale(GALMAR00002A)	0.00	0.00
Margaret Ann Gale(GALMAR00003P)	0.00	0.00
Margaret Ann Gale(GALMAR00004P)	0.00	0.00
Margaret Ann Gale(GALMAR00005P)	14.42	103,205.03
Margaret Ann Gale(GALMAR00056P)	0.00	0.00
Margaret Ann Gale(GALMAR00057P)	13.92	99,650.00
Income Tax Expense Available for Allocation		Amount
Total Income Tax Expense Allocation		0.00
Allocation to Members	Weighting%	Amount
Wayne Gale(GALWAY00001P)	41.86	0.00
Wayne Gale(GALWAY00002A)	0.00	0.00
Wayne Gale(GALWAY00003P)	0.00	0.00
Wayne Gale(GALWAY00004P)	0.00	0.00
Wayne Gale(GALWAY00005P)	14.28	0.00
Wayne Gale(GALWAY00034P)	13.93	0.00
Margaret Ann Gale(GALMAR00001P)	1.59	0.00
Margaret Ann Gale(GALMAR00002A)	0.00	0.00
Margaret Ann Gale(GALMAR00003P)	0.00	0.00
Margaret Ann Gale(GALMAR00004P)	0.00	0.00
Margaret Ann Gale(GALMAR00005P)	14.42	0.00
Margaret Ann Gale(GALMAR00056P)	0.00	0.00
Margaret Ann Gale(GALMAR00057P)	13.92	0.00

Calculation of c	laily membe	r weighted balances		
Wayne Gale (G	ALWAY0000	1P)		
Member Balance	<u>2</u>			
01/07/2018	50010	Opening Balance	400,848.75	400,848.75
31/05/2019	54160	Pensions Paid	(100,000.00)	(100,000.00)
05/06/2019	54160	Pensions Paid	(850.00)	(712.90)
19/06/2019	54160	Pensions Paid	(1,200.00)	(464.52)
		Total Amount (Weighted)		299,671.33
Wayne Gale (G	ALWAY0000	2A)		
Member Balance	<u> </u>			
01/07/2018	50010	Opening Balance	0.00	0.00
31/05/2019	52420	Contributions	100,000.00	100,000.00
31/05/2019	57100	Internal Transfers Out	(100,000.00)	(100,000.00)
		Total Amount (Weighted)		0.00
Wayne Gale (G	ALWAY0000	3P)		
Member Balance	<u> </u>			
01/07/2018	50010	Opening Balance	0.00	0.00
		Total Amount (Weighted)		0.00
Wayne Gale (G	ALWAY0000	4P)		
Member Balance	<u> </u>			
01/07/2018	50010	Opening Balance	0.00	0.00
		Total Amount (Weighted)		0.00
Wayne Gale (G	ALWAY0000	5P)		
Member Balance	<u> </u>			
01/07/2018	50010	Opening Balance	102,182.48	102,182.48
		Total Amount (Weighted)		102,182.48
Wayne Gale (G	ALWAY0003	4P)		
Member Balance	2			
01/07/2018	50010	Opening Balance	0.00	0.00
31/05/2019	56100	Internal Transfers In	100,000.00	100,000.00
05/06/2019	54160	Pensions Paid	(350.00)	(293.55)
		Total Amount (Weighted)		99,706.45
Margaret Ann G	ale (GALMA	R00001P)		
Member Balance	<u> </u>			

110,465.51

(99,119.18)

110,465.51

(99,119.18)

11,346.33

01/07/2018

31/05/2019

50010

54160

Opening Balance

Total Amount (Weighted)

Pensions Paid

Calculation of daily member weighted balances Margaret Ann Gale (GALMAR00002A) Member Balance 01/07/2018 50010 Opening Balance 0.00 0.00 31/05/2019 100,000.00 100,000.00 52420 Contributions 31/05/2019 57100 Internal Transfers Out (100,000.00)(100,000.00) **Total Amount (Weighted)** 0.00 Margaret Ann Gale (GALMAR00003P) Member Balance 01/07/2018 50010 0.00 Opening Balance 0.00 **Total Amount (Weighted)** 0.00 Margaret Ann Gale (GALMAR00004P) Member Balance 01/07/2018 50010 Opening Balance 0.00 0.00 **Total Amount (Weighted)** 0.00 Margaret Ann Gale (GALMAR00005P) Member Balance 01/07/2018 50010 103,205.03 Opening Balance 103,205.03 **Total Amount (Weighted)** 103,205.03 Margaret Ann Gale (GALMAR00056P) Member Balance 01/07/2018 50010 Opening Balance 530.82 530.82 31/05/2019 Pensions Paid (530.82)54160 (530.82)**Total Amount (Weighted)** 0.00 Margaret Ann Gale (GALMAR00057P) Member Balance

		Total Amount (Weighted)		99,650.00
31/05/2019	54160	Pensions Paid	(350.00)	(350.00)
31/05/2019	56100	Internal Transfers In	100,000.00	100,000.00
01/07/2018	50010	Opening Balance	0.00	0.00
	100			

Calculation of Net Capital Gains

0.00
0.00
0.00
0.00
0.00
0.00
0.00

Total CGT Discount Applied	0.00
Capital Gain /(Losses carried forward)	0.00
CGT allocated in prior segments	0.00
Allocations of Net Capital Gains to Pools	
Capital Gain Proportion - Unsegregated Pool (0/0)=100.00%	0.00
Foreign Tax Offset Calculations	
Segment 31 May 2019 to 30 June 2019	
Claimable FTO - Deemed Segregation	0.00
Claimable FTO	0.00
Total Claimable Foreign Credits for the Year	0.00
Foreign Tax Offset (Label C1)	0.00
Applied/Claimed FTO	0.00
Allocations of Foreign Tax Offset to Members	
Wayne Gale(GALWAY00001P) - 100.00 %	0.00
Wayne Gale(GALWAY00002A) - 0.00 %	0.00
Wayne Gale(GALWAY00003P) - 0.00 %	0.00
Wayne Gale(GALWAY00004P) - 0.00 %	0.00
Wayne Gale(GALWAY00005P) - 0.00 %	0.00
Wayne Gale(GALWAY00034P) - 0.00 %	0.00
Margaret Ann Gale(GALMAR00001P) - 0.00 %	0.00
Margaret Ann Gale(GALMAR00002A) - 0.00 %	0.00
Margaret Ann Gale(GALMAR00003P) - 0.00 %	0.00
Margaret Ann Gale(GALMAR00004P) - 0.00 %	0.00
Margaret Ann Gale(GALMAR00005P) - 0.00 %	0.00
Margaret Ann Gale(GALMAR00056P) - 0.00 %	0.00
Margaret Ann Gale(GALMAR00057P) - 0.00 %	0.00
Total Foreign Tax Offset Allocated to Members	0.00

Self-managed superannuation fund annual return 2019

Onl his	ly self-managed superannuation funds (SMSFs) can complete as annual return. All other funds must complete the Fund ome tax return 2019 (NAT 71287). The Self-managed superannuation fund annual return instructions 2019 (NAT 71606) (the instructions) can assist you to complete this annual return. The SMSF annual return cannot be used to notify us of a change in fund membership. You must update fund details via ABR.gov.au or complete the Change of details for superannuation entities form (NAT 3036).	■ Print clear ■ Use BLOC \$ M / ■ Place X Postal Austra GPO I [inser of you For ex Austra GPO I	rete this annual return Ity, using a BLACK pen only. CK LETTERS and print one characy In ALL applicable boxes. address for annual returns: alian Taxation Office Box 9845 It the name and postcode Ir capital city] ample; alian Taxation Office Box 9845 EY NSW 2001	ter per box.
Se	ection A: Fund information Tax file number (TFN)		To assist processing, write the function of the formula 2.5.7 and 0.	und's TFN at
1	The ATO is authorised by law to request your TFN. You are the chance of delay or error in processing your annual returns.			t could increase
2	Name of self-managed superannuation fund (SMSF))		
3	Australian business number (ABN) (if applicable)			
3 4	Australian business number (ABN) (if applicable) Current postal address			
			State/territory	Postcode
	Current postal address	A No	State/territory Yes	Postcode

6 SMSF auditor

Auditor's name

Title: Mr Mrs Miss Ms Other

Family name

First given name Other given names

SMSF Auditor Number Auditor's phone number

Postal address

Suburb/town State/territory Postcode

Date audit was completed f A m A m Month m Year

Was Part A of the audit report qualified?

B No
Yes

Was Part B of the audit report qualified? C No Yes

If the audit report was qualified, have the reported issues been rectified?

7 Electronic funds transfer (EFT)

We need your self-managed super fund's financial institution details to pay any super payments and tax refunds owing to you.

A Fund's financial institution account details

This account is used for super contributions and rollovers. Do not provide a tax agent account here.

Fund BSB number Fund account number

Fund account name

I would like my tax refunds made to this account. Go to C.

B Financial institution account details for tax refunds

This account is used for tax refunds. You can provide a tax agent account here.

BSB number Account number

Account name

C Electronic service address alias

Provide the electronic service address alias (ESA) issued by your SMSF messaging provider. (For example, SMSFdataESAAlias). See instructions for more information.

8	State	us of SM	SF	Australian sup	perannuatio	n fund	A No	Yes	Fund benefit s	structure	B Coo
				d trust deed allo ent's Super Co Low Income	-contributic	n and	C No	Yes			
9	Was	the fund	l wound	up during th		year?	Month	Year	Have all tax lodgi	ment	
	No	Yes	If yes, which	provide the date the fund was w	e on round up	/	/		and pay obligations been	ment N.	Yes
10	Exer	npt curre	ent pens	ion income							
	Did the fund pay retirement phase superannuation income stream benefits to one or more members in the income year?										
	To claim a tax exemption for current pension income, you must pay at least the minimum benefit payment under the law Record exempt current pension income at Label A.										
	No Go to Section B: Income.										
	Yes	Exemp	pt current	pension incom	ne amount	A \$					
	Which method did you use to calculate your exempt current pension income?										
			Se	gregated asset	ts method	В					
			Unse	egregated asset	ts method	c)	Was an ac	ctuarial cert	ficate obtained?	Yes	
	Did the fund have any other income that was assessable?										
	E Yes Go to Section B: Income.										
	N	lo Ch	noosing 'No Section	No' means that on C: Deductio	you do not ns and non	have ar -deduct	ny assessa tible expens	ole income, ses. (Do no	including no-TFN quo t complete Section B:	oted contrib Income.)	outions.
		•		claim any tax Income tax ca							

Section B: Income

Do not complete this section if all superannuation interests in the SMSF were supporting superannuation income streams in the retirement phase for the **entire year**, there was **no** other income that was assessable, and you **have not** realised a deferred notional gain. If you are entitled to claim any tax offsets, you can record these at Section D: Income tax calculation statement.

riotional gain in jourano oritin	nous to oran in an in	ian onooio, you o	arricoord tricoc at Cootlori B. Iricon	io table dandardarioni diatorinonia
11 Income Did you have a capi (CGT) event durir		i No Yes	If the total capital loss or total capital \$10,000 or you elected to use to 2017 and the deferred notional complete and attach a Capital (the transitional CGT relief in gain has been realised,
	u applied an n or rollover?	No Yes	Code	
		Net capital	gain A \$	
Gross rer	nt and other leasi	ing and hiring inc	ome B \$	
		Gross inte	rest C\$	
	Forestry	managed investr scheme inc		
Gross foreign inc	come			Loss
D1 \$		Net foreign inc	ome D \$	
Australian franking	credits from a Ne	ew Zealand com	pany E \$	
		Transfers foreign fu		Number
,	Gr	ross payments w ABN not qu		
Calculation of assessable Assessable employer co		Gross distribution		Loss
R1 \$		*Unfranked divid	end ount J \$	
plus Assessable personal co	ontributions	*Franked divid		
plus #*No-TFN-quoted cor	ntributions	*Dividend fran		
R3 \$ (an amount must be include	,	*Gross distribut	rust M ¢	Code
less Transfer of liability to life company or PS		Assess contribut (R1 plu plus R3 les	able ons s R \$	
Calculation of non-arm's ke *Net non-arm's length private co	•	*Other inc	ome \$ \$	Code
plus*Net non-arm's length trus	st distributions	*Assessable inc due to changed status of	tax T \$	
plus *Net other non-arm's ler	0	Net non-a length inc (subject to 45% tax (U1 plus U2 plus	ome II d	
#This is a mandatory label.		GROSS INCO		Loss
*If an amount is entered at this label,	Exempt cu	rrent pension inc	ome Y \$	
check the instructions to ensure the correct tax treatment has been applied.		SSESSABLE ME (W less Y)	\$	Loss

Page 4

Section C: Deductions and non-deductible expenses

TOTAL DEDUCTIONS

label.

12 Deductions and non-deductible expenses

Under 'Deductions' list all expenses and allowances you are entitled to claim a deduction for. Under 'Non-deductible expenses', list all other expenses or normally allowable deductions that you cannot claim as a deduction (for example, all expenses related to exempt current pension income should be recorded in the 'Non-deductible expenses' column).

	DEDUCTIONS	NON-DEDUCTIBLE EXPENSES
Interest expenses within Australia	A1 \$	A2 \$
Interest expenses overseas	B1 \$	B2 \$
Capital works expenditure	D1 \$	D2 \$
Decline in value of depreciating assets	E1 \$	E2 \$
Insurance premiums – members	F1 \$	F2 \$
Death benefit increase	G1 \$	
SMSF auditor fee	H1 \$	H2 \$
Investment expenses	I1 \$	12 \$
Management and administration expenses	J1 \$	J2 \$
Forestry managed investment scheme expense	U1 \$	U2 \$
Other amounts	L1\$	L2 \$
Tax losses deducted	M1 \$	
	TOTAL DEDUCTIONS	TOTAL NON-DEDUCTIBLE EXPENSES
	N\$	Y\$
	(Total A1 to M1)	(Total A2 to L2)
	*TAXABLE INCOME OR LOSS	Loss TOTAL SMSF EXPENSES
	o \$	Z\$
#This is a mandatory	(TOTAL ASSESSABLE INCOME less	(N plus Y)

Section D: Income tax calculation statement

#Important:

Section B label R3, Section C label O and Section D labels A,T1, J, T5 and I are mandatory. If you leave these labels blank, you will have specified a zero amount.

13 Calculation statement

Please refer to the Self-managed superannuation fund annual return instructions 2019 on how to complete the calculation statement.

#Taxable income A\$

(an amount must be included even if it is zero)

#Tax on taxable income T1 \$

(an amount must be included even if it is zero)

#Tax on no-TFN-quoted contributions

(an amount must be included even if it is zero)

Gross tax **B** \$

(T1 plus J)

Foreign income tax offset

C1 \$

Rebates and tax offsets

Non-refundable non-carry forward tax offsets

C2 \$

(C1 plus C2)

SUBTOTAL 1

T2\$

(B less C - cannot be less than zero)

Early stage venture capital limited partnership tax offset

D1\$

Early stage venture capital limited partnership tax offset carried forward from previous year

D2\$

Early stage investor tax offset

D3\$

Early stage investor tax offset carried forward from previous year

D4\$

Non-refundable carry forward tax offsets

D\$

(D1 plus D2 plus D3 plus D4)

SUBTOTAL 2

T3 \$

(T2 less D - cannot be less than zero)

Complying fund's franking credits tax offset

E1\$

No-TFN tax offset

E2\$

National rental affordability scheme tax offset

E3\$

Exploration credit tax offset Refundable tax offsets

E4\$

E\$

(E1 plus E2 plus E3 plus E4)

*TAX PAYABLE **T5** \$

(T3 less E – cannot be less than zero)

Section 102AAM interest charge

G\$

Credit for interest on early payments – amount of interest

H1\$

Credit for tax withheld – foreign resident withholding (excluding capital gains)

H2\$

Credit for tax withheld – where ABN or TFN not quoted (non-individual)

H3\$

Credit for TFN amounts withheld from payments from closely held trusts

H5\$

Credit for interest on no-TFN tax offset

H6\$

Credit for foreign resident capital gains withholding amounts

H8\$

Eligible credits

H\$

(H1 plus H2 plus H3 plus H5 plus H6 plus H8)

*Tax offset refunds

(Remainder of refundable tax offsets)

1\$

(unused amount from label **E** – an amount must be included even if it is zero)

PAYG instalments raised

K\$

Supervisory levy

L\$

Supervisory levy adjustment for wound up funds

M\$

Supervisory levy adjustment for new funds

N\$

AMOUNT DUE OR REFUNDABLE

S\$

A positive amount at ${\bf S}$ is what you owe, while a negative amount is refundable to you.

(T5 plus G less H less I less K plus L less M plus N)

#This is a mandatory label.

Section E: Losses

14 Losses

If total loss is greater than \$100,000, complete and attach a Losses schedule 2019.

Tax losses carried forward to later income years

U\$

Net capital losses carried forward to later income years

V \$

Section F: Member information	on	
MEMBER 1		
Title: Mr Mrs Miss Ms Other		
Family name		
First given name	Other given	names
Member's TFN See the Privacy note in the Declaration.		Date of birth / Month Year
Contributions OPENING ACCOUN	IT BALANCE	\$
Refer to instructions for completing these labels	5.	Proceeds from primary residence disposal H \$
Employer contributions A \$		Receipt date Day Month Year
ABN of principal employer		Assessable foreign superannuation fund amount
A1		I \$
Personal contributions B \$		Non-assessable foreign superannuation fund amount J \$
CGT small business retirement exemption		Transfer from reserve: assessable amount
c \$		K \$
CGT small business 15-year exemption amou	unt	Transfer from reserve: non-assessable amount
D \$		L \$
Personal injury election E \$		Contributions from non-complying funds and previously non-complying funds
Spouse and child contributions		T \$
F \$		Any other contributions
Other third party contributions		(including Super Co-contributions and Low Income Super Amounts)
G \$		M \$
TOTAL CONTRIBUTIONS		of labels A to M)
	(Suiti C	Loss
Other transactions Alloca	ated earnings or losses Inward	o \$
Accumulation phase account balance \$1 \$	rollovers and transfers	P \$
Retirement phase account balance - Non CDBIS	Outward rollovers and transfers	Q \$
S2 \$	Lump Sum payments	R1 \$
Retirement phase account balance	Income	Code
- CDBIS S3 \$	stream	R2 \$
	payments	
TRIS Count CLOSING ACCOU	NT BALANC	E S \$ (S1 plus S2 plus S3)
Accumulation	n phase value	×X1 \$
Retiremen	t phase value	x2 \$

Page 8

Sensitive (when completed)

Outstanding limited recourse borrowing arrangement amount **Y** \$

MEMBER 2		
Title: Mr Mrs Miss Ms Other		
Family name		
First given name	Other given names	
Member's TFN See the Privacy note in the Declaration.	Day Month Ye Date of birth	ear
Contributions OPENING ACCOL	UNT BALANCE \$	
Refer to instructions for completing these lab	pels. Proceeds from primary residence disposal	
Employer contributions A \$ ABN of principal employer A1 Personal contributions B \$ CGT small business retirement exemption C \$ CGT small business 15-year exemption am D \$ Personal injury election E \$ Spouse and child contributions F \$ Other third party contributions G \$	Receipt date Day Month Year H1 / / / Assessable foreign superannuation fund amount I \$ Non-assessable foreign superannuation fund amount J Transfer from reserve: assessable amount K \$	
TOTAL CONTRIBUTIONS	S N \$ (Sum of labels A to M)	
Other transactions Allo	ocated earnings or losses 0 \$	3
Accumulation phase account balance \$1 \$ Retirement phase account balance - Non CDBIS \$2 \$ Retirement phase account balance - CDBIS \$3 \$	Inward rollovers and transfers Outward rollovers and transfers Lump Sum payments Income stream payments R2 \$ Code	
TRIS Count CLOSING ACCO	DUNT BALANCE \$\$	
	(S1 plus S2 plus S3)	
Accumulat	tion phase value X1 \$	

Retirement phase value X2 \$

Outstanding limited recourse borrowing arrangement amount **Y** \$

Section H: Assets and liabilities 15 ASSETS Listed trusts A\$ 15a Australian managed investments Unlisted trusts **B** \$ Insurance policy C\$ Other managed investments **D** \$ 15b Australian direct investments Cash and term deposits **E**\$ Limited recourse borrowing arrangements Debt securities **F** \$ Australian residential real property Loans G\$ J1 \$ Australian non-residential real property Listed shares **H** \$ **J2**\$ Unlisted shares | \$ Overseas real property **J3**\$ Limited recourse **J**\$ borrowing arrangements Australian shares Non-residential K \$ **J4**\$ real property Overseas shares Residential L\$ **J5**\$ real property Collectables and M \$ Other personal use assets **J6** \$ Other assets **O** \$ Crypto-Currency N \$ 15c Other investments 15d Overseas direct investments Overseas shares **P**\$ Overseas non-residential real property Q \$ Overseas residential real property **R** \$ Overseas managed investments **S**\$ Other overseas assets **T**\$ TOTAL AUSTRALIAN AND OVERSEAS ASSETS U\$ (Sum of labels A to T) 15e In-house assets Did the fund have a loan to, lease to \$ Yes or investment in, related parties (known as in-house assets) at the end of the income year? 15f Limited recourse borrowing arrangements If the fund had an LRBA were the LRBA A No Yes borrowings from a licensed financial institution? Did the members or related parties of the Yes fund use personal guarantees or other security for the LRBA?

16 LIABILITIES

Borrowings for limited recourse borrowing arrangements

V1 \$

Permissible temporary borrowings

V2\$

Other borrowings

V3\$

Borrowings V \$

Total member closing account balances (total of all **CLOSING ACCOUNT BALANCE**s from Sections F and G) **W** \$

Reserve accounts X \$

Other liabilities Y \$

TOTAL LIABILITIES Z \$

Section I: Taxation of financial arrangements

17 Taxation of financial arrangements (TOFA)

Total TOFA gains **H** \$

Total TOFA losses | \$

Section J: Other information

Family trust election status

If the trust or fund has made, or is making, a family trust election, write the four-digit **income year specified** of the election (for example, for the 2018–19 income year, write **2019**).

If revoking or varying a family trust election, print **R** for revoke or print **V** for variation, and complete and attach the *Family trust election, revocation or variation 2019.*

Interposed entity election status

If the trust or fund has an existing election, write the earliest income year specified. If the trust or fund is making one or more elections this year, write the earliest income year being specified and complete an *Interposed entity election or revocation 2019* for each election.

If revoking an interposed entity election, print **R**, and complete and attach the *Interposed entity election or revocation 2019*.

O 1'	1/				
Section	ĸ.	1100	NOR	2ti0	ne
OCCUUNI	I \ .	DCL	лагс	1110	כווי



Penalties may be imposed for false or misleading information in addition to penalties relating to any tax shortfalls.

Before making this declaration check to ensure that all income has been disclosed and the annual return, all attached schedules and any additional documents are true and correct in every detail. If you leave labels blank, you will have specified a zero amount or the label was not applicable to you. If you are in doubt about any aspect of the annual return, place all the facts before the ATO.

The ATO is authorised by the Taxation Administration Act 1953 to request the provision of tax file numbers (TFNs). We will use the TFN to identify the entity in our records. It is not an offence not to provide the TFN. However if you do not provide the TFN, the processing of this form may be delayed.

Taxation law authorises the ATO to collect information and disclose it to other government agencies. For information about your privacy go to ato.gov.au/privacy

TRUSTEE'S OR DIRECTOR'S DECLARATION:

I declare that, the current tru records. I have received a co annual return, including any	opy of the audit re	eport (If required) and ar	e aware of any mat	ters raised	d therei	as such i n. The info	n the SI ormatio	MSF's n on thi
Authorised trustee's, directo	r's or public office	er's signature						
					Day	Month		Year
				Date		/	/	
Preferred trustee or dir	ector contact	details:		-				
Title: Mr Mrs Miss	Ms Other	•						
Family name								
First given name		Other given nar	mes					
Phone number Email address								
Non-individual trustee name	(if applicable)							
ABN of non-individual truste	е							
	Time taken to pi	repare and complete th	is annual return	F	Irs			
The Commissioner of Taprovide on this annual re	axation, as Registra eturn to maintain th	ar of the Australian Busin ne integrity of the register	ess Register, may u	se the ABN tion, refer to	N and b o the in	usiness de structions	etails wh	nich you
TAX AGENT'S DECLAR I declare that the Self-manag provided by the trustees, tha correct, and that the trustees Tax agent's signature	ged superannuation of the trustees have	e given me a declaratio	n stating that the in					
				Date	Day	Month	/	Year
Tax agent's contact det	tails							
Title: Mr Mrs Miss Family name	Ms Other							
First given name		Other given nar	mes					
Tax agent's practice								
Tax agent's phone number		Reference numb	per		Tax ag	ent numb	er	
Dago 19		Campiting (whom						

Capital gains tax (CGT) schedule

2019

When	comp	letina	thie	form
wileii	COILID	ieuria	เมเอ	IUIIII

- Print clearly, using a black or dark blue pen only.
- Do not use correction fluid or covering stickers.
- Sign next to any corrections with your **full signature** (not initials).
- Use in conjunction with company, trust, fund income tax return or the self-managed superannuation fund annual return.
- Refer to the *Guide to capital gains tax 2019* available on our website at **ato.gov.au** for instructions on how to complete this schedule.

Tax file number (TFN)

We are authorised by law to request your TFN. You do not have to quote your TFN. However, if you don't it could increase the chance of delay or error in processing your form.

Australian business number (ABN)

Taxpayer's name

1 Current year cap	pital gains and	capital losses	
Shares in companies listed on an Australian securities exchange	A \$	Capital gain	Capital loss
Other shares	B\$		L \$
Units in unit trusts listed on an Australian securities exchange	C \$		M\$
Other units	D\$		N \$
Real estate situated in Australia			o \$
Other real estate	F \$		P \$
Amount of capital gains from a trust (including a managed fund)	G \$		
Collectables	H \$		Q \$
Other CGT assets and any other CGT events			R \$
Amount of capital gain previously deferred under transitional CGT relief for superannuation funds	S \$		Add the amounts at labels K to R and write the total in item 2 label A – Total current year capital losses .
Total current year capital gains	J \$		

2	Capital losses	
	Total current year capital losses	A \$
	Total current year capital losses applied	В\$
	Total prior year net capital losses applied	C \$
	Total capital losses transferred in applied (only for transfers involving a foreign bank branch or permanent establishment of a foreign financial entity)	D \$
	Total capital losses applied	E \$
		Add amounts at B, C and D.
3	Unapplied net capital losses carried forward	
	Net capital losses from collectables carried forward to later income years	A \$
	Other net capital losses carried forward to later income years	B \$
		Add amounts at A and B and transfer the total to label V – Net capital losses carried forward to later income years on your tax return.
4	CGT discount	
	Total CGT discount applied	A \$
5	CGT concessions for small business	
	Small business active asset reduction	A \$
	Small business retirement exemption	B \$
	Small business rollover	C \$
	Total small business concessions applied	D \$
6	Net capital gain	
	Net capital gain	A \$
		1J less 2E less 4A less 5D (cannot be less than zero). Transfer the amount at A to label A – Net capital gain on your tax return.

7	Earnout arrangements		
	Are you a party to an earnout arrangement? A Yes, as a buyer (Print X in the appropriate box.)	Yes, as a seller	No
	If you are a party to more than one earnout arrangement, copy and details requested here for each additional earnout arrangement.	d attach a separate sheet to this schedule providi	ing the
	How many years does the earnout arrangement run for?	В	
	What year of that arrangement are you in?	C	
	If you are the seller, what is the total estimated capital proceeds from the earnout arrangement?	D \$	
	Amount of any capital gain or loss you made under your non-qualifying arrangement in the income year.	E \$	LOSS
	Request for amendment		
	If you received or provided a financial benefit under a look-through earn to seek an amendment to that earlier income year, complete the following		ou wish
	Income year earnout right created	F	
	Amended net capital gain or capital losses carried forward	G \$	LOSS
8	Other CGT information required (if applicable)		CODE
	Small business 15 year exemption - exempt capital gains	A \$	/
	Capital gains disregarded by a foreign resident	В\$	
	Capital gains disregarded as a result of a scrip for scrip rollover	C \$	
	Capital gains disregarded as a result of an inter-company asset rollover	D \$	
	Capital gains disregarded by a demerging entity	E \$	

Taxpayer's declaration



If the schedule is not lodged with the income tax return you are required to sign and date the schedule.

Important

Before making this declaration check to ensure that all the information required has been provided on this form and any attachments to this form, and that the information provided is true and correct in every detail. If you are in doubt about any aspect of the tax return, place all the facts before the ATO. The income tax law imposes heavy penalties for false or misleading statements.

Privacy

Taxation law authorises the ATO to collect information and disclose it to other government agencies. This includes personal information of the person authorised to sign the declaration. For information about your privacy go to ato.gov.au/privacy

I declare that the information on this form is true and correct.					
Signature					
	Date Day	Mont	h /	Year	
Contact name					

Daytime contact number (include area code)

Losses schedule

2019

Companies and trusts that do not join consolidated groups should complete and attach this schedule to their 2019 tax return. Superannuation funds should complete and attach this schedule to their 2019 tax return.

Print neatly in BLOCK LETTERS with a black or blue ballpoint pen only. Print one letter or number in each box. Do not use correction fluid or tape.

Place X in all applicable boxes.

Refer to Losses schedule instructions 2019, available on our website ato.gov.au for instructions on how to complete this schedule.

Tax file number (TFN)

Name of entity

Australian business number

Part A - Losses carried forward to the 2019-20 income year - excludes film losses

1 Tax losses carried forward to later income years

Year of loss

2018–19 **B**

2017-18 **C**

2016–17 **D**

2015–16 **E**

2014–15 **F**

2013–14 and earlier income years

Total **U**

Transfer the amount at U to the Tax losses carried forward to later income years label on your tax return.

2 Net capital losses carried forward to later income years

Year of loss

2018-19 **H**

2017-18

2016–17 **J**

2015–16 **K**

2014-15 **L**

2013–14 and earlier income years

Total V

Transfer the amount at V to the Net capital losses carried forward to later income years label on your tax return.

Part B - Ownership and business continuity test - company and listed widely held trust only

Complete item 3 of Part B if a loss is being carried forward to later income years and the business continuity test has to be satisfied in relation to that loss.

Do not complete items 1 or 2 of Part B if, in the 2018-19 income year, no loss has been claimed as a deduction, applied against a net capital gain or, in the case of companies, losses have not been transferred in or out.

1	Whether continuity of majority
	ownership test passed

Note: If the entity has deducted, applied, transferred in or transferred out (as applicable) in the 2018-19 income year a loss incurred in any of the listed years, print X in the Yes or No box to indicate whether the entity has satisfied the continuity of majority ownership test in respect of that loss.

2018–19	A Yes	No
2017–18	B Yes	No
2016–17	C Yes	No

Year of loss

2015–16 **D** No

No

2014-15 **E** Yes 2013-14 and earlier F No income vears

2 Amount of losses deducted/applied for which the continuity of majority ownership test is not passed but the business continuity test is satisfied - excludes film losses

Tax losses G

Net capital losses H

3 Losses carried forward for which the business continuity test must be satisfied before they can be deducted/ applied in later years - excludes film losses

Tax losses

Net capital losses

4 Do current year loss provisions apply?

Is the company required to calculate its taxable income or tax loss for the year under Subdivision 165-B or its net capital gain or net capital loss for the year under Subdivision 165-CB of the Income Tax Assessment Act 1997 (IŤAA 1997)?

K Yes No

Part C - Unrealised losses - company only

Note: These questions relate to the operation of Subdivision 165-CC of ITAA 1997.

Has a changeover time occurred in relation to the company after 1.00pm by legal time in the Australian Capital Territory on 11 November 1999?

Yes No

If you printed **X** in the **No** box at **L**, do not complete **M**, **N** or **O**.

At the changeover time did the company satisfy the maximum net asset value test under section 152-15 of ITAA 1997?

Yes No

If you printed X in the No box at M, has the company determined it had an unrealised net loss at the changeover time?

No

If you printed \boldsymbol{X} in the \boldsymbol{Yes} box at \boldsymbol{N} , what was the amount of unrealised net loss calculated under section 165-115E of ITAA 1997?

Part D - Life insurance companies

Complying superannuation class tax losses carried forward to later income years

Complying superannuation net capital losses carried forward to later income years

Part E - Controlled foreign company losses

Current year CFC losses M

CFC losses deducted N

CFC losses carried forward O

Part F - Tax losses reconciliation statement

Balance of tax losses brought forward from the prior income year A

ADD Uplift of tax losses of designated infrastructure project entities **B**

SUBTRACT Net forgiven amount of debt C

ADD Tax loss incurred (if any) during current year D

ADD Tax loss amount from conversion of excess franking offsets

SUBTRACT Net exempt income | |

SUBTRACT Tax losses forgone **G**

SUBTRACT Tax losses deducted

SUBTRACT Tax losses transferred out under Subdivision 170-A (only for transfers involving a foreign bank branch or a PE of a foreign financial entity)

Total tax losses carried forward to later income years J

Transfer the amount at **J** to the **Tax losses carried forward to later income years** label on your tax return.

If the schedule is not lodged with the income tax return you are required to sign and date the schedule.

mportant

Before making this declaration check to ensure that all the information required has been provided on this form and any attachments to this form, and that the information provided is true and correct in every detail. If you are in doubt about any aspect of the tax return, place all the facts before the ATO. The income tax law imposes heavy penalties for false or misleading statements.

Privacy

Taxation law authorises the ATO to collect information and disclose it to other government agencies. This includes personal information of the person authorised to sign the declaration. For information about your privacy go to ato.gov.au/privacy

Taxpayer's declaration

I declare that the information on this form is true and correct.

Signature		_				
			Day	Month		Year
		Date		/	/	
Contact person	Dayti	me contact	number	· (include a	area co	de)

General Ledger

Transaction Date	Description	Units	Debit	Credit	Balance \$
Distributions Re	eceived (23800)				
Options Accou	unt (GALE0010_OPTIONS1)				
26/07/2018	Expired CPU Option			530.74	530.74 CR
26/07/2018	Expired CWN Option			331.88	862.62 CR
26/07/2018	Expired NCM Option			344.74	1,207.36 CR
26/07/2018	Expired TLS Option			383.59	1,590.95 CR
26/07/2018	Expired WBC Option			530.74	2,121.69 CR
26/07/2018	Expired WPL Option			871.45	2,993.14 CR
26/07/2018	Expired QBE Option			569.31	3,562.45 CR
26/07/2018	Expired ORG Option			421.03	3,983.48 CR
27/07/2018	Expired AZJ Options			703.45	4,686.93 CR
09/08/2018	Option Expired WBC CE\$29.5 27/07/2018 20 LOT CBA CE\$76 30/07/2018 10 LOT			842.91	5,529.84 CR
13/08/2018	OPTIONS NETTING CASH SETTLEMENT 50 Sell; CBA 76.00 Call Ex 16/08/2018 & 23/08/2018 \$60.85 WBC 30.00 Call Ex 23/08/2018 \$230.74		55.66		5,474.18 CR
23/08/2018	Expired ANZ Options			310.74	5,784.92 CR
23/08/2018	Expired CBA Options			172.17	5,957.09 CR
23/08/2018	Expired WBC Options			230.74	6,187.83 CR
30/08/2018	Option Expired ORG CE\$9.75 27/07/2018 18 LOT CWN CE\$13.75 30/07/2018 1 LOT WOW CE\$30.5 30/07/2018 22 LOT			1,078.14	7,265.97 CR
27/09/2018	Option Expired 30 ANZ CE \$30.00- \$390.74 6 NCM CE \$21.50 - \$358.74 30 QBE CE \$11.25 - \$329.31			1,076.79	8,342.76 CR
25/10/2018	OPTION EXPIRED TLS CE\$3.23 10/09/2018 140 LOT ORG CE\$8.25 18/09/2018 18 LOT WPL CE\$38 18/09/2018 15 LOT WES CE\$51 20/09/2018 12 LOT AZJ CE\$4.2 21/09/2018 78 LOT CPU CE\$20.5 26/09/2018 20 LOT QBE CE\$11.75 05/10/2018 30 LOT ANZ CE\$27.5 08/10/2018 20 LOT			3,481.70	11,824.46 CR
29/11/2018	NOV 18 OPTION SETTLEMENT			3,733.83	15,558.29 CR
20/12/2018	Option Expired AZJ CE\$4.3 30/11/2018 78 LOT QBE CE\$11.5 30/11/2018 30 LOT WOW CE\$29.89 30/11/2018 22 LOT			2,107.50	17,665.79 CR
27/12/2018	CAPITAL GAIN ON XJO OPTION SETTLED			176.20	17,841.99 CR
24/01/2019	Option Expired ANZ CE\$28 03/12/2018 20 LOT WBC CE\$27 07/12/2018 20 LOT			761.48	18,603.47 CR
14/02/2019	Option Expired TLSW CE\$3.3 30/01/2019 140 LOT			366.10	18,969.57 CR

General Ledger

Balance S	Credit	Debit	Units	Description	Transaction Date
19,145.45 CF	175.88			Option Expired COL CE\$13 23/01/2019 12 LOT	21/02/2019
19,676.19 CF	530.74			Option Expired	28/03/2019
10,070.10 01	300 1			ANZ CE\$28.5 25/02/2019 20 LOT	20/00/2010
20,247.69 CF	571.50			Option Expired WES CE\$37.97 24/05/2019 8 LOT	27/06/2019
20,247.69 CF	20,303.35	55.66			
				ived (23900)	ividends Rece
				New Zealand Banking Group Limited (ANZ.AX)	Australia And
1,600.00 CF	1,600.00			ANZ DIVIDEND A066/00672342 DVND 56 [System Matched Income Data]	18/12/2018
1,600.00 CF	1,600.00				
				ngs Limited (AZJ.AX)	Aurizon Holdir
1,021.80 CF	1,021.80			AZJ LIMITED SEP18/00839527 DVND 56 [System Matched Income Data]	24/09/2018
1,021.80 CF	1,021.80			.,	
				th Bank Of Australia. (CBA.AX)	Commonweal
2,310.00 CF	2,310.00 2,310.00			CBA FNL DIV 001218273761 DVND 56 [System Matched Income Data]	28/09/2018
2,310.00 01	2,310.00			e Limited. (CPU.AX)	Computershai
420.00 CF	420.00			CPU DIV SEP18/00820214 DVND 56	17/09/2018
840.00 CF	420.00			[System Matched Income Data] CPU DIV MAR19/00819530 DVND 56 [System Matched Income Data]	15/03/2019
840.00 CF	840.00			[cystom materies meetine Bate]	
				s Limited (CWN.AX)	Crown Resorts
30.00 CF	30.00			CWN DIVIDEND OCT18/00833837 DVND 56	05/10/2018
60.00 CF	30.00			CWN DIVIDEND APR19/00832990 DVND 56	04/04/2019
60.00 CF	60.00				
				ng Limited (NCM.AX)	Newcrest Mini
90.30 CF	90.30			NCM DIV 001219229575 DVND 56 [System Matched Income Data]	05/10/2018
195.02 CF	104.72			NCM DIV 001225461683 DVND 56	22/03/2019
195.02 CF	195.02				
01				bal Investments Limited (NGI.AX)	
557.08 CF	557.08			NGI FNL DIV 2018 001218607490 DVND 56 [System Matched Income Data]	31/08/2018
557.08 CF	557.08				0
188.60 CF	188.60			Limited (ORG.AX) Origin Energy S00060620423 DVND 56	Origin Energy 29/03/2019
				[System Matched Income Data]	2310312013
188.60 CF	188.60				

General Ledger

Transaction Date	Description	Units	Debit	Credit	Balance \$
18/04/2019	QBE DIVIDEND 18AFP/00860143 DVND 56 [System Matched Income Data]			840.00	840.00 CR
				840.00	840.00 CR
Telstra Corpor	ration Limited. (TLS.AX)				
27/09/2018	TLS FNL DIV 001219730721 DVND 56 [System Matched Income Data]			1,540.00	1,540.00 CR
29/03/2019	TLS INT DIV 001226248906 DVND 56 [System Matched Income Data]			1,120.00	2,660.00 CR
				2,660.00	2,660.00 CR
Westpac Bank	king Corporation (WBC.AX)				
20/12/2018	WBC DIVIDEND 001223098820 DVND 56 [System Matched Income Data]			1,880.00	1,880.00 CR
				1,880.00	1,880.00 CR
Wesfarmers I	imited (WES.AX)			· · · · · · · · · · · · · · · · · · ·	<u> </u>
27/09/2018	WESFARMERS LTD FIN18/01076183			1,440.00	1,440.00 CR
10/01/0010	DVND 56			•	
10/04/2019	WESFARMERS LTD INT19/01072495 DVND 56			2,400.00	3,840.00 CR
				3,840.00	3,840.00 CR
Woolworths G	roup Limited (WOW.AX)				
12/10/2018	WOW DIV 001222122940 DVND 56			1,320.00	1,320.00 CR
05/04/2019	WOW ITM DIV 001227249230 DVND 56			900.00	2,220.00 CR
				2,220.00	2,220.00 CR
Woodside Pet	roleum Ltd (WPL.AX)				
20/09/2018	WOODSIDE INT18/00636382 DVND 56 [System Matched Income Data]			1,092.03	1,092.03 CR
20/03/2019	WOODSIDE FIN18/00634994 DVND 56 [System Matched Income Data]			1,905.89	2,997.92 CR
	[Eyotom materiod moonie Bata]			2,997.92	2,997.92 CR
Contributions (2	<u></u> 24200)				
(Contributions) Gale, Margaret Ann - Accumulation (GALMAR000	02A)			
09/08/2018	ATO ATO009000009720129 50			500.00	500.00 CR
31/05/2019	MGALE RECONTRIBUTE DF			100,000.00	100,500.00 CR
				100,500.00	100,500.00 CR
(Contributions) Gale, Wayne - Accumulation (GALWAY00002A)			· · · · · · · · · · · · · · · · · · ·	<u> </u>
31/05/2019	WGALE RECONTRIBUTE DF			100,000.00	100,000.00 CR
01,00,2010				100,000.00	100,000.00 CR
Changes in Mar	ket Values of Investments (24700)				
-	arket Values of Investments (24700)				
26/07/2018	· · · · · · · · · · · · · · · · · · ·		150.74		150.74 DR
26/07/2018	Revalue ANZ Options Revalue AZJ Options		391.45		542.19 DR
26/07/2018	Revalue CCL Options		391.43	691.12	148.93 CR
26/07/2018	Revalue CWN Options		139.88	001.12	9.05 CR
26/07/2018	Revalue NCM Options		194.74		185.69 DR
26/07/2018	Revalue ORG Option		104.74	91.97	93.72 DR
26/07/2018	Revalue QBE Option		542.31	31.37	636.03 DR
26/07/2018	Revalue SHL Option		0-12.01	136.12	499.91 DR
26/07/2018	Revalue STO Option			643.26	143.35 CR
20,01,2010	Totaldo 010 Option			070.20	170.00 ON

General Ledger

Balance	Credit	Debit	Units	Description	Transaction Date
422.61 C	279.26			Revalue WBC Option	26/07/2018
4,476.73 C	4,054.12			Revalue WES Option	26/07/2018
5,952.78 C	1,476.05			Revalue WOW option	26/07/2018
6,063.83 C	111.05			Revalue WPL Option	26/07/2018
5,823.09 C		240.74		Revalue CPU Options	26/07/2018
5,495.50 C		327.59		Revalue TLS Option	26/07/2018
3,934.39 D		9,429.89		S WOW 1500 47177748 50 (WOW.AX)	30/07/2018
5,376.99 C	9,311.38			Unrealised Gain writeback as at 30/07/2018 (WOW.AX)	30/07/2018
7,494.82 C	2,117.83			S ANZ 2000 47176983 50 (ANZ.AX)	30/07/2018
7,405.53 C		89.29		Unrealised Gain writeback as at 30/07/2018 (ANZ.AX)	30/07/2018
8,175.32 D		15,580.85		S CCL 3300 47176992 50 (CCL.AX)	30/07/2018
7,067.19 C	15,242.51			Unrealised Gain writeback as at 30/07/2018 (CCL.AX)	30/07/2018
11,086.87 C	4,019.68			S WES 1200 47177735 50 (WES.AX)	30/07/2018
2,943.78 C		8,143.09		Unrealised Gain writeback as at 30/07/2018 (WES.AX)	30/07/2018
11,887.16 C	8,943.38			S SHL 1200 47177380 50 (SHL.AX)	30/07/2018
3,261.20 C		8,625.96		Unrealised Gain writeback as at 30/07/2018 (SHL.AX)	30/07/2018
1,971.07 D		5,232.27		S STO 3400 47177458 50 (STO.AX)	30/07/2018
2,550.93 C	4,522.00			Unrealised Gain writeback as at 30/07/2018 (STO.AX)	30/07/2018
4,305.93 C	1,755.00			Revaluation - 08/08/2018 @ \$5.730000 (System Price) - 4,500.000000 Units on hand (NGI.AX)	08/08/2018
4,188.55 C		117.38		Revaluation - 08/08/2018 @ \$74.810000 (System Price) - 1,000.000000 Units on hand (CBA.AX)	08/08/2018
4,288.55 C	100.00			Revaluation - 08/08/2018 @ \$18.480000 (System Price) - 2,000.000000 Units on hand (CPU.AX)	08/08/2018
3,808.55 C		480.00		Revaluation - 08/08/2018 @ \$21.000000 (System Price) - 600.000000 Units on hand (NCM.AX)	08/08/2018
5,098.55 C	1,290.00			Revaluation - 08/08/2018 @ \$10.170000 (System Price) - 3,000.000000 Units on hand (QBE.AX)	08/08/2018
5,878.55 C	780.00			Revaluation - 08/08/2018 @ \$4.430000 (System Price) - 7,800.000000 Units on hand (AZJ.AX)	08/08/2018
7,513.55 C	1,635.00			Revaluation - 08/08/2018 @ \$36.550000 (System Price) - 1,500.000000 Units on hand (WPL.AX)	08/08/2018
7,297.55 C		216.00		Revaluation - 08/08/2018 @ \$13.320000 (System Price) - 1,200.000000 Units on hand (CWN.AX)	08/08/2018
6,976.93 C		320.62		Revaluation - 08/08/2018 @ \$9.860000 (System Price) - 1,886.000000 Units on hand (ORG.AX)	08/08/2018
5,620.38 C		1,356.55		Revaluation - 08/08/2018 @ \$29.930000 (System Price) -	08/08/2018

General Ledger

Balance S	Credit	Debit	Units	Description	Transaction Date
				2,200.000000 Units on hand (WOW.AX)	
5,620.37 CF		0.01		Revaluation - 08/08/2018 @ \$0.000000 - 0.000000 Units on hand (CCL.AX)	08/08/2018
6,950.37 CF	1,330.00			Revaluation - 08/08/2018 @ \$2.810000 (System Price) - 7,000.000000 Units on hand (TLS.AX)	08/08/2018
6,850.37 CF		100.00		Revaluation - 08/08/2018 @ \$29.250000 (System Price) - 2,000.000000 Units on hand (WBC.AX)	08/08/2018
7,679.14 CF	828.77			Revaluation - 08/08/2018 @ \$50.210000 (System Price) - 1,200.000000 Units on hand (WES.AX)	08/08/2018
8,822.43 CF	1,143.29			Revaluation - 08/08/2018 @ \$6.630000 (System Price) - 3,000.000000 Units on hand (STO.AX)	08/08/2018
11,301.53 DF		20,123.96		S TLS 7000 48391527 50 (TLS.AX)	21/08/2018
4,120.51 DF	7,181.02			Unrealised Gain writeback as at 21/08/2018 (TLS.AX)	21/08/2018
4,389.69 DF		269.18		S QBE 3000 48785158 50 (QBE.AX)	27/08/2018
2,141.40 DF	2,248.29			Unrealised Gain writeback as at 27/08/2018 (QBE.AX)	27/08/2018
1,158.32 DF	983.08			3552 SOLD 3000 STO @ 6.5000 50 (STO.AX)	29/08/2018
1,033.30 DF	125.02			Unrealised Gain writeback as at	29/08/2018
888.28 DF	145.02			29/08/2018 (STO.AX) 4701 SOLD 1100 CWN @ 13.7500 50	03/09/2018
517.58 DF	370.70			(CWN.AX) Unrealised Gain writeback as at	03/09/2018
12,945.51 CF	13,463.09			03/09/2018 (CWN.AX) 9772 SOLD 4500 NGI @ 5.1500 50	04/10/2018
1,392.07 DF		14,337.58		(NGI.AX) Unrealised Gain writeback as at	04/10/2018
4,029.63 DF		2,637.56		04/10/2018 (NGI.AX) 18976 SOLD 1000 CBA @ 72.0000 50	03/12/2018
5,742.56 DF		1,712.93		(CBA.AX) Sell 20 Australia 200 Cash (XJO.AX)	07/12/2018
4,625.55 DF	1,117.01	1,7 12.00		24877 SOLD 2200 WOW @ 30.3900 50	29/01/2019
5,865.83 DF		1,240.28		(WOW.AX) Unrealised Gain writeback as at	29/01/2019
1,596.25 CF	7,462.08			29/01/2019 (WOW.AX) 24898 SOLD 2200 NCM @ 22.0000 50	29/01/2019
1,187.81 DF		2,784.06		(NCM.AX) Unrealised Gain writeback as at	29/01/2019
5,026.11 DF		3,838.30		29/01/2019 (NCM.AX) 24865 SOLD 7800 AZJ @ 4.4000 50	29/01/2019
434.25 DF	4,591.86	.,		(AZJ.AX) Unrealised Gain writeback as at	29/01/2019
	,			29/01/2019 (AZJ.AX)	
62.33 CF	496.58			28646 SOLD 1000 NCM @ 23.5000 50 (NCM.AX)	21/02/2019
6,702.36 DF		6,764.69		29182 SOLD 2000 WBC @ 25.5000 50 (WBC.AX)	25/02/2019
6,889.83 DF		187.47		Unrealised Gain writeback as at	25/02/2019
6,393.25 DF	496.58			25/02/2019 (WBC.AX) 29181 SOLD 1000 NCM @ 23.5000 50	25/02/2019
10,433.05 DF		4,039.80		(NCM.AX) 43485 SOLD 2000 CPU @ 16.4500 50	23/05/2019
9,499.86 DF	933.19			(CPU.AX) Unrealised Gain writeback as at 23/05/2019 (CPU.AX)	23/05/2019

General Ledger

Balance	Credit	Debit	Units	Description	Transaction Date
11,254.86 DF		1,755.00		Revaluation - 30/05/2019 @ \$0.000000 - 0.000000 Units on hand (NGI.AX)	30/05/2019
11,137.48 DF	117.38			Revaluation - 30/05/2019 @ \$0.000000 - 0.000000 Units on hand (CBA.AX)	30/05/2019
12,117.48 DF		980.00		Revaluation - 30/05/2019 @ \$0.000000 - 0.000000 Units on hand (CPU.AX)	30/05/2019
11,637.48 DF	480.00			Revaluation - 30/05/2019 @ \$0.000000 - 0.000000 Units on hand (NCM.AX)	30/05/2019
10,434.02 DF	1,203.46			Revaluation - 30/05/2019 @ \$11.780000 (System Price) - 3,000.000000 Units on hand (QBE.AX)	30/05/2019
11,214.02 DF		780.00		Revaluation - 30/05/2019 @ \$0.000000 - 0.000000 Units on hand (AZJ.AX)	30/05/2019
12,354.02 DF		1,140.00		Revaluation - 30/05/2019 @ \$35.790000 (System Price) - 1,500.000000 Units on hand (WPL.AX)	30/05/2019
14,786.58 DF		2,432.56		Revaluation - 30/05/2019 @ \$28.010000 (System Price) - 2,000.000000 Units on hand (ANZ.AX)	30/05/2019
14,628.58 DF	158.00			Revaluation - 30/05/2019 @ \$12.920000 (System Price) - 100.000000 Units on hand (CWN.AX)	30/05/2019
19,381.30 DF		4,752.72		Revaluation - 30/05/2019 @ \$7.340000 (System Price) - 1,886.000000 Units on hand (ORG.AX)	30/05/2019
12,233.17 DF	7,148.13			Revaluation - 30/05/2019 @ \$31.490000 (System Price) - 2,000.000000 Units on hand (WOW.AX)	30/05/2019
8,740.30 CF	20,973.47			Revaluation - 30/05/2019 @ \$3.630000 (System Price) - 14,000.000000 Units on hand (TLS.AX)	30/05/2019
8,840.30 CF	100.00			Revaluation - 30/05/2019 @ \$0.000000 - 0.000000 Units on hand (WBC.AX)	30/05/2019
10,021.47 CF	1,181.17			Revaluation - 30/05/2019 @ \$36.960000 (System Price) - 1,200.000000 Units on hand (WES.AX)	30/05/2019
8,878.18 CF		1,143.29		Revaluation - 30/05/2019 @ \$0.000000 - 0.000000 Units on hand (STO.AX)	30/05/2019
6,833.01 CF		2,045.17		Revaluation - 30/05/2019 @ \$12.530000 (System Price) - 1,200.000000 Units on hand (COL.AX)	30/05/2019
15,937.18 CF	9,104.17			S TLS 14000 Settled on 01/07/2019	28/06/2019
30,299.21 CF	14,362.03			(TLS.AX) Unrealised Gain writeback as at	28/06/2019
30,449.21 CF	150.00			28/06/2019 (TLS.AX) Revaluation - 28/06/2019 @ \$11.830000 (System Price) - 3,000.000000 Units on hand (QBE.AX)	30/06/2019
31,304.21 CF	855.00			Revaluation - 28/06/2019 @ \$36.360000 (System Price) - 1,500.000000 Units on	30/06/2019

General Ledger

Balance	Credit	Units Debit	Description	Transaction Date
			AX)	
31,704.21 CF	400.00		Revaluation - 28/06/2019 @ \$28.210000 (System Price) - 2,000.000000 Units on hand (ANZ.AX)	30/06/2019
31,657.21 CF		47.00	Revaluation - 28/06/2019 @ \$12.450000 (System Price) - 100.000000 Units on hand (CWN.AX)	30/06/2019
31,600.63 CF		56.58	Revaluation - 28/06/2019 @ \$7.310000 (System Price) - 1,886.000000 Units on hand (ORG.AX)	30/06/2019
35,080.63 CF	3,480.00		Revaluation - 28/06/2019 @ \$33.230000 (System Price) - 2,000.000000 Units on hand (WOW.AX)	30/06/2019
12,777.16 CF		22,303.47	Revaluation - 30/06/2019 @ \$0.000000 - 0.000000 Units on hand (TLS.AX)	30/06/2019
11,817.16 CF		960.00	Revaluation - 28/06/2019 @ \$36.160000 (System Price) - 1,200.000000 Units on hand (WES.AX)	30/06/2019
12,801.16 CF	984.00		Revaluation - 28/06/2019 @ \$13.350000 (System Price) - 1,200.000000 Units on hand (COL.AX)	30/06/2019
12,801.16 CF	160,812.12	148,010.96		
			ed (25000)	terest Receive
			Account (ETO Margin Account)	ETO Margin A
9.57 CF	9.57		OPTIONS NETTING CASH SETTLEMENT 50	01/08/2018
9.57 CF	9.57		(GALEATOINT)	ATO Interest
0.52 CF	0.52		ATO ATO002000009635818 50	03/07/2018
0.52 CF	0.52			00/01/2010
			<u> </u>	Macquarie A/o
145.79 CF	145.79		MACQUARIE CMA INTEREST PAID	31/07/2018
	125.52		INTR 73 MACQUARIE CMA INTEREST PAID	31/08/2018
271.31 CF			INTR 73	
271.31 CF 382.66 CF	111.35		MACQUARIE CMA INTEREST PAID	28/09/2018
	111.35 122.38			28/09/2018 31/10/2018
382.66 CF			MACQUARIE CMA INTEREST PAID INTR 73 MACQUARIE CMA INTEREST PAID INTR 73 MACQUARIE CMA INTEREST PAID	
382.66 CF 505.04 CF	122.38		MACQUARIE CMA INTEREST PAID INTR 73 MACQUARIE CMA INTEREST PAID INTR 73 MACQUARIE CMA INTEREST PAID INTR 73 MACQUARIE CMA INTEREST PAID	31/10/2018
382.66 CF 505.04 CF 614.59 CF	122.38 109.55		MACQUARIE CMA INTEREST PAID INTR 73 MACQUARIE CMA INTEREST PAID	31/10/2018 30/11/2018
382.66 CF 505.04 CF 614.59 CF 799.87 CF	122.38 109.55 185.28		MACQUARIE CMA INTEREST PAID INTR 73	31/10/2018 30/11/2018 31/12/2018
382.66 CF 505.04 CF 614.59 CF 799.87 CF 1,000.28 CF	122.38 109.55 185.28 200.41		MACQUARIE CMA INTEREST PAID INTR 73	31/10/2018 30/11/2018 31/12/2018 31/01/2019
382.66 CF 505.04 CF 614.59 CF 799.87 CF 1,000.28 CF 1,276.39 CF	122.38 109.55 185.28 200.41 276.11		MACQUARIE CMA INTEREST PAID INTR 73 MACQUARIE CMA INTEREST PAID	31/10/2018 30/11/2018 31/12/2018 31/01/2019 28/02/2019
382.66 CF 505.04 CF 614.59 CF 799.87 CF 1,000.28 CF 1,276.39 CF 1,612.30 CF	122.38 109.55 185.28 200.41 276.11 335.91		MACQUARIE CMA INTEREST PAID INTR 73	31/10/2018 30/11/2018 31/12/2018 31/01/2019 28/02/2019 29/03/2019

General Ledger

Transaction Date	Description	Units	Debit	Credit	Balance S
				2,552.57	2,552.57 CF
Westpac Acc:	34-8634 (Westpac Acc: 34-8634)				
31/07/2018	Interest Paid			43.03	43.03 CF
31/08/2018	Interest Paid			41.73	84.76 CF
28/09/2018	Interest Paid			37.19	121.95 CF
31/10/2018	Interest Paid			35.61	157.56 CF
30/11/2018	Interest Paid			32.40	189.96 CF
31/12/2018	Interest Paid			33.51	223.47 CF
31/01/2019	Interest Paid			33.54	257.01 CF
28/02/2019	Interest Paid			30.32	287.33 CF
29/03/2019	Interest Paid			23.29	310.62 CF
30/04/2019	Interest Paid			17.34	327.96 CF
31/05/2019	Interest Paid			16.81	344.77 CF
28/06/2019	Interest Paid			13.67	358.44 CF
				358.44	358.44 CF
Westpac Acc:	34-8642 (Westpac Acc:34-8642)				
31/07/2018	Interest Paid			0.01	0.01 CF
31/08/2018	Interest Paid			0.01	0.02 CF
28/09/2018	Interest Paid			0.01	0.03 CF
31/10/2018	Interest Paid			0.01	0.04 CF
30/11/2018	Interest Paid			0.01	0.05 CF
31/12/2018	Interest Paid			0.01	0.06 CF
31/01/2019	Interest Paid			0.01	0.07 CF
28/02/2019	Interest Paid			0.01	0.08 CF
29/03/2019	Interest Paid			0.01	0.09 CF
30/04/2019	Interest Paid			0.01	0.10 CF
31/05/2019	Interest Paid			0.01	0.11 CF
28/06/2019	Interest Paid			0.01	0.12 CF
20/00/2010				0.12	0.12 CF
dministration	Costs (30200)				
Administration	Costs (30200)				
23/07/2018	DATA SUBSCRIPTION FEE JUNE 2018		107.25		107.25 DF
21/08/2018	DT DATA SUBSCRIPTION FEE JULY 2018 DT		66.00		173.25 DR
20/09/2018	JNL1640 DATA SUBSCRIPTION FEE AUGUST 201 DT		66.00		239.25 DF
19/10/2018	JNL2070 DATA SUBSCRIPTION FEE SEPTEMBER DT		107.25		346.50 DF
07/11/2018	S 78 LOT AZJCE\$4.3 29/11/2018 S 20 LOT CPUCE\$20.5 29/11/2018 S 12 LOT WESCE\$47.5 29/11/2018			41.25	305.25 DF
21/11/2018	PAYMENT TO MORRISON SECURITIES PTY LTD - DT		118.25		423.50 DF
11/12/2018	JNL2763 DATA SUBSCRIPTION FEE		66.00		489.50 DF
11/01/2019	NOVEMBER 2 DT JNL3053 DATA SUBSCRIPTION FEE DECEMBER 2 DT		66.00		555.50 DF
12/02/2019	JNL3388 DATA SUBSCRIPTION FEE JANUARY 20 DT		66.00		621.50 DF
10/04/2019	JNL4188 DATA SUBSCRIPTION FEE MARCH 2019 DT		66.00		687.50 DF

General Ledger

Transaction Date	Description	Units Debit	Credit	Balance \$
09/05/2019	JNL4571 DATA SUBSCRIPTION FEE APRIL 2019 DT	66.00		753.50 DR
07/06/2019	JNL5041 DATA SUBSCRIPTION FEE MAY 2019 DT	66.00		819.50 DF
		860.75	41.25	819.50 DR
ATO Superviso	ry Levy (30400)			
ATO Supervis	sory Levy (30400)			
03/07/2018	ATO ATO002000009635818 50	259.00		259.00 DF
	-	259.00		259.00 DR
Advisor Fees (3	<u> </u>			
Advisor Fees	(30900)			
30/07/2018	Transfer Adviser Fees	6.94		6.94 DR
31/08/2018	JNL1332 DERIVATIVE JOURNAL 50 Sold 20 Option ANZ CE \$30 27092018	0.61		7.55 DR
25/01/2019	JNL3196 DERIVATIVE JOURNAL DT	6.71		14.26 DR
20/02/2019	JNL3493 DERIVATIVE JOURNAL DT	0.55		14.81 DR
22/02/2019	JNL3527 DERIVATIVE JOURNAL DT	1.65		16.46 DF
28/06/2019	JNL5326 DERIVATIVE JOURNAL DT	7.70		24.16 DR
	_	24.16		24.16 DR
nsurance (3800	<u></u>			
Insurance (38	000)			
31/05/2019	BPAY TO AUDIT SHIELD BP	320.00		320.00 DR
	_	320.00		320.00 DR
Pensions Paid (<u></u>			
(Pensions Pai	id) Gale, Margaret Ann - Pension (Pension) (G	ALMAR00001P)		
31/05/2019	TRANSACT TFR TO 119744415 WAYNE GALE & M DT	99,119.18		99,119.18 DR
	_	99,119.18		99,119.18 DR
(Pensions Pai	d) Gale, Margaret Ann - Pension (Account Bas	sed Pension 4) (GALMAR00005P)		
02/11/2018	TRANSACT FUNDS TFR TO W AND M			
	A GALE TD	3,000.00		3,000.00 DR
07/01/2019		1,000.00		4,000.00 DR
	A GALE TD TRANSACT FUNDS TFR TO W AND M A GALE TD	1,000.00 4,000.00		4,000.00 DR
(Pensions Pa	A GALE TD TRANSACT FUNDS TFR TO W AND M A GALE TD d) Gale, Margaret Ann - Pension (Account Base)	1,000.00 4,000.00 sed Pension 5) (GALMAR00056P)		4,000.00 DR 4,000.00 DR
	A GALE TD TRANSACT FUNDS TFR TO W AND M A GALE TD id) Gale, Margaret Ann - Pension (Account Bas	1,000.00 4,000.00		4,000.00 DR 4,000.00 DR
(Pensions Pa	A GALE TD TRANSACT FUNDS TFR TO W AND M A GALE TD d) Gale, Margaret Ann - Pension (Account Base)	1,000.00 4,000.00 sed Pension 5) (GALMAR00056P)		4,000.00 DR 4,000.00 DR 530.82 DR
(Pensions Pai 31/05/2019	A GALE TD TRANSACT FUNDS TFR TO W AND M A GALE TD id) Gale, Margaret Ann - Pension (Account Bas TRANSACT TFR TO 119744415 WAYNE GALE & M DT	1,000.00 4,000.00 sed Pension 5) (GALMAR00056P) 530.82 530.82		4,000.00 DR 4,000.00 DR 530.82 DR
(Pensions Pai 31/05/2019	A GALE TD TRANSACT FUNDS TFR TO W AND M A GALE TD id) Gale, Margaret Ann - Pension (Account Bas TRANSACT TFR TO 119744415 WAYNE GALE & M DT id) Gale, Margaret Ann - Pension (Account Bas TRANSACT TFR TO 119744415	1,000.00 4,000.00 sed Pension 5) (GALMAR00056P) 530.82 530.82		4,000.00 DR 4,000.00 DR 530.82 DR
(Pensions Pai 31/05/2019 (Pensions Pai	A GALE TD TRANSACT FUNDS TFR TO W AND M A GALE TD id) Gale, Margaret Ann - Pension (Account Bas TRANSACT TFR TO 119744415 WAYNE GALE & M DT id) Gale, Margaret Ann - Pension (Account Bas	1,000.00 4,000.00 sed Pension 5) (GALMAR00056P) 530.82 530.82 sed Pension 6) (GALMAR00057P)		4,000.00 DR 4,000.00 DR 530.82 DR 530.82 DR
(Pensions Pai 31/05/2019 (Pensions Pai 31/05/2019	A GALE TD TRANSACT FUNDS TFR TO W AND M A GALE TD id) Gale, Margaret Ann - Pension (Account Bas TRANSACT TFR TO 119744415 WAYNE GALE & M DT id) Gale, Margaret Ann - Pension (Account Bas TRANSACT TFR TO 119744415	1,000.00 4,000.00 sed Pension 5) (GALMAR00056P) 530.82 530.82 sed Pension 6) (GALMAR00057P) 350.00 350.00		4,000.00 DR 4,000.00 DR 530.82 DR 530.82 DR
(Pensions Pai 31/05/2019 (Pensions Pai 31/05/2019	A GALE TD TRANSACT FUNDS TFR TO W AND M A GALE TD id) Gale, Margaret Ann - Pension (Account Base TRANSACT TFR TO 119744415 WAYNE GALE & M DT id) Gale, Margaret Ann - Pension (Account Base TRANSACT TFR TO 119744415 WAYNE GALE & M DT	1,000.00 4,000.00 sed Pension 5) (GALMAR00056P) 530.82 530.82 sed Pension 6) (GALMAR00057P) 350.00 350.00		4,000.00 DF 4,000.00 DF 530.82 DF 530.82 DF 350.00 DF
(Pensions Pai 31/05/2019 (Pensions Pai 31/05/2019	A GALE TD TRANSACT FUNDS TFR TO W AND M A GALE TD id) Gale, Margaret Ann - Pension (Account Bas TRANSACT TFR TO 119744415 WAYNE GALE & M DT id) Gale, Margaret Ann - Pension (Account Bas TRANSACT TFR TO 119744415 WAYNE GALE & M DT id) Gale, Wayne GALE & M DT	1,000.00 4,000.00 sed Pension 5) (GALMAR00056P) 530.82 530.82 sed Pension 6) (GALMAR00057P) 350.00 nsion) (GALWAY00001P)		4,000.00 DR 4,000.00 DR 530.82 DR 350.00 DR 350.00 DR
(Pensions Pai 31/05/2019 (Pensions Pai 31/05/2019 (Pensions Pai 04/07/2018	A GALE TD TRANSACT FUNDS TFR TO W AND M A GALE TD id) Gale, Margaret Ann - Pension (Account Base TRANSACT TFR TO 119744415 WAYNE GALE & M DT id) Gale, Margaret Ann - Pension (Account Base TRANSACT TFR TO 119744415 WAYNE GALE & M DT id) Gale, Wayne - Pension (Account Based Per PP TO W AND M A GALE 46	1,000.00 4,000.00 sed Pension 5) (GALMAR00056P) 530.82 530.82 sed Pension 6) (GALMAR00057P) 350.00 nsion) (GALWAY00001P) 1,200.00		4,000.00 DR 4,000.00 DR 530.82 DR 530.82 DR 350.00 DR 1,200.00 DR 2,400.00 DR
(Pensions Pai 31/05/2019 (Pensions Pai 31/05/2019 (Pensions Pai 04/07/2018 18/07/2018	A GALE TD TRANSACT FUNDS TFR TO W AND M A GALE TD id) Gale, Margaret Ann - Pension (Account Base TRANSACT TFR TO 119744415 WAYNE GALE & M DT id) Gale, Margaret Ann - Pension (Account Base TRANSACT TFR TO 119744415 WAYNE GALE & M DT id) Gale, Wayne - Pension (Account Based Pension)	1,000.00 4,000.00 sed Pension 5) (GALMAR00056P) 530.82 530.82 sed Pension 6) (GALMAR00057P) 350.00 nsion) (GALWAY00001P) 1,200.00 1,200.00		4,000.00 DR 4,000.00 DR 530.82 DR 530.82 DR 350.00 DR 1,200.00 DR 2,400.00 DR 3,600.00 DR
(Pensions Pai 31/05/2019 (Pensions Pai 31/05/2019 (Pensions Pai 04/07/2018 18/07/2018 01/08/2018	A GALE TD TRANSACT FUNDS TFR TO W AND M A GALE TD id) Gale, Margaret Ann - Pension (Account Bas TRANSACT TFR TO 119744415 WAYNE GALE & M DT id) Gale, Margaret Ann - Pension (Account Bas TRANSACT TFR TO 119744415 WAYNE GALE & M DT id) Gale, Wayne GALE & M DT id) Gale, Wayne - Pension (Account Based Per PP TO W AND M A GALE 46 PP TO W AND M A GALE 46 PP TO W AND M A GALE 46	1,000.00 4,000.00 Sed Pension 5) (GALMAR00056P) 530.82 530.82 Sed Pension 6) (GALMAR00057P) 350.00 350.00 1,200.00 1,200.00 1,200.00 1,200.00		3,000.00 DR 4,000.00 DR 4,000.00 DR 530.82 DR 530.82 DR 350.00 DR 350.00 DR 1,200.00 DR 2,400.00 DR 3,600.00 DR 4,800.00 DR 6,000.00 DR

General Ledger

Transaction Date	Description	Units Debit	Credit	Balance S
26/09/2018	PP TO W AND M A GALE 46	1,200.00		8,400.00 DF
10/10/2018	PP TO W AND M A GALE 46	1,200.00		9,600.00 DF
24/10/2018	PP TO W AND M A GALE 46	1,200.00		10,800.00 DF
07/11/2018	PP TO W AND M A GALE 46	1,200.00		12,000.00 DI
21/11/2018	PP TO W AND M A GALE 46	1,200.00		13,200.00 DI
05/12/2018	PP TO W AND M A GALE 46	1,200.00		14,400.00 DI
19/12/2018	PP TO W AND M A GALE 46	1,200.00		15,600.00 DI
02/01/2019	PP TO W AND M A GALE 46	1,200.00		16,800.00 DF
07/01/2019	TRANSACT FUNDS TFR TO GALE NICHOLAS JAME TD	2,000.00		18,800.00 DF
16/01/2019	PP TO W AND M A GALE 46	1,200.00		20,000.00 DI
30/01/2019	PP TO W AND M A GALE 46	1,200.00		21,200.00 DI
01/02/2019	TRANSACT FUNDS TFR TO W AND M A GALE TD	4,500.00		25,700.00 DI
13/02/2019	PP TO W AND M A GALE 46	1,200.00		26,900.00 DF
13/02/2019 27/02/2019	TRANSACT FUNDS TFR TO W AND M A GALE TD PP TO W AND M A GALE 46	3,000.00		29,900.00 DI 31,100.00 DI
		1,200.00		•
13/03/2019	PP TO W AND M A GALE 46	1,200.00		32,300.00 DF
27/03/2019	PP TO W AND M A GALE 46	1,200.00		33,500.00 DI
10/04/2019	PP TO W AND M A GALE 46	1,200.00		34,700.00 DI
24/04/2019	PP TO W AND M A GALE 46	1,200.00		35,900.00 DI
26/04/2019 08/05/2019	TRANSACT FUNDS TFR TO W AND M A GALE TD PP TO W AND M A GALE 46	20,000.00		55,900.00 Di 57,100.00 Di
		·		•
22/05/2019 31/05/2019	PP TO W AND M A GALE 46 TRANSACT TFR TO 120598990 WAYNE GALE DT	1,200.00 100,000.00		58,300.00 DI 158,300.00 DI
05/06/2019	PP TO W AND M A GALE 46	850.00		159,150.00 DI
19/06/2019	PP TO W AND M A GALE 46	1,200.00		160,350.00 DI
		160,350.00		160,350.00 DI
(Pensions Pai	d) Gale, Wayne - Pension (Account Based Pension	2) (GALWAY00005P)		
10/12/2018	TRANSACT FUNDS TFR TO W and M A Gale TD [TRANSACT FUNDS TFR TO W AND M A GALE TD]	5,000.00		5,000.00 DF
		5,000.00		5,000.00 DF
(Pensions Pai	d) Gale, Wayne - Pension (Account Based Pension	5) (GALWAY00034P)		
05/06/2019	PP TO W AND M A GALE 46	350.00		350.00 DF
		350.00		350.00 DF
ncome Tax Exp	pense (48500)			
Income Tax E	xpense (48500)			
30/05/2019	Create Entries - Franking Credits Adjustment - 30/05/2019		8,395.95	8,395.95 CF
			8,395.95	8,395.95 CF
rofit/Loss Allo	cation Account (49000)			
Profit/Loss All	ocation Account (49000)			
04/07/2018	System Member Journals		1,200.00	1,200.00 CF
18/07/2018	System Member Journals		1,200.00	2,400.00 CF
01/08/2018	System Member Journals		1,200.00	3,600.00 CF
08/08/2018	Create Entries - Profit/Loss Allocation -	7,801.02		4,201.02 DF

General Ledger

Balance	Credit	Debit	Units	Description	Transaction Date
6,027.93 D		1,826.91		Create Entries - Profit/Loss Allocation - 08/08/2018	08/08/2018
7,908.18 D		1,880.25		Create Entries - Profit/Loss Allocation - 08/08/2018	08/08/2018
9,735.09 D		1,826.91		Create Entries - Profit/Loss Allocation - 08/08/2018	08/08/2018
10,235.09 D		500.00		System Member Journals	09/08/2018
9,035.09 D	1,200.00			System Member Journals	15/08/2018
7,835.09 D	1,200.00			System Member Journals	29/08/2018
6,635.09 D	1,200.00			System Member Journals	12/09/2018
5,435.09 D	1,200.00			System Member Journals	26/09/2018
4,235.09 D	1,200.00			System Member Journals	10/10/2018
3,035.09 D	1,200.00			System Member Journals	24/10/2018
35.09 D	3,000.00			System Member Journals	02/11/2018
1,164.91 C	1,200.00			System Member Journals	07/11/2018
2,364.91 C	1,200.00			System Member Journals	21/11/2018
3,564.91 C	1,200.00			System Member Journals	05/12/2018
8,564.91 C	5,000.00			System Member Journals	10/12/2018
9,764.91 C	1,200.00			System Member Journals	19/12/2018
10,964.91 C	1,200.00			System Member Journals	02/01/2019
11,964.91 C	1,000.00			System Member Journals	07/01/2019
13,964.91 C	2,000.00			System Member Journals	07/01/2019
15,164.91 C	1,200.00			System Member Journals	16/01/2019
16,364.91 C	1,200.00			System Member Journals	30/01/2019
20,864.91 C	4,500.00			System Member Journals	01/02/2019
22,064.91 C	1,200.00			System Member Journals	13/02/2019
25,064.91 C	3,000.00			System Member Journals	13/02/2019
26,264.91 C	1,200.00			System Member Journals	27/02/2019
27,464.91 C	1,200.00			System Member Journals	13/03/2019
28,664.91 C	1,200.00			System Member Journals	27/03/2019
29,864.91 C	1,200.00			System Member Journals	10/04/2019
31,064.91 C	1,200.00			System Member Journals	24/04/2019
51,064.91 C	20,000.00			System Member Journals	26/04/2019
52,264.91 C	1,200.00			System Member Journals	08/05/2019
•	1,200.00			System Member Journals	22/05/2019
53,464.91 C	1,200.00	25,412.56		•	
28,052.35 C 21,985.39 C		6,066.96		Create Entries - Profit/Loss Allocation - 30/05/2019 Create Entries - Profit/Loss Allocation -	30/05/2019
15,557.40 C		6,427.99		30/05/2019 Create Entries - Profit/Loss Allocation -	30/05/2019
9,468.42 C		6,088.98		30/05/2019 Create Entries - Profit/Loss Allocation -	30/05/2019
9,437.60 C		30.82		30/05/2019 Create Entries - Profit/Loss Allocation -	30/05/2019
·	400 000 00			30/05/2019	
109,437.60 C	100,000.00	400 000 00		System Member Journals	31/05/2019
9,437.60 C		100,000.00		System Member Journals	31/05/2019
90,562.40 D	00.440.1-	100,000.00		System Member Journals	31/05/2019
8,556.78 C	99,119.18			System Member Journals	31/05/2019
9,087.60 C	530.82			System Member Journals	31/05/2019
9,437.60 C	350.00			System Member Journals	31/05/2019
10,287.60 C	850.00			System Member Journals	05/06/2019

General Ledger

For The Period 01 July 2018 - 30 June 2019

(Contributions) Gale, Margaret Ann - Accumulation (GALMAR00002A)

Transaction Date	Description	Units	Debit	Credit	Balance
05/06/2019	System Member Journals			350.00	10,637.60 C
19/06/2019	System Member Journals			1,200.00	11,837.60 C
30/06/2019	Create Entries - Profit/Loss Allocation - 30/06/2019	2,8	42.87		8,994.73 C
30/06/2019	Create Entries - Profit/Loss Allocation - 30/06/2019	9	69.81		8,024.92 C
30/06/2019	Create Entries - Profit/Loss Allocation - 30/06/2019	9	46.04		7,078.88 C
30/06/2019	Create Entries - Profit/Loss Allocation - 30/06/2019		07.98		6,970.90 C
30/06/2019	Create Entries - Profit/Loss Allocation - 30/06/2019		79.32		5,991.58 C
30/06/2019	Create Entries - Profit/Loss Allocation - 30/06/2019		45.36	260 700 00	5,046.22 C
ening Balanc	 	264,6	33.78	269,700.00	5,046.22 C
-	ance) Gale, Margaret Ann - Pension (Pension) (GA	LMAR00001P)			
01/07/2018	Opening Balance				120,650.36 CF
01/07/2018	Close Period Journal	18,4	93.09		102,157.27 C
		18,4	93.09		102,157.27 C
(Opening Bala	ance) Gale, Margaret Ann - Accumulation (GALMA	R00002A)			
01/07/2018	Opening Balance				12,388.13 C
01/07/2018	Close Period Journal	<u> </u>	88.13		0.00 D
(O : D.)	\		88.13		0.00 D
Opening Baia 01/07/2018	ance) Gale, Margaret Ann - Pension (Account Base Opening Balance	a Pension) (GALMAR00003P)			66,595.30 C
01/07/2018	Close Period Journal	66 5	95.30		0.00 D
01/01/2010	———	·	95.30		0.00 D
Opening Bala	ance) Gale, Margaret Ann - Pension (Account Base	·			0.00
01/07/2018	Close Period Journal	, , , , , , , , , , , , , , , , , , , ,		99,289.14	99,289.14 C
				99,289.14	99,289.14 C
Opening Bala	ance) Gale, Wayne - Pension (Account Based Pen	sion) (GALWAY00001P)			
01/07/2018	Opening Balance				449,438.02 C
01/07/2018	Close Period Journal	23,5	02.85		425,935.17 CI
		23,5	02.85		425,935.17 C
Opening Bala	ance) Gale, Wayne - Accumulation (GALWAY0000	<u>2A)</u>			
01/07/2018	Opening Balance				31,941.58 CI
01/07/2018	Close Period Journal	31,9	41.58		0.00 D
		31,9	41.58		0.00 D
Opening Bala	ance) Gale, Wayne - Pension (Account Based Pen	sion) (GALWAY00003P)			
	Opening Balance				37,284.90 C
01/07/2018	Close Period Journal	37,2	84.90		0.00 D
01/07/2018 01/07/2018		37.2	84.90		0.00 D
01/07/2018					
01/07/2018	ance) Gale, Wayne - Pension (Account Based Pen				
01/07/2018	ance) Gale, Wayne - Pension (Account Based Pen Close Period Journal			99,288.61	99,288.61 CI

General Ledger

Balance \$	Credit	Debit	Units	Description	Transaction Date
100,000.00 CR				Opening Balance	01/07/2018
0.00 DR		100,000.00		Close Period Journal	01/07/2018
500.00 CR	500.00			System Member Journals	09/08/2018
100,500.00 CR	100,000.00			System Member Journals	31/05/2019
100,500.00 CR	100,500.00	100,000.00			
)) Gale, Wayne - Accumulation (GALWAY00002A)	(Contributions
100,000.00 CR				Opening Balance	01/07/2018
0.00 DF		100,000.00		Close Period Journal	01/07/2018
100,000.00 CF	100,000.00			System Member Journals	31/05/2019
100,000.00 CR	100,000.00	100,000.00		· —	
				Loss) (53100)	Share of Profit/(
) (GALMAR00001P)	it/(Loss)) Gale, Margaret Ann - Pension (Pension) ((Share of Prof
6,490.67 CR				Opening Balance	01/07/2018
0.00 DR		6,490.67		Close Period Journal	01/07/2018
1,880.25 CR	1,880.25	·		Create Entries - Profit/Loss Allocation - 08/08/2018	08/08/2018
8,308.24 CR	6,427.99			Create Entries - Profit/Loss Allocation - 30/05/2019	30/05/2019
8,416.22 CR	107.98			Create Entries - Profit/Loss Allocation - 30/06/2019	30/06/2019
8,416.22 CR	8,416.22	6,490.67			
		MAR00003P)	Based Pension) (GALN	it/(Loss)) Gale, Margaret Ann - Pension (Account B	(Share of Prof
4,244.75 CR				Opening Balance	01/07/2018
0.00 DR		4,244.75		Close Period Journal	01/07/2018
0.00 DR		4,244.75			
		ALMAR00004P)	Based Pension 3) (GAI	it/(Loss)) Gale, Margaret Ann - Pension (Account B	(Share of Prof
788.06 CR				Opening Balance	01/07/2018
0.00 DR		788.06		Close Period Journal	01/07/2018
0.00 DR		788.06			
		<u>\LMAR00005P)</u>	Based Pension 4) (GAI	it/(Loss)) Gale, Margaret Ann - Pension (Account B	(Share of Prof
710.86 DR				Opening Balance	01/07/2018
0.00 DR	710.86			Close Period Journal	01/07/2018
1,826.91 CR	1,826.91			Create Entries - Profit/Loss Allocation - 08/08/2018	08/08/2018
7,915.89 CR	6,088.98			Create Entries - Profit/Loss Allocation - 30/05/2019	30/05/2019
8,895.21 CR	979.32			Create Entries - Profit/Loss Allocation - 30/06/2019	30/06/2019
8,895.21 CR	9,606.07	ALMAROOFER)	Daniel Daniel E) (CA)	::t// coo\\ Colo Margaret Ann Bansian (Account D	(Chara of Drof
20.00.05	20.00	<u>KLIVIARUUUSOP)</u>	Based Perision 5) (GAI	it/(Loss)) Gale, Margaret Ann - Pension (Account B	*
30.82 CR	30.82			Create Entries - Profit/Loss Allocation - 30/05/2019	30/05/2019
50.02 GF	30.02	MAR00057P)	Based Pension 6) (GAI	it/(Loss)) Gale, Margaret Ann - Pension (Account B	(Share of Prof
945.36 CR	945.36	<u>KLIVI/IKOOOSTI J</u>	basea i chsion of (CA)	Create Entries - Profit/Loss Allocation -	30/06/2019
945.36 CF	945.36			30/06/2019	
		0001P)	Pension) (GALWAY00	it/(Loss)) Gale, Wayne - Pension (Account Based P	(Share of Prof
05 407 74 05				Opening Balance	01/07/2018
25,167.71 CR					

General Ledger

Transaction Date	Description	Units	Debit	Credit	Balance \$
08/08/2018	Create Entries - Profit/Loss Allocation - 08/08/2018			7,801.02	7,801.02 CR
30/05/2019	Create Entries - Profit/Loss Allocation - 30/05/2019			25,412.56	33,213.58 CR
30/06/2019	Create Entries - Profit/Loss Allocation - 30/06/2019			2,842.87	36,056.45 CR
			25,167.71	36,056.45	36,056.45 CR
(Share of Pro	fit/(Loss)) Gale, Wayne - Pension (Account Based F	Pension) (GALWAY000	003P)		
01/07/2018	Opening Balance				2,265.66 CR
01/07/2018	Close Period Journal		2,265.66		0.00 DR
			2,265.66		0.00 DR
(Share of Pro	fit/(Loss)) Gale, Wayne - Pension (Account Based F	Pension) (GALWAY000	004P)		
01/07/2018	Opening Balance				2,037.30 CR
01/07/2018	Close Period Journal		2,037.30		0.00 DR
			2,037.30		0.00 DR
(Share of Pro	ofit/(Loss)) Gale, Wayne - Pension (Account Based F	Pension 2) (GALWAY0	0005P)		
01/07/2018	Opening Balance	, ,	,		711.39 DR
01/07/2018	Close Period Journal			711.39	0.00 DR
08/08/2018	Create Entries - Profit/Loss Allocation - 08/08/2018			1,826.91	1,826.91 CR
30/05/2019	Create Entries - Profit/Loss Allocation - 30/05/2019			6,066.96	7,893.87 CR
30/06/2019	Create Entries - Profit/Loss Allocation - 30/06/2019			969.81	8,863.68 CR
				9,575.07	8,863.68 CR
(Share of Pro		Pension 5) (GALWAY0	0034P)		
30/06/2019	Create Entries - Profit/Loss Allocation - 30/06/2019			946.04	946.04 CR
				946.04	946.04 CR
Pensions Paid	<u>(54160)</u>				
(Pensions Pa	id) Gale, Margaret Ann - Pension (Pension) (GALM	<u>AR00001P)</u>			
01/07/2018	Opening Balance				24,983.76 DR
01/07/2018	Close Period Journal			24,983.76	0.00 DR
31/05/2019	System Member Journals		99,119.18		99,119.18 DR
			99,119.18	24,983.76	99,119.18 DR
(Pensions Pa	id) Gale, Margaret Ann - Pension (Account Based F	ension) (GALMAR000	03P)		
01/07/2018	Opening Balance				70,840.05 DR
01/07/2018	Close Period Journal			70,840.05	0.00 DR
				70,840.05	0.00 DR
(Pensions Pa	id) Gale, Margaret Ann - Pension (Account Based F	ension 3) (GALMAR00	0004P)		
	Opening Balance				13,176.19 DR
01/07/2018	Close Period Journal			13,176.19	0.00 DR
01/07/2018 01/07/2018				13,176.19	0.00 DR
				13,170.13	0.00 DI
01/07/2018		ension 4) (GALMAR00	0005P)	13,170.13	0.00 DK
01/07/2018	id) Gale, Margaret Ann - Pension (Account Based F	ension 4) (GALMAR00		10,170.13	
01/07/2018 (Pensions Pa 02/11/2018	uid) Gale, Margaret Ann - Pension (Account Based F System Member Journals	ension 4) (GALMAR00	3,000.00	13,170.13	3,000.00 DR
01/07/2018 (Pensions Pa	id) Gale, Margaret Ann - Pension (Account Based F	ension 4) (GALMAR00		13,170.13	3,000.00 DR 4,000.00 DR 4,000.00 D R
01/07/2018 (Pensions Pa 02/11/2018 07/01/2019	uid) Gale, Margaret Ann - Pension (Account Based F System Member Journals		3,000.00 1,000.00 4,000.00	13,170.13	3,000.00 DR 4,000.00 DR

General Ledger

Balance	Credit	Debit	Units	Description	Transaction Date
530.82 D		530.82		_	
		<u>0057P)</u>	ased Pension 6) (GALMAR00	d) Gale, Margaret Ann - Pension (Account Ba	(Pensions Paid
350.00 D		350.00		System Member Journals	31/05/2019
350.00 D		350.00		_	
			ension) (GALWAY00001P)	d) Gale, Wayne - Pension (Account Based Pe	(Pensions Paid
48,670.56 D				Opening Balance	01/07/2018
0.00 D	48,670.56			Close Period Journal	01/07/2018
1,200.00 D		1,200.00		System Member Journals	04/07/2018
2,400.00 D		1,200.00		System Member Journals	18/07/2018
3,600.00 D		1,200.00		System Member Journals	01/08/2018
4,800.00 D		1,200.00		System Member Journals	15/08/2018
6,000.00 D		1,200.00		System Member Journals	29/08/2018
7,200.00 D		1,200.00		System Member Journals	12/09/2018
8,400.00 D		1,200.00		System Member Journals	26/09/2018
9,600.00 D		1,200.00		System Member Journals	10/10/2018
10,800.00 D		1,200.00		System Member Journals	24/10/2018
12,000.00 D		1,200.00		System Member Journals	07/11/2018
13,200.00 D		1,200.00		System Member Journals	21/11/2018
14,400.00 D		1,200.00		System Member Journals	05/12/2018
15,600.00 D		1,200.00		System Member Journals	19/12/2018
16,800.00 D		1,200.00		System Member Journals	02/01/2019
18,800.00 D		2,000.00		System Member Journals	07/01/2019
20,000.00 D		1,200.00		System Member Journals	16/01/2019
21,200.00 D		1,200.00		System Member Journals	30/01/2019
25,700.00 D		4,500.00		System Member Journals	01/02/2019
26,900.00 D		1,200.00		System Member Journals	13/02/2019
29,900.00 D		3,000.00		System Member Journals	13/02/2019
31,100.00 D		1,200.00		System Member Journals	27/02/2019
32,300.00 D		1,200.00		System Member Journals	13/03/2019
33,500.00 D		1,200.00		System Member Journals	27/03/2019
34,700.00 D		1,200.00		System Member Journals	10/04/2019
35,900.00 D		1,200.00		System Member Journals	24/04/2019
55,900.00 D		20,000.00		System Member Journals	26/04/2019
57,100.00 D		1,200.00		System Member Journals	08/05/2019
58,300.00 D		1,200.00		System Member Journals	22/05/2019
158,300.00 D		100,000.00		System Member Journals	31/05/2019
159,150.00 D		850.00		System Member Journals	05/06/2019
160,350.00 D		1,200.00		System Member Journals	19/06/2019
160,350.00 D	48,670.56	160,350.00		_	
			ension) (GALWAY00003P)	d) Gale, Wayne - Pension (Account Based Pe	(Pensions Paid
39,550.56 D				Opening Balance	01/07/2018
0.00 D	39,550.56			Close Period Journal	01/07/2018
0.00 D	39,550.56			_	
			ension) (GALWAY00004P)	d) Gale, Wayne - Pension (Account Based Pe	(Pensions Paid
33,978.88 D				Opening Balance	01/07/2018
0.00 D	33,978.88			Close Period Journal	01/07/2018

General Ledger

Transaction Date	Description	Units Debit	Credit	Balance \$
			33,978.88	0.00 DR
(Pensions Pai	d) Gale, Wayne - Pension (Account Base	ed Pension 2) (GALWAY00005P)		
10/12/2018	System Member Journals	5,000.00		5,000.00 DR
		5,000.00		5,000.00 DR
(Pensions Pai	d) Gale, Wayne - Pension (Account Base	ed Pension 5) (GALWAY00034P)		
05/06/2019	System Member Journals	350.00		350.00 DR
		350.00		350.00 DR
Internal Transfe	ers In (56100)			
(Internal Trans	<u>sfers In) Gale, Margaret Ann - Pension (A</u>	account Based Pension 3) (GALMAR00004P)		
01/07/2018	Opening Balance			12,388.13 CR
01/07/2018	Close Period Journal	12,388.13		0.00 DR
		12,388.13		0.00 DR
(Internal Trans	<u>sfers In) Gale, Margaret Ann - Pension (A</u>	account Based Pension 4) (GALMAR00005P)		
01/07/2018	Opening Balance			100,000.00 CR
01/07/2018	Close Period Journal	100,000.00		0.00 DR
		100,000.00		0.00 DR
(Internal Trans	sfers In) Gale, Margaret Ann - Pension (A	ccount Based Pension 5) (GALMAR00056P)		
09/08/2018	New Pension Member		500.00	500.00 CR
			500.00	500.00 CR
(Internal Trans	sfers In) Gale, Margaret Ann - Pension (A	account Based Pension 6) (GALMAR00057P)		
31/05/2019	New Pension Member		100,000.00	100,000.00 CR
			100,000.00	100,000.00 CR
(Internal Trans	sfers In) Gale, Wayne - Pension (Account	t Based Pension) (GALWAY00004P)		
01/07/2018	Opening Balance			31,941.58 CR
01/07/2018	Close Period Journal	31,941.58		0.00 DR
		31,941.58		0.00 DR
(Internal Trans	sfers In) Gale, Wayne - Pension (Account	t Based Pension 2) (GALWAY00005P)		
01/07/2018	Opening Balance			100,000.00 CR
01/07/2018	Close Period Journal	100,000.00		0.00 DR
		100,000.00		0.00 DR
(Internal Trans	sfers In) Gale, Wayne - Pension (Account	t Based Pension 5) (GALWAY00034P)		
31/05/2019	New Pension Member	,	100,000.00	100,000.00 CR
		-	100,000.00	100,000.00 CR
Internal Transfe	ers Out (57100)		<u> </u>	<u>-</u>
		ation (CALMARAGOA)		
01/07/2018	sfers Out) Gale, Margaret Ann - Accumula	ation (GALMAR00002A)		112,388.13 DR
01/07/2018	Opening Balance Close Period Journal		112,388.13	0.00 DR
09/08/2018	New Pension Member	500.00	112,300.13	500.00 DR
31/05/2019	New Pension Member	100,000.00		100,500.00 DR
31/03/2019	New Fension Member	100,500.00	112,388.13	100,500.00 DR
(Internal Trans	efere Out) Gale Wayna Assumulation (<u>-</u>		.00,000.00 Dit
01/07/2018	sfers Out) Gale, Wayne - Accumulation (C	SUFAAU OOOOSU		121 044 50 00
01/07/2018	Opening Balance Close Period Journal		121 0/1 50	131,941.58 DR 0.00 DR
31/05/2019	New Pension Member	100,000.00	131,941.58	0.00 DR 100,000.00 DR
31/03/2013	TOW I CHOICH MICHING	100,000.00		100,000.00 DK

General Ledger

Transaction Date	Description	Units Debit	Credit	Balance \$
		100,000.00	131,941.58	100,000.00 DF
Bank Accounts	(60400)			
Commonweal	th A/c 10901915 (CBA10901915)			
01/07/2018	Opening Balance			100.00 DF
				100.00 DR
CMC Markets	16482290 (CMCMarkets16482290)			
01/07/2018	Opening Balance			10,000.00 DF
07/12/2018	Sell 20 Australia 200 Cash	111,662.40		121,662.40 DF
07/12/2018	Buy 20 Australia 200 Cash		113,372.40	8,290.00 DF
07/12/2018	Premium		40.00	8,250.00 DF
07/12/2018	Price Adjustment		1.06	8,248.94 DF
07/12/2018	Holding Costs		1.87	8,247.07 DF
07/12/2018	Premium Refunded	40.00		8,287.07 DF
		111,702.40	113,415.33	8,287.07 DR
Macquarie A/c	962279501 (MBL962279501)			
01/07/2018	Opening Balance			170,984.27 DF
02/07/2018	OPTIONS NETTING CASH	1,273.49		172,257.76 DF
02/07/2018	SETTLEMENT 50 BUY was entered in 2017/2018 -		58,412.53	113,845.23 DF
02/01/2010	payment allocated against Creditors - re B WBC 2000 45842003 DT		30, 112.00	1 10,0 10.20 21
03/07/2018	OPTIONS NETTING CASH	2,443.50		116,288.73 DF
03/07/2018	SETTLEMENT 50 ATO ATO002000009635818 50	4,565.74		120,854.47 DR
04/07/2018	PP TO W AND M A GALE 46		1,200.00	119,654.47 DR
04/07/2018	OPTIONS NETTING CASH		1,842.75	117,811.72 DF
05/07/2018	SETTLEMENT DT OPTIONS NETTING CASH	960.75		118,772.47 DR
06/07/2018	SETTLEMENT 50 OPTIONS NETTING CASH		1,383.00	117,389.47 DF
09/07/2018	SETTLEMENT DT OPTIONS NETTING CASH		2,895.00	114,494.47 DF
10/07/2018	SETTLEMENT DT OPTIONS NETTING CASH		312.75	114,181.72 DF
11/07/2018	SETTLEMENT DT OPTIONS NETTING CASH	1,541.25		115,722.97 DR
12/07/2018	SETTLEMENT 50 OPTIONS NETTING CASH	1,863.75		117,586.72 DF
13/07/2018	SETTLEMENT 50 OPTIONS NETTING CASH		1,760.25	115,826.47 DR
16/07/2018	SETTLEMENT DT OPTIONS NETTING CASH	1,564.50		117,390.97 DF
17/07/2018	SETTLEMENT 50 OPTIONS NETTING CASH	1,092.75		118,483.72 DF
18/07/2018	SETTLEMENT 50 PP TO W AND M A GALE 46		1,200.00	
		2.546.25	1,200.00	117,283.72 DF
18/07/2018	OPTIONS NETTING CASH SETTLEMENT 50	2,546.25		119,829.97 DF
19/07/2018	OPTIONS NETTING CASH SETTLEMENT DT		481.50	119,348.47 DF
20/07/2018	OPTIONS NETTING CASH SETTLEMENT DT		153.60	119,194.87 DF
23/07/2018	OPTIONS NETTING CASH SETTLEMENT DT		1,932.15	117,262.72 DR
23/07/2018	DATA SUBSCRIPTION FEE JUNE 2018 DT		107.25	117,155.47 DR
24/07/2018	OPTIONS NETTING CASH SETTLEMENT 50	2,034.45		119,189.92 DF

General Ledger

Balance	Credit	Debit	Description Uni	Transaction Date
118,716.97 DI	472.95		OPTIONS NETTING CASH SETTLEMENT DT	25/07/2018
119,980.57 DI		1,263.60	OPTIONS NETTING CASH SETTLEMENT 50	26/07/2018
133,048.53 DI		13,067.96	OPTIONS NETTING CASH SETTLEMENT 50	27/07/2018
190,996.33 DI		57,947.80	S ANZ 2000 47176983 50	30/07/2018
220,669.60 DI		29,673.27	S CCL 3300 47176992 50	30/07/2018
250,043.14 DI		29,373.54	S SHL 1200 47177380 50	30/07/2018
270,428.64 DI		20,385.50	S STO 3400 47177458 50	30/07/2018
324,979.50 DI		54,550.86	S WES 1200 47177735 50	30/07/2018
369,189.68 DI		44,210.18	S WOW 1500 47177748 50	30/07/2018
364,696.04 DI	4,493.64		OPTIONS NETTING CASH SETTLEMENT DT	30/07/2018
372,964.90 DI		8,268.86	OPTIONS NETTING CASH SETTLEMENT 50	31/07/2018
373,110.69 DI		145.79	MACQUARIE CMA INTEREST PAID INTR 73	31/07/2018
371,910.69 DI	1,200.00		PP TO W AND M A GALE 46	01/08/2018
353,326.85 DI	18,583.84		B STO 2906 47319331 DT	01/08/2018
278,399.47 DI	74,927.38		B CBA 1000 47319407 DT	01/08/2018
221,262.09 DI	57,137.38		B WES 1150 47319621 DT	01/08/2018
158,056.30 DI	63,205.79		B WOW 2105 47319622 DT	01/08/2018
158,065.87 DI		9.57	OPTIONS NETTING CASH SETTLEMENT 50	01/08/2018
158,565.87 DI		500.00	ATO ATO009000009720129 50	09/08/2018
158,876.61 DI 159,223.86 DI		310.74 347.25	OPTIONS NETTING CASH SETTLEMENT 50 Sell ANZ 29.50 Call Ex 23/08/2018 \$310.74 OPTIONS NETTING CASH SETTLEMENT 50	10/08/2018 13/08/2018
			Sell; CBA 76.00 Call Ex 16/08/2018 & 23/08/2018 \$60.85 WBC 30.00 Call Ex 23/08/2018 \$230.74	
100,771.30 DI	58,452.56		B ANZ 2000 47907137 DT	13/08/2018
99,571.30 DI	1,200.00		PP TO W AND M A GALE 46	15/08/2018
99,567.45 DI	3.85		OPTIONS NETTING CASH SETTLEMENT DT	17/08/2018
118,942.95 DI		19,375.50	S TLS 7000 48391527 50	21/08/2018
76,064.39 DI	42,878.56		B TLS 14000 48391864 DT	21/08/2018
75,998.39 DI	66.00		DATA SUBSCRIPTION FEE JULY 2018 DT	21/08/2018
75,996.74 DI	1.65	00.740.00	OPTIONS NETTING CASH SETTLEMENT DT	23/08/2018
106,716.54 DI	4.05	30,719.80	S QBE 3000 48785158 50	27/08/2018
106,714.89 DI	1.65		JNL1273 DERIVATIVE JOURNAL DT	28/08/2018
105,514.89 DI	1,200.00	40 400 50	PP TO W AND M A GALE 46	29/08/2018
124,995.39 DI 125,324.70 DI		19,480.50 329.31	3552 SOLD 3000 STO @ 6.5000 50 JNL1292 DERIVATIVE JOURNAL 50 Sold 30 Option QBE \$11.25 27092018	29/08/2018 29/08/2018
92,478.16 DI	32,846.54		3810 BGHT 3000 QBE @ 10.9400 DT	30/08/2018
92,868.29 DI		390.13	JNL1332 DERIVATIVE JOURNAL 50 Sold 20 Option ANZ CE \$30 27092018	31/08/2018

General Ledger

Balance	Credit	its Debit	Units	Description	Transaction Date
92,993.81 D		125.52		MACQUARIE CMA INTEREST PAID INTR 73	31/08/2018
93,550.89 D		557.08		NGI FNL DIV 2018 001218607490 DVND 56 [System Matched Income	31/08/2018
108,656.39 D		15,105.50		Data] 4701 SOLD 1100 CWN @ 13.7500 50	03/09/2018
109,302.49 D		646.10		JNL1496 DERIVATIVE JOURNAL 50 Sold 140 CE Option TLS \$3.23 -	11/09/2018
108,102.49 D	1,200.00			PP TO W AND M A GALE 46	12/09/2018
108,522.49 D		420.00		CPU DIV SEP18/00820214 DVND 56 [System Matched Income Data]	17/09/2018
109,364.97 D		842.48		JNL1615 DERIVATIVE JOURNAL 50 Sold 18 CE Option ORG\$8.25 - \$331.03 Sold 15 CE Option WPL\$38- \$511.45	19/09/2018
109,298.97 D	66.00			JNL1640 DATA SUBSCRIPTION FEE AUGUST 201 DT	20/09/2018
110,391.00 D		1,092.03		WOODSIDE INT18/00636382 DVND 56 [System Matched Income Data]	20/09/2018
110,902.88 D		511.88		JNL1653 DERIVATIVE JOURNAL 50 Sold 12 CE Option WES\$51.00	21/09/2018
111,333.33 D		430.45		JNL1668 DERIVATIVE JOURNAL 50 Sold 78 CE Option AZJ\$4.2	24/09/2018
112,355.13 D		1,021.80		AZJ LIMITED SEP18/00839527 DVND 56 [System Matched Income Data]	24/09/2018
111,155.13 D	1,200.00			PP TO W AND M A GALE 46	26/09/2018
111,505.87 D		350.74		JNL1726 DERIVATIVE JOURNAL 50	27/09/2018
113,045.87 D		1,540.00		Sold 20 CE Option CPU\$20.50 TLS FNL DIV 001219730721 DVND 56 [System Matched Income Data]	27/09/2018
114,485.87 D		1,440.00		WESFARMERS LTD FIN18/01076183 DVND 56	27/09/2018
114,597.22 D		111.35		MACQUARIE CMA INTEREST PAID INTR 73	28/09/2018
116,907.22 D		2,310.00		CBA FNL DIV 001218273761 DVND 56 [System Matched Income Data]	28/09/2018
140,062.73 D		23,155.51		9772 SOLD 4500 NGI @ 5.1500 50	04/10/2018
140,092.73 D		30.00		CWN DIVIDEND OCT18/00833837 DVND 56	05/10/2018
140,183.03 D		90.30		NCM DIV 001219229575 DVND 56 [System Matched Income Data]	05/10/2018
140,452.34 D		269.31		JNL1856 DERIVATIVE JOURNAL 50 Sold 30 CE Option QBE\$11.75	08/10/2018
140,883.08 D		430.74		JNL1887 DERIVATIVE JOURNAL 50 Sold 20 CE Option ANZ\$27.50	09/10/2018
139,683.08 D	1,200.00			PP TO W AND M A GALE 46	10/10/2018
108,241.30 D	31,441.78			10522 BGHT 1600 NCM @ 19.6353 DT	10/10/2018
109,561.30 D		1,320.00		WOW DIV 001222122940 DVND 56	12/10/2018
109,454.05 D	107.25			JNL2070 DATA SUBSCRIPTION FEE SEPTEMBER DT	19/10/2018
108,254.05 D	1,200.00			PP TO W AND M A GALE 46	24/10/2018
108,994.50 D		740.45		JNL2192 DERIVATIVE JOURNAL 50 SOLD NCM-CE\$21.50 29112018	29/10/2018
109,116.88 D		122.38		MACQUARIE CMA INTEREST PAID INTR 73	31/10/2018
109,596.19 D		479.31		JNL2284 DERIVATIVE JOURNAL 50 Sold 30 Option QBE-CE-\$11.50- 29/11/2018	02/11/2018
106,596.19 D	3,000.00			TRANSACT FUNDS TFR TO W AND M A GALE TD	02/11/2018
105,396.19 D	1,200.00			PP TO W AND M A GALE 46	07/11/2018

General Ledger

Transaction Date	Description	Units Debi	t Credit	Balance \$
07/11/2018	RECEIPT FROM MORRISON SECURITIES PTY LTD 50	1,321.3	2	106,717.51 DF
08/11/2018	JNL2367 DERIVATIVE JOURNAL 50 Sold 140 Option TLS CE \$3.16 29112018	366.10	0	107,083.61 DR
09/11/2018	JNL2386 DERIVATIVE JOURNAL 50 Sold 10 Option CBA CE \$72.00 29112018 - \$352.17 Sold 22 Option WOW CE \$29.89 29112018 -476.45 Sold 15 Option WPL CE \$35.50 29112018 - \$391.45	1,220.0	7	108,303.68 DR
21/11/2018	PP TO W AND M A GALE 46		1,200.00	107,103.68 DR
21/11/2018	PAYMENT TO MORRISON SECURITIES PTY LTD - DT		118.25	106,985.43 DR
22/11/2018	JNL2537 DERIVATIVE JOURNAL DT		0.60	106,984.83 DR
30/11/2018	JNL2645 DERIVATIVE JOURNAL DT		0.55	106,984.28 DR
30/11/2018	MACQUARIE CMA INTEREST PAID INTR 73	109.5		107,093.83 DR
03/12/2018	18976 SOLD 1000 CBA @ 72.0000 50	71,938.20	0	179,032.03 DR
03/12/2018	JNL2663 DERIVATIVE JOURNAL 50 Sold 78 Option AZJ CE \$4.30 20122018 Sold 30 Option QBE CE \$11.50 20122018 Sold 22 Option wow CE \$29.89 20122018	1,002.2	1	180,034.24 DR
04/12/2018	JNL2688 DERIVATIVE JOURNAL 50 S 20 LOT ANZCE\$28 24/01/2019	350.74	4	180,384.98 DR
05/12/2018	PP TO W AND M A GALE 46		1,200.00	179,184.98 DR
07/12/2018	JNL2735 DERIVATIVE JOURNAL 50 S 22 LOT NCMCE\$21 20/12/2018	498.4	5	179,683.43 DR
10/12/2018	TRANSACT FUNDS TFR TO W and M A Gale TD [TRANSACT FUNDS TFR TO W AND M A GALE TD]		5,000.00	174,683.43 DR
10/12/2018	JNL2748 DERIVATIVE JOURNAL 50 S 140 LOT TLSCE\$3.13 20/12/2018 S 20 LOT WBCCE\$27 24/01/2019 B 1 LOT XJOPE\$5500 17/01/2019	179.94	4	174,863.37 DR
11/12/2018	JNL2758 DERIVATIVE JOURNAL 50 S 20 LOT CPUCE\$17 20/12/2018	310.7-	4	175,174.11 DR
11/12/2018	JNL2763 DATA SUBSCRIPTION FEE NOVEMBER 2 DT		66.00	175,108.11 DR
18/12/2018	ANZ DIVIDEND A066/00672342 DVND 56 [System Matched Income Data]	1,600.00	0	176,708.11 DR
19/12/2018	PP TO W AND M A GALE 46		1,200.00	175,508.11 DR
20/12/2018	WBC DIVIDEND 001223098820 DVND 56 [System Matched Income Data]	1,880.00	0	177,388.11 DR
28/12/2018	JNL2923 DERIVATIVE JOURNAL 50 S 1 LOT XJOPE\$5500 17/01/2019	703.10	0	178,091.21 DR
31/12/2018	JNL2940 DERIVATIVE JOURNAL 50 S 78 LOT AZJCE\$4.4 24/01/2019 S 22 LOT NCMCE\$22 24/01/2019 S 22 LOT WOWCE\$30.39 24/01/2019	924.3	5	179,015.56 DR
31/12/2018	MACQUARIE CMA INTEREST PAID INTR 73	185.24	8	179,200.84 DR

General Ledger

Balance	Credit	Debit	Units	Description	Transaction Date
178,000.84 DI	1,200.00			PP TO W AND M A GALE 46	02/01/2019
176,000.84 DI	2,000.00			TRANSACT FUNDS TFR TO GALE NICHOLAS JAME TD	07/01/2019
175,000.84 DI	1,000.00			TRANSACT FUNDS TFR TO W AND M A GALE TD	07/01/2019
174,934.84 DI	66.00			JNL3053 DATA SUBSCRIPTION FEE DECEMBER 2 DT	11/01/2019
173,734.84 DI	1,200.00			PP TO W AND M A GALE 46	16/01/2019
173,910.72 D		175.88		JNL3187 DERIVATIVE JOURNAL 50 S 12 LOT COLCE\$13 21/02/2019	24/01/2019
173,904.01 DI	6.71			JNL3196 DERIVATIVE JOURNAL DT	25/01/2019
240,704.84 DI		66,800.83		24877 SOLD 2200 WOW @ 30.3900 50	29/01/2019
289,064.28 DI		48,359.44		24898 SOLD 2200 NCM @ 22.0000 50	29/01/2019
323,356.39 DI		34,292.11		24865 SOLD 7800 AZJ @ 4.4000 50	29/01/2019
324,177.13 DI		820.74		JNL3212 DERIVATIVE JOURNAL 50 S 20 LOT NCMCE\$23.5 21/02/2019	29/01/2019
322,977.13 DI	1,200.00			PP TO W AND M A GALE 46	30/01/2019
276,618.44 DI	46,358.69			25030 BGHT 2000 NCM @ 23.1600 DT	30/01/2019
277,309.18 DI		690.74		JNL3235 DERIVATIVE JOURNAL 50 S 20 LOT WBCCE\$25.5 21/02/2019	30/01/2019
277,675.28 DI		366.10		JNL3253 DERIVATIVE JOURNAL 50 S 140 LOT TLSWCE\$3.3 14/02/2019	31/01/2019
277,875.69 DI		200.41		MACQUARIE CMA INTEREST PAID INTR 73	31/01/2019
273,375.69 D	4,500.00			TRANSACT FUNDS TFR TO W AND M A GALE TD	01/02/2019
273,309.69 DI	66.00			JNL3388 DATA SUBSCRIPTION FEE JANUARY 20 DT	12/02/2019
270,309.69 D	3,000.00			TRANSACT FUNDS TFR TO W AND M A GALE TD	13/02/2019
269,109.69 D	1,200.00			PP TO W AND M A GALE 46	13/02/2019
269,109.14 DI	0.55			JNL3493 DERIVATIVE JOURNAL DT	20/02/2019
292,589.65 DI		23,480.51		28646 SOLD 1000 NCM @ 23.5000 50	21/02/2019
292,588.00 DI	1.65			JNL3527 DERIVATIVE JOURNAL DT	22/02/2019
343,545.10 DI		50,957.10		29182 SOLD 2000 WBC @ 25.5000 50	25/02/2019
367,025.61 D		23,480.51		29181 SOLD 1000 NCM @ 23.5000 50	25/02/2019
309,837.19 D	57,188.42			29328 BGHT 2000 WOW @ 28.5700 DT	26/02/2019
307,484.93 DI	2,352.26			JNL3572 DERIVATIVE JOURNAL DT	26/02/2019
306,284.93 DI	1,200.00			PP TO W AND M A GALE 46	27/02/2019
306,772.93 DI		488.00		JNL3604 DERIVATIVE JOURNAL 50	27/02/2019
306,533.93 DI	239.00			JNL3617 DERIVATIVE JOURNAL DT	28/02/2019
306,810.04 DI		276.11		MACQUARIE CMA INTEREST PAID INTR 73	28/02/2019
306,649.04 DI	161.00			JNL3635 DERIVATIVE JOURNAL DT	01/03/2019
305,732.54 DI	916.50			JNL3655 DERIVATIVE JOURNAL DT	04/03/2019
309,444.04 DI		3,711.50		JNL3677 DERIVATIVE JOURNAL 50	05/03/2019
308,244.04 DI	1,200.00			PP TO W AND M A GALE 46	13/03/2019
308,664.04 DI	•	420.00		CPU DIV MAR19/00819530 DVND 56 [System Matched Income Data]	15/03/2019

General Ledger

Balance	Credit	Units Debit	Description	Transaction Date
310,569.93 DF		1,905.89	WOODSIDE FIN18/00634994 DVND 56 [System Matched Income Data]	20/03/2019
310,674.65 DF		104.72	NCM DIV 001225461683 DVND 56	22/03/2019
309,474.65 DF	1,200.00		PP TO W AND M A GALE 46	27/03/2019
309,810.56 DF		335.91	MACQUARIE CMA INTEREST PAID INTR 73	29/03/2019
310,930.56 DF		1,120.00	TLS INT DIV 001226248906 DVND 56 [System Matched Income Data]	29/03/2019
311,119.16 DF		188.60	Origin Energy S00060620423 DVND 56 [System Matched Income Data]	29/03/2019
311,149.16 DF		30.00	CWN DIVIDEND APR19/00832990 DVND 56	04/04/2019
312,049.16 DF		900.00	WOW ITM DIV 001227249230 DVND 56	05/04/2019
310,849.16 DF	1,200.00		PP TO W AND M A GALE 46	10/04/2019
310,783.16 DF	66.00		JNL4188 DATA SUBSCRIPTION FEE MARCH 2019 DT	10/04/2019
313,183.16 DF		2,400.00	WESFARMERS LTD INT19/01072495 DVND 56	10/04/2019
314,023.16 DF		840.00	QBE DIVIDEND 18AFP/00860143 DVND 56 [System Matched Income Data]	18/04/2019
312,823.16 DF	1,200.00		PP TO W AND M A GALE 46	24/04/2019
292,823.16 DF	20,000.00		TRANSACT FUNDS TFR TO W AND M A GALE TD	26/04/2019
293,148.50 DF		325.34	MACQUARIE CMA INTEREST PAID INTR 73	30/04/2019
291,948.50 DF	1,200.00		PP TO W AND M A GALE 46	08/05/2019
291,882.50 DF	66.00		JNL4571 DATA SUBSCRIPTION FEE APRIL 2019 DT	09/05/2019
290,682.50 DF	1,200.00		PP TO W AND M A GALE 46	22/05/2019
323,555.89 DF		32,873.39	43485 SOLD 2000 CPU @ 16.4500 50	23/05/2019
324,633.49 DI		1,077.60	JNL4844 DERIVATIVE JOURNAL 50 S 140 LOT TLSCE\$3.68 27/06/2019 S 8 LOT WESCE\$37.97 27/06/2019	27/05/2019
324,313.49 DF	320.00		BPAY TO AUDIT SHIELD BP	31/05/2019
224,313.49 DF	100,000.00		TRANSACT TFR TO 119744415 WAYNE GALE & M DT	31/05/2019
324,313.49 DF		100,000.00	MGALE RECONTRIBUTE DF	31/05/2019
224,313.49 DF	100,000.00		TRANSACT TFR TO 120598990 WAYNE GALE DT	31/05/2019
324,313.49 DF		100,000.00	WGALE RECONTRIBUTE DF	31/05/2019
324,640.83 DF		327.34	MACQUARIE CMA INTEREST PAID INTR 73	31/05/2019
323,440.83 DF	1,200.00		PP TO W AND M A GALE 46	05/06/2019
323,374.83 DF	66.00		JNL5041 DATA SUBSCRIPTION FEE MAY 2019 DT	07/06/2019
322,174.83 DF	1,200.00		PP TO W AND M A GALE 46	19/06/2019
322,167.13 DF	7.70		JNL5326 DERIVATIVE JOURNAL DT	28/06/2019
322,454.72 DF		287.59	MACQUARIE CMA INTEREST PAID INTR 73	28/06/2019
322,454.72 DI	831,735.48	983,205.93	24 9624 (Mostrae Acc. 24 9624)	Wostnes Ass
20.000.00.00			34-8634 (Westpac Acc: 34-8634)	
39,268.66 DF		42 A2	Opening Balance	01/07/2018
39,311.69 DF		43.03	Interest Paid	31/07/2018
39,353.42 DI		41.73	Interest Paid	31/08/2018
39,390.61 DF		37.19	Interest Paid	28/09/2018

General Ledger

Transaction Date	Description	Units	Debit	Credit	Balance \$
31/10/2018	Interest Paid		35.61		39,426.22 DR
30/11/2018	Interest Paid		32.40		39,458.62 DR
31/12/2018	Interest Paid		33.51		39,492.13 DR
31/01/2019	Interest Paid		33.54		39,525.67 DR
28/02/2019	Interest Paid		30.32		39,555.99 DR
29/03/2019	Interest Paid		23.29		39,579.28 DR
30/04/2019	Interest Paid		17.34		39,596.62 DR
31/05/2019	Interest Paid		16.81		39,613.43 DR
28/06/2019	Interest Paid		13.67		39,627.10 DR
			358.44		39,627.10 DR
Westpac Acc	:34-8642 (Westpac Acc:34-8642)				
01/07/2018	Opening Balance				71.75 DR
31/07/2018	Interest Paid		0.01		71.76 DR
31/08/2018	Interest Paid		0.01		71.77 DR
28/09/2018	Interest Paid		0.01		71.78 DR
31/10/2018	Interest Paid		0.01		71.79 DR
30/11/2018	Interest Paid		0.01		71.80 DR
31/12/2018	Interest Paid		0.01		71.81 DR
31/01/2019	Interest Paid		0.01		71.82 DR
28/02/2019	Interest Paid		0.01		71.83 DR
29/03/2019	Interest Paid		0.01		71.84 DR
30/04/2019	Interest Paid		0.01		71.85 DR
31/05/2019	Interest Paid		0.01		71.86 DR
28/06/2019	Interest Paid		0.01		71.87 DR
			0.12		71.87 DR
Sundry Debtors	s (68000 <u>)</u>				
Sundry Debto	ors (68000)				
28/06/2019	S TLS 14000 Settled on 01/07/2019		51,476.63		51,476.63 DR
	<u> </u>		51,476.63		51,476.63 DR
Derivatives (Op	otions, Hybrids, Future Contracts) (72300)				
ANZ JUL-18	CALL 29 (ANZJUL-18CALL29.AX)				
01/07/2018	Opening Balance				410.00 CR
26/07/2018	Revalue ANZ Options			150.74	560.74 CR
27/07/2018	Transfer Expired Option Premium to Share Capital Account		560.74		0.00 DR
		0.00	560.74	150.74	0.00 DR
	CALL 4.5 (AZJJUL-18CALL4.5)				
01/07/2018	Opening Balance				312.00 CR
26/07/2018	Revalue AZJ Options			391.45	703.45 CR
27/07/2018	Expired AZJ Options		703.45		0.00 DR
		0.00	703.45	391.45	0.00 DR
CCL JUL-18	CALL 9 (CCLJUL-18CALL9)				
01/07/2018	Opening Balance				1,039.50 CR
26/07/2018	Revalue CCL Options		691.12		348.38 CR
27/07/2018	Transfer Exercised Option Premium to Share Capital Account		348.38		0.00 DR
		0.00	1,039.50		0.00 DR

General Ledger

Balance \$	Credit	Debit	Units	Description	Transaction Date
				CALL 19 (CPUJUL-18CALL19)	CPU JUL-18 C
290.00 CF				Opening Balance	01/07/2018
530.74 CF	240.74			Revalue CPU Options	26/07/2018
0.00 DF		530.74		Expired CPU Option	26/07/2018
0.00 DF	240.74	530.74	0.00	<u> </u>	
				CALL 13.75 (CWNJUL-18CALL13.75)	CWN JUL-18
192.00 CF				Opening Balance	01/07/2018
331.88 CF	139.88	004.00		Revalue CWN Options	26/07/2018
0.00 DF	139.88	331.88 331.88	0.00	Expired CWN Option	26/07/2018
0.00 DF	139.00	331.00	0.00		ETO Morgin A
17,151.75 DF				ccount (ETO Margin Account) Opening Balance	01/07/2018
15,522.75 DF	1,629.00			OPTIONS NETTING CASH	03/07/2018
	·			SETTLEMENT 50	
14,708.25 DF	814.50			OPTIONS NETTING CASH SETTLEMENT 50	03/07/2018
15,936.75 DF		1,228.50		OPTIONS NETTING CASH SETTLEMENT DT	04/07/2018
16,551.00 DF		614.25		OPTIONS NETTING CASH SETTLEMENT DT	04/07/2018
15,910.50 DF	640.50			OPTIONS NETTING CASH SETTLEMENT 50	05/07/2018
15,590.25 DF	320.25			OPTIONS NETTING CASH SETTLEMENT 50	05/07/2018
16,973.25 DF		1,383.00		OPTIONS NETTING CASH SETTLEMENT DT	06/07/2018
19,868.25 DF		2,895.00		OPTIONS NETTING CASH SETTLEMENT DT	09/07/2018
20,181.00 DF		312.75		OPTIONS NETTING CASH SETTLEMENT DT	10/07/2018
18,639.75 DF	1,541.25			OPTIONS NETTING CASH SETTLEMENT 50	11/07/2018
16,776.00 DF	1,863.75			OPTIONS NETTING CASH SETTLEMENT 50	12/07/2018
18,536.25 DF		1,760.25		OPTIONS NETTING CASH SETTLEMENT DT	13/07/2018
16,971.75 DF	1,564.50			OPTIONS NETTING CASH SETTLEMENT 50	16/07/2018
15,879.00 DF	1,092.75			OPTIONS NETTING CASH SETTLEMENT 50	17/07/2018
13,332.75 DF	2,546.25			OPTIONS NETTING CASH SETTLEMENT 50	18/07/2018
13,814.25 DF		481.50		OPTIONS NETTING CASH SETTLEMENT DT	19/07/2018
13,967.85 DF		153.60		OPTIONS NETTING CASH SETTLEMENT DT	20/07/2018
15,900.00 DF		1,932.15		OPTIONS NETTING CASH SETTLEMENT DT	23/07/2018
13,865.55 DF	2,034.45			OPTIONS NETTING CASH SETTLEMENT 50	24/07/2018
14,338.50 DF		472.95		OPTIONS NETTING CASH SETTLEMENT DT	25/07/2018
13,074.90 DF	1,263.60			OPTIONS NETTING CASH SETTLEMENT 50	26/07/2018
6.94 DF	13,067.96			OPTIONS NETTING CASH SETTLEMENT 50	27/07/2018
1,159.30 DF		1,152.36		Options Sold 27/07/2018; ORG 9.75 Call Ex 30/08/2018 \$358.03 TLS 2.77 Call Ex 16/08/2018 \$383.59	27/07/2018

General Ledger

Transaction Date	Description	Units	Debit	Credit	Balance
	WBC 29.50 Call Ex 09/08/2018 \$410.74				
30/07/2018	OPTIONS NETTING CASH SETTLEMENT DT		4,493.64		5,652.94 D
30/07/2018	Options sold 30/07/2018; CBA 76.00 Call Ex 09/08/2018 \$432.17 CWN 13.75 Call Ex 30/08/2018 \$283.88 NCM 21.50 Call Ex 27/09/20108 \$356.74 QBE 10.25 Call Ex 30/08/2018 \$479.31 STO 6.50 Call Ex 30/08/2018 \$374.31 WOW 30.50 Call Ex 30/08/2018 \$696.45		2,622.86		8,275.80 D
30/07/2018	Transfer Adviser Fees			6.94	8,268.86 DF
31/07/2018	OPTIONS NETTING CASH SETTLEMENT 50			8,268.86	0.00 D
17/08/2018	OPTIONS NETTING CASH SETTLEMENT DT		3.85		3.85 D
23/08/2018	OPTIONS NETTING CASH SETTLEMENT DT		1.65		5.50 D
28/08/2018	JNL1273 DERIVATIVE JOURNAL DT		1.65		7.15 D
22/11/2018	JNL2537 DERIVATIVE JOURNAL DT		0.60		7.75 D
25/02/2019	S 20 ANZ Mar19 28.50 Call @ 0.2800 Open		530.74		538.49 D
26/02/2019	JNL3572 DERIVATIVE JOURNAL DT		2,352.26		2,890.75 D
27/02/2019	JNL3604 DERIVATIVE JOURNAL 50			488.00	2,402.75 D
28/02/2019	JNL3617 DERIVATIVE JOURNAL DT		239.00		2,641.75 DI
01/03/2019	JNL3635 DERIVATIVE JOURNAL DT		161.00		2,802.75 D
04/03/2019	JNL3655 DERIVATIVE JOURNAL DT		916.50		3,719.25 DI
05/03/2019	JNL3677 DERIVATIVE JOURNAL 50			3,711.50	7.75 DI
		0.00	23,710.06	40,854.06	7.75 DI
NCM JUL-18	CALL 22.5 (NCMJUL-18CALL22.5)				
01/07/2018	Opening Balance				150.00 CI
26/07/2018	Revalue NCM Options			194.74	344.74 C
26/07/2018	Expired NCM Option		344.74		0.00 DI
		0.00	344.74	194.74	0.00 DI
Options Positi	ons Options Positions (Options Positions.AX)				
27/07/2018	Options Sold 27/07/2018; ORG 9.75 Call Ex 30/08/2018 \$358.03 TLS 2.77 Call Ex 16/08/2018 \$383.59 WBC 29.50 Call Ex 09/08/2018 \$410.74			1,152.36	1,152.36 Cl
30/07/2018	Options sold 30/07/2018; CBA 76.00 Call Ex 09/08/2018 \$432.17 CWN 13.75 Call Ex 30/08/2018 \$283.88			2,622.86	3,775.22 CI

General Ledger

Transaction Date	Description	Units	Debit	Credit	Balance
	NCM 21.50 Call Ex 27/09/20108 \$356.74 QBE 10.25 Call Ex 30/08/2018 \$479.31 STO 6.50 Call Ex 30/08/2018 \$374.31 WOW 30.50 Call Ex 30/08/2018 \$696.45				
09/08/2018	Option Expired WBC CE\$29.5 27/07/2018 20 LOT CBA CE\$76 30/07/2018 10 LOT		842.91		2,932.31 C
10/08/2018	OPTIONS NETTING CASH SETTLEMENT 50 Sell ANZ 29.50 Call Ex 23/08/2018 \$310.74			310.74	3,243.05 C
13/08/2018	OPTIONS NETTING CASH SETTLEMENT 50 Sell; CBA 76.00 Call Ex 16/08/2018 & 23/08/2018 \$60.85 WBC 30.00 Call Ex 23/08/2018 \$230.74			402.91	3,645.96 C
16/08/2018	Transfer TLS Option exercised premium to share capital account		383.59		3,262.37 C
22/08/2018	Transfer Exercised QBE Options Premium to Share Capital Account		479.31		2,783.06 C
23/08/2018	Expired ANZ Options		310.74		2,472.32
23/08/2018	Expired CBA Options		172.17		2,300.15 (
23/08/2018	Expired WBC Options		230.74		2,069.41
29/08/2018	JNL1292 DERIVATIVE JOURNAL 50 Sold 30 Option QBE \$11.25 27092018			329.31	2,398.72 (
30/08/2018	Transfer CWN Option exercised premium to share capital account		260.22		2,138.50 C
30/08/2018	Transfer STO Option exercised premium to share capital account		374.31		1,764.19 (
30/08/2018	Option Expired ORG CE\$9.75 27/07/2018 18 LOT CWN CE\$13.75 30/07/2018 1 LOT WOW CE\$30.5 30/07/2018 22 LOT		1,078.14		686.05 C
31/08/2018	JNL1332 DERIVATIVE JOURNAL 50 Sold 20 Option ANZ CE \$30 27092018			390.74	1,076.79 C
11/09/2018	JNL1496 DERIVATIVE JOURNAL 50 Sold 140 CE Option TLS \$3.23 -			646.10	1,722.89 (
19/09/2018	JNL1615 DERIVATIVE JOURNAL 50 Sold 18 CE Option ORG\$8.25 - \$331.03 Sold 15 CE Option WPL\$38- \$511.45			842.48	2,565.37 C
21/09/2018	JNL1653 DERIVATIVE JOURNAL 50 Sold 12 CE Option WES\$51.00			511.88	3,077.25 C
24/09/2018	JNL1668 DERIVATIVE JOURNAL 50 Sold 78 CE Option AZJ\$4.2			430.45	3,507.70 (
27/09/2018	Option Expired 30 ANZ CE \$30.00- \$390.74 6 NCM CE \$21.50 - \$358.74 30 QBE CE \$11.25 - \$329.31		1,076.79		2,430.91 C
27/09/2018	JNL1726 DERIVATIVE JOURNAL 50			350.74	2,781.65 C
08/10/2018	Sold 20 CE Option CPU\$20.50 JNL1856 DERIVATIVE JOURNAL 50 Sold 30 CE Option QBE\$11.75			269.31	3,050.96
09/10/2018	JNL1887 DERIVATIVE JOURNAL 50 Sold 20 CE Option ANZ\$27.50			430.74	3,481.70 C

General Ledger

Balanc	Credit	Debit	Units	Description	Transaction Date
0.00		3,481.70		OPTION EXPIRED TLS CE\$3.23 10/09/2018 140 LOT ORG CE\$8.25 18/09/2018 18 LOT WPL CE\$38 18/09/2018 15 LOT WES CE\$51 20/09/2018 12 LOT AZJ CE\$4.2 21/09/2018 78 LOT CPU CE\$20.5 26/09/2018 20 LOT QBE CE\$11.75 05/10/2018 30 LOT ANZ CE\$27.5 08/10/2018 20 LOT	25/10/2018
740.45	740.45			JNL2192 DERIVATIVE JOURNAL 50 SOLD NCM-CE\$21.50 29112018	29/10/2018
1,219.76(479.31			JNL2284 DERIVATIVE JOURNAL 50 Sold 30 Option QBE-CE-\$11.50- 29/11/2018	02/11/2018
2,499.83	1,280.07			S 78 LOT AZJCE\$4.3 29/11/2018 S 20 LOT CPUCE\$20.5 29/11/2018 S 12 LOT WESCE\$47.5 29/11/2018	07/11/2018
2,865.93	366.10			JNL2367 DERIVATIVE JOURNAL 50 Sold 140 Option TLS CE \$3.16 29112018	08/11/2018
4,086.00	1,220.07			JNL2386 DERIVATIVE JOURNAL 50 Sold 10 Option CBA CE \$72.00 29112018 - \$352.17 Sold 22 Option WOW CE \$29.89 29112018 -476.45 Sold 15 Option WPL CE \$35.50 29112018 - \$391.45	09/11/2018
0.00		4,086.00		NOV 18 OPTION SETTLEMENT	29/11/2018
1,002.21(1,002.21			JNL2663 DERIVATIVE JOURNAL 50 Sold 78 Option AZJ CE \$4.30 20122018 Sold 30 Option QBE CE \$11.50 20122018 Sold 22 Option wow CE \$29.89 20122018	03/12/2018
1,352.95(350.74			JNL2688 DERIVATIVE JOURNAL 50 S 20 LOT ANZCE\$28 24/01/2019	04/12/2018
1,851.40(498.45			JNL2735 DERIVATIVE JOURNAL 50 S 22 LOT NCMCE\$21 20/12/2018	07/12/2018
2,031.34 (179.94			JNL2748 DERIVATIVE JOURNAL 50 S 140 LOT TLSCE\$3.13 20/12/2018 S 20 LOT WBCCE\$27 24/01/2019 B 1 LOT XJOPE\$5500 17/01/2019	10/12/2018
2,342.08	310.74			JNL2758 DERIVATIVE JOURNAL 50 S 20 LOT CPUCE\$17 20/12/2018	11/12/2018
234.58		2,107.50		Option Expired AZJ CE\$4.3 30/11/2018 78 LOT QBE CE\$11.5 30/11/2018 30 LOT WOW CE\$29.89 30/11/2018 22 LOT	20/12/2018
58.38		176.20		CAPITAL GAIN ON XJO OPTION SETTLED	27/12/2018
761.48(703.10			JNL2923 DERIVATIVE JOURNAL 50 S 1 LOT XJOPE\$5500 17/01/2019	28/12/2018
1,685.83	924.35			JNL2940 DERIVATIVE JOURNAL 50 S 78 LOT AZJCE\$4.4 24/01/2019 S 22 LOT NCMCE\$22 24/01/2019 S 22 LOT WOWCE\$30.39 24/01/2019	31/12/2018

General Ledger

Balance	Credit	Debit	Units	Description	Transaction Date
1,861.71 CF	175.88			JNL3187 DERIVATIVE JOURNAL 50 S 12 LOT COLCE\$13 21/02/2019	24/01/2019
1,626.26 CF		235.45		Transfer AZJ Option exercised premium to share capital account	24/01/2019
1,215.81 CF		410.45		Transfer NCMOption exercised premium to share capital account	24/01/2019
937.36 CF		278.45		Transfer WOW Option exercised premium to share capital account	24/01/2019
175.88 CF		761.48		Option Expired ANZ CE\$28 03/12/2018 20 LOT WBC CE\$27 07/12/2018 20 LOT	24/01/2019
996.62 CF	820.74			JNL3212 DERIVATIVE JOURNAL 50 S 20 LOT NCMCE\$23.5 21/02/2019	29/01/2019
1,687.36 CF	690.74			JNL3235 DERIVATIVE JOURNAL 50 S 20 LOT WBCCE\$25.5 21/02/2019	30/01/2019
2,053.46 CF	366.10			JNL3253 DERIVATIVE JOURNAL 50 S 140 LOT TLSWCE\$3.3 14/02/2019	31/01/2019
1,687.36 CF		366.10		Option Expired TLSW CE\$3.3 30/01/2019 140 LOT	14/02/2019
866.62 CF		820.74		Transfer NCM Option exercised premium	21/02/2019
175.88 CF		690.74		to share capital account Transfer WBC Option exercised premium to share capital account	21/02/2019
0.00 DF		175.88		Option Expired COL CE\$13 23/01/2019 12 LOT	21/02/2019
530.74 CF	530.74			S 20 ANZ Mar19 28.50 Call @ 0.2800 Open	25/02/2019
0.00 DF		530.74		Option Expired ANZ CE\$28.5 25/02/2019 20 LOT	28/03/2019
1,077.60 CF	1,077.60			JNL4844 DERIVATIVE JOURNAL 50 S 140 LOT TLSCE\$3.68 27/06/2019 S 8 LOT WESCE\$37.97 27/06/2019	27/05/2019
571.50 CF		506.10		Transfer TLS Option exercised premium to share capital account	27/06/2019
0.00 DF		571.50		Option Expired WES CE\$37.97 24/05/2019 8 LOT	27/06/2019
0.00 DF	20,407.95	20,407.95	0.00		
				CALL 10 (ORGJUL-18CALL10.AX)	ORG JUL-18 (
513.00 CF				Opening Balance	01/07/2018
421.03 CF		91.97		Revalue ORG Option	26/07/2018
0.00 DF		421.03 513.00	0.00	Expired ORG Option	26/07/2018
3.00 21				 CALL 10.75 (QBEJUL-18CALL10.75)	ORE IIII -19 C
27.00 CF				,	01/07/2018
569.31 CF	542.31			Opening Balance	26/07/2018
0.00 DF	042.31	569.31		Revalue QBE Option Expired QBE Option	26/07/2018
0.00 DF	542.31	569.31	0.00		

General Ledger

Transaction Date	Description	Units	Debit	Credit	Balance
SHL JUL-18 C	CALL 24.5 (SHLJUL-18CALL24.5)				
01/07/2018	Opening Balance				516.00 C
26/07/2018	Revalue SHL Option		136.12		379.88 C
27/07/2018	Transfer Exercised Option Premium to Share Capital Account		379.88		0.00 DI
		0.00	516.00		0.00 DI
STO JUL-18 (CALL 6 (STOJUL-18CALL6)				
01/07/2018	Opening Balance				1,292.00 CI
26/07/2018	Revalue STO Option		643.26		648.74 CI
27/07/2018	Transfer Call option premium to share cast base - Capital Gain occurred from excess of Return of Capital		648.74		0.00 DF
	_	0.00	1,292.00		0.00 DI
TLS JUL-18 C	CALL 2.97 (TLSJUL-18CALL2.97)				
01/07/2018	Opening Balance				56.00 CF
26/07/2018	Expired TLS Option		383.59		327.59 DF
26/07/2018	Revalue TLS Option			327.59	0.00 DF
		0.00	383.59	327.59	0.00 DI
WBC JUL-18	CALL 29.5 (WBCJUL-18CALL29.5)				
01/07/2018	Opening Balance				810.00 CI
26/07/2018	Revalue WBC Option		279.26		530.74 CI
26/07/2018	Expired WBC Option		530.74		0.00 DI
		0.00	810.00		0.00 DF
WES JUL-18	CALL 45.5 (WESJUL-18CALL45.5)				
01/07/2018	Opening Balance				4,794.00 CF
26/07/2018	Revalue WES Option		4,054.12		739.88 CI
27/07/2018	Transfer WES Option Premium to Share		739.88		0.00 DF
	account	0.00	4,794.00		0.00 DF
WOW JUL-18	 CALL 29.5 (WOWJUL-18CALL29.5)				0.00 2.
01/07/2018	Opening Balance				1,830.00 CF
26/07/2018	Revalue WOW option		1,476.05		353.95 CF
27/07/2018	Transfer Exercised July Option to Share Capital Account		353.95		0.00 DF
		0.00	1,830.00		0.00 DF
WPL JUL-18 (CALL 35.83 (WPLJUL-18CALL35.83)				
01/07/2018	Opening Balance				982.50 CF
26/07/2018	Revalue WPL Option		111.05		871.45 CF
26/07/2018	Expired WPL Option		871.45		0.00 DF
		0.00	982.50		0.00 DF
ares in Listed	d Companies (Australian) (77600)				
Australia And	New Zealand Banking Group Limited (ANZ.AX)				
01/07/2018	Opening Balance	2,000.00			56,480.00 DF
27/07/2018	Transfer Expired Option Premium to Share Capital Account	0.00		560.74	55,919.26 DF
30/07/2018	S ANZ 2000 47176983 50	(2,000.00)		55,829.97	89.29 DF
30/07/2018	Unrealised Gain writeback as at 30/07/2018			89.29	0.00 DF

General Ledger

Balance \$	Credit	Debit	Units	Description	Transaction Date
58,452.56 DR		58,452.56	2,000.00	B ANZ 2000 47907137 DT	13/08/2018
56,020.00 DR	2,432.56			Revaluation - 30/05/2019 @ \$28.010000 (System Price) - 2,000.000000 Units on hand	30/05/2019
56,420.00 DR		400.00		Revaluation - 28/06/2019 @ \$28.210000 (System Price) - 2,000.000000 Units on hand	30/06/2019
56,420.00 DR	58,912.56	58,852.56	2,000.00		
				ngs Limited (AZJ.AX)	Aurizon Holdii
33,774.00 DR			7,800.00	Opening Balance	01/07/2018
34,554.00 DR		780.00		Revaluation - 08/08/2018 @ \$4.430000 (System Price) - 7,800.000000 Units on hand	08/08/2018
34,318.55 DR	235.45		0.00	Transfer AZJ Option exercised premium	24/01/2019
3,811.86 CR	38,130.41		(7,800.00)	to share capital account 24865 SOLD 7800 AZJ @ 4.4000 50	29/01/2019
780.00 DR	·	4,591.86	, , ,	Unrealised Gain writeback as at	29/01/2019
0.00 DR	780.00			29/01/2019 Revaluation - 30/05/2019 @ \$0.000000 - 0.000000 Units on hand	30/05/2019
0.00 DR	39,145.86	5,371.86	0.00	_	
				th Bank Of Australia. (CBA.AX)	Commonweal
74,927.38 DR		74,927.38	1,000.00	B CBA 1000 47319407 DT	01/08/2018
74,810.00 DR	117.38	,	,	Revaluation - 08/08/2018 @ \$74.810000 (System Price) - 1,000.000000 Units on hand	08/08/2018
74,457.83 DR	352.17		0.00	NOV 18 OPTION SETTLEMENT	29/11/2018
74,458.38 DR		0.55	0.00	JNL2645 DERIVATIVE JOURNAL DT	30/11/2018
117.38 CR	74,575.76		(1,000.00)	18976 SOLD 1000 CBA @ 72.0000 50	03/12/2018
0.00 DR		117.38		Revaluation - 30/05/2019 @ \$0.000000 - 0.000000 Units on hand	30/05/2019
0.00 DR	75,045.31	75,045.31	0.00		
				natil Limited (CCL.AX)	Coca-cola Am
30,360.00 DR			3,300.00	Opening Balance	01/07/2018
30,011.62 DR	348.38		0.00	Transfer Exercised Option Premium to Share Capital Account	27/07/2018
15,242.50 CR	45,254.12		(3,300.00)	S CCL 3300 47176992 50	30/07/2018
0.01 DR		15,242.51		Unrealised Gain writeback as at 30/07/2018	30/07/2018
0.00 DR	0.01			Revaluation - 08/08/2018 @ \$0.000000 - 0.000000 Units on hand	08/08/2018
0.00 DR	45,602.51	15,242.51	0.00		
				Limited. (COL.AX)	Coles Group I
17,081.17 DR		17,081.17	1,200.00	1:1 DIST OF SHARES IN COLES GROUP	23/11/2018
15,036.00 DR	2,045.17			Revaluation - 30/05/2019 @ \$12.530000 (System Price) - 1,200.000000 Units on hand	30/05/2019
16,020.00 DR		984.00		Revaluation - 28/06/2019 @ \$13.350000 (System Price) - 1,200.000000 Units on hand	30/06/2019
16,020.00 DR	2,045.17	18,065.17	1,200.00		
16,020.00 DR	2,045.17	18,065.17	1,200.00	re Limited. (CPU.AX)	Computersha

General Ledger

Balance	Credit	Debit	Units	Description	Transaction Date
36,960.00 DF		100.00		Revaluation - 08/08/2018 @ \$18.480000 (System Price) - 2,000.000000 Units on hand	08/08/2018
46.81 DF	36,913.19		(2,000.00)	43485 SOLD 2000 CPU @ 16.4500 50	23/05/2019
980.00 DF		933.19		Unrealised Gain writeback as at 23/05/2019	23/05/2019
0.00 DF	980.00			Revaluation - 30/05/2019 @ \$0.000000 - 0.000000 Units on hand	30/05/2019
0.00 DF	37,893.19	1,033.19	0.00		
				s Limited (CWN.AX)	Crown Resort
16,200.00 DF			1,200.00	Opening Balance	01/07/2018
15,984.00 DF	216.00			Revaluation - 08/08/2018 @ \$13.320000 (System Price) - 1,200.000000 Units on hand	08/08/2018
15,723.78 DF	260.22		0.00	Transfer CWN Option exercised premium to share capital account	30/08/2018
763.30 DF	14,960.48		(1,100.00)	4701 SOLD 1100 CWN @ 13.7500 50	03/09/2018
1,134.00 DF		370.70		Unrealised Gain writeback as at 03/09/2018	03/09/2018
1,292.00 DF		158.00		Revaluation - 30/05/2019 @ \$12.920000 (System Price) - 100.000000 Units on hand	30/05/2019
1,245.00 DF	47.00			Revaluation - 28/06/2019 @ \$12.450000 (System Price) - 100.000000 Units on hand	30/06/2019
1,245.00 DF	15,483.70	528.70	100.00		
				ing Limited (NCM.AX)	Newcrest Mini
13,080.00 DF			600.00	Opening Balance	01/07/2018
12,600.00 DF	480.00			Revaluation - 08/08/2018 @ \$21.000000 (System Price) - 600.000000 Units on hand	08/08/2018
44,041.78 DF		31,441.78	1,600.00	10522 BGHT 1600 NCM @ 19.6353 DT	10/10/2018
43,631.33 DF	410.45		0.00	Transfer NCMOption exercised premium to share capital account	24/01/2019
2,733.97 DF	40,897.36		(2,200.00)	24898 SOLD 2200 NCM @ 22.0000 50	29/01/2019
50.09 CF	2,784.06			Unrealised Gain writeback as at 29/01/2019	29/01/2019
46,308.60 DF		46,358.69	2,000.00	25030 BGHT 2000 NCM @ 23.1600 DT	30/01/2019
45,487.86 DF	820.74		0.00	Transfer NCM Option exercised premium to share capital account	21/02/2019
22,503.93 DF	22,983.93		(1,000.00)	28646 SOLD 1000 NCM @ 23.5000 50	21/02/2019
480.00 CF	22,983.93		(1,000.00)	29181 SOLD 1000 NCM @ 23.5000 50	25/02/2019
0.00 DF		480.00		Revaluation - 30/05/2019 @ \$0.000000 - 0.000000 Units on hand	30/05/2019
0.00 DF	91,360.47	78,280.47	0.00		
				bal Investments Limited (NGI.AX)	Navigator Glo
24,030.00 DF			4,500.00	Opening Balance	01/07/2018
25,785.00 DF		1,755.00		Revaluation - 08/08/2018 @ \$5.730000 (System Price) - 4,500.000000 Units on hand	08/08/2018
16,092.58 DF	9,692.42		(4,500.00)	9772 SOLD 4500 NGI @ 5.1500 50	04/10/2018
1,755.00 DF	14,337.58			Unrealised Gain writeback as at 04/10/2018	04/10/2018

General Ledger

Balanc	Credit	Debit	Units	Description	Transaction Date
0.00	1,755.00			Revaluation - 30/05/2019 @ \$0.000000 - 0.000000 Units on hand	30/05/2019
0.00	25,785.00	1,755.00	0.00		
				Limited (ORG.AX)	Origin Energy
18,916.58			1,886.00	Opening Balance	01/07/2018
18,595.96	320.62			Revaluation - 08/08/2018 @ \$9.860000 (System Price) - 1,886.000000 Units on hand	08/08/2018
13,843.24	4,752.72			Revaluation - 30/05/2019 @ \$7.340000 (System Price) - 1,886.000000 Units on hand	30/05/2019
13,786.66	56.58			Revaluation - 28/06/2019 @ \$7.310000 (System Price) - 1,886.000000 Units on hand	30/06/2019
13,786.66	5,129.92		1,886.00		
				ee Group Limited (QBE.AX)	QBE Insuranc
29,220.00			3,000.00	Opening Balance	01/07/2018
30,510.00		1,290.00	.,	Revaluation - 08/08/2018 @ \$10.170000 (System Price) - 3,000.000000 Units on	08/08/2018
30,030.69	479.31		0.00	hand Transfer Exercised QBE Options Premium to Share Capital Account	22/08/2018
958.29	30,988.98		(3,000.00)	S QBE 3000 48785158 50	27/08/2018
1,290.00		2,248.29		Unrealised Gain writeback as at 27/08/2018	27/08/2018
34,136.54		32,846.54	3,000.00	3810 BGHT 3000 QBE @ 10.9400 DT	30/08/2018
35,340.00		1,203.46		Revaluation - 30/05/2019 @ \$11.780000 (System Price) - 3,000.000000 Units on	30/05/2019
35,490.00		150.00		hand Revaluation - 28/06/2019 @ \$11.830000 (System Price) - 3,000.000000 Units on hand	30/06/2019
35,490.00	31,468.29	37,738.29	3,000.00		
				are Limited (SHL.AX)	Sonic Healthc
29,436.00			1,200.00	Opening Balance	01/07/2018
29,056.12	379.88		0.00	Transfer Exercised Option Premium to Share Capital Account	27/07/2018
8,625.96	20,430.16		(1,200.00)	S SHL 1200 47177380 50	30/07/2018
0.00	8,625.96			Unrealised Gain writeback as at 30/07/2018	30/07/2018
0.00	29,436.00		0.00		
					Santos Limited
21,907.38			3,494.00	Opening Balance	01/07/2018
21,258.64	648.74		0.00	Transfer Call option premium to share cast base - Capital Gain occurred from excess of Return of Capital	27/07/2018
4,359.13	25,617.77		(3,400.00)	S STO 3400 47177458 50	30/07/2018
162.87		4,522.00		Unrealised Gain writeback as at 30/07/2018	30/07/2018
18,746.71		18,583.84	2,906.00	B STO 2906 47319331 DT	01/08/2018
19,890.00		1,143.29		Revaluation - 08/08/2018 @ \$6.630000 (System Price) - 3,000.000000 Units on hand	08/08/2018
1,392.58	18,497.42		(3,000.00)	3552 SOLD 3000 STO @ 6.5000 50	29/08/2018
1,517.60		125.02		Unrealised Gain writeback as at 29/08/2018	29/08/2018

General Ledger

Balance \$	Credit	Debit	Units	Description	Transaction Date
1,143.29 DR	374.31		0.00	Transfer STO Option exercised premium to share capital account	30/08/2018
0.00 DR	1,143.29			Revaluation - 30/05/2019 @ \$0.000000 - 0.000000 Units on hand	30/05/2019
0.00 DR	46,281.53	24,374.15	0.00		
				ration Limited. (TLS.AX)	Telstra Corpor
18,340.00 DR			7,000.00	Opening Balance	01/07/2018
19,670.00 DR		1,330.00		Revaluation - 08/08/2018 @ \$2.810000 (System Price) - 7,000.000000 Units on hand	08/08/2018
19,286.41 DR	383.59		0.00	Transfer TLS Option exercised premium to share capital account	16/08/2018
62,164.97 DR		42,878.56	14,000.00	B TLS 14000 48391864 DT	21/08/2018
22,665.51 DR	39,499.46		(7,000.00)	S TLS 7000 48391527 50	21/08/2018
29,846.53 DR		7,181.02		Unrealised Gain writeback as at 21/08/2018	21/08/2018
50,820.00 DR		20,973.47		Revaluation - 30/05/2019 @ \$3.630000 (System Price) - 14,000.000000 Units on hand	30/05/2019
50,313.90 DR	506.10		0.00	Transfer TLS Option exercised premium to share capital account	27/06/2019
7,941.44 DR	42,372.46		(14,000.00)	S TLS 14000 Settled on 01/07/2019	28/06/2019
22,303.47 DR		14,362.03		Unrealised Gain writeback as at 28/06/2019	28/06/2019
0.00 DR	22,303.47			Revaluation - 30/06/2019 @ \$0.000000 - 0.000000 Units on hand	30/06/2019
0.00 DR	105,065.08	86,725.08	0.00		
				king Corporation (WBC.AX)	Westpac Bank
58,600.00 DR			2,000.00	Opening Balance	01/07/2018
58,500.00 DR	100.00			Revaluation - 08/08/2018 @ \$29.250000 (System Price) - 2,000.000000 Units on hand	08/08/2018
57,809.26 DR	690.74		0.00	Transfer WBC Option exercised premium to share capital account	21/02/2019
87.47 DR	57,721.79		(2,000.00)	29182 SOLD 2000 WBC @ 25.5000 50	25/02/2019
100.00 CR	187.47			Unrealised Gain writeback as at 25/02/2019	25/02/2019
0.00 DR		100.00		Revaluation - 30/05/2019 @ \$0.000000 - 0.000000 Units on hand	30/05/2019
0.00 DR	58,700.00	100.00	0.00		
				imited (WES.AX)	Wesfarmers L
61,700.00 DR			1,250.00	Opening Balance	01/07/2018
60,960.12 DR	739.88		0.00	Transfer WES Option Premium to Share account	27/07/2018
10,428.94 DR	50,531.18		(1,200.00)	S WES 1200 47177735 50	30/07/2018
2,285.85 DR	8,143.09			Unrealised Gain writeback as at 30/07/2018	30/07/2018
59,423.23 DR		57,137.38	1,150.00	B WES 1150 47319621 DT	01/08/2018
		828.77		Revaluation - 08/08/2018 @ \$50.210000 (System Price) - 1,200.000000 Units on	08/08/2018
60,252.00 DR				hand	
60,252.00 DR 43,170.83 DR	17,081.17		0.00	hand 1:1 DIST OF SHARES IN COLES GROUP	23/11/2018

General Ledger

Transaction Date	Description	Units	Debit	Credit	Balance
30/06/2019	Revaluation - 28/06/2019 @ \$36.160000 (System Price) - 1,200.000000 Units on hand			960.00	43,392.00 DI
		1,200.00	59,147.32	77,455.32	43,392.00 D
Woolworths G	roup Limited (WOW.AX)				
01/07/2018	Opening Balance	1,595.00			48,679.40 D
27/07/2018	Transfer Exercised July Option to Share	0.00		353.95	48,325.45 D
30/07/2018	Capital Account S WOW 1500 47177748 50	(1,500.00)		53,640.07	5,314.62 C
30/07/2018	Unrealised Gain writeback as at	,	9,311.38	,	3,996.76 D
01/09/2019	30/07/2018 B WOW 3105 47310633 DT	2 105 00	62 205 70		67 202 EE D
01/08/2018 08/08/2018	B WOW 2105 47319622 DT Revaluation - 08/08/2018 @ \$29.930000	2,105.00	63,205.79	1 356 55	67,202.55 D 65,846.00 D
00/00/2016	(System Price) - 2,200.000000 Units on hand			1,356.55	65,646.00 D
24/01/2019	Transfer WOW Option exercised premium to share capital account	0.00		278.45	65,567.55 D
29/01/2019	24877 SOLD 2200 WOW @ 30.3900 50	(2,200.00)		65,683.82	116.27 C
29/01/2019	Unrealised Gain writeback as at 29/01/2019			1,240.28	1,356.55 C
26/02/2019	29328 BGHT 2000 WOW @ 28.5700 DT	2,000.00	57,188.42		55,831.87 D
30/05/2019	Revaluation - 30/05/2019 @ \$31.490000 (System Price) - 2,000.000000 Units on hand		7,148.13		62,980.00 D
30/06/2019	Revaluation - 28/06/2019 @ \$33.230000 (System Price) - 2,000.000000 Units on hand		3,480.00		66,460.00 E
		2,000.00	140,333.72	122,553.12	66,460.00 D
Woodside Pet	roleum Ltd (WPL.AX)				
01/07/2018	Opening Balance	1,500.00			53,190.00 D
08/08/2018	Revaluation - 08/08/2018 @ \$36.550000 (System Price) - 1,500.000000 Units on hand		1,635.00		54,825.00 D
30/05/2019	Revaluation - 30/05/2019 @ \$35.790000 (System Price) - 1,500.000000 Units on hand			1,140.00	53,685.00 D
30/06/2019	Revaluation - 28/06/2019 @ \$36.360000 (System Price) - 1,500.000000 Units on		855.00		54,540.00 D
	hand	1,500.00	2,490.00	1,140.00	54,540.00 D
S&P/ASX 200	(XJO.AX)				
07/12/2018	Buy 20 Australia 200 Cash	20.00	113,372.40		113,372.40 D
07/12/2018	Price Adjustment	0.00	1.06		113,373.46 D
07/12/2018	Premium	0.00	40.00		113,413.46 D
07/12/2018	Premium Refunded	0.00		40.00	113,373.46 D
07/12/2018	Holding Costs	0.00	1.87		113,375.33 D
07/12/2018	Sell 20 Australia 200 Cash	(20.00)		113,375.33	0.00 D
		0.00	113,415.33	113,415.33	0.00 D
come Tax Pay	able/Refundable (85000)				
Income Tax Pa	ayable/Refundable (85000)				
01/07/2018	Opening Balance				8,673.44 D
03/07/2018	ATO ATO002000009635818 50			4,824.22	3,849.22 D
30/05/2019	Create Entries - Franking Credits Adjustment - 30/05/2019		8,395.95		12,245.17 D
	· —		8,395.95	4,824.22	12,245.17 D

General Ledger

For The Period 01 July 2018 - 30 June 2019

Transaction Date	Description	Units	Debit	Credit	Balance \$
Sundry Creditor	rs (88000)				
Sundry Credite	ors (88000)				
01/07/2018	Opening Balance				57,139.04 CR
02/07/2018	BUY was entered in 2017/2018 - payment allocated against Creditors - re B WBC 2000 45842003 DT		58,412.53		1,273.49 DR
02/07/2018	OPTIONS NETTING CASH SETTLEMENT 50			1,273.49	0.00 DR
			58,412.53	1,273.49	0.00 DR
Manual Suspens	se Account (99900)				
Manual Suspe	ense Account (99900)				
07/11/2018	S 78 LOT AZJCE\$4.3 29/11/2018 S 20 LOT CPUCE\$20.5 29/11/2018 S 12 LOT WESCE\$47.5 29/11/2018		1,321.32		1,321.32 DR
07/11/2018	RECEIPT FROM MORRISON SECURITIES PTY LTD 50			1,321.32	0.00 DR
			1,321.32	1,321.32	0.00 DR

Total Debits: 3,822,305.46
Total Credits: 3,822,305.46

Statement of Financial Position

As at 30 June 2019

	Note	2019	2018
		\$	\$
Assets			
Investments			
Derivatives (Options, Hybrids, Future Contracts)	2	7.75	3,937.75
Shares in Listed Companies (Australian)	3	287,353.66	550,773.36
Total Investments	_	287,361.41	554,711.11
Other Assets			
Sundry Debtors		51,476.63	0.00
Macquarie A/c 962279501		322,454.72	170,984.27
Commonwealth A/c 10901915		100.00	100.00
Westpac Acc: 34-8634		39,627.10	39,268.66
Westpac Acc:34-8642		71.87	71.75
CMC Markets 16482290		8,287.07	10,000.00
Income Tax Refundable		12,245.17	8,673.44
Total Other Assets	_	434,262.56	229,098.12
Total Assets	- -	721,623.97	783,809.23
Less:			
Liabilities			
Sundry Creditors		0.00	57,139.04
Total Liabilities	_	0.00	57,139.04
Net assets available to pay benefits	- -	721,623.97	726,670.19
Represented by:			
Liability for accrued benefits allocated to members' accounts	5, 6		
Gale, Wayne - Pension (Account Based Pension 4)		301,641.62	425,935.17
Gale, Wayne - Pension (Account Based Pension 2)		103,152.29	99,288.61
Gale, Wayne - Pension (Account Based Pension 5)		100,596.04	0.00
Gale, Margaret Ann - Pension (Pension)		11,454.31	102,157.27
Gale, Margaret Ann - Pension (Account Based Pension 4)		104,184.35	99,289.14
Gale, Margaret Ann - Pension (Account Based Pension 6)		100,595.36	0.00
Gale, Margaret Arin - Ferision (Account based Ferision 6)		.00,000.00	0.00

Operating Statement

For the year ended 30 June 2019

	Note	2019	2018
		\$	\$
Income			
Investment Income			
Trust Distributions	9	20,247.69	0.00
Dividends Received	8	21,210.42	12,250.71
Interest Received		2,921.22	5,245.04
Investment Gains			
Changes in Market Values	10	12,801.16	25,669.54
Contribution Income			
Personal Non Concessional		200,000.00	200,000.00
Other Contributions		500.00	0.00
Total Income		257,680.49	243,165.29
Expenses			
Accountancy Fees		0.00	5,390.00
Administration Costs		819.50	1,012.61
ATO Supervisory Levy		259.00	259.00
Auditor's Remuneration		0.00	781.00
Advisor Fees		24.16	0.00
Insurance		320.00	0.00
Member Payments			
Pensions Paid		269,700.00	231,200.00
Total Expenses		271,122.66	238,642.61
Benefits accrued as a result of operations before income tax		(13,442.17)	4,522.68
-	11	(8,395.95)	(3,849.22)
Income Tax Expense	1.1	(0,333.33)	(3,0+3.22)

Fund Summary Report

As at 30/06/2019

Fund Details

Date Formed: 20/11/2008 Period: 01/07/2018 - 30/06/2019

Tax File Number: Provided Fund Type: SMSF
ABN: 60569208970 GST Registered: No

Postal Address: Physical Address:

27 Yaldara Street 27 Yaldara Street

Carseldine, Queensland 4034 Carseldine, Queensland 4034

Members

Number of Members: 2

Name	Age	Member Accounts	Pension Accounts	Tax File Number	Beneficiary Details
Gale, Wayne	64	6	5	Provided	Provided
Gale, Margaret Ann	64	7	6	Provided	Provided

Fund Relationships

Relationship Type	Contact
Accountant	Sam Greco & Co Chartered Accountants
Accountant/Bookkeeper	Sam Greco & Co Chartered Accountants
Auditor	Boys, Anthony
Auditor	Super Audits Pty Ltd
Fund Contact	Gale Wayne and Margaret
Fund Contact	Gale, Wayne
Fund Contact	Gale, Margaret Ann
Tax Agent	Sam Greco & Co Chartered Accountants
Trustee	Gale, Wayne
Trustee	Gale, Margaret Ann

Cannot generate Depreciation Schedule report. ERROR - There are no depreciation records. Dep	reciation Schedule
Report cannot be displayed.	