## Create Entries Report

For the period 01 July 2021 to 30 June 2022

eate Entries Financial Year Summary 01 July 2021 - 30 June 2022	
Total Profit	Amour
Income	62,750.9
Less Expense	41,924.0
Total Profit	20,826.9
Tax Summary	Amour
Fund Tax Rate	15.00 %
Total Profit	20,826.9
Less Permanent Differences	(44,608.74
Less Timing Differences	0.0
Less Exempt Pension Income	125,322.0
Less Other Non Taxable Income	(30,500.00
Less LIC Deductions	0.0
Add SMSF Non Deductible Expenses	11,424.0
Add Other Non Deductible Expenses	0.0
Add Total Franking/Foreign/TFN/FRW Credits	35,718.7
Less Realised Accounting Capital Gains	13,334.2
Less Accounting Trust Distributions	17,039.1
Add Taxable Trust Distributions	12,618.9
Less Tax Losses Deducted	0.0
Add SMSF Annual Return Rounding	(1.98
Taxable Income	0.0
Income Tax on Taxable Income or Loss	0.0
Profit/(Loss) Available for Allocation	Amour
Total Available Profit	51,326.9
Franking Credits	35,718.7
TFN Credits	0.0
Foreign Credits	0.0
FRW Credits	0.0
Total	87,045.6
Income Tax Expense Available for Allocation	Amour
Total Income Tax Expense Allocation	0.0

### Final Segment 1 from 01 July 2021 to 30 June 2022

Total Profit		Amou
Income		62,750.9
Less Expense		41,924.0
Total Profit		20,826.9
Create Entries Summary		Amou
Fund Tax Rate		15.00
Total Profit		20,826.9
Less Permanent Differences		(44,608.7
Less Timing Differences		0.0
Less Exempt Pension Income		125,324.0
Less Other Non Taxable Income		(30,500.0
Add SMSF Non Deductible Expenses		11,424.0
Add Other Non Deductible Expenses		0.0
Add Total Franking/Foreign/TFN/FRW Cre	edits	35,718.7
Less Realised Accounting Capital Gains		13,334.2
Less Accounting Trust Distributions		17,039.1
Add Taxable Trust Distributions		12,618.9
Less Tax Losses Deducted		0.0
Taxable Income		0.0
Income Tax on Taxable Income or Loss	i de la construcción de la constru	0.0
Member Weighted Balance Summary	Weighting%	Amou
Terrence Nichols(NICTER00001P)	97.19	1,352,926.8
Terrence Nichols(NICTER00002P)	2.81	39,139.9
Terrence Nichols(NICTER00002P) Terrence Nichols(NICTER00003A)	2.81 0.00	39,139.9
Terrence Nichols(NICTER00003A) Profit/(Loss) Available for Allocation		39,139.5 0.0
Terrence Nichols(NICTER00003A) Profit/(Loss) Available for Allocation Total Available Profit		39,139.9 0.0 51,326.9
Terrence Nichols(NICTER00003A) Profit/(Loss) Available for Allocation Total Available Profit Franking Credits		39,139.9 0.0 51,326.9 35,718.7
Terrence Nichols(NICTER00003A) Profit/(Loss) Available for Allocation Total Available Profit Franking Credits TFN Credits		39,139.9 0.0 51,326.9 35,718.7 0.0
Terrence Nichols(NICTER00003A) Profit/(Loss) Available for Allocation Total Available Profit Franking Credits		39,139.9 0.0 51,326.9
Terrence Nichols(NICTER00003A) Profit/(Loss) Available for Allocation Total Available Profit Franking Credits TFN Credits		39,139.9 0.0 51,326.9 35,718.7 0.0 0.0
Terrence Nichols(NICTER00003A) Profit/(Loss) Available for Allocation Total Available Profit Franking Credits TFN Credits FRW Credits		39,139.6 0.0 51,326.6 35,718.7 0.0 0.0 <b>87,045.6</b>
Terrence Nichols(NICTER00003A)  Profit/(Loss) Available for Allocation  Total Available Profit  Franking Credits  TFN Credits  FRW Credits  Total	0.00	39,139.9 0.0 51,326.9 35,718.7 0.0
Terrence Nichols(NICTER00003A)         Profit/(Loss) Available for Allocation         Total Available Profit         Franking Credits         TFN Credits         FRW Credits         Total	0.00 Weighting%	39,139.5 0.0 51,326.5 35,718.7 0.0 0.0 <b>87,045.6</b> <b>Amou</b> 84,599.7
Terrence Nichols(NICTER00003A)         Profit/(Loss) Available for Allocation         Total Available Profit         Franking Credits         TFN Credits         FRW Credits         Total	0.00 Weighting% 97.19	39,139.3 0.0 51,326.9 35,718.7 0.0 0.0 <b>87,045.0</b> <b>87,045.0</b> 84,599.7 2,445.9
Terrence Nichols(NICTER00003A)         Profit/(Loss) Available for Allocation         Total Available Profit         Franking Credits         TFN Credits         FRW Credits         Total         Allocation to Members         Terrence Nichols(NICTER00001P)         Terrence Nichols(NICTER00002P)         Terrence Nichols(NICTER00003A)	0.00 Weighting% 97.19 2.81 0.00 Weighting%	39,139.3 0.0 51,326.9 35,718.7 0.0 0.0 <b>87,045.0</b> <b>87,045.0</b> 2,445.9 0.0 <b>Amou</b>
Terrence Nichols(NICTER00003A)         Profit/(Loss) Available for Allocation         Total Available Profit         Franking Credits         TFN Credits         FRW Credits         Total         Allocation to Members         Terrence Nichols(NICTER00001P)         Terrence Nichols(NICTER00002P)         Terrence Nichols(NICTER00003A)	0.00 Weighting% 97.19 2.81 0.00 Weighting% 97.19	39,139.5 0.0 51,326.5 35,718.7 0.0 0.0 <b>87,045.6</b> <b>87,045.6</b> 2,445.5 0.0 <b>Amou</b> 84,599.7 2,445.5
Terrence Nichols(NICTER00003A)         Profit/(Loss) Available for Allocation         Total Available Profit         Franking Credits         TFN Credits         FRW Credits         Total         Allocation to Members         Terrence Nichols(NICTER00001P)         Terrence Nichols(NICTER00002P)         Terrence Nichols(NICTER00003A)	0.00 Weighting% 97.19 2.81 0.00 Weighting% 97.19 2.81	39,139.6 0.0 51,326.6 35,718.7 0.0 0.0 <b>87,045.6</b> <b>87,045.6</b> 0.0 <b>84</b> ,599.7 2,445.9 0.0 <b>Amou</b> 1,352,926.8 39,139.6
Terrence Nichols(NICTER00003A)         Profit/(Loss) Available for Allocation         Total Available Profit         Franking Credits         TFN Credits         FRW Credits         Total         Allocation to Members         Terrence Nichols(NICTER00001P)         Terrence Nichols(NICTER00002P)         Terrence Nichols(NICTER00003A)	0.00 Weighting% 97.19 2.81 0.00 Weighting% 97.19	39,139.6 0.0 51,326.6 35,718.7 0.0 0.0 <b>87,045.6</b> Amou

Allocation to Members	Weighting%	Amount
Terrence Nichols(NICTER00001P)	97.19	0.00
Terrence Nichols(NICTER00002P)	2.81	0.00
Terrence Nichols(NICTER00003A)	0.00	0.00

#### Calculation of daily member weighted balances

#### Terrence Nichols (NICTER00001P)

		Total Amount (Weighted)		1,352,926.87
24/05/2022	54160	Pensions Paid	(36,000.00)	(3,747.95)
01/12/2021	54160	Pensions Paid	5,500.00	3,194.52
01/07/2021	50010	Opening Balance	1,353,480.30	1,353,480.30
Member Balance				

#### Terrence Nichols (NICTER00002P)

Member Balance				
01/07/2021	50010	Opening Balance	39,139.93	39,139.93
		Total Amount (Weighted)		39,139.93

#### Terrence Nichols (NICTER00003A)

Member Balance	2			
01/07/2021	50010	Opening Balance	0.00	0.00
		Total Amount (Weighted)		0.00

#### **Calculation of Net Capital Gains**

Capital gains from Unsegregated Pool	0.00
Capital gains from Unsegregated Pool - Collectables	0.00
Capital Gain Adjustment from prior segments	0.00
Realised Notional gains	0.00
Carried forward losses from prior years	11,764.00
Current year capital losses from Unsegregated Pool	0.00
Current year capital losses from Unsegregated Pool - Collectables	0.00
Total CGT Discount Applied	0.00
Capital Gain /(Losses carried forward)	0.00
CGT allocated in prior segments	0.00
Allocations of Net Capital Gains to Pools	
Capital Gain Proportion - Unsegregated Pool (0/0)=100.00%	0.00

#### Foreign Tax Offset Calculations

#### Segment 01 July 2021 to 30 June 2022

Claimable FTO -	Deemed Segregation	0.00
Claimable FTO		0.00

Total Claimable Foreign Credits for the Year	0.00
Foreign Tax Offset (Label C1)	0.00
Applied/Claimed FTO	0.00
Allocations of Foreign Tax Offset to Members	
Terrence Nichols(NICTER00001P) - 100.00 %	0.00
Terrence Nichols(NICTER00002P) - 0.00 %	0.00
Terrence Nichols(NICTER00003A) - 0.00 %	0.00
Total Foreign Tax Offset Allocated to Members	0.00

## T & CC NICHOLS SUPERANNUATION FUND Trial Balance

Last Year	Code	Account Name	Units	Debits \$	Credits
	23800	Distributions Received		\$	\$
(1,331.43)	23800/CGFPB.AX1	Challenger \$100 Unsec Perp Notes			1,236.00
	23800/CLW.AX1	Charter Hall Long Wale Reit			5,723.94
(4,214.28)	23800/PGFO.AX	Pm Capital Fund			5,900.00
	23800/SKI.AX1	Spark Infrastructure Group			4,179.25
(2,402.37)	23800/VHY.AX	Vanguard Aus Shares High Yield			
	23900	Dividends Received			
(2,651.14)	23900/ANZ.AX	Anz Banking Group			4,392.06
(2,343.22)	23900/ANZPF.AX	Australia And New Zealand Banking Group Limited			765.70
(2,229.83)	23900/BENPG.AX	Bendigo Bank Preference Notes			1,557.19
(11,480.54)	23900/BHP.AX	Bhp Billiton Limited - Ordinary Fully Paid			39,547.30
(2,801.00)	23900/CBA.AX	Commonwealth Bank of Australia Ordinary Fully Paid			2,971.75
(2,317.94)	23900/CBAPF.AX	Commonwealth Bank Of Australia.			1,277.16
	23900/CBAPK.AX	Commonwealth Bank Of Australia.			254.24
	23900/ING.AX	Inghams Group Limited			734.50
(2,059.02)	23900/MQG.AX	Macquarie Group Limited			3,387.06
(3,324.42)	23900/MQGPC.AX	Macquarie Group Limited			3,010.65
(4,803.43)	23900/NAB.AX	National Australia Bank			7,989.57
(3,885.72)	23900/TLS.AX	Telstra Corporation			2,720.00
(1,442.76)	23900/WBCPG.AX	Westpac Bank Capital Note 3			
	23900/WBCPK.AX	Westpac Banking Corporation			1,525.21
(3,597.26)	23900/WES.AX	Wesfarmers Limited			2,339.20
(1,671.48)	23900/WPL.AX	Woodside Petroleum Ltd			4,249.26
(233,665.92)	24700	Changes in Market Values of Investments		31,274.49	
	25000	Interest Received			
	25000/ANZ V2 Plus A/C # 11	ANZ V2 Plus A/C # 111312939			265.38
(510.70)	25000/MBL120431770	Cash at Bank/Bank Overdraft			
1,496.00	30100	Accountancy Fees		2,915.00	
8,250.00	30200	Administration Costs		8,250.02	

## T & CC NICHOLS SUPERANNUATION FUND Trial Balance

Last Year	Code	Account Name	Units	Debits	Credits
				\$	\$
259.00	30300	ATO Supervisory Levy			
	30400	ATO Supervisory Levy		259.00	
1,089.00	30700	Auditor's Remuneration			
	41600	Pensions Paid			
30,000.00	41600/NICTER00001P	(Pensions Paid) Nichols, Terrence - Pension (Pension)		30,500.00	
	48500	Income Tax Expense			35,718.78
245,638.46	49000	Profit/Loss Allocation Account		56,545.69	
	50010	Opening Balance			
(1,115,505.50)	50010/NICTER00001P	(Opening Balance) Nichols, Terrence - Pension (Pension)			1,353,480.30
(31,476.27)	50010/NICTER00002P	(Opening Balance) Nichols, Terrence - Pension (Pension)	39		39,139.93
	53100	Share of Profit/(Loss)			
(267,974.80)	53100/NICTER00001P	(Share of Profit/(Loss)) Nichols, Terrence - Pension (Pension)			84,599.71
(7,663.66)	53100/NICTER00002P	(Share of Profit/(Loss)) Nichols, Terrence - Pension (Pension)			2,445.98
	54160	Pensions Paid			
30,000.00	54160/NICTER00001P	(Pensions Paid) Nichols, Terrence - Pension (Pension)		30,500.00	
	60400	Bank Accounts			
58,421.24	60400/ANZ V2 Plus A/C # 11	ANZ V2 Plus A/C # 111312939		36,327.12	
	61800	Distributions Receivable			
	61800/CLW.AX1	Charter Hall Long Wale Reit		1,425.82	
	62504	Dividend Residual			
6.00	62504/00004	Commonwealth Bank		22.55	
	77600	Shares in Listed Companies (Australian)			
87,067.95	77600/ANZ.AX	Anz Banking Group	3,093.0000	68,138.79	
61,212.50	77600/ANZPF.AX	Australia And New Zealand Banking Group Limited	0.0000		0.00
	77600/AZJ.AX	Aurizon Holdings Limited	10,200.0000	38,760.00	
60,126.30	77600/BENPG.AX	Bendigo Bank Preference Notes	585.0000	58,734.00	
188,937.30	77600/BHP.AX	Bhp Billiton Limited - Ordinary Fully Paid	3,890.0000	160,462.50	
79,097.04	77600/CBA.AX	Commonwealth Bank of Australia Ordinary Fully Paid	794.0000	71,761.72	
		Paid Commonwealth Bank of Australia			

## T & CC NICHOLS SUPERANNUATION FUND Trial Balance

As at 30 June 2022

Credits	Debits	Units	Account Name	Code	Last Year
\$	\$				
	56,160.00	585.0000	Commonwealth Bank Of Australia.	77600/CBAPF.AX	59,670.00
	29,154.00	11,300.0000	Inghams Group Limited	77600/ING.AX	
	108,905.62	662.0000	Macquarie Group Limited	77600/MQG.AX	87,287.94
	89,230.40	868.0000	Macquarie Group Limited	77600/MQGPC.AX	91,374.36
	172,310.49	6,291.0000	National Australia Bank	77600/NAB.AX	164,950.02
	89,680.00	59,000.0000	Pm Capital Global Opportunities Fund Ltd	77600/PM.AX	53,100.00
	65,450.00	17,000.0000	Telstra Corporation	77600/TLS.AX	63,920.00
0.00		0.0000	Westpac Bank Capital Note 3	77600/WBCPG.AX	39,760.50
	94,770.00	975.0000	Westpac Banking Corporation	77600/WBCPK.AX	
	94,628.48	2,972.0000	Woodside Energy Group Ltd	77600/WDS.AX	
	57,668.16	1,376.0000	Wesfarmers Limited	77600/WES.AX	81,321.60
0.00		0.0000	Woodside Petroleum Ltd	77600/WPL.AX	50,416.70
			Units in Listed Unit Trusts (Australian)	78200	
	40,064.00	400.0000	Challenger \$100 Unsec Perp Notes	78200/CGFPB.AX1	41,808.00
	79,793.49	18,687.0000	Charter Hall Long Wale Reit	78200/CLW.AX1	60,263.25
0.00		0.0000	Spark Infrastructure Group	78200/SKI.AX1	51,525.00
	35,718.78		Income Tax Payable/Refundable	85000	14,939.53
0.00			Amount incorrectly banked into Fund	88000	(2,585.00)
1,609,410.12	1,609,410.12				

Current Year Profit/(Loss): 20,826.91

Transaction I Date	Description	Units	Debit	Credit	Balance \$
Distributions Reco	eived (23800)				
Challenger \$100	Unsec Perp Notes (CGFPB.AX1)				
23/08/2021				308.00	308.00 CR
22/11/2021				308.00	616.00 CR
22/02/2022				312.00	928.00 CR
23/05/2022				308.00	1,236.00 CR
				1,236.00	1,236.00 CR
Charter Hall Lon	<u>ng Wale Reit (CLW.AX1)</u>				
13/08/2021				938.83	938.83 CR
15/11/2021				966.74	1,905.57 CR
14/02/2022				966.74	2,872.31 CR
13/05/2022				1,425.81	4,298.12 CR
29/06/2022	CLW Distribution Receiveable			1,425.82	5,723.94 CR
				5,723.94	5,723.94 CR
Pm Capital Fund	d (PGFO.AX)				
14/10/2021				2,950.00	2,950.00 CR
29/04/2022				2,950.00	5,900.00 CR
				5,900.00	5,900.00 CR
Spark Infrastruct	ture Group (SKI.AX1)				
15/09/2021				629.75	629.75 CR
15/09/2021 I	ROC - SKI			801.50	1,431.25 CR
08/12/2021				2,748.00	4,179.25 CR
				4,179.25	4,179.25 CR
Dividends Receive					
Anz Banking Gro	oup (ANZ.AX)				
01/07/2021				2,165.10	2,165.10 CR
16/12/2021				2,226.96	4,392.06 CR
				4,392.06	4,392.06 CR
	ew Zealand Banking Group Limited (ANZPF.AX)				
24/09/2021				765.70	765.70 CR
				765.70	765.70 CR
<u>Bendigo Bank P</u>	reference Notes (BENPG.AX)				
13/09/2021				381.12	381.12 CR
13/12/2021				384.05	765.17 CR
15/03/2022				393.41	1,158.58 CR
14/06/2022				398.61	1,557.19 CR
				1,557.19	1,557.19 CR
	ted - Ordinary Fully Paid (BHP.AX)				
21/09/2021				10,562.40	10,562.40 CR
28/03/2022				8,093.38	18,655.78 CR
01/06/2022	WDS - BHP CORP ACTION			20,891.52	39,547.30 CR
				39,547.30	39,547.30 CR
Commonwealth	Bank of Australia Ordinary Fully Paid (CBA.AX)				
29/09/2021				1,470.00	1,470.00 CR
29/09/2021	CBA DRP			114.00	1,584.00 CR

Transaction Description Date	Units	Debit	Credit	Balance
30/03/2022			1,286.25	2,870.25 CF
30/03/2022 CBA DRP			101.50	2,971.75 CF
			2,971.75	2,971.75 CF
Commonwealth Bank Of Australia. (CBAPF.AX)				
15/09/2021			405.05	405.05 CF
15/12/2021			399.26	804.31 CF
15/03/2022			400.08	1,204.39 CR
31/03/2022			72.77	1,277.16 CR
			1,277.16	1,277.16 CR
Commonwealth Bank Of Australia. (CBAPK.AX)				
15/06/2022			254.24	254.24 CR
			254.24	254.24 CR
Inghams Group Limited (ING.AX)				
07/04/2022			734.50	734.50 CR
			734.50	734.50 CR
Macquarie Group Limited (MQG.AX)				
02/07/2021			1,869.30	1,869.30 CR
14/12/2021			1,517.76	3,387.06 CR
			3,387.06	3,387.06 CR
Macquarie Group Limited (MQGPC.AX)				
15/09/2021			751.60	751.60 CR
15/12/2021			741.01	1,492.61 CR
15/03/2022			742.14	2,234.75 CR
15/06/2022			775.90	3,010.65 CR
National Australia Dark (NAD AY)			3,010.65	3,010.65 CR
National Australia Bank (NAB.AX)			0.774.00	0 774 00 00
02/07/2021			3,774.60	3,774.60 CR
15/12/2021			4,214.97 <b>7,989.57</b>	7,989.57 CR 7,989.57 CR
Telstra Corporation (TLS.AX)			.,000101	
23/09/2021			850.00	850.00 CR
23/09/2021			510.00	1,360.00 CR
01/04/2022			1,020.00	2,380.00 CR
01/04/2022			340.00	2,720.00 CR
			2,720.00	2,720.00 CR
Westpac Banking Corporation (WBCPK.AX)				`
15/09/2021			283.64	283.64 CR
21/12/2021			211.19	494.83 CR
21/03/2022			500.27	995.10 CR
21/06/2022			530.11	1,525.21 CR
			1,525.21	1,525.21 CR
Wesfarmers Limited (WES.AX)				
07/10/2021			1,238.40	1,238.40 CR
30/03/2022			1,100.80	2,339.20 CR
			2,339.20	2,339.20 CR

Transaction Date	Description	Units	Debit	Credit	Balance \$
Woodside Pet	roleum Ltd (WPL.AX)				
24/09/2021				931.47	931.47 CR
23/03/2022				3,317.79	4,249.26 CR
				4,249.26	4,249.26 CR
hanges in Mar	ket Values of Investments (24700)				
Changes in M	arket Values of Investments (24700)				
01/07/2021	Unrealised Gain writeback as at 01/07/2021			538.02	538.02 CR
15/12/2021	(WBCPG.AX) (ANZPF.AX)			264.90	802.92 CR
15/12/2021	Unrealised Gain writeback as at 15/12/2021		1,116.78		313.86 DR
00/40/0004	(ANZPF.AX)		,	10,000,05	40 755 40 00
22/12/2021	SPARK SCHEME OF ARANGEMENT WITH CONSORTIUM (SKI.AX)			13,069.35	12,755.49 CR
22/12/2021	Unrealised Gain writeback as at 22/12/2021		1,218.60		11,536.89 CR
30/06/2022	(SKI.AX) Revaluation - 30/06/2022 @ \$3.850000			1,530.00	13,066.89 CR
	(Custom) - 17,000.000000 Units on hand (TLS.AX)			.,	
30/06/2022	Revaluation - 30/06/2022 @ \$100.160000		1,744.00		11,322.89 CR
	(System Price) - 400.000000 Units on hand (CGFPB.AX)				
30/06/2022	(CGFFB.AA) Revaluation - 30/06/2022 @ \$1.520000			36,580.00	47,902.89 CR
	(System Price) - 59,000.000000 Units on hand				
30/06/2022	(PM.AX) Revaluation - 30/06/2022 @ \$4.270000		10,640.30		37,262.59 CR
	(System Price) - 18,687.000000 Units on hand				
30/06/2022	(CLW.AX) Revaluation - 30/06/2022 @ \$97.200000		3,355.88		33,906.71 CR
	(System Price) - 585.000000 Units on hand				
30/06/2022	(WBCPK.AX) Revaluation - 30/06/2022 @ \$3.800000		1,429.09		32,477.62 CR
	(Custom) - 10,200.000000 Units on hand		,		- ,
30/06/2022	(AZJ.AX) Revaluation - 30/06/2022 @ \$41.910000		20,901.44		11,576.18 CR
00,00,2022	(Custom) - 1,376.000000 Units on hand		_0,00		
30/06/2022	(WES.AX) Revaluation - 30/06/2022 @ \$164.510000			1,724.56	13,300.74 CR
00/00/2022	(Custom) - 662.000000 Units on hand			1,121.00	
30/06/2022	(MQG.AX) Revaluation - 30/06/2022 @ \$102.490000		743.40		12,557.34 CR
00/00/2022	(System Price) - 590.000000 Units on hand		1 10.10		12,001.01 010
30/06/2022	(ANZPF.AX) Revaluation - 30/06/2022 @ \$102.800000		2,143.96		10,413.38 CR
50/00/2022	(System Price) - 868.000000 Units on hand		2,143.90		10,413.30 CK
30/06/2022	(MQGPC.AX) Revaluation - 30/06/2022 @ \$31.840000		12,795.40		2,382.02 DR
50/00/2022	(Custom) - 2,972.000000 Units on hand		12,795.40		2,302.02 DR
30/06/2022	(WDS.AX) Revaluation - 30/06/2022 @ \$22.030000		12,122.81		14,504.83 DR
30/00/2022	(Custom) - 2,503.000000 Units on hand		12,122.01		14,504.05 DK
20/06/2022	(ANZ.AX) Revaluation - 30/06/2022 @ \$90.380000		7 524 27		22 020 10 DB
30/06/2022	(Custom) - 794.000000 Units on hand		7,534.27		22,039.10 DR
00/00/0000	(CBA.AX)		4 000 05		00 004 75 00
30/06/2022	Revaluation - 21/03/2022 @ \$99.910000 (System Price) - 585.000000 Units on hand		1,222.65		23,261.75 DR
00/00/0000	(CBAPF.AX)		4 000 00		
30/06/2022	Revaluation - 30/06/2022 @ \$100.400000 (System Price) - 585.000000 Units on hand		1,392.30		24,654.05 DR
00/00/07 = -	(BENPG.AX)		40.000		07
30/06/2022	Revaluation - 30/06/2022 @ \$2.580000 (System Price) - 11,300.000000 Units on hand		10,880.95		35,535.00 DR
	(ING.AX)			_	_
30/06/2022	Revaluation - 30/06/2022 @ \$27.390000 (Custom) - 6,291.000000 Units on hand			7,360.47	28,174.53 DR
	(NAB.AX)				

### As at 30 June 2022

Transaction Date	Description	Units	Debit	Credit	Balance \$
30/06/2022	Revaluation - 30/06/2022 @ \$41.250000 (Custom) - 3,890.000000 Units on hand		28,474.80		56,649.33 DR
30/06/2022	(BHP.AX) Revaluation - 30/06/2022 @ \$0.000000 - 0.000000 Units on hand (WPL.AX)			36,115.66	20,533.67 DR
30/06/2022	Revaluation - 08/12/2021 @ \$100.689000 (System Price) - 390.000000 Units on hand (WBCPG.AX)		491.79		21,025.46 DR
30/06/2022	(WDCF G.AX) Revaluation - 30/06/2022 @ \$97.200000 (System Price) - 975.000000 Units on hand (WBCPK.AX)		2,390.52		23,415.98 DR
30/06/2022	Revaluation - 30/06/2022 @ \$0.000000 -			743.40	22,672.58 DR
30/06/2022	0.000000 Units on hand (ANZPF.AX) Revaluation - 30/06/2022 @ \$22.030000 (Custom) - 3,093.000000 Units on hand (ANZ.AX)		6,806.35		29,478.93 DR
30/06/2022	Revaluation - 30/06/2022 @ \$0.000000 -			491.79	28,987.14 DR
30/06/2022	0.000000 Units on hand (WBCPG.AX) Revaluation - 30/06/2022 @ \$96.000000 (Custom) - 885.000000 Units on hand		2,287.35		31,274.49 DR
	(CBAPF.AX)		129,692.64	98,418.15	31,274.49 DR
Interest Receive	ed (25000)				
ANZ V2 Plus	A/C # 111312939 (ANZ V2 Plus A/C # 11)				
01/07/2021				50.87	50.87 CR
01/10/2021				59.60	110.47 CR
01/01/2022				81.56	192.03 CR
01/04/2022				73.35	265.38 CR
				265.38	265.38 CR
Accountancy Fe	<u>ees (30100)</u>				
Accountancy	Fees (30100)				
01/12/2021			2,915.00		2,915.00 DR
			2,915.00		2,915.00 DR
Administration	<u>Costs (30200)</u>				
Administration	<u>n Costs (30200)</u>				
06/07/2021			687.50		687.50 DR
05/08/2021			687.50		1,375.00 DR
06/09/2021			687.50		2,062.50 DR
06/10/2021			687.50		2,750.00 DR
05/11/2021			687.50		3,437.50 DR
06/12/2021			687.50		4,125.00 DR
10/01/2022			687.50		4,812.50 DR
04/02/2022			687.50		5,500.00 DR
03/03/2022			687.50		6,187.50 DR
07/04/2022			687.50		6,875.00 DR
05/05/2022			687.50		7,562.50 DR
03/06/2022			687.50		8,250.00 DR
30/06/2022	Opening Balance out by 0.02		0.02		8,250.02 DR
			8,250.02		8,250.02 DR

#### ATO Supervisory Levy (30400)

ATO Supervisory Levy (30400)	
09/06/2022	259.00

259.00 DR

Transaction Date	Description	Units	Debit	Credit	Balance
			259.00		259.00 DF
ensions Paid (	<u>41600)</u>				
(Pensions Pai	d) Nichols, Terrence - Pension (Pension) (NICTER0	<u>0001P)</u>			
01/12/2021				5,500.00	5,500.00 CF
24/05/2022		36	,000.00		30,500.00 DI
		36	,000.00	5,500.00	30,500.00 DI
ncome Tax Exp	<u>eense (48500)</u>				
Income Tax E	xpense (48500)				
30/06/2022	Create Entries - Franking Credits Adjustment - 30/06/2022			35,718.78 <b>35,718.78</b>	35,718.78 CF
Profit/Loss Allo	cation Account (49000)				
	ocation Account (49000)				
01/12/2021	System Member Journals	5	,500.00		5,500.00 DF
24/05/2022	System Member Journals	-	,	36,000.00	30,500.00 CF
30/06/2022	Create Entries - Profit/Loss Allocation -	84	,599.71		54,099.71 DF
30/06/2022	30/06/2022 Create Entries - Profit/Loss Allocation - 30/06/2022	2	,445.98		56,545.69 DF
		92	,545.69	36,000.00	56,545.69 DF
Opening Balanc	ce (50010)				
(Opening Bala	ance) Nichols, Terrence - Pension (Pension) (NICTE	<u>R00001P)</u>			
01/07/2021	Opening Balance				1,115,505.50 CF
01/07/2021	Fund ledger balance forward at 01/07/2021		0.20		1,115,505.30 CF
01/07/2021	Fund ledger balance forward at 01/07/2021			71,820.99	1,187,326.29 CF
01/07/2021	Fund ledger balance forward at 01/07/2021			166,154.01	1,353,480.30 CF
	—		0.20	237,975.00	1,353,480.30 CF
(Opening Bala	ance) Nichols, Terrence - Pension (Pension) (NICTE	R00002P)			
01/07/2021	Opening Balance				31,476.27 CF
01/07/2021	Fund ledger balance forward at 01/07/2021			7,663.66	39,139.93 CF
	—			7,663.66	39,139.93 CF
hare of Profit/(					
(Share of Prof	it/(Loss)) Nichols, Terrence - Pension (Pension) (NIC	CTER00001P)			
01/07/2021	Opening Balance				267,974.80 CF
01/07/2021	Fund ledger balance forward at 01/07/2021	187	,100.01		80,874.79 CF
01/07/2021	Fund ledger balance forward at 01/07/2021	80	,874.79		0.00 DF
30/06/2022	Create Entries - Profit/Loss Allocation - 30/06/2022			84,599.71	84,599.71 CF
		267	,974.80	84,599.71	84,599.71 CF
(Share of Prof	it/(Loss)) Nichols, Terrence - Pension (Pension) (NIC	<u>CTER00002P)</u>			
01/07/2021	Opening Balance				7,663.66 CF
01/07/2021	Fund ledger balance forward at 01/07/2021	7	,663.66		0.00 DF
30/06/2022	Create Entries - Profit/Loss Allocation - 30/06/2022			2,445.98	2,445.98 CF
		7	,663.66	2,445.98	2,445.98 CF

Transaction Date	Description	Units	Debit	Credit	Balance \$
Pensions Paid (	<u>54160)</u>				
<u>(Pensions Pai</u>	d) Nichols, Terrence - Pension (Pension) (NICTER00001P)				
01/07/2021	Opening Balance				30,000.00 DR
01/07/2021	Fund ledger balance forward at 01/07/2021			0.20	29,999.80 DR
01/07/2021	Fund ledger balance forward at 01/07/2021			9,053.80	20,946.00 DR
01/07/2021	Fund ledger balance forward at 01/07/2021			20,946.00	0.00 DR
01/12/2021	System Member Journals			5,500.00	5,500.00 CR
24/05/2022	System Member Journals		36,000.00	5,500.00	30,500.00 DR
24/03/2022			36,000.00	35,500.00	30,500.00 DR
Bank Accounts	(60400)				
	A/C # 111312939 (ANZ V2 Plus A/C # 11)				
01/07/2021	Opening Balance				58,421.24 DR
01/07/2021			2,165.10		60,586.34 DR
01/07/2021			50.87		60,637.21 DR
02/07/2021			3,774.60		64,411.81 DR
02/07/2021			1,869.30		66,281.11 DR
06/07/2021			,	687.50	65,593.61 DR
05/08/2021				687.50	64,906.11 DR
13/08/2021			938.83		65,844.94 DR
23/08/2021			308.00		66,152.94 DR
06/09/2021				687.50	65,465.44 DR
13/09/2021			381.12		65,846.56 DR
15/09/2021			283.64		66,130.20 DR
15/09/2021			751.60		66,881.80 DR
15/09/2021			405.05		67,286.85 DR
15/09/2021			629.75		67,916.60 DR
15/09/2021	ROC - SKI		801.50		68,718.10 DR
21/09/2021			10,562.40		79,280.50 DR
23/09/2021			850.00		80,130.50 DR
23/09/2021			510.00		80,640.50 DR
24/09/2021			931.47		81,571.97 DR
24/09/2021			765.70		82,337.67 DR
29/09/2021			1,470.00		83,807.67 DR
01/10/2021			59.60		83,867.27 DR
06/10/2021				687.50	83,179.77 DR
07/10/2021			1,238.40		84,418.17 DR
14/10/2021			2,950.00		87,368.17 DR
05/11/2021				687.50	86,680.67 DR
15/11/2021			966.74		87,647.41 DR
22/11/2021			308.00		87,955.41 DR
25/11/2021	MQG SPP See refund 06/12/21 \$106.88			20,000.00	67,955.41 DR
02/12/2021	ROC WES [Return of Capital: \$2 per unit]		2,752.00		70,707.41 DR
06/12/2021				687.50	70,019.91 DR
06/12/2021	MQG SPP		106.88		70,126.79 DR
08/12/2021			2,748.00		72,874.79 DR

As at 30 June 2022

Balanc	Credit	Debit	Units	Description	Transaction Date
73,258.84		384.05			13/12/2021
74,776.60		1,517.76			14/12/2021
78,991.57		4,214.97			15/12/2021
79,390.83		399.26			15/12/2021
80,131.84		741.01			15/12/2021
140,492.46		60,360.62			15/12/2021
142,719.42		2,226.96			16/12/2021
82,501.54	60,217.88				20/12/2021
82,712.73		211.19			21/12/2021
146,088.48		63,375.75		SPARK SCHEME OF ARANGEMENT WITH CONSORTIUM	22/12/2021
146,170.04		81.56			01/01/2022
145,482.54	687.50				10/01/2022
115,312.00	30,170.54				12/01/2022
75,277.05	40,034.95				12/01/2022
74,589.55	687.50				04/02/2022
75,556.29		966.74			14/02/2022
75,868.29		312.00			22/02/2022
75,180.79	687.50				03/03/2022
75,574.20		393.41			15/03/2022
75,974.28		400.08			15/03/2022
76,716.42		742.14			15/03/2022
77,216.69		500.27			21/03/2022
80,534.48		3,317.79			23/03/2022
88,627.86		8,093.38			28/03/2022
89,914.11		1,286.25			30/03/2022
91,014.91		1,100.80			30/03/2022
91,087.68		72.77			31/03/2022
92,107.68		1,020.00			01/04/2022
92,447.68		340.00			01/04/2022
92,521.03		73.35			01/04/2022
93,255.53		734.50			)7/04/2022
92,568.03	687.50				07/04/2022
52,378.94	40,189.09				22/04/2022
55,328.94	·	2,950.00			29/04/2022
54,641.44	687.50				05/05/2022
56,067.25		1,425.81			13/05/2022
56,375.25		308.00			23/05/2022
20,375.25	36,000.00				24/05/2022
19,687.75	687.50				03/06/2022
34,368.28	001100	14,680.53			09/06/2022
34,766.89		398.61			14/06/2022
35,021.13		254.24			15/06/2022
35,797.03		775.90			15/06/2022
36,327.14		530.11			21/06/2022
36,327.14	0.02	550.11		Opening Balance out by 0.02	30/06/2022
36,327.12	234,862.48	212,768.36			

### Distributions Receivable (61800)

Transaction Date	Description	Units	Debit	Credit	Balance
Charter Hall Lo	ong Wale Reit (CLW.AX1)				
29/06/2022	CLW Distribution Receiveable		1,425.82		1,425.82 D
			1,425.82		1,425.82 DF
vidend Residu	ual (62504)				
Commonwealt	<u>h Bank (00004)</u>				
01/07/2021	Opening Balance				6.00 DF
29/09/2021	CBA DRP		13.00		19.00 DF
30/03/2022	CBA DRP		3.55		22.55 DF
			16.55		22.55 DI
nares in Listed	Companies (Australian) (77600)				
Anz Banking G	Group (ANZ.AX)				
01/07/2021	Opening Balance	3,093.00			87,067.95 DF
30/06/2022	Revaluation - 30/06/2022 @ \$22.030000			12,122.81	74,945.14 DF
30/06/2022	(Custom) - 2,503.000000 Units on hand Revaluation - 30/06/2022 @ \$22.030000			6,806.35	68,138.79 DF
00/00/2022	(Custom) - 3,093.000000 Units on hand	0.000.00			
		3,093.00		18,929.16	68,138.79 DF
Australia And	New Zealand Banking Group Limited (ANZPF.AX)				
01/07/2021	Opening Balance	590.00			61,212.50 DF
15/12/2021		(590.00)		60,095.72	1,116.78 DF
15/12/2021	Unrealised Gain writeback as at 15/12/2021			1,116.78	0.00 DF
30/06/2022	Revaluation - 30/06/2022 @ \$102.490000 (System Price) - 590.000000 Units on hand			743.40	743.40 CF
30/06/2022	Revaluation - 30/06/2022 @ \$0.000000 - 0.000000 Units on hand		743.40		0.00 DF
		0.00	743.40	61,955.90	0.00 DF
Aurizon Holdin	ngs Limited (AZJ.AX)				
22/04/2022		10,200.00	40,189.09		40,189.09 DF
30/06/2022	Revaluation - 30/06/2022 @ \$3.800000 (Custom) - 10,200.000000 Units on hand			1,429.09	38,760.00 DF
		10,200.00	40,189.09	1,429.09	38,760.00 DF
Bendigo Bank	Preference Notes (BENPG.AX)				
01/07/2021	Opening Balance	585.00			60,126.30 DF
30/06/2022	Revaluation - 30/06/2022 @ \$100.400000 (System Price) - 585.000000 Units on hand			1,392.30	58,734.00 DF
		585.00		1,392.30	58,734.00 DF
Bhp Billiton Lir	mited - Ordinary Fully Paid (BHP.AX)				
01/07/2021	Opening Balance	3,890.00			188,937.30 DF
30/06/2022	Revaluation - 30/06/2022 @ \$41.250000 (Custom) - 3,890.000000 Units on hand	0,000100		28,474.80	160,462.50 DF
		3,890.00		28,474.80	160,462.50 DF
Commonwealt	h Bank of Australia Ordinary Fully Paid (CBA.AX)				
01/07/2021	Opening Balance	792.00			79,097.04 DF
29/09/2021	CBA DRP	1.00	101.00		79,198.04 DF
30/03/2022	CBA DRP	1.00	97.95		79,295.99 DF
30/06/2022	Revaluation - 30/06/2022 @ \$90.380000			7,534.27	71,761.72 DF
	(Custom) - 794.000000 Units on hand	794.00	198.95	7,534.27	71,761.72 DF

Transaction Date	Description	Units	Debit	Credit	Balance
Commonweal	th Bank Of Australia. (CBAPF.AX)				
01/07/2021	Opening Balance	585.00			59,670.00 DI
30/06/2022	Revaluation - 21/03/2022 @ \$99.910000 (System Price) - 585.000000 Units on hand			1,222.65	58,447.35 DI
30/06/2022	Revaluation - 30/06/2022 @ \$96.000000 (Custom) - 585.000000 Units on hand	505.00		2,287.35	56,160.00 DI
Inchama Crau	up Limited (ING.AX)	585.00		3,510.00	56,160.00 D
•		44 000 00	40.004.05		
12/01/2022	Develop/2020 @ #0 500000	11,300.00	40,034.95	10 000 05	40,034.95 DF
30/06/2022	Revaluation - 30/06/2022 @ \$2.580000 (System Price) - 11,300.000000 Units on hand			10,880.95	29,154.00 DI
		11,300.00	40,034.95	10,880.95	29,154.00 DI
Macquarie Gro	oup Limited (MQG.AX)				
01/07/2021	Opening Balance	558.00			87,287.94 DF
25/11/2021	MQG SPP	104.00	19,893.12		107,181.06 DI
30/06/2022	Revaluation - 30/06/2022 @ \$164.510000 (Custom) - 662.000000 Units on hand		1,724.56		108,905.62 DF
		662.00	21,617.68		108,905.62 DI
Macquarie Gr	oup Limited (MQGPC.AX)				
01/07/2021	Opening Balance	868.00			91,374.36 DI
30/06/2022	Revaluation - 30/06/2022 @ \$102.800000	000.00		2,143.96	89,230.40 D
	(System Price) - 868.000000 Units on hand	868.00		2,143.96	89,230.40 D
		000.00		2,143.90	69,230.40 Di
	alia Bank (NAB.AX)				
01/07/2021	Opening Balance	6,291.00			164,950.02 D
30/06/2022	Revaluation - 30/06/2022 @ \$27.390000 (Custom) - 6,291.000000 Units on hand	6,291.00	7,360.47 7,360.47		172,310.49 DI
Pm Capital GI	obal Opportunities Fund Ltd (PM.AX)		·		· .
	Opening Balance	59,000.00			53,100.00 DI
30/06/2022	Revaluation - 30/06/2022 @ \$1.520000 (System Price) - 59,000.000000 Units on hand	55,000.00	36,580.00		89,680.00 DI
		59,000.00	36,580.00		89,680.00 DI
Telstra Corpo	ration (TLS.AX)				
01/07/2021	Opening Balance	17,000.00			63,920.00 DI
30/06/2022	Revaluation - 30/06/2022 @ \$3.850000	,	1,530.00		65,450.00 DI
	(Custom) - 17,000.000000 Units on hand	17,000.00	1,530.00		65,450.00 DI
Westpac Bank	Capital Note 3 (WBCPG.AX)	· ·	· ·		· ·
01/07/2021	Opening Balance	390.00			39,760.50 DI
01/07/2021	Change to correct coding	(390.00)		40,298.52	538.02 CI
01/07/2021	Unrealised Gain writeback as at 01/07/2021	(000.00)	538.02	.5,200.02	0.00 DF
30/06/2022	Revaluation - 08/12/2021 @ \$100.689000 (System Price) - 390.000000 Units on hand			491.79	491.79 C
30/06/2022	Revaluation - 30/06/2022 @ \$0.000000 -		491.79		0.00 DI
	0.000000 Units on hand	0.00	1,029.81	40,790.31	0.00 DF
Westpac Bank	king Corporation (WBCPK.AX)				

Transaction Date	Description	Units	Debit	Credit	Balance
01/07/2021	Change to correct coding	390.00	40,298.52		40,298.52 DF
20/12/2021		585.00	60,217.88		100,516.40 DF
30/06/2022	Revaluation - 30/06/2022 @ \$97.200000 (System Price) - 585.000000 Units on hand			3,355.88	97,160.52 DF
30/06/2022	Revaluation - 30/06/2022 @ \$97.200000 (System Price) - 975.000000 Units on hand			2,390.52	94,770.00 DF
		975.00	100,516.40	5,746.40	94,770.00 DF
Woodside Ene	ergy Group Ltd (WDS.AX)				
25/05/2022	WPL.AX to WDS.AX	2,270.00	86,532.36		86,532.36 DF
01/06/2022	WDS - BHP CORP ACTION	702.00	20,891.52		107,423.88 DF
30/06/2022	Revaluation - 30/06/2022 @ \$31.840000			12,795.40	94,628.48 DF
	(Custom) - 2,972.000000 Units on hand	2,972.00	107,423.88	12,795.40	94,628.48 DF
Wesfarmers L					
01/07/2021	Opening Balance	1,376.00			81,321.60 DF
02/12/2021	ROC WES [Return of Capital: \$2 per unit]	0.00		2,752.00	78,569.60 DF
	Revaluation - 30/06/2022 @ \$41.910000 (Custom) - 1,376.000000 Units on hand			20,901.44	57,668.16 DF
		1,376.00		23,653.44	57,668.16 DF
Woodside Pet	troleum Ltd (WPL.AX)				
01/07/2021	Opening Balance	2,270.00			50,416.70 DF
25/05/2022	WPL.AX to WDS.AX	(2,270.00)			50,416.70 DF
25/05/2022	WPL.AX to WDS.AX	0.00		86,532.36	36,115.66 CF
30/06/2022	Revaluation - 30/06/2022 @ \$0.000000 - 0.000000 Units on hand		36,115.66		0.00 DF
		0.00	36,115.66	86,532.36	0.00 DR
nits in Listed I	<u>Unit Trusts (Australian) (78200)</u>				
Challenger \$1	00 Unsec Perp Notes (CGFPB.AX1)				
01/07/2021	Opening Balance	400.00			41,808.00 DF
	Revaluation - 30/06/2022 @ \$100.160000			1,744.00	40,064.00 DF
30/06/2022	(System Price) - 400.000000 Units on hand			.,	10,00 1.00 DI
30/06/2022		400.00		1,744.00	
		400.00			
	(System Price) - 400.000000 Units on hand	<b>400.00</b> 12,687.00			40,064.00 DF
Charter Hall L	(System Price) - 400.000000 Units on hand 		30,170.54		<b>40,064.00 DF</b> 60,263.25 DF
<u>Charter Hall L</u> 01/07/2021	(System Price) - 400.000000 Units on hand 	12,687.00	30,170.54		<b>40,064.00 DF</b> 60,263.25 DF 90,433.79 DF
<u>Charter Hall L</u> 01/07/2021 12/01/2022	(System Price) - 400.000000 Units on hand 	12,687.00	30,170.54 <b>30,170.54</b>	1,744.00	<b>40,064.00 DF</b> 60,263.25 DF 90,433.79 DF 79,793.49 DF
<u>Charter Hall L</u> 01/07/2021 12/01/2022 30/06/2022	(System Price) - 400.000000 Units on hand 	12,687.00 6,000.00		<b>1,744.00</b> 10,640.30	<b>40,064.00 DF</b> 60,263.25 DF 90,433.79 DF 79,793.49 DF
<u>Charter Hall L</u> 01/07/2021 12/01/2022 30/06/2022	(System Price) - 400.000000 Units on hand ong Wale Reit (CLW.AX1) Opening Balance Revaluation - 30/06/2022 @ \$4.270000 (System Price) - 18,687.000000 Units on hand	12,687.00 6,000.00		<b>1,744.00</b> 10,640.30	<b>40,064.00 DF</b> 60,263.25 DF 90,433.79 DF 79,793.49 DF <b>79,793.49 DF</b>
<u>Charter Hall L</u> 01/07/2021 12/01/2022 30/06/2022 <u>Spark Infrastru</u>	(System Price) - 400.000000 Units on hand ong Wale Reit (CLW.AX1) Opening Balance Revaluation - 30/06/2022 @ \$4.270000 (System Price) - 18,687.000000 Units on hand ucture Group (SKI.AX1) Opening Balance SPARK SCHEME OF ARANGEMENT WITH	12,687.00 6,000.00 <b>18,687.00</b>		<b>1,744.00</b> 10,640.30	<b>40,064.00 DF</b> 60,263.25 DF 90,433.79 DF 79,793.49 DF <b>79,793.49 DF</b> 51,525.00 DF
<u>Charter Hall L</u> 01/07/2021 12/01/2022 30/06/2022 <u>Spark Infrastru</u> 01/07/2021	(System Price) - 400.000000 Units on hand ong Wale Reit (CLW.AX1) Opening Balance Revaluation - 30/06/2022 @ \$4.270000 (System Price) - 18,687.000000 Units on hand ucture Group (SKI.AX1) Opening Balance	12,687.00 6,000.00 <b>18,687.00</b> 22,900.00		<b>1,744.00</b> 10,640.30 <b>10,640.30</b>	40,064.00 DF 60,263.25 DF 90,433.79 DF 79,793.49 DF 79,793.49 DF 51,525.00 DF 1,218.60 DF
<u>Charter Hall L</u> 01/07/2021 12/01/2022 30/06/2022 <u>Spark Infrastru</u> 01/07/2021 22/12/2021	(System Price) - 400.000000 Units on hand ong Wale Reit (CLW.AX1) Opening Balance Revaluation - 30/06/2022 @ \$4.270000 (System Price) - 18,687.000000 Units on hand ucture Group (SKI.AX1) Opening Balance SPARK SCHEME OF ARANGEMENT WITH CONSORTIUM	12,687.00 6,000.00 <b>18,687.00</b> 22,900.00		<b>1,744.00</b> 10,640.30 <b>10,640.30</b> 50,306.40	<b>40,064.00 DF</b> 60,263.25 DF 90,433.79 DF 79,793.49 DF <b>79,793.49 DF</b> 51,525.00 DF 1,218.60 DF 0.00 DF
Charter Hall L 01/07/2021 12/01/2022 30/06/2022 Spark Infrastru 01/07/2021 22/12/2021 22/12/2021	(System Price) - 400.000000 Units on hand ong Wale Reit (CLW.AX1) Opening Balance Revaluation - 30/06/2022 @ \$4.270000 (System Price) - 18,687.000000 Units on hand ucture Group (SKI.AX1) Opening Balance SPARK SCHEME OF ARANGEMENT WITH CONSORTIUM	12,687.00 6,000.00 <b>18,687.00</b> 22,900.00 (22,900.00)		<b>1,744.00</b> 10,640.30 <b>10,640.30</b> 50,306.40 1,218.60	40,064.00 DF 60,263.25 DF 90,433.79 DF 79,793.49 DF 79,793.49 DF 51,525.00 DF 1,218.60 DF 0.00 DF 0.00 DF
<u>Charter Hall L</u> 01/07/2021 12/01/2022 30/06/2022 <u>Spark Infrastru</u> 01/07/2021 22/12/2021 22/12/2021 22/12/2021	(System Price) - 400.000000 Units on hand ong Wale Reit (CLW.AX1) Opening Balance Revaluation - 30/06/2022 @ \$4.270000 (System Price) - 18,687.000000 Units on hand ucture Group (SKI.AX1) Opening Balance SPARK SCHEME OF ARANGEMENT WITH CONSORTIUM Unrealised Gain writeback as at 22/12/2021 wable/Refundable (85000)	12,687.00 6,000.00 <b>18,687.00</b> 22,900.00 (22,900.00)		<b>1,744.00</b> 10,640.30 <b>10,640.30</b> 50,306.40 1,218.60	40,064.00 DF 60,263.25 DF 90,433.79 DF 79,793.49 DF 79,793.49 DF 51,525.00 DF 1,218.60 DF 0.00 DF
<u>Charter Hall L</u> 01/07/2021 12/01/2022 30/06/2022 <u>Spark Infrastru</u> 01/07/2021 22/12/2021 22/12/2021 22/12/2021	(System Price) - 400.000000 Units on hand	12,687.00 6,000.00 <b>18,687.00</b> 22,900.00 (22,900.00)		<b>1,744.00</b> 10,640.30 <b>10,640.30</b> 50,306.40 1,218.60	40,064.00 DF 60,263.25 DF 90,433.79 DF 79,793.49 DF 79,793.49 DF 51,525.00 DF 1,218.60 DF 0.00 DF

### As at 30 June 2022

Transaction Date	Description	Units	Debit	Credit	Balance \$
	01/07/2021				
01/07/2021	Fund ledger balance forward at 01/07/2021			14,939.53	14,939.53 DR
09/06/2022				14,939.53	0.00 DR
30/06/2022	Create Entries - Franking Credits Adjustment - 30/06/2022		35,718.78		35,718.78 DR
			50,658.31	29,879.06	35,718.78 DR
mount incorrec	<u>ctly banked into Fund (88000)</u>				
Amount incorre	ectly banked into Fund (88000)				
01/07/2021	Opening Balance				2,585.00 CR
01/12/2021			2,585.00		0.00 DR
			2,585.00		0.00 DR
ontra (99800)					
<u>Contra (99800)</u>	)				
25/11/2021	MQG SPP See refund 06/12/21 \$106.88		20,000.00		20,000.00 DR
25/11/2021	MQG SPP			19,893.12	106.88 DR
06/12/2021	MQG SPP			106.88	0.00 DR
			20,000.00	20,000.00	0.00 DR

 Total Debits:
 1,292,265.88

 Total Credits:
 1,292,265.88

## Self-managed superannuation fund annual return

## 2022

#### Who should complete this annual return? To complete this annual return Only self-managed superannuation funds (SMSFs) can complete ■ Print clearly, using a BLACK pen only. this annual return. All other funds must complete the Fund ■ Use BLOCK LETTERS and print one character per box. income tax return 2022 (NAT 71287). 8 M T H 8 T The Self-managed superannuation fund annual return Place |X| in ALL applicable boxes. instructions 2022 (NAT 71606) (the instructions) can assist you to complete this annual return. Postal address for annual returns: The SMSF annual return cannot be used to notify us of a Australian Taxation Office change in fund membership. You must update fund details GPO Box 9845 via ABR.gov.au or complete the Change of details for [insert the name and postcode superannuation entities form (NAT 3036). of your capital city] For example; Australian Taxation Office GPO Box 9845 SYDNEY NSW 2001 Section A: Fund information To assist processing, write the fund's TFN at 1 Tax file number (TFN) the top of pages 3, 5, 7, 9 and 11. The ATO is authorised by law to request your TFN. You are not obliged to quote your TFN but not quoting it could increase O the chance of delay or error in processing your annual return. See the Privacy note in the Declaration. 2 Name of self-managed superannuation fund (SMSF) 3 Australian business number (ABN) (if applicable) **Current postal address** 4 Suburb/town State/territory Postcode

5	<b>Annual return status</b> Is this an amendment to the SMSF's 2022 return?	A No	Yes
	Is this the first required return for a newly registered SMSF?	<b>B</b> No	Yes

6 SMSF auditor Auditor's name		
Title: Mr Mrs Miss Ms Other Family name		
First given name	Other given names	
SMSF Auditor Number Auditor's	phone number	
Postal address		
Suburb/town		State/territory Postcode
Date audit was completed A /	th Year	
Was Part A of the audit report qualified?	<b>B</b> No Yes	
Was Part B of the audit report qualified?	C No Yes	
If Part B of the audit report was qualified, have the reported issues been rectified?	D No Yes	

#### 7 Electronic funds transfer (EFT)

We need your self-managed super fund's financial institution details to pay any super payments and tax refunds owing to you.

#### A Fund's financial institution account details

This account is used for super contributions and rollovers. Do not provide a tax agent account here. Fund BSB number Fund account number Fund account name

I would like my tax refunds made to this account. Go to C.

#### B Financial institution account details for tax refunds

This account is used for tax refunds. You can provide a tax agent account here.BSB numberAccount numberAccount nameAccount number

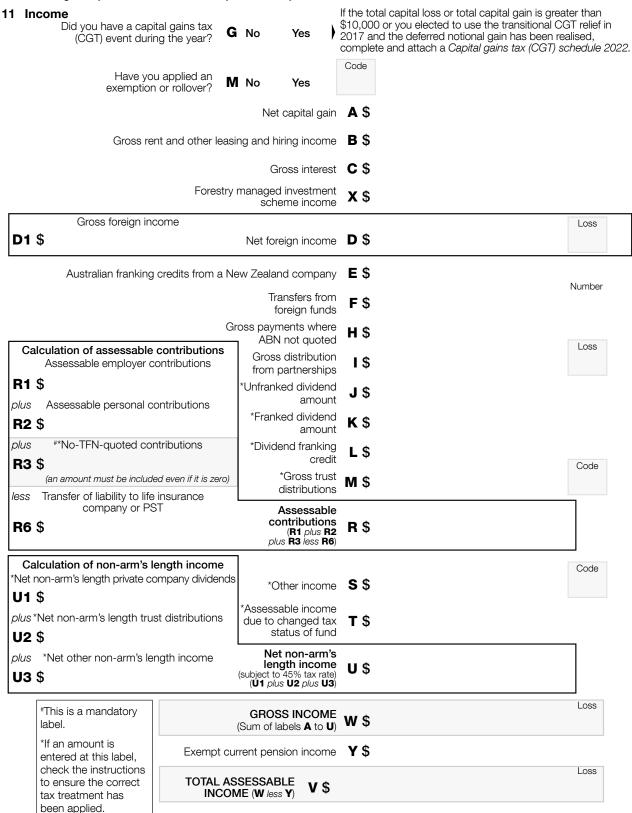
#### C Electronic service address alias

Provide the electronic service address alias (ESA) issued by your SMSF messaging provider. (For example, SMSFdataESAAlias). See instructions for more information.

8	Status	s of SMSF	Australian superannuation	on fund	A No	Yes	Fund benefit structure <b>B</b>	Code		
			e fund trust deed allow accepta vernment's Super Co-contributi Low Income Super Am	on and	C No	Yes				
9	Was tl No		bund up during the income If yes, provide the date on which the fund was wound up	e year? <sub>Day</sub>	Month	Year	Have all tax lodgment and payment obligations been met? <b>No</b> Ye	s		
10	<b>Exempt current pension income</b> Did the fund pay retirement phase superannuation income stream benefits to one or more members in the income year?									
	To claim a tax exemption for current pension income, you must pay at least the minimum benefit payment under the law. Record exempt current pension income at Label A.									
	No Go to Section B: Income.									
	Yes	Yes Exempt current pension income amount <b>A</b> \$								
	Which method did you use to calculate your exempt current pension income?									
		Segregated assets method B								
	Unsegregated assets method <b>C</b> ) Was an actuarial certificate obtained? <b>D</b> Yes									
	Did the fund have any other income that was assessable?									
	E Yes	Go to	Section B: Income.							
	No		sing 'No' means that you do no Section C: Deductions and nor				, including no-TFN quoted contributions. t complete Section B: Income.)			
			tled to claim any tax offsets, you ion D: Income tax calculation st							

### Section B: Income

Do not complete this section if all superannuation interests in the SMSF were supporting superannuation income streams in the retirement phase for the entire year, there was no other income that was assessable, and you have not realised a deferred notional gain. If you are entitled to claim any tax offsets, you can record these at Section D: Income tax calculation statement.



## Section C: Deductions and non-deductible expenses

### 12 Deductions and non-deductible expenses

Under 'Deductions' list all expenses and allowances you are entitled to claim a deduction for. Under 'Non-deductible expenses', list all other expenses or normally allowable deductions that you cannot claim as a deduction (for example, all expenses related to exempt current pension income should be recorded in the 'Non-deductible expenses' column).

	DEDUCTIONS	NON-DEDUCTIBLE EXPENSES	S
Interest expenses within Australia	A1 \$	A2 \$	
Interest expenses overseas	B1 \$	<b>B2</b> \$	
Capital works expenditure	D1 \$	D2 \$	
Decline in value of depreciating assets	E1 \$	E2 \$	
Insurance premiums – members	F1 \$	F2 \$	
SMSF auditor fee	H1 \$	H2 \$	
Investment expenses	l1 \$	12 \$	
Management and administration expenses	J1 \$	<b>J2</b> \$	
Forestry managed investment scheme expense	U1 \$	U2 \$	Code
Other amounts	L1 \$	L2 \$	

Tax losses deducted M1 \$

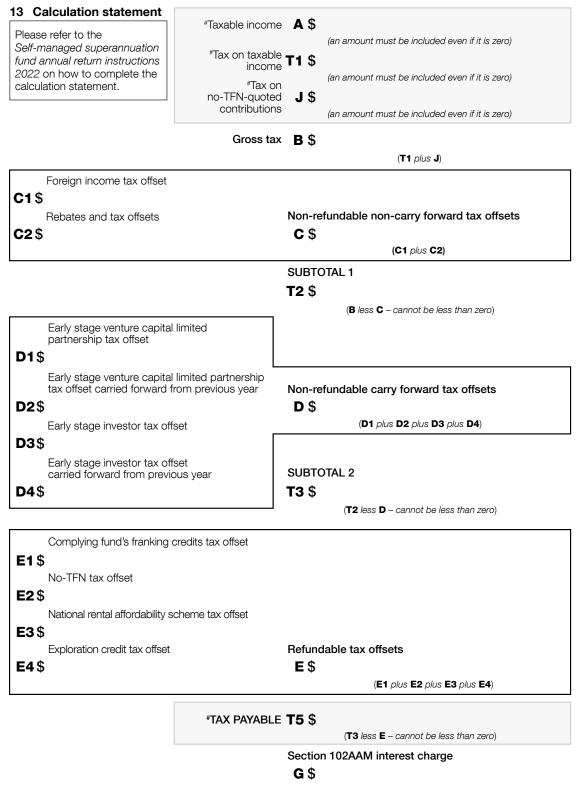
TOTAL DEDUCTIONS	TOTAL NON-DEDUCTIBLE EXPENSES
N \$	<b>Y</b> \$
(Total <b>A1</b> to <b>M1</b> )	(Total <b>A2</b> to <b>L2</b> )
*TAXABLE INCOME OR LOSS	Loss TOTAL SMSF EXPENSES
0\$	<b>Z</b> \$
(TOTAL ASSESSABLE INCOME less TOTAL DEDUCTIONS)	(N plus Y)

<sup>#</sup>This is a mandatory label.

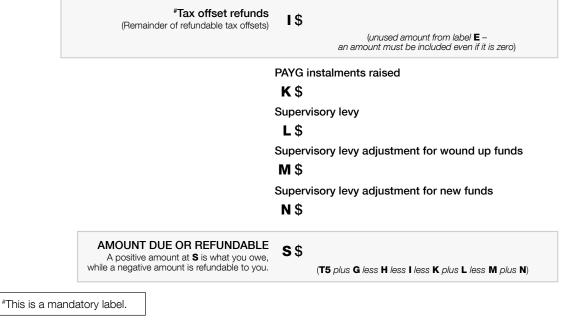
## Section D: Income tax calculation statement

#### <sup>#</sup>Important:

Section B label R3, Section C label O and Section D labels A,T1, J, T5 and I are mandatory. If you leave these labels blank, you will have specified a zero amount.



		(H1 plus H2 plus H3 plus H5 plus H6 plus H8)
<b>18</b> \$	i	Н\$
	Credit for foreign resident capital gains withholding amounts	Eligible credits
<b>H6</b> \$	i	
	Credit for interest on no-TFN tax offset	
H5\$	i	
	Credit for TFN amounts withheld from payments from closely held trusts	
Н3\$	i	
	Credit for tax withheld – where ABN or TFN not quoted (non-individual)	
H2\$	;	
	Credit for tax withheld – foreign resident withholding (excluding capital gains)	
H1\$	i	
	Credit for interest on early payments – amount of interest	



## Section E: Losses

14 Losses

If total loss is greater than \$100,000, complete and attach a *Losses schedule 2022*.

Tax losses carried forward to later income years **U** \$

Net capital losses carried forward to later income years **V** \$

Section F:	Member information	n		
MEMBER 1				
Fitle: Mr Mrs Family name	Miss Ms Other			
first given name	Other	r given na	ames	
<b>Member's TFN</b> See the Privacy note in <sup>.</sup>	the Declaration.		Day Date of birth	Month Year
Contributions	OPENING ACCOUNT BALANCE	\$		
Refer to instruction	ns for completing these labels.	Н\$	Proceeds from primary residence disposa	I
C \$ CGT small bus D \$ Personal injury E \$ Spouse and ch F \$	al employer ibutions iness retirement exemption iness 15-year exemption amount	H1 I\$ J\$ K\$ L\$ T\$	Non-assessable foreign superannuation ful Transfer from reserve: assessable amount Transfer from reserve: non-assessable am Contributions from non-complying funds and previously non-complying funds Any other contributions (including Super Co-contributions and Low Income Super Amounts)	nount und amount
	TOTAL CONTRIBUTIONS	N \$		1
Other transactions		0\$	(Sum of labels <b>A</b> to <b>M</b> ) Allocated earnings or losses	Loss
S1 \$	phase account balance ase account balance	Р\$	Inward rollovers and transfers Outward rollovers and transfers	
- Non CDBİS <b>S2 \$</b> Retirement pha	ase account balance	Q \$ R1 \$	Lump Sum payments	Code
- CDBIS <b>S3 \$</b>		<b>R2</b> \$	Income stream payments	Code
TRIS Count	CLOSING ACCOUNT BALANCE	<b>S</b> \$	( <b>S1</b> plus <b>S2</b> plus <b>S3</b> )	
	Accumulation phase value	X1 \$		
	Retirement phase value	X2 \$		
	Outstanding limited recourse borrowing arrangement amount	<b>Y</b> \$		

5	Section H: Assets and liab	oilities		
5a	Australian managed investments	Listed trusts	A \$	
		Unlisted trusts	B \$	
		Insurance policy	<b>C</b> \$	
	Othe	r managed investments	D \$	
b	Australian direct investments	Cash and term deposits	E \$	
	Limited recourse borrowing arrangements Australian residential real property	Debt securities	F \$	
	J1 \$	Loans	G \$	
	Australian non-residential real property <b>J2</b> \$	Listed shares	H \$	
	Overseas real property	Unlisted shares	1\$	
	J3 \$ Australian shares	Limited recourse porrowing arrangements		
	J4 \$	Non-residential	K \$	
	Overseas shares	real property		
	J5 \$	Residential real property		
	Other	Collectables and	мф	
	J6 \$	personal use assets Other assets		
	Property count		• <b>O</b> \$	
	J7			
с	Other investments	Crypto-Currency	<sup>7</sup> N \$	
ōd	Overseas direct investments	Overseas shares	P \$	
	Overseas non-	residential real property	<b>Q</b> \$	
	Overseas	residential real property	r R \$	
	Oversea	s managed investments	S \$	
		Other overseas assets	т\$	
	TOTAL AUSTRALIAN AND (Sum of labels		U \$	

(known as in-house assets) at the end of the income year?

15f	Limited recourse borrowing arrangements If the fund had an LRBA were the LRBA borrowings from a licensed financial institution? Did the members or related parties of the fund upp percent quarteriation or other		No	-	/es			
	fund use personal guarantees or other security for the LRBA?	D	NO	1	65			
16	LIABILITIES	_						
	Borrowings for limited recourse borrowing arrangements							
	V1 \$							
	Permissible temporary borrowings							
	V2 \$							
	Other borrowings							7
	V3 \$			Borrow	vings	V	\$	
	Total member clos total of all CLOSING ACCOUNT BALANCEs fr					w	\$	
			Reser	ve acco	unts	X	\$	
			Ot	ther liabi	lities	Y	\$ 	
			ΓΟΤΑΙ	L LIABII	LITIES	z	\$	

## Section I: Taxation of financial arrangements

17 Taxation of financial arrangements (TOFA)

- Total TOFA gains H\$
- Total TOFA losses

## Section J: Other information

#### Family trust election status

- If the trust or fund has made, or is making, a family trust election, write the four-digit **income year specified** of the election (for example, for the 2021–22 income year, write **2022**).
  - If revoking or varying a family trust election, print **R** for revoke or print **V** for variation, and complete and attach the *Family trust election, revocation or variation 2022.* **B**

#### Interposed entity election status

- If the trust or fund has an existing election, write the earliest income year specified. If the trust or fund is making one or more elections this year, write the earliest income year being specified and complete an *Interposed entity election or revocation 2022* for each election.
  - If revoking an interposed entity election, print **R**, and complete and attach the *Interposed entity election or revocation 2022*.

## Section K: Declarations



Penalties may be imposed for false or misleading information in addition to penalties relating to any tax shortfalls.

#### Important

Before making this declaration check to ensure that all income has been disclosed and the annual return, all attached schedules and any additional documents are true and correct in every detail. If you leave labels blank, you will have specified a zero amount or the label was not applicable to you. If you are in doubt about any aspect of the annual return, place all the facts before the ATO.

#### Privacy

The ATO is authorised by the Taxation Administration Act 1953 to request the provision of tax file numbers (TFNs). We will use the TFN to identify the entity in our records. It is not an offence not to provide the TFN. However if you do not provide the TFN, the processing of this form may be delayed.

Taxation law authorises the ATO to collect information and disclose it to other government agencies. For information about your privacy go to ato.gov.au/privacy

#### TRUSTEE'S OR DIRECTOR'S DECLARATION:

I declare that, the current trustees and directors have authorised this annual return and it is documented as such in the SMSF's records. I have received a copy of the audit report and are aware of any matters raised therein. The information on this annual return, including any attached schedules and additional documentation is true and correct.

Authorised trustee's, director's or public officer's signature

	Day		Month		Year
Date		/		/	

Day

Month

/

/

Year

#### Preferred trustee or director contact details:

Title:	Mr	Mrs	Miss	Ms	Other
Family	name				

First given name

Other given names

Phone number Email address

Non-individual trustee name (if applicable)

ABN of	non-individual	trustee
--------	----------------	---------

Time taken to prepare and complete this annual return Hrs

🚺 The Commissioner of Taxation, as Registrar of the Australian Business Register, may use the ABN and business details which you provide on this annual return to maintain the integrity of the register. For further information, refer to the instructions.

#### TAX AGENT'S DECLARATION:

I declare that the Self-managed superannuation fund annual return 2022 has been prepared in accordance with information provided by the trustees, that the trustees have given me a declaration stating that the information provided to me is true and correct, and that the trustees have authorised me to lodge this annual return. Tax agent's signature

				Dat	е	/	/
Tax agent's contact of	details						
Title: Mr Mrs Mi Family name	iss Ms	Other					
First given name			Other given names				
Tax agent's practice							
Tax agent's phone numbe	er	Re	eference number		Tax age	nt numbei	

### T & CC NICHOLS SUPERANNUATION FUND

## **Detailed Purchase and Disposal Report**

For The Period 01 July 2021 - 30 June 2022

Transaction Date	Description	Units	Unit Price \$	Amount \$
Shares in Liste	d Companies (Australian) (77600)			
Australia And	New Zealand Banking Group Limited (ANZPF.AX)			
15/12/2021		(590.00)	101.86	(60,095.72)
		(590.00)		(60,095.72)
Aurizon Holdir	ngs Limited (AZJ.AX)			
22/04/2022		10,200.00	3.94	40,189.09
		10,200.00		40,189.09
Commonwealt	th Bank of Australia Ordinary Fully Paid (CBA.AX)			
29/09/2021	CBA DRP	1.00	101.00	101.00
30/03/2022	CBA DRP	1.00	97.95	97.95
		2.00		198.95
Inghams Grou	p Limited (ING.AX)			
12/01/2022		11,300.00	3.54	40,034.95
		11,300.00		40,034.95
Macquarie Gro	pup Limited (MQG.AX)			
25/11/2021	MQG SPP	104.00	191.28	19,893.12
		104.00		19,893.12
Westpac Bank	Capital Note 3 (WBCPG.AX)			
01/07/2021	Change to correct coding	(390.00)	103.33	(40,298.52)
		(390.00)		(40,298.52)
Westpac Bank	ing Corporation (WBCPK.AX)			
01/07/2021	Change to correct coding	390.00	103.33	40,298.52
20/12/2021		585.00	102.94	60,217.88
		975.00		100,516.40
Woodside Ene	ergy Group Ltd (WDS.AX)			
25/05/2022	WPL.AX to WDS.AX	2,270.00	38.12	86,532.36
01/06/2022	WDS - BHP CORP ACTION	702.00	29.76	20,891.52
		2,972.00		107,423.88
Wesfarmers L	imited (WES.AX)			
02/12/2021	ROC WES [Return of Capital: \$2 per unit]	0.00		(2,752.00)
		0.00		(2,752.00)
Woodside Pet	roleum Ltd (WPL.AX)			
25/05/2022	WPL.AX to WDS.AX	(2,270.00)	0.00	0.00
25/05/2022	WPL.AX to WDS.AX	0.00		(86,532.36)
		(2,270.00)		(86,532.36)
Units in Listed	<u>Unit Trusts (Australian) (78200)</u>			
Charter Hall L	ong Wale Reit (CLW.AX1)			
12/01/2022	- · ·	6,000.00	5.03	30,170.54
		6,000.00		30,170.54
Spark Infrastru	<u>ucture Group (SKI.AX1)</u>			
22/12/2021	SPARK SCHEME OF ARANGEMENT WITH CONSORTIUM	(22,900.00)	2.20	(50,306.40)
		(22,900.00)		(50,306.40)

## PAYG Payment Summary - Superannuation Income Stream Payment summary for year ending 30 June 2022

Warning: This form has been designed to assist you to prepare the Australian Tax Office's PAYG Payment Summary Statement. It cannot be lodged with the Australian Tax Office and should not be given to fund members.

Payee Details					
Payee's surname or family nam	ne				
NICHOLS					
Payee's given name(s)					
TERRENCE					
Payee's address					
22 CUNNINGHAM STRE	ET				
EMU POINT					
WA 6330					
Date of birth			7		
Date of birth	Provided				
NOTICE TO PAYEE If this payment	summary shows an amo	ount in the total tax wi	thheld box, you must lodge a tax	c return. If no ta	x was withheld. vou mav still
have to lodge a tax return. If you has summary, lodging your tax return of	ave already lodged your	tax return, you may n	eed to lodge an amendment requ	lest. For more i	nformation about this payment
	-		-		
Period of payment 01/07/202	21 to 30/06/2022				
Payee's Tax File Number	Provided		Total Tax Withheld \$		
Taxable component					
<b>-</b>		•			
Taxed element		\$		9,204	4
Untaxed element		\$			
Tax free component		\$		21,29	5
Tax offset amount		\$			
Lump sum in arrears - taxable co	omponent	\$			
Lump sum in arrears - tax free co	omponent	\$			$\neg$
Payer Details	or Number		Dropoh Number		
Payer's ABN or Withholder Pay			Branch Number		
64682126417					
Payer's Name					
T & CC NICHOLS SUPER	ANNUATION FUND	)			
Signature of authorised person					
					Date
					1 1

## PAYG Payment Summary - Superannuation Income Stream Payment summary for year ending 30 June 2022

Warning: This form has been designed to assist you to prepare the Australian Tax Office's PAYG Payment Summary Statement. It cannot be lodged with the Australian Tax Office and should not be given to fund members.

Payee Details			
Payee's surname or family name			
NICHOLS			
Payee's given name(s)			
TERRENCE			
Payee's address			
22 CUNNINGHAM STREET	Г		
EMU POINT			
WA 6330			
Date of birth	Provided	7	
	Provided		
		rithheld box, you must lodge a tax return. If	
have to lodge a tax return. If you have summary, lodging your tax return or a	already lodged your tax return, you may an amendment request, you can: - visit ww	need to lodge an amendment request. For m w.ato.gov.au - refer to TaxPack - phone 132	ore information about this payment 861
Period of payment 01/07/2021	to 30/06/2022		
Payee's Tax File Number	Provided	Total Tax Withheld \$	
Taxable component			
Taxed element	\$		
Untaxed element	\$		
Tax free component	\$		
Tax offset amount			
	\$		
Lump sum in arrears - taxable com			
Lump sum in arrears - tax free com	sponent \$		
Payer Details			
Payer's ABN or Withholder Payer	Number	Branch Number	
64682126417			
Payer's Name			
T & CC NICHOLS SUPERAN	INUATION FUND		
Signature of authorised person			
			Date
			1 1