

Prepared for: Myrtle (SA) Pty Ltd

Statement of Financial Position

Reports Index

Operating Statement
Statement of Taxable Income
Notes to the Financial Statements
Members Statement
Investment Summary
Investment Income
Trustees Declaration
Compilation Report

Statement of Financial Position

As at 30 June 2021

	Note	2021	2020
		\$	\$
Assets			
Investments			
Real Estate Properties (Australian - Non Residential)	2	37,064.00	37,064.00
Total Investments	_	37,064.00	37,064.00
Other Assets			
Sundry Debtors		0.00	843.00
NAB Cash Manager		29,090.60	35,755.77
NAB Term Deposit 7104		0.00	106,448.20
NAB Term Deposit 0260		368,304.39	231,364.39
Income Tax Refundable		0.00	61.45
Total Other Assets	_	397,394.99	374,472.81
Total Assets	_	434,458.99	411,536.81
Less:			
Liabilities			
Income Tax Payable		558.50	0.00
PAYG Payable		825.00	3,049.00
Sundry Creditors		1,424.50	0.00
Total Liabilities	_	2,808.00	3,049.00
Net assets available to pay benefits	=	431,650.99	408,487.81
Represented by:			
Liability for accrued benefits allocated to members' accounts	4, 5		
Buley, Nicola - Accumulation		139,043.17	125,241.42
Perry, Andrew Kent - Accumulation		141,704.04	135,186.18
Buley, Scott Richard - Accumulation		95,668.13	92,998.94
Warren, Jodie Louise - Accumulation		55,235.65	55,061.27
Total Liability for accrued benefits allocated to members' accounts	_	431,650.99	408,487.81

Operating Statement

For the year ended 30 June 2021

	Note	2021	2020
		\$	\$
Income			
Investment Income			
Interest Received		2,501.07	7,775.70
Contribution Income			
Employer Contributions		38,793.16	29,388.68
Other Contributions		1,000.00	1,000.00
Other Income			
Miscelleneous Income		49.73	207.29
Total Income		42,343.96	38,371.67
Expenses			
Accountancy Fees		1,424.50	1,612.00
ASIC Fees		55.00	54.00
Property Expenses - Council Rates		1,759.20	1,761.30
Property Expenses - ESL		6,016.00	6,016.00
Property Expenses - Water Rates		624.00	832.00
	_	9,878.70	10,275.30
Member Payments			
Life Insurance Premiums		5,332.40	4,398.18
Investment Losses			
Changes in Market Values	7	49.73	207.29
Total Expenses	-	15,260.83	14,880.77
Benefits accrued as a result of operations before income tax	-	27,083.13	23,490.90
Income Tax Expense	8	3,919.95	3,404.55
Benefits accrued as a result of operations	_	23,163.18	20,086.35

Statement of Taxable Income

For the year ended 30 June 2021

2021 \$ 27,083.13 1,000.00
27,083.13
1,000.00
1,000.00
1,000.00
49.73
49.73
0.14
26,133.00
3,919.95
3,919.95
259.00
(3,300.00)
878.95

Notes to the Financial Statements

For the year ended 30 June 2021

Note 1: Summary of Significant Accounting Policies

The trustees have prepared the financial statements on the basis that the Superannuation Fund is a non-reporting entity because there are no users dependent on general purpose financial statements. The financial statements are therefore special purpose financial statements that have been prepared in order to meet the requirements of the Superannuation Industry (Supervision) Act 1993 and associated Regulations, the trust deed of the Fund and the needs of members.

The financial statements have been prepared on a cash basis and are based on historical costs, except for investments which have been measured at market value.

The following significant accounting policies, which are consistent with the policies applied in the previous period unless otherwise stated, have been adopted in the preparation of the financial statements.

The financial statements were authorised for issue by the Director(s).

a. Measurement of Investments

The Fund initially recognises:

- (i) an investment when it controls the future economic benefits expected to flow from the asset. For financial assets, the trade date is considered to be the date on which control of the future economic benefits attributable to the asset passes to the Fund; and
- (ii) a financial liability on the date it becomes a party to the contractual provisions of the instrument.

Investments of the Fund have been measured at market value, which refers to the amount that a willing buyer could reasonably be expected to pay to acquire an asset from a willing seller if the following assumptions were made:

- that the buyer and the seller deal with each other at arm's length in relation to the sale;
- that the sale occurred after proper marketing of the asset; and
- that the buyer and the seller acted knowledgeably and prudentially in relation to the sale.

Market value has been determined as follows:

- (i) shares and other securities listed on the Australian Securities Exchange by reference to the relevant market quotations at the end of the reporting period;
- (ii) units in managed funds by reference to the unit redemption price at the end of the reporting period;
- (iii) fixed-interest securities by reference to the redemption price at the end of the reporting period;
- (iv) unlisted investments are stated at trustees' assessment based on estimated market value at balance date or where necessary, an external valuer's opinion; and
- (v) investment properties at the trustees' assessment of the market value or where necessary a qualified independent valuer's opinion at the end of reporting period.

Financial liabilities, such as trade creditors and other payables, are measured at the gross value of the outstanding balance at the end of the reporting period. The trustees have determined that the gross values of the Fund's financial liabilities is equivalent to their market values. Any remeasurement changes in the gross values of non-current financial liabilities (including liabilities for members' accrued benefits) are recognised in the operating statement in the periods in which they occur.

b. Cash and Cash Equivalents

Cash and cash equivalents include cash on hand and at call, deposits with banks and short-term, highly liquid investments that are readily convertible to cash and subject to an insignificant risk of change in value.

c. Revenue

Revenue is recognised to the extent that it is probable that the economic benefits will flow to the Fund and the revenue can be reliably measured. Revenue is recognised at the fair value of the consideration received or receivable.

Notes to the Financial Statements

For the year ended 30 June 2021

Interest revenue

Interest revenue is recognised in respect of fixed-interest securities, and cash and cash equivalent balances. Interest revenue is recognised upon receipt.

Dividend revenue

Dividend revenue is recognised when the dividend has been paid or, in the case of dividend reinvestment schemes, when the dividend is credited to the benefit of the fund.

Rental revenue

Rental revenue arising from operating leases on investment properties is recognised upon receipt.

Distribution revenue

Distributions from unit trusts and managed funds are recognised as at the date the unit value is quoted ex-distribution and if not received at the end of the reporting period, are reflected in the statement of financial position as a receivable at market value.

Remeasurement changes in market values

Remeasurement changes in the market values of assets are recognised as income and determined as the difference between the market value at year-end or consideration received (if sold during the year) and the market value as at the prior year-end or cost (if acquired during the period).

Contributions

Contributions and transfers in are recognised when the control and the benefits from the revenue have been attained and are recorded by the Fund, gross of any taxes, in the period to which they relate.

d. Liability for Accrued Benefits

The liability for accrued benefits represents the Fund's present obligation to pay benefits to members and beneficiaries, and has been calculated as the difference between the carrying amount of the assets and the carrying amount of the other payables and income tax liabilities as at the end of the reporting period.

e. Critical Accounting Estimates and Judgements

The preparation of financial statements requires the trustees to make judgements, estimates and assumptions that affect the application of accounting policies and the reported amounts of assets and liabilities, income and expenses. Actual results may differ from these estimates.

Estimates and underlying assumptions are reviewed on an ongoing basis. Revisions to accounting estimates are recognised in the period in which the estimate is revised and in any future period affected.

Note 2: Real Estate Properties (Australian - Non Residential)

	2021 \$	2020 \$
14 Snapper Road, Fisherman Bay SA, Australia	14,734.00	14,734.00
3 Mullet Road, Fisherman Bay SA, Australia	7,976.00	7,976.00
Lot 168-7 Mullet Road, Fisherman Bay SA, Australia	14,354.00	14,354.00
	37,064.00	37,064.00

Notes to the Financial Statements

For the year ended 30 June 2021

2021	2020
\$	\$
29,090.60	35,755.77
29,090.60	35,755.77
2021	2020
\$	\$
368,304.39	231,364.39
0.00	106,448.20
368,304.39	337,812.59
2024	2020
2021 \$	2020 \$
408,487.81	388,401.46
23,163.18	20,086.35
0.00	0.00
431,650.99	408,487.81
	\$ 29,090.60 29,090.60 2021 \$ 368,304.39 0.00 368,304.39 2021 \$ 408,487.81 23,163.18 0.00

Note 5: Vested Benefits

Vested benefits are benefits that are not conditional upon continued membership of the fund (or any factor other than resignation from the plan) and include benefits which members were entitled to receive had they terminated their fund membership as at the end of the reporting period.

	2021 \$_	2020 \$
Vested Benefits	431,650.99	408,487.81

Note 6: Guaranteed Benefits

No guarantees have been made in respect of any part of the liability for accrued benefits.

Note 7: Changes in Market Values

Unrealised Movements in Market Value	2021 \$	2020 \$
Real Estate Properties (Australian - Non Residential) 14 Snapper Road, Fisherman Bay SA, Australia	(14.16)	(58.48)

Notes to the Financial StatementsFor the year ended 30 June 2021

3 Mullet Road, Fisherman Bay SA, Australia	(18.03)	(76.66)
Lot 168- 7 Mullet Road, Fisherman Bay SA, Australia	(17.54)	(72.15)
	(49.73)	(207.29)
Total Unrealised Movement	(49.73)	(207.29)
Realised Movements in Market Value	2021	2020
	\$	\$
Total Realised Movement	0.00	0.00
Changes in Market Values	(49.73)	(207.29)
Note 8: Income Tax Expense	2021	2020
The components of tax expense comprise	\$	\$
Current Tax	3,919.95	3,404.55
Income Tax Expense	3,919.95	3,404.55
	ncome tax is reconciled to the income tax as follows:	3,404.55
The prima facie tax on benefits accrued before i	ncome tax is reconciled to the income tax as follows:	
The prima facie tax on benefits accrued before in Prima facie tax payable on benefits accrued before Less:	ncome tax is reconciled to the income tax as follows:	
The prima facie tax on benefits accrued before in the Prima facie tax payable on benefits accrued before Less: Tax effect of:	ncome tax is reconciled to the income tax as follows: ore income tax at 15% 4,062.47	3,523.64
The prima facie tax on benefits accrued before in the Prima facie tax payable on benefits accrued before Less: Tax effect of: Non Taxable Contributions Add:	ncome tax is reconciled to the income tax as follows: ore income tax at 15% 4,062.47	3,523.64
The prima facie tax on benefits accrued before in Prima facie tax payable on benefits accrued before Less: Tax effect of: Non Taxable Contributions Add: Tax effect of:	ncome tax is reconciled to the income tax as follows: ore income tax at 15% 4,062.47	3,523.64
The prima facie tax on benefits accrued before in Prima facie tax payable on benefits accrued before Less: Tax effect of: Non Taxable Contributions Add: Tax effect of: Decrease in MV of Investments	ncome tax is reconciled to the income tax as follows: ore income tax at 15% 4,062.47 150.00	3,523.64 150.00 31.09
The prima facie tax on benefits accrued before in Prima facie tax payable on benefits accrued before Less: Tax effect of: Non Taxable Contributions Add: Tax effect of: Decrease in MV of Investments Rounding	ncome tax is reconciled to the income tax as follows: ore income tax at 15% 4,062.47 150.00 7.46 0.02	3,523.64 150.00 31.09 (0.18)

Members Statement

Nicola Buley
57 Rose Terrace
WAYVILLE, South Australia, 5034, Australia

Your Details

Date of Birth: Provided
Age: 43
Tax File Number: Provided
Date Joined Fund: 01/07/2018
Service Period Start Date: 09/06/2006

Date Left Fund:

Member Code: BULNIC00001A
Account Start Date 01/07/2018

Account Phase: Accumulation Phase

Account Description: Accumulation

Nominated Beneficiaries

N/A

Vested Benefits

Total Death Benefit

139,043.17

139,043.17

Your Balance

Total Benefits 139,043.17

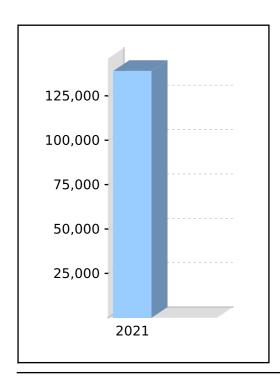
Preservation Components

Preserved 139,043.17

Unrestricted Non Preserved Restricted Non Preserved

Tax Components

Tax Free 1,115.00 Taxable 137,928.17



٧	Datailad	A	C
Your	Detalled	Account	Summary

This Year
Opening balance at 01/07/2020 125,241.42

Increases to Member account during the period

Employer Contributions 20,368.55

Personal Contributions (Concessional)
Personal Contributions (Non Concessional)

Government Co-Contributions

Other Contributions

Proceeds of Insurance Policies

Transfers In

Net Earnings (2,316.58)

Internal Transfer In

Decreases to Member account during the period

Pensions Paid

Contributions Tax 3,055.30 Income Tax (616.92)

No TFN Excess Contributions Tax

Excess Contributions Tax
Refund Excess Contributions

Division 293 Tax

Insurance Policy Premiums Paid 1,811.84

Management Fees
Member Expenses

Benefits Paid/Transfers Out Superannuation Surcharge Tax

Internal Transfer Out

Closing balance at 30/06/2021 139,043.17

Members Statement

Andrew Kent Perry
10 Short Street
WAYVILLE, South Australia, 5034, Australia

Your Details

Date of Birth: Provided
Age: 42
Tax File Number: Provided
Date Joined Fund: 01/07/2018

Date Left Fund:

Service Period Start Date:

Member Code: PERAND00001A
Account Start Date 01/07/2018

Account Phase: Accumulation Phase

09/06/2006

Account Description: Accumulation

Nominated Beneficiaries

N/A

Vested Benefits

Total Death Benefit

141,704.04

141,704.04

Your Balance

Total Benefits 141,704.04

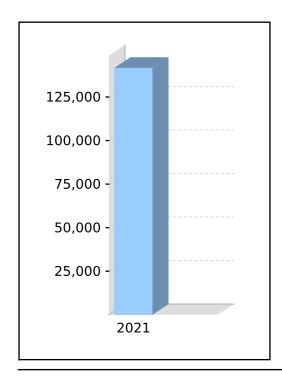
Preservation Components

Preserved 141,704.04

Unrestricted Non Preserved Restricted Non Preserved

Tax Components

Tax Free 6,649.00 Taxable 135,055.04



٧	Datailad	A	C
Your	Detalled	Account	Summary

This Year
Opening balance at 01/07/2020 135,186.18

Increases to Member account during the period

Employer Contributions 10,093.77

Personal Contributions (Concessional)
Personal Contributions (Non Concessional)

Government Co-Contributions

Other Contributions

Proceeds of Insurance Policies

Transfers In

Net Earnings (2,422.81)

Internal Transfer In

Decreases to Member account during the period

Pensions Paid

Contributions Tax 1,514.07 Income Tax (360.97)

No TFN Excess Contributions Tax

Excess Contributions Tax
Refund Excess Contributions

Division 293 Tax

Insurance Policy Premiums Paid

Management Fees

Member Expenses

Benefits Paid/Transfers Out Superannuation Surcharge Tax

Internal Transfer Out

Closing balance at 30/06/2021 141,704.04

Members Statement

Scott Richard Buley 57 Rose Terrace WAYVILLE, South Australia, 5034, Australia

Your Details

Date of Birth: Provided Age: 48 Provided Tax File Number: Date Joined Fund: 01/07/2018 Service Period Start Date: 08/01/2007

Date Left Fund:

Member Code: BULSCO00001A Account Start Date 01/07/2018

Accumulation Phase Account Phase:

Accumulation Account Description:

Nominated Beneficiaries

N/A

Vested Benefits **Total Death Benefit** 95,668.13

95,668.13

Your Balance

Total Benefits 95,668.13

Preservation Components

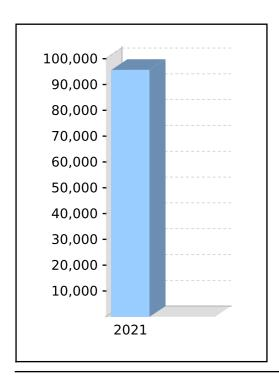
95,668.13 Preserved

Unrestricted Non Preserved Restricted Non Preserved

Tax Components

Tax Free

Taxable 95,668.13



Vour	Detailed	Account	Summary
r our	Detalled	Account	Summary

This Year Opening balance at 01/07/2020 92,998.94

Increases to Member account during the period

Employer Contributions 8,330.84

Personal Contributions (Concessional) Personal Contributions (Non Concessional)

Government Co-Contributions

Other Contributions

Proceeds of Insurance Policies

Transfers In

Net Earnings (1,668.08)

Internal Transfer In

Decreases to Member account during the period

Pensions Paid

Contributions Tax 1,249.62 Income Tax (776.61)

No TFN Excess Contributions Tax

Excess Contributions Tax Refund Excess Contributions

Division 293 Tax

Insurance Policy Premiums Paid 3,520.56

Management Fees

Member Expenses

Benefits Paid/Transfers Out Superannuation Surcharge Tax

Internal Transfer Out

Closing balance at 30/06/2021 95,668.13

Members Statement

Jodie Louise Warren 10 Short Street

Wayville, South Australia, 5034, Australia

Your Details

Date of Birth: Provided
Age: 40
Tax File Number: Provided
Date Joined Fund: 01/07/2018
Service Period Start Date: 13/08/1999

Date Left Fund:

Member Code: WARJOD00001A
Account Start Date 01/07/2018

Account Phase: Accumulation Phase

Account Description: Accumulation

Nominated Beneficiaries

N/A

Vested Benefits

55,235.65

Total Death Benefit

55,235.65

Your Balance

Total Benefits 55,235.65

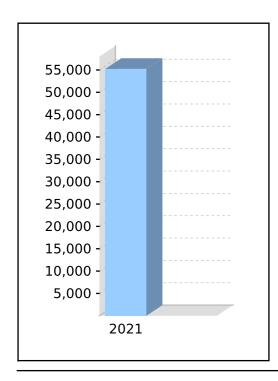
Preservation Components

Preserved 55,235.65

Unrestricted Non Preserved Restricted Non Preserved

Tax Components

Tax Free 3,000.00
Taxable 52,235.65



Your Detailed Account Summary

This Year
Opening balance at 01/07/2020 55,061.27

Increases to Member account during the period

Employer Contributions

Personal Contributions (Concessional)
Personal Contributions (Non Concessional)

Government Co-Contributions

Other Contributions 1,000.00

Proceeds of Insurance Policies

Transfers In

Net Earnings (970.16)

Internal Transfer In

Decreases to Member account during the period

Pensions Paid Contributions Tax

Income Tax (144.54)

No TFN Excess Contributions Tax

Excess Contributions Tax
Refund Excess Contributions

Division 293 Tax

Insurance Policy Premiums Paid

Management Fees

Member Expenses

Benefits Paid/Transfers Out Superannuation Surcharge Tax

Internal Transfer Out

Closing balance at 30/06/2021 55,235.65

Investment Summary Report

As at 30 June 2021

Investme	nt	Units	Market Price	Market Value	Average Cost	Accounting Cost	Unrealised Gain/(Loss)	Gain/ (Loss)%	Portfolio Weight%
Cash/Ban	k Accounts								
	NAB Cash Manager		29,090.600000	29,090.60	29,090.60	29,090.60			6.70 %
	NAB Term Deposit 0260		368,304.390000	368,304.39	368,304.39	368,304.39			84.77 %
				397,394.99		397,394.99		0.00 %	91.47 %
Real Esta	te Properties (Australian - No	n Residential)							
14sna	14 Snapper Road, Fisherman Bay SA, Australia	1.00	14,734.000000	14,734.00	14,777.18	14,777.18	(43.18)	(0.29) %	3.39 %
3mull	3 Mullet Road, Fisherman Bay SA, Australia	1.00	7,976.000000	7,976.00	15,347.28	15,347.28	(7,371.28)	(48.03) %	1.84 %
7mull	Lot 168- 7 Mullet Road, Fisherman Bay SA, Australia	1.00	14,354.000000	14,354.00	14,406.29	14,406.29	(52.29)	(0.36) %	3.30 %
				37,064.00		44,530.75	(7,466.75)	(16.77) %	8.53 %
				434,458.99		441,925.74	(7,466.75)	(1.69) %	100.00 %

Investment Income Report

As at 30 June 2021

	Total	Franked	Unfranked	Interest/ Other	Franking Credits	Foreign Income	Foreign Credits * 1	Assessable Income (Excl. Capital Gains) * 2	Other TFN Deductions Credits	Distributed Capital Gains	Non- Assessable Payments
Investment	Income										
Bank Accounts											
NAB Cash Manager	9.27			9.27	0.00	0.00	0.00	9.27		0.00	0.00
	9.27			9.27	0.00	0.00	0.00	9.27		0.00	0.00
Term Deposits											
NAB Term Deposit 0260	1,936.39			1,936.39	0.00	0.00	0.00	1,936.39		0.00	0.00
NAB Term Deposit 7104	555.41			555.41	0.00	0.00	0.00	555.41		0.00	0.00
	2,491.80			2,491.80	0.00	0.00	0.00	2,491.80		0.00	0.00
•	2,501.07			2,501.07	0.00	0.00	0.00	2,501.07		0.00	0.00

Total Assessable Income	2,501.07
Net Capital Gain	0.00
Assessable Income (Excl. Capital Gains)	2,501.07

^{* 1} Includes foreign credits from foreign capital gains.

^{* 2} Assessable Income in the SMSF Annual Return will be different as capital gains and losses from disposals of assets have not been included. For a breakdown of Distributed Capital Gains and Non-Assessable Payments refer to Distributions Reconciliation Report.

Trustees Declaration

Myrtle (SA) Pty Ltd ACN: 119998784

The directors of the trustee company have determined that the Fund is not a reporting entity and that these special purpose financial statements should be prepared in accordance with the accounting policies described in Note 1 to the financial statements.

The directors of the trustee company declare that:

- (i) the financial statements and notes to the financial statements for the year ended 30 June 2021 present fairly, in all material respects, the financial position of the Superannuation Fund at 30 June 2021 and the results of its operations for the year ended on that date in accordance with the accounting policies described in Note 1 to the financial statements;
- (ii) the financial statements and notes to the financial statements have been prepared in accordance with the requirements of the trust deed; and
- (iii) the operation of the superannuation fund has been carried out in accordance with its trust deed and in compliance with the requirements of the Superannuation Industry (Supervision) Act 1993 and associated Regulations during the year ended 30 June 2021.

Specifically, the directors of the trustee company declare that:

Signed in accordance with a resolution of the directors of the trustee company by:

- in accordance with s120 of the Superannuation Industry (Supervision) Act 1993, no individual trustee has been or is a disqualified person;
- the Fund has satisfactory title to all assets, all assets are unencumbered and free from charge as prescribed by s50 of the Superannuation Industry (Supervision) Act 1993 and reg13.14 of the Superannuation Industry (Supervision) Regulations 1994; and
- to the knowledge of the directors of the trustee company, there have been no events or transactions subsequent to the balance date which could have a material impact on the Fund. Where such events have occurred, the effect of such events has been accounted and noted in the Fund's financial statements.

Andrew Kent Perry
Myrtle (SA) Pty Ltd
Director

Scott Richard Buley
Myrtle (SA) Pty Ltd
Director

Nicola Buley
Myrtle (SA) Pty Ltd
Director

Jodie Louise Warren
Myrtle (SA) Pty Ltd
Director

Compilation Report

We have compiled the accompanying special purpose financial statements of the Perry Superannuation Fund which comprise the

statement of financial position as at 30/06/2021 the operating statement for the year then ended, a summary of significant accounting policies and other explanatory notes. The specific purpose for which the special purpose financial statements have been prepared is

set out in Note 1 to the financial statements.

The Responsibility of the Trustee(s)

The Trustee(s) of Perry Superannuation Fund are solely responsible for the information contained in the special purpose financial

statements, the reliability, accuracy and completeness of the information and for the determination that the financial reporting

framework used is appropriate to meet their needs and for the purpose that the financial statements were prepared.

Our Responsibility

On the basis of information provided by the Trustee(s), we have compiled the accompanying special purpose financial statements in

accordance with the financial reporting framework as described in Note 1 to the financial statements and APES 315: Compilation of

Financial Information.

We have applied our expertise in accounting and financial reporting to compile these financial statements in accordance with the

financial reporting framework described in Note 1 to the financial statements. We have complied with the relevant ethical

requirements of APES 110: Code of Ethics for Professional Accountants.

Assurance Disclaimer

Since a compilation engagement is not an assurance engagement, we are not required to verify the reliability, accuracy or

completeness of the information provided to us by management to compile these financial statements. Accordingly, we do not

express an audit opinion or a review conclusion on these financial statements.

The special purpose financial statements were compiled exclusively for the benefit of the directors of the trustee company who are

responsible for the reliability, accuracy and completeness of the information used to compile them. We do not accept responsibility

for the contents of the special purpose financial statements.

Marco Piteo

of

49 Beulah Road, Norwood, South Australia 5067

Signed:

Dated: 26/05/2021