Members Statement

Robert Stuart PO Box 751 Moss Vale, New South Wales, 2577, Australia

Your Details		Nominated Beneficiaries	N/A
Date of Birth :	06/10/1948	Vested Benefits	417,559.55
Age:	68	Total Death Benefit	417,559.55
Tax File Number:	Provided		
Date Joined Fund:	28/06/1995		
Service Period Start Date:	28/06/1995		
Date Left Fund:			
Member Code:	STUROB00002P		
Account Start Date	01/07/2007		
Account Type:	Pension		
Account Description:	Robert		

Your Balance		Your Detailed Account Summary				
Total Benefits	417,559.55	This Year				
		Opening balance at 01/07/2016 417,559.55				
Preservation Components						
Preserved		Increases to Member account during the period				
Unrestricted Non Preserved	417,559.55	Employer Contributions				
Restricted Non Preserved		Personal Contributions (Concessional)				
Tay Componente		Personal Contributions (Non Concessional)				
Tax Components	101 604 04	Government Co-Contributions				
Tax Free (45.91%)	191,694.04	Other Contributions				
Taxable	225,865.51	Proceeds of Insurance Policies				
		Transfers In				
		Net Earnings				
		Internal Transfer In				
		Decreases to Member account during the period				
400,000 -		Decreases to Member account during the period Pensions Paid				
,						
350,000 -		Contributions Tax				
		Income Tax				

No TFN Excess Contributions Tax

Excess Contributions Tax

Division 293 Tax

Management Fees Member Expenses

Internal Transfer Out

Closing balance at

Refund Excess Contributions

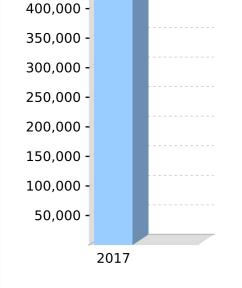
Benefits Paid/Transfers Out

Superannuation Surcharge Tax

30/06/2017

417,559.55

Insurance Policy Premiums Paid

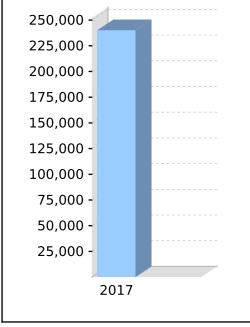


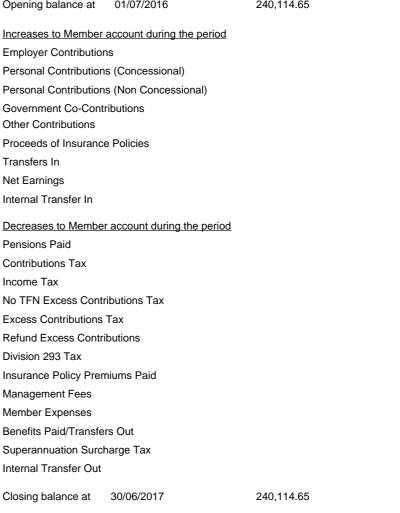
Members Statement

Raie Stuart PO Box 751 Moss Vale, New South Wales, 2577, Australia

Your Details		Nominated Beneficiaries	N/A
Date of Birth :	27/02/1944	Vested Benefits	240,114.65
Age:	73	Total Death Benefit	240,114.65
Tax File Number:	Provided		
Date Joined Fund:	28/06/1995		
Service Period Start Date:	09/11/2011		
Date Left Fund:			
Member Code:	STURAI00002P		
Account Start Date	01/07/2007		
Account Type:	Pension		
Account Description:	Raie		

Your Balance		Your Detailed Account Summary
Total Benefits	240,114.65	This Year
Preservation Components		Opening balance at 01/07/2016 240,114.65
Preserved		Increases to Member account during the period
Unrestricted Non Preserved	240,114.65	Employer Contributions
Restricted Non Preserved		Personal Contributions (Concessional)
Tax Componente		Personal Contributions (Non Concessional)
Tax Components	175,769.44	Government Co-Contributions
Tax Free (73.20%)	,	Other Contributions
Taxable	64,345.21	Proceeds of Insurance Policies
		Transfers In
		Net Earnings
		Internal Transfer In





The Robraie Nowra Pty Ltd Directors Superannuation Fund Investment Summary Report

Investmen	t	Units	Market Price	Market Value	Average Cost	Accounting Cost	Unrealised Gain/(Loss)	Gain/ (Loss)%	Portfolio Weight%
Cash/Bank	Accounts								
	CBA Moss Vale		751.610000	751.61	751.61	751.61			0.12 %
	Platform 2 Account		3,737.530000	3,737.53	3,737.53	3,737.53			0.58 %
				4,489.14		4,489.14		0.00 %	0.69 %
Derivative	s (Options, Hybrids, Future	Contracts)							
CBAR.AX	Commonwealth Bank Of Australia.	5.00	2.010000	10.05	0.00	0.00	10.05	0.00 %	0.00 %
WBCR.AX	Westpac Banking Corporation	12.00	4.790000	57.48	0.00	0.00	57.48	0.00 %	0.01 %
				67.53		0.00	67.53	0.00 %	0.01 %
Other Reva	aluations								
	Other Revaluations						8,536.86		
							8,536.86	0.00 %	0.00 %
Shares in I	Listed Companies (Australia	an)							
AGL.AX	AGL Energy Limited	587.00	25.500000	14,968.50	7.81	4,586.71	10,381.79	226.34 %	2.31 %
AMP.AX	AMP Limited	1,231.00	5.190000	6,388.89	4.20	5,169.61	1,219.28	23.59 %	0.99 %
ASX.AX	ASX Limited	168.00	53.610000	9,006.48	35.87	6,026.35	2,980.13	49.45 %	1.39 %
CBA.AX	Commonwealth Bank Of Australia.	113.00	82.810000	9,357.53	49.93	5,642.27	3,715.26	65.85 %	1.44 %
SUN.AX	Suncorp Group Limited	421.00	14.820000	6,239.22	14.33	6,031.38	207.84	3.45 %	0.96 %
TLS.AX	Telstra Corporation Limited.	2,765.00	4.300000	11,889.50	2.15	5,949.09	5,940.41	99.85 %	1.83 %
WBC.AX	Westpac Banking Corporation	322.00	30.510000	9,824.22	17.43	5,611.43	4,212.79	75.08 %	1.52 %
				67,674.34		39,016.84	28,657.50	73.45 %	10.44 %
Units in Li	sted Unit Trusts (Australian	i)							
ETL0032AU	Aberdeen Standard Emerging Opport	17,612.81	2.413300	42,504.99	1.28	22,607.80	19,897.19	88.01 %	6.56 %
APA.AX	APA Group	1,517.00	9.170000	13,910.89	4.50	6,832.50	7,078.39	103.60 %	2.15 %
APN0008AL	J APN AREIT Fund	20,691.92	1.638100	33,895.43	1.21	24,973.08	8,922.35	35.73 %	5.23 %
FID0008AU	Fidelity Aust Equities Fd	3,306.97	30.341700	100,339.09	20.70	68,465.52	31,873.57	46.55 %	15.48 %
GSF0002AL	J GS Ep Glbl Equity Sh Yield (U) Fund	92,061.78	1.348500	124,145.31	0.98	90,000.00	34,145.31	37.94 %	19.15 %

The Robraie Nowra Pty Ltd Directors Superannuation Fund Investment Summary Report

Investment	Units	Market Price	Market Value	Average Cost	Accounting Cost	Unrealised Gain/(Loss)	Gain/ (Loss)%	Portfolio Weight%
LAZ0014AU Lazard Global Listed Infrastructure	46,116.95	1.722600	79,441.06	1.08	50,000.00	29,441.06	58.88 %	12.26 %
MAQ0211AU Macq True Index Aust Fxd Int Fund	26,073.40	0.994561	25,931.59	1.00	26,193.34	(261.75)	(1.00) %	4.00 %
PER0049AU Perpetual W'sale Australian Share	49,879.42	1.288750	64,282.10	2.05	102,402.45	(38,120.35)	(37.23) %	9.92 %
SCH0028AU Schroder Fixed Income Fd Ws Class	59,655.87	1.094100	65,269.49	1.09	65,000.00	269.49	0.41 %	10.07 %
SGP.AX Stockland	1,337.00	4.380000	5,856.06	3.35	4,475.18	1,380.88	30.86 %	0.90 %
TCL.AX Transurban Group	1,063.00	11.850000	12,596.55	8.49	9,029.32	3,567.23	39.51 %	1.94 %
VCX.AX Vicinity Centres	3,018.00	2.570000	7,756.26	2.61	7,873.66	(117.40)	(1.49) %	1.20 %
			575,928.82		477,852.85	98,075.97	20.52 %	88.86 %
			648,159.83		521,358.83	135,337.86	25.96 %	100.00 %

Investment	Contract Date	Units	Cost	Tax Deferred /Depreciation	CGT Cost Base	Market Value	Projected Profit /(Loss)	Taxable Profit Indexation	Taxable Profit Discounted
Derivatives (Opti	ions, Hybrids, Future	Contracts)							
Commonweal	th Bank Of Australia.								
	21/08/2015	5.00	0.00	0.00	0.00	10.0500	10.05	0.00	6.70
		5.00	0.00	0.00	0.00	10.0500	10.05	0.00	6.70
Westpac Bank	king Corporation								
	26/10/2015	12.00	0.00	0.00	0.00	57.4800	57.48	0.00	38.32
		12.00	0.00	0.00	0.00	57.4800	57.48	0.00	38.32
		17.00	0.00	0.00	0.00	67.5300	67.53	0.00	45.02
Shares in Listed	Companies (Australia	an)							
AGL Energy L	imited								
	30/06/2016	587.00	4,586.71	0.00	4,586.71	14,968.5000	10,381.79	0.00	6,921.19
		587.00	4,586.71	0.00	4,586.71	14,968.5000	10,381.79	0.00	6,921.19
AMP Limited									
	12/01/2012	1,231.00	5,169.61	0.00	5,169.61	6,388.8900	1,219.28	0.00	812.85
		1,231.00	5,169.61	0.00	5,169.61	6,388.8900	1,219.28	0.00	812.85
ASX Limited									
	05/12/2014	168.00	6,026.35	0.00	6,026.35	9,006.4800	2,980.13	0.00	1,986.75
		168.00	6,026.35	0.00	6,026.35	9,006.4800	2,980.13	0.00	1,986.75
Commonweal	th Bank Of Australia.								
	12/01/2012	113.00	5,642.27	0.00	5,642.27	9,357.5300	3,715.26	0.00	2,476.84
		113.00	5,642.27	0.00	5,642.27	9,357.5300	3,715.26	0.00	2,476.84
Suncorp Grou	p Limited								

Investment	Contract Date	Units	Cost	Tax Deferred /Depreciation	CGT Cost Base	Market Value	Projected Profit /(Loss)	Taxable Profit Indexation	Taxable Profit Discounted
Shares in Listed	Companies (Australia	an)							
Suncorp Grou	ıp Limited								
	05/12/2014	421.00	6,031.38	0.00	6,031.38	6,239.2200	207.84	0.00	138.56
		421.00	6,031.38	0.00	6,031.38	6,239.2200	207.84	0.00	138.56
Telstra Corpo	ration Limited.								
	12/01/2012	2,765.00	5,949.09	0.00	5,949.09	11,889.5000	5,940.41	0.00	3,960.27
		2,765.00	5,949.09	0.00	5,949.09	11,889.5000	5,940.41	0.00	3,960.27
Westpac Banl	king Corporation								
	01/12/2008	308.00	5,293.97	0.00	5,293.97	9,397.0800	4,103.11	0.00	2,735.41
	12/01/2012	14.00	317.46	0.00	317.46	427.1400	109.68	0.00	73.12
		322.00	5,611.43	0.00	5,611.43	9,824.2200	4,212.79	0.00	2,808.53
		5,607.00	39,016.84	0.00	39,016.84	67,674.3400	28,657.50	0.00	19,105.00
Units in Listed U	Init Trusts (Australian)							
APA Group									
	12/01/2012	1,517.00	6,832.50	0.00	6,832.50	13,910.8900	7,078.39	0.00	4,718.93
		1,517.00	6,832.50	0.00	6,832.50	13,910.8900	7,078.39	0.00	4,718.93
APN AREIT F	und								
	20/10/2010	20,691.92	24,973.08	0.00	24,973.08	33,895.4342	8,922.36	0.00	5,948.24
		20,691.92	24,973.08	0.00	24,973.08	33,895.4342	8,922.36	0.00	5,948.24
Aberdeen Sta	indard Emerging Oppor	rt							
	08/09/2006	17,612.81	22,607.80	0.00	22,607.80	42,504.9944	19,897.19	0.00	13,264.80
		17,612.81	22,607.80	0.00	22,607.80	42,504.9944	19,897.19	0.00	13,264.80

Investment	Contract Date	Units	Cost	Tax Deferred /Depreciation	CGT Cost Base	Market Value	Projected Profit /(Loss)	Taxable Profit Indexation	Taxable Profi
Units in Listed U	Init Trusts (Australian)							
Fidelity Aust I	Equities Fd								
	20/10/2010	3,306.97	68,465.52	0.00	68,465.52	100,339.0916	31,873.57	0.00	21,249.05
		3,306.97	68,465.52	0.00	68,465.52	100,339.0916	31,873.57	0.00	21,249.05
GS Ep Glbl E	quity Sh Yield (U) Fund	I							
	20/10/2010	69,621.72	60,000.00	0.00	60,000.00	93,884.8894	33,884.89	0.00	22,589.93
	02/12/2014	7,500.19	10,000.00	0.00	10,000.00	10,114.0062	114.01	0.00	76.00
	03/07/2015	14,939.87	20,000.00	0.00	20,000.00	20,146.4147	146.41	0.00	97.61
		92,061.78	90,000.00	0.00	90,000.00	124,145.3103	34,145.31	0.00	22,763.54
Lazard Globa	I Listed Infrastructure								
	20/10/2010	46,116.95	50,000.00	0.00	50,000.00	79,441.0581	29,441.06	0.00	19,627.37
		46,116.95	50,000.00	0.00	50,000.00	79,441.0581	29,441.06	0.00	19,627.37
Macq True In	dex Aust Fxd Int Fund								
	05/09/2006	26,073.40	26,193.34	0.00	26,193.34	25,931.5868	(261.75)	0.00	0.00
		26,073.40	26,193.34	0.00	26,193.34	25,931.5868	(261.75)	0.00	0.00
Perpetual W's	ale Australian Share								
	18/09/2006	49,879.42	102,402.45	0.00	102,402.45	64,282.1025	(38,120.35)	0.00	0.00
		49,879.42	102,402.45	0.00	102,402.45	64,282.1025	(38,120.35)	0.00	0.00
Schroder Fixe	ed Income Fd Ws Class	5							
	20/10/2010	41,903.34	45,000.00	0.00	45,000.00	45,846.4443	846.44	0.00	564.30
	02/12/2014	17,752.53	20,000.00	0.00	20,000.00	19,423.0431	(576.96)	0.00	0.00
		59,655.87	65,000.00	0.00	65,000.00	65,269.4874	269.48	0.00	564.30

Investment	Contract Date	Units	Cost	Tax Deferred /Depreciation	CGT Cost Base	Market Value	Projected Profit /(Loss)	Taxable Profit Indexation	Taxable Profit Discounted
Units in Listed Unit	Trusts (Australiar	ו)							
Stockland									
	12/01/2012	1,337.00	4,475.18	0.00	4,475.18	5,856.0600	1,380.88	0.00	920.59
		1,337.00	4,475.18	0.00	4,475.18	5,856.0600	1,380.88	0.00	920.59
Transurban Grou	ıp								
	05/12/2014	1,063.00	9,029.32	0.00	9,029.32	12,596.5500	3,567.23	0.00	2,378.15
		1,063.00	9,029.32	0.00	9,029.32	12,596.5500	3,567.23	0.00	2,378.15
Vicinity Centres									
	02/11/2015	3,018.00	7,873.66	0.00	7,873.66	7,756.2600	(117.40)	0.00	0.00
		3,018.00	7,873.66	0.00	7,873.66	7,756.2600	(117.40)	0.00	0.00
		322,334.12	477,852.85	0.00	477,852.85	575,928.8253	98,075.97	0.00	91,434.95
			516,869.69	0.00	516,869.69	643,670.6953	126,801.00	0.00	110,584.97

The Robraie Nowra Pty Ltd Directors Superannuation Fund Detailed Statement of Financial Position

	Note	2017	2016
		\$	\$
Assets			
Investments			
Derivatives (Options, Hybrids, Future Contracts)	2		
Westpac Banking Corporation		57.48	0.00
Commonwealth Bank Of Australia.		10.05	0.00
Shares in Listed Companies (Australian)	3		
Telstra Corporation Limited.		11,889.50	0.00
Westpac Banking Corporation		9,824.22	0.00
Commonwealth Bank Of Australia.		9,357.53	0.00
ASX Limited		9,006.48	0.00
Suncorp Group Limited		6,239.22	0.00
AMP Limited		6,388.89	0.00
AGL Energy Limited		14,968.50	0.00
Units in Listed Unit Trusts (Australian)	4		
Macq True Index Aust Fxd Int Fund		25,763.57	0.00
Aberdeen Standard Emerging Opport		41,747.48	0.00
APN AREIT Fund		33,751.52	0.00
Stockland		5,856.06	0.00
APA Group		13,910.89	0.00
GS Ep Glbl Equity Sh Yield (U) Fund		117,563.25	0.00
Lazard Global Listed Infrastructure		69,217.01	0.00
Transurban Group		12,596.55	0.00
Schroder Fixed Income Fd Ws Class		64,141.63	0.00
Perpetual W'sale Australian Share		61,470.96	0.00
Vicinity Centres		7,756.26	0.00
Fidelity Aust Equities Fd		99,294.66	0.00
Total Investments		620,811.71	0.00
Other Assets			
Bank Accounts	5		
CBA Moss Vale		751.61	0.00
Platform 2 Account		3,737.53	0.00
Distributions Receivable			
Trust Debtors		24,224.47	0.00
Dividend Reinvestment - Residual Account		(57.24)	0.00
GST Refundable		557.48	0.00
Income Tax Refundable		7,648.64	0.00
Total Other Assets		36,862.49	0.00
Total Assets		657,674.20	0.00
		· -	

The Robraie Nowra Pty Ltd Directors Superannuation Fund Detailed Statement of Financial Position

	Note	2017	2016
		\$	\$
Net assets available to pay benefits		657,674.20	0.00
Represented By :			
Liability for accrued benefits allocated to members' accounts	6, 7		
Stuart, Robert - Pension (Robert)		417,559.55	0.00
Stuart, Raie - Pension (Raie)		240,114.65	0.00
Total Liability for accrued benefits allocated to members' accounts		657,674.20	0.00

The Robraie Nowra Pty Ltd Directors Superannuation Fund Statement of Financial Position

	Note	2017	2016
		\$	\$
Assets			
Investments			
Derivatives (Options, Hybrids, Future Contracts)	2	67.53	0.00
Shares in Listed Companies (Australian)	3	67,674.34	0.00
Units in Listed Unit Trusts (Australian)	4	553,069.84	0.00
Total Investments	-	620,811.71	0.00
Other Assets			
Dividend Reinvestment - Residual Account		(57.24)	0.00
Distributions Receivable		24,224.47	0.00
CBA Moss Vale		751.61	0.00
Platform 2 Account		3,737.53	0.00
GST Refundable		557.48	0.00
Income Tax Refundable		7,648.64	0.00
Total Other Assets	_	36,862.49	0.00
Total Assets	_	657,674.20	0.00
Net assets available to pay benefits	-	657,674.20	0.00
Represented by:			
Liability for accrued benefits allocated to members' accounts	6, 7		
Stuart, Robert - Pension (Robert)		417,559.55	0.00
Stuart, Raie - Pension (Raie)		240,114.65	0.00
Total Liability for accrued benefits allocated to members' accounts	=	657,674.20	0.00

Detailed Operating Statement

For the year ended 30 June 2017

	2017	2016
	\$	\$
Income		
Investment Income		
Trust Distributions		
Aberdeen Standard Emerging Opport	1,922.57	0.00
APA Group	690.24	0.00
APN AREIT Fund	2,164.08	0.00
Duet Group	301.10	0.00
Fidelity Aust Equities Fd	4,001.23	0.00
GS Ep Glbl Equity Sh Yield (U) Fund	9,149.30	0.00
Lazard Global Listed Infrastructure	12,119.31	0.00
Macq True Index Aust Fxd Int Fund	1,457.60	0.00
Perpetual W'sale Australian Share	4,839.28	0.00
Schroder Fixed Income Fd Ws Class	2,371.86	0.00
Stockland	340.93	0.00
Transurban Group	579.34	0.00
Vicinity Centres	522.12	0.00
	40,458.96	0.00
Dividende Deseñved		
Dividends Received		
AGL Energy Limited	625.08	0.00
AMP Limited	477.64	0.00
ASX Limited	482.40	0.00
Commonwealth Bank Of Australia.	679.61	0.00
Suncorp Group Limited	427.01	0.00
Telstra Corporation Limited.	1,224.48	0.00
Westpac Banking Corporation	864.80	0.00
	4,781.02	0.00
Interest Received		
Platform 2 Account	52.76	0.00
	52.76	0.00
	52.70	0.00
Other Investment Income		
Other Income	2,330.50	0.00
Platform 2 Account	32.98	0.00
	2,363.48	0.00
Investment Gains		
Other Revaluations	8,536.86	0.00
Other Revaluations		
	8,536.86	0.00
Changes in Market Values	8,536.86	0.00
Total Income	56,193.08	0.00
Expenses		
•		
Accountancy Fees	92.25	0.00
Administration Costs	2,416.03	0.00
Advisor Fees	3,910.86	0.00
ASIC Fees	47.00	0.00
Bank Charges	60.00	0.00
	6,526.14	0.00
Investment Expenses		
Investment Expenses	10.08	0.00
investment Expenses	10.00	0.00

The Robraie Nowra Pty Ltd Directors Superannuation Fund

Detailed Operating Statement

For the year ended 30 June 2017

	2017 \$	2016 \$
	10.08	0.00
Member Payments		
Pensions Paid		
Stuart, Raie - Pension (Raie)	26,442.02	0.00
Stuart, Robert - Pension (Robert)	45,789.43	0.00
	72,231.45	0.00
Total Expenses	78,767.67	0.00
Benefits accrued as a result of operations before income tax	(22,574.59)	0.00
Income Tax Expense		
Income Tax Expense	1,083.37	0.00
Total Income Tax	1,083.37	0.00
Benefits accrued as a result of operations	(23,657.96)	0.00

Operating Statement

For the year ended 30 June 2017

	Note	2017	2016
		\$	\$
Income			
Investment Income			
Trust Distributions	10	40,458.96	0.00
Dividends Received	9	4,781.02	0.00
Interest Received		52.76	0.00
Other Investment Income		2,363.48	0.00
Investment Gains			
Changes in Market Values	11	8,536.86	0.00
Total Income		56,193.08	0.00
Expenses			
Accountancy Fees		92.25	0.00
Administration Costs		2,416.03	0.00
ASIC Fees		47.00	0.00
Advisor Fees		3,910.86	0.00
Bank Charges		60.00	0.00
Investment Expenses		10.08	0.00
Member Payments			
Pensions Paid		72,231.45	0.00
Total Expenses		78,767.67	0.00
Benefits accrued as a result of operations before income tax		(22,574.59)	0.00
Income Tax Expense	12	1,083.37	0.00
Benefits accrued as a result of operations		(23,657.96)	0.00

The Robraie Nowra Pty Ltd Directors Superannuation Fund **Trial Balance**

Last Year	Code	Account Name	Units	Debits \$	Credits \$
	23800	Distributions Received		¥	¥
	23800/APA.AX	APA Group			690.24
	23800/APN0008AU	APN AREIT Fund			2,164.08
	23800/DUE.AX	Duet Group			301.10
	23800/ETL0032AU	Aberdeen Standard Emerging Opport			1,922.57
	23800/FID0008AU	Fidelity Aust Equities Fd			4,001.23
	23800/GSF0002AU	GS Ep Glbl Equity Sh Yield (U) Fund			9,149.30
	23800/LAZ0014AU	Lazard Global Listed Infrastructure			12,119.31
	23800/MAQ0211AU	Macq True Index Aust Fxd Int Fund			1,457.60
	23800/PER0049AU	Perpetual W'sale Australian Share			4,839.28
	23800/SCH0028AU	Schroder Fixed Income Fd Ws Class			2,371.86
	23800/SGP.AX	Stockland			340.93
	23800/TCL.AX	Transurban Group			579.34
	23800/VCX.AX	Vicinity Centres			522.12
	23900	Dividends Received			
	23900/AGL.AX	AGL Energy Limited			625.08
	23900/AMP.AX	AMP Limited			477.64
	23900/ASX.AX	ASX Limited			482.40
	23900/CBA.AX	Commonwealth Bank Of Australia.			679.61
	23900/SUN.AX	Suncorp Group Limited			427.01
	23900/TLS.AX	Telstra Corporation Limited.			1,224.48
	23900/WBC.AX	Westpac Banking Corporation			864.80
	24700	Changes in Market Values of Investments			8,536.86
	25000	Interest Received			
	25000/PLATFORM	Platform 2 Account			52.76
	26500	Other Investment Income			
	26500/999	Other Income			2,330.50
	26500/PLATFORM	Platform 2 Account			32.98
	30100	Accountancy Fees		92.25	

The Robraie Nowra Pty Ltd Directors Superannuation Fund **Trial Balance**

Last Year	Code	Account Name	Units	Debits	Credits
	30200	Administration Costs		\$ 2,416.03	\$
	30800	ASIC Fees		47.00	
	30900	Advisor Fees		3,910.86	
	31500	Bank Charges		60.00	
	37500	Investment Expenses			
	37500/999	Investment Expenses		10.08	
	41600	Pensions Paid			
	41600/STURAI00002P	(Pensions Paid) Stuart, Raie - Pension (Raie)		26,442.02	
	41600/STUROB00002 P	(Pensions Paid) Stuart, Robert - Pension (Robert)		45,789.43	
	48500	Income Tax Expense		1,083.37	
	49000	Profit/Loss Allocation Account			23,657.96
	50010	Opening Balance			
	50010/STURAI00002P	(Opening Balance) Stuart, Raie - Pension (Raie)			240,114.65
	50010/STUROB00002 P	(Opening Balance) Stuart, Robert - Pension (Robert)			417,559.55
	60400	Bank Accounts			
	60400/CBAMOSS	CBA Moss Vale		751.61	
	60400/PLATFORM	Platform 2 Account		3,737.53	
	61800	Distributions Receivable			
	61800/999	Trust Debtors		24,224.47	
	62500	Dividend Reinvestment - Residual Account			57.24
	72300	Derivatives (Options, Hybrids, Future Contracts)			
	72300/CBAR.AX	Commonwealth Bank Of Australia.	5.0000	10.05	
	72300/WBCR.AX	Westpac Banking Corporation	12.0000	57.48	
	77600	Shares in Listed Companies (Australian)			
	77600/AGL.AX	AGL Energy Limited	587.0000	14,968.50	
	77600/AMP.AX	AMP Limited	1,231.0000	6,388.89	
	77600/ASX.AX	ASX Limited	168.0000	9,006.48	
	77600/CBA.AX	Commonwealth Bank Of Australia.	113.0000	9,357.53	
	77600/SUN.AX	Suncorp Group Limited	421.0000	6,239.22	

The Robraie Nowra Pty Ltd Directors Superannuation Fund **Trial Balance**

As at 30 June 2017

Credits	Debits	Units	Account Name	Code	Last Year
\$	\$				
	11,889.50	2,765.0000	Telstra Corporation Limited.	77600/TLS.AX	
	9,824.22	322.0000	Westpac Banking Corporation	77600/WBC.AX	
			Units in Listed Unit Trusts (Australian)	78200	
	13,910.89	1,517.0000	APA Group	78200/APA.AX	
	33,751.52	20,691.9200	APN AREIT Fund	78200/APN0008AU	
	41,747.48	17,612.8100	Aberdeen Standard Emerging Opport	78200/ETL0032AU	
	99,294.66	3,306.9700	Fidelity Aust Equities Fd	78200/FID0008AU	
	117,563.25	92,061.7800	GS Ep Glbl Equity Sh Yield (U) Fund	78200/GSF0002AU	
	69,217.01	46,116.9500	Lazard Global Listed Infrastructure	78200/LAZ0014AU	
	25,763.57	26,073.4000	Macq True Index Aust Fxd Int Fund	78200/MAQ0211AU	
	61,470.96	49,879.4200	Perpetual W'sale Australian Share	78200/PER0049AU	
	64,141.63	59,655.8700	Schroder Fixed Income Fd Ws Class	78200/SCH0028AU	
	5,856.06	1,337.0000	Stockland	78200/SGP.AX	
	12,596.55	1,063.0000	Transurban Group	78200/TCL.AX	
	7,756.26	3,018.0000	Vicinity Centres	78200/VCX.AX	
	557.48		GST Payable/Refundable	84000	
	7,648.64		Income Tax Payable/Refundable	85000	
737,582.48	737,582.48	-			

Current Year Profit/(Loss): (22,574.59)