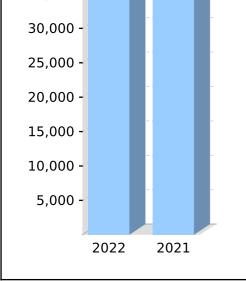
SWIRISH SUPERANNUATION FUND Members Statement

Atle Nikolaus Sylven 26604 Ephraim Island Paradise Point, Queensland, 4216, Australia

Your Details		Nominated Beneficiaries:	N/A
Date of Birth :	Provided	Nomination Type:	N/A
Age:	69	Vested Benefits:	35,881.19
Tax File Number:	Provided		
Date Joined Fund:	10/07/2013		
Service Period Start Date:			
Date Left Fund:			
Member Code:	SYLATL00003P		
Account Start Date:	07/10/2014		
Account Phase:	Retirement Phase		
Account Description:	Pension 3		

Your Balance		Your Detailed Account Summary		
Total Benefits	35,881.19		This Year	Last Year
Preservation Components		Opening balance at 01/07/2021	34,669.00	32,398.04
Preserved		Increases to Member account during the period		
Unrestricted Non Preserved	35,881.19	Employer Contributions		
Restricted Non Preserved		Personal Contributions (Concessional)		
Tax Componente		Personal Contributions (Non Concessional)		
Tax Components	00 407 00	Government Co-Contributions		
Tax Free (65.29%)	23,427.66	Other Contributions		
Taxable	12,453.53	Proceeds of Insurance Policies		
Investment Earnings Rate	6.16%	Transfers In		
		Net Earnings	2,082.19	3,080.96
		Internal Transfer In		
		Designed to Marshan account during the partial		
35,000 -		Decreases to Member account during the period		
		Pensions Paid	870.00	810.00
30,000 -		Contributions Tax		
		Income Tax		



Personal Contributions (Concessional)		
Personal Contributions (Non Concessional)		
Government Co-Contributions		
Other Contributions		
Proceeds of Insurance Policies		
Transfers In		
Net Earnings	2,082.19	3,080.96
Internal Transfer In		
Decreases to Member account during the period		
Pensions Paid	870.00	810.00
Contributions Tax		
Income Tax		
No TFN Excess Contributions Tax		
Excess Contributions Tax		
Refund Excess Contributions		
Division 293 Tax		
Insurance Policy Premiums Paid		
Management Fees		
Member Expenses		
Benefits Paid/Transfers Out		
Superannuation Surcharge Tax		
Internal Transfer Out		
Closing balance at 30/06/2022	35,881.19	34,669.00

swirish superannuation fund Members Statement

Atle Nikolaus Sylven 26604 Ephraim Island Paradise Point, Queensland, 4216, Australia

Your DetailsDate of Birth :ProvidedAge:69Tax File Number:ProvidedDate Joined Fund:10/07/2013Service Period Start Date:20/06/1977Date Left Fund:Voltage

Member Code:

Account Phase:

Account Start Date:

Account Description:

Nominated Beneficiaries:	N/A
Nomination Type:	N/A
Vested Benefits:	798,091.41

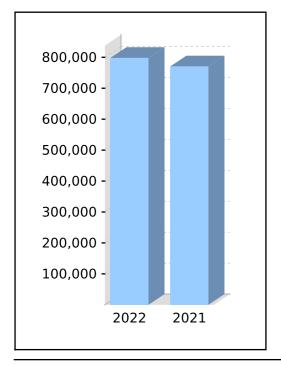
Your Balance		Your Detailed
Total Benefits	798,091.41	
Preservation Components		Opening balance
Preserved		Increases to Mem
Unrestricted Non Preserved	798,091.41	Employer Contrib
Restricted Non Preserved		Personal Contribu
Tax Components		Personal Contribu
Tax Free (68.02%)	542,894.17	Government Co-C
Taxable	255,197.24	Other Contribution Proceeds of Insur
Investment Earnings Rate	6.15%	Transfers In

SYLATL00001P

Retirement Phase

10/07/2013

Pension 1



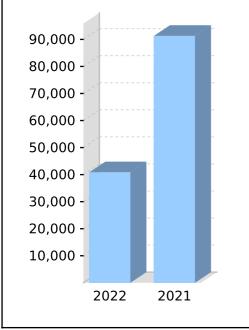
Your Detailed Account Summary		
Opening balance at 01/07/2021	This Year 770,667.15	Last Year 719,274.36
Increases to Member account during the period		
Employer Contributions		
Personal Contributions (Concessional)		
Personal Contributions (Non Concessional)		
Government Co-Contributions		
Other Contributions		
Proceeds of Insurance Policies		
Transfers In		
Net Earnings	46,694.26	69,372.79
Internal Transfer In		
Decreases to Member account during the period		
Pensions Paid	19,270.00	17,980.00
Contributions Tax		
Income Tax		
No TFN Excess Contributions Tax		
Excess Contributions Tax		
Refund Excess Contributions		
Division 293 Tax		
Insurance Policy Premiums Paid		
Management Fees		
Member Expenses		
Benefits Paid/Transfers Out		
Superannuation Surcharge Tax		
Internal Transfer Out		
Closing balance at 30/06/2022	798,091.41	770,667.15

swirish superannuation fund Members Statement

Atle Nikolaus Sylven 26604 Ephraim Island Paradise Point, Queensland, 4216, Australia

Your Details		Nominated Beneficiaries:	N/A
Date of Birth :	Provided	Nomination Type:	N/A
Age:	69	Vested Benefits:	40,849.17
Tax File Number:	Provided		
Date Joined Fund:	10/07/2013		
Service Period Start Date:			
Date Left Fund:			
Member Code:	SYLATL00005A		
Account Start Date:	01/11/2013		
Account Phase:	Accumulation Phase		
Account Description:	Accumulation		

Your Balance		Your Detailed Account Summary		
Total Benefits	40,849.17		This Year	Last Year
Preservation Components		Opening balance at 01/07/2021	91,299.59	831,011
Preserved		Increases to Member account during the period		
Unrestricted Non Preserved	40,849.17	Employer Contributions		
Restricted Non Preserved		Personal Contributions (Concessional)		
Tax Components		Personal Contributions (Non Concessional)		
Tax Free	35,163.33	Government Co-Contributions		
Taxable	5,685.84	Other Contributions Proceeds of Insurance Policies		
Investment Earnings Rate	-20.34%	Transfers In		
		Net Earnings	5,061.50	17,190
4		Internal Transfer In		



Opening balance at 01/07/2021	This Year 91,299.59	Last Year 831,011.79	
Increases to Member account during the period			
Employer Contributions			
Personal Contributions (Concessional)			
Personal Contributions (Non Concessional)			
Government Co-Contributions			
Other Contributions			
Proceeds of Insurance Policies			
Transfers In			
Net Earnings	5,061.50	17,190.53	
Internal Transfer In			
Decreases to Member account during the period			
Pensions Paid			
Contributions Tax			
Income Tax	21,811.92	2,902.73	
No TFN Excess Contributions Tax			
Excess Contributions Tax			
Refund Excess Contributions			
Division 293 Tax			
Insurance Policy Premiums Paid			
Management Fees			
Member Expenses			
Benefits Paid/Transfers Out	33,700.00	754,000.00	
Superannuation Surcharge Tax			
Internal Transfer Out			
Closing balance at 30/06/2022	40,849.17	91,299.59	

swirish superannuation fund Members Statement

Atle Nikolaus Sylven 26604 Ephraim Island Paradise Point, Queensland, 4216, Australia

Your Details		Nominated Beneficiaries:	N/A
Date of Birth :	Provided	Nomination Type:	N/A
Age:	69	Vested Benefits:	979,616.35
Tax File Number:	Provided		
Date Joined Fund:	10/07/2013		
Service Period Start Date:			
Date Left Fund:			
Member Code:	SYLATL00022P		
Account Start Date:	05/11/2019		
Account Phase:	Retirement Phase		
Account Description:	Account Based Pension 5		

	Your Detailed Account Summary		
979,616.35		This Year	Last Year
	Opening balance at 01/07/2021		914,680.67
		0.0,000.12	0.1,000.01
	Increases to Member account during the period		
979,616.35	Employer Contributions		
	Personal Contributions (Concessional)		
	Personal Contributions (Non Concessional)		
500.000.00	Government Co-Contributions		
,	Other Contributions		
415,648.33	Proceeds of Insurance Policies		
6.15%	Transfers In		
	Net Earnings	56,916.93	84,888.75
	Internal Transfer In		
	Decreases to Member account during the period		
	Pensions Paid	23,660.00	53,210.00
	Contributions Tax		
	Income Tax		
	No TFN Excess Contributions Tax		
	Excess Contributions Tax		
	Refund Excess Contributions		
	979,616.35 563,968.02 415,648.33	979,616.35 979,616.35 979,616.35 979,616.35 979,616.35 979,616.35 979,616.35 979,616.35 979,616.35 979,616.35 979,616.35 979,616.35 979,616.35 979,616.35 979,616.35 979,616.35 Personal Contributions Personal Contributions (Concessional) Personal Contributions (Non Concessional) 979,616.35 Personal Contributions (Non Concessional) 979,616.35 9	979,616.35 Contributions 979,616.35 Contributions 970,616.35 Contrib

Division 293 Tax

Management Fees

Member Expenses

Internal Transfer Out

Insurance Policy Premiums Paid

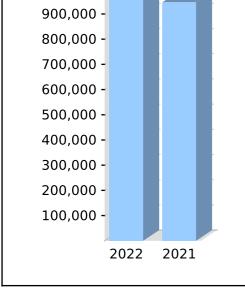
Benefits Paid/Transfers Out

Superannuation Surcharge Tax

Closing balance at 30/06/2022

979,616.35

946,359.42



Memorandum of Resolutions of the Director(s) of Swirish Pty Ltd ACN: 636961067

ATF SWIRISH SUPERANNUATION FUND

FINANCIAL STATEMENTS OF SUPERANNUATION FUND:	It was resolved that the financial statements would be prepared as special purpose financial statements as, in the opinion of the trustee(s), the superannuation fund is a non-reporting entity and therefore is not required to comply with all Australian Accounting Standards.
	The Chair tabled the financial statements and notes to the financial statements of the superannuation fund in respect of the year ended 30 June 2022 and it was resolved that such statements be and are hereby adopted as tabled.
TRUSTEE'S DECLARATION:	It was resolved that the trustee's declaration of the superannuation fund be signed.
ANNUAL RETURN:	Being satisfied that the fund had complied with the requirements of the Superannuation Industry (Supervision) Act 1993 (SISA) and Regulations during the year ended 30 June 2022, it was resolved that the annual return be approved, signed and lodged with the Australian Taxation Office.
INVESTMENT STRATEGY:	The allocation of the fund's assets and the fund's investment performance over the financial year were reviewed and found to be within the acceptable ranges outlined in the investment strategy. After considering the risk, rate of return and liquidity of the investments and the ability of the fund to discharge its existing liabilities, it was resolved that the investment strategy continues to reflect the purposes and circumstances of the fund and its members. Accordingly, no changes in the investment strategy were required.
INSURANCE COVER:	The trustee(s) reviewed the current life and total and permanent disability insurance coverage on offer to the members and resolved that the current insurance arrangements were appropriate for the fund.
ALLOCATION OF INCOME:	It was resolved that the income of the fund would be allocated to the members based on their average daily balance (an alternative allocation basis may be percentage of opening balance).
INVESTMENT ACQUISITIONS:	It was resolved to ratify the investment acquisitions throughout the financial year ended 30 June 2022.
INVESTMENT DISPOSALS:	It was resolved to ratify the investment disposals throughout the financial year ended 30 June 2022.
AUDITORS:	It was resolved that
	Super Audits Pty Ltd
	of
	PO Box 3376, Rundle Mall, South Australia 5000
	act as auditors of the Fund for the next financial year.
TAX AGENTS:	It was resolved that
	HFB Super Pty Ltd
	act as tax agents of the Fund for the next financial year.
TRUSTEE STATUS:	Each of the trustee(s) confirmed that they are qualified to act as trustee(s) of the fund and that they are not disqualified persons as defined by s 120 of the SISA.

Memorandum of Resolutions of the Director(s) of Swirish Pty Ltd ACN: 636961067

ATF SWIRISH SUPERANNUATION FUND

PAYMENT OF BENEFITS:	The trustee has ensured that any payment of benefits made from the Fund, meets the requirements of the Fund's deed and does not breach the superannuation laws in relation to:
	 making payments to members; and, breaching the Fund or the member investment strategy.
	The trustee has reviewed the payment of the benefit and received advice that the transfer is in accordance with the Deed and the superannuation laws. As such the trustee has resolved to allow the payment of the benefits on behalf of the member.
CLOSURE:	Signed as a true record –
	Atle Nikolaus Sylven

SWIRISH SUPERANNUATION FUND Statement of Taxable Income

For the year ended 30 June 2022

	2022
	\$
Benefits accrued as a result of operations	29,679.82
Less	
Realised Accounting Capital Gains	19,220.70
Accounting Trust Distributions	205,216.22
	224,436.92
Add	
Decrease in MV of investments	121,721.12
Pension Payments	43,800.00
Franking Credits	3,575.06
Net Capital Gains	13,194.00
Taxable Trust Distributions	102,361.01
Benefits Paid/Transfers Out	33,700.00
	318,351.19
SMSF Annual Return Rounding	(2.09)
Taxable Income or Loss	123,592.00
Income Tax on Taxable Income or Loss	18,538.80
Less	
Franking Credits	3,575.06
CURRENT TAX OR REFUND	14,963.74
Supervisory Levy	259.00
Income Tax Instalments Paid	(2,466.00)
AMOUNT DUE OR REFUNDABLE	12,756.74

* Distribution tax components review process has not been completed for the financial year.

	Date	Account Code	Account Description	Taxable Amount	Actuary/Pool %	Exempt Amount
Label A						
Final calculations 01 July 2021 - 30 Ju	une 2022		Net Capital Gains	13,193.65	0.00 %	0.00
Segment - 01 July 2021 to 30 June 20	22					
Label C						
	01/07/2021	25000/CUS02287648	Cash at Bank - Qudos Bank DIY Account	12.43		
	31/07/2021	25000/CUS02287648	Cash at Bank - Qudos Bank DIY Account	8.09		
	01/08/2021	25000/CBA23651505	Cash at Bank - CDIA	0.21		
	31/08/2021	25000/CUS02287648	Cash at Bank - Qudos Bank DIY Account	6.89		
	30/09/2021	25000/CUS02287648	Cash at Bank - Qudos Bank DIY Account	8.56		
	31/10/2021	25000/CUS02287648	Cash at Bank - Qudos Bank DIY Account	8.01		
	30/11/2021	25000/CUS02287648	Cash at Bank - Qudos Bank DIY Account	8.19		
	31/12/2021	25000/CUS02287648	Cash at Bank - Qudos Bank DIY Account	10.10		
	31/12/2021	25000/CUS02287584	Cash at Bank - Qudos Bank Zero Account	1.10		
	01/01/2022	25000/CBA23651505	Cash at Bank - CDIA	0.48		
	31/01/2022	25000/CUS02287648	Cash at Bank - Qudos Bank DIY Account	9.80		
	31/01/2022	25000/CUS02287584	Cash at Bank - Qudos Bank Zero Account	3.27		
	01/02/2022	25000/CBA23651505	Cash at Bank - CDIA	1.07		
	28/02/2022	25000/CUS02287584	Cash at Bank - Qudos Bank Zero Account	2.95		
	28/02/2022	25000/CUS02287648	Cash at Bank - Qudos Bank DIY Account	8.47		
	01/03/2022	25000/CBA23651505	Cash at Bank - CDIA	0.50		
	31/03/2022	25000/CUS02287584	Cash at Bank - Qudos Bank Zero Account	3.27		
	31/03/2022	25000/CUS02287648	Cash at Bank - Qudos Bank DIY Account	9.72		
	01/04/2022	25000/CBA23651505	Cash at Bank - CDIA	0.56		

	Date	Account Code	Account Description	Taxable Amount	Actuary/Pool %	Exempt Amount
Label C						
	30/04/2022	25000/CUS02287648	Cash at Bank - Qudos Bank DIY Account	9.70		
	30/04/2022	25000/CUS02287584	Cash at Bank - Qudos Bank Zero Account	3.17		
	01/05/2022	25000/CBA23651505	Cash at Bank - CDIA	0.56		
	31/05/2022	25000/CUS02287648	Cash at Bank - Qudos Bank DIY Account	10.55		
	31/05/2022	25000/CUS02287584	Cash at Bank - Qudos Bank Zero Account	3.27		
	01/06/2022	25000/CBA23651505	Cash at Bank - CDIA	1.03		
	30/06/2022	25000/CUS02287584	Cash at Bank - Qudos Bank Zero Account	3.16		
	30/06/2022	25000/CUS02287648	Cash at Bank - Qudos Bank DIY Account	62.12		
			Total	197.23	0.000 %	0.00
Label K						
	01/07/2021	23900/ANZ.AX2	ANZ Group Holdings Limited	1,838.90		
	02/07/2021	23900/NAB.AX	National Australia Bank Limited	1,411.20		
	30/07/2021	23900/PL8.AX	Plato Income Maximiser Limited	88.93		
	31/08/2021	23900/PL8.AX	Plato Income Maximiser Limited	88.93		
	30/09/2021	23900/PL8.AX	Plato Income Maximiser Limited	88.93		
	29/10/2021	23900/PL8.AX	Plato Income Maximiser Limited	98.81		
	30/11/2021	23900/PL8.AX	Plato Income Maximiser Limited	98.81		
	15/12/2021	23900/NAB.AX	National Australia Bank Limited	1,575.84		
	16/12/2021	23900/ANZ.AX2	ANZ Group Holdings Limited	1,891.44		
	31/12/2021	23900/PL8.AX	Plato Income Maximiser Limited	98.81		
	31/01/2022	23900/PL8.AX	Plato Income Maximiser Limited	98.81		
	28/02/2022	23900/PL8.AX	Plato Income Maximiser Limited	98.81		

	Date	Account Code	Account Description	Taxable Amount	Actuary/Pool %	Exempt Amount
Label K						
	31/03/2022	23900/PL8.AX	Plato Income Maximiser Limited	98.81		
	31/03/2022	23900/COL.AX	Coles Group Limited	330.00		
	29/04/2022	23900/PL8.AX	Plato Income Maximiser Limited	108.69		
	31/05/2022	23900/PL8.AX	Plato Income Maximiser Limited	217.38		
	30/06/2022	23900/PL8.AX	Plato Income Maximiser Limited	108.69		
				Total 8,341.79	0.000 %	0.00
Label L						
	01/07/2021	23900/ANZ.AX2	ANZ Group Holdings Limited	788.10		
	02/07/2021	23900/NAB.AX	National Australia Bank Limited	604.80		
	30/07/2021	23900/PL8.AX	Plato Income Maximiser Limited	38.11		
	31/08/2021	23900/PL8.AX	Plato Income Maximiser Limited	38.11		
	30/09/2021	23900/PL8.AX	Plato Income Maximiser Limited	38.11		
	29/10/2021	23900/PL8.AX	Plato Income Maximiser Limited	42.35		
	30/11/2021	23900/PL8.AX	Plato Income Maximiser Limited	42.35		
	15/12/2021	23900/NAB.AX	National Australia Bank Limited	675.36		
	16/12/2021	23900/ANZ.AX2	ANZ Group Holdings Limited	810.62		
	31/12/2021	23900/PL8.AX	Plato Income Maximiser Limited	42.35		
	31/01/2022	23900/PL8.AX	Plato Income Maximiser Limited	42.35		
	28/02/2022	23900/PL8.AX	Plato Income Maximiser Limited	42.35		
	31/03/2022	23900/PL8.AX	Plato Income Maximiser Limited	42.35		
	31/03/2022	23900/COL.AX	Coles Group Limited	141.43		
	29/04/2022	23900/PL8.AX	Plato Income Maximiser Limited	46.58		

For The Period 01 July 2021 - 30 June 2022

	Date	Account Code	Account Description		Taxable Amount	Actuary/Pool %	Exempt Amount
Label L							
	31/05/2022	23900/PL8.AX	Plato Income Maximiser Limited		93.16		
	30/06/2022	23900/PL8.AX	Plato Income Maximiser Limited		46.58		
				Total	3,575.06	0.000 %	0.00
Label M							
	21/06/2022	23800/RMBLMIISVeuu1uJC	Rmbl Mortgage Income Investments		96,173.67		
	29/06/2022	23800/RMBLAGQshUNYbY	Rmbl Ag Investors Trust		6,187.34		
				Total	102,361.01	0.000 %	0.00
						Total Segment ECPI*	0.00
					SMSF A	nnual Return Rounding	0.00
						Total ECPI	0.00

* Total Segment ECPI does not include ECPI amounts from Label A. The total ECPI from Label A is shown separately at the start of the report.

swirish superannuation fund Pension Non Deductible Expense Report

	Date	Account Code	Account Description	Amount	Expense %	Deductible	Non Deductible
Segment - 01 July 2021 to 30 June 202	22						
Label H							
	10/02/2022	30700	Auditor's Remuneration	940.00			
			Total	940.00	0.000 %	940.00	0.00
Label J							
	26/10/2021	30800	ASIC Fees	56.00			
	28/06/2022	31500	Bank Charges	20.00			
	10/02/2022	30100	Accountancy Fees	2,800.00			
			Total	2,876.00	0.000 %	2,876.00	0.00
	31/03/2022	30400	ATO Supervisory Levy	259.00			
			Total	259.00	0.000 %	259.00	0.00
					Label Total	3,135.00	0.00
Label L							
	31/03/2022	85000	Income Tax Payable/Refundable	(563.67)			
	23/07/2021	85000	Income Tax Payable/Refundable	822.00			
			Total	258.33	0.000 %	0.00	258.33
				Total Se	gment Expenses	4,075.00	258.33

swirish superannuation fund Pension Non Deductible Expense Report

For The Period 01 July 2021 - 30 June 2022

Date	Account Code	Account Description	Amount	Expense %	Deductible	Non Deductible
				Total Expenses *	4,075.00	258.33

* General expense percentage - 0.000 %

* Investment expense percentage - 0.000 %

SWIRISH SUPERANNUATION FUND Investment Summary Report

As at 30 June 2022

Investmen	t	Units	Market Price	Market Value	Average Cost	Accounting Cost	Unrealised Gain/(Loss)	Gain/ (Loss)%	Portfolio Weight%
Cash/Ban	k Accounts								
	Cash at Bank - CDIA		13,991.470000	13,991.47	13,991.47	13,991.47			0.75 %
	Cash at Bank - Qudos Bank DIY Account		168,358.110000	168,358.11	168,358.11	168,358.11			9.00 %
	Cash at Bank - Qudos Bank Zero Account		77,020.190000	77,020.19	77,020.19	77,020.19			4.12 %
	CBA Business Transaction Account		6,616.520000	6,616.52	6,616.52	6,616.52			0.35 %
				265,986.29		265,986.29			14.22 %
Managed I	nvestments (Australian)								
RMBLAG	Rmbl Ag Investors Trust	250,000.00	0.127660	31,915.00	1.00	250,000.00	(218,085.00)	(87.23) %	1.71 %
RMBLMIIS	Rmbl Mortgage Income Investments Scheme	1,375,595.74	1.000000	1,375,595.74	1.00	1,375,595.74	0.00	0.00 %	73.53 %
				1,407,510.74		1,625,595.74	(218,085.00)	(13.42) %	75.24 %
Shares in	Listed Companies (Austral	lian)							
ANZ.AX	ANZ Group Holdings Limited	2,627.00	22.030000	57,872.81	27.31	71,750.27	(13,877.46)	(19.34) %	3.09 %
CAN.AX	Cann Group Limited	350.00	0.275000	96.25	3.03	1,059.45	(963.20)	(90.92) %	0.01 %
COL.AX	Coles Group Limited	1,000.00	17.810000	17,810.00	16.40	16,399.95	1,410.05	8.60 %	0.95 %
GGG.AX	Greenland Minerals Limited	12,916.00	0.046000	594.14	0.15	1,988.65	(1,394.51)	(70.12) %	0.03 %
LYC.AX	Lynas Rare Earths Limited	2,576.00	8.730000	22,488.48	0.77	1,973.94	20,514.54	1,039.27 %	1.20 %
NAB.AX	National Australia Bank Limited	2,352.00	27.390000	64,421.28	26.12	61,434.81	2,986.47	4.86 %	3.44 %
PL8.AX	Plato Income Maximiser Limited	19,762.00	1.170000	23,121.54	1.27	25,028.88	(1,907.34)	(7.62) %	1.24 %
SYA.AX	Sayona Mining Limited	61,267.00	0.150000	9,190.05	0.04	2,473.64	6,716.41	271.52 %	0.49 %
STX.AX	Strike Energy Limited	6,666.00	0.255000	1,699.83	0.31	2,052.10	(352.27)	(17.17) %	0.09 %
				197,294.38		184,161.69	13,132.69	7.13 %	10.55 %
				1,870,791.41		2,075,743.72	(204,952.31)	(9.87) %	100.00 %

SWIRISH SUPERANNUATION FUND

Pension Summary

As at 30 June 2022

Member Name : Sylven, Atle Nikolaus

Member Age : 68* (Date of Birth : Provided)

Member Code	Pension Type	Pension Start Date	Tax Free	Min / PF	Minimum	Maximum	Gross Pension Payments	PAYG	Net Pension Payment	Amount to reach Minimum
SYLATL0 0003P	Account Based Pension	07/10/2014	65.29%	2.50%	\$870.00*	N/A	\$870.00	\$0.00	\$870.00	\$0.00

*COVID-19 50% reduction has been applied to the minimum pension amount.

SYLATL0	Account	10/07/2013	68.02%	2.50%	\$19,270.00*	N/A	\$19,270.00	\$0.00	\$19,270.00	\$0.00
0001P	Based									
	Pension									

*COVID-19 50% reduction has been applied to the minimum pension amount.

SYLATL0	Account	05/11/2019	57.57%	2.50%	\$23,660.00*	N/A	\$23,660.00	\$0.00	\$23,660.00	\$0.00
0022P	Based									
	Pension									

*COVID-19 50% reduction has been applied to the minimum pension amount.

			\$43,800.00	\$0.00	\$43,800.00	\$0.00	\$43,800.00	\$0.00
Total :								
			\$43,800.00	\$0.00	\$43,800.00	\$0.00	\$43,800.00	\$0.00

*Age as at 01/07/2021 or pension start date for new pensions.

SWIRISH SUPERANNUATION FUND

As at 30 June 2022

Investmer	ht	Total Income	Franked	Unfranked	Interest/ Other	Franking Credits	Foreign Income	A Foreign Credits * 1	ssessable Income (Excl. Capital Gains) * 2	Other TFN Deductions Credits	Distributed Capital Gains	Non- Assessable Payments
Bank Acc	ounts											
	Cash at Bank - CDIA	4.41			4.41	0.00	0.00	0.00	4.41		0.00	0.00
	Cash at Bank - Qudos Bank DIY Account	172.63			172.63	0.00	0.00	0.00	172.63		0.00	0.00
	Cash at Bank - Qudos Bank Zero Account	20.19			20.19	0.00	0.00	0.00	20.19		0.00	0.00
		197.23			197.23	0.00	0.00	0.00	197.23		0.00	0.00
Managed	Investments (Australian)											
RMBLAG	Rmbl Ag Investors Trust	109,042.55			6,187.34	0.00	0.00	0.00	6,187.34	0.00	0.00	102,855.21
RMBLMIIS	Rmbl Mortgage Income Investments Scheme	96,173.67			96,173.67	0.00	0.00	0.00	96,173.67	0.00	0.00	0.00
		205,216.22			102,361.01	0.00	0.00	0.00	102,361.01	0.00	0.00	102,855.21
Shares in	Listed Companies (Australia	an)										
ANZ.AX	ANZ Group Holdings Limited	3,730.34	3,730.34	0.00		1,598.72			5,329.06	0.00		
COL.AX	Coles Group Limited	330.00	330.00	0.00		141.43			471.43	0.00		
NAB.AX	National Australia Bank Limited	2,987.04	2,987.04	0.00		1,280.16			4,267.20	0.00		
PL8.AX	Plato Income Maximiser Limited	1,294.41	1,294.41	0.00		554.75			1,849.16	0.00		
		8,341.79	8,341.79	0.00		3,575.06			11,916.85	0.00		
		213,755.24	8,341.79	0.00	102,558.24	3,575.06	0.00	0.00	114,475.09	0.00	0.00	102,855.21

Total Assessable Income	114,475.09
Net Capital Gain	0.00
Assessable Income (Excl. Capital Gains)	114,475.09

*1 Includes foreign credits from foreign capital gains.

* 2 Assessable Income in the SMSF Annual Return will be different as capital gains and losses from disposals of assets have not been included.

For a breakdown of Distributed Capital Gains and Non-Assessable Payments refer to Distributions Reconciliation Report.

swirish superannuation fund Investment Income Comparison Report

As at 30 June 2022

		Ledger Data					ASX & UL	JT Data		
	Transaction Date	Income Amount	Franking Credit	Date Payable	e Ex Div/Dist Date	Units On Hand	45 Day Qualified	Amount per share/unit	Estimated Income	Estimated Franking*
ed Companies (Australian)										
Coles Group Limited	31/03/2022	330.00	141.43	31/03/2022	03/03/2022	1,000.00	1,000.00	0.3300	330.00	141.43
National Australia Bank Limited	02/07/2021	1,411.20	604.80	02/07/2021	13/05/2021	2,352.00	2,352.00	0.6000	1,411.20	604.80
National Australia Bank Limited	15/12/2021	1,575.84	675.36	15/12/2021	15/11/2021	2,352.00	2,352.00	0.6700	1,575.84	675.36
Plato Income Maximiser Limited	30/07/2021	88.93	38.11	30/07/2021	19/07/2021	19,762.00	19,762.00	0.0045	88.93	38.11
Plato Income Maximiser Limited	31/08/2021	88.93	38.11	31/08/2021	16/08/2021	19,762.00	19,762.00	0.0045	88.93	38.11
Plato Income Maximiser Limited	30/09/2021	88.93	38.11	30/09/2021	15/09/2021	19,762.00	19,762.00	0.0045	88.93	38.11
Plato Income Maximiser Limited	29/10/2021	98.81	42.35	29/10/2021	18/10/2021	19,762.00	19,762.00	0.0050	98.81	42.35
Plato Income Maximiser Limited	30/11/2021	98.81	42.35	30/11/2021	15/11/2021	19,762.00	19,762.00	0.0050	98.81	42.35
Plato Income Maximiser Limited	31/12/2021	98.81	42.35	31/12/2021	16/12/2021	19,762.00	19,762.00	0.0050	98.81	42.35
Plato Income Maximiser Limited	31/01/2022	98.81	42.35	31/01/2022	19/01/2022	19,762.00	19,762.00	0.0050	98.81	42.35
Plato Income Maximiser Limited	28/02/2022	98.81	42.35	28/02/2022	11/02/2022	19,762.00	19,762.00	0.0050	98.81	42.35
Plato Income Maximiser Limited	31/03/2022	98.81	42.35	31/03/2022	16/03/2022	19,762.00	19,762.00	0.0050	98.81	42.35
Plato Income Maximiser Limited	29/04/2022	108.69	46.58	29/04/2022	21/04/2022	19,762.00	19,762.00	0.0055	108.69	46.58
Plato Income Maximiser Limited	31/05/2022	217.38	93.16	31/05/2022	16/05/2022	19,762.00	19,762.00	0.0110	217.38	93.16
Plato Income Maximiser Limited	30/06/2022	108.69	46.58	30/06/2022	15/06/2022	19,762.00	19,762.00	0.0055	108.69	46.58
	-	4,611.45	1,976.34					1.6655	4,611.45	1,976.34
d										
stments (Australian)										
Rmbl Ag Investors Trust	07/09/2021	47,872.34								
Rmbl Ag Investors Trust	20/12/2021	34,574.47								
	Coles Group Limited National Australia Bank Limited National Australia Bank Limited Plato Income Maximiser Limited Stato Income Maximiser Limited Plato Income Maximiser Limited	Date ed Companies (Australian) Coles Group Limited 31/03/2022 National Australia Bank Limited 02/07/2021 National Australia Bank Limited 15/12/2021 Plato Income Maximiser Limited 30/07/2021 Plato Income Maximiser Limited 30/09/2021 Plato Income Maximiser Limited 30/09/2021 Plato Income Maximiser Limited 30/11/2021 Plato Income Maximiser Limited 30/11/2021 Plato Income Maximiser Limited 31/01/2022 Plato Income Maximiser Limited 31/01/2022 Plato Income Maximiser Limited 31/03/2022 Plato Income Maximiser Limited 31/05/2022 Plato Income Maximiser Limited 31/05/2022 Plato Income Maximiser Limited 30/06/2022 Plato Income M	Transaction DateIncome AmountIncome Amounted Companies (Australian)Coles Group Limited31/03/2022330.00National Australia Bank Limited02/07/20211,411.20National Australia Bank Limited15/12/20211,575.84Plato Income Maximiser Limited30/07/202188.93Plato Income Maximiser Limited30/09/202188.93Plato Income Maximiser Limited30/09/202188.93Plato Income Maximiser Limited30/01/202198.81Plato Income Maximiser Limited31/12/202198.81Plato Income Maximiser Limited31/01/202298.81Plato Income Maximiser Limited31/03/202298.81Plato Income Maximiser Limited31/03/202298.81Plato Income Maximiser Limited31/03/202298.81Plato Income Maximiser Limited31/05/2022108.69Plato Income Maximiser Limited31/05/2022108.69Plato Income Maximiser Limited30/06/2022108.69Plato Income Maximiser Limited30/06/2022108.69Mather Maximiser LimitedMather Maximiser LimitedMather Maximiser Limited30/06/2022Mather Maximiser LimitedMather Maxi	Transaction DateIncome AmountFranking CreditFranking Credited Companies (Australian)Coles Group Limited31/03/2022330.00141.43National Australia Bank Limited02/07/20211,411.20604.80National Australia Bank Limited15/12/20211,575.84675.36Plato Income Maximiser Limited30/07/202188.9338.11Plato Income Maximiser Limited30/09/202188.9338.11Plato Income Maximiser Limited29/10/202198.8142.35Plato Income Maximiser Limited30/11/202198.8142.35Plato Income Maximiser Limited31/01/202298.8142.35Plato Income Maximiser Limited31/01/202298.8142.35Plato Income Maximiser Limited31/03/202298.8142.35Plato Income Maximiser Limited31/03/202298.8142.35Plato Income Maximiser Limited31/05/2022108.6946.58Plato Income Maximiser Limited31/05/2022108.6946.58Plato Income Maximiser Limited31/05/2022108.6946.58Plato Income Maximiser Limited30/06/2022108.6946.58Plato Income Maximiser Limited30/06/2022108.6946.58Plato Income Maximiser Limited31/05/2022108.6946.58Mathematica Maximiser Limited31/05/2022108.6946.58Plato Income Maximiser Limited30/06/2022108.6946.58Mathemati	Transaction Date Income Amount Franking Credit Date Payable Franking Credit Date Payable ded Companies (Australian) Coles Group Limited 31/03/2022 330.00 141.43 31/03/2022 National Australia Bank Limited 02/07/2021 1,411.20 604.80 02/07/2021 National Australia Bank Limited 15/12/2021 1,575.84 675.36 15/12/2021 Plato Income Maximiser Limited 30/07/2021 88.93 38.11 30/07/2021 Plato Income Maximiser Limited 30/09/2021 88.93 38.11 30/09/2021 Plato Income Maximiser Limited 30/09/2021 88.93 38.11 30/09/2021 Plato Income Maximiser Limited 30/11/2021 98.81 42.35 30/11/2021 Plato Income Maximiser Limited 31/01/2022 98.81 42.35 31/01/2022 Plato Income Maximiser Limited 31/02/2022 98.81 42.35 31/01/2022 Plato Income Maximiser Limited 31/03/2022 98.81 42.35 31/03/2022 Plato Income Max	Transaction Date Income Amount Franking Credit Date Payable Ex Div/Dist Date ed Companies (Australian) 5 330.00 141.43 31/03/2022 03/03/2022 National Australia Bank Limited 02/07/2021 1,411.20 604.80 02/07/2021 13/05/2021 National Australia Bank Limited 02/07/2021 1,575.84 675.36 15/12/2021 15/11/2021 Plato Income Maximiser Limited 30/07/2021 88.93 38.11 30/09/2021 16/08/2021 Plato Income Maximiser Limited 30/09/2021 88.93 38.11 30/09/2021 18/10/02021 Plato Income Maximiser Limited 30/11/2021 98.81 42.35 29/10/2021 16/08/2021 Plato Income Maximiser Limited 30/11/2021 98.81 42.35 31/12/2021 16/12/2021 Plato Income Maximiser Limited 31/01/2022 98.81 42.35 31/12/2021 16/12/2021 Plato Income Maximiser Limited 31/03/2022 98.81 42.35 31/01/2022 19/01/2022 Plato Income Maximiser Limited 29/04/2022 98.81	Transaction Date Income Amount Franking Credit Date Payable Ex Div/Dist Date Units On Hand ed Companies (Australian) Coles Group Limited 31/03/2022 330.00 141.43 31/03/2022 0/03/2022 1,000.00 National Australia Bank Limited 02/07/2021 1,411.20 604.80 02/07/201 13/05/2021 2,352.00 National Australia Bank Limited 15/12/2021 1,575.84 675.36 15/12/2021 19/07/2021 19,762.00 Plato Income Maximiser Limited 30/07/2021 88.93 38.11 3/08/0211 19/07/2021 19,762.00 Plato Income Maximiser Limited 30/09/2021 88.93 38.11 3/09/2021 19,762.00 Plato Income Maximiser Limited 30/01/2021 98.81 42.35 29/10/201 19,762.00 Plato Income Maximiser Limited 30/11/2021 98.81 42.35 3/01/1/2021 19,762.00 Plato Income Maximiser Limited 31/01/2022 98.81 42.35 3/01/2022 19,762.00 Plato Income Maximiser Limited 31/03/2022 98.81 42.35	Transaction Date Income Amount Franking Credit Date Payable Ex Div/Dist Date Units On Hand 45 Day Oullified ed Companies (Australian) Coles Group Limited 31/03/2022 330.00 141.43 31/03/2022 03/03/2022 1,000.00 1,000.00 National Australia Bank Limited 02/07/2021 1,411.20 604.80 02/07/2021 13/05/2021 2,352.00 1,976.200 19,762.00 19,762.00 19,762.00 19,762.00 19,762.00 19,762.00	Transaction Date Income Amount Franking Credit Date Payable Ex Div/Dist Date Units On Hand 45 Day Qualified Amount per share/unit ed Companies (Australian) Coles Group Limited 31/03/2022 330.00 14143 31/03/2022 03/03/2022 1,000.00 0.0300 0.3300 National Australia Bank Limited 02/07/2021 1,411.20 604.80 02/07/2021 13/05/2022 2,352.00 2,352.00 0.6000 National Australia Bank Limited 02/07/2021 1,575.84 675.36 15/12/2021 15/11/2021 2,352.00 2,352.00 0.6000 Plato Income Maximiser Limited 30/07/2021 88.93 38.11 30/07/2021 19,762.00 19,762.00 19,762.00 0.0045 Plato Income Maximiser Limited 30/09/2021 88.93 38.11 30/09/2021 19,762.00 19,762.00 19,762.00 0.0045 Plato Income Maximiser Limited 30/01/2021 98.81 42.35 30/11/2021 19,762.00 19,762.00 19,762.00 0.0050 Plato Income Maximiser Limited 31/03/2022 <	Transaction Date Income Amount Franking Credit Date Payable Ex Div/Dist Units on Hand 45 Day Qualified Amount per share/unit Estimated income ed Companies (Australian) Coles Group Limited 31/03/2022 330.00 141.43 31/03/2022 1,000.00 0.000.00 0.3300 330.00 National Australia Bank Limited 02/07/2021 1,411.20 660.480 02/07/2021 13/05/2022 2,352.00 2,352.00 0.6000 1,411.20 National Australia Bank Limited 15/12/2021 1,575.84 675.36 15/12/2021 19/07/2020 19/07/2020 19/07/2021<

swirish superannuation fund Investment Income Comparison Report

As at 30 June 2022

			Ledger Data					ASX & UL	JT Data		
Investment		Transaction Date	Income Amount	Franking Credit	Date Payab	e Ex Div/Dist Date	Units On Hand	45 Day Qualified	Amount per share/unit	Estimated Income	Estimated Franking*
RMBLAG	Rmbl Ag Investors Trust	28/06/2022	26,500.00								
RMBLAG	Rmbl Ag Investors Trust	29/06/2022	95.74								
RMBLMIIS	Rmbl Mortgage Income Investments Scheme	21/07/2021	7,939.56								
RMBLMIIS	Rmbl Mortgage Income Investments Scheme	19/08/2021	8,103.43								
RMBLMIIS	Rmbl Mortgage Income Investments Scheme	21/09/2021	8,436.58								
RMBLMIIS	Rmbl Mortgage Income Investments Scheme	21/10/2021	8,027.60								
RMBLMIIS	Rmbl Mortgage Income Investments Scheme	22/11/2021	8,332.20								
RMBLMIIS	Rmbl Mortgage Income Investments Scheme	20/12/2021	7,962.13								
RMBLMIIS	Rmbl Mortgage Income Investments Scheme	20/01/2022	8,190.16								
RMBLMIIS	Rmbl Mortgage Income Investments Scheme	21/02/2022	8,141.72								
RMBLMIIS	Rmbl Mortgage Income Investments Scheme	21/03/2022	7,353.80								
RMBLMIIS	Rmbl Mortgage Income Investments Scheme	21/04/2022	8,141.72								
RMBLMIIS	Rmbl Mortgage Income Investments Scheme	19/05/2022	7,879.07								
RMBLMIIS	Rmbl Mortgage Income Investments Scheme	21/06/2022	7,665.70								
		-	205,216.22								
Shares in Liste	ed Companies (Australian)										
ANZ.AX	ANZ Group Holdings Limited	01/07/2021	1,838.90	788.10	01/07/2021	10/05/2021	5,254.00	5,254.00	0.7000	3,677.80	1,576.20
ANZ.AX	ANZ Group Holdings Limited	16/12/2021	1,891.44	810.62	16/12/2021	08/11/2021	5,254.00	5,254.00	0.7200	3,782.88	1,621.23
		-	3,730.34	1,598.72					1.4200	7,460.68	3,197.43

213,558.01	3,575.06	3.0855	12,072.13	5,173.77
------------	----------	--------	-----------	----------

*Franking credit is estimated using 45 day qualified units. The estimation might not be accurate for preference shares and hedging arrangements.

swirish superannuation fund Distribution Reconciliation Report

		Non	Primary Produ	iction Income ((A) * ₁		Distribut	ed Capital Gains	(B) * ₂		Foreign In	come * ₃	N	on-Assess	able	
Date	Payment Received	Franked	Unfranked	Interest/ Other	Franking Credits	Discounted (After Discount)	Rate [*] 5	CGT Concession	Indexed	Other	Foreign Income	Foreign Credits	Tax Exempt	Tax Free	Tax Deferred / AMIT [*] 6	Taxable Income
Managed Inve	stments (Australi	an)														
RMBLAG Rm	bl Ag Investors Tru	ust														
07/09/2021	47,872.34						S								0.00	
20/12/2021	34,574.47						S								0.00	
28/06/2022	26,500.00						S								0.00	
29/06/2022	95.74			6,187.34			S								102,855.21	6,187.34
	109,042.55			6,187.34											102,855.21	6,187.34
Net C	ash Distribution:	109,042.55														
RMBLMIIS R	mbl Mortgage Inco	me Investment	s Scheme													
21/07/2021	7,939.56						S								0.00	
19/08/2021	8,103.43						S								0.00	
21/09/2021	8,436.58						S								0.00	
21/10/2021	8,027.60						S								0.00	
22/11/2021	8,332.20						S								0.00	
20/12/2021	7,962.13						S								0.00	
20/01/2022	8,190.16						S								0.00	
21/02/2022	8,141.72						S								0.00	
21/03/2022	7,353.80						S								0.00	

swirish superannuation fund Distribution Reconciliation Report

		Nor	Primary Produ	uction Income (A)* ₁		Distribut	ed Capital Gains	(B) * ₂		Foreign In	come* ₃	N	Ion-Assess	able	
Date	Payment Received	Franked	Unfranked	Interest/ Other	Franking Credits	Discounted (After Discount)	Rate [*] 5	CGT Concession	Indexed	Other	Foreign Income	Foreign Credits	Tax Exempt	Tax Free	Tax Deferred / AMIT [*] 6	Taxable Income
21/04/2022	8,141.72						S								0.00	
19/05/2022	7,879.07						S								0.00	
21/06/2022	7,665.70			96,173.67			S								0.00	96,173.67
	96,173.67			96,173.67											0.00	96,173.67
Net Ca	ash Distribution:	96,173.67														
_	205,216.22			102,361.01											102,855.21	102,361.01

SWIRISH SUPERANNUATION FUND Distribution Reconciliation Report

For The Period 01 July 2021 - 30 June 2022

		Nor	n Primary Produ	ction Income	(A) * ₁		Distribut	ed Capital Gains	(B) * ₂		Foreign Ir	come* ₃	1	lon-Assessa	able	
Date	Payment Received	Franked	Unfranked	Interest/ Other	Franking Credits	Discounted (After Discount)	Rate * 5	CGT Concession	Indexed	Other	Foreign Income	Foreign Credits	Tax Exempt	Tax Free	Tax Deferred / AMIT* ₆	Taxable Income
TOTAL	205,216.22			102,361.01											102,855.21	102,361.01
Total Distribute	ed Gains															
Discount Rate	Disc	counted	Gross													
Superfund 1/3		0.00	0.00													
Individual 50%([1]	0.00	0.00													
Total		0.00	0.00													
Total		0.00	0.00													

* 1 Summary of Non Primary Production Income (A)

Tax Label	Franked	Unfranked	Interest/Other	Less Other Deduction	Income Before Credits [*] 7	Franking Credits	Total Including Credits
11M Gross trust distributions			102,361.01		102,361.01		102,361.01

* 2 Forms part of the Net Capital Gains calculation for Tax Label 11A.

* 3 Forms part of the Foreign Credits calculation for Tax Label 11D, D1, 13C1.

*4 Taxable Income is designed to match Tax Statement provided by Fund Manager.

Taxable Income in the SMSF Annual Return will be different due to application of Capital Losses in Net Capital Gain calculation and application of different discount method.

* 5 This is the discount rate selected for the transaction. "S" being Super Funds at 1/3 and "I" being Individual at 50%.

* 6 AMIT cost base net increase is reflected as negative amount i.e. negative tax deferred and AMIT cost base net decrease is reflected as positive amount i.e. positive tax deferred.

*7 Sum of Income Before Credits reconciles with Taxable Trust Distributions in Statement of Taxable Income.

^{*} Variance between Payment Received and Net Cash Distribution.

swirish superannuation fund Realised Capital Gains Report

Investment		Aco	counting Treatme	ent					Tax Treatme	ent		
Purchase Contract Date	Disposal Contract Date	Units	Cost	Proceeds	Accounting Profit/(Loss)	Adjusted Cost Base	Reduced Cost Base	Indexed Cost Base	Indexed Gains	Discounted Gains (Gross)	Other Gains	Capita Loss
Managed Inve	estments (Austr	alian)										
RMBLMIIS	/euu1uJC - Rmb	ol Mortgage Inc	ome Investmen	ts Scheme								
15/05/2021	03/06/2022	26,595.74	26,595.74	26,595.74	0.00	26,595.74	26,595.74	0.00	0.00	0.00	0.00	0.00
04/05/2018	03/06/2022	173,404.26	173,404.26	173,404.26	0.00	173,404.26	173,404.26	0.00	0.00	0.00	0.00	0.00
		200,000.00	200,000.00	200,000.00	0.00	200,000.00	200,000.00	0.00	0.00	0.00	0.00	0.00
		200,000.00	200,000.00	200,000.00	0.00	200,000.00	200,000.00	0.00	0.00	0.00	0.00	0.00
Shares in List	ed Companies	(Australian)										
LYC.AX - Ly	ynas Rare Earth	s Limited										
02/03/2021	20/12/2021	178.00	989.00	1,644.37	655.37	989.00	989.00	0.00	0.00	0.00	655.37	0.00
01/02/2021	20/12/2021	198.00	1,005.94	1,829.13	823.19	1,005.94	1,005.94	0.00	0.00	0.00	823.19	0.00
13/09/2017	20/12/2021	500.00	1,044.95	4,619.01	3,574.06	1,044.95	1,044.95	0.00	0.00	3,574.06	0.00	0.00
14/01/2016	20/12/2021	1,624.00	1,636.96	15,002.54	13,365.58	1,636.96	1,636.96	0.00	0.00	13,365.58	0.00	0.00
		2,500.00	4,676.85	23,095.05	18,418.20	4,676.85	4,676.85	0.00	0.00	16,939.64	1,478.56	0.00
SYAOC.AX	- Sayona Mining	g Limited										
29/04/2020	10/09/2021	6,250.00	0.00	802.50	802.50	0.00	0.00	0.00	0.00	802.50	0.00	0.00
		6,250.00	0.00	802.50	802.50	0.00	0.00	0.00	0.00	802.50	0.00	0.00
		8,750.00	4,676.85	23,897.55	19,220.70	4,676.85	4,676.85	0.00	0.00	17,742.14	1,478.56	0.00
		208,750.00	204,676.85	223,897.55	19,220.70	204,676.85	204,676.85	0.00	0.00	17,742.14	1,478.56	0.00

swirish superannuation fund Capital Gains Reconciliation Report

	Total	Discounted	Indexed	Other	Notional
Losses available to offset					
Carried forward from prior losses Carried forward from prior losses - Collectables Current year capital losses Current year capital losses - Collectables Total Losses Available Total Losses Available - Collectables	113.00 0.00 0.00 0.00 113.00 0.00				
Capital Gains					
Capital gains from disposal of assets Capital gains from disposal of assets - Collectables Capital gains from trust distributions	19,220.70 0.00 0.00	17,742.14 0.00 0.00	0.00 0.00 0.00	1,478.56 0.00 0.00	0.00 0.00 0.00
Capital Gains Before Losses applied	19,220.70	17,742.14	0.00	1,478.56	0.00
Losses and discount applied					
Losses applied Losses applied - Collectables Capital gains after losses applied Capital gains after losses applied - Collectables CGT Discount applied CGT Discount applied - Collectables	113.00 0.00 19,107.70 0.00 5,914.05 0.00	0.00 0.00 17,742.14 0.00	0.00 0.00 0.00 0.00	113.00 0.00 1,365.56 0.00	0.00 0.00 0.00 0.00

swirish superannuation fund Capital Gains Reconciliation Report

For The Period 01 July 2021 - 30 June 2022

	Total	Discounted	Indexed	Other	Notional
Net Capital Gain					
Net capital gain	13,193.65				
Net capital gain - Collectables	0.00				
Total Net Capital Gain (11A)	13,193.65				
Net Capital Losses Carried Forward to later income					
Net Capital Losses Carried Forward to later income years	0.00				
Net Capital Losses Carried Forward to later income years - Collectables	0.00				
Total Net Capital Losses Carried Forward to later income years (14V)	0.00				

<u>Note</u>

Refer to Realised Gains Report for details of Disposals at a Security level

Refer to Distribution Reconciliation Report for Trust Distribution details at a Security level

Cannot generate SuperStream Contribution Data report. ERROR - There is no data. Contributions Summary Report cannot be displayed.