Financial statements and reports for the year ended 30 June 2022

SWIRISH SUPERANNUATION FUND

Prepared for: Swirish Pty Ltd

Statement of Financial Position

Operating Statement

Notes to the Financial Statements

Members Statement

Investment Summary

Investment Income

Realised Capital Gains

Statement of Taxable Income

SWIRISH SUPERANNUATION FUND Statement of Financial Position

As at 30 June 2022

No	ote	2022	2021
		\$	\$
Assets			
Investments			
Managed Investments (Australian)	2	1,407,510.74	1,616,170.74
Shares in Listed Companies (Australian)	3	197,294.38	170,632.44
Total Investments		1,604,805.12	1,786,803.18
Other Assets			
Sundry Debtors		5.05	5.05
Cash at Bank - Qudos Bank Zero Account		77,020.19	153.18
CBA Business Transaction Account		6,616.52	6,616.52
Cash at Bank - Qudos Bank DIY Account		168,358.11	48,365.41
Cash at Bank - CDIA		13,991.47	1,897.63
Total Other Assets		265,991.34	57,037.79
Total Assets		1,870,796.46	1,843,840.97
Less:			
Liabilities			
Income Tax Payable		11,910.26	258.33
Deferred Tax Liability		3,860.60	587.48
Total Liabilities		15,770.86	845.81
Net assets available to pay benefits		1,855,025.60	1,842,995.16
Represented by:			
Liability for accrued benefits allocated to members' accounts 5,	, 6		
Sylven, Atle Nikolaus - Pension (Pension 3)		35,881.19	34,669.00
Sylven, Atle Nikolaus - Pension (Pension 1)		798,091.41	770,667.15
Sylven, Atle Nikolaus - Accumulation		40,849.17	91,299.59
Sylven, Atle Nikolaus - Pension (Account Based Pension 5)		979,616.35	946,359.42
Total Liability for accrued benefits allocated to members' accounts		1,854,438.12	1,842,995.16
Statement of Financial Position Does Not Balance		587.48	0.00
Consisting of			
Current year profit/loss not allocated to members		140,862.90	0.00
Investment Movement Data Clearing Account		0.00	0.00
Member Data Clearing Account		0.00	0.00
Unspecified Data Clearing Account		0.00	0.00

Refer to compilation report

SWIRISH SUPERANNUATION FUND Statement of Financial Position

As at 30 June 2022

	Note	2022	2021
		\$	\$
Manual Suspense Account		0.00	0.00

swirish superannuation fund Operating Statement

For the year ended 30 June 2022

	Note	2022	2021
		\$	\$
Income			
Investment Income			
Trust Distributions	9	205,216.22	155,421.84
Dividends Received	8	8,341.79	2,881.50
Interest Received		197.23	2,322.25
Total Income		213,755.24	160,625.59
Expenses			
Accountancy Fees		2,800.00	2,845.00
ATO Supervisory Levy		259.00	259.00
Auditor's Remuneration		940.00	950.00
ASIC Fees		56.00	0.00
Bank Charges		20.00	6.00
Interest Paid		0.00	0.06
		4,075.00	4,060.06
Member Payments			
Pensions Paid		43,800.00	72,000.00
Benefits Paid/Transfers Out		33,700.00	754,000.00
Investment Losses			
Changes in Market Values	10	102,500.42	(16,732.58)
Total Expenses		184,075.42	813,327.48
Benefits accrued as a result of operations before income tax		29,679.82	(652,701.89)
Income Tax Expense	11	18,236.86	1,667.81
Benefits accrued as a result of operations		11,442.96	(654,369.70)
	•		

For the year ended 30 June 2022

Note 1: Summary of Significant Accounting Policies

The trustees have prepared the financial statements on the basis that the superannuation fund is a non-reporting entity because there are no users dependent on general purpose financial statements. The financial statements are therefore special purpose financial statements that have been prepared in order to meet the requirements of the Superannuation Industry (Supervision) Act 1993 and associated Regulations, the trust deed of the fund and the needs of members.

The financial statements have been prepared on a cash basis and are based on historical costs, except for investments which have been measured at market value.

The following significant accounting policies, which are consistent with the policies applied in the previous period unless otherwise stated, have been adopted in the preparation of the financial statements.

The financial statements were authorised for issue by the Director(s).

a. Measurement of Investments

The fund initially recognises:

- (i) an investment when it controls the future economic benefits expected to flow from the asset. For financial assets, the trade date is considered to be the date on which control of the future economic benefits attributable to the asset passes to the fund; and
- (ii) a financial liability on the date it becomes a party to the contractual provisions of the instrument.

Investments of the fund have been measured at market value, which refers to the amount that a willing buyer could reasonably be expected to pay to acquire the asset from a willing seller if the following assumptions were made:

- that the buyer and the seller deal with each other at arm's length in relation to the sale;
- that the sale occurred after proper marketing of the asset; and
- that the buyer and the seller acted knowledgeably and prudentially in relation to the sale.

Market value has been determined as follows:

- (i) shares and other securities listed on the Australian Securities Exchange by reference to the relevant market quotations at the end of the reporting period;
- (ii) units in managed funds by reference to the unit redemption price at the end of the reporting period;
- (iii) fixed-interest securities by reference to the redemption price at the end of the reporting period;
- (iv) unlisted investments are stated at trustees' assessment based on estimated market value at balance date or where necessary, an external valuer's opinion; and
- (v) investment properties at the trustees' assessment of the market value or where necessary a qualified independent valuer's opinion at the end of reporting period.

Financial liabilities, such as trade creditors and other payables, are measured at the gross value of the outstanding balance at the end of the reporting period. The trustees have determined that the gross values of the fund's financial liabilities is equivalent to their market values. Any remeasurement changes in the gross values of non-current financial liabilities (including liabilities for members' accrued benefits) are recognised in the operating statement in the periods in which they occur.

b. Cash and Cash Equivalents

Cash and cash equivalents include cash on hand and at call, deposits with banks and short-term, highly liquid investments that are readily convertible to cash and subject to an insignificant risk of change in value.

c. Revenue

Revenue is recognised at the fair value of the consideration received or receivable.

Interest revenue

Interest revenue is recognised in respect of fixed-interest securities, and cash and cash equivalent balances. Interest revenue is recognised upon receipt.

For the year ended 30 June 2022

Dividend revenue

Dividend revenue is recognised when the dividend has been paid or, in the case of dividend reinvestment schemes, when the dividend is credited to the benefit of the fund.

Rental revenue

Rental revenue arising from operating leases on investment properties is recognised upon receipt.

Distribution revenue

Distributions from unit trusts and managed funds are recognised as at the date the unit value is quoted ex-distribution and if not received at the end of the reporting period, are reflected in the statement of financial position as a receivable at market value.

Remeasurement changes in market values

Remeasurement changes in the market values of assets are recognised as income and determined as the difference between the market value at year-end or consideration received (if sold during the year) and the market value as at the prior year-end or cost (if acquired during the period).

d. Liability for Accrued Benefits

The liability for accrued benefits represents the fund's present obligation to pay benefits to members and beneficiaries, and has been calculated as the difference between the carrying amount of the assets and the carrying amount of the other payables and income tax liabilities as at the end of the reporting period.

e. Income Tax

The income tax expense (income) for the year comprises current income tax expense (income) and deferred tax expense (income).

Current tax expense charged to profit or loss is the tax payable on taxable income. Current tax liabilities (assets) are therefore measured at the amounts expected to be paid to (recovered from) the relevant taxation authority.

Deferred income tax expense reflects movements in deferred tax liability balances during the year as well as unused tax losses.

Except for business combinations, no deferred income tax is recognised from the initial recognition of an asset or liability where there is no effect on accounting or taxable profit or loss.

Deferred tax assets and liabilities are calculated at the tax rates that are expected to apply to the period when the asset is realised or the liability is settled, and their measurement also reflects the manner in which the trustees expect to recover or settle the carrying amount of the related asset or liability.

Deferred tax assets relating to temporary differences and unused tax losses are recognised only to the extent that it is probable that future taxable profit will be available against which the benefits of the deferred tax asset can be utilised.

Current tax assets and liabilities are offset where a legally enforceable right of set-off exists and it is intended that net settlement or simultaneous realisation and settlement of the respective asset and liability will occur. Deferred tax assets and liabilities are offset where: (i) a legally enforceable right of set-off exists; and (ii) the deferred tax assets and liabilities relate to income taxes levied by the same taxation authority on either the same taxable entity or different taxable entities, where it is intended that net settlement or simultaneous realisation and settlement of the respective asset and liability will occur in future periods in which significant amounts of deferred tax assets or liabilities are expected to be recovered or settled.

f. Critical Accounting Estimates and Judgements

The preparation of financial statements requires the trustees to make judgements, estimates and assumptions that affect the application of accounting policies and the reported amounts of assets and liabilities, income and expenses. Actual results may differ from these estimates.

Estimates and underlying assumptions are reviewed on an ongoing basis. Revisions to accounting estimates are recognised in the period in which the estimate is revised and in any future period affected.

For the year ended 30 June 2022

Note 2: Managed Investments (Australian)	2022	2021
	\$	\$
Rmbl Ag Investors Trust	31,915.00	140,575.00
Rmbl Mortgage Income Investments Scheme	1,375,595.74	1,475,595.74
	1,407,510.74	1,616,170.74
Note 3: Shares in Listed Companies (Australian)	2022 \$	2021 \$
ANZ Group Holdings Limited	57,872.81	73,950.05
Cann Group Limited	96.25	119.00
Coles Group Limited	17,810.00	0.00
Greenland Minerals Limited	594.14	1,227.02
Lynas Rare Earths Limited	22,488.48	28,983.96
National Australia Bank Limited	64,421.28	61,669.44
Plato Income Maximiser Limited	23,121.54	0.00
Strike Energy Limited	1,699.83	0.00
Sayona Mining Limited	9,190.05	4,264.22
Sayona Mining Limited	0.00	418.75
	197,294.38	170,632.44

Note 5: Liability for Accrued Benefits

,	2022 \$	2021 \$
Liability for accrued benefits at beginning of year	1,842,995.16	2,497,364.86
Benefits accrued as a result of operations	11,442.96	(654,369.70)
Current year member movements	0.00	0.00
Liability for accrued benefits at end of year	1,854,438.12	1,842,995.16

Note 6: Vested Benefits

For the year ended 30 June 2022

Vested benefits are benefits that are not conditional upon continued membership of the fund (or any factor other than resignation from the plan) and include benefits which members were entitled to receive had they terminated their fund membership as at the end of the reporting period.

	2022 \$	2021 \$
Vested Benefits	1,854,438.12	1,842,995.16

Note 7: Guaranteed Benefits

No guarantees have been made in respect of any part of the liability for accrued benefits.

Note 8: Dividends

	2022 \$	2021 \$
ANZ Group Holdings Limited	3,730.34	0.00
Australia And New Zealand Banking Group Limited	0.00	1,576.20
Coles Group Limited	330.00	0.00
National Australia Bank Limited	2,987.04	1,305.30
Plato Income Maximiser Limited	1,294.41	0.00
	8,341.79	2,881.50

Note 9: Trust Distributions

	2022 \$	2021 \$
Rmbl Mortgage Income Investments Scheme	96,173.67	107,549.50
Rmbl Ag Investors Trust	109,042.55	47,872.34
	205,216.22	155,421.84

- - -

Note 10: Changes in Market ValuesUnrealised Movements in Market Value

	2022 \$	2021 \$
Managed Investments (Australian) Rmbl Ag Investors Trust	(108,660.00)	(47,875.00)
	(108,660.00)	(47,875.00)
Shares in Listed Companies (Australian) ANZ Group Holdings Limited	(16,077.24)	24,982.77
Cann Group Limited	(22.75)	(157.50)

For the year ended 30 June 2022

Coles Group Limited	1,410.05	0.00
Greenland Minerals Limited	(632.88)	(761.63)
Lynas Rare Earths Limited	(1,818.63)	17,894.52
National Australia Bank Limited	2,751.84	18,816.00
Plato Income Maximiser Limited	(1,907.34)	0.00
Sayona Mining Limited	4,006.85	3,540.17
Sayona Mining Limited	(418.75)	406.25
Strike Energy Limited	(352.27)	0.00
	(13,061.12)	64,720.58
Total Unrealised Movement	(121,721.12)	16,845.58
Realised Movements in Market Value	2022 \$	2021 \$
Shares in Listed Companies (Australian)	10,410,00	0.00
Lynas Rare Earths Limited	18,418.20	0.00
Sayona Mining Limited	802.50	0.00
Splitit Payments Ltd	0.00	(113.00)
	19,220.70	(113.00)
Total Realised Movement	19,220.70	(113.00)
Total Market Movement	(102,500.42)	16,732.58
Note 11: Income Tax Expense	2000	2021
The components of tax expense comprise	2022 \$	2021 \$
Current Tax	14,963.74	1,080.33
Deferred Tax Liability/Asset	3,273.12	587.48
Income Tax Expense	18,236.86	1,667.81

The prima facie tax on benefits accrued before income tax is reconciled to the income tax as follows:

Prima facie tax payable on benefits accrued before income tax at 15%	4,451.97	(97,905.28)
	.,	(01,000.20)

For the year ended 30 June 2022

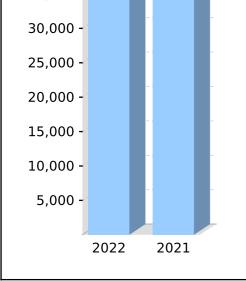
Less: Tax effect of:		
Increase in MV of Investments	0.00	2,526.84
Exempt Pension Income	0.00	14,662.65
Realised Accounting Capital Gains	2,883.11	(16.95)
Accounting Trust Distributions	30,782.43	23,313.28
Add: Tax effect of:		
Decrease in MV of Investments	18,258.17	0.00
SMSF Non-Deductible Expenses	0.00	488.70
Pension Payments	6,570.00	10,800.00
Benefit Payments	5,055.00	113,100.00
Franking Credits	536.26	185.24
Net Capital Gains	1,979.10	0.00
Taxable Trust Distributions	15,354.15	16,132.43
Rounding	(0.31)	(0.02)
Income Tax on Taxable Income or Loss	18,538.80	2,315.25
Less credits:		
Franking Credits	3,575.06	1,234.92
Current Tax or Refund	14,963.74	1,080.33

SWIRISH SUPERANNUATION FUND Members Statement

Atle Nikolaus Sylven 26604 Ephraim Island Paradise Point, Queensland, 4216, Australia

Your Details		Nominated Beneficiaries:	N/A
Date of Birth :	Provided	Nomination Type:	N/A
Age:	69	Vested Benefits:	35,881.19
Tax File Number:	Provided		
Date Joined Fund:	10/07/2013		
Service Period Start Date:			
Date Left Fund:			
Member Code:	SYLATL00003P		
Account Start Date:	07/10/2014		
Account Phase:	Retirement Phase		
Account Description:	Pension 3		

Your Balance		Your Detailed Account Summary		
Total Benefits	35,881.19		This Year	Last Year
Preservation Components		Opening balance at 01/07/2021	34,669.00	32,398.04
Preserved		Increases to Member account during the period		
Unrestricted Non Preserved	35,881.19	Employer Contributions		
Restricted Non Preserved		Personal Contributions (Concessional)		
Tax Componente		Personal Contributions (Non Concessional)		
Tax Components	00 407 00	Government Co-Contributions		
Tax Free (65.29%)	23,427.66	Other Contributions		
Taxable	12,453.53	Proceeds of Insurance Policies		
Investment Earnings Rate	6.16%	Transfers In		
		Net Earnings	2,082.19	3,080.96
		Internal Transfer In		
		Designed to Marshan account during the partial		
35,000 -		Decreases to Member account during the period		
		Pensions Paid	870.00	810.00
30,000 -		Contributions Tax		
		Income Tax		



Personal Contributions (Concessional)		
Personal Contributions (Non Concessional)		
Government Co-Contributions		
Other Contributions		
Proceeds of Insurance Policies		
Transfers In		
Net Earnings	2,082.19	3,080.96
Internal Transfer In		
Decreases to Member account during the period		
Pensions Paid	870.00	810.00
Contributions Tax		
Income Tax		
No TFN Excess Contributions Tax		
Excess Contributions Tax		
Refund Excess Contributions		
Division 293 Tax		
Insurance Policy Premiums Paid		
Management Fees		
Member Expenses		
Benefits Paid/Transfers Out		
Superannuation Surcharge Tax		
Internal Transfer Out		
Closing balance at 30/06/2022	35,881.19	34,669.00

swirish superannuation fund Members Statement

Atle Nikolaus Sylven 26604 Ephraim Island Paradise Point, Queensland, 4216, Australia

Your DetailsDate of Birth :ProvidedAge:69Tax File Number:ProvidedDate Joined Fund:10/07/2013Service Period Start Date:20/06/1977Date Left Fund:Variation

Member Code:

Account Phase:

Account Start Date:

Account Description:

Nominated Beneficiaries:N/ANomination Type:N/AVested Benefits:798,091.41

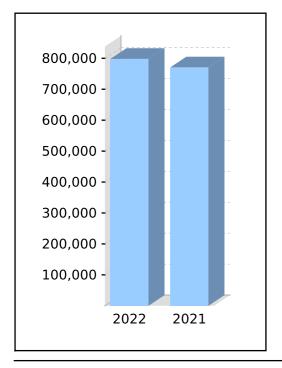
Your Balance		Your Detailed
Total Benefits	798,091.41	
Preservation Components		Opening balance
Preserved		Increases to Mer
Unrestricted Non Preserved	798,091.41	Employer Contrib
Restricted Non Preserved		Personal Contrib
Tax Components		Personal Contrib
Tax Free (68.02%)	542,894.17	Government Co- Other Contributio
Taxable	255,197.24	Proceeds of Insu
Investment Earnings Rate	6.15%	Transfers In

SYLATL00001P

Retirement Phase

10/07/2013

Pension 1



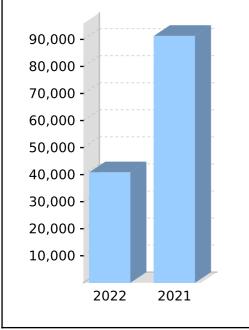
Your Detailed Account Summary									
Opening balance at 01/07/2021	This Year 770,667.15	Last Year 719,274.36							
Increases to Member account during the period									
Employer Contributions									
Personal Contributions (Concessional)									
Personal Contributions (Non Concessional)									
Government Co-Contributions									
Other Contributions									
Proceeds of Insurance Policies									
Transfers In									
Net Earnings	46,694.26	69,372.79							
Internal Transfer In									
Decreases to Member account during the period									
Pensions Paid	19,270.00	17,980.00							
Contributions Tax									
Income Tax									
No TFN Excess Contributions Tax									
Excess Contributions Tax									
Refund Excess Contributions									
Division 293 Tax									
Insurance Policy Premiums Paid									
Management Fees									
Member Expenses									
Benefits Paid/Transfers Out									
Superannuation Surcharge Tax									
Internal Transfer Out									
Closing balance at 30/06/2022	798,091.41	770,667.15							

swirish superannuation fund Members Statement

Atle Nikolaus Sylven 26604 Ephraim Island Paradise Point, Queensland, 4216, Australia

Your Details		Nominated Beneficiaries:	N/A
Date of Birth :	Provided	Nomination Type:	N/A
Age:	69	Vested Benefits:	40,849.17
Tax File Number:	Provided		
Date Joined Fund:	10/07/2013		
Service Period Start Date:			
Date Left Fund:			
Member Code:	SYLATL00005A		
Account Start Date:	01/11/2013		
Account Phase:	Accumulation Phase		
Account Description:	Accumulation		

Your Balance		Your Detailed Account Summary		
Total Benefits	40,849.17		This Year	Last Year
Preservation Components		Opening balance at 01/07/2021	91,299.59	831,011
Preserved		Increases to Member account during the period		
Unrestricted Non Preserved	40,849.17	Employer Contributions		
Restricted Non Preserved		Personal Contributions (Concessional)		
Tax Components		Personal Contributions (Non Concessional)		
Tax Free	35,163.33	Government Co-Contributions		
Taxable	5,685.84	Other Contributions Proceeds of Insurance Policies		
Investment Earnings Rate	-20.34%	Transfers In		
		Net Earnings	5,061.50	17,190
4		Internal Transfer In		



Opening balance at 01/07/2021	This Year 91,299.59	Last Year 831,011.79
Increases to Member account during the period		
Employer Contributions		
Personal Contributions (Concessional)		
Personal Contributions (Non Concessional)		
Government Co-Contributions		
Other Contributions		
Proceeds of Insurance Policies		
Transfers In		
Net Earnings	5,061.50	17,190.53
Internal Transfer In		
Decreases to Member account during the period		
Pensions Paid		
Contributions Tax		
Income Tax	21,811.92	2,902.73
No TFN Excess Contributions Tax		
Excess Contributions Tax		
Refund Excess Contributions		
Division 293 Tax		
Insurance Policy Premiums Paid		
Management Fees		
Member Expenses		
Benefits Paid/Transfers Out	33,700.00	754,000.00
Superannuation Surcharge Tax		
Internal Transfer Out		
Closing balance at 30/06/2022	40,849.17	91,299.59

swirish superannuation fund Members Statement

Atle Nikolaus Sylven 26604 Ephraim Island Paradise Point, Queensland, 4216, Australia

Your Details		Nominated Beneficiaries:	N/A
Date of Birth :	Provided	Nomination Type:	N/A
Age:	69	Vested Benefits:	979,616.35
Tax File Number:	Provided		
Date Joined Fund:	10/07/2013		
Service Period Start Date:			
Date Left Fund:			
Member Code:	SYLATL00022P		
Account Start Date:	05/11/2019		
Account Phase:	Retirement Phase		
Account Description:	Account Based Pension 5		

	Your Detailed Account Summary		
979,616.35		This Year	Last Year
	Opening balance at 01/07/2021		914,680.67
		0.0,000.12	0.1,000.01
	Increases to Member account during the period		
979,616.35	Employer Contributions		
	Personal Contributions (Concessional)		
	Personal Contributions (Non Concessional)		
500.000.00	Government Co-Contributions		
,	Other Contributions		
415,648.33	Proceeds of Insurance Policies		
6.15%	Transfers In		
	Net Earnings	56,916.93	84,888.75
	Internal Transfer In		
	Decreases to Member account during the period		
	Pensions Paid	23,660.00	53,210.00
	Contributions Tax		
	Income Tax		
	No TFN Excess Contributions Tax		
	Excess Contributions Tax		
	Refund Excess Contributions		
	979,616.35 563,968.02 415,648.33	979,616.35 979,616.35 979,616.35 979,616.35 979,616.35 979,616.35 979,616.35 979,616.35 979,616.35 979,616.35 979,616.35 979,616.35 979,616.35 979,616.35 979,616.35 979,616.35 Personal Contributions Personal Contributions (Concessional) Personal Contributions (Non Concessional) 979,616.35 Personal Contributions (Non Concessional) 979,616.35 9	979,616.35 Contributions 979,616.35 Contributions 970,616.35 Contrib

Division 293 Tax

Management Fees

Member Expenses

Internal Transfer Out

Insurance Policy Premiums Paid

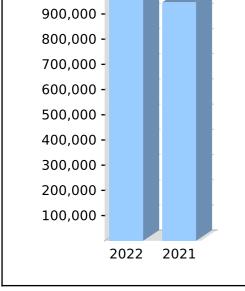
Benefits Paid/Transfers Out

Superannuation Surcharge Tax

Closing balance at 30/06/2022

979,616.35

946,359.42



SWIRISH SUPERANNUATION FUND Investment Summary Report

As at 30 June 2022

Investmen	t	Units	Market Price	Market Value	Average Cost	Accounting Cost	Unrealised Gain/(Loss)	Gain/ (Loss)%	Portfolio Weight%
Cash/Ban	k Accounts								
	Cash at Bank - CDIA		13,991.470000	13,991.47	13,991.47	13,991.47			0.75 %
	Cash at Bank - Qudos Bank DIY Account		168,358.110000	168,358.11	168,358.11	168,358.11			9.00 %
	Cash at Bank - Qudos Bank Zero Account		77,020.190000	77,020.19	77,020.19	77,020.19			4.12 %
	CBA Business Transaction Account		6,616.520000	6,616.52	6,616.52	6,616.52			0.35 %
				265,986.29		265,986.29			14.22 %
Managed I	nvestments (Australian)								
RMBLAG	Rmbl Ag Investors Trust	250,000.00	0.127660	31,915.00	1.00	250,000.00	(218,085.00)	(87.23) %	1.71 %
RMBLMIIS	Rmbl Mortgage Income Investments Scheme	1,375,595.74	1.000000	1,375,595.74	1.00	1,375,595.74	0.00	0.00 %	73.53 %
				1,407,510.74		1,625,595.74	(218,085.00)	(13.42) %	75.24 %
Shares in	Listed Companies (Austral	lian)							
ANZ.AX	ANZ Group Holdings Limited	2,627.00	22.030000	57,872.81	27.31	71,750.27	(13,877.46)	(19.34) %	3.09 %
CAN.AX	Cann Group Limited	350.00	0.275000	96.25	3.03	1,059.45	(963.20)	(90.92) %	0.01 %
COL.AX	Coles Group Limited	1,000.00	17.810000	17,810.00	16.40	16,399.95	1,410.05	8.60 %	0.95 %
GGG.AX	Greenland Minerals Limited	12,916.00	0.046000	594.14	0.15	1,988.65	(1,394.51)	(70.12) %	0.03 %
LYC.AX	Lynas Rare Earths Limited	2,576.00	8.730000	22,488.48	0.77	1,973.94	20,514.54	1,039.27 %	1.20 %
NAB.AX	National Australia Bank Limited	2,352.00	27.390000	64,421.28	26.12	61,434.81	2,986.47	4.86 %	3.44 %
PL8.AX	Plato Income Maximiser Limited	19,762.00	1.170000	23,121.54	1.27	25,028.88	(1,907.34)	(7.62) %	1.24 %
SYA.AX	Sayona Mining Limited	61,267.00	0.150000	9,190.05	0.04	2,473.64	6,716.41	271.52 %	0.49 %
STX.AX	Strike Energy Limited	6,666.00	0.255000	1,699.83	0.31	2,052.10	(352.27)	(17.17) %	0.09 %
				197,294.38		184,161.69	13,132.69	7.13 %	10.55 %
				1,870,791.41		2,075,743.72	(204,952.31)	(9.87) %	100.00 %

SWIRISH SUPERANNUATION FUND

As at 30 June 2022

Investmer	ht	Total Income	Franked	Unfranked	Interest/ Other	Franking Credits	Foreign Income	A Foreign Credits * 1	ssessable Income (Excl. Capital Gains) * 2	Other TFN Deductions Credits	Distributed Capital Gains	Non- Assessable Payments
Bank Acc	ounts											
	Cash at Bank - CDIA	4.41			4.41	0.00	0.00	0.00	4.41		0.00	0.00
	Cash at Bank - Qudos Bank DIY Account	172.63			172.63	0.00	0.00	0.00	172.63		0.00	0.00
	Cash at Bank - Qudos Bank Zero Account	20.19			20.19	0.00	0.00	0.00	20.19		0.00	0.00
		197.23			197.23	0.00	0.00	0.00	197.23		0.00	0.00
Managed	Investments (Australian)											
RMBLAG	Rmbl Ag Investors Trust	109,042.55			6,187.34	0.00	0.00	0.00	6,187.34	0.00	0.00	102,855.21
RMBLMIIS	Rmbl Mortgage Income Investments Scheme	96,173.67			96,173.67	0.00	0.00	0.00	96,173.67	0.00	0.00	0.00
		205,216.22			102,361.01	0.00	0.00	0.00	102,361.01	0.00	0.00	102,855.21
Shares in	Listed Companies (Australia	an)										
ANZ.AX	ANZ Group Holdings Limited	3,730.34	3,730.34	0.00		1,598.72			5,329.06	0.00		
COL.AX	Coles Group Limited	330.00	330.00	0.00		141.43			471.43	0.00		
NAB.AX	National Australia Bank Limited	2,987.04	2,987.04	0.00		1,280.16			4,267.20	0.00		
PL8.AX	Plato Income Maximiser Limited	1,294.41	1,294.41	0.00		554.75			1,849.16	0.00		
		8,341.79	8,341.79	0.00		3,575.06			11,916.85	0.00		
		213,755.24	8,341.79	0.00	102,558.24	3,575.06	0.00	0.00	114,475.09	0.00	0.00	102,855.21

Total Assessable Income	114,475.09
Net Capital Gain	0.00
Assessable Income (Excl. Capital Gains)	114,475.09

*1 Includes foreign credits from foreign capital gains.

* 2 Assessable Income in the SMSF Annual Return will be different as capital gains and losses from disposals of assets have not been included.

For a breakdown of Distributed Capital Gains and Non-Assessable Payments refer to Distributions Reconciliation Report.

swirish superannuation fund Realised Capital Gains Report

For The Period 01 July 2021 - 30 June 2022

Investment Accounting Treatment					Tax Treatment							
Purchase Contract Date	Disposal Contract Date	Units	Cost	Proceeds	Accounting Profit/(Loss)	Adjusted Cost Base	Reduced Cost Base	Indexed Cost Base	Indexed Gains	Discounted Gains (Gross)	Other Gains	Capita Loss
Managed Inve	estments (Austr	ralian)										
RMBLMIIS	/euu1uJC - Rmb	ol Mortgage Inc	come Investmen	ts Scheme								
15/05/2021	03/06/2022	26,595.74	26,595.74	26,595.74	0.00	26,595.74	26,595.74	0.00	0.00	0.00	0.00	0.00
04/05/2018	03/06/2022	173,404.26	173,404.26	173,404.26	0.00	173,404.26	173,404.26	0.00	0.00	0.00	0.00	0.00
		200,000.00	200,000.00	200,000.00	0.00	200,000.00	200,000.00	0.00	0.00	0.00	0.00	0.00
		200,000.00	200,000.00	200,000.00	0.00	200,000.00	200,000.00	0.00	0.00	0.00	0.00	0.00
Shares in List	ed Companies	(Australian)										
LYC.AX - Ly	ynas Rare Earth	s Limited										
02/03/2021	20/12/2021	178.00	989.00	1,644.37	655.37	989.00	989.00	0.00	0.00	0.00	655.37	0.00
01/02/2021	20/12/2021	198.00	1,005.94	1,829.13	823.19	1,005.94	1,005.94	0.00	0.00	0.00	823.19	0.00
13/09/2017	20/12/2021	500.00	1,044.95	4,619.01	3,574.06	1,044.95	1,044.95	0.00	0.00	3,574.06	0.00	0.00
14/01/2016	20/12/2021	1,624.00	1,636.96	15,002.54	13,365.58	1,636.96	1,636.96	0.00	0.00	13,365.58	0.00	0.00
		2,500.00	4,676.85	23,095.05	18,418.20	4,676.85	4,676.85	0.00	0.00	16,939.64	1,478.56	0.00
SYAOC.AX	- Sayona Mining	g Limited										
29/04/2020	10/09/2021	6,250.00	0.00	802.50	802.50	0.00	0.00	0.00	0.00	802.50	0.00	0.00
		6,250.00	0.00	802.50	802.50	0.00	0.00	0.00	0.00	802.50	0.00	0.00
		8,750.00	4,676.85	23,897.55	19,220.70	4,676.85	4,676.85	0.00	0.00	17,742.14	1,478.56	0.00
		208,750.00	204,676.85	223,897.55	19,220.70	204,676.85	204,676.85	0.00	0.00	17,742.14	1,478.56	0.00

SWIRISH SUPERANNUATION FUND Statement of Taxable Income

For the year ended 30 June 2022

	2022
	\$
Benefits accrued as a result of operations	29,679.82
Less	
Realised Accounting Capital Gains	19,220.70
Accounting Trust Distributions	205,216.22
	224,436.92
Add	
Decrease in MV of investments	121,721.12
Pension Payments	43,800.00
Franking Credits	3,575.06
Net Capital Gains	13,194.00
Taxable Trust Distributions	102,361.01
Benefits Paid/Transfers Out	33,700.00
	318,351.19
SMSF Annual Return Rounding	(2.09)
Taxable Income or Loss	123,592.00
Income Tax on Taxable Income or Loss	18,538.80
Less	
Franking Credits	3,575.06
CURRENT TAX OR REFUND	14,963.74
Supervisory Levy	259.00
Income Tax Instalments Paid	(2,466.00)
AMOUNT DUE OR REFUNDABLE	12,756.74

* Distribution tax components review process has not been completed for the financial year.