# Financial statements and reports for the year ended 30 June 2021

The Nelson Family Pension Fund

Prepared for: Jaymoss Nominees Pty Ltd

**Trustees Declaration** 

Statement of Taxable Income

**Operating Statement** 

**Detailed Operating Statement** 

Statement of Financial Position

Detailed Statement of Financial Position

Notes to the Financial Statements

**Members Statement** 

**Investment Summary** 

Investment Performance

**Investment Movement** 

Detailed Schedule of Fund Assets

The directors of the trustee company have determined that the Fund is not a reporting entity and that these special purpose financial statements should be prepared in accordance with the accounting policies described in Note 1 to the financial statements.

The directors of the trustee company declare that:

- the financial statements and notes to the financial statements for the year ended 30 June 2021 present fairly, in all material respects, the financial position of the Superannuation Fund at 30 June 2021 and the results of its operations for the year ended on that date in accordance with the accounting policies described in Note 1 to the financial statements;
- (ii) the financial statements and notes to the financial statements have been prepared in accordance with the requirements of the trust deed; and
- (iii) the operation of the superannuation fund has been carried out in accordance with its trust deed and in compliance with the requirements of the Superannuation Industry (Supervision) Act 1993 and associated Regulations during the year ended 30 June 2021.

Specifically, the directors of the trustee company declare that:

- in accordance with s120 of the Superannuation Industry (Supervision) Act 1993, no individual trustee has been or is a disqualified person;
- the Fund has satisfactory title to all assets, all assets are unencumbered and free from charge as prescribed by s50 of the Superannuation Industry (Supervision) Act 1993 and reg13.14 of the Superannuation Industry (Supervision) Regulations 1994; and
- to the knowledge of the directors of the trustee company, there have been no events or transactions subsequent to the balance date which could have a material impact on the Fund. Where such events have occurred, the effect of such events has been accounted and noted in the Fund's financial statements.

Signed in accordance with a resolution of the directors of the trustee company by:

Leslie Nelson Jaymoss Nominees Pty Ltd Director

24 August 2021

## The Nelson Family Pension Fund Statement of Taxable Income

For the year ended 30 June 2021

	2021 \$
Benefits accrued as a result of operations	¥ 46,398.37
Less	
Increase in MV of investments	52,772.90
Exempt current pension income	18,730.00
	71,502.90
Add	
SMSF non deductible expenses	6,015.00
Pension Payments	18,900.00
Franking Credits	189.17
	25,104.17
SMSF Annual Return Rounding	0.36
Taxable Income or Loss	0.00
Income Tax on Taxable Income or Loss	0.00
Less	
Franking Credits	189.17
CURRENT TAX OR REFUND	(189.17)
Supervisory Levy	259.00
Income Tax Instalments Paid	(2,103.00)
AMOUNT DUE OR REFUNDABLE	(2,033.17)

## The Nelson Family Pension Fund **Operating Statement**

For the year ended 30 June 2021

	Note	2021	2020
		\$	\$
Income			
Investment Income			
Dividends Received	9	441.46	890.32
Interest Received		0.28	0.80
Other Investment Income		0.00	1.41
Property Income	10	18,100.00	18,750.00
Investment Gains			
Changes in Market Values	11	52,772.90	(19,935.41)
Total Income	-	71,314.64	(292.88)
Expenses			
Accountancy Fees		0.00	5,995.00
ATO Supervisory Levy		259.00	259.00
Auditor's Remuneration		0.00	1,980.00
Bank Charges		15.00	54.90
Depreciation		769.91	888.33
Property Expenses - Council Rates		1,907.81	1,951.98
Property Expenses - Insurance Premium		1,031.90	825.53
Property Expenses - Repairs Maintenance		420.00	400.00
Property Expenses - Water Rates		1,612.65	1,560.62
	-	6,016.27	13,915.36
Member Payments			
Pensions Paid		18,900.00	34,660.00
Total Expenses	-	24,916.27	48,575.36
Benefits accrued as a result of operations before income tax	-	46,398.37	(48,868.24)
Income Tax Expense	12	(707.17)	490.69
Benefits accrued as a result of operations	-	47,105.54	(49,358.93)

## The Nelson Family Pension Fund Detailed Operating Statement

For the year ended 30 June 2021

	2021	2020
_	\$	\$
Income		
Investment Income Dividends Received		
Flexigroup Limited	39.46	39.46
G8 Education Limited	210.00	166.25
South32 Limited	0.00	372.61
Telstra Corporation Limited.	192.00	312.00
	441.46	890.32
Interest Received		
BWACompleteAcc598	0.28	0.80
	0.28	0.80
Property Income		
71 Lakemba Way, Waikiki WA, Australia	18,100.00	18,750.00
	18,100.00	18,750.00
Other Investment Income		
Brokerage	0.00	1.41
	0.00	1.41
Investment Gains		
Realised Movements in Market Value		
Shares in Listed Companies (Australian)		
Fairstar Resources Limited	0.00	(24.80)
Flexigroup Limited	0.00	(742.32)
G8 Education Limited	0.00	(7,712.45)
Kingsrose Mining Limited Kogi Iron Limited	0.00 0.00	22.25 (1,116.55)
Lithium Australia NI	0.00	(1,110.55)
Pilbara Minerals Limited	0.00	(3,962.45)
Resolute Mining Limited	0.00	933.80
Retail Food Group Limited	0.00	(197.95)
South32 Limited	0.00	(6,754.95)
Telstra Corporation Limited.	0.00	(224.95)
	0.00	(19,782.04)
Unrealised Movements in Market Value		
Real Estate Properties (Australian - Residential)		
71 Lakemba Way, Waikiki WA, Australia	51,851.03	0.00
	51,851.03	0.00
Shares in Listed Companies (Australian)		
Cipherpoint Limited	0.87	(34.37)
Kairos Minerals Limited	(375.00)	875.00
Lithium Australia NI	540.00	(130.00)
Telstra Corporation Limited.	<u>756.00</u> 921.87	(864.00) (153.37)
Changes in Market Values	52,772.90	(19,935.41)
Total Income	71,314.64	(292.88)

#### Expenses

## The Nelson Family Pension Fund Detailed Operating Statement

For the year ended 30 June 2021

	2021	2020
	\$	\$
Accountancy Fees	0.00	5,995.00
ATO Supervisory Levy	259.00	259.00
Auditor's Remuneration	0.00	1,980.00
Bank Charges	15.00	54.90
	274.00	8,288.90
Depreciation		
Air Conditioning - 71 Lakemba	769.91	888.33
	769.91	888.33
Property Expenses - Council Rates		
71 Lakemba Way, Waikiki WA, Australia	1,907.81	1,951.98
	1,907.81	1,951.98
	.,	.,
Property Expenses - Insurance Premium		
71 Lakemba Way, Waikiki WA, Australia	1,031.90	825.53
	1,031.90	825.53
Property Expenses - Repairs Maintenance		
71 Lakemba Way, Waikiki WA, Australia	420.00	400.00
	420.00	400.00
Property Expenses - Water Rates		
71 Lakemba Way, Waikiki WA, Australia	1,612.65	1,560.62
	1,612.65	1,560.62
Member Poumente	1,012.00	1,000.02
Member Payments Pensions Paid		
	12,000,00	24,000,00
Nelson, Leslie - Pension (Account Based Pension 2) Nelson, Leslie - Pension (Account Based Pension 3)	12,000.00 1,900.00	21,900.00 2,760.00
Nelson, Leslie - Pension (Account Based Pension 3) Nelson, Leslie - Pension (Account Based Pension 4)	1,000.00	2,500.00
Nelson, Leslie - Pension (Account Based Pension)	4,000.00	7,500.00
	18,900.00	34,660.00
Total Expenses	24,916.27	48,575.36
Benefits accrued as a result of operations before income tax	46,398.37	(48,868.24)
Income Tax Expense		
Income Tax Expense	(189.17)	(381.54)
Prior Years Under/Over Provision for Income Tax	(518.00)	872.23
Total Income Tax	(707.17)	490.69
Benefits accrued as a result of operations	47,105.54	(49,358.93)

## The Nelson Family Pension Fund Statement of Financial Position

	Note	2021	2020
		\$	\$
Assets			
Investments			
Plant and Equipment (at written down value)	2	5,005.88	5,775.79
Real Estate Properties (Australian - Residential)	3	365,000.00	312,500.00
Shares in Listed Companies (Australian)	4	6,484.75	5,562.88
Total Investments		376,490.63	323,838.67
Other Assets			
BWACompleteAcc598		4,328.40	15,787.08
Income Tax Refundable		2,673.71	0.00
Total Other Assets		7,002.11	15,787.08
Total Assets		383,492.74	339,625.75
Less:			
Liabilities			
Income Tax Payable		0.00	1,691.78
PAYG Payable		0.00	1,850.00
Banking Error		(191.23)	(494.46)
Total Liabilities		(191.23)	3,047.32
Net assets available to pay benefits		383,683.97	336,578.43
Represented by:			
Liability for accrued benefits allocated to members' accounts	6, 7		
Nelson, Leslie - Pension (Account Based Pension)		78,240.74	69,000.03
Nelson, Leslie - Pension (Account Based Pension 2)		244,470.10	214,384.96
Nelson, Leslie - Pension (Account Based Pension 3)		41,223.13	35,928.53
Nelson, Leslie - Pension (Account Based Pension 4)		19,750.00	17,264.91
Total Liability for accrued benefits allocated to members' accounts		383,683.97	336,578.43

## The Nelson Family Pension Fund Detailed Statement of Financial Position

S         S           Assets         Investments           Plant and Equipment (at written down value)         2           Ar Conditioning -71 Lakemba         5.005.88         5,775.79           Real Estate Properties (Australian - Residential)         3         3         312,500.00           Shares in Listed Companies (Australian)         4         4         400         3.13           Chick Companies (Australian)         4         4         40.00         3.13,75           Lithium Australia Ni         4.0000         460.00         3.076,600.00         3.02,800.00         3.076,600.00           Total Investments         376,490.68         3.23,838,67         3.076,600         3.076,800           Total Newstments         376,490.68         3.23,838,67         3.08,677,600         3.076,800           Total Newstments         376,490.68         3.23,838,677         3.00,700         16.77,706           Diver Assets         7.002,11         1.5787,68         3.09,625.75         1.08,77,800           Income Tax Refundable         2.6373,71         0.00         1.68,77,800         3.09,625.75           Less:         Liblitis         3.08,724         3.09,625.75         1.68,70,800         3.08,724         3.09,625.75           <		Note	2021	2020
Investments         2           Air Conditioning -71 Lakemba         5,005.88         5,775.79           Real Estate Properties (Australian - Residential)         3         365,000.00         312,500.00           Shares in Listed Companies (Australian)         4         4.00         3.13           Kairos Minerals Limited         4.00         3.13           Kairos Minerals Limited         968.75         1,343.75           Limitum Australia N         1,000.00         460.00           Total Investments         376.490.63         323.838.67           Other Assets         376.490.63         323.838.67           Bank Accounts         5         376.490.63         323.639.67           Total Investments         376.490.63         323.639.67         15,787.08           Income Tax Refundable         2,673.71         0.00         7,002.11         15,787.08           Income Tax Refundable         2,673.71         0.00         7,002.11         15,787.08           Total Assets         383.492.74         339.625.75         Less:           Lissi         383.492.74         339.625.75         Less:           Lassets         0.00         1,691.78         7,002.11         15,787.08           PAYG Payable			\$	\$
Plant and Equipment (at written down value)       2         Air Conditioning - 71 Lakemba       5,005.88       5,775.79         Real Estate Proporties (Australian - Residentia))       3       365,000.00       312,500.00         71 Lakemba Way, Waliki WA, Australia       365,000.00       312,500.00       312,500.00         Shares in Listed Companies (Australian)       4       4.00       3.13         Kairos Minerals Limited       4.00       3.13         Taktaro Minerals Limited       4.00       3.13         Taktaro Doration Limited.       4.512.00       3,76.00         Total Investments       376.490.63       323,838.67         Other Assets       376.490.63       323,838.67         Bank Accounts       5       5       5         Diver Assets       2.673.71       0.00         Income Tax Refundable       2.673.71       0.00         Total Assets       333,492.74       339,625.75         Lass:       15,787.08       1.5787.08         Income Tax Refundable       2.673.71       0.00         Total Assets       333,492.74       339,625.75         Lass:       1.5787.08       1.5787.08         Income Tax Refundable       0.00       1.691.78	Assets			
Air Conditioning - 71 Lakemba       5,005.88       5,775.79         Real Estate Properties (Australian - Residential)       3       3       3         71 Lakemba Way, Waikiki WA, Australia       365,000.00       312,500.00       312,500.00         Shares in Listed Companies (Australian)       4       4.00       3.13         Kairos Minerals Limited       968.75       1,343.75         Lithium Australia N       1,000.00       460.00         Telstra Corporation Limited.       376,490.63       323.838.67         Other Assets       376,490.63       323.838.67         Other Assets       366,400.63       323.838.67         Other Assets       366,400.63       323.838.67         Other Assets       376,490.63       323.838.67         Other Assets       376,490.63       323.838.67         Other Assets       383,492.74       30.00         Income Tax Refundable       2,673.71       0.00         Total Other Assets       383,492.74       339,625.75         Less:       383,492.74       339,625.75         Less:       383,492.74       339,625.75         Labilities       0.00       1,691.78         PAYG Payable       0.00       1,891.78         PAYG Payab	Investments			
Real Estate Properties (Australian - Residential)         3           71 Lakemba Way, Waikiki WA, Australia         365,000.00         312,500.00           Shares in Listed Companies (Australian)         4         4.00         3.13           Cipherpoint Limited         968.75         1,343.75         1.1343.75           Lithium Australia IN         1,000.00         460.00         716.00         76.600           Total Investments         376,490.63         323,838.67         376,490.63         323,838.67           Other Assets         3         323,838.67         376,490.63         323,838.67           Other Assets         376,490.63         323,838.67         376,490.63         323,838.67           Other Assets         3         339,625.75         383,492.74         39,625.75           Less:         2,673.71         0.00         1,578.708           Total Assets         383,492.74         339,625.75           Less:         2         336,372         336,578.32           Labilities         0.00         1,597.78         336,678.43           PAYG Payable         0.00         1,697.78         336,678.43           PAYG Payable         0.00         1,897.79         336,678.43           Represented By:	Plant and Equipment (at written down value)	2		
71 Lakemba Way, Waikiki WA, Australia       365,000.00       312,500.00         Shares in Listed Companies (Australian)       4       4.00       3.13         Cipherpoint Limited       4.00       3.13         Kairos Minerals Limited       968.75       1.343.75         Lithium Australia N       1,000.00       460.00         Total Investments       376,490.63       323,838.67         Other Assets       376,490.63       323,838.67         Bank Accounts       5       376,490.63       323,838.67         Other Assets       376,490.63       323,838.67         Bank Accounts       5       323,838.67         Bow Accounts       5       4.328.40       15,787.08         Income Tax Refundable       2,673.71       0.00         Total Assets       383,492.74       339,625.75         Less:       383,492.74       339,625.75         Less:       1       15,787.08         Dincome Tax Refundable       0.00       1,850.00         Total Assets       383,492.74       339,625.75         Less:       1       11,787.08       11,787.08         Dincome Tax Republe       0.00       1,850.00       1,850.00         Total Liabilities       383,	Air Conditioning - 71 Lakemba		5,005.88	5,775.79
Shares in Listed Companies (Australian)         4           Cipherpoint Limited         4.00         3.13           Kairos Minerais Limited         968.75         1,343.75           Lithium Australia NI         1,000.00         460.00           Telstra Corporation Limited.         4.512.00         3.756.000           Total Investments         376.490.63         323.838.67           Other Assets         383.6490.63         323.838.67           Bank Accounts         5         B.         B.           BivA CompleteAcc598         4.328.40         15.787.08           Income Tax Refundable         2.673.71         0.00           Total Assets         333.492.74         339.625.75           Less:         15.787.08         15.787.08           Income Tax Refundable         2.673.71         0.00           Total Assets         383.492.74         339.625.75           Less:         15.787.08         383.492.74         339.625.75           Less:         1         15.787.08         339.625.75           Less:         1         19.123)         (494.46)           Income Tax Refundable to pay benefits         0.00         1.691.78           PAYG Payable         0.00         1.691.78	Real Estate Properties (Australian - Residential)	3		
Cipherpoint Limited         4.00         3.13           Kairos Minerals Limited         968.75         1,343.75           Lithium Australia NI         1,000.00         460.00           Telstra Corporation Limited.         376.490.63         323.838.67           Othar Assets         376.490.63         323.838.67           Other Assets         376.490.63         323.838.67           Diacome Tax Refundable         2.673.71         0.00           Total Other Assets         7.002.11         15.787.08           Total Assets         383.492.74         339.625.75           Less:         383.492.74         339.625.75           Less:         1         15.787.08           Income Tax Refundable         0.00         1.691.78           PAYG Payable         0.00         1.691.78           PAYG Payable         0.00         1.850.00           Total Liabilities         383.683.97         336.578.43           Represented By :         383.6	71 Lakemba Way, Waikiki WA, Australia		365,000.00	312,500.00
Kairos Minerals Limited       968.75       1,343.75         Lithium Australia NI       1,000.00       460.00         Tetstra Corporation Limited.       4,512.00       3,756.00         Total Investments       376,490.63       323,838.67         Other Assets       376,490.63       323,838.67         Bank Accounts       5	Shares in Listed Companies (Australian)	4		
Lithium Australia NI       1,000.00       460.00         Telstra Corporation Limited.       4,512.00       3,756.00         Total Investments       376,490.63       323.838.67         Other Assets       8       4,328.40       15,787.08         Bank Accounts       5       4,328.40       15,787.08         BWACompleteAcc598       4,328.40       15,787.08         Income Tax Refundable       2,673.71       0.00         Total Other Assets       7,002.11       15,787.08         Total Assets       383,492.74       339,625.75         Less:       388,492.74       339,625.75         Less:       1       (191.23)       (494.46)         Income Tax Payable       0.00       1,691.78         PAYG Payable       0.00       1,850.00         Total Liabilities       383,683.97       336,578.43         Net assets available to pay benefits       383,683.97       336,578.43         Represented By :       383,683.97       336,578.43         Nelson, Leslie - Pension (Account Based Pension)       78,240.74       69,000.03         Nelson, Leslie - Pension (Account Based Pension)       78,240.74       69,000.03         Nelson, Leslie - Pension (Account Based Pension)       78,240.74	Cipherpoint Limited		4.00	3.13
Telstra Corporation Limited.         4,512.00         3,756.00           Total Investments         376,490.63         323,838.67           Other Assets         383,490.63         323,838.67           Bank Accounts         5         4,328.40         15,787.08           BWACompleteAcc598         4,328.40         15,787.08         0.00           Total Other Assets         7,002.11         15,767.08           Total Assets         383,492.74         339,625.75           Less:         383,492.74         339,625.75           Less:         1         14,767.08           Dincome Tax Payable         0.00         1,691.78           PAYG Payable         0.00         1,850.00           Total Liabilities         (191.23)         3,047.32           Net assets available to pay benefits         383,663.97         3,36,578.43           Represented By :         3383,663.97         3,36,578.43           Liability for accrued benefits allocated to members' accounts         6,7         K           Nelson, Leslie - Pension (Account Based Pension 2)         244,470.10         214,384.96           Nelson, Leslie - Pension (Account Based Pension 3)         41,223.13         35,928.53           Nelson, Leslie - Pension (Account Based Pension 3)         41,	Kairos Minerals Limited		968.75	1,343.75
Total Investments         376,490.63         323,838.67           Other Assets         5         5           Bank Accounts         5         5           BWACompleteAcc598         4,328.40         15,787.08           Income Tax Refundable         2,673.71         0.00           Total Other Assets         7,002.11         15,787.08           Total Assets         383,492.74         339,625.75           Less:         383,492.74         339,625.75           Less:         1         1           Liabilities         9         1         4,44.40           Income Tax Payable         0.00         1,691.78           PAYG Payable         0.00         1,850.00         1,850.00           Total Liabilities         383,683.97         336,578.43           Represented By :         383,683.97         336,578.43           Liabilitiy for accrued benefits allocated to members' accounts         6, 7         69,000.33           Nelson, Leslie - Pension (Account Based Pension 2)         244,470.10         214,384.96           Nelson, Leslie - Pension (Account Based Pension 3)         41,223.13         35,928.53           Nelson, Leslie - Pension (Account Based Pension 3)         41,223.13         35,928.53           Nelso	Lithium Australia NI		1,000.00	460.00
Other Assets         5           Bank Accounts         5           BWACompleteAcc598         4,328.40         15,787.08           Income Tax Refundable         2,673.71         0.00           Total Other Assets         7,002.11         15,787.08           Total Other Assets         383,492.74         339,625.75           Less:         383,492.74         339,625.75           Less:         1         1           Liabilities         9         1           Banking Error         1         1           Banking Error         0.00         1,691.78           PAYG Payable         0.00         1,850.00           Total Liabilities         383,683.97         336,578.43           Represented By :         383,683.97         336,578.43           Liability for accrued benefits allocated to members' accounts         6, 7         1           Netson, Leslie - Pension (Account Based Pension 2)         244,470.10         214,384.96           Nelson, Leslie - Pension (Account Based Pension 3)         41,223.13         35.928.53           Nelson, Leslie - Pension (Account Based Pension 3)         41,223.13         35.928.53           Nelson, Leslie - Pension (Account Based Pension 3)         41,223.13         35.928.53	Telstra Corporation Limited.		4,512.00	3,756.00
Bank Accounts         5           BWACompleteAcc598         4,328.40         15,787.08           Income Tax Refundable         2,673.71         0.00           Total Other Assets         7,002.11         15,787.08           Total Assets         383,492.74         339,625.75           Less:         15         15           Labilities         15         15           Banking Error         (191.23)         (494.46)           Income Tax Payable         0.00         1,681.78           PAYG Payable         0.00         1,850.00           Total Liabilities         383,683.97         336,578.43           Represented By :         383,683.97         336,578.43           Liability for accrued benefits allocated to members' accounts         6, 7         5           Nelson, Leslie - Pension (Account Based Pension 2)         244,470.10         214,384.96           Nelson, Leslie - Pension (Account Based Pension 3)         41,223.13         35,928.53           Nelson, Leslie - Pension (Account Based Pension 3)         41,223.13         35,928.53           Nelson, Leslie - Pension (Account Based Pension 3)         41,223.13         35,928.53	Total Investments		376,490.63	323,838.67
BWACompleteAcc598         4,328.40         15,787.08           Income Tax Refundable         2,673.71         0.00           Total Other Assets         383,492.74         339,625.75           Less:         383,492.74         339,625.75           Labilities         15,787.08         339,625.75           Banking Error         11,231         (494.46)           Income Tax Payable         0.00         1,691.78           PAYG Payable         0.00         1,850.00           Total Liabilities         383,683.97         336,578.43           Represented By:         383,683.97         336,578.43           Liability for accrued benefits allocated to members' accounts         6,7         5           Netson, Leslie - Pension (Account Based Pension 2)         244,470.10         214,384.96           Nelson, Leslie - Pension (Account Based Pension 3)         41,223.13         35,928.53           Nelson, Leslie - Pension (Account Based Pension 3)         41,223.13         35,928.53           Nelson, Leslie - Pension (Account Based Pension 3)         41,223.13         35,928.53           Nelson, Leslie - Pension (Account Based Pension 3)         41,223.13         35,928.53	Other Assets			
Income Tax Refundable       2,673,71       0.00         Total Other Assets       7,002.11       15,787.08         Total Assets       383,492.74       339,625.75         Less:       383,492.74       339,625.75         Liabilities       1       1         Banking Error       11,000       1,691.78         Banking Error       0.00       1,691.78         PAYG Payable       0.00       1,850.00         Total Liabilities       383,683.97       336,578.43         Represented By :       383,683.97       336,578.43         Liability for accrued benefits allocated to members' accounts       6,7       7         Netson, Leslie - Pension (Account Based Pension 2)       244,470.10       214,384.96         Nelson, Leslie - Pension (Account Based Pension 3)       41,223.13       35,928.53         Nelson, Leslie - Pension (Account Based Pension 3)       41,223.13       35,928.53         Nelson, Leslie - Pension (Account Based Pension 3)       41,223.13       35,928.53         Nelson, Leslie - Pension (Account Based Pension 3)       41,223.13       35,928.53         Nelson, Leslie - Pension (Account Based Pension 3)       41,223.13       35,928.53         Nelson, Leslie - Pension (Account Based Pension 3)       41,223.13       35,928.53 <td>Bank Accounts</td> <td>5</td> <td></td> <td></td>	Bank Accounts	5		
Total Other Assets         7,002.11         15,787.08           Total Assets         383,492.74         339,625.75           Less:	BWACompleteAcc598		4,328.40	15,787.08
Total Assets       383,492.74       339,625.75         Less:	Income Tax Refundable		2,673.71	0.00
Less:       Image: Constraint of the second se	Total Other Assets		7,002.11	15,787.08
Liabilities         Banking Error         Banking Error         Banking Error         Banking Error         Income Tax Payable         PAYG Payable         O.00         Total Liabilities         Met assets available to pay benefits         Based Payable         Net assets available to pay benefits         Based Payable         Statistic Pension (Account Based Pension)         Nelson, Leslie - Pension (Account Based Pension 2)         Velson, Leslie - Pension (Account Based Pension 3)         Nelson, Leslie - Pension (Account Based Pension 3)         <	Total Assets		383,492.74	339,625.75
Banking Error       (191.23)       (494.46)         Income Tax Payable       0.00       1,691.78         PAYG Payable       0.00       1,850.00         Total Liabilities       (191.23)       3,047.32         Net assets available to pay benefits       383,683.97       336,578.43         Represented By :       5,7       1         Liability for accrued benefits allocated to members' accounts       6,7       1         Nelson, Leslie - Pension (Account Based Pension 2)       244,470.10       214,384.96         Nelson, Leslie - Pension (Account Based Pension 3)       41,223.13       35,928.53         Nelson, Leslie - Pension (Account Based Pension 3)       19,750.00       17,264.91	Less:			
Banking Error       (191.23)       (494.46)         Income Tax Payable       0.00       1,691.78         PAYG Payable       0.00       1,850.00         Total Liabilities       (191.23)       3,047.32         Net assets available to pay benefits       383,683.97       336,578.43         Represented By :       383,683.97       336,578.43         Liability for accrued benefits allocated to members' accounts       6, 7          Nelson, Leslie - Pension (Account Based Pension 2)       244,470.10       214,384.96         Nelson, Leslie - Pension (Account Based Pension 3)       41,223.13       35,928.53         Nelson, Leslie - Pension (Account Based Pension 4)       19,750.00       17,264.91	Liabilities			
Income Tax Payable       0.00       1,691.78         PAYG Payable       0.00       1,850.00         Total Liabilities       (191.23)       3,047.32         Net assets available to pay benefits       383,683.97       336,578.43         Represented By :       383,683.97       336,578.43         Nelson, Leslie - Pension (Account Based Pension 2)       78,240.74       69,000.03         Nelson, Leslie - Pension (Account Based Pension 2)       244,470.10       214,384.96         Nelson, Leslie - Pension (Account Based Pension 3)       41,223.13       35,928.53         Nelson, Leslie - Pension (Account Based Pension 4)       19,750.00       17,264.91	Banking Error			
PAYG Payable       0.00       1,850.00         Total Liabilities       (191.23)       3,047.32         Net assets available to pay benefits       383,683.97       336,578.43         Represented By :       383,683.97       336,578.43         Liability for accrued benefits allocated to members' accounts       6, 7          Nelson, Leslie - Pension (Account Based Pension)       78,240.74       69,000.03         Nelson, Leslie - Pension (Account Based Pension 2)       244,470.10       214,384.96         Nelson, Leslie - Pension (Account Based Pension 3)       41,223.13       35,928.53         Nelson, Leslie - Pension (Account Based Pension 4)       19,750.00       17,264.91	Banking Error		(191.23)	(494.46)
Total Liabilities(191.23)3,047.32Net assets available to pay benefits383,683.97336,578.43Represented By :383,683.97336,578.43Liability for accrued benefits allocated to members' accounts6, 7Nelson, Leslie - Pension (Account Based Pension)78,240.7469,000.03Nelson, Leslie - Pension (Account Based Pension 2)244,470.10214,384.96Nelson, Leslie - Pension (Account Based Pension 3)41,223.1335,928.53Nelson, Leslie - Pension (Account Based Pension 4)19,750.0017,264.91	Income Tax Payable		0.00	1,691.78
Net assets available to pay benefits383,683.97336,578.43Represented By :Itability for accrued benefits allocated to members' accounts6, 7Liability for accrued benefits allocated to members' accounts6, 7Nelson, Leslie - Pension (Account Based Pension)78,240.7469,000.03Nelson, Leslie - Pension (Account Based Pension 2)244,470.10214,384.96Nelson, Leslie - Pension (Account Based Pension 3)41,223.1335,928.53Nelson, Leslie - Pension (Account Based Pension 4)19,750.0017,264.91	PAYG Payable		0.00	1,850.00
Represented By :6, 7Liability for accrued benefits allocated to members' accounts6, 7Nelson, Leslie - Pension (Account Based Pension)78,240.74Nelson, Leslie - Pension (Account Based Pension 2)244,470.10Nelson, Leslie - Pension (Account Based Pension 3)41,223.13Nelson, Leslie - Pension (Account Based Pension 4)19,750.0019,750.0017,264.91	Total Liabilities		(191.23)	3,047.32
Liability for accrued benefits allocated to members' accounts6, 7Nelson, Leslie - Pension (Account Based Pension)78,240.7469,000.03Nelson, Leslie - Pension (Account Based Pension 2)244,470.10214,384.96Nelson, Leslie - Pension (Account Based Pension 3)41,223.1335,928.53Nelson, Leslie - Pension (Account Based Pension 4)19,750.0017,264.91	Net assets available to pay benefits		383,683.97	336,578.43
Nelson, Leslie - Pension (Account Based Pension)         78,240.74         69,000.03           Nelson, Leslie - Pension (Account Based Pension 2)         244,470.10         214,384.96           Nelson, Leslie - Pension (Account Based Pension 3)         41,223.13         35,928.53           Nelson, Leslie - Pension (Account Based Pension 4)         19,750.00         17,264.91	Represented By :			
Nelson, Leslie - Pension (Account Based Pension 2)         244,470.10         214,384.96           Nelson, Leslie - Pension (Account Based Pension 3)         41,223.13         35,928.53           Nelson, Leslie - Pension (Account Based Pension 4)         19,750.00         17,264.91	Liability for accrued benefits allocated to members' accounts	6, 7		
Nelson, Leslie - Pension (Account Based Pension 3)         41,223.13         35,928.53           Nelson, Leslie - Pension (Account Based Pension 4)         19,750.00         17,264.91	Nelson, Leslie - Pension (Account Based Pension)		78,240.74	69,000.03
Nelson, Leslie - Pension (Account Based Pension 4)       19,750.00       17,264.91	Nelson, Leslie - Pension (Account Based Pension 2)		244,470.10	214,384.96
	Nelson, Leslie - Pension (Account Based Pension 3)		41,223.13	35,928.53
Total Liability for accrued benefits allocated to members' accounts383,683.97336,578.43	Nelson, Leslie - Pension (Account Based Pension 4)		19,750.00	17,264.91
	Total Liability for accrued benefits allocated to members' accounts		383,683.97	336,578.43

## The Nelson Family Pension Fund Detailed Statement of Financial Position

Note	2021	2020
	\$	\$

For the year ended 30 June 2021

#### Note 1: Summary of Significant Accounting Policies

The trustees have prepared the financial statements on the basis that the Superannuation Fund is a non-reporting entity because there are no users dependent on general purpose financial statements. The financial statements are therefore special purpose financial statements that have been prepared in order to meet the requirements of the Superannuation Industry (Supervision) Act 1993 and associated Regulations, the trust deed of the Fund and the needs of members.

The financial statements have been prepared on a cash basis and are based on historical costs, except for investments which have been measured at market value.

The following significant accounting policies, which are consistent with the policies applied in the previous period unless otherwise stated, have been adopted in the preparation of the financial statements.

The financial statements were authorised for issue by the Director(s).

#### a. Measurement of Investments

The Fund initially recognises:

- (i) an investment when it controls the future economic benefits expected to flow from the asset. For financial assets, the trade date is considered to be the date on which control of the future economic benefits attributable to the asset passes to the Fund; and
- (ii) a financial liability on the date it becomes a party to the contractual provisions of the instrument.

Investments of the Fund have been measured at market value, which refers to the amount that a willing buyer could reasonably be expected to pay to acquire an asset from a willing seller if the following assumptions were made:

- that the buyer and the seller deal with each other at arm's length in relation to the sale;
- that the sale occurred after proper marketing of the asset; and
- that the buyer and the seller acted knowledgeably and prudentially in relation to the sale.

Market value has been determined as follows:

- (i) shares and other securities listed on the Australian Securities Exchange by reference to the relevant market quotations at the end of the reporting period;
- (ii) units in managed funds by reference to the unit redemption price at the end of the reporting period;
- (iii) fixed-interest securities by reference to the redemption price at the end of the reporting period;
- (iv) unlisted investments are stated at trustees' assessment based on estimated market value at balance date or where necessary, an external valuer's opinion; and
- (v) investment properties at the trustees' assessment of the market value or where necessary a qualified independent valuer's opinion at the end of reporting period.

Financial liabilities, such as trade creditors and other payables, are measured at the gross value of the outstanding balance at the end of the reporting period. The trustees have determined that the gross values of the Fund's financial liabilities is equivalent to their market values. Any remeasurement changes in the gross values of non-current financial liabilities (including liabilities for members' accrued benefits) are recognised in the operating statement in the periods in which they occur.

#### b. Cash and Cash Equivalents

Cash and cash equivalents include cash on hand and at call, deposits with banks and short-term, highly liquid investments that are readily convertible to cash and subject to an insignificant risk of change in value.

#### c. Revenue

Revenue is recognised to the extent that it is probable that the economic benefits will flow to the Fund and the revenue can be reliably measured. Revenue is recognised at the fair value of the consideration received or receivable.

For the year ended 30 June 2021

#### Interest revenue

Interest revenue is recognised in respect of fixed-interest securities, and cash and cash equivalent balances. Interest revenue is recognised upon receipt.

#### **Dividend revenue**

Dividend revenue is recognised when the dividend has been paid or, in the case of dividend reinvestment schemes, when the dividend is credited to the benefit of the fund.

#### **Rental revenue**

Rental revenue arising from operating leases on investment properties is recognised upon receipt.

#### **Distribution revenue**

Distributions from unit trusts and managed funds are recognised as at the date the unit value is quoted ex-distribution and if not received at the end of the reporting period, are reflected in the statement of financial position as a receivable at market value.

#### Remeasurement changes in market values

Remeasurement changes in the market values of assets are recognised as income and determined as the difference between the market value at year-end or consideration received (if sold during the year) and the market value as at the prior year-end or cost (if acquired during the period).

#### Contributions

Contributions and transfers in are recognised when the control and the benefits from the revenue have been attained and are recorded by the Fund, gross of any taxes, in the period to which they relate.

#### d. Liability for Accrued Benefits

The liability for accrued benefits represents the Fund's present obligation to pay benefits to members and beneficiaries, and has been calculated as the difference between the carrying amount of the assets and the carrying amount of the other payables and income tax liabilities as at the end of the reporting period.

#### e. Critical Accounting Estimates and Judgements

The preparation of financial statements requires the trustees to make judgements, estimates and assumptions that affect the application of accounting policies and the reported amounts of assets and liabilities, income and expenses. Actual results may differ from these estimates.

Estimates and underlying assumptions are reviewed on an ongoing basis. Revisions to accounting estimates are recognised in the period in which the estimate is revised and in any future period affected.

#### Note 2: Plant and Equipment (at written down value)

	2021 \$	2020 \$
Air Conditioning - 71 Lakemba	5,005.88	5,775.79
	5,005.88	5,775.79
Note 3: Real Estate Properties ( Australian - Residential)	2021 \$	2020 \$
71 Lakemba Way, Waikiki WA, Australia	365,000.00	312,500.00

For the year ended 30 June 2021

	365,000.00	312,500.00
Note 4: Shares in Listed Companies (Australian)	2021 \$	2020 \$
Cipherpoint Limited	4.00	3.13
Kairos Minerals Limited	968.75	1,343.75
Lithium Australia NI	1,000.00	460.00
Telstra Corporation Limited.	4,512.00	3,756.00
	6,484.75	5,562.88
Note 5: Banks and Term Deposits		
Banks	2021 \$	2020 \$
BWACompleteAcc598	4,328.40	15,787.08
	4,328.40	15,787.08
Note 6: Liability for Accrued Benefits	2021 \$	2020 \$
Liability for accrued benefits at beginning of year	336,578.43	385,937.36
Benefits accrued as a result of operations	46,587.54	(48,486.70)
Current year member movements	518.00	(872.23)
Liability for accrued benefits at end of year	383,683.97	336,578.43

#### Note 7: Vested Benefits

Vested benefits are benefits that are not conditional upon continued membership of the fund (or any factor other than resignation from the plan) and include benefits which members were entitled to receive had they terminated their fund membership as at the end of the reporting period.

	2021 \$	2020 \$
Vested Benefits	383,683.97	336,578.43

#### Note 8: Guaranteed Benefits

No guarantees have been made in respect of any part of the liability for accrued benefits.

For the year ended 30 June 2021

Note 9: Dividends	2021 \$	2020 \$
Flexigroup Limited	39.46	39.46
G8 Education Limited	210.00	166.25
South32 Limited	0.00	372.61
Telstra Corporation Limited.	192.00	312.00
	441.46	890.32

#### Note 10: Rental Income

	2021 \$	2020 \$
71 Lakemba Way, Waikiki WA, Australia	18,100.00	18,750.00
	18,100.00	18,750.00

#### Note 11: Changes in Market Values

#### **Unrealised Movements in Market Value**

Unrealised Movements in Market Value	2021 \$	2020 \$
Real Estate Properties ( Australian - Residential) 71 Lakemba Way, Waikiki WA, Australia	51,851.03	0.00
	51,851.03	0.00
Shares in Listed Companies (Australian) Cipherpoint Limited	0.87	(34.37)
Kairos Minerals Limited	(375.00)	875.00
Lithium Australia NI	540.00	(130.00)
Telstra Corporation Limited.	756.00	(864.00)
	921.87	(153.37)
Total Unrealised Movement	52,772.90	(153.37)
Realised Movements in Market Value	2021 \$	2020 \$
Shares in Listed Companies (Australian) Fairstar Resources Limited	0.00	(24.80)
Flexigroup Limited	0.00	(742.32)
G8 Education Limited	0.00	(7,712.45)

For the year ended 30 June 2021

Kingsrose Mining Limited	0.00	22.25
Kogi Iron Limited	0.00	(1,116.55)
Lithium Australia NI	0.00	(1.67)
Pilbara Minerals Limited	0.00	(3,962.45)
Resolute Mining Limited	0.00	933.80
Retail Food Group Limited	0.00	(197.95)
South32 Limited	0.00	(6,754.95)
Telstra Corporation Limited.	0.00	(224.95)
	0.00	(19,782.04)
Total Realised Movement	0.00	(19,782.04)
Changes in Market Values	52,772.90	(19,935.41)
Note 12: Income Tax Expense The components of tax expense comprise	2021 \$	2020 \$
Current Tax	(189.17)	(381.54)
Prior Year Over/Under Provision for Income Tax	(518.00)	872.23
Income Tax Expense	(707.17)	490.69

The prima facie tax on benefits accrued before income tax is reconciled to the income tax as follows:

Prima facie tax payable on benefits accrued before income tax at 15%	6,959.76	(7,330.24)
Less: Tax effect of:		
Increase in MV of Investments	7,915.94	0.00
Exempt Pension Income	2,809.50	3,003.30
Realised Accounting Capital Gains	0.00	(2,967.31)
Add: Tax effect of:		
Decrease in MV of Investments	0.00	23.01
SMSF Non-Deductible Expenses	902.25	2,087.10
Pension Payments	2,835.00	5,199.00

For the year ended 30 June 2021

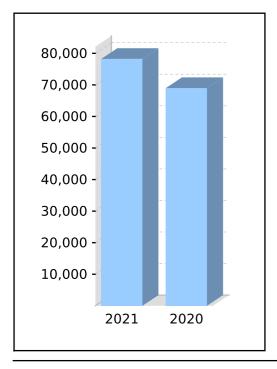
Franking Credits	28.38	57.23
Rounding	0.05	(0.11)
Less credits:		
Franking Credits	189.17	381.54
Current Tax or Refund	(189.17)	(381.54)

#### Leslie Nelson

2 Huntress Path Shoalwater, Western Australia, 6169, Australia

Your Details		Nominated Beneficiaries	N/A
Date of Birth :	Provided	Vested Benefits	78,240.74
Age:	66	Total Death Benefit	78,240.74
Tax File Number:	Provided		
Date Joined Fund:	30/06/2019		
Service Period Start Date:	11/11/1996		
Date Left Fund:			
Member Code:	NELLES00004P		
Account Start Date	30/06/2019		
Account Phase:	Retirement Phase		
Account Description:	Account Based Pension		

Your Balance Total Benefits	78,240.74
Preservation Components	
Preserved	(74,060.20)
Unrestricted Non Preserved	13,240.71
Restricted Non Preserved	139,060.23
Tax Components	
Tax Free (22.94%)	(18,486.34)
Taxable	96,727.08
Investment Earnings Rate	20.20%



Your Detailed Account Summary		
Opening balance at 01/07/2020	This Year 69,000.03	Last Year 79,420.71
Increases to Member account during the period		
Increases to Member account during the period Employer Contributions		
Personal Contributions (Concessional)		
Personal Contributions (Non Concessional)		
Government Co-Contributions		
Other Contributions		
Proceeds of Insurance Policies		
Transfers In		
Net Earnings	13,136.80	(2,747.37)
Internal Transfer In		
Decreases to Member account during the period		
Pensions Paid	4,000.00	7,500.00
Contributions Tax		
Income Tax	(103.91)	173.31
No TFN Excess Contributions Tax		
Excess Contributions Tax		
Refund Excess Contributions		
Division 293 Tax		
Insurance Policy Premiums Paid		
Management Fees		
Member Expenses		
Benefits Paid/Transfers Out		
Superannuation Surcharge Tax		
Internal Transfer Out		
Closing balance at 30/06/2021	78,240.74	69,000.03

#### **Trustee's Disclaimer**

This statement has been prepared by the Trustee for the member whose name appears at the top of this statement. Every effort has been made by the Trustee to ensure the accuracy and completeness of this Statement. The Trustee does not accept any liability for any error, omission or misprint. All amounts shown in relation to benefits do not take into account any amounts which may be withheld to satisfy the requirements imposed by the Income Tax Assessment Act 1936.

Signed by all the trustees of the fund

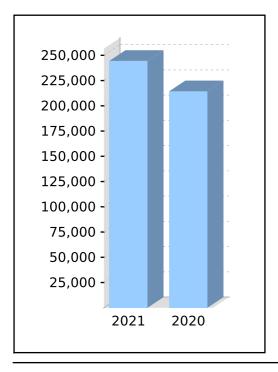
Leslie Nelson Director

#### Leslie Nelson

2 Huntress Path Shoalwater, Western Australia, 6169, Australia

Your Details		Nominated Beneficiaries	N/A
Date of Birth :	Provided	Vested Benefits	244,470.10
Age:	66	Total Death Benefit	244,470.10
Tax File Number:	Provided		
Date Joined Fund:	30/06/2019		
Service Period Start Date:	11/11/1996		
Date Left Fund:			
Member Code:	NELLES00006P		
Account Start Date	30/06/2019		
Account Phase:	Retirement Phase		
Account Description:	Account Based Pension 2		

Your	Your Balance
244,470.10	Total Benefits
Openi	Preservation Components
Increa	Preserved
244,470.10 Emplo	Unrestricted Non Preserved
Perso	Restricted Non Preserved
Perso	Tax Components
226,238.79 Gover	Tax Free (92.54%)
18,231.31 Other	Taxable
20.21% Transi	Investment Earnings Rate
244,470.10 Er Pe 226,238.79 18,231.31 Pr	Preserved Unrestricted Non Preserved Restricted Non Preserved <u>Tax Components</u> Tax Free (92.54%) Taxable



Your Detailed Account Summary		
Opening balance at 01/07/2020	This Year 214,384.96	Last Year 245,674.64
Increases to Member account during the period		
Employer Contributions		
Personal Contributions (Concessional)		
Personal Contributions (Non Concessional)		
Government Co-Contributions Other Contributions		
Proceeds of Insurance Policies		
Transfers In		
Net Earnings	41,754.86	(8,832.50)
Internal Transfer In		
Decreases to Member account during the period		
Pensions Paid	12,000.00	21,900.00
Contributions Tax		
Income Tax	(330.28)	557.18
No TFN Excess Contributions Tax		
Excess Contributions Tax		
Refund Excess Contributions		
Division 293 Tax		
Insurance Policy Premiums Paid		
Management Fees		
Member Expenses		
Benefits Paid/Transfers Out		
Superannuation Surcharge Tax		
Internal Transfer Out		
Closing balance at 30/06/2021	244,470.10	214,384.96

#### **Trustee's Disclaimer**

This statement has been prepared by the Trustee for the member whose name appears at the top of this statement. Every effort has been made by the Trustee to ensure the accuracy and completeness of this Statement. The Trustee does not accept any liability for any error, omission or misprint. All amounts shown in relation to benefits do not take into account any amounts which may be withheld to satisfy the requirements imposed by the Income Tax Assessment Act 1936.

Signed by all the trustees of the fund

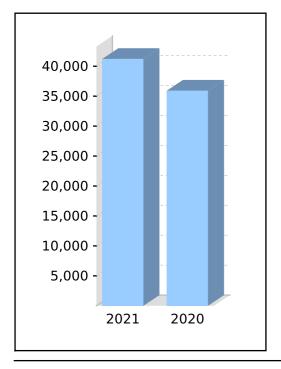
Leslie Nelson Director

#### Leslie Nelson

2 Huntress Path Shoalwater, Western Australia, 6169, Australia

Your Details		Nominated Beneficiaries	N/A
Date of Birth :	Provided	Vested Benefits	41,223.13
Age:	66	Total Death Benefit	41,223.13
Tax File Number:	Provided		
Date Joined Fund:	30/06/2019		
Service Period Start Date:	11/11/1996		
Date Left Fund:			
Member Code:	NELLES00008P		
Account Start Date	30/06/2019		
Account Phase:	Retirement Phase		
Account Description:	Account Based Pension 3		

Your Balance Total Benefits	41,223.13
Preservation Components Preserved Unrestricted Non Preserved Restricted Non Preserved	41,223.13
Tax Components	
Tax Free (47.46%)	19,564.76
Taxable	21,658.37
Investment Earnings Rate	20.21%



Your Detailed Account Summary		
Opening balance at 01/07/2020	This Year 35,928.53	Last Year 40,286.30
Increases to Member account during the period		
Employer Contributions		
Personal Contributions (Concessional)		
Personal Contributions (Non Concessional)		
Government Co-Contributions Other Contributions		
Proceeds of Insurance Policies		
Transfers In		
Net Earnings	7,138.14	(1,502.96)
Internal Transfer In		
Decreases to Member account during the period		
Pensions Paid	1,900.00	2,760.00
Contributions Tax		
Income Tax	(56.46)	94.81
No TFN Excess Contributions Tax		
Excess Contributions Tax		
Refund Excess Contributions		
Division 293 Tax		
Insurance Policy Premiums Paid		
Management Fees		
Member Expenses		
Benefits Paid/Transfers Out		
Superannuation Surcharge Tax		
Internal Transfer Out		
Closing balance at 30/06/2021	41,223.13	35,928.53

#### **Trustee's Disclaimer**

This statement has been prepared by the Trustee for the member whose name appears at the top of this statement. Every effort has been made by the Trustee to ensure the accuracy and completeness of this Statement. The Trustee does not accept any liability for any error, omission or misprint. All amounts shown in relation to benefits do not take into account any amounts which may be withheld to satisfy the requirements imposed by the Income Tax Assessment Act 1936.

Signed by all the trustees of the fund

Leslie Nelson Director

#### Leslie Nelson

2 Huntress Path Shoalwater, Western Australia, 6169, Australia

#### Your Details

Date of Birth :	Provided
Age:	66
Tax File Number:	Provided
Date Joined Fund:	30/06/2019
Service Period Start Date:	01/07/2018
Date Left Fund:	
Member Code:	NELLES00009A
Account Start Date	30/06/2019
Account Phase:	Accumulation Phase
Account Description:	Accumulation

#### Nominated Beneficiaries Vested Benefits Total Death Benefit

N/A


#### Your Balance Total Benefits

## Preservation Components Preserved Unrestricted Non Preserved Restricted Non Preserved <u>Tax Components</u>

Tax Free Taxable

Investment Earnings Rate

0%



Your Detailed Account Summary		
Opening balance at 01/07/2020	This Year	Last Year 20,555.71
Increases to Member account during the period		
Employer Contributions		
Personal Contributions (Concessional)		
Personal Contributions (Non Concessional)		
Government Co-Contributions Other Contributions		
Proceeds of Insurance Policies		
Transfers In		
Net Earnings		
Internal Transfer In		
Decreases to Member account during the period		
Pensions Paid		
Contributions Tax		
Income Tax		
No TFN Excess Contributions Tax		
Excess Contributions Tax		
Refund Excess Contributions		
Division 293 Tax		
Insurance Policy Premiums Paid		
Management Fees		
Member Expenses		
Benefits Paid/Transfers Out		
Superannuation Surcharge Tax		
Internal Transfer Out		20,555.71
Closing balance at 30/06/2021	0.00	0.00

#### **Trustee's Disclaimer**

This statement has been prepared by the Trustee for the member whose name appears at the top of this statement. Every effort has been made by the Trustee to ensure the accuracy and completeness of this Statement. The Trustee does not accept any liability for any error, omission or misprint. All amounts shown in relation to benefits do not take into account any amounts which may be withheld to satisfy the requirements imposed by the Income Tax Assessment Act 1936.

Signed by all the trustees of the fund

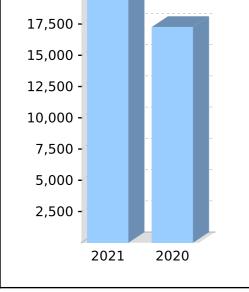
Leslie Nelson Director

#### Leslie Nelson

2 Huntress Path Shoalwater, Western Australia, 6169, Australia

Your Details		Nominated Beneficiaries	N/A
Date of Birth :	Provided	Vested Benefits	19,750.00
Age:	66	Total Death Benefit	19,750.00
Tax File Number:	Provided		
Date Joined Fund:	30/06/2019		
Service Period Start Date:	01/07/2018		
Date Left Fund:			
Member Code:	NELLES00010P		
Account Start Date	01/07/2019		
Account Phase:	Retirement Phase		
Account Description:	Account Based Pension 4		

Your Balance		Your Detailed Account Summary		
Total Benefits	19,750.00		This Year	Last Year
Preservation Components		Opening balance at 01/07/2020	17,264.91	
Preserved		Increases to Member account during the period		
Unrestricted Non Preserved	19,750.00	Employer Contributions		
Restricted Non Preserved		Personal Contributions (Concessional)		
Tax Components		Personal Contributions (Non Concessional)		
Tax Free (0.00%)		Government Co-Contributions		
Taxable	19,750.00	Other Contributions		
		Proceeds of Insurance Policies		
Investment Earnings Rate	20.19%	Transfers In		
		Net Earnings	3,457.74	(743.87
		Internal Transfer In		20,555.71
20,000 -		Decreases to Member account during the period		
17.500		Pensions Paid	1,000.00	2,500.00
17,500 -		Contributions Tax		



Increases to Member account during the period		
Employer Contributions		
Personal Contributions (Concessional)		
Personal Contributions (Non Concessional)		
Government Co-Contributions		
Other Contributions		
Proceeds of Insurance Policies		
Transfers In		
Net Earnings	3,457.74	(743.87)
Internal Transfer In		20,555.71
Decreases to Member account during the period		
Pensions Paid	1,000.00	2,500.00
Contributions Tax		
Income Tax	(27.35)	46.93
No TFN Excess Contributions Tax		
Excess Contributions Tax		
Refund Excess Contributions		
Division 293 Tax		
Insurance Policy Premiums Paid		
Management Fees		
Member Expenses		
Benefits Paid/Transfers Out		
Superannuation Surcharge Tax		
Internal Transfer Out		
Closing balance at 30/06/2021	19,750.00	17,264.91

#### **Trustee's Disclaimer**

This statement has been prepared by the Trustee for the member whose name appears at the top of this statement. Every effort has been made by the Trustee to ensure the accuracy and completeness of this Statement. The Trustee does not accept any liability for any error, omission or misprint. All amounts shown in relation to benefits do not take into account any amounts which may be withheld to satisfy the requirements imposed by the Income Tax Assessment Act 1936.

Signed by all the trustees of the fund

Leslie Nelson Director

## The Nelson Family Pension Fund Investment Summary Report

Investment		Units	Market Price	Market Value	Average Cost	Accounting Cost	Unrealised Gain/(Loss)	Gain/ (Loss)%	Portfolio Weight%
Cash/Bank Accounts	6								
BWAComp	eteAcc598		4,328.400000	4,328.40	4,328.40	4,328.40			1.14 %
				4,328.40		4,328.40		0.00 %	1.14 %
Plant and Equipmen	t (at written down va	alue)							
Air Conditio	ning - 71 Lakemba		5,005.880000	5,005.88	5,005.88	5,005.88			1.31 %
				5,005.88		5,005.88		0.00 %	1.31 %
Real Estate Propertie	es ( Australian - Res	sidential)							
P-NEL0101 71 Lakemba Australia	a Way, Waikiki WA,	1.00	365,000.000000	365,000.00	313,148.97	313,148.97	51,851.03	16.56 %	95.85 %
				365,000.00		313,148.97	51,851.03	16.56 %	95.85 %
Shares in Listed Cor	npanies (Australian)	)							
CPT.AX Cipherpoint	Limited	125.00	0.032000	4.00	0.30	37.50	(33.50)	(89.33) %	0.00 %
KAI.AX Kairos Mine	erals Limited	31,250.00	0.031000	968.75	0.02	468.75	500.00	106.67 %	0.25 %
LIT.AX Lithium Aus	stralia NI	10,000.00	0.100000	1,000.00	0.06	590.00	410.00	69.49 %	0.26 %
TLS.AX Telstra Corp	poration Limited.	1,200.00	3.760000	4,512.00	3.85	4,620.00	(108.00)	(2.34) %	1.18 %
				6,484.75		5,716.25	768.50	13.44 %	1.70 %
				380,819.03		328,199.50	52,619.53	16.03 %	100.00 %

## The Nelson Family Pension Fund Investment Performance

Investme	nt	Opening Value	Purchases / Additions	Sales / Reductions	Closing Value	Realised Market Gain	Unrealised Market Gain	Net Income	Income and Market Gain	Return %
Bank Acco	ounts									
	BWACompleteAcc598	15,787.08	0.00	0.00	4,328.40	0.00	0.00	0.28	0.28	0.00 %
		15,787.08	0.00	0.00	4,328.40	0.00	0.00	0.28	0.28	0.00 %
Plant and	Equipment (at written down	value)								
	Air Conditioning - 71 Lakemba	5,775.79	0.00	769.91	5,005.88	0.00	0.00	(769.91)	(769.91)	(15.38) %
		5,775.79	0.00	769.91	5,005.88	0.00	0.00	(769.91)	(769.91)	(15.38) %
Real Estat	e Properties ( Australian - R	esidential)								
P-NEL0101	71 Lakemba Way, Waikiki WA, Australia	312,500.00	648.97	0.00	365,000.00	0.00	51,851.03	13,127.64	64,978.67	20.75 %
		312,500.00	648.97	0.00	365,000.00	0.00	51,851.03	13,127.64	64,978.67	20.75 %
Shares in	Listed Companies (Australia	an)								
CPT.AX	Cipherpoint Limited	3.13	0.00	0.00	4.00	0.00	0.87	0.00	0.87	27.80 %
FXL.AX	Flexigroup Limited	0.00	0.00	0.00	0.00	0.00	0.00	56.37	56.37	0.00 %
GEM.AX	G8 Education Limited	0.00	0.00	0.00	0.00	0.00	0.00	300.00	300.00	0.00 %
KAI.AX	Kairos Minerals Limited	1,343.75	0.00	0.00	968.75	0.00	(375.00)	0.00	(375.00)	(27.91) %
LIT.AX	Lithium Australia NI	460.00	0.00	0.00	1,000.00	0.00	540.00	0.00	540.00	117.39 %
TLS.AX	Telstra Corporation Limited.	3,756.00	0.00	0.00	4,512.00	0.00	756.00	274.26	1,030.26	27.43 %
		5,562.88	0.00	0.00	6,484.75	0.00	921.87	630.63	1,552.50	27.91 %
		339,625.75	648.97	769.91	380,819.03	0.00	52,772.90	12,988.64	65,761.54	19.37 %

## The Nelson Family Pension Fund Investment Movement Report

Investment	Opening Ba	lance	Addition	าร	-		Disposals Closing Balance		Closing Balance	
	Units	Cost	Units	Cost	Units	Cost	Accounting Profit/(Loss)	Units	Cost	Market Valu
Bank Accounts										
BWAComplet	eAcc598									
		15,787.08		25,564.20		(37,022.88)			4,328.40	4,328.4
	-	15,787.08		25,564.20		(37,022.88)			4,328.40	4,328.4
Plant and Equip	ment (at written	down value)								
Air Conditioni	ng - Air Conditior	ning - 71 Lakemba								
		5,775.79				(769.91)			5,005.88	5,005.88
		5,775.79				(769.91)			5,005.88	5,005.8
Real Estate Prop	perties (Australi	an - Residential)								
P-NEL0101 -	71 Lakemba Wa	y, Waikiki WA, Austral	lia							
	1.00	312,500.00		648.97				1.00	313,148.97	365,000.00
	-	312,500.00		648.97					313,148.97	365,000.00
Shares in Listed	Companies (Au	ıstralian)								
CPT.AX - Cip	herpoint Limited									
	125.00	37.50						125.00	37.50	4.00
KAI.AX - Kair	os Minerals Limit	ed								
	31,250.00	468.75						31,250.00	468.75	968.75
LIT.AX - Lithiu	um Australia NI									
	10,000.00	590.00						10,000.00	590.00	1,000.00
TLS.AX - Tels	stra Corporation L	imited.								
	1,200.00	4,620.00						1,200.00	4,620.00	4,512.00
	-	5,716.25							5,716.25	6,484.75

339,779.12	
------------	--

## The Nelson Family Pension Fund Detailed Schedule of Fund Assets

Transaction Date	Description	Units	Amount \$
Plant and Equip	oment (at written down value) (76500)		
Air Conditioning	<u>g - 71 Lakemba (Air Conditioning)</u>		
30/06/2019	Opening Balances 2019		6,664.12
30/06/2020	Depreciation for the period {2020}		(888.33)
30/06/2021	Depreciation for the period {2021}		(769.91)
		0.00	5,005.88
Real Estate Pro	<u>perties ( Australian - Residential) (77200)</u>		
71 Lakemba W	ay, Waikiki WA, Australia (P-NEL0101)		
30/06/2019	Opening Balances 2019	1.00	312,500.00
30/06/2021	Records rental property transactions paid by credit card and withdrawn to	0.00	648.97
00/00/0004	cover the expenses incurred.		54 054 00
30/06/2021	Revaluation - 30/06/2021 @ \$365,000.000000 (Exit) - 1.000000 Units on hand		51,851.03
		1.00	365,000.00
Shares in Lister	d Companies (Australian) (77600)		
Cipherpoint Lin	nited (CPT.AX)		
24/12/2019	CVT.AX to CPT.AX	125.00	37.50
30/06/2020	Revaluation - 30/06/2020 @ \$0.025000 (System Price) - 125.000000 Units		(34.37)
20/06/2024	on hand Develuation _ 20/06/2021 @ \$0.022000 (Suptom Drive) _ 125.000000 Units		0.07
30/06/2021	Revaluation - 30/06/2021 @ \$0.032000 (System Price) - 125.000000 Units on hand		0.87
		125.00	4.00
Covata Limited	(CVT.AX)		
30/06/2019	Opening Balances 2019	2,500.00	37.50
13/08/2019	1 for 20 share consolidation of CVT.AX	(2,375.00)	0.00
24/12/2019	CVT.AX to CPT.AX	(125.00)	0.00
24/12/2019	CVT.AX to CPT.AX	0.00	(37.50)
		0.00	0.00
Fairstar Resou	rces Limited (FAS.AX)		
30/06/2019	Opening Balances 2019	6,200.00	24.80
30/06/2020	CGT Disposal	(6,200.00)	(24.80)
		0.00	0.00
Flexigroup Limi	ted (FXL.AX)		
30/06/2019	Opening Balances 2019	1,025.00	1,670.75
19/05/2020	Commonwealth Sec Commsec	(1,025.00)	(1,670.75)
		0.00	0.00
G8 Education L	imited (GEM.AX)		
30/06/2019	Opening Balances 2019	3,500.00	10,605.00
19/05/2020	Commonwealth Sec Commsec	(3,500.00)	(10,605.00)
		0.00	0.00
Kairos Minerals	<u>s Limited (KAI.AX)</u>		
30/06/2019	Opening Balances 2019	31,250.00	468.75
30/06/2020	Revaluation - 30/06/2020 @ \$0.043000 (System Price) - 31,250.000000	. ,	875.00
	Units on hand		
30/06/2021	Revaluation - 30/06/2021 @ \$0.031000 (System Price) - 31,250.000000 Units on hand		(375.00)
		31,250.00	968.75
Kogi Iron Limita	ed (KFE.AX)		

## The Nelson Family Pension Fund Detailed Schedule of Fund Assets

Transaction Date	Description	Units	Amoun \$
30/06/2019	Opening Balances 2019	39,700.00	2,699.60
9/05/2020	Commonwealth Sec Commsec	(39,700.00)	(2,699.60)
		0.00	0.00
Kingsrose Minir	ng Limited (KRM.AX)		
80/06/2019	Opening Balances 2019	20,000.00	760.00
9/05/2020	Commonwealth Sec Commsec	(20,000.00)	(760.00)
		0.00	0.00
ithium Australi	a NI (LIT.AX)		
80/06/2019	Opening Balances 2019	10,000.00	590.00
80/06/2020	Revaluation - 30/06/2020 @ \$0.046000 (System Price) - 10,000.000000 Units on hand		(130.00)
80/06/2021	Revaluation - 30/06/2021 @ \$0.100000 (System Price) - 10,000.000000 Units on hand		540.00
		10,000.00	1,000.00
	a NI (LITR.AX)	4 000 00	4.07
80/06/2019	Opening Balances 2019	1,666.00	1.67
80/06/2020	CGT Disposal of Rights LITR	(1,666.00)	(1.67)
		0.00	0.00
	s Limited (PLS.AX)	10,000,00	7 005 00
80/06/2019	Opening Balances 2019	13,000.00	7,085.00
9/05/2020	Commonwealth Sec Commsec	(13,000.00)	(7,085.00)
Retail Food Gro	pup Limited (RFG.AX)		
80/06/2019	Opening Balances 2019	3,000.00	390.00
9/05/2020	Commonwealth Sec Commsec	(3,000.00)	(390.00)
		0.00	0.00
Resolute Mining	g Limited (RSG.AX)		
80/06/2019	Opening Balances 2019	1,500.00	2,002.50
4/08/2019	Commonwealth Sec Commsec	(1,500.00)	(2,002.50)
		0.00	0.00
South32 Limite	<u>d (S32.AX)</u>		
80/06/2019	Opening Balances 2019	5,000.00	15,900.00
9/05/2020	Commonwealth Sec Commsec	(5,000.00)	(15,900.00)
		0.00	0.00
elstra Corpora	ation Limited. (TLS.AX)		
80/06/2019	Opening Balances 2019	2,700.00	10,395.00
9/12/2019	Commonwealth Sec Commsec	(1,500.00)	(5,775.00)
80/06/2020	Revaluation - 30/06/2020 @ \$3.130000 (System Price) - 1,200.000000 Units on hand		(864.00)
80/06/2021	Revaluation - 30/06/2021 @ \$3.760000 (System Price) - 1,200.000000 Units on hand		756.00
		1,200.00	4,512.00